

### ACC Tournament Round 2: No. 7 Clemson Tigers vs. No. 2 Notre Dame April 24, 2024 • American Legion Memorial Stadium • Charlotte, N.C.

THE MATCHUP								
<b>CLEMSON</b> <b>OVERALL: 11-6</b> Home: 4-4 Away: 6-2 Neutral: 1-0 Non-Conf: 7-0 ACC: 4-6	Notre Dame OVERALL: 14-2 Home: 6-2 Away: 8-0 Non-Conf: 7-0 ACC: 7-2	THE SERIES OVERALL: 0-2 Home: 0-1 Away: 0-1 Neutral: Last game: L 13-14 20T Current Streak: L2						
Head Coach: Allison Kwolek Associate HC: Bill Olin Asst. Coach: Madison Carter Asst. Coach: Marina Miller	Head Coach: Christine Halfpenny Associate HC: Lauren Benner Asst. Coach: Adam Sear							

#### NOTRE DAME

- Jackie Wolak leads in goals (48) and assists (34)
- The Fighting Irish are currently riding a nine game winning streak
- Notre Dame has outscored their opponents 278 to 139

#### CLEMON'S LAST GAME

- Clemson won their first ACC Tournament game with a 18-15 win over Pitt
- Regan Bryne led Clemson's offense with five goals and Natalie Shurtleff recorded her second straight hat trick.
- The Tigers won 76% of the draw controls and scored on 10 of their 18 free position attempts.

#### SERIES

- Clemson most recently fell 13-14 in double overtime in the 2024 regular season and then in 2023, the Tigers lost a close battle 9-12
- In the double overtime loss, the Tigers won the draw control battle 17 to 13. Kayla Macelod led with 5 goals and Emily Lamparter played lights out with two saves that Clemson alive at the end of regulation and the end of the first overtime

#### LIVE STATS

• Visit the Tigers'schedule page on ClemsonTigers.com or click here.





## THINGS TO NOTE

#### TOP 15 NATIONAL RANKS

- No. 2 Clearing Percentage
- No. 12 Draw Control Percentage & Save Percentage LEADING THE ACC
- No. 1 Clearing %, Ground Balls Per Game & Saves %
- No. 2 Draw Control Percentage

#### TIGERS TRENDING

- Emily Lamparter
  - No. 15 nationally & No. 1 in ACC in save percentage
- Natalie Shurtleff
  - No. 5 Freshman nationally & No. 2 in the ACC in assists
- Kayla Macleod
- No. 18 nationally & No. 2 freshman free position percentage
  CLEMSON ACC TOURNAMENT HISTORY

#### 2023

- The Tigers earned a No. 6 seed in 2023 which granted them a bye in the first round of the tournament.
- Clemson fell to UNC 6-16 in the quarterfinals

#### 2024

- Clemson earned the No. 7 seed in 2024 and hosted their first ACC Tournament game
- Clemson secured their first win in the ACC Tournament in a 18-15 win over Pitt

#### ROSTER

- By Class: 8 Freshmen, 9 Sophomores, 3 Juniors, 5 Seniors, 8 Graduates
- By enrollment: 17 returners, 8 transfers, 8 freshmen
- By state: Md.(12), N.Y. (10), Pa.(3), S.C.(2), Fla.(2), Ga.(1), Texas(1), N.H.(1)

#### WHERE THEY ARE PLAYING

 The 2024 season is being played in their brand new lacrosse complex on the banks of Lake Hartwell. Clemson is now the only place in the country to have a facility and stadium dedicated solely to women's lacrosse.

#### SCHEDULE

	<b>SCHEDOLE</b>									
Date	Day	Network	ACC	Opponent	Result/Time					
2/10	Sat.	ACCN		Davidson	W 19-10					
2/14	Wed.			at Furman	W 11-5					
2/17	Sat.	ACCNX		Coastal	W 16-5					
2/24	Sat.	ACCN	*	at Duke	W 20-11					
3/2	Sat.	ACCNX	*	UVA	L 12-18					
3/5	Tue.	ACCNX		at Mercer	W 22-10					
3/9	Sat.	ACCNX	*	UNC	L 9-18					
3/11	Mon.	ACCNX		at Wofford	W 23-4					
3/16	Sat.	ACCNX	*	at Louisville	L 12-13					
3/22	Fri.	ACCNX	*	Notre Dame	L 13-14 20T					
3/24	Sun.	ACCNX		Queens	W 21-4					
3/30	Sat.	ACCNX	*	Virginia Tech	W 15-4					
4/2	Tue.	ACCNX		at ECU	W 17-7					
4/7	Sun.	ACCNX	*	at Boston College	L 4-16					
4/13	Sat.	ACCNX	*	Syracuse	L 6-15					
4/18	Thurs.	ACCNX	*	at Pitt	W 12-11 OT					
4/21	Sun.	ACCN	*	Pitt	W 18-15					

# NOTES

## **QUICK FACTS - CLEMSON**

Media Information Women's Lacrosse Contact:

Megan Kinner (Clemson '22) Email: mkinner@g.clemson.edu Phone: (443)280-1705

#### Assoc. AD Communications

Jeff Kallin Email: kallin@clemson.edu

#### Social Media

@ClemsonWlax (Twitter & Instagram) @ClemsonWlacrosse (Facebook) @ClemsonTigers (Main Athletics)

#### ACC Media Relations

Andy Fledderjohann is the women's lacrosse athletic communications contact at the ACC office. He can be reached at 336-369-1002 (office) or via email at afledder@theacc.org.

#### **Credentials**

Members of the working press can request media credentials on a season or game-by-game basis. All requests must be sent to Megan Kinner via email. Season credentials may be requested at any point throughout the season. Those interested in a single game credential must make the request at least one day prior to the game

#### Interviews

June 17. 2021

Interviews are available at any point throughout the week with select players and coaches. Contact Megan Kinner via phone or email to make all interview requests. Players are available at the discretion of the lacrosse staff upon request.

May 25, 2022

July 6, 2022

inaugural roster

August 23, 2022

**October 2, 2022** 

November 15, 2022

December 5, 2022

December 6, 2022

Fist official team practice

Bill Olin hired as Assistant Coach

Clemson signs 19 transfers to the

First scrimmage against Mercer

Clemson signs No. 4 overall Fresh-

men class on National Signing Day

2023 Inaugural schedule announced

Clemson breaks ground on new

ColorsTiger Orange & RegativeFounded18Enrollment28,4ConferenceAtlantic Coast ConferenceFacility/Year (Capacity)Clemson Lacrosswe Field (1,00PresidentDr. James P. Clements (Maryland-Baltimore County 40Director of AthleticsGraham Neff (Georgia Tech 40Sports AdministratorStephanie Elison-JohnsHead CoachAllison Kwolek (William & Mary 40Associate Head CoachBill Olin (Rutgers 42)Assistant CoachMadison Carter (Penn State 42)Director of OperationsSam Sorrell (Clemson 42)Director of OperationsSam Sorrell (Clemson 42)Strength & Conditioning CoachErika TroutmSports Nutrition FellowCaroline KlingAssociate Director/Academic ServicesChelsea Ingers	Nickname	Tigers
Founded18Enrollment28,4ConferenceAtlantic Coast ConferenceFacility/Year (Capacity)Clemson Lacrosswe Field (1,00PresidentDr. James P. Clements (Maryland-Baltimore County 45Director of AthleticsGraham Neff (Georgia Tech 40Sports AdministratorStephanie Elison-JohnsHead CoachAllison Kwolek (William & Mary 40Associate Head CoachBill Olin (Rutgers 42)Assistant CoachMadison Carter (Penn State 42)Assistant CoachMarina Miller (Clemson 42)Director of OperationsSam Sorrell (Clemson 42)Athletic TrainerAmanda TayStrength & Conditioning CoachErika TroutmSports Nutrition FellowCaroline KlingAssociate Director/Academic ServicesChelsea Ingers	Location	Clemson, S.C.
Enrollment28,4ConferenceAtlantic Coast ConferenceFacility/Year (Capacity)Clemson Lacrosswe Field (1,00PresidentDr. James P. Clements (Maryland-Baltimore County 40Director of AthleticsGraham Neff (Georgia Tech 40Sports AdministratorStephanie Elison-JohnsHead CoachAllison Kwolek (William & Mary 40Associate Head CoachBill Olin (Rutgers 42)Assistant CoachMadison Carter (Penn State 42)Assistant CoachMarina Miller (Clemson 42)Director of OperationsSam Sorrell (Clemson 42)Athletic TrainerAmanda TayStrength & Conditioning CoachErika TroutmSports Nutrition FellowCaroline KlingAssociate Director/Academic ServicesChelsea Ingers	Colors	Tiger Orange & Regalia
ConferenceAtlantic Coast ConferenceFacility/Year (Capacity)Clemson Lacrosswe Field (1,00)PresidentDr. James P. Clements (Maryland-Baltimore County 4)Director of AthleticsGraham Neff (Georgia Tech 40)Sports AdministratorStephanie Elison-JohnsHead CoachAllison Kwolek (William & Mary 40)Associate Head CoachBill Olin (Rutgers 42)Assistant CoachMadison Carter (Penn State 42)Director of OperationsSam Sorrell (Clemson 42)Director of OperationsSam Sorrell (Clemson 42)Athletic TrainerAmanda TayStrength & Conditioning CoachErika TroutmSports Nutrition FellowCaroline KlingAssociate Director/Academic ServicesChelsea Ingers	Founded	1889
Facility/Year (Capacity)Clemson Lacrosswe Field (1,00PresidentDr. James P. Clements (Maryland-Baltimore County 42Director of AthleticsGraham Neff (Georgia Tech 40Sports AdministratorStephanie Elison-JohnsHead CoachAllison Kwolek (William & Mary 40Associate Head CoachBill Olin (Rutgers 42)Assistant CoachMadison Carter (Penn State 42)Assistant CoachMarina Miller (Clemson 42)Director of OperationsSam Sorrell (Clemson 42)Athletic TrainerAmanda TayStrength & Conditioning CoachErika TroutmSports Nutrition FellowCaroline KlingAssociate Director/Academic ServicesChelsea Ingers	Enrollment	28,466
PresidentDr. James P. Clements (Maryland-Baltimore County 4Director of AthleticsGraham Neff (Georgia Tech 40Sports AdministratorStephanie Elison-JohnsHead CoachAllison Kwolek (William & Mary 40Associate Head CoachBill Olin (Rutgers 42)Assistant CoachMadison Carter (Penn State 42)Assistant CoachMarina Miller (Clemson 42)Director of OperationsSam Sorrell (Clemson 42)Athletic TrainerAmanda TayStrength & Conditioning CoachErika TroutmSports Nutrition FellowCaroline KlingAssociate Director/Academic ServicesChelsea Ingers	Conference	Atlantic Coast Conference
Director of AthleticsGraham Neff (Georgia Tech 'GSports AdministratorStephanie Elison-JohnsHead CoachAllison Kwolek (William & Mary 'GAssociate Head CoachBill Olin (Rutgers 'GAssistant CoachMadison Carter (Penn State 'GAssistant CoachMarina Miller (Clemson 'GDirector of OperationsSam Sorrell (Clemson 'GAthletic TrainerAmanda TayStrength & Conditioning CoachErika TroutmSports Nutrition FellowCaroline KlingAssociate Director/Academic ServicesChelsea Ingers	Facility/Year (Capacity)	Clemson Lacrosswe Field (1,000)
Sports AdministratorStephanie Elison-JohnsHead CoachAllison Kwolek (William & Mary '0'Associate Head CoachBill Olin (Rutgers '1'Assistant CoachMadison Carter (Penn State '2'Assistant CoachMarina Miller (Clemson '2'Director of OperationsSam Sorrell (Clemson '2'Athletic TrainerAmanda TayStrength & Conditioning CoachErika TroutmSports Nutrition FellowCaroline KlingAssociate Director/Academic ServicesChelsea Ingers	President	Dr. James P. Clements (Maryland-Baltimore County '85)
Head CoachAllison Kwolek (William & Mary 'CAssociate Head CoachBill Olin (Rutgers 'CAssistant CoachMadison Carter (Penn State 'CAssistant CoachMarina Miller (Clemson 'CDirector of OperationsSam Sorrell (Clemson 'CAthletic TrainerAmanda TayStrength & Conditioning CoachErika TroutmSports Nutrition FellowCaroline KlingAssociate Director/Academic ServicesChelsea Ingers	Director of Athletics	Graham Neff (Georgia Tech '06)
Associate Head CoachBill Olin (Rutgers 'Assistant CoachMadison Carter (Penn State 'Assistant CoachMarina Miller (Clemson 'Director of OperationsSam Sorrell (Clemson 'Athletic TrainerAmanda TayStrength & Conditioning CoachErika TroutmSports Nutrition FellowCaroline KlingAssociate Director/Academic ServicesChelsea Ingers	Sports Administrator	Stephanie Elison-Johnson
Assistant CoachMadison Carter (Penn State '2Assistant CoachMarina Miller (Clemson '2Director of OperationsSam Sorrell (Clemson '2Athletic TrainerAmanda TayStrength & Conditioning CoachErika TroutmSports Nutrition FellowCaroline KlingAssociate Director/Academic ServicesChelsea Ingers	Head Coach	Allison Kwolek (William & Mary '03)
Assistant CoachMarina Miller (Clemson '2Director of OperationsSam Sorrell (Clemson '2Athletic TrainerAmanda TayStrength & Conditioning CoachErika TroutmSports Nutrition FellowCaroline KlingAssociate Director/Academic ServicesChelsea Ingers	Associate Head Coach	Bill Olin (Rutgers '10)
Director of OperationsSam Sorrell (Clemson '2Athletic TrainerAmanda TayStrength & Conditioning CoachErika TroutmSports Nutrition FellowCaroline KlingAssociate Director/Academic ServicesChelsea Ingers	Assistant Coach	Madison Carter (Penn State '20)
Athletic TrainerAmanda TayStrength & Conditioning CoachErika TroutmSports Nutrition FellowCaroline KlingAssociate Director/Academic ServicesChelsea Ingers	Assistant Coach	Marina Miller (Clemson '23)
Strength & Conditioning CoachErika TroutmSports Nutrition FellowCaroline KlingAssociate Director/Academic ServicesChelsea Ingers	Director of Operations	Sam Sorrell (Clemson '20)
Sports Nutrition FellowCaroline KlingAssociate Director/Academic ServicesChelsea Ingers	Athletic Trainer	Amanda Taylor
Associate Director/Academic Services Chelsea Ingers	Strength & Conditioning Coach	Erika Troutman
		Caroline Klinger
First Vear of Lacrosse 20		Chelsea Ingersoll
	First Year of Lacrosse	2023
Seasons of Lacrosse	Seasons of Lacrosse	2
Overall Record 23-	Overall Record	23-12

TIGERS IN THE POLLS				2024	STAT	<b>LEA</b>	DERS	
Week	IWLCA/ILWomen	USA Lacrosse	Catego	ry	Playe	r		No.
Preseason	23	Considered	Points		Claire	Bockst	ie	59
1	21	Considered	Goals		Claire	Bockst	ie	41
2	19	20	Assists		Natali	e Shurtl	leff	20
3	18	19	Draw Co	ontrols	Ella Li	ttle		68
4	20	20	Ground	Balls	Bella	Karstier	ı	33
5	20	Considered	Caused	Turnovers	Paris	Masarad	cchia	23
6	RV	*		10		NIZIN	00	
7	RV	*		AC	U KA	NKIN	62	
8	RV	*	1.	Syracuse		6.	Duke	
9	RV	*	2.	Notre Da	me	7.	Clems	on
10	RV	*	3.	Boston C	ollege	8.	Virgini	a Tech
11	RV	*	4.	North Ca	rolina	9.	Louisv	ille
			5.	Virginia		10.	Pitt	

## HISTORICAL TIMELINE

February 11, 2023 Clemson wins inaugural game vs.

Wofford 23-1 **March 11, 2023** Clemson gets their first win over an ACC & top 25 ranked opponent against No. 13 Duke **March 13, 2023** Clemson earns their first official top 25 ranking **March 14, 2023** 

#### Clemson player, Emily Lamparter, named IWCLA National Player of the Week and ACC Player of the Week, Sofia Chepenik for the first time **March 14, 2023** Head Coach Kwolek announces her breast cancer diagnosis

#### April 1, 2023

Head Coach Allison Kwolek returns to the sidelines after missing two games for treatment June 28, 2023

Bill Olin promoted to Associate Head Coach July 12, 2023

Marina Miller hired as Assistant Coach

January 10, 2024 Clemson moves into its new facility February 10, 2024 Clemson playes first game in new lacrosse complex

#### Radakovich announces the addition of lacrosse program **August 2, 2021** Allison Kwolek named Head Coach **August 24, 2021** Madison Carter hired as Assistant Coach **September 22, 2021** Sam Sorrell hired as Director of

Clemson Director of Athletics Dan

Operations **November 12, 2021** Clemson announces inagural signing class

January 26, 2022 Clemso Clemson announces Women's Sports facility Facility Plan

2024 Clemson Lacrosse

## **2024 NUMERICAL ROSTER**



#	Player	Position	Year	Height	Hometown	<b>Previous School</b>	Pronunciation
1	Ella Little	Midfield	Senior	5'9	Baltimore, Md.	UNC	
2	Alex Scialdone	Attack	Freshman	5'5	Yorktown Heights, NY		Scal-dOHne
3	Camryn Pfundstein	Midfield	Freshman	5'6	Annapolis, Md.		Fund-StINE
4	Paris Masaracchia	Defense	Sophomore	5'9	Enola, Pa.		moss-ah-RAH-ke-ah
5	Ava Delyra	Goalie	Sophomore	5'5	Charleston, S.C.		duh-LEER-ah
6	Jasmine Stanton	Attack	Freshman	5'3	Woodbine, Md.		
7	Sara Palmisano	Attack	Senior	5'7	Delray Beach, Fla.	Denver	pol-muh-SAH-no
8	Bella Karstien	Defense	Senior	5'9	Reading, Pa.	Louisville	CAR-stEEn
9	Blair Byrne	Midfield	Freshman	5'7	Urbana, Md.		Burn
10	Regan Byrne	Attack	Freshman	5'7	Urbana, Md.		Burn
11	Kasey Beach	Midfield	Sophomore	5'5	Bedford, N.H.		
12	Katie Castiello	Attack	Graduate	5'9	Bethesda, Md.	Cornell	Cast-E-EL-lo
13	Callie Roseberry	Midfield	Sophomore	5'9	Larchmont, N.Y.		
14	Caitlin McElwee	Attack	Sophomore	5'9	Phoenix, Md.	JMU	MACK-el-way
16	Erin Hickey	Midfield	Sophomore	5'4	Farmingdale, N.Y.		-
17	Anna Brown	Midfield	Freshman	5'6	Kennett Square, Pa.		
18	Ariana Kline	Defense	Graduate	5'4	Reading, Pa.	UConn	Arr-ee-ah-NAH
19	Nakeeya McCardell	Defense	Senior	5'6	Missouri City, Texas	Oregon	nah-KEE-uh muh-CAR-dell
20	Kayla Macleod	Attack	Freshman	5'9	Roswell, Ga.	Ū	Muh-Cloud
21	Bella D'Gracia	Defense	Senior	5'5	Manorville, N.Y.	Marist	duh-GRAW-see-uh
22	Tanner Scarola	Attack	Sophomore	5'8	Huntington, N.Y.		ScUH-RO-la
23	Kerri Thornton	Attack	Graduate	5'5	Stony Brook, N.Y.	Towson	
24	Shannon Brazier	Midfield	Graduate	5'10	Stony Brook, N.Y.	Cornell	braE-sZ-er (think frazier)
25	Emma Tilson	Midfield	Graduate	5'4	Eldersburg, Md.	Maryland	
26	Hanna Hilcoff	Attack	Graduate	5'9	Jupiter, Fla.	Oregon	
27	Natalie Shurtleff	Midfield	Freshman	5'5	Cockeysville, Md.	0	
28	Summer Agostino	Midfield	Junior	5'6	South Setauket, N.Y.	Boston College	Ah-gah-StEEn-oh
29	Emily Lamparter	Goalie	Junior	5'7	Lake Wylie, S.C.	Maryland	<b>y</b>
33	Krissy Kowalski	Goalie	Graduate	5'5	Manhasset, N.Y.	Penn	
34	Jordan DeBlasio	Defender	Sophomore	5'5	Mount Sinai, N.Y.	Syracuse	
38	Claire Bockstie	Attack	Graduate	5'4	Forest Hill, Md.	UMBC	Bock-StEE
45	Demma Hall	Midfield	Junior	5'7	Sykesville, Md.	Maryland	

## **2024 BROADCAST ROSTER**



Jr. • M • 5-9 Baltimore, Md. • UNC



#2 Alex Scialdone Fr. • A • 5-5 Yorktown Heights, N.Y. •Yorktown



#3 Camryn Pfundstein Fr. • M • 5-6 Enola, Pa. • Bishop Shanahan HS

LEMSO

#9 Blair Byrne

Fr. • M • 5-7

Urbana, Md. • Glenelg Country School

LEMS!

#16 Erin Hickey

Soph • M • 5-4

Farmingdale, N.Y. • Farmingdale HS



Soph. • D • 5-9 Enola, Pa. • Bishop Shanahan HS



#5 Ava Delyra Soph. • G • 5-5 Charleston, S.C. • Wando HS



Fr. • A • 5-3 Woodbine, Md. • Century HS



Gr. • A • 5-9 Bethesda, Md. • Cornell



Sr. • D • 5-6 Missouri, Texas • Oregon



Gr. • M • 5-4 Eldersburg, Md. • Maryland



#34 Jordan DeBlasio Soph. • D • 5-5 Mount Sinai, N.Y. • Syracuse



Sr. • A • 5-7 Delray Beach, Fla. • Denver



Soph. • M • 5-9 Larchmont, N.Y. • Mamaroneck HS



Fr • A • 5-9 Roswell, GA. • Roswell HS



#26 Hanna Hilcoff Gr. • A • 5-9 Jupiter, Fla. • Oregon



#45 Demma Hall Ir. • M • 5-7 Sykesville, Md. • Maryland



Reading, Pa. • Louisville




Soph. • A • 5-9 Phoenix, Md. • JMU



#21 Bella D'Gracia Jr. • D • 5-5 Manorville, N.Y. • Marist



#27 Natalie Shurtleff Fr. • M • 5-5 Cockeysville, Md. • St. Paul's



Gr. • A • 5-7 Forest Hill, Md. • UMBC





#28 Summer Agostino Jr. • M • 5-6 South Setauket, N.Y. • Boston





Lake Wylie, S.C. • Maryland









Gr. • G • 5-5 Manhasset, N.Y. • Penn

Reading, Pa • UConn

116



Sam Sorrell Director of Operations 2nd season



**ALLISON KWOLEK** Head Coach 2nd season Previously head coach at Richmono






MADISON CARTER Assistant Coach 2nd seasor Previously played at Penn State

**2024 Clemson Lacrosse** 



@ClemsonWlax





Kennett Square, Pa. • Unionville HS

#23 Kerri Thornton





Jr. • G • 5-7



LIT	ILE				
5-9•	Baltimo	ore, MD.	• UNC 1	Fransfer	
G	Α	Pts	GB	DC	СТ
1	0	1	0	68	0
8	5	13	10	221	8
1	0	1	0	13	0
2	2	2	2	16	2
	5-9• G 1 8	G A 1 0 8 5 1 0	5-9 • Baltimore, MD. G A Pts 1 0 1 8 5 13 1 0 1	5-9 • Baltimore, MD. • UNC 1 G A Pts GB 1 0 1 0 8 5 13 10 1 0 1 0	5-9 • Baltimore, MD. • UNC Transfer G A Pts GB DC 1 0 1 0 68 8 5 13 10 221 1 0 1 0 13



			ALDON Yorktown				wn HS
	2024	G 6	A 5	Pts 11	GB 5	DC 0	СТ 0
SP	Season High	1	1	2	2	0	0

nd-StINE)

СТ

1



*			<b>PFUN</b> Annapol			
	2024	G O	A 0	Pts 0	GB 7	DC 1
MSON	Season High	0	0	0	2	1



PARIS So • D •						
	G	А	Pts	GB	DC	СТ
2024	2	1	3	27	40	23
Career	4	1	5	52	83	34
Season High	1	1	1	3	8	3
Career High	1	1	1	5	8	3



AVA DELYRA (duh-LEER-ah)										
So • G • 5-9 • Charleston, SC. • Wando HS										
	GA	Saves	Save%	GAAvg.						
2024	2	0	.000	7.784						
Career	2	2	.400	3.965						
Season High Career High	1 0	1 1								



		STAN Woodbin		Centur	y HS	
2024	G 17	A 5	Pts 22	GB 3	DC 0	СТ 1
Season High	5	1	6	1	0	1



	SAR/ Sr • A •
MA	2024 Career
LEMSO	Season High Career High

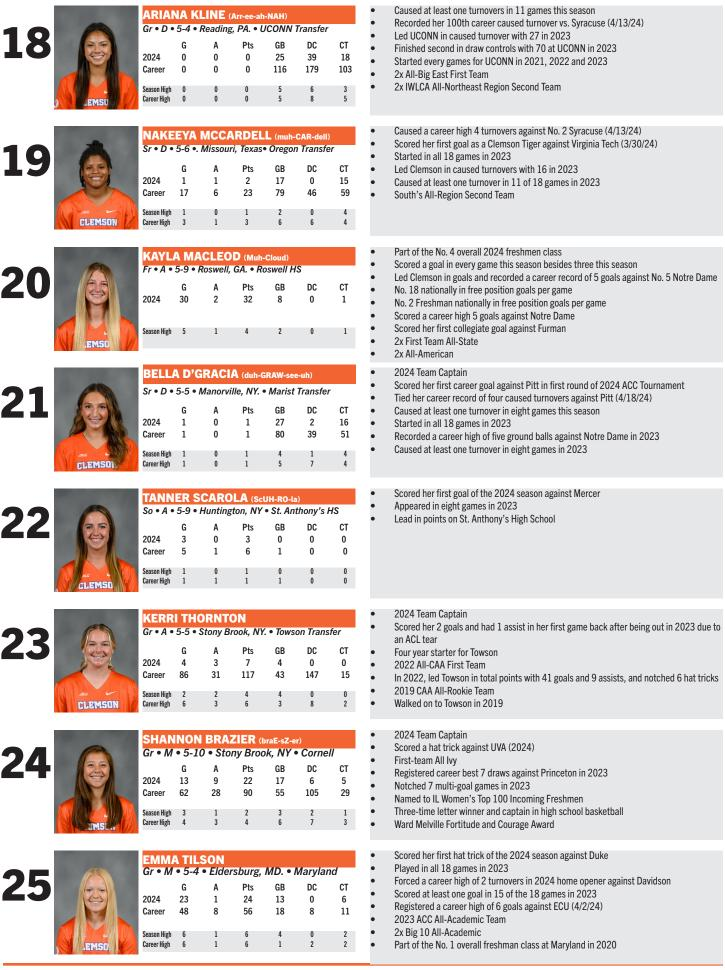
	SARA PALMISANO (pol-muh-SAH-no)									
1	Sr • A • 5-7 • Delray Beach, FL • Denver Transfer									
		G	Α	Pts	GB	DC	CT			
1	2024	2	0	2	3	0	0			
	Career	9	4	12	10	3	3			
	Season High	1	0	1	2	0	0			
	Career High	2	3	3	2	0	1			



	BELL	A K	ARSTI	EN (c/	AR-stEEn)	)	
			Reading,				r
		G	Α	Pts	GB	DC	CT
	2024	0	4	4	33	4	10
M	Career	15	14	29	67	27	21
LEMSI	Season High Career High	0 2	2 2	2 3	4 4	1 3	2 2

- 2024 Team Captain Registered her 200th career draw control against Pitt (4/18/24) Scored her first goal of the 2024 season in the last .5 seconds of the first half against VT
- Recorded a 2024 season high of 13 draw controls against Pitt (4/21/24) Leads Clemson in draw controls with 68 in 2024
- 2024 USA Lacrosse Preseason All-American Honorable Mention
- Led Clemson in draw controls in 2023 with 108 total
- 2023 USA Lacrosse All-American Honorable Mention & ACC All-Academic team NCAA D1 National Champion (2022 UNC)
- Scored her first goal for Clemson in her college debut against Davidson Part of the No. 4 overall 2024 freshmen class Charlie Murphy Award Recipient Totaled 232 points in high school Under Armour National Champion (Cony Command 2020)
- Under Armour All-America Selection 2020 All Section/All League 2022
- Part of the No. 4 overall 2024 freshmen class
- Four year starter on Varsity Lacrosse and Field Hockey
- Featured on 2023 All-American Watchlist
- Only sophomore in high school to make IAMM All-Conference
- Played on the winning Baltimore team in the 2022 All-America Showcase
- 2x Second Team All-County
- First team all County
- 2x Maryland USA Lacrosse All-American
- Recorded a career high of 8 draw controls against Duke in 2024
- Caused at least one turnover in every game this season but three
- Caused multiple turnovers in seven games in 2024 season
- Registered a career high of three caused turnovers against Furman in 2024
- Leads Clemson in caused turnovers in 2024 with 23
- Only Freshman to start all 18 games in 2023
- Led Clemson in ground balls in 2023 with 25
- 2023 ACC All-Freshman Team & ACC All-Academic Team
- Selected to 2024 US Women's U20 Training Team
- Appeared in five games in 2023, totaling 28:35 minutes in cage
- High School All-American, 2x All-State, 2021 Player of the Year, 2x Goalie of the year
- Registered a career high of five goals against ECU (4/2/24)
- Scored at least one goal in the last 5 games
- Scored her first goal in college against Coastal Carolina and went on to score a hat trick Part of the No. 4 overall 2024 freshmen class
- High School four sport athlete lacrosse, volleyball, indoor/outdoor track
- Lacrosse 3x First Team All-County, 2021 Lacrosse State Champion, Under Armour All-America Senior Game and 150 All-Star Team
- Indoor Track 3x First Team All-County, 7x County Champion, 4x Regional Champion, 2x State Champion
- Scored her first goal of the 2024 season against Queens
- Appeared in nine games in 2023
- Recorded a career high of three assists against Radford in 2023
- 2023 ACC All-Academic Team
- Participated in UPIC Internship in Summer 2023
- Leads Clemson in ground balls with 33
- Started in all 18 games in 2023
- 2023 ACC All-Academic Team
- 2021 ACC All-Freshman Team
- Recorded a career high of two goals vs. Cincinatti and Boston College in 2021





### **2024 Clemson Lacrosse**

ansfe



	HANN Gr • A •				egon Tra	ansfer	
E		G	Α	Pts	GB	DC	СТ
	2024	12	6	18	4	33	3
Sol-	Career	164	29	193	45	212	20
- 11	Season High	2	1	2	1	10	1
SON	Career High	7	3	8	3	10	1
1	NATA	LIE S	HURT	LEFF			



G A Pts GB DC CT 2024 21 20 41 21 35 11	/
2024 21 20 41 21 33 11	-
Career High 3 3 6 3 5 3	}

28



**CLEMS** 

SUMN Jr • M •						
	G	Α	Pts	GB	DC	СТ
2024	9	5	14	15	7	6
Career	10	5	15	16	9	7
Season High Career High	2 2	3 3	5 5	2 1	2 2	2 1



3	EMILY Jr • G •				Maryland	Tr
	2024 Career	GA 157 292	Saves 136 292	Save% .464 .471	GAAvg. 11.055 10.324	
150	Season Best Career Best	2 0	16 16			



	KRISS	SY K	OWAL	SKI					
	Gr • G • 5-5 • Manhasset, NY. • Penn Transfer								
<b>N</b> .		GA	Saves	Save%	GAAvg.				
	2024	21	22	.512	8.539				
T	Career	266	274	.507	8.605				
LP W	Season High	0	9						
DN	Career High	0	17						



1			DEBLA				
	So • D •	5-5 •	Mount S	inai, NY	7. • Syrad	cuse Tra	nsfer
k		G	А	Pts	GB	DC	СТ
	2024	0	0	0	1	0	0
	Career	0	0	0	2	0	1
	Season High Career High	0 0	0 0	0 0	1 1	0 0	1 1



			OCKST				
	Gr • A •	5-4 •	Forest H	ill, MD.	• UMBC	Tranfer	
		G	Α	Pts	GB	DC	СТ
A	2024	41	18	59	10	3	2
1	Career	204	66	270	35	10	12
	Season High Career High	6 6	5 5	9 8	2 3	1 3	1 2



DEMN Jr • M •			lle, MD •	Maryla	nd Trans	sfer-
	G	Α	Pts	GB	DC	СТ
2024	5	4	9	8	0	0
Career	6	4	10	8	1	0
Seasonr High	2	3	4	2	0	0
Career High	2	2	2	2	1	0

- 2024 USA Lacrosse Preseason All-American Honorable Mention
- Started in all 18 games in 2023 Led Clemson in scoring with a career high of 51 goals in 2023
- Recorded a carrer high of 12 assists in 2023
- Finished No. 7 in ACC for Goals Per Game, averaging 2.94 per game in 2023
- Scored the first goal in Clemson Lacrosse history in game opener within first 40 seconds Scored at least one goal in 16 of the 18 games in 2023
- Scored at least 3 goals in 9 of the 18 games in 2023
- Became the quickest player to reach 100 goals in Oregon lacrosse history
- Scored game tying and game winning goal in OT vs. Pitt (4/18/24)
- Scored a hat trick in the last two games
- Leads Clemson in assists with 20
- Scored a hat trick in her college debut against Davidson
- No. 5 Freshman nationally & No. 2 in the ACC in assists
- Career high game vs Duke with 6 points, 3 assists & 3 goals
- Part of the No. 4 overall 2024 freshmen class
- No. 2 ranked Freshman in 2024 class
- Had a career high game against Pitt in first round of ACC Tournmanet with 5 points, two goals and three assists (4/21/24)
- Saw action in five games in 2023 and 2022 at Boston College
- No. 3 ranked Freshman
- Under Armor All-American
- USA Lacrosse All-American
- Multi-sport athlete in High School (lacrosse, soccer, basketball)
- No. 15 nationally & No. 1 in ACC in saves percentage
- Started in all 18 games in 2023
- IWLCA Defensive Player of the Week (3/14/23)
- Honorable Mention for IL Midseason All-American awards in 2023
- Recorded 3 shutouts in 2023 (Furman, Winthrop, and Gardner Webb)
- Tied career high of 16 saves against UNC (3/9/24)
- 2023 ACC All-Academic Team
- No. 1 goalie ranked in her freshmen class
- Recorded a season high of 9 saves against Boston College
- Appeared in 10 games in 2023, recording 274 minutes
- 2023 ACC All-Academic Team
- 2022 Honorable Mention All-Ivy
- Ivy League Defensive Player of the Week (3/21/22)
- 2x IWLCA Academic Honor Roll
- Appeared in 13 games for Syracuse in 2023
- Under Armour All-American
- 2019 Freshman Rookie of the Year No. 46 ranked Freshman in 2023
- Claimed Clemson's school record with 9 total points against Davidson (2024)
- Scored at least a hat trick in eight games (2024) Scored in every game this season besides one
- Tied career high 6 goals against Mercer (2024)
- Leads Clemson in goals and points this season (2024)
- No. 10 among all active players in career goals with 202
- 2023 American East Co-Attacker of the Year
- Led the American East in points per game and finished fourth in goals per game in 2023
- Scored her first goal as a Tiger against Mercer (2024) Had a career high game against Wofford (3/11/24) - 4 points, 3 assists & 2 ground balls Appeared in three games for Maryland in 2023
- No. 3 ranked recruit in her Freshmen Class by Inside Lacrosse 2021 USA Today Women's Lacrosse National Player of the Year
- 2021 Carroll County Lacrosse Player of the Year
- Team Captain of her high school lacrosse team in 2021

## HEAD COACH ALLISON KWOLEK

Since being hired on August 2, 2021, Head Coach Allison Kwolek has established Clemson lacrosse as one of the nations premiere programs. She recruited her first two classes in three months time and then brough on board transfers from across the country to solidify her inagural roster. The 2027 class that Kwolek recruited was named the No. 4 overall class in the country. Unlike other first year programs, Clemson jumped right into playing games when its players arrived on campus in August of 2022.

Coach Kwolek led the Tigers to win four games in the ACC, upset No. 13 Duke, be ranked in the top 25 nationally for nine straight weeks, earn an automatic bid to the ACC quarterfinals and finish sixth in the ACC. She coached two players to earn ACC All-Freshmen Team, two players to the South's All-Region Second Team, and one player to Honorable Mention for USA Lacrosse's All-American Team.

That spring, not only did Kwolek have to navigate coaching a brand new team through their first season, but she also had to fight breast cancer. After upsetting No. 13 Duke, Kwolek announced her diagnosis to the public and began treatment. Coach Kwolek would only miss several games before returning to the sidelines.

Before Clemson, Kwolek has served as head coach at the University of Richmond since 2013, which includes a 64-16 (.800) winning percentage, a 27-5 conference record and two conference tournament and two league regular-season championships in the past five seasons. Richmond was nationally ranked in the top-10 each of the last two seasons and has qualified for the NCAA postseason in two of the last three tournaments, which doesn't include the 2020 season in which the Spiders started 7-0 and defeated No. 6 UVa before the season was cut short due to COVID-19. The Spiders have enjoyed their most successful run in their program's history under Kwolek's leadership. When the William and Mary graduate took over the program in 2013, Richmond had accumulated just 10 winning seasons since their inaugural season in 1983. Kwolek racked up seven winning records in 2017 her nine seasons as the head coach.

Kwolek's success was not limited to the regular season, although she did garner two A10 regular-season championships over the past five campaigns. The Spiders are 11-5 in postseason play under Kwolek, including a 3-0 run in the 2019 A10 Tournament, culminating in being crowned conference champions for a second-straight year. Kwolek has qualified for seven straight A10 Tournaments and has reached the championship game in six of those appearances. She has coached five Atlantic 10 Players of the Year, along with numerous all-conference selections. Two of her players have been named to the watch list for the Tewaaraton Award, a recognition earned by the best player in NCAA men's and women's lacrosse.

Prior to her time at Richmond, she served as an assistant at the College of William and Mary, Columbia University, and Dartmouth College. Formerly known as Allison Evans, Kwolek was an All-CAA midfielder at William & Mary and defender on the USA Team. She was inducted into the Lacrosse Hall of Fame, Potomac Chapter in February 2015 and named to the William & Mary Athletics Hall of Fame in 2020.





### KWOLEK COACHING RECORD

Year	School	W-L	NCAA
2024	Clemson	6-2	
2023	Clemson	12-6	
2021	RIchmond	10-2	
2020	Richmond	7-0	
2019	Richmond	17-4	First Round
2018	Richmond	16-4	First Round
2017	Richmond	14-6	
2016	Richmond	9-10	
2015	Richmond	10-9	
2014	Richmond	11-7	
2013	Richmond	11-7	
2012	Dartmouth	12-5	First Round
2011	Dartmouth	11-5	First Round
2010	Columbia	6-8	
2009	William & Mary	11-7	

#### **OVERALL HEAD COACHING RECORD**

School	Seasons	Years	W-L	Win %
Clemson	2	2022-present	23-12	.657
Richmond	9	2013-2021	64-16	.800
Total	11	2013-present	87-29	.75

### **HEAD COACH - Fast Facts**

Born: July 22, 1981 in New Jersey. Lived in Bangkok, Thailand until she was six years old and then grew up in Annandale, VA

Education: Bachelor's degree in psychology from William & Mary '03 and Master's degree in sports management from Columbia '12

Playing Experience: All-CAA midfielder at William & Mary ('99 - '03) & defender on USA team ('04)

Coaching Experience: Richmond head coach (2013-21), William & Mary asst. coach (2008-09), Columbia asst. coach (2009-10), Darmoth asst. coach (2011-12)

Family: Wife to Mark Kwolek and mother to Olivia Kwolek

## **SEASON OUTLOOK**



Coming off of an impressive inaugural season, Clemson will be playing its second season at their lakefront stateof-the-art lacrosse stadium. For the first time in program history, Clemson sold season and single game tickets in addition to offering a unique tailgating experience as an add-on to enhance the gameday experience

"We're excited for Clemson fans to have the opportunity to see some great lacrosse as we open our world-class facility this spring," said Head Coach Allison Kwolek. "We look forward to this competitive slate, and building on what we accomplished last year."

The new facilities, which feature a 1,000-seat stadium and a 9,000-squarefoot operations building, make Clemson the only school in the country to have a stadium and facility solely designated to its women's lacrosse program. Their operations building houses coaches offices, an athletic training room, a locker room, a player lounge, and a hype tunnel. Adjacent to its own facilities is the brand new Athletic Recovery Center which includes space for sports science, nutrition and sports medicine.

In addition to Head Coach Allison Kwolek, Clemson is led by Associate Head Coach Bill Olin and Assistant Coaches Madison Carter and Marina Miller. At the end of fall ball, the team voted in Ella Little, Bella D'Gracia, Shannon Brazier and Kerri Thornton as this year's captains.

The team's roster is made up of eight freshmen, nine sophomores, three juniors, five seniors and nine graduates. 17 players return from the inaugural roster, while eight freshmen and eight transfers join the Tigers for their first season.

In its inaugural season last year, Clemson finished the regular season 12-5 with a 4-5 record against ACC opponents. The season was highlighted by an 11-10 upset over No. 13 Duke and a top 25 national ranking for nine straight weeks. Several returning Tigers earned postseason awards for their impressive seasons, namely Paris Masaracchia (ACC All-Freshman & USA U20 Training Team), Nakeeya McCardell (South's All-Region Second Team), and Ella Little (USA Lacrosse All-American Honorable Mention). After narrowly missing a bid to the NCAA Tournament last year, the Tigers head into the 2024 season eager to prove themselves worthy to go dancing in May.

Throughout the season, Clemson will play a total of 16 games, including seven non-conference opponents, nine ACC opponents, eight home games and eight away games. Clemson will play several opponents for the first time in school history, including Davidson, Coastal, Mercer, Queens, and ECU.

Clemson will open its season at home on

Saturday, February 10 against Davidson at 2:00 p.m. The following week Clemson will travel down the road to Greenville, S.C. where they will play Furman at 6:00 p.m. Then after hosting another non-conference opponent in Coastal on Saturday, February 17 at noon, Clemson will travel to Durham, N.C. to face Duke, their first ACC opponent, on Saturday, February 24 at 1:00 p.m.

Then Clemson will come back home to host UVA on Saturday, March 2 at 1:00 p.m. To break up ACC play, Clemson will go play at Mercer on Tuesday, March 5 at 12:00 p.m before coming back home to play UNC on Saturday, March 9 at 3:00 p.m. After that, Clemson has two back-to-back road games with Wofford on March 11 and then Louisville on March 17.

The Tigers will then return to Clemson for a three-game homestand, starting with Notre Dame on March 22, then Queens College on March 24, and then Virginia Tech on March 30. Up next, Clemson will travel to play ECU on Tuesday, April 2 at 5:00 p.m. Clemson's slated to close out the regular season with three straight ACC opponents. First, Clemson is set to play at Boston College on Sunday, April 7 at 12:00 p.m., at home against Syracuse for their senior game on Saturday, April 13 at 12:00 p.m. and then finally at Pitt on Thursday, April 18 at 4:00 p.m

## **NEW FACILITY**



For the first time in program history, Clemson lacrosse will play in its new state of the art stadium on the banks of Lake Hartwell for the 2024 season.

The stunning new stadium is a part of Clemson's \$37M Women's Athletics Facility Expansion Project that features lakefront facilities for Clemson's lacrosse, gymnastics and rowing teams. Clemson lacrosse's new stadium includes bleacher seating for 2,000 fans, artificial turf, and a 9,000 square foot operations complex, including coaches offices, locker rooms, player lounge and other amenities. These new facilities makes Clemson Lacrosse home to the only school to have a stadium and facility be soley designated to its women's lacrosse program.

In addition to the lacrosse specific facilities, there is a brand new 10,000 square foot training and recovery center for the lacrosse team to share with gymanasitcs and rowing with designed space for sports science, nutrition, sports medicine, and strength and conditioning.



## **STATS**

#### The Automated ScoreBook Clemson Combined Team Statistics All games (as of Apr 22, 2024)

ALL GAMES         11-6         4-4         6-2         1-0           CONFERENCE         4-6         1-4         2-2         1-0           NON-CONFERENCE         7-0         3-0         4-0         0-0           Date         Opponent         Score         Att         ###1/A         2-2         1-0           Feb 10         DATIDON         w         10-5         1071         3-0         4-0         0-0           Constrance         Value         10-10         1245         10         10-0         10-0           Feb 10         DATIDON         w         10-10         1246         12-34         12-44         10-0         13-30         0-0           Free 2         At Merce 78         Value         13-11         10-0         12-3         12-44         10-0         13-3         0-0         0-0           War 07         95 UNC         L         9-11         346         234         14-44         10-0         13-30         0-0         0-0         13-33         10-0         17-6         0-0         14-34         10-0         13-33         10-0         17-6         0-0         14-34         10-0         13-33         10-0         17-6		<b>RECORD:</b>		OVE	RALL	НОМЕ	AV	VAY			NEU	TRA	L		
CONFERENCE         1-6         3-0         2-2         1-0           Date         Oponent         Score         Att         Score         Att           Teo 10         DAVIDSON         W 10-10         1246         Bio Construction         Score         Att           Teo 10         DAVIDSON         W 10-10         1246         Bio Construction         Score         Att           Teo 10         DAVIDSON         W 10-5         1071         20         Att         Bio Construction						4-4								-	
NON-CONFERENCE         7-0         3-0         4-0         0-0 Pati Doponent Pertual Pertual Pertual Pertual Pertual Pertual Pertual Pertual Pertual Pertual Pertual Pertual Pertual Pertual Pertual Pertual Pertual Pertual Pertual Pertual Pertual Pertual Pertual Pertual Pertual Pertual Pertual Pertual Pertual Pertual Pertual Pertual Pertual Pertual Pertual Pertual Pertual Pertual Pertual Pertual Pertual Pertual Pertual Pertual Pertual Pertual Pertual Pertual Pertual Pertual Pertual Pertual Pertual Pertual Pertual Pertual Pertual Pertual Pertual Pertual Pertual Pertual Pertual Pertual Pertual Pertual Pertual Pertual Pertual Pertual Pertual Pertual Pertual Pertual Pertual Pertual Pertual Pertual Pertual Pertual Pertual Pertual Pertual Pertual Pertual Pertual Pertual Pertual												-			
Date         Opponent         Score         Att         ##PAYER         GP         G         A Pts         Shup Dn         GB         DC         Face           Reb 10         DAVIDSON         w         19-10         124         18         50         18         50         10         3         0         0         10         3         0         0         0         3         0         0         0         3         0         0         0         3         0         0         0         3         0         0         0         3         0         0         0         0         0         0         0         0         0         0         0         0         0         0         0         0         0         0         0         0         0         0         0         0         0         0         0         0         0         0         0         0         0         0         0         0         0         0         0         0         0         0         0         0         0         0         0         0         0         0         0         0         0         0         0         0 <td></td> <td></td> <td></td> <td></td> <td>-</td> <td></td> <td></td> <td></td> <td></td> <td></td> <td>_</td> <td>-</td> <td></td> <td></td> <td></td>					-						_	-			
Feb 10DAVIDSONw19-10124638Cline Bockste1411859103010300101010101010101010101010101010101010101010101010101010101010101010101010101010101010101010101010101010101010101010101010101010101010101010101010101010101010101010101010101010101010101010101110111011111111101111111111111111111111111111111111111111111111111111111111111111111111111111111111111111111111111111111111111111111111111111<			NCL	1	-0	J-0	4	-0			0	-0			
Feb 10DAVIDSONw19-10124638Cline Bockste1411859103010300101010101010101010101010101010101010101010101010101010101010101010101010101010101010101010101010101010101010101010101010101010101010101010101010101010101010101010101010101010101010101010101110111011111111101111111111111111111111111111111111111111111111111111111111111111111111111111111111111111111111111111111111111111111111111111<	Date	Opponent		Score	Att.	## PLAYER	GP	G	А	Pts	Sh U	lo Dr	GB	DC	Faceoff
Feb 1at Furmanw11-517310Regan Byrne15363380601510-0Feb 2COASTAL CARCINAw10-51072312244001300Feb 2At Dukev20-11346251731122440013000Feb 2at Dukev21-11346255510131224340010000000000000000000000000000000000000000000000000000000000000000000000000000000000000000000000000000000000000000000000000000000000 </td <td></td> <td></td> <td>W</td> <td></td>			W												
He b1       CLOS IA CAROLINA       W       10-5       10/1       22       23       24       44       40       0       13       0       0         * Re 24       pt 23       pt 24       pt 23       pt 24       pt 23       pt 24       pt 23       pt 24       pt 24       pt 23       pt 24       pt 24       pt 24       pt 24        pt 24       pt 24 </td <td>Feb 14</td> <td>at Furman</td> <td>W</td> <td>11-5</td> <td></td> <td><b>S</b>. <b>1</b></td> <td></td> <td></td> <td></td> <td></td> <td></td> <td></td> <td></td> <td></td> <td></td>	Feb 14	at Furman	W	11-5		<b>S</b> . <b>1</b>									
* Feb 24       at Duke       w       20-11       346       22       21       24       24       49       0       0       13       0       0         Mar 05       at Mercer       w       22-10       137       13       9       22       31       0       0       13       0       0       13       0       0       13       0       0       13       0       0       13       0       0       13       0       0       13       0       0       13       0       0       13       0       0       13       0       0       13       0       0       13       0       0       13       0       0       13       0       0       10       0       0       0       0       0       0       0       0       0       0       0       0       0       0       0       0       0       0       0       0       0       0       0       0       0       0       0       0       0       0       0       0       0       0       0       0       0       0       0       0       0       0       0       0       0	Feb 17	COASTAL CAROLINA	W	16-5	1071										
	* Feb 24	at Duke	W	20-11	346						-				
Mer 09at Mer 05at Mer 02at Mer 05at Mer 04Number 05at Mer 05at Mer 05at Mer 05at Mer 04at 0113000000000000000000000000000000000000000000000000000000000000000000000000000000000000000000000000000000000000000000000000000000000000000000000000000000000000000000000000000000000000000<	*CMar 02	#14 VIRGINIA	L	13-18	1068										
<ul> <li>Mare 11 at Wolford</li> <li>Mar 11 at Wolford</li> <li>Mar 12 at Wolford</li> <li>Mar 24 QU</li> <li>Mar 21 at Wolford</li> <li>Mar 24 QU</li> <li>Mar 21 at Wolford</li> <li>Mar 24 QU</li> <li>Mar 21 at Wolford</li> <li>Mar 24 QU</li> <li>Mar 24 At Basto Colleg</li> <li>Mar 24 SYRAUSE</li> <li>Mar 24 State Attempts</li> <li>Mar 25 State Attempts</li> <li>Mar 25 State Attempts</li> <li>Mar 24 State Attempts</li> <li>M</li></ul>	Mar 05	at Mercer	W	22-10	137				-		-				
* Mar 12 at Louisville 12 13 402 9 * Mar 22 $\neq$ SND 12 12 16 0 0 0 5 5 0 0 0 * Mar 24 QU * 2 12 16 0 0 0 5 5 0 0 0 * Mar 24 QU * 2 12 16 0 0 0 5 5 0 0 0 * Mar 24 QU * 2 12 16 0 0 0 5 5 0 0 0 0 * Mar 24 QU * 2 12 16 0 0 0 5 5 0 0 0 0 * Mar 24 QU * 2 12 16 0 0 0 15 0 0 0 0 0 0 0 * Mar 24 QU * 2 12 16 0 0 0 15 0 0 0 0 0 0 0 * Mar 20 XIRGINIA TECH * 154 990 * Mar 20 XIRGINIA TECH * 154 990 * Apr 07 at 44 Boston College L 416 2439 * Apr 18 at Pitt * 10 17-7 112 * Apr 18 at Pitt * 10 12 11 32 * Apr 18 at Pitt * 10 12 11 0 0 17 0 0 0 0 0 0 0 0 0 0 0 0 0 0 0	* Mar 09	#8 UNC	L	9-18	964	14 Caitlin McElwee		13	0	13	33	5 C	9		0-0
***********************************	Mar 11	at Wofford	W	23-4	241								-		
Imar 22 $4 \times 30$ $100$ $100$ $13 \times 14$ $21 \times 4$ $747$ $18 \times 22$ $4 \times 30$ $13 \times 14$ $14 \times 14$ $10 \times 5$ $0 \times 0-0$ $4 \times 100$ $4 \times 16 \times 143$ $12 \times 5$ $4 \times 90$ $0 \times 6$ $0 \times 0-0$ $4 \times 100$ $4 \times 16 \times 143$ $12 \times 14$ $3 \times 7$ $7 \times 10 \times 5$ $0 \times 0-0$ $4 \times 100$ $4 \times 16 \times 11$ $23 \times 170 \times 100$ $23 \times 100 \times 120 \times 100 \times 1$	* Mar 16	at Louisville	L	12-13	402										
Mm r24       QU       W r144       447       45       Demma Hall       12       5       4       9       9       0       8       0       0         Apr 02       at East Carolina       w       17-7       112       22       Tanner Scarola       4       3       0       3       5       0       0       0       0       0       0       0       0       0       0       0       0       0       0       0       0       0       0       0       0       0       0       0       0       0       0       0       0       0       0       0       0       0       0       0       0       0       0       0       0       0       0       0       0       0       0       0       0       0       0       0       0       0       0       0       0       0       0       0       0       0       0       0       0       0       0       0       0       0       0       0       0       0       0       0       0       0       0       0       0       0       0       0       0       0       0       0	* Mar 22	#5 ND	Lo2	13-14	638										
**         Mar 30         VIRGINA TECH         w         15-4         990         23         Kerri Thornton         4         3         7         7         1         0         5         0         0         0         0         0         0         0         0         0         0         0         0         0         0         0         0         0         0         0         0         0         0         0         0         0         0         0         0         0         0         0         0         0         0         0         0         0         0         0         0         0         0         0         0         0         0         0         0         0         0         0         0         0         0         0         0         0         0         0         0         0         0         0         0         0         0         0         0         0         0         0         0         0         0         0         0         0         0         0         0         0         0         0         0         0         0         0         0         0         0	Mar 24	QU	W	21-4	747				-						
Apr 02       at East Carolina       w       17-7       112       22 Tanner Scarola       4       3       0       3       5       0       0       0       0       0       0       0       0       0       0       0       0       0       0       0       0       0       0       0       0       0       0       0       0       0       0       0       0       0       0       0       0       0       0       0       0       0       0       0       0       0       0       0       0       0       0       0       0       0       0       0       0       0       0       0       0       0       0       0       0       0       0       0       0       0       0       0       0       0       0       0       0       0       0       0       0       0       0       0       0       0       0       0       0       0       0       0       0       0       0       0       0       0       0       0       0       0       0       0       0       0       0       0       0       0       0<	* Mar 30	VIRGINIA TECH	W	15-4	990				-						
* $4pr$ 13 # 2 SYRACUSE is the first set of the set of	Apr 02	at East Carolina	W	17-7	112		4	3				0 0	0	0	0-0
* Aprils at Plitt work 12-11 332 * Aprils at Plitt work 12-11 1 1 2 1 0 0 12 47 3-3 * Aprils at Plitt work 12-11 1 1 2 1 0 0 17 4 0 0-0 * Ava Delyra 2 15:11 10 0 0 0 0 0 0 0 0 0 0 0 0 0 0 0 0 0	* Apr 07	at #4 Boston College	L	4-16	2439				-						
* Apr 21       var Nitt, was Pittsburgh       w       18-15       257         * Apr 21       var Pittsburgh       w       18-15       257         * Apr 21       var Pittsburgh       w       18-15       257         * Apr 21       var Pittsburgh       var Pittsburgh       0       1       0       0       0       0       0       0       0       0       0       0       0       0       0       0       0       0       0       0       0       0       0       0       0       0       0       0       0       0       0       0       0       0       0       0       0       0       0       0       0       0       0       0       0       0       0       0       0       0       0       0       0       0       0       0       0       0       0       0       0       0       0       0       0       0       0       0       0       0       0       0       0       0       0       0       0       0       0       0       0       0       0       0       0       0       0       0       0       0       0	* Apr 13	#2 SYRACUSE	L	6-15	1067										
TEAM STATISTICS       CU       OPP         TEAM STATISTICS       CU       OPP         Gala-Schot attempts       251-558       180-451         Gala-Schot attempts       251-558       180-451         Gala-Schot attempts       251-558       180-451         Gala-Schot attempts       425-558       338-451         Shots on qoal-Attempts       425-558       338-451         SoG pct.       .762       .749         Shots/Game       32.8       26.5         Assists       90       78         Free position Add-Att       57-105       40-102         Free position Add-Att       57-105       40-102         Gala-Copportunities       24-0       16-0         Conversion Percent       .000       0.00       0       0       0       0       0       0       0       0       0       0       0       0       0       0       0       0       0       0       0       0       0       0       0       0       0       0       0       0       0       0       0       0       0       0       0       0       0       0       0       0       0       0       0	* Apr 18	at Pitt	Wot	12-11											
TEAM STATISTICSCUOPPSHOT STATISTICS101000000000000000000000000000000000000000000000000000000000000000000000000000000000000000000000000000000000000000000000000000000000000000000000000000000000000000000000000000000000000000000000000 <td< td=""><td>* Apr 21</td><td>vs Pittsburgh</td><td>W</td><td>18-15</td><td>257</td><td></td><td></td><td></td><td></td><td></td><td></td><td></td><td></td><td></td><td></td></td<>	* Apr 21	vs Pittsburgh	W	18-15	257										
TEAM STATUSTICSCUOPSHOT STATUSTICS $5$ Ava Delyra2000000000000000000000000000000000000000000000000000000000000000000000000000000000000000000000000000000000000000000000000000000000000000000000000000000000000000000000000000000000000000000000000<															
Goals-Shot attempts       251-558       180-451       13 Callie Roseberry       4       0       0       0       0       0       0       0       0       0       0       0       0       0       0       0       0       0       0       0       0       0       0       0       0       0       0       0       0       0       0       0       0       0       0       0       0       0       0       0       0       0       0       0       0       0       0       0       0       0       0       0       0       0       0       0       0       0       0       0       0       0       0       0       0       0       0       0       0       0       0       0       0       0       0       0       0       0       0       0       0       0       0       0       0       0       0       0       0       0       0       0       0       0       0       0       0       0       0       0       0       0       0       0       0       0       0       0       0       0       0       0			CU		OPP										
Goals scored per game14.7610.5911 Kasey Beach300000000000000000000000000000000000000000000000000000000000000000000000000000000000000000000000000000000000000000000000000000000000000000000000000000000000000000000000000000000000000000000000000 <t< td=""><td></td><td></td><td></td><td></td><td></td><td></td><td>4</td><td></td><td></td><td></td><td></td><td></td><td></td><td></td><td></td></t<>							4								
Shot pct.       .450       .399         Shot pct.       .450       .399         Shot pct.       .762       .749         Shot pct.       .543       .392         MAN-UP OPPORTUNITIES       .543       .392         Goals Opportunities       24-0       16-0         Goals poportunities       24-0       16-0         Man-up       24       160       .778       0.000       0-0         Man-up       24       161       102       .952.04       157       11.06       845       25.1       180       .464       11-6-0         Man-up       24       161       .02       .978       .917.105.0       180       10.64		•													
Shots on goal-Attempts       425-558       338-451         Shots on goal-Attempts       425-558       338-451         SOG pct.       .762       .749         Shots on goal-Attempts       32.8       265         Assists       90       78         Assists       90       78         Assists       90       78         Assists       90       78         Goals-Opportunities       24-0         Goals-Opportunities       24-0         Goals-Opportunities       24-0         Man-Up       24         Goals scored average       14.84         161       102         Overtime       1       10															
SNOIS on goal-Attempts       422-538       338-431       29       Fmily Lamparter       17       0       0       1       0       0       1       0       0       0       0       0       0       0       0       0       0       0       0       0       0       0       0       0       0       0       0       0       0       0       0       0       0       0       0       0       0       0       0       0       0       0       0       0       0       0       0       0       0       0       0       0       0       0       0       0       0       0       0       0       0       0       0       0       0       0       0       0       0       0       0       0       0       0       0       0       0       0       0       0       0       0       0       0       0       0       0       0       0       0       0       0       0       0       0       0       0       0       0       0       0       0       0       0       0       0       0       0       0       0       0															
Slots for.       .7.62       .7.49         Shots/Game       32.8       26.5         Assists       90       78         Assists       90       78         Assists       90       78         Balla Karstien       17       0       4       1       0       0       0.0       25       39       0-0         Stots/Game       32.8       26.5       3       32.7       30.0       3       4       0-0         Free position pt.       .543       .392       33.2       30.0       12       Xatic Castlello       2       0       0       0       0       0       0       0       0       0       0       0       0       0       0       0       0       0       0       0       0       0       0       0       0       0       0       0       0       0       0       0       0       0       0       0       0       0       0       0       0       0       0       0       0       0       0       0       0       0       0       0       0       0       0       0       0       0       0       0       0		goal-Attempts													
Assists       90       78       78       78       78       78       78       78       78       78       78       78       78       78       78       78       78       78       78       78       78       78       78       78       78       78       78       78       78       78       78       78       78       78       78       78       78       78       78       78       78       78       78       78       78       78       78       78       78       78       78       78       78       78       78       78       78       78       78       78       78       78       78       78       78       78       78       78       78       78       78       78       78       78       78       78       78       78       78       78       78       78       78       78       78       78       78       78       78       78       78       78       78       78       78       78       78       78       78       78       78       78       78       78       71       10.6       13       78       71       10.6       13					-										
Free position Made-Att       57-105       40-102         Free position pct.       .543       .322         MAN-UP OPPORTUNITIES		ime													
Free position pct.       .543       .392         MAN-UP OPPORTUNITIES       .543       .392         Goals-Opportunities       24-0       16-0         Conversion Percent       .000       .000         GOAL BREAKDOWN       .543       .251         Total Goals       .251       180         Man-up       .24       16         Man-down       0       .2         Overtime       1       1         Goals scored average       14.84       10.64         GROUND BALLS       300       279         DRAW CONTROLS       .291       189         TOCACFFS (W-L)       .3-3       0-3         Freeoff W-L Pct.       1.000       .000         Clears of W-L Pct.       .000       .000         Clears of W-L Pct.       .947       .915         PENALTIES       .947       .915         Number       0       0         Number       0:00       0:00 <td></td> <td>11. M. J. All</td> <td></td> <td></td> <td></td> <td></td> <td></td> <td></td> <td></td> <td>-</td> <td></td> <td></td> <td></td> <td></td> <td></td>		11. M. J. All								-					
MAN-UP OPPORTUNITIES       Opponents       17 180       78 258 451 16       2 279 189       0-3         Goals-Opportunities       24-0       16-0       16-0       15-2       2       7.78       0       0.000       0-0         GOAL BREAKDOWN       Total Goals       251       180       2       1812       2       18:52       2       7.78       0       0.000       0-0-0         Man-up       24       16       3       Krissy Kowalski       9       147:34       21       8.54       22       512       0-00       0-0         Man-up       24       16       2       2       10:64       158       467       11-6-0         Man-up       24       161       102       2       2       14.84       174       409       6-11-0         Free-position       57       40       10.64       158       467       11-6-0       0pponents       49       53       37       40       1       180         Goals socred average       14.44       10.64       158       180       160       550       1       0       158         TURNOVERS       291       189       151       47       40       35<													-	-	
Mart of Orthon Theorem       24-0       16-0         Goals-Opportunities       24-0       16-0         Conversion Percent       .000       .000         GOAL BREAKDOWN		•	.543		.392										
Conversion Percent       .000       .000       .000       .000       .000       .000       .000       .000       .000       .000       .000       .000       .000       .000       .000       .000       .000       .000       .000       .000       .000       .000       .000       .000       .000       .000       .000       .000       .000       .000       .000       .000       .000       .000       .000       .000       .000       .000       .000       .000       .000       .000       .000       .000       .000       .000       .000       .000       .000       .000       .000       .000       .000       .000       .000       .000       .000       .000       .000       .000       .000       .000       .000       .000       .000       .000       .000       .000       .000       .000       .000       .000       .000       .000       .000       .000       .000       .000       .000       .000       .000       .000       .000       .000       .000       .000       .000       .000       .000       .000       .000       .000       .000       .000       .000       .000       .000       .000       .000       .			24.0		16.0	opponento	17	100			101 1		. 27 5	105	0.0
GOAL BREAKDOWN         Total Goals       251       180         Man-up       24       16         Man-down       0       2         Free-position       57       40         Unassisted       161       102         Overtime       1       1         Goals scored average       14.84       10.64         Maw CONTROLS       291       189         TURNOVERS       254       241         CAUSED TURNOVERS       254       241         CAUSED TURNOVERS       127       111         FACEOFFS (W-L)       3-3       0-3         Faceoff W-L Pct.       1.000       .000         Clear Pct.       .947       .915         PENALTIES       0:00       0:00         Number       0       0         Minutes       0:00       0:00         SHOT CLOCK VIOLATIONS       6       3         ATTENDANCE       7791       4182         Total       7791       4182         Dates/Avg Per Date       8/974       8/523															
Total Goals       251       180         Man-up       24       16         Man-down       0       2         Free-position       57       40         Unassisted       161       102         Overtime       1       1         Goals scored average       14.84       10.64         GROUND BALLS       300       279         DRAW CONTROLS       291       189         TURNOVERS       254       241         CAUSED TURNOVERS       127       1111         FACEOFFS (W-L)       3-3       0-3         Faccoff W-L Pct.       1.000       .000         CLEARS       323-341       332-363         Clear Pct.       .947       .915         PENALTIES       0       0         Number       0       0         Minutes       0:00       0:00         SHOT CLOCK VIOLATIONS       6       3         ATTENDANCE       7791       4182         Total       7791       4182         Dates/Avg Per Date       8/974       8/523			.000		.000										
Man-up       24       16         Man-down       0       2         Free-position       57       40         Unassisted       161       102         Overtime       1       1         Goals scored average       14.84       10.64         GROUND BALLS       300       279         DRAW CONTROLS       291       189         TURNOVERS       291       189         TACEOFFS (W-L)       3-3       0-3         Faceoff W-L Pct.       1.000       .000         Clear Sc       323-341       332-363         Clear Sc       323-341       332-363         Clear Sc       0:00       0:00       112       131       10       10       11         Shots by Period       1st 2nd 3rd 4th       OT OT Z Total       Clemson       10       174         Shots by Period       1st 2nd 3rd 4th       OT OT Z Total       Clemson       10       174         Shots by Period       1st 2nd 3rd 4th       OT OT OT Z Total       Clemson       124       116       92       115       3       1       451         Clear Pct.       .947       .915       .124       116       92       11			251		180						-	-		-	
Man-down       0       2         Free-position       57       40         Unassisted       161       102         Overtime       1       1         Goals scored average       14.84       10.64         GROUND BALLS       300       279         DRAW CONTROLS       291       189         TURNOVERS       254       241         CAUSED TURNOVERS       254       241         CAUSED TURNOVERS       127       111         FACEOFFS (W-L)       3-3       0-3         Faceoff W-L Pct.       1.000       .000         CLEARS       323-341       332-363         Clear Pct.       .947       .915         PENALTIES       0:00       0:00         Number       0       0         Minutes       0:00       0:00         SHOT CLOCK VIOLATIONS       6       3         ATTENDANCE       7791       4182         Dates/Avg Per Date       8/974       8/523		213													
Tree-position       57       40         Unassisted       161       102         Overtime       1       1         Goals scored average       14.84       10.64         GROUND BALLS       300       279         DRAW CONTROLS       291       189         TURNOVERS       254       241         CAUSED TURNOVERS       127       111         FACEOFFS (W-L)       3-3       0-3         Faceoff W-L Pct.       1.000       .000         CLEARS       323-341       332-363         Clear Pct.       .947       .915         PENALTIES       .0100       0:00         Mumber       0       0         Minutes       0:00       0:00         SHOT CLOCK VIOLATIONS       6       3         ATTENDANCE       7791       4182         Dates/Avg Per Date       8/974       8/523		'n													
Unassisted       161       102         Overtime       1       1         Goals scored average       14.84       10.64         GROUND BALLS       300       279         DRAW CONTROLS       291       189         TURNOVERS       254       241         CAUSED TURNOVERS       127       111         FACEOFFS (W-L)       3-3       0-3         Faceoff W-L Pct.       1.000       .000         CLEARS       323-341       332-363         Clear Pct.       .947       .915         PENALTIES       0       0         Number       0       0         Number       0       0         Opponents       96       91       68       81       1       1       338         ATTENDANCE       7791       4182       Opponents       96       91       68       81       1       1       338			-												
Overtime       1       1       1       1       1       0       1       0       251       300       1       0       251       1       1       0       251       1       1       1       10       251       1       1       10       251       1       1       10       251       1       1       10       251       1       10       251       1       10       251       10       1       180         GROUND BALLS       300       279       11       10       231       314       41       1       0       158       157       174       174       174       174       174       174       174       174       174       174       174       174       174       174       174       174       174       174       174       174       174       174       174       174       174       174       174       174       174       174       174       174       174       174       174       174       174       174       174       174       174       174       174       174       174       174       174       174       174       174       174       174															
Goals scored average       14.84       10.64         GROUND BALLS       300       279         DRAW CONTROLS       291       189         TURNOVERS       254       241         CAUSED TURNOVERS       127       111         FACEOFFS (W-L)       3-3       0-3         Faceoff W-L Pct.       1.000       .000         CLEARS       323-341       332-363         Clear Pct.       .947       .915         Number       0       0         Number       0       0         Minutes       0:00       0:00         SHOTS OLCCK VIOLATIONS       6       3         ATTENDANCE       7791       4182         Dates/Avg Per Date       8/974       8/523															
GROUND BALLS       300       279         DRAW CONTROLS       291       189         TURNOVERS       254       241         CAUSED TURNOVERS       127       111         FACEOFFS (W-L)       3-3       0-3         Faceoff W-L Pct.       1.000       .000         CLEARS       323-341       332-363         Clear Pct.       .947       .915         PENALTIES       .000       00         Number       0       0         Number       0       0         Minutes       0:00       0:00         SHOT CLOCK VIOLATIONS       6       3         ATTENDANCE       7791       4182         Dates/Avg Per Date       8/974       8/523						Opponents	49	53	37	40	0	T	10	30	
DRAW CONTROLS       291       189         TURNOVERS       254       241         CAUSED TURNOVERS       127       111         FACEOFFS (W-L)       3-3       0-3         Faceoff W-L Pct.       1.000       .000         CLEARS       323-341       332-363         Clear Pct.       .947       .915         PENALTIES       Shots on Goal       1st       2nd       3rd       4th       OT OT2       Total         Number       0       0       0       0       0       0       0       0       0       0       0       0       0       0       0       0       0       0       0       0       0       0       0       0       0       0       0       0       0       0       0       0       0       0       0       0       0       0       0       0       0       0       0       0       0       0       0       0       0       0       0       0       0       0       0       0       0       0       0       0       0       0       0       0       0       0       0       0       0       0       0 </td <td></td> <td></td> <td></td> <td></td> <td></td> <td>Saves by Period</td> <td>1st</td> <td>2nd</td> <td>3rd</td> <td>4th</td> <td>от</td> <td>от2</td> <td>Tot</td> <td>al</td> <td></td>						Saves by Period	1st	2nd	3rd	4th	от	от2	Tot	al	
CAUSED TURNOVERS       127       111         FACEOFFS (W-L)       3-3       0-3         Faceoff W-L Pct.       1.000       .000         CLEARS       323-341       332-363         Clear Pct.       .947       .915         PENALTIES       Shots on Goal       1st 2nd 3rd       4th       OT OT2       Total         Number       0       0       0       0       0       0       0       0         SHOT CLOCK VIOLATIONS       6       3       3       3       3       3       3         Total       7791       4182       0       3       4       1       1       3         Dates/Avg Per Date       8/974       8/523       8/523       1       1       1       3	DRAW CO	NTROLS													
FACEOFFS (W-L)       3-3       0-3         Faceoff W-L Pct.       1.000       .000         CLEARS       323-341       332-363         Clear Pct.       .947       .915         PENALTIES           Number       0       0         Minutes       0:00       0:00         SHOT CLOCK VIOLATIONS       6       3         ATTENDANCE           Total       7791       4182         Dates/Avg Per Date       8/974       8/523	TURNOVER	RS	254		241	Opponents	51	47	40	35	1	0	17	74	
FACELOFTS (W+L)       35-3       0-3         Faceoff W-L Pct.       1.000       .000         CLEARS       323-341       332-363         Clear Pct.       .947       .915         PENALTIES       .947       .915         Number       0       0         Minutes       0:00       0:00         SHOT CLOCK VIOLATIONS       6       3         ATTENDANCE       .7791       4182         Dates/Avg Per Date       8/974       8/523	CAUSED T	URNOVERS	127		111										
Faceoff W-L Pct.       1.000       .000         CLEARS       323-341       332-363         Clear Pct.       .947       .915         PENALTIES       Shots on Goal       1st       2nd       3rd       4th       OT OT2       Total         Number       0       0       0       0       012       112       131       95       85       2       0       425         Number       0       0       0       012       112       131       95       85       2       0       425         SHOT CLOCK VIOLATIONS       6       3       3       338       338       338       338       338       338       338         ATTENDANCE       Total       7791       4182       4182       4116       4116       4116       4116       4116       4116       4116       4116       4116       4116       4116       4116       4116       4116       4116       4116       4116       4116       4116       4116       4116       4116       4116       4116       4116       4116       4116       4116       4116       4116       4116       4116       4116       4116       4116       4116 <td< td=""><td>FACEOFFS</td><td>(W-L)</td><td>3-3</td><td></td><td>0-3</td><td></td><td></td><td></td><td></td><td></td><td></td><td></td><td></td><td></td><td></td></td<>	FACEOFFS	(W-L)	3-3		0-3										
CLEARS       323-341       332-363         Clear Pct.       .947       .915         PENALTIES       Shots on Goal       1st 2nd       3rd       4th       OT       OT 2       Total         Number       0       0       0       0       0       0       0       0       0       0       0       0       0       0       0       0       0       0       0       0       0       0       0       0       0       0       0       0       0       0       0       0       0       0       0       0       0       0       0       0       0       0       0       0       0       0       0       0       0       0       0       0       0       0       0       0       0       0       0       0       0       0       0       0       0       0       0       0       0       0       0       0       0       0       0       0       0       0       0       0       0       0       0       0       0       0       0       0       0       0       0       0       0       0       0       0	Faceoff V	V-L Pct.	1.000		.000										
PENALTIES       Clemson       112       131       95       85       2       0       425         Number       0       0       0       0       0       0       0       0       0       0       0       0       0       0       0       0       0       0       0       0       0       0       0       0       0       0       0       0       0       0       0       0       0       0       0       0       0       0       0       0       0       0       0       0       0       0       0       0       0       0       0       0       0       0       0       0       0       0       0       0       0       0       0       0       0       0       0       0       0       0       0       0       0       0       0       0       0       0       0       0       0       0       0       0       0       0       0       0       0       0       0       0       0       0       0       0       0       0       0       0       0       0       0       0       0       0       <	CLEARS		323-341	3	32-363	opponents	124	110	52	115	, ,	1	т.		
PENALTIES       Clemson       112       131       95       85       2       0       425         Number       0       0       0       0       0       0       0       0       0       0       0       0       0       0       0       0       0       0       0       0       0       0       0       0       0       0       0       0       0       0       0       0       0       0       0       0       0       0       0       0       0       0       0       0       0       0       0       0       0       0       0       0       0       0       0       0       0       0       0       0       0       0       0       0       0       0       0       0       0       0       0       0       0       0       0       0       0       0       0       0       0       0       0       0       0       0       0       0       0       0       0       0       0       0       0       0       0       0       0       0       0       0       0       0       0       0       <	Clear Pct		.947		.915	Shots on Goal	1st	2nd	<u>3</u> rd	4th	от	0Т2	Tot	al	
Minutes0:000:00SHOT CLOCK VIOLATIONS63ATTENDANCE77914182Total77914182Dates/Avg Per Date8/9748/523	PENALTIES	5				Clemson	112	131	95	85	2	0	42	25	
SHOT CLOCK VIOLATIONS63ATTENDANCE77914182Total77914182Dates/Avg Per Date8/9748/523	Number					Opponents	96	91	68	81	. 1	1	33	38	
ATTENDANCE           Total         7791         4182           Dates/Avg Per Date         8/974         8/523			0:00		0:00										
Total         7791         4182           Dates/Avg Per Date         8/974         8/523	SHOT CLO	CK VIOLATIONS	6		3										
Dates/Avg Per Date 8/974 8/523		ICE													
			8/974		8/523										

Neutral Site #/Avg

1/257

#### The Automated ScoreBook **Clemson Category Leaders** All games (as of Apr 22, 2024)

## Points	GP	G	А	Pts	Shots
38 Claire Bockstie	17	41	18	59	110
27 Natalie Shurtleff 10 Regan Byrne	17 15	21 36	20 3	41 39	44 80
20 Kayla Macleod	17	30	2	32	55
25 Emma Tilson	17	23	1	24	49
## Goals	GP	G	А	Dte	Shots
38 Claire Bockstie	17	41	18	<u>59</u>	110
10 Regan Byrne	15	36	3	39	80
20 Kayla Macleod	17	30	2	32	55
25 Emma Tilson	17	23	1	24	49
27 Natalie Shurtleff	17	21	20	41	44
## Assists	GP	G	Α		Shots
27 Natalie Shurtleff	17	21	20	41	44
38 Claire Bockstie 24 Shannon Brazier	17 17	41 13	18 9	59 22	110 31
24 Shannon Brazier 26 Hanna Hilcoff	13	12	9 6	18	32
6 Jasmine Stanton	16	17	5	22	34
## Ground Balls 8 Bella Karstien	<u> </u>		<u>No.</u> 33		
8 Bella Karstien 4 Paris Masaracchia	17		27		
21 Bella D'Gracia	17		27		
18 Ariana Kline	17	7	25		
27 Natalie Shurtleff	17	7	21		
## Draw Controls	GI	5	No.		
1 Ella Little	1(		68		
30 Megan Halczuk		2	47		
4 Paris Masaracchia 18 Ariana Kline	17		40 39		
27 Natalie Shurtleff	17 17		39 34		
	± /	,	51		
## Man-Up Goals	G		No.		
10 Regan Byrne 14 Caitlin McElwee	15 14		6		
20 Kayla Macleod	17	-	5 5 3 2		
38 Claire Bockstie	17		3		
26 Hanna Hilcoff	13	3	2		
## Man-Down Goals	GI	5	No.		
## Free-position Goals	GI	5	No.		
20 Kayla Macleod	17	_	15		
25 Emma Tilson	17		9		
38 Claire Bockstie	17		7		
10 Regan Byrne	15		5 5		
27 Natalie Shurtleff	17	/	5		
## Faceoff Pct.	GP	Won	Att	P	<u>ct.</u>

	Shots	GP	G	Α	Shots	Sho	<u>t%</u>
38	Claire Bockstie	17	41	18	110	.3	73
10	Regan Byrne	15	36	3	80	.4	-50
20	Kayla Macleod	17	30	2	55	.5	45
25	Emma Tilson	17	23	1	49	.4	69
27	Natalie Shurtleff	17	21	20	44	.4	77
##	Shot Pct.	GP	G	Α	Shots	Shot	<u>t%</u>
1	Ella Little	10	1	0	1	1.0	00
30	Megan Halczuk	9	1	1	1	1.0	00
19	Nakeeya McCardell	17	1	1	1	1.0	00
9	Blair Byrne	17	10	2	16	.6	25
22	Tanner Scarola	4	3	0	5	.6	00
##	Shots on Goal	GP	G	ΑS	hots	SOG	SOG%
38	Claire Bockstie	17	41	18	110	78	.709
10	Regan Byrne	15	36	3	80	60	.750
20	Kayla Macleod	17	30	2	55	49	.891
25	Emma Tilson	17	23	1	49	37	.755
27	Natalie Shurtleff	17	21	20	44	34	.773
##	Shots on Goal Pct.	GP	G	ΑS	hots	SOG	SOG%
1	Ella Little	10	1	0	1	1	1.000
19	Nakeeya McCardell	17	1	1	1	1	1.000
8	Bella Karstien	17	0	4	1	1	1.000
30	Megan Halczuk	9	1	1	1	1	1.000
20	Kayla Macleod	17	30	2	55	49	.891
##	Caused Turnovers	G	Р	No.			
4	Paris Masaracchia	1	7	23			
18	Ariana Kline	1	7	18			
21	Bella D'Gracia	1	7	16			
19	Nakeeya McCardell	1	7	15			
	Natalie Shurtleff	1	7	11			
##	Penalties	G	P	No.			
##	Penalty Minutes	G		No.			
			-				

#### Summer Agostino

Season	GP	G	Α	Pts	Shots	Shot%	SOG	SOG%	UP	DN	GB	DC	то	ст	Faceoff	Pct.	Pen-Min
2022*	5	1	0	1	1	1.000	1	1.000	0	0	0	2	0	1	0-0	.000	0-0.0
2023*	5	0	0	0	3	.000	-	-	0	0	1	0	3	0	0-0	.000	0-0.0
2024	17	9	5	14	20	.450	17	.850	0	0	15	7	9	6	0-0	.000	0-0.0
TOTAL	17	9	5	14	20	.450	17	.850	0	0	15	7	9	6	0-0	.000	0-0.0
All*	27	10	5	15	24	.417	18	.750	0	0	16	9	12	7	0-0	.000	0-0.0

\* Statistics from prior team/school

### Kasey Beach

Season	GP	G	Α	Pts	Shots	Shot%	SOG	SOG%	UP	DN	GB	DC	то	СТ	Faceoff	Pct.	Pen-Min
2023	7	0	0	0	-	-	-	-	0	0	1	0	0	1	0-0	.000	0-0.0
2024	3	0	0	0	-	-	-	-	0	0	0	0	0	0	0-0	.000	0-0.0
TOTAL	10	0	0	0	-	-	-	-	0	0	1	0	0	1	0-0	.000	0-0.0

### Claire Bockstie

Season	GP	G	Α	Pts	Shots	Shot%	SOG	SOG%	UP	DN	GB	DC	то	СТ	Faceoff	Pct.	Pen-Min
2020*	6	11	1	12	31	.355	23	.742	0	0	0	0	8	0	0-0	.000	0-0.0
2021*	12	42	8	50	50	.840	96	1.920	5	0	8	0	25	1	0-0	.000	0-0.0
2022*	17	63	18	81	165	.382	109	.661	9	1	7	6	36	4	0-0	.000	0-0.0
2023*	14	47	21	68	126	.373	82	.651	4	1	10	1	34	5	0-0	.000	0-0.0
2024	17	41	18	59	110	.373	78	.709	3	0	10	3	35	2	0-0	.000	0-0.0
TOTAL	17	41	18	59	110	.373	78	.709	3	0	10	3	35	2	0-0	.000	0-0.0
All*	66	204	66	270	482	.423	388	.805	21	2	35	10	138	12	0-0	.000	0-0.0

\* Statistics from prior team/school

Season	GP	G	Α	Pts	Shots	Shot%	SOG	SOG%	UP	DN	GB	DC	то	ст	Faceoff	Pct.	Pen-Min
2019*	16	8	4	12	23	.348	17	.739	0	0	9	31	7	6	0-0	.000	0-0.0
2020*	6	7	3	10	18	.389	15	.833	0	0	1	6	5	1	0-0	.000	0-0.0
2022*	14	14	7	21	33	.424	26	.788	1	0	8	14	17	6	0-0	.000	0-0.0
2023*	15	20	5	25	41	.488	31	.756	2	0	20	48	20	11	0-0	.000	0-0.0
2024	17	13	9	22	31	.419	27	.871	0	0	17	6	13	5	0-0	.000	0-0.0
TOTAL	17	13	9	22	31	.419	27	.871	0	0	17	6	13	5	0-0	.000	0-0.0
All*	68	62	28	90	146	.425	116	.795	3	0	55	105	62	29	0-0	.000	0-0.0

Shannon Brazier

								Anna B	row	'n							
Season	GP	G	A	Pts	Shots	Shot%	SOG	SOG%	UP	DN	GB	DC	то	ст	Faceoff	Pct.	Pen-Min
2024	1	0	0	0	-	-	-	-	0	0	0	0	0	0	0-0	.000	0-0.0
TOTAL	1	0	0	0	-	-	-	-	0	0	0	0	0	0	0-0	.000	0-0.0
								Blair B	Byrn	e							
Season	GP	G	Α	Pts	Shots	Shot%	SOG	SOG%	UP	DN	GB	DC	то	ст	Faceoff	Pct.	Pen-Min
2024	17	10	2	12	16	.625	14	.875	0	0	6	5	5	3	0-0	.000	0-0.0
TOTAL	17	10		12	16	.625	14	.875	0	0	6	5	5	3		.000	0-0.0

								Regan	Byrr	ıe							
Season	GP	G	Α	Pts	Shots	Shot%	SOG	SOG%	UP	DN	GB	DC	то	ст	Faceoff	Pct.	Pen-Min
2024	15	36	3	39	80	.450	60	.750	6	0	15	1	18	5	0-0	.000	0-0.0
TOTAL	15	36	3	39	80	.450	60	.750	6	0	15	1	18	5	0-0	.000	0-0.0
							K	atie Ca	istie	llo							
Season	GP	G	A	Pts	Shots	Shot%	SOG	SOG%	UP	DN	GB	DC	то	ст	Faceoff	Pct.	Pen-Min
<u>Season</u> 2020*	<b>GP</b> 6	<b>G</b> 15	<u>А</u> З	<b>Pts</b> 18	Shots 28	<b>Shot%</b> .536	<b>SOG</b> 22	<b>SOG%</b> .786	<b>UР</b> 1	<b>DN</b> 0	<b>GB</b> 2	<b>DC</b>	<b>то</b> 9	<u>ст</u> 2	Faceoff 0-0	<b>Pct.</b>	<b>Pen-Min</b> 0-0.0
-		~							<b>UP</b> 1 1					<u>ст</u> 2 6			
2020*	6	15	3	18	28	.536	22	.786	UP 1 1 4	0	2	0	9	2	0-0	.000	0-0.0
2020* 2022*	6 15	15 28	3 13	18 41	28 99	.536 .283	22 63	.786 .636	1 1	0 0	2 11	0 0	9 29	2 6	0-0 0-0	.000	0-0.0 0-0.0
2020* 2022* 2023*	6 15 15	15 28 38	3 13 8	18 41 46	28 99 95	.536 .283 .400	22 63 56	.786 .636 .589	1 1 4	0 0 0	2 11 8	0 0 0	9 29 20	2 6 5	0-0 0-0 0-0	.000 .000 .000	0-0.0 0-0.0 0-0.0

\* Statistics from prior team/school

Season	GP	G	Α	Pts	Shots	Shot%	SOG	SOG%	UP	DN	GB	DC	то	ст	Faceoff	Pct.	Pen-Min
2021*	8	0	0	0	-	-	-	-	0	0	10	1	4	9	0-0	.000	0-0.0
2022*	16	0	0	0	-	-	-	-	0	0	23	36	12	16	0-0	.000	0-0.0
2023	18	0	0	0	-	-	-	-	0	0	20	0	7	10	0-0	.000	0-0.0
2024	17	1	0	1	4	.250	2	.500	0	0	27	2	5	16	0-0	.000	0-0.0
TOTAL	35	1	0	1	4	.250	2	.500	0	0	47	2	12	26	0-0	.000	0-0.0
All*	59	1	0	1	4	.250	2	.500	0	0	80	39	28	51	0-0	.000	0-0.0

Bella D'Gracia

\* Statistics from prior team/school

#### Season GP G Pts Shots Shot% SOG SOG% UP DN GB DC то СТ Faceoff Pct. Pen-Min Α 0-0.0 2024 0 .000 4 0 0 \_ 0 0 1 0 1 0 0-0 \_ \_ .000 0-0.0 TOTAL 4 0 0 0 \_ \_ \_ \_ 0 0 1 0 1 0 0-0

Jordan DeBlasio

\* Statistics from prior team/school

## Ava Delyra

Season	GP	G	Α	Pts	Shots	Shot%	SOG	SOG%	UP	DN	GB	DC	то	СТ	Faceoff	Pct.	Pen-Min
2023	5	0	0	0	-	-	-	-	0	0	0	0	0	0	0-0	.000	0-0.0
2024	2	0	0	0	-	-	-	-	0	0	0	0	0	0	0-0	.000	0-0.0
TOTAL	7	0	0	0	-	-	-	-	0	0	0	0	0	0	0-0	.000	0-0.0

Goalie	GP	Minutes	GA	GAAvg	Saves	Save%	w	L	т	Sho
2023	5	29:29	1	2.04	2	.667	0	0	0	0
2024	2	15:25	2	7.78	0	.000	0	0	0	0
TOTAL	7	44:54	3	4.01	2	.400	0	0	0	0

Γ

#### Demma Hall

Season	GP	G	Α	Pts	Shots	Shot%	SOG	SOG%	UP	DN	GB	DC	то	ст	Faceoff	Pct.	Pen-Min
2022*	4	0	0	0	1	.000	1	1.000	0	0	0	0	1	0	0-0	.000	0-0.0
2023*	3	1	0	1	1	1.000	1	1.000	0	0	0	1	1	0	0-0	.000	0-0.0
2024	12	5	4	9	9	.556	6	.667	0	0	8	0	4	0	0-0	.000	0-0.0
TOTAL	12	5	4	9	9	.556	6	.667	0	0	8	0	4	0	0-0	.000	0-0.0
All*	19	6	4	10	11	.545	8	.727	0	0	8	1	6	0	0-0	.000	0-0.0

Frin	Hickey	
<b></b>	IIICKEY	

Season	GP	G	Α	Pts	Shots	Shot%	SOG	SOG%	UP	DN	GB	DC	то	ст	Faceoff	Pct.	Pen-Min
2023	10	0	0	0	-	-	-	-	0	0	2	0	1	1	0-0	.000	0-0.0
TOTAL	10	0	0	0	-	-	-	-	0	0	2	0	1	1	0-0	.000	0-0.0
							ŀ	lanna	Hilco	off							
Season	GP	G	Α	Pts	Shots	Shot%	SOG	SOG%	UP	DN	GB	DC	то	СТ	Faceoff	Pct.	Pen-Min
2020*	7	22	4	26	43	.512	31	.721	4	0	6	44	23	2	0-0	.000	0-0.0
2021*	12	35	1	36	96	.365	69	.719	3	1	13	54	25	5	0-0	.000	0-0.0
2022*	18	44	6	50	99	.444	81	.818	2	1	15	36	34	5	0-0	.000	0-0.0
2023	18	51	12	63	104	.490	82	.788	6	0	7	45	33	5	0-0	.000	0-0.0
2024	13	12	6	18	32	.375	25	.781	2	0	4	33	16	3	0-0	.000	0-0.0
TOTAL	31	63	18	81	136	.463	107	.787	8	0	11	78	49	8	0-0	.000	0-0.0
All*	68	164	29	193	374	.439	288	.770	17	2	45	212	131	20	0-0	.000	0-0.0

\* Statistics from prior team/school

							B	ella Ka	arsti	en							
Season	GP	G	Α	Pts	Shots	Shot%	SOG	SOG%	UP	DN	GB	DC	то	ст	Faceoff	Pct.	Pen-Min
2021*	15	10	3	13	22	.455	15	.682	0	0	6	8	10	1	0-0	.000	0-0.0
2022*	14	5	2	7	10	.500	7	.700	0	0	5	12	10	1	0-0	.000	0-0.0
2023	18	0	5	5	7	.000	6	.857	0	0	23	3	3	9	0-0	.000	0-0.0
2024	17	0	4	4	1	.000	1	1.000	0	0	33	4	5	10	0-0	.000	0-0.0
TOTAL	35	0	9	9	8	.000	7	.875	0	0	56	7	8	19	0-0	.000	0-0.0
All*	64	15	14	29	40	.375	29	.725	0	0	67	27	28	21	0-0	.000	0-0.0

\* Statistics from prior team/school

								<u>Ariana</u>	Klin	e							
Season	GP	G	Α	Pts	Shots	Shot%	SOG	SOG%	UP	DN	GB	DC	то	ст	Faceoff	Pct.	Pen-Min
2020*	5	0	0	0	-	-	-	-	0	0	2	0	1	2	0-0	.000	0-0.0
2021*	19	0	0	0	-	-	-	-	0	0	34	33	9	30	0-0	.000	0-0.0
2022*	18	0	0	0	-	-	-	-	0	0	23	37	12	25	0-0	.000	0-0.0
2023*	19	0	0	0	-	-	-	-	0	0	32	70	10	28	0-0	.000	0-0.0
2024	17	0	0	0	-	-	-	-	0	0	25	39	6	18	0-0	.000	0-0.0
TOTAL	17	0	0	0	-	-	-	-	0	0	25	39	6	18	0-0	.000	0-0.0
All*	78	0	0	0	-	-	-	-	0	0	116	179	38	103	0-0	.000	0-0.0

#### Krissy Kowalski

Season	GP	G	Α	Pts S	Shots	Shot%	SOG	SOG%	UP	DN	GB	DC	то	ст	Faceoff	Pct.	Pen-Min
2023	10	0	0	0	_	_	_		- 0	0	3	0	0	1	0-0	.000	0-0.0
2024	9	0	0	Ō	-	-	-		- 0	0	4	0	1	0	0-0	.000	0-0.0
TOTAL	19	0	0	0	-	-	-		- 0	0	7	0	1	1	0-0	.000	0-0.0
Goalie	GP	Minu	ites	GA	GAAv	g Sav	es Sa	ave%	W	L		тs	ho				
2019	0	262	:39	35	8.0	0 3	39	.527	12	6		0	0				
2020	0	193	:43	35	10.8	4 3	36	.507	4	1		0	0				
2021	0	60	:00	11	11.0	0	9	.450	1	0		0	0				
2022	0	653	:24	102	9.3	7 10	02	.500	6	9		0	0				
2023	10	274	:00	27	5.9		27	.500	0	0		0	0				
2024	9	147	:34	21	8.5	4 2	22	.512	0	0		0	0				
TOTAL	19	1591	:20	231	8.7	1 23	35	.504	23	16		0	0				
								mily La	ampa	irter							
Season	GP	G	Α	Pts S	Shots	Shot%	SOG	SOG%	UP	DN	GB	DC	то	ст	Faceoff	Pct.	Pen-Min
2023	18	0	0	0	1	.000	-	-	- 0	0	12	0	1	2	0-0	.000	0-0.0
2024	17	0	0	0	1	.000	-		- 0	0	14	0	3	1	0-0	.000	0-0.0
TOTAL	35	0	0	0	2	.000	-		- 0	0	26	0	4	3	0-0	.000	0-0.0
Goalie	GP	Minu		GA	GAAv			ave%	W	L			<u>ho</u>				
2022	0	70	:45	6	5.0	9	8	.571	0	0		0	0				
2023	18	774		129	10.0		16	.473	12	6		0	0				
2024	17	852	:04	157	11.0	6 13	36	.464	11	6		0	0				
TOTAL	35	1697	:00	292	10.3	2 20	60	.471	23	12		0	0				
								Ella	Little								
								LIId	LILLI	5							
Season	GP	G	Α	Pts S	Shots	Shot%	SOG	SOG%	UP	DN	GB	DC	то	СТ	Faceoff	Pct.	Pen-Min
2021*	15	0	0	0	1	.000	1	1.000	0 0	0	1	21	2	1	0-0	.000	0-0.0
2022*	14	0	0	0	-	-	-	-	- 0	0	0	24	0	1	0-0	.000	0-0.0
2023	18	7	5	12	12	.583	9	.750		0	9	108	12	6	0-0	.000	0-0.0
2024	10	1	0	1	1	1.000	1		0 0	0	0	68	3	0	0-0	.000	0-0.0
TOTAL	28	8	5	13	13	.615	10	.769		Ő	9	176	15	6	0-0	.000	0-0.0
All*	57	8	5	13	14	.571	11	.786		0	10	221	17	8	0-0	.000	0-0.0
* Statistics	s from	prior tea	am/s	chool													

							K	ayla M	acle	od							
Season	GP	G	Α	Pts	Shots	Shot%	SOG	SOG%	UP	DN	GB	DC	то	ст	Faceoff	Pct.	Pen-Min
2024	17	30	2	32	55	.545	49	.891	5	0	8	0	25	1	0-0	.000	0-0.0
TOTAL	17	30	2	32	55	.545	49	.891	5	0	8	0	25	1	0-0	.000	0-0.0
							Par	ris Mas	arac	chia							
Season	GP	G	Α	Pts	Shots	Shot%	SOG	SOG%	UP	DN	GB	DC	то	ст	Faceoff	Pct.	Pen-Min
2023	18	2	0	2	2	1.000	2	1.000	0	0	25	43	9	11	0-0	.000	0-0.0
2023 2024	18 17	2 2	0 1	2 3	2 5	1.000 .400	2 2	1.000 .400	0 0	0 0	25 27	43 40	9 9	11 23	0-0 0-0	.000 .000	0-0.0 0-0.0

#### Nakeeya McCardell

Season	GP	G	Α	Pts	Shots	Shot%	SOG	SOG%	UP	DN	GB	DC	то	ст	Faceoff	Pct.	Pen-Min
2021*	12	13	2	15	22	.591	19	.864	0	0	24	17	9	17	0-0	.000	0-0.0
2022*	18	3	3	6	5	.600	5	1.000	0	0	17	28	11	12	0-0	.000	0-0.0
2023	18	0	0	0	-	-	-	-	0	0	21	1	1	15	0-0	.000	0-0.0
2024	17	1	1	2	1	1.000	1	1.000	0	0	17	0	0	15	0-0	.000	0-0.0
TOTAL	35	1	1	2	1	1.000	1	1.000	0	0	38	1	1	30	0-0	.000	0-0.0
All*	65	17	6	23	28	.607	25	.893	0	0	79	46	21	59	0-0	.000	0-0.0

\* Statistics from prior team/school

#### Caitlin McElwee

Season	GP	G	Α	Pts	Shots	Shot%	SOG	SOG%	UP	DN	GB	DC	то	СТ	Faceoff	Pct.	Pen-Min
2023*	13	6	2	8	14	.429	10	.714	0	0	1	0	4	0	0-0	.000	0-0.0
2024	14	13	0	13	33	.394	20	.606	5	0	9	0	14	0	0-0	.000	0-0.0
TOTAL	14	13	0	13	33	.394	20	.606	5	0	9	0	14	0	0-0	.000	0-0.0
All*	27	19	2	21	47	.404	30	.638	5	0	10	0	18	0	0-0	.000	0-0.0

\* Statistics from prior team/school

#### Sara Palmisano

Season	GP	G	Α	Pts	Shots	Shot%	SOG	SOG%	UP	DN	GB	DC	то	ст	Faceoff	Pct.	Pen-Min
2021*	13	4	0	4	7	.571	5	.714	1	0	0	0	3	0	0-0	.000	0-0.0
2022*	8	1	0	1	2	.500	2	1.000	0	0	2	0	2	0	0-0	.000	0-0.0
2023	9	1	4	5	2	.500	2	1.000	0	0	5	0	5	3	0-0	.000	0-0.0
2024	8	2	0	2	5	.400	3	.600	0	0	3	1	3	0	0-0	.000	0-0.0
TOTAL	17	3	4	7	7	.429	5	.714	0	0	8	1	8	3	0-0	.000	0-0.0
All*	38	8	4	12	16	.500	12	.750	1	0	10	1	13	3	0-0	.000	0-0.0

\* Statistics from prior team/school

## Camryn Pfundstein

Season	GP	G	Α	Pts S	Shots	Shot%	SOG	SOG%	UP	DN	GB	DC	то	ст	Faceoff	Pct.	Pen-Min
2024	11	0	0	0	-	-	-	-	0	0	7	1	3	1	0-0	.000	0-0.0
TOTAL	11	0	0	0	-	-	-	-	0	0	7	1	3	1	0-0	.000	0-0.0

#### Callie Roseberry

Season	GP	G	Α	Pts	Shots	Shot%	SOG	SOG%	UP	DN	GB	DC	то	СТ	Faceoff	Pct.	Pen-Min
2023	5	0	0	0	-	-	-	-	0	0	0	0	0	1	0-0	.000	0-0.0
2024	4	0	0	0	-	-	-	-	0	0	1	0	0	0	0-0	.000	0-0.0
TOTAL	9	0	0	0	-	-	-	-	0	0	1	0	0	1	0-0	.000	0-0.0

#### Tanner Scarola

Season	GP	G	Α	Pts	Shots	Shot%	SOG	SOG%	UP	DN	GB	DC	то	СТ	Faceoff	Pct.	Pen-Min
2023	8	2	1	3	6	.333	5	.833	0	0	1	0	6	0	0-0	.000	0-0.0
2024	4	3	0	3	5	.600	4	.800	0	0	0	0	1	0	0-0	.000	0-0.0
TOTAL	12	5	1	6	11	.455	9	.818	0	0	1	0	7	0	0-0	.000	0-0.0

#### Alex Scialdone

Season	GP	G	Α	Pts	Shots	Shot%	SOG	SOG%	UP	DN	GB	DC	то	СТ	Faceoff	Pct.	Pen-Min
2024	15	6	5	11	14	.429	10	.714	1	0	5	0	17	0	0-0	.000	0-0.0
TOTAL	15	6	5	11	14	.429	10	.714	1	0	5	0	17	0	0-0	.000	0-0.0

#### Natalie Shurtleff

_		_	_	_												_	
Season	GP	G	<u>A</u>	Pts	Shots	Shot%	SOG	SOG%	UP	DN	GB	DC	то	СТ	Faceoff	Pct.	Pen-Min
2024	17	21	20	41	44	.477	34	.773	1	0	21	34	15	11	0-0	.000	0-0.0
TOTAL	17	21	20	41	44	.477	34	.773	1	0	21	34	15	11	0-0	.000	0-0.0
									<u>.</u>								
							Ja	smine	Star	iton							
-		-	-		<u>.</u>	<b>a</b>	~~~									<b>_</b> .	
Season	GP	G	<u>A</u>	Pts	Shots	Shot%	SOG	SOG%	UP	DN	GB	DC	то	СТ	Faceoff	Pct.	Pen-Min
2024	16	17	5	22	34	.500	27	.794	0	0	3	0	11	1	0-0	.000	0-0.0
TOTAL	16	17	5	22	34	.500	27	.794	0	0	3	0	11	1	0-0	.000	0-0.0
							K	erri Th	ornt	on							
Season	GP	G	Α	Pts	Shots	Shot%	SOG	SOG%	UP	DN	GB	DC	то	СТ	Faceoff	Pct.	Pen-Min
2020*	6	7	5	12	16	.438	12	.750	1	0	6	21	15	4	0-0	.000	0-0.0
2021*	15	20	9	29	51	.392	30	.588	1	0	8	29	21	1	0-0	.000	0-0.0
2022*	17	41	9	50	78	.526	54	.692	0	0	14	49	24	5	0-0	.000	0-0.0
2024	4	4	3	7	7	.571	6	.857	1	0	5	0	3	0	0-0	.000	0-0.0
		•															
TOTAL	4	4	3	7	7	.571	6	.857	1	0	5	0	3	0	0-0	.000	0-0.0
TOTAL All*	4 42	-	-	7 117	7 187	.571 .460	6 121	.857 .647	1 4	0 0	5 44	0 147	3 81	0 15	0-0 0-0		

\* Statistics from prior team/school

		Emma Tilson															
Season	GP	G	A	Pts	Shots	Shot%	SOG	SOG%	UP	DN	GB	DC	то	ст	Faceoff	Pct.	Pen-Min
2021*	2	0	0	0	1	.000	1	1.000	0	0	0	0	0	0	0-0	.000	0-0.0
2022*	4	0	0	0	2	.000	2	1.000	0	0	0	0	0	0	0-0	.000	0-0.0
2023	18	25	7	32	47	.532	33	.702	0	1	5	8	14	5	0-0	.000	0-0.0
2024	17	23	1	24	49	.469	37	.755	0	0	13	0	14	6	0-0	.000	0-0.0
TOTAL	35	48	8	56	96	.500	70	.729	0	1	18	8	28	11	0-0	.000	0-0.0
All*	41	48	8	56	99	.485	73	.737	0	1	18	8	28	11	0-0	.000	0-0.0