

Clemson Tigers (24-11, 11-9 ACC) vs. Alabama Crimson Tide (24-11, 13-5 SEC)

Game #36 • Neutral Site Game #8 • Postseason Game #5 TV: TBS

Radio: WCCP 105.5 FM

Saturday, March 30 • Crypto.com Arena (Los Angeles, Calif.) • 8:49 p.m. ET

31 POSTSEASON APPEARANCES | 14 NCAA TOURNAMENTS | 5 SWEET SIXTEENS | 2 ELITE EIGHTS | 1990 ACC REGULAR SEASON CHAMPIONS

CLEMSON RECORDS			BROADCAST INFORMATION	SERIES HISTORY
Overall:	24-11	W3	TV: TBS (Brian Anderson; PxP, Jim Jackson; Analyst, Allie LaForce; Sideline)	Overall: Clemson leads 8-4
vs. ACC opponents:	11-9	L1	Watch Link: https://www.tbs.com/ncaa-basketball-on-tbs	In Clemson: Clemson leads 2-1
Non-Conference regular-season:	10-1	W2	Radio: Clemson Athletic Network (Don Munson, JD Powell and Ben Milstead)	In Tuscaloosa: Clemson leads 4-0
Home:	12-4	W3	Clemson Radio Affiliates: WCCP 105.5 The ROAR (Flagship)	At neutral sites: Alabama leads 3-2
Away:	6-6	L2	SiriusXM: Ch. 209 and Ch. 202, and on the SiriusXM App	Current streak: Clemson, 3
Neutral:	6-1	W3	Live Stats: www.ncaa.com/mediastats	Coach Brownell vs. Alabama: 3-1

SCHEDULE & RESULTS

Opponent

Winthrop

vs. UAB 1

vs. Davidson

Boise State

Alcorn State

at Alabama

at Pittsburgh*

South Carolina

at Miami (Fla.)

North Carolina*

at Virginia Tech*

Boston College

at Florida State

at North Carolina

at Syracuse'

Miami (Fla.)*

at Georgia Tech

Florida State

at Notre Dame

at Wake Forest

Boston College

New Mexico

Baylor 5

Arizona

Alabama

Pittsburgh

Svracuse*

NC State*

Georgia Tech*

at Duke*

Louisville

Virginia*

vs. TCU 3

Queens

Radford

at Memphis

Newberry EXHIE

τν

N/A

ACCNX

ESPN+

ESPN2

ACCNX

ACCN

ESPN

ACCN

ACCN

ESPN+

ACCN

ACCNX

ESPN

ESPN2

ESPN2

ACCN

ACCN

ACCN

FSPN

ACCN

ESPN

ESPN

ESPN2

ESPN2

ACCN

ACCN

ESPN2

ACCN

ESPNU

truTV

TNT

CBS

TBS

CW

CW

FS1

Eastern Time

W, 90-39

W, 78-56

W, 77-76

W, 68-65

W. 85-68

W, 90-69

W, 85-77

W, 79-70

W. 72-67

W. 74-66

L, 77-79

W. 109-79

W. 93-58

L, 82-95

L. 55-65

L, 72-87 W, 89-78

W, 78-67

L, 71-72

W. 70-64

L. 65-66

W, 80-76

W, 77-68

W, 77-60

L, 77-78

W, 81-57

W, 74-63

W, 69-62

L, 62-69

W. 90-75

L, 76-81

L, 55-76

W, 76-55

W, 72-64 W, 77-72

8:49 p.m

1 90-93 (20T)

AP Rank CU Opp

23

8

12

Date

N 1

N 6

N 10 N 12

N 19

N 24

N 28

D 3

D.6 24

D9 24

D16 13

D22 18

D 29 18

J3 16

J6 16

J 10 J 13

116

J 20

J 30

F3

F 6

F 10 F 14

F 17

F 21

F 24

F 27

M 2

M 5

M 9

M 13

M 22

M 24

M 28

M 30

March (2-3)

February (6-2)

January (3-5)

21 21

November (6-0)

December (5-1)

CLEMSON BASKETBALL HEADLINES

CLEMSON vs. ALABAMA

This will be the second meeting between Clemson and Alabama this season. The Tigers defeated the Crimson Tide by an 85-77 score in Tuscaloosa on Tuesday, November 28 in front of 10,725 fans at Coleman Coliseum.

• This will mark the first time Clemson has faced a team in the NCAA Tournament that it had played earlier in the season.

 Clemson holds an 8-4 lead in the series with Alabama that dates to the 1929-30 season when Alabama beat the Tigers 33-22 in the Southern Conference Tournament in Atlanta. That Alabama win ended Clemson's season with a 16-9 record. Clemson had won six of its last seven entering that game.

Alabama won the first two games of the series, but Clemson has won eight of the last 10, including three in a row. All three of Clemson's wins
in the recent streak have been away from home, two at Alabama, and one in Atlanta. This will be the fifth meeting between the two schools since
the 2015-16 season.

Clemson defeated Alabama in a neutral site game in Atlanta during December of 2020 by a 64-56 in the most recent contest prior to this year.

• Alabama's last win over Clemson took place at Clemson in 2015-16 by a 51-50 score. The game was played at Bon Secours Arena in Greenville, S.C. as Clemson's Littlejohn Coliseum was being renovated. Shannon Hale made a steal and dunk with 25 seconds left that gave Alabama the 51-50 lead and that turned out to be the final score.

Alabama's last win against Clemson away from Clemson's home court took place in Puerto Rico during the 1989-90 season, a 57-48
 Crimson Tide victory over a Clemson team led by Dale Davis and Elden Campbell that would win the school's only regular season ACC title.

Clemson defeated Alabama in Tuscaloosa earlier this year, a victory that gave Clemson a 6-0 record to start the season. PJ Hall led Clemson
 With 24 where and bits 25 where a bit was a start of the season. PJ Hall led Clemson

with 21 points and eight rebounds in just 21 minutes. He also blocked fourth shots and hit 3-5 three-point shots.

 Joseph Girard added 16 points and four assists and he made 4-7 three-point shots in 33 minutes. Chase Hunter had 15 points and made 3-5 three-point shots in 29 minutes. Ian Scheffelin had nine points, but had a game high 14 rebounds in 30 minutes. R.J. Godfrey made 5-6 shots off the bench and scored 11 and added three rebounds in 14 minutes.

Clemson shot 32-60 from the field for 53.3 percent, including 11-21 on three point shots. The rebounding was tied at 41 apiece. Clemson
won points in the paint 32-22, but Alabama won fast break points 7-0.

Alabama was led by Mark Spears with 23 points, while Aaron Estada added 16 and Grant Nelson had 14. Clemson had a 33-32 lead at
intermission, but then won the second half 52-45. Alabama led by seven points with 13 minutes remaining, but Clemson outscored the Crimson
Tide by 15 points over the last 13 minutes.

CLEMSON BASKETBALL NOTES

Clemson's First Elite 8 Berth in 44 Years

• Clemson's win over Arizona advanced the Tigers to the Elite 8 of the NCAA Tournament for just the second time in history, the first time since 1980. According to research by CBS Sports the 44 years in between Elite 8 appearances is the fourth longest in the history of the tournament. The longest is a 54-year stretch by Loyola (Chicago).

Clemson's 1980 Team

You can certainly say this 2023-24 Clemson team is the best in terms of NCAA Tournament performance since the 1979-80 team under Bill
Foster reached the Elite Eight. It was the first Clemson team chosen for the NCAA Tournament. That 1979-80 Clemson team finished the year
with a 23-9 record, 8-6 in the ACC and had six wins over top 25 teams. The six wins over ranked teams is still a season record. Clemson was
ranked as high as No. 10 in the nation at one point and recorded the school's first win over the No. 1 team in the nation, defeating top ranked
Duke on Jan. 9. 1980 by an 87-82 score in overtime.

• Like this year's Tigers team, Clemson was a No. 6 seed in the NCAA Tournament and reached the Elite Eight with wins over Utah State, BYU (and guard Danny Ainge) and Lamar. That Clemson team was 8-6 in the ACC, 7-0 at home and 1-6 on the road.

Clemson reached the West Regional Finals at the University of Arizona, where it lost to UCLA by an 85-74 score.

 The top player on that Clemson team of 44 years ago was Billy Williams, who made first-team All-ACC and was an honorable mention All-American according to the Associated Press. He had nine 20-point guards against conference foes the year and had a 17.6 scoring average overall.

 The most famous player on that team was junior forward Larry Nance, who went on to stardom for many years in the NBA. He was the first NBA Slam Dunk Championship in 1984. His jersey has been retired by the Cleveland Cavaliers. Nance was named to the All-West Regional team that year.

STATISTICAL OUTLOOK

		-										
_		Clemson	Instagram	Ht.	Wt.	Yr.	Hometown	GP/GS	PPG	RPG	APG	MPG
G	0	Josh Beadle	jbeadle0	6-3.5	180	RSo.	Columbia, S.C.	31/0	3.1	1.0	0.8	11.1
G	1	Chase Hunter	chasehun1er	6-4.5	200	RSr.	Atlanta, Ga.	35/35	12.9	2.5	3.1	32.8
G	2	Dillon Hunter	dillonnhunter	6-3.5	187	So.	Atlanta, Ga.	35/1	2.4	1.6	1.3	14.7
G	3	Jake Heidbreder	jakeheidbreder	6-5.5	180	RJr.	Floyds Knobs, Ind.		R	EDSHI	RT	
F	4	Ian Schieffelin	ian4schieff	6-8	238	Jr.	Loganville, Ga.	35/35	9.9	9.4	2.2	27.3
F	5	Jack Clark	jack5clark	6-10	207	Gr.	Cheltenham, Pa.	24/16	4.6	5.0	1.4	23.3
F	10	RJ Godfrey	randallgodfreyjr	6-8	228	So.	Suwanee, Ga.	35/0	5.9	3.4	0.8	15.5
G	11	Joseph Girard III	jg3	6-2	189	Gr.	Glens Falls, N.Y.	35/35	15.0	3.3	2.9	32.8
G	12	Alex Hemenway	alexhemenway	6-4	192	Gr.	Newburgh, Ind.	5/0	5.2	0.6	1.4	15.6
G	13	Andrew Latiff	a.latiff11	6-5	184	Sr.	Clemson, S.C.	5/0	0.4	0.8	0.0	1.6
F	15	Asa Thomas	_asathomas_	6-7	185	Fr.	Lake Forest, III.		R	EDSHI	RT	
G	20	Matt Kelly	matt.kelly1	6-2	175	Jr.	Charleston, S.C.	5/0	0.0	0.0	0.0	1.8
F	21	Chauncey Wiggins	chauncey.30	6-10.5	210	So.	Grayson, Ga.	35/18	5.6	2.2	0.9	17.9
С	24	PJ Hall	pjhall_24	6-10.5	238	Sr.	Spartanburg, S.C.	35/35	18.4	6.5	1.4 2	29.0x=
F	32	Daniel Nauseef	dnauseef	6-7	210	Jr.	Dayton, Ohio	5/0	0.0	0.6	0.0	1.9
F	33	Bas Leyte	basleyte	6-10.5	225	Gr.	Bergen op Zoom, Netherlands	20/0	0.8	0.8	0.3	4.5

* - ACC contest; Note: Home games in **bold**; ¹Asheville Championship (Harrah's Cherokee Center; Asheville, N.C.); ²ACC/SEC Challenge (Coleman Coliseum; Tuscaloosa, Ala.); ³2023 Hall of Fame Series (Coca-Cola Coliseum; Toronto, Ontario, Canada); ⁴ACC Tournament (Capital One Arena; Washington, D.C.); ⁵ NCAA Tournament (FedexForum; Memphis, Tenn.); ⁶NCAA Tournament West Regional (Crypto.com Arena; Los Angeles, Calif.)

PRONUNCIATIONS

19

Jake Heidbreder (HIDE-breeder); Ian Schieffelin (CHEF-lynn); Asa Thomas (ACE-uh); Bas Leyte (Boz LIGHT-uh); Daniel Nauseef (NAW-seef); Andrew Latiff (LUH-tiff); Brad Brownell (BROWN-nehl)

TABLE OF CONTENTS

		н
Notes		L
Clemson vs. Alabama Box Score		L
Miscellaneous Stats		L
Superlatives Stats	5	L
Stats	6-12	L
NCAA Tournament Records		L

ATHLETIC COMMUNICATIONS

			1
Address:	100 Perimeter Rd., Clemson, SC 29634	L	F
Basketball SID:	Ben Winterrowd	L	(
Email:	winterr@clemson.edu	L	F
Cell:	630-862-8828	L	(
Website:	ClemsonTigers.com	L	F
Twitter/Instagram:	@ClemsonMBB	T	F





Clemson's 1980 Team

• You can certainly say this 2023-24 Clemson team is the best in terms of NCAA Tournament performance since the 1979-80 team under Bill Foster reached the Elite Eight. It was the first Clemson team chosen for the NCAA Tournament. That 1979-80 Clemson team finished the year with a 23-9 record, 8-6 in the ACC and had six wins over top 25 teams. The six wins over ranked teams is still a season record. Clemson was ranked as high as No. 10 in the nation at one point and recorded the school's first win over the No. 1 team in the nation, defeating top ranked Duke on Jan. 9, 1980 by an 87-82 score in overtime.

• Like this year's Tigers team, Clemson was a No. 6 seed in the NCAA Tournament and reached the Elite Eight with wins over Utah State, BYU (and guard Danny Ainge) and Lamar. That Clemson team was 8-6 in the ACC, 7-0 at home and 1-6 on the road.

• Clemson reached the West Regional Finals at the University of Arizona, where it lost to UCLA by an 85-74 score.

• The top player on that Clemson team of 44 years ago was Billy Williams, who made first-team All-ACC and was an honorable mention All-American according to the Associated Press. He had nine 20-point games against conference foes the year and had a 17.6 scoring average overall.

• The most famous player on that team was junior forward Larry Nance, who went on to stardom for many years in the NBA. He was the first NBA Slam Dunk Championship in 1984. His jersey has been retired by the Cleveland Cavaliers. Nance was named to the All-West Regional team that year.

Clemson Sets Record for Wins Away from Home

• Clemson's win over Arizona gave the Tigers a 12th victory away from home this year. Clemson's 24 wins are evenly split, 12 wins at Littlejohn Coliseum and 12 wins away from home, six on the opponent's home court and six at neutral sites.

The 12th win away from home against Arizona set a school record for wins away from home in a season. The Tigers of 1996-97 that went to the Sweet 16 of the NCAA Tournament had 11 wins away from home.
Clemson's wins away from home have been against quality competition. Seven of the 12 wins away from home have been against NCAA Tournament teams UAB, Alabama, TCU, North Carolina, New Mexico, Baylor and Arizona.

Clemson vs. Ranked Teams

• Clemson defeated second seed (West Regional) and No. 9 ranked (AP) Arizona in the third round of the NCAA tournament on Friday. It was the fourth win over an AP Top 25 team for the Tigers this year. All four have been away from home. Clemson defeated No. 23 Alabama in November, won at No. 3 North Carolina in February, and now has beaten No. 14 Baylor and No. 9 Arizona in the NCAA Tournament. Clemson can gain a fifth win over a top 25 team if it defeats No. 19 ranked Alabama in the Elite 8 on Saturday.

Clemson set a school record for ranked wins away from home with the win over Arizona. The 1996-97 Clemson team under Rick Barnes had three top 25 wins away from home.

• The Clemson record for wins over top 25 teams in a season is six, set by the 1979-80 Clemson team that had a 6-4 mark against ranked teams that year.

Holding Teams Under 40 Percent an Indicator

• One of the most telling indicators of victory this year for Clemson has been field goal percentage defense. The Tigers are 17-0 this season when holding the opposition under 40 percent field goal percentage. That includes a 3-0 mark in the NCAA Tournament.

• New Mexico shot 19-64 for a .297 percentage against the Tigers in the opening game of this year's tournament, including 3-23 (.130) on three-point shots. Baylor, who entered the tournament shooting .398 on three-point shots, was just 6-24 on three point shots and 21-54 overall (.389). Arizona made just 25-67 from the field (.373) overall and just 5-28 on three point shots (.179).

• For the three games in the tournament, opponents are 65-185 from the field (.351) and 14-75 from three point land (.186).

Clemson Career Records Held by Brad Brownell

- Most victories: 265
- Most NCAA Tournament Wins: 6
- Most Top 25 Wins: 24
- Most Top 20 Wins: 17
- Most Road Wins: 51
- Most Wins Away from Home: 91
- Most ACC Regular Season Wins: 114
- Most ACC Road Wins: 41
- Most Home Wins: 174

Clemson Goes for 25th Victory

• Clemson can tie the school record for wins in a season with a victory over Alabama on Saturday. Clemson enters the contest with a 24-11 mark and the school record is 25 wins by the 1986-87 team (25-6) led by Horace Grant, a 25-10 mark in 2017-18, the last Clemson team to reach the Sweet 16 before this year, and the 2006-07 team that had a 25-11 mark and reached the finals of the NIT.

Clemson Athletic Program Having Strong Year

• Clemson has had a strong athletic year in 2023-24. In the fall the Clemson men's soccer team won the National Championship with a 2-1 win over Notre Dame. The Clemson women's soccer team also reached the Final Four before losing in the semifinals to eventual National Champion Florida State. The Tigers finished ranked No. 3 in the nation.

• The Clemson baseball team is currently ranked third in the nation in the latest D1 Baseball Poll. Clemson's softball team is currently ranked 15th in the nation by D1 Softball. The Clemson gymnastics team, in its first year, was chosen for the NCAA Tournament earlier this week.

• The Clemson football team finished the season ranked 22nd in the final AP poll after a 9-4 season that included a five game winning streak to end the season. Clemson, Arizona, Duke and Tennessee are the only schools to win a bowl game and reach the Sweet 16 of the NCAA men's basketball tournament.

Chase Hunter Playing HIs Best Basketball

• Chase Hunter is playing the best basketball of his career in the NCAA Tournament. The fifth year senior who played his first game at Clemson on November 5, 2019, has scored at least 18 points in each of the three NCAA Tournament games, the first streak of three consecutive 18-point scoring games of his career.

- Hunter had 21 points and six assists against New Mexico, then had 20 points and six assists against Baylor. That marked just the second time in his career he had consecutive 20 point scoring games.
- He has 59 points in the three games of the NCAA Tournament the most points in any three-game streak of his 132-game career.
- For the NCAA tournament Hunter is shooting 21-41 from the field, has averaged 19.3 point per game and has 17 assists against nine turnovers.

Hall Needs Seven Points for Season Scoring Mark

• Clemson senior center PJ Hall has 645 points this year in 35 games, an 18.4 average per game. Hall needs just seven points against Alabama to set the school record for points in a season. The existing record is 651 points by Horace Grant in 1986-87 and Bill Yarborough in 1954-55.

- Hall had 21 points in just 21 minutes in the first meeting between Clemson and Alabama earlier this year at Alabama.
- Hall's 18.4 scoring average is the best by a Clemson player since 2018-19 when Marquise Reed had a 19.4 average. Hall's figure this year is the third best over the last 24 seasons.

Schieffelin Rebound Total Among Clemson Best

Ian Schieffelin had seven rebounds against Arizona and now has 329 for the season, a 9.4 average for his 35 games. Schieffelin's total is the best by a Clemson player since 1998-99 when Harold Jamison had 346. Schieffelin's rebound average is the second best by a Tiger over the last 15 years. The only average better was Hunter Tyson's 9.6 average last year. Tyson is in his rookie season with the Denver Nuggets.
 Schieffelin has 96 offensive rebounds this year and needs just four to become the first Tiger with 100 offensive rebounds since 2016-17 when Sidy Djitte had 116.

• Schieffelin has 10 double-doubles this year, the second most by a Clemson player in the last 15 years to reach that total. Hunter Tyson had 16 last season.

Football Powers Battle for Final Four Basketball Berth

• This will be the first meeting between Clemson and Alabama in the NCAA Basketball Tournament, but the two schools have met four times previously in the College Football Playoff, which started in 2014. The two teams are 2-2 against each other in the CFP with Clemson winning two of the three games that were National Championship Games.

- Alabama won the 2015 season National Championship by beating Clemson 45-40, then Clemson won the next season in the National Championship game 35-31 on a touchdown pass from Deshaun Watson to Hunter Renfrow with one second left, one of the most famous plays in Clemson football history.
- Alabama won a 2017 CFP semifinal game in the Sugar Bowl in 2017 by a 24-6 score. Alabama went on to win the National Championship.

Clemson Success in California

Clemson has a 3-0 record in NCAA Tournament games in the state of California. That includes two wins in San Diego during the 2018 tournament, and the victory over Arizona in Los Angeles on Thursday night.

CLEMSON VS. ALABAMA BOX SCORE



Official Basketball Box Score - Final **Clemson at Alabama** 11/28/23 Coleman Coliseum, Tuscaloosa 2023-24 Men's Basketball

Game Time: 8:30 PM Game Duration: 2:18 Attendance: 10,725

Officials: Joe Lindsay, Don Daily, Steven Anderson

Clem	son - 85		Re	cord: 6-	0														
				FG	3P	FT	Re	bou	Inds	Fo	uls	ΤР	AS	то	ст	Blo	ocks	+/-	Sho
NO.	Name		Min	M-A	M-A	M-A	OR	DR	тот	PF	FD	18	AS	10	51	BS	BA	+/-	1 st FG%
4	lan Schieffelin	F	29:35	4-9	0-1	1-3	3	11	14	1	4	9	2	4	0	2	0	1	3PT
24	PJ Hall	F	21:15	6-11	3-5	6-7	2	6	8	4	6	21	2	1	1	4	0	-3	FT%
1	Chase Hunter	G	28:56	6-11	3-5	0-0	0	3	3	2	0	15	1	2	0	0	1	-8	2 nd FG%
5	Jack Clark	G	12:08	0-1	0-1	0-0	0	0	0	1	0	0	0	0	0	0	0	-9	3PT
11	Joseph Girard III	G	33:03	5-10	4-7	2-2	0	2	2	2	1	16	4	1	2	0	1	13	FT%
0	Josh Beadle		11:39	3-3	0-0	0-1	0	0	0	1	1	6	0	2	0	0	0	4	GM FG%
2	Dillon Hunter		18:01	1-4	1-1	0-1	1	3	4	4	1	3	1	0	1	0	1	9	3PT
10	RJ Godfrey		14:23	5-6	0-0	1-1	0	3	3	4	2	11	1	0	0	0	0	13	FT%
21	Chauncey Wiggins		16:37	1-4	0-1	0-0	0	4	4	1	0	2	1	1	0	0	0	13	De
33	Bas Leyte		14:23	1-1	0-0	0-0	2	1	3	2	0	2	0	0	0	1	0	7	
Tear	m			•			0	0	0			0		0					
Tota	als			32-60	11-21	10-15	8	33	41	22	15	85	12	11	4	7	3	8	
													Те	chni	ical	Foul	s: :N(ONE	

Shooting By Period								
1 st FG%	14-30	46.7%						
3PT%	3-10	30.0%						
FT%	2-3	66.7%						
2 nd FG%	18-30	60.0%						
3PT%	8-11	72.7%						
FT%	8-12	66.7%						
GM FG%	32-60	53.3%						
3PT%	11-21	52.4%						
FT%	10-15	66.7%						

ead Ball Rebounds: 0, 0

Alaba	ima - 77	Re	ecord: 5	-2														
			FG	3P	FT	Re	bou	Inds	Fo	uls	ΤР	46	то	ст	Blo	cks	+/-	I E
NO.	Name	Min	M-A	M-A	M-A	OR	DR	тот	PF	FD	18	AS	10	51	BS	ва	+/-	15
2	Grant Nelson F	33:17	4-15	2-8	4-4	2	6	8	3	4	14	1	1	2	2	2	-1	
11	Mohamed Wague F	14:33	2-5	0-0	2-3	1	2	3	2	3	6	0	1	1	0	1	10	
1	Mark Sears G	i 33:52	7-14	4-9	5-7	2	2	4	1	5	23	3	1	0	1	1	-5	2
3	Rylan Griffen G	28:25	1-7	1-4	3-4	3	2	5	2	3	6	2	0	1	0	2	-13	
55	Aaron Estrada G	30:53	6-16	2-8	2-2	1	4	5	2	1	16	1	2	1	0	1	-12	
12	Latrell Wrightsell Jr.	21:50	1-4	1-2	2-2	0	4	4	0	2	5	1	1	2	0	0	-2	G
15	Jarin Stevenson	08:04	0-1	0-1	0-0	0	1	1	2	0	0	1	0	0	0	0	-9	
24	Sam Walters	07:49	1-4	1-3	0-0	0	0	0	0	0	3	1	1	0	0	0	6	
23	Nick Pringle	21:17	1-1	0-0	2-4	3	2	5	3	4	4	2	0	0	0	0	-14	
Tear	n					4	2	6			0		0					
Tota	ls		23-67	11-35	20-26	16	25	41	15	22	77	12	7	7	3	7	-8	

Shooting By Period									
1 st	FG%	10-36	27.8%						
	3PT%	4-18	22.2%						
	FT%	8-11	72.7%						
2 nd	FG%	13-31	41.9%						
	3PT%	7-17	41.2%						
	FT%	12-15	80%						
GM	FG%	23-67	34.3%						
	3PT%	11-35	31.4%						
	FT%	20-26	76.9%						

Dead Ball Rebounds: 1, 0

	CU	ALA	Poir
Biggest lead	10 (2 nd 4:38)	7 (2 nd 12:52)	Turr
Best Scoring Run	13(2 nd 10:09)	10(1 st 3:17)	Pain
Lead Changes	6	6	Seco
Times Tied	7	7	Fast
Time with Lead	23:26	09:55	Ben

Poir	nts from	CU	ALA	Period	by P	eriod S	coring	
Turi	novers	6	9	-	1st	2nd	TOT	
Pair	nt	32	22			50	05	
Sec	ond Chance	12	11	CU	33	52	85	
Fast	t Breaks	0	17	ALA	32	45	77	
Ben	ich	24	12	ALA	32	40	11	

Technical Fouls::NONE

MISCELLANEOUS STATS

THE LAST TIME...

A player had a triple-double A player had a 20-point, 15-rebound game A player had a 20-point, 20-rebound game A player had 30+ points A player had 40+ points A player had 50+ points A player had 15+ field goals A player had 15+ free throws A player had 20+ rebounds A player had 15+ assists A player had 6+ steals A player had 8+ blocks A player converted a four-point play A player was perfect from the field (min 10 FGA) A player was perfect from the foul line (min. 10 FTA) A team scored 100+ points A team scored less than 40 A team had 25+ assists A team had 50+ rebounds

- A team shot .650+ from the field A team did not miss a free throw (min. 10 FTA)
- A team did not make a three-pointer
- A team had two players score 30+ points
- A team had two players score 25+ points
- A team had two players score 20+ points A team had three players score 20+ points

A team had two double-doubles A team had three double-doubles A team had six players score 10+ points Played an overtime game Played a triple-overtime game Clemson was ranked (AP Poll) Clemson played a ranked opponent (AP Poll)..... Clemson faced No. 1 (AP Poll)... Clemson defeated No. 1 (AP Poll).... Clemson defeated Top 5 (AP Poll)..... Clemson defeated Top 10 (AP Poll)

CLEMSON 1/26/93 vs. Maryland (Sharone Wright, 12p/14r/10b) 1/16/24 vs. Georgia Tech (PJ Hall, 31p/17r; Ian Schieffelin 20p/15r) 12/17/90 vs. SC State (Dale Davis, 22p/21r) 1/16/24 vs. Georgia Tech (PJ Hall, 31) 1/24/01 vs. Georgia Tech (Will Soloman, 41) 2/17/1916 (J.W. Stribling, 50) 1/14/87 vs. Furman (Horace Grant, 15) 1/27/13 vs. Virginia Tech (Milton Jennings, 16) 3/4/99 vs. Florida State (Harold Jamison, 20) 2/13/02 vs Wake Forest (Edward Scott 16) 2/13/16 vs. Georgia Tech (Avry Holmes, 6) 2/6/16 vs. Virginia Tech (Landry Nnoko, 8) 3/5/24 vs. Syracuse (Joseph Girard III, 5:42 2H) Never Accomplished

2/24/23 vs. Florida State (Joseph Girard III, 10-10)

12/22/23 vs. Queens (109) 1/23/18 at Virginia (36) 11/24/23 vs. Alcorn State (26) 12/18/21 vs. South Carolina (51) 2/22/20 at Boston College (.689) 12/29/23 vs. Radford (14-14) 1/26/19 at NC State (0-7) 2/13/02 vs. Wake Forest (Stockman, 30; Scott, 30) 1/13/24 vs. Boston College (Hall, 26; Girard III 26) 3/5/24 vs. Syracuse (Hall, 25; Girard III, 21) 3/4/06 vs. Georgia Tech (Hamilton, 24; Akingbala 22; Robinson, 22)

2/27/24 vs. Pittsburgh (Schieffelin, Hall) 1/11/14 vs. Duke (McDaniels, Blossomgame, Nnoko) 12/14/21 vs. Miami (Oh.) (W. 89-76)

OPPONENT

Never Accomplished Not accomplished since at least 2010 1/11/06 vs. Wake Forest (Eric Williams, 22p/20r) 1/10/24 at Virginia Tech (Sean Pedulla, 32) 3/12/11 vs. North Carolina (Harrison Barnes, 40) 2/24/55 at Furman (Darrell Floyd, 56) 2/24/82 at Duke (Vince Taylor, 16) 3/9/16 vs. Georgia Tech (Marcus Georges-Hunt, 15) 3/6/19 at Notre Dame (John Mooney, 20) 1/10/87 vs. Wake Forest (Tyrone "Mugsey" Bogues, 17) 2/3/07 at Georgia Tech (Javaris Crittenton, 7) 3/11/94 vs. Duke (Cherokee Parks, 10) 11/19/23 vs. Boise State (Chibuzo Agbo, 8:32 1H) 3/8/92 at Georgia Tech (Matt Geiger 10-10) 11/21/18 vs. Creighton (Tv-Son Alexander, 11-11)

2/5/17 vs. Florida State (109) 12/2/20 vs. SC State (38) 2/1/68 vs. Georgia Tech (35) 11/11/22 at South Carolina (50) 2/5/17 at Florida State (.661) 3/13/24 vs. Boston College (16-16) 2/1/06 at Florida State (0-9) 1/9/80 vs. Duke (Banks, 31; Gminski, 30) 1/30/18 vs. North Carolina (Johnson, 32; Berry, 27) 2/6/24 at North Carolina (Bacot, 24: Davis, 22) 1/3/24 at Miami (Fla.) (Pack 25, Omier 23, Cleveland 23)

1/17/23 at Wake Forest (Carr, Hildreth) 2/28/90 vs. Duke (Henderson, Hurley, Laettner) 12/2/01 vs. Duke (L. 80-96)

1/16/24 vs. Georgia Tech (90-93) 2/18/84 vs. Maryland (65-66) .. January 8, 2024 (21) vs. No. 9 Arizona (77-72) on March 28, 2024 Clemson played a ranked opponent on the road (AP Poll)at No. 3 North Carolina (80-76) on Feb. 6, 2024 Clemson defeated a ranked opponent (AP Poll)vs. No. 9 Arizona (77-72) on March 28, 2024 Clemson defeated a ranked opponent in the postseason (AP Poll)vs. No. 9 Arizona (77-72) on March 28, 2024 (NCAA Tournament Sweet 16) Clemson lost to a ranked opponent (AP Poll) at No. 12 Duke (71-72) on January 27, 2024vs. Duke (68-87) on January 5, 2019vs. North Carolina (75-65) on February 18, 2001 .. vs. No. 9 Arizona (77-72) on March 28, 2024

MISCELLANEOUS STATS

Dunks (71): Jack Clark (5), RJ Godfrey (12), PJ Hall (24), Chase Hunter (7), Ian Schieffelin (17), Chauncey Wiggins (6)

Charges Taken (20): Joseph Girard III (4), PJ Hall (10), Chase Hunter (2), Dillon Hunter (1), Ian Schieffelin (4)

20-Point Games (25): Joseph Girard III (9), PJ Hall (12), Chase Hunter (3), Ian Schieffelin (1) 30-Point Games (1): PJ Hall (1)

Double-Doubles (17): PJ Hall (7), Ian Schieffelin (10)

Double Figure Scoring (121): Josh Beadle (1), Jack Clark (1), Joseph Girard III (28), RJ Godfrey (8), PJ Hall (33), Chase Hunter (25), Ian Schieffelin (19), Chauncey Wiggins (7)

Double Figure Rebounding (26): Jack Clark (2), J Godfrey (1), PJ Hall (7), Ian Schieffelin (16) Led Clemson in Scoring: Joseph Girard III (8), PJ Hall (13), Chase Hunter (5), Ian Schieffelin (2), Chauncey Wiggins (1)

Led Clemson in Rebounding: Joseph Girard III (1), RJ Godfrey (1), PJ Hall (5), Chase Hunter (1), Ian Schieffelin (18)

Led Clemson in Assists: Josh Beadle (1), Jack Clark (1), Joseph Girard III (9), PJ Hall (1), Chase Hunter (11), Ian Schieffelin (7)

Consecutive Field Goals Made: PJ Hall (5) vs. Davidson (11/12/23)

Consecutive Points Scored: 12 by Joseph Girard III at Pittsburgh (12/3/23)

Consecutive Free Throws Made: 67 by Joseph Girard III (1/13 to 3/22)

Consecutive Three-Pointers Made: 4 by Joseph Girard III vs. Davidson (11/12/23)

Largest Lead: 43 vs. Radford (12/29/23) Largest Deficit: 18 vs. Davidson (11/12/23)

Largest Halftime Deficit: 8 vs. Virginia (2/3/24) Largest Deficit Overcome for Victory: 18 vs. Davidson (8:45 1H, 11/12/23)

Most Consecutive Clemson Points: 14 vs. UAB (11/10/23); 14 vs. Queens (12/22/23); 14 at

Georgia Tech (2/21/24)

Most Consecutive Opponent Points: 18 vs. Davidson (11/12/23)

CLEMSON'S RECORD...

Overall
At home
On the road
At neutral sites
In overtime
Vs. ranked opponents
In games decided by 3 points or less2-5
In games decided by 5 points or less2-1
In games decided by 7 or more points
When leading at halftime
When trailing at halftime
When tied at halftime1-1
When leading with 5:00 left
When trailing with 5:00 left0-6
When leading with 1:00 left
When trailing with 1:00 left1-8
When shooting 50% or better
When opponent shoots less than 50%
When scoring 70 or more points
When winning the rebound margin
When winning the turnover margin
When winning points in the paint
When winning bench points
In November
In December
In January
In February
In March

2023-24 STARTING LINEUPS (3) Game # G G/F С G W-L PCT. Lineup # G 1-3, 7-16, 18-21, 29 Girard III Schieffelin Hall C. Hunter Wiggins 18 1 11-7 .611 2 C. Hunter Girard III Schieffelin 4-6. 22-28. 30-35 Clark Hall 16 13-3 .813 3 17 C. Hunter Girard III D. Hunter Schieffelin Hall 0-1 .000 1

@CLEMSONMBB

SUPERLATIVE STATS

INDIVIDUAL GAME HIGHS/INDIVIDUAL HIGHS UNDER BROWNELL italic indicates all-time under Coach Brown

	CLEMSON	1	OPPONENT
	HIGHS		HIGHS
Points	31, PJ Hall, 1/16/24 vs. Georgia Tech	Points	32, Sean Pedulla, 1/10 at Virginia Tech
	33, Jaron Blossomgame, 2/20/16 at NC State		40, Harrison Barnes, 3/12/11 vs. North Carolina
FG	11, PJ Hall, 5x, last 3/5/24 vs. Syracuse	FG	11, Tre White, 1/30 vs. Louisville
	13, Jaron Blossomgame, last on 2/8/16 vs. Notre Dame		12, last by Landers Nolley II, 11/5/19 vs. Virginia Tech
FGA	23, PJ Hall, 1/16/24 vs. Georgia Tech	FGA	22, Claudell Harris Jr., 3/13 vs. Boston College
	24, KJ McDaniels, 2/11/14 at Notre Dame		23, Landers Nolley II, 11/5/19 vs. Virginia Tech
FG Perfection	5, Ian Schieffelin, 2/10/24 at Syracuse	FG Perfection	3. Matthew Marsh. 3/9 at Wake Forest
	7, last by Ian Schieffelin, 3/4/23 vs. Notre Dame		8. Mark Williams. 2/10/22 vs. Duke
3FG	6, Joseph Girard III, 12/3/23 at Pittsburgh	3FG	6, many (3), last by Sean Pedulla, 1/10 at Virginia Tech
	8, Marcquise Reed, 2/21/18 at Virginia Tech*		8. Lamar Peters. 12/8/18 vs. Mississippi State
3FGA	11, Joseph Girard III, 1/13/24 vs. Boston College	3FGA	16, Claudell Harris Jr., 3/13 vs. Boston College
	20, Marcquise Reed, 2/21/18 at Virginia Tech		16, Claudell Harris Jr., 3/13/24 vs. Boston College
3FG Perfection	2, PJ Hall, 12/22/23 vs. Queens; Chauncey Wiggins, 3/28/24 vs. Arizona	3FG Perfection	3, Mohamed Diarra, 2/17 vs. NC State
	5, Gabe DeVoe, 11/24/17 vs. Texas Southern		5, last by Chris Childs, 11/15/21 vs. Bryant
FT	10, PJ Hall, 2/3/24 vs. Virginia; Joseph Girard III, 2/24/24 vs. Florida State	FT	10, Armando Bacot, 2/6 at North Carolina
	16, Milton Jennings, 1/27/13 vs. Virginia Tech	· ·	15, Marcus Georges-Hunt, 3/9/16 at Georgia Tech
FTA	12, PJ Hall, 2/3/24 vs. Virginia	FTA	12, David Jones, 12/16 at Memphis
	18, Milton Jennings, 1/27/13 vs. Virginia Tech		16, Marcus Georges-Hunt, 3/9/16 at Georgia Tech
FT Perfection	10, Joseph Girard III, 2/24/24 vs. Florida State	FT Perfection	8, Sean Pedulla, 1/10 at Virginia Tech; Tae Davis, 3/2 at Notre Dame
Daharmala	10, Brevin Galloway, 2/25/23 at NC State; Joseph Girard III, 2/24/24 vs. Florida State		8, Sean Pedulla, 1/10 at Virginia Tech; Tae Davis, 3/2 at Notre Dame
Rebounds	17, Ian Schieffelin, 12/3/23 at Pittsburgh; PJ Hall, 1/16/24 vs. Georgia Tech	Rebounds	16, Armando Bacot, 1/6 vs. North Carolina
Offensive Reb.	17, Ian Schieffelin, 12/3/23 at Pittsburgh; PJ Hall, 1/16/24 vs. Georgia Tech	Rebounds	20, John Mooney, 3/9/19 at Notre Dame
Ullensive Reb.	9, PJ Hall, 1/16/24 vs. Georgia Tech 9, Ian Schieffelin, 11/7 vs. The Citadel; PJ Hall, 1/16/24 vs. Georgia Tech	Offensive Reb.	7, Oumar Ballo, 3/28 vs. Arizona
Assists	7, Chase Hunter, 11/24/23 vs. Alcorn State; 2/10/24 at Syracuse	Ollensive Keb.	8, Jordan Murphy, 11/30/15 at Minnesota
A551515	11, last by Chase Hunter, 2/22/23 vs. Alcon State; 2/10/24 at Sylacuse	Assists	7, Sean Peduall/MJ Collins, 1/10 at Virginia Tech
Blocks	4, by many (5), last by lan Schieffelin, 1/6/24 vs. North Carolina	ASSISIS	13. Kendall Marshall. 2/18/12 at North Carolina
DIUCKS	8, last by Landry Nnoko, 2/6/16 at Virginia Tech	Blocks	4, 2x, last by Kyle Filipowski, 1/27 at Duke
Steals	5, Ian Schieffelin, 1/6/24 vs. North Carolina	BIOCKS	
Steals	6, Avry Holmes, 2/13/16 vs. Georgia Tech	Charle	7, James Banks III, 2/6/19 at Georgia Tech
Minutes	43, Joseph Girard III, 1/16/24 vs. Georgia Tech	Steals	4, by many (5), last by Maliq Brown and Justin Taylor, 2/10/24 at Syracuse
initiates	^^48, KJ McDaniels, 3/2/14 vs. Maryland		6, Makai Ashton-Langford, 1/31/23 at Boston College
	-10, 13 mcDameis, 5/2/14 V3. Maryana	Minutes	43, Kowacie Reeves, 1/16 vs. Georgia Tech
		1	^^50, Eric Atkins, 2/11/14 at Notre Dame

^ - denotes one overtime period, * - denotes school record

2023-24 TEAM HIGHS & LOWS

^^50, Eric Atkins, 2/11/14 at Notre Dame

	CLEMSON	1	OPPONENT
	HIGHS LOWS		HIGHS LOWS
Points	109, 12/22 vs. Queens55, 1/6 vs. North Carolina, 3/13 vs. Boston College	Points	95, 1/3 at Miami (Fla.)
1st Half Points	69, 12/22 vs. Queens	1st Half Points	53, 1/10 vs. Virginia Tech
2nd Half Points	52, 11/28 at Alabama 21, 1/6 vs. North Carolina	2nd Half Points	60, 1/3 at Miami (Fla.)
1st Half FG%	71.1, 12/22 vs. Queens 29.0, 1/27 at Duke	1st Half FG%	64.5, 1/10 vs. Virginia Tech
2nd Half FG%	70.4, 12/29 vs. Radford 31.4, 2/6 vs. North Carolina	2nd Half FG%	75.0, 1/3 at Miami (Fla.) 24.0, 2/21 at Georgia Tech
Scoring Margin	+35, 12/29 vs. Radford15, 1/10 vs. Virginia Tech	FG	35, 1/3 at Miami (Fla.) 16, 2/21 at Georgia Tech
FG	43, 12/22 vs. Queens 19, 3/13 vs. Boston College	FGA	74, 12/22 vs. Queens
FGA	70, 2x, last 1/16 vs. Georgia Tech 48, 2/27 vs. Pittsburgh	FG%	54.4, 1/10 vs. Virginia Tech
FG%	63.2, 12/22 vs. Queens 35.2, 3/13 vs. Boston College	3FG	15, 1/16 vs. Georgia Tech
3FG	14, 2/21 at Georgia Tech 1, 1/6 vs. North Carolina	3FGA	42, 12/22 vs. Queens
3FGA	32, 11/6 vs. Winthrop 14, 2/10 at Syracuse	3FG% (Min. 10)	54.2, 1/10 vs. Virginia Tech
3FG% (Min. 10)	53.3, 11/19 vs. Boise State	FT	25, 12/9 vs. TCU
FT	29, 1/16 vs. Georgia Tech	FTA	33, 2x, last 1/27 at Duke
FTA	38, 1/16 vs. Georgia Tech	1	
FT% (Min. 10)	100.0, 12/29 vs. Radford 61.1, 11/24 vs. Alcorn State	FT% (Min. 10)	100.0, 3/13 vs. Boston College 54.5, 12/3 at Pittsburgh
Rebounds	45, 2x, last 1/16 vs. Georgia Tech	Rebounds	48, 1/30 vs. Louisville
Offensive Reb.	22, 1/16 vs. Georgia Tech	Offensive Reb.	21, 1/30 vs. Louisville
Rebound Margin	+32, 12/29 vs. Radford	Assists	19, 1/3 at Miami (Fla.)4, 1/30 vs. Louisville; 2/27 vs. Pittsburgh
Assists	26, 11/24 vs. Alcorn State	Turnovers	16, 1/30 vs. Louisville
Turnovers	21, 2/10 at Syracuse	Blocks	5, 2x, last 2/17 vs. NC State 0, 3x, last 3/2 at Notre Dame
Blocks	9, 1/6 vs. North Carolina; 2/24 vs. Florida State 1, 3x, last 2/6 vs. North Carolina	Steals	14, 2/10 at Syracuse 0, 2/21 at Georgia Tech
Steals	9, 3/9 at Wake Forest 1, 2/27 vs. Pittsburgh	Fouls	24, 2/24 vs. Florida State
Fouls	24, 12/9 vs. TCU 6, 12/29 vs. Radford; 2/14 vs. Miami (Fla.)	1	

TEAM HIGHS & LOWS UNDER BROWNELL

	CLEMSON		OPPONENT
	HIGHS LOWS		HIGHS LOWS
Points	109, 12/22/23 vs. Queens	Points	109, 2/5/17 at Florida State 35, 12/14/13 vs. Furman
1st Half Points	69, 12/22/23 vs. Queens 10, last on 2/7/13 at Virginia	1st Half Points	51, 2/5/17 at Florida State 14, last on 11/21/22 vs. Loyola Maryland
2nd Half Points	56, last on 1/16/18 at North Carolina 13, last on 1/23/18 at Virginia	2nd Half Points	60, 1/3/24 at Miami (Fla.)11, 12/20/19 vs. Jacksonville
1st Half FG%	71.1, 12/22/23 vs. Queens 12.0, 1/8/13 at Duke	1st Half FG%	64.0, 3/4/12 at Florida State 17.2, 2/14/13 at Georgia Tech
2nd Half FG%	85.0, 1/12/11 vs. Georgia Tech 23.5, 3/2/11 at Duke	2nd Half FG%	75.0, 1/3 at Miami (Fla.) 16.7, 11/13/13 vs. Delaware State
Scoring Margin	+45, 11/14/14 vs. Florida A&M48, 2/5/17 at Florida State	FG	41, 2/5/17 at Florida State 11, 12/17/10 vs. Savannah State
FG	43, 12/22/23 vs. Queens	FGA	79, 3/2/14 vs. Maryland
FGA	73, 3/4/12 at Florida State	FG%	66.1, 2/5/17 at Florida State 22.9, 12/17/10 vs. Savannah State
FG%	69.2, 1/12/11 vs. Georgia Tech	3FG	19, 12/8/18 vs. Mississippi State 1, last on 2/13/16 vs. Georgia Tech
3FG 3FGA	15, 1/30/18 vs. North Carolina0, last on 1/26/19 at NC State	3FGA	42, 12/22/23 vs. Queens
3FG% (Min. 10)	36, last on 2/21/18 at Virginia Tech	3FG% (Min. 10)	72.7, 2/7/12 vs. Maryland 7.7, 11/13/13 vs. Delaware State
FT	32, 1/10/16 vs. Louisville	FT	25, last on 2/15/22 at Florida State 1, last on 12/23/12 vs. SC State
FTA	46, 11/12/10 vs. Western Carolina	FTA	35, 1/22/11 at Maryland
FT% (Min. 10)	100.0, 1/31/23 at Boston College (16-16) 38.5, 2/25/14 at Wake Forest (5-13)	FT% (Min. 10)	100.0, 3/13/24 vs. Boston College
Rebounds	51, last on 12/18/21 vs. South Carolina	Rebounds	63, 3/2/14 vs. Maryland
Offensive Reb.	23, last on 12/13/16 vs. SC State	Offensive Reb.	24, 1/10/16 vs. Louisville1, 1/12/12 at Boston College
Rebound Margin	+32, 12/29/23 vs. Radford22, 1/10/16 vs. Louisville	Assists	26, 2/5/17 at Florida State
Assists	28, 2/22/23 vs. Syracuse	Turnovers	25, 1/1/13 vs. The Citadel
Turnovers	22, 2/5/17 at Florida State	Blocks	11, 12/22/21 at Virginia0, last on 1/13/24 vs. Boston College
Blocks	12, last on 11/17/13 vs. South Carolina0, last on 3/2/13 at Virginia Tech	Steals	17, 12/12/20 vs. Alabama
Steals	16, 1/1/13 vs. The Citadel0, last on 1/11/18 at NC State	Fouls	32, 11/12/10 vs. Western Carolina
Fouls	26, 1/17/23 at Wake Forest 5, 12/13/16 vs. SC State	1	,,,,,,,,,,



GAME-BY-GAME RESULTS

Hybelmery 9 0.002 19-10-00 19-10-00 19-10	Opponent	Score	By Periods	FGM-A-Pct.	3FGM-A-Pct	FTM-A-Pct.	Reb (O-D)	PF-DQ	А	то	BS	s	1H-FG%	2H-FG%	Bench
NinkiPickasPicka															17
ChemConstraintCo	Clemson	78	33-45	27-62435	13-32406	11-12917	39 (10-29)	17-0	21	10	6	7	.367	.500	27
NameN	N-UAB	76	42-34	28-60467	9-22409	11-16688	39 (12-27)	23-2	14	14	2	5	.500	.429	34
ChemanChem	Clemson	77	39-38	27-55491	6-19316	17-27630	26 (5-21)	16-0	16	10	7	4	.483	.500	16
Haloo Common19830.3072.300172.70797.7191801801110473375.743HAlaces Common9944.4131.45.0051.41.320121.51.7121.91.201171.101812281375473473Alaces Common9944.42147.42011.10.42	N-Davidson			22-56393	9-25360	12-17706		15-0							24
CinnerCinnerNo. <td></td> <td>27</td>															27
Network Lemma931.220.251.420.210.211.52010.420.210.420.410.420.210.420.410.420.410.410.420.210.210.420.4 </td <td></td> <td>17</td>															17
ChemanPin <t< td=""><td></td><td></td><td></td><td></td><td></td><td></td><td></td><td></td><td></td><td></td><td></td><td></td><td></td><td></td><td>27</td></t<>															27
AntAlem720-4020-57-30110-520110-1620110-16401															5 17
Cheme19.219.2419.49.49.3010.14.80.4<															12
Artilsonyin706.446.958016.923.016.922.5639.102.2009.101.0 </td <td></td> <td>24</td>															24
Holm Contage93.0793.24139131.96.90131.96.9019.01380755.0.31093.0NT006633.11104.95.2234.143253.7688311.33024.110920.34.30Allorphin7032.42240.74.33454.154172.57.903511.124114.012620.360.463Allorphin7032.42240.74.33491.520731.76742.6491401265.46.560Censon7035.43257.57314.12.3391.502311.221113.087.45.560.463Holeman10064.4424.65.2611.93.262131.76742.164910.015133.7.363.74Hadroff2353.6035.66.55011.24.473141.593616.231015133.7.364.74Allarinthin8335.6635.66.1113.9.476121.647031.04116.0141513.467.322Allarinthin7235.6413.64.64124.642124.64731.92.44116.0141513.467.469Allarinthin7334.4424.54.44124.442124.442124.44316.014101410.46.466.45Allarinthin7335.6113.64.4424.54.44124.442 <td></td> <td>0</td>															0
ChemaChemaStab. <th< td=""><td>-</td><td>79</td><td>37-42</td><td>28-60467</td><td></td><td></td><td></td><td>19-0</td><td>15</td><td>9</td><td>1</td><td>5</td><td>.417</td><td></td><td>8</td></th<>	-	79	37-42	28-60467				19-0	15	9	1	5	.417		8
N1006763<	H-South Carolina	67	30-37	22-61361	10-30300	13-19684	38 (10-28)	15-0	13	8	3	5	.387	.333	12
ChempelDisplayBox </td <td>Clemson</td> <td>72</td> <td>23-49</td> <td>25-56446</td> <td>8-18444</td> <td>14-20700</td> <td>42 (9-33)</td> <td>16-0</td> <td>13</td> <td>10</td> <td>7</td> <td>5</td> <td>.310</td> <td>.593</td> <td>9</td>	Clemson	72	23-49	25-56446	8-18444	14-20700	42 (9-33)	16-0	13	10	7	5	.310	.593	9
Altorpin 79 32-47 245-143 455-164 173.299 261.20 15 67 9 371 400 Hopersin 79 36-43 287.427.37 1442-333 913.602 371.629 260 15 67 67 133 Hadrorn 18 27.33 22.33.415 872.304 67.457 132.17.165 24.64.30 16 14 13 2 6 7.31 2.33 Hadrorn 93 35-60 35-66.57 112.47.38 101.5103 36 (8.21) 16 1 1 1 5 4 29 45 Admin 17.24.393 25-60.417 62-6.394 72-2.593 44(14.30) 160 11 1 5 4 49	N-TCU	66	35-31	19-59322	3-16188	25-33758	38 (15-23)	20-1	10	9	2	10	.324	.320	18
Chemon7989-880-61.402722-304101-67716-80210101210210210210210210210210210210 <t< td=""><td>Clemson</td><td></td><td></td><td></td><td>7-27259</td><td></td><td></td><td>24-1</td><td>18</td><td></td><td></td><td></td><td></td><td></td><td>15</td></t<>	Clemson				7-27259			24-1	18						15
H-Qmemen19036-A389.44-7.37144-7.3391.310.75631.12.75642.665010210265.31.495H-Radrod5823.53.42524.53.43582.35.4465.757112.37.15745.15.3006.0141327.455.434Cemson9344434.56.75112.52.757112.15.3036.15.3010.0191115.449AMlent (Ta)9535.6035.66.30112.4.56336.15.3036.16.3010.010115.499.457H-Nerhoramic6634.4175.0.41779.4.36871.25.5834410.45016.01115.499.437Adrogati Table11.25.26.12721.16.80733.192.4114.11<.8															25
Chemon1969-4043-66.23119-19-26219-19-26342 (6-50)10-2108766778.33Headmard1939-36443-66.50711-24-37914-11.00045 (13-0)10															5
PH-Bartord Si 22.33.415 b22.324 b7.877 131(1) 13.0 6 9 4 7 33.6 AttA Cemmon 93 32.60 32.66.57 11.22.438 11.19.93 36.20 10.0 10 10 3 7 33.6 Atta Chemon 55 32.60 31.69.56 11.22.438 11.11.53.23 36.20 10.0 11 15 3 3 Adop 33.7 Chemon 55 34.21 21.66.0.417 6.23.438 71.2.5.63 41.11.60 11.0 10 10 10 10 10 10 10 10 11 3 4 6.69 Adop 33.23 Cemmon 72 44.23 22.64.44 22.84.81 810.628 14.0 10 10 10 7 4.5 5.53 Cemmon 73 32.44 32.84.74 4.82.82.88 810.628 10.0 10 10 10 10															12
Gennom93494.634.60.56711-25-3714-1.40.0045 (130)10010<															37 15
Allen 91 360 3566 3566 31.62 11.61 6 7 3 4 49 37.7 Cennon 53 34.21 21.85.62 12.16.700 33.19.20 14.1 1 1 5 7 .645 .423 Arigina Ford 72 44.28 28.65.444 924.845 21.14.507 .33.19.20 1.04 1.0 1.0 4 .5 .55. .58.3 Cennon 99 2.49.11.11 31.62.40 1.31.62.81 .31.62.91 .13.1 .10 4 .5 .41.4 .400 Cennon 78 30.42 2.49.402 1.32.1.61 .31.1.10 .1 .5 .4 .4 .40 .4 .4 .40 .4															23
Cheman82356346.34613-0.36794-1.0032341.6															0
Photocomine6534-00325-0.417825-0.347712-0.83414-0016416161617101810181001311018100131101810013110181001311018100110															8
AvAlgeins Tach. 87 53.43 31.47.544 32.45.24 121.4.857 35 (9.5) 140 17 11 5 7 64.53 423 Censon 72 44.23 28.53.444 92.65.36 79.475 28 (10.28) 140 10 9 4 4 424 692 Censon 89 44.44 32.28.542 72.03.50 18.22.618 88 (10.28) 14-0 10 9 4 4 4.44 692 Censon 90 32.81.14 29.70.414 321.143 29.38.763 48 (22.23) 15.1 13 10 4 5 4.14 522 Censon 78 30.48 25.44.07 41.822 19.24.63 33.63 34.13.13 50 4 5 4 5 4.14 4.00 Censon 71 26.44 24.44 2.02.43 2.14.87 34.13.13 50 4.2 3 4.10 4.10 Censon 70	H-North Carolina	65							14	10	3	3		.357	14
cheman7248-348-394-3-3679-8-3728 (10-18)14-013118074.1335-2.353Hoston College78354-3330-55-081622-080512-667213-181131245.444.262Heorgi Tach9330-11-1131-02-00153-4291620-000319-24151131245.444.262Arlorida State6730-3722-54-07141.2219-26-73122-31151131245.444.260Cleman7830-42151-14292-142919-26-73122-151920171145.445.260Alpoida State7230-4221-54-3072-24019-27-712011416.6.2.2.455Cleman71264522-64-3422-14-2019-27-80391-22-17201131364.400Cleman7034-4222-64-3452-227142-56-0331-12-2720113136.4.50.416Cleman7034-4222-64-3452-227142-56-0331-12-27201131364.400.444.400Cleman7034-4222-64-3372-3319-27-7031-12-01131364.424.401Cleman7034-2222-64-3372-33 <t< td=""><td>Clemson</td><td>55</td><td>34-21</td><td>21-58362</td><td>1-18056</td><td>12-16750</td><td>33 (9-24)</td><td>14-1</td><td>6</td><td>5</td><td>7</td><td>9</td><td>.407</td><td>.323</td><td>2</td></t<>	Clemson	55	34-21	21-58362	1-18056	12-16750	33 (9-24)	14-1	6	5	7	9	.407	.323	2
Headson College 78 35-43 90.99 90.25-502 723.618 16-0 11 8 0 7 419 607 Cemman 69 4454 3259.542 720.350 1822.818 3810-280 15-1 10 9 4 4 607 Cemman 90 32.39-114 2970-414 321.143 2938.763 48(22.23) 15-1 13 10 4 5 4.14 400 Cemman 78 30.46 254-647 4.14.822 192.26.86 33(7.2) 19-1 17 15 1 6 4.23 609 ADule 72 32.40 71.412 92.14.39 123.866 33(4.20) 17-1 8 7 4 7 .379 455 Cemman 70 32.324.43 22.02.03 1822.818 42(11.31) 20-1 4 16 0 7 4.9 2.90 4.43 Hoursvile 64 22.42 22.41.41 52.227 22.247.40 29(12.30) 11.1 9 6 4	A-Virginia Tech	87	53-34	31-57544	13-24542	12-14857	35 (9-26)	10-0	17	11	5	7	.645	.423	39
chemon83340-413329-5427-70-350162-2.81033 (0-28)140101010444.444.92H-Gorgia Tch9330-411.1131-62-50033 (9-24)151131045.414.52A-Porida State6732-39-14022-59-74432-114229-36-73122 (3-19)207145.414.52A-Porida State7032-922-94-34041-8.2219-26-73121-312114746.42.69.69A-Dok7122-5422-64-34022-12-840394/23017-018171817.30.45Chemon7122-54-34052-26-3772-33018-27-8742(17)2-114150.7.72.45Chemon7022-64-34052-16-3319-27-8331(3-20)11019164.3.49.45Chemon7022-64-34052-17-3318-27-8743(143)11010184.3.416.33.46Chemon7634-2426-65-3772-33019-27-8743(143)10-0114.5.4.4.44.	Clemson	72	44-28	28-63444	9-26346	7-8875	28 (10-18)	14-0	13	11	3	4	.552	.353	13
H-Georgia Tech 93 30 - 11 - 11 3 31 - 62 - 80 3 316-20 80 3 319-24 1 15 - 1 13 10 4 5 .363 Cemmon 90 32.39-11-3 29-70414 32-11-43 29-36731 22-12-13 20-10 10 4 5 .414 .502 Cemmon 76 30-47 22-84-407 418-222 19-26731 22-149 20-0 17 11 4 5 .414 .4000 Cemmon 70 23-240 22-16301 31.366 331.429 17.0 18 7 .479 .455 .420 .422 .420 .420 .422.833 .430.429 .114 13 13 16 6 .423 .490 .442 .220 .442 .224 .422 .422 .422 .422 .422 .421 .41 .40 .41	H-Boston College	78	35-43	30-59508	10-25400	8-12667	23 (5-18)	16-0	11		0	7	.419	.607	10
Seleman9032-39-11-927-04.403-21-14229-38-76345 (22.3)1511310454.14522APlord State6730.3022-54-407418-2219-26-73122(3-19)0.0071.0454.144.00Cleman7230.4025-49-510717-741212-58.4039/72219-11.87473.794.55ADuke7232-4022-61-349-21-3221-38-3633 (42)1.0187473.794.55Cleman7034-4222-61-345-22-2221-38-4029(1-23)2011316434.503.79Huginia6634-3225-54.415-22-2221-38-4029(1-23)1.109633.603.79Huginia6634-3225-55.471-31.35515-20.75031(1-20)1.109633.6503.60Cleman703442-66.397-20.30711-15.7333(13-20)1.10101453.360Cleman703442-56.377-20.30715.6231(5-20)1.011.0143.43.450Cleman703442-56.377-20.3071.52.76031(1-20)1.01.01.01.01.01.01.01.01.01.01.01.01.01.01.01.															16
A-Florida State 67 30.37 22.84.407 4.18.222 19.26.731 22 (3.19) 20.0 7 11 4 5 A.14 400 Clemson 78 30.48 25.49.510 7.17.412 21.24.58 30 (7.22) 19.1 17 15 1 6 A.23 .609 ADule 71 28.45 23.46.383 723.304 18.22.818 42 (11.31) 20.1 14 9 2 3 290 .483 H-Louisville 64 22.42 22.64.344 2.20.100 18.23.783 48 (21.27) 20.1 4 16 0 7 .24 452 Gemson 65 26.39 29.25.357 722.550 43 (15.20) 11.0 9 6 4 3.3 .461 Clemson 76 34.42 24.65.369 92.7.33 19.25.760 43 (9.34) 20.0 14 6 1 4 .31.4 .433 Clemson 77 37.40 31.520.759 42 (11.31) 20.0 14 5 5 .577	-														33
Seman7684-9484-94-8.1071-741291-24.8099/7-3219-119-115164.236.69ADuk7223-0421-31-6433/4-2910-1887473.494.55ADuk7126422-60.3472-304122-28842(1-13)201490544.294.20H-Univalle6624222-61.3472-20.50122-78.3029(4-27)20146434.194.61Cemmo6624-3222-59.4151-5.33913-69238(15-23)1.109423.355.360ANoth Carolina7634-4224-65.36992-7.33192-7.5639(34)1.0014643.365.360ANoth Carolina7634-4224-65.36917-33.3611-15.733(13-20)14514.34.461Cemmo6823-3772-9.39711-31.56241(734)12017214.34.366ANoth Carolina7634-4225-64.3917-32.39715-20.79642(1-31)6015155.57.567Cemmo7634-2425-64.9111-15.733(61-20)1017111325.577.561Cemmo7634-2425-54.9111-7.323(62-20)1512															8 18
A-Duke 72 32-40 21-51-412 9-21-429 21-33-636 33(4-29) 17-0 8 7 4 7 3.79 .455 Clemson 71 26-45 22-60-383 7-23-304 18-22-818 42 (11-27) 20-1 14 9 2 3 .290 .443 Clemson 70 34-36 22-64-314 5-22-227 21-22-840 29 (4-25) 20-1 13 13 6 4 .500 .379 H/ingina 66 34-32 26-56-37 7-22-350 18-21-887 33 (13-20) 11-0 9 6 4 2 3.355 .360 A/North Carolina 76 34-42 24-56-369 9-27-333 19-25-760 43 (9-34) 20-0 14 6 1 3 485 3314 A/Syracuse 68 24-44 25-644 13-3-692 41(7-34) 20-0 14 6 1 3 44 48 56 Clemson 77 37-40 31-31-608 61-4.229 913.662 41(7-41 12-0 <td></td> <td>28</td>															28
Clemson 71 26-45 23-69-383 7-23-304 18-23-818 42 (11-31) 20-1 14 9 2 3 290 443 H-Lousville 64 22-42 22-46-344 22-010 18-23-783 48(21-7) 20-1 13 16 4 5 .00 .379 H-Virginia 66 24-32 26-59-41 5-23-22 212-3-80 28(15-23) 17-1 9 6 4 3 .313 .360 Aborth Carolina 66 34-32 26-537 72-03-30 181-13-35 152-0750 42(13-11) 200 14 5 1 3 .455 .314 Aborth Carolina 60 33-37 27-86-37 11-15-33 24(16-16) 15 1 2 4 .344 .458 Clemson 77 37-40 31-566 52-437 14-17-824 33(82) 15-1 12 7 5 8 .433 .660 Clemson <															6
Clemson 70 34-36 22-51-431 5-22-27 21-25-840 29(4-25) 20-1 13 13 6 4 500 379 H-Wignia 66 34-32 26-5941 5-1533 913.602 311.62.3 11-0 9 4 2 3 .369 A-North Carolina 76 34-42 24-65369 927333 19-25760 42(13-1) 200 14 6 1 3 465 .314 A-Syracuse 60 43-37 2768397 11-13.35 15-20750 42(1-11) 200 14 6 1 3 44 .343 .314 A-Syracuse 60 30-30 22-59373 12-32375 4-10.743 120 17 12 2 4 .34 .456 Clemson 77 31-46 255464 13-40.433 1417.824 36(7-29) 160 18 8 2 5 .577 .541 161 11 11 12 2 4.83 .560 Clemson 77 35-42															20
H-Virginia 66 34-32 26-59-441 5-15-333 9-13-692 38 (15-23) 17-1 9 6 4 3 4.19 .464 Clemson 65 26-39 20-56-357 7-20-350 18-21-857 33 (19-20) 11-0 9 4 2 3 355 .360 ANorth Carolina 76 34-42 24-66-397 11-31-355 15-20-750 42 (11-31) 20-0 14 6 1 4 3.14 4.43 Clemson 77 37-40 315-1600 614-429 913-662 41 (1-31) 20-0 14 5 1 3 .465 .567 Glemson 77 37-40 315-1600 614-429 913-622 42 (1-31) 12-0 17 12 2 4 .314 .458 Clemson 77 37-44 31-64-22-56-446 13-30-433 14-17-824 36 (7-29) 6-0 18 8 2 5 .357 .556 H-NC State 78 39-39 27-55-491 9 20-153 10 11 </td <td>H-Louisville</td> <td>64</td> <td>22-42</td> <td>22-64344</td> <td>2-20100</td> <td>18-23783</td> <td>48 (21-27)</td> <td>20-1</td> <td>4</td> <td>16</td> <td>0</td> <td>7</td> <td>.242</td> <td>.452</td> <td>12</td>	H-Louisville	64	22-42	22-64344	2-20100	18-23783	48 (21-27)	20-1	4	16	0	7	.242	.452	12
Clemson 65 26-39 20-56.357 7-20-350 18-21-857 33 (13-20) 11-0 9 4 2 3 .350 .360 A:Noth Carolinan 76 34.42 24.65.369 927.333 19-25.760 43 (19-34) 20-0 14 6 1 4 .314 .331 A:Syracuse 68 24.44 25.64.391 7-23.304 11-15.733 24 (8-16) 15.0 17 12 5 55 .567 .667 H-Miani (Fig.) 60 30.30 22.55.416 9-30.433 14-17.824 36 (7-29) 60 18 8 2 5 .567 .567 H-Misani (Fig.) 70 31.46 25.56.446 13.30.433 14-17.824 36 (7-29) 60 18 8 2 5 .357 .567 Clemson 77 31.46 25.56.46 9-20.450 15.22.682 31 (5.26) 16 1 1 1 .2 2 .433 .660 Clemson 81 33.38 15.85.53 14.29.43 36.52.77.74	Clemson	70	34-36	22-51431	5-22227	21-25840	29 (4-25)	20-1	13	13	6	4	.500	.379	5
A-North Carolina 76 34-42 24-65-369 9-27-333 19-25-760 43 (9-34) 20-0 14 6 1 4 .314 .433 Clemson 80 43-37 27-68.397 11-31.355 15-20-750 42 (11-31) 20-0 14 6 1 4 .314 .433 A-Syracuse 68 24-44 25-64-391 7-23-304 11-15-733 24 (8-16) 15-0 11 8 2 14 .294 .500 Clemson 77 37-40 31-51-608 614-429 9-31.862 41 (7-34) 12-0 17 12 2 4 .314 .458 Clemson 77 31-46 25-56-446 13-30-433 14-17-824 36 (7-29) 6-0 18 8 2 5 .357 .556 H-NC State 78 39-39 27-55-491 9-20-405 14-22-682 31 (5-26) 15-1 12 7 5 8 433 .469 Clemson 77 33-46 22-55-443 57-714 31 (5-26) 10	H-Virginia	66	34-32	26-59441	5-15333	9-13692	38 (15-23)	17-1	9	6	4	3	.419	.464	21
Clemson8043-3727-68-39711.31.35515-20.75042 (11.31)20014513.485.314A-Syracuse6824.4425-64.3917.23.30411-15.73324 (8-16)15.0118214.500.500Clemson7737-4031-51.6686-14.4299-13.66224 (7.3)12-0172155.507.567H-Miant (Filz)6030322-59.37311-32.3754-8.50034 (6-29)6-018825.537.536Clemson7731-4625-56.46113-30.43314-17.824316:2515-0111122.483.560Clemson7731-2616-53.3026-21.28619-21.90534(10-24)8-0693.30.377.240Clemson8143-3831-55.5414-29.4835-7.714316:52)16-021544.500.577H-Florid State6328-3524-65.3694-19.21111-15.73336(15:21)24-171221.301.402H-Florid State6328-3524-55.47662-27342-30.80039(10-21)1011722.448.333Clemson6927-4223-48.4797-15.46716-21.76231-0101121.331.462Clemson69 <t< td=""><td>Clemson</td><td>65</td><td>26-39</td><td>20-56357</td><td>7-20350</td><td>18-21857</td><td>33 (13-20)</td><td>11-0</td><td>9</td><td>4</td><td>2</td><td>3</td><td>.355</td><td>.360</td><td>5</td></t<>	Clemson	65	26-39	20-56357	7-20350	18-21857	33 (13-20)	11-0	9	4	2	3	.355	.360	5
A-Syracuse 68 24-44 25-64-391 7-23-304 11-15-733 24 (8-16) 15-0 11 8 2 14 .294 .500 Clemson 77 37-40 31-51-608 614-429 9-13-692 41 (7-34) 12-0 17 21 5 5 .567 .667 H-Miami (Fla.) 60 30-30 22-59-373 12-32-375 4-5.800 34 (8-26) 12-0 17 12 2 4 .314 .458 Clemson 77 31-46 25-56-446 13-30-433 14-17-824 36 (7-29) 6-0 18 8 2 5 8 .433 .560 Clemson 77 35-42 27-55-491 9-20-450 15-22-682 31 (5-26) 16-0 11 11 12 2 4 4 500 577 A-Gorgia Tech 57 31-26 16-53-302 6-22-273 24-30-800 39 (10-29) 18 9 15 9 6 478 407 H-Florda State 63 23-31 20-61-328 7-2	A-North Carolina	76	34-42	24-65369	9-27333	19-25760		20-0	14	6	1	4	.314	.433	12
Clemson7737-031-51-6086-14-4299-13-69241(7.34)12-0172155.567.667H-Mami(Fla.)6030-3022-59-37312-32-3754-5.80034 (8-26)12-0171224.314.458Clemson7731-4625-56-48413-30-43314-17-82436 (7-29)6018825.557.557H-NC State7839-927-55-4919-20-45015-22-68231 (6-26)15111122.483.448A-Georgia Tech5731-2616-53-3026-21-28619-21-90534 (10-24)8-06930.557.240Clemson8143-3831-58-53414-29-48357-71431 (5-26)16-021544.500.577H-Florida State6323-5524-56-36941-11-15-7336 (10-2)18-191596.478.407H-Pitrida State6323-50-4786-22-27324-30-80039 (10-29)18-191596.478.407H-Pitrida State6931-312-61-32872-52-8015-20-76332 (10-2)10-011706.337.462Clemson6927-4223-48-479715-46716-21-76239 (5-3)11-01706.338.467.407H-Pitrid															7
H-Miami (Fla.) 60 30-30 22-59-373 12-32-375 4-5.800 34 (8-26) 12-0 17 12 2 4 .314 .458 Clemson 77 31-46 25-56446 13-30433 14-17824 36 (7-29) 6-0 18 8 2 5 .357 .536 H-NC State 78 39-39 27-55.491 9-20-450 15-22-682 31 (5-26) 15-1 12 7 5 8 .433 .560 Clemson 77 35-42 27-58.466 9-24375 14-17.824 33 (8-25) 15-0 11 11 2 2 .48 .433 .560 Glemson 81 43-38 31-58-534 14-29483 5-7.714 31 (5-26) 16-0 21 5 4 4 .500 .577 H-Florida State 63 28-36 24-65399 4-1911 11-15.733 36 (15-21) 24-1 7 12 2 1.1 .333 .412 Clemson 74 38-36 22-56478 6-22773 24															13
Clemson7731-4625-56-44613-30-43314-17-82436 (7-29)6-018825.357.536H-NC State7839-3927-55-4919-20-45015-22-68231 (5-26)15-112758433.560Clemson7735-4227-58-4669-24-37514-17-82433 (5-26)15-111111222443A-Georgia Tech5731-2616-53-3026-21-28619-21-90534 (10-24)8-06-9300.357.440Clemson8143-3831-58-53414-29-48357-71431 (5-26)16-021544.500.577H-Florida State6328-3524-65-3694-19-21111-15-73336 (15-21)24-1712211.323.412H-Florida State6328-3524-65-369419-21111-15-73336 (15-21)24-171225.579.571H-Florida State6328-3524-65-36952-27324-08039 (10-21)16-04325.579.571H-Florida State6974223-48-4797-15-46716-21-76239 (5-30)11-011706.387.462Clemson6974223-48-4797-15-46716-21-76239 (5-30)11-0117035.515.562<															<u>12</u> 9
H-NC State 78 39-39 27-55-491 9-20-450 15-22-682 31 (5-26) 15-1 12 7 5 8 .433 .560 Clemson 77 35-42 27-58-466 9-24-375 14-17-824 33 (8-25) 15-0 11 11 2 2 A83 .448 A-Georgia Tech 57 31-26 16-53.302 6-21-286 19-21-905 34 (10-24) 8-0 6 9 3 0 .357 .240 Clemson 81 43-38 31-58-534 14-29-483 57-714 31 (5-21) 24-1 7 12 2 11 .323 .412 Clemson 74 38-36 22-50-478 6-22-273 24-30-800 39 (10-29) 18-1 9 15 9 6 .478 .407 H-Florida State 62 31-31 20-61-328 7-25-280 15-20-750 32 (10-22) 10-0 4 3 2 5 .379 .281 Clemson 69 27-42 23-48.479 7-15-467 16-21-762 39 (5-30															13
Clemson7735-4227-58-4669-2437514-1782433 (8-25)15-0111122.483.448A-Georgia Tech5731-2616-533026-2126619-2190534 (10-24)8-06930.357.240Clemson8143-3831-5853414-294835-771431 (5-26)16-021544.500.577H-Florida State6328.3524-6536941-921111-1573336 (15-21)24-171221.323.412Clemson7438-3622-5047862227324-30.80039 (10-29)18-191525.539.412H-Pittsburgh6231-3120-613287-2528015-2075032 (10-2)1004325.337.462Clemson6927-4223-48.4797-15.46716-2176239 (5-34)11-01011706.387.462Clemson6931-3824-5742110-285711-1478635 (5-30)11-011706.387.462Clemson6234-2823-593905-2817911-1478635 (7-28)15-010722.448.333H-Syracuse7530-4423-257.6111-1668826 (8-18)16-071085.515.62															16
A-Georgia Tech 57 31-26 16-53302 6-21286 19-21905 34 (10-24) 8-0 6 9 3 0 .357 .240 Clemson 81 43-38 31-58.534 14-29.483 5-7.714 31 (5-26) 16-0 21 5 4 4 .500 .577 H-Florida State 63 28-35 24-65.369 4-19.211 11-15.733 36 (15-21) 24-1 7 12 2 11 .323 .412 Clemson 74 38-36 22-60.478 6-22.273 24-30.800 39 (10-29) 18-1 9 15 9 6 .478 .407 H-Pittsburgh 62 31.31 20-61.328 7-25.280 15-20.750 32 (10-22) 10-0 4 3 2 5 .379 .81 Glemson 69 31.38 24-57.421 10-28.357 11-14.786 35 (5-30) 11-0 11 7 0 6 .387 .462 Clemson 62 34-28 23-59.390 5-28.179 11-14.786 3															16
H-Florida State 63 28-35 24-65.369 4-19.211 11.15.733 36 (15-21) 24-1 7 12 2 11 .323 .412 Clemson 74 38-36 22-50.478 6-22.273 24-30.800 39 (10-29) 18-1 9 15 9 6 .478 .407 H-Pittsburgh 62 31-31 20-61.328 7-25.280 15-20.750 32 (10-22) 10-0 4 3 2 5 .379 .281 Clemson 69 27-42 23-48.479 7-15.467 16-21.762 39 (5-34) 17-0 10 11 2 1 .391 .560 A-Notre Dame 69 31-38 24-57.421 10-28.357 11-14.786 35 (7-28) 15-0 10 7 2 2 .448 .333 H-Syracuse 75 30.45 28-59.475 8-22.364 11-16-688 26 (8-18) 16-0 9 7 0 4 414 .533 Clemson 90 42-48 32-57.561 11-26-423 15-16-938															17
Clemson7438-3622-50-4786-22-27324-30-80039(10-29)18-191596.478.407H-Pittsburgh6231-3120-61-3287-25-28015-20-75032(10-22)10-04325.379.281Clemson6927-4223-48-4797-15-46716-21-76239(5-34)17-0101121.391.560A-Notre Dame6931-3824-57-42110-28-35711-14-78635(5-30)11-011722.448.333H-Syracuse7530-4528-59-4758-22-36411-16-68826 (8-18)16-09704.414.533Clemson9042-483257-56111-26-42315-16-93833 (8-25)14-0171035.515.625A-Wake Forest8134-4729-50.5809-21-42914-16-87525 (3-22)14-0151325.519.652Clemson7628-4826-56-4649-26-36415-16-93823 (6-17)17-1111009.332.382N-Boston College7640-3625-58-31110-29-34516-16-100043 (13-30)16-012935.382.333N-New Mexico5628-2719-54-3524-20-20013-17-76527 (8-19)15-010834.370.333<	Clemson	81	43-38	31-58534	14-29483	5-7714	31 (5-26)	16-0	21	5	4	4	.500	.577	11
H-Pittsburgh 62 31-31 20-61328 7-25280 15-20750 32 (10-22) 10-0 4 3 2 5 .379 .281 Clemson 69 27-42 23-48479 7-15467 16-21762 39 (5-34) 17-0 10 11 2 1 .391 .560 A-Notre Dame 69 31-38 24-57421 10-28357 11-14786 35 (5-30) 11-0 11 7 0 6 .387 .462 Clemson 62 34-28 23-59390 5-28179 11-14786 35 (7-28) 15-0 10 7 2 2 .448 .333 H-Syracuse 75 30-45 28-59475 8-22364 11-16688 26 (8-18) 16-0 9 7 0 4 .414 .533 Clemson 90 42-48 32-57561 11-26423 15-16938 33 (8-25) 14-0 17 10 3 5 .515 .625 Clemson 76 28-48 26-56464 9-26346 15-16938 <td>H-Florida State</td> <td>63</td> <td>28-35</td> <td>24-65369</td> <td>4-19211</td> <td>11-15733</td> <td>36 (15-21)</td> <td>24-1</td> <td>7</td> <td>12</td> <td>2</td> <td></td> <td>.323</td> <td>.412</td> <td>18</td>	H-Florida State	63	28-35	24-65369	4-19211	11-15733	36 (15-21)	24-1	7	12	2		.323	.412	18
Clemson6927-4223-484797-1546716-2176239 (5-34)17-0101121.391.560A-Notre Dame6931-3824-57.42110-2835711-1478635 (5-30)11-011706.387.462Clemson6234-2823-593905-28.17911-1478635 (7-28)15-010722.448.333H-Syracuse7530-4528-59.4758-2236411-1668826 (8-18)16-09704.414.533Clemson9042-4832-5756111-2642315-1693833 (8-25)14-0171035.515.625A-Wake Forest8134-4729-505809-2142914-1687525 (3-22)14-0151325.519.652Clemson7628-4826-564649-2634615-1693823 (6-17)17-1111009.375.583N-Boston College7640-3625-5843110-2934516-16-1.00043 (13-30)16-012935.382.500Clemson5628-2819-642973-23.13015-2365242 (17-25)16-161324.343.241Clemson7642-3528-634447-2133314-1973741 (10-31)20-116947															23
A-Notre Dame6931-3824-57-42110-28-35711-14-78635 (5-30)11-011706.387.462Clemson6234-2823-59-3905-28-17911-14-78635 (7-28)15-010722.448.333H-Syracuse7530-4528-59-4758-2236411-1668826 (8-18)16-09704.414.533Clemson9042-4832-57-56111-26-42315-16-93833 (8-25)14-0171035.515.625A-Wake Forest8134-4729-50-5809-21-42914-16-87525 (3-22)14-0151325.519.652Clemson7628-4826-56-4649-26-34615-16-93823 (6-17)17-1111009.375.583N-Boston College7640-3625-58-43110-2934516-16-100043 (13-30)16-012935.382.500Clemson5528-2719-543524-20-20013-17-76527 (8-19)15-010834.370.333N-New Mexico5628-2819-642973-23.13015-23.65242 (17-25)16-161324.333.241Clemson7642-3528-634447-2133314-1973741 (10-31)20-116947.484<	-														15
Clemson6234-2823-59-3905-28-17911-1478635 (7-28)15-010722.448.333H-Syracuse7530-4528-594758-2236411-1668826 (8-18)16-09704.414.533Clemson9042-4832-5756111-26-42315-1693833 (8-25)14-0171035.515.625A-Wake Forest8134-4729-505809-2142914-1687525 (3-22)14-0151325.519.652Clemson7628-4826-564649-2634615-1693823 (6-17)17-1111009.375.583N-Boston College7640-3625-5843110-2934516-10.0043 (13-30)16-012935.382.500Clemson5528-2719-543524-20-20013-1776527 (8-19)15-010834.370.333N-New Mexico5628-2819-642973-23.13015-2365242 (17-25)16-161324.343.241Clemson7642-3528-63-4447-2133314-1973741 (10-31)20-116947.484.406N-Baylor6425-3921-543896-2425016-2661533 (11-22)16-071028.															10
H-Syracuse 75 30.45 28-59-475 8-22364 11-16688 26 (8-18) 16-0 9 7 0 4 .414 .533 Clemson 90 42-48 32-57561 11-26423 15-16938 33 (8-25) 14-0 17 10 3 5 .515 .625 A-Wake Forest 81 34-47 29-50580 9-21429 14-16875 25 (3-22) 14-0 15 13 2 5 .519 .652 Clemson 76 28-48 26-56464 9-26346 15-16938 23 (6-17) 17-1 11 10 0 9 .375 .583 N-Boston College 76 40-36 25-58431 10-29345 16-10.00 43 (13-30) 16-0 12 9 3 5 .382 .500 Clemson 55 28-27 19-54352 4-20-200 13-17765 27 (8-19) 15-0 10 8 3 4 .370 .333 N-New Mexico 56 28-28 19-64297 3-23130 15-23-															11
Clemson9042.4832-5756111-2642315-1693833 (8-25)14-0171035.515.625A-Wake Forest8134.4729-505809-2142914-1687525 (3-22)14-0151325.519.652Clemson7628.4826-564649-2634615-1693823 (6-17)17-1111009.375.583N-Boston College7640-3625-5843110-2934516-10.0043 (13-30)16-012935.382.500Clemson5528-2719-543524-20-20013-1776527 (8-19)15-010834.370.333N-New Mexico5628-2819-642973-2313015-2365242 (17-25)16-161324.343.241Clemson7642-3528-634447-2133314-1973741 (10-31)20-116947.484.406N-Baylor6425-3921-543896-2425016-2661533 (11-22)16-071028.333.433Clemson7235-3723-474896-1735320-2483332 (3-29)21-1161144.520.455N-Arizona7231-4125-673735-2817917-2568044 (17-27)16-014948 <td></td> <td>4 26</td>															4 26
A-Wake Forest 81 34-47 29-50580 9-21429 14-16875 25 (3-22) 14-0 15 13 2 5 .519 .652 Clemson 76 28-48 26-56464 9-26346 15-16938 23 (6-17) 17-1 11 10 0 9 .375 .583 N-Boston College 76 40-36 25-58431 10-29345 16-16-1.000 43 (13-30) 16-0 12 9 3 5 .382 .500 Clemson 55 28-27 19-54352 4-20200 13-17765 27 (8-19) 15-0 10 8 3 4 .370 .333 N-New Mexico 56 28-28 19-64297 3-23130 15-23652 42 (17-25) 16-1 6 13 2 4 .343 .241 Clemson 76 42-35 28-63444 7-21333 14-19737 41 (10-31) 20-1 16 9 4 7 .484 .406 N-Baylor 64 25-39 21-54389 6-24250 16	-														26 4
Clemson7628-4826-56-4649-26-34615-16-93823 (6-17)17-1111009.375.583N-Boston College7640-3625-58-43110-2934516-16-1.00043 (13-30)16-012935.382.500Clemson5528-2719-543524-20-20013-1776527 (8-19)15-010834.370.333N-New Mexico5628-2819-642973-2313015-2365242 (17-25)16-161324.343.241Clemson7642-3528-63-4447-2133314-1973741 (10-31)20-116947.484.406N-Baylor6425-3921-543896-2425016-2661533 (11-22)16-071028.333.433Clemson7235-3723-47-4896-1735320-2483332 (3-29)21-1161144.520.455N-Arizona7231-4125-673735-2817917-2568044 (17-27)16-014948.406.343															10
N-Boston College 76 40-36 25-58431 10-29345 16-16-1.000 43 (13-30) 16-0 12 9 3 5 .382 .500 Clemson 55 28-27 19-54352 4-20200 13-17765 27 (8-19) 15-0 10 8 3 4 .370 .333 N-New Mexico 56 28-28 19-64297 3-23130 15-23652 42 (17-25) 16-1 6 13 2 4 .343 .241 Clemson 76 42-35 28-63444 7-21333 14-19737 41 (10-31) 20-1 16 9 4 7 .484 .406 N-Baylor 64 25-39 21-54389 6-24250 16-26615 33 (11-22) 16-0 7 10 2 8 .333 .433 N-Baylor 64 25-39 21-54389 6-17353 20-24833 32 (3-29) 21-1 16 11 4 4 .520 .455 N-Arizona 72 31-41 25-67373 5-28179 17-25															12
N-New Mexico 56 28-28 19-64297 3-23130 15-23652 42 (17-25) 16-1 6 13 2 4 .343 .241 Clemson 76 42-35 28-63444 7-21333 14-19737 41 (10-31) 20-1 16 9 4 7 .484 .406 N-Baylor 64 25-39 21-54389 6-24250 16-26615 33 (11-22) 16-0 7 10 2 8 .333 .433 Clemson 72 35-37 23-47489 6-17353 20-24833 32 (3-29) 21-1 16 11 4 4 .520 .455 N-Arizona 72 31-41 25-67373 5-28179 17-25680 44 (17-27) 16-0 14 9 4 8 .406 .343															12
Clemson7642-3528-634447-2133314-1973741 (10-31)20-116947.484.406N-Baylor6425-3921-543896-2425016-2661533 (11-22)16-071028.333.433Clemson7235-3723-474896-1735320-2483332 (3-29)21-1161144.520.455N-Arizona7231-4125-673735-2817917-2568044 (17-27)16-014948.406.343	Clemson	55	28-27	19-54352	4-20200	13-17765	27 (8-19)	15-0	10	8	3	4	.370	.333	7
N-Baylor 64 25-39 21-54389 6-24250 16-26615 33 (11-22) 16-0 7 10 2 8 .333 .433 Clemson 72 35-37 23-47489 6-17353 20-24833 32 (3-29) 21-1 16 11 4 4 .520 .455 N-Arizona 72 31-41 25-67373 5-28179 17-25680 44 (17-27) 16-0 14 9 4 8 .406 .343	N-New Mexico	56	28-28	19-64297	3-23130	15-23652	42 (17-25)	16-1	6	13	2	4	.343	.241	12
Clemson 72 35-37 23-47489 6-17353 20-24833 32 (3-29) 21-1 16 11 4 4 .520 .455 N-Arizona 72 31-41 25-67373 5-28179 17-25680 44 (17-27) 16-0 14 9 4 8 .406 .343	Clemson	76	42-35	28-63444	7-21333	14-19737	41 (10-31)	20-1	16	9			.484	.406	13
N-Arizona 72 31-41 25-67373 5-28179 17-25680 44 (17-27) 16-0 14 9 4 8 .406 .343															2
															10
															27
Cremson // 33-36 23-35-492 6-23-320 11-16-066 30 (6-30) 13-0 1/ 10 2 4 .333 .446	Clemson	77	39-38	29-59492	8-25320	11-16688	36 (6-30)	19-0	17	10	2	4	.533	.448	17

CLEMSON VS. NEW MEXICO BOX SCORE



Official Basketball Box Score - Final New Mexico at Clemson

New Mexico at Ciem

03/22/24 FedExForum, Memphis NCAA Division I Men's Basketball Championship - First Round Game Time: 2:10 PM Game Duration: 2:12 Attendance: 12,754

Officials: Lee Cassell, Deldre Carr, Brian McNutt

New Mexico - 56 Record: 26-10 FG 3P FT Rebounds Blocks Fouls TΡ то ST AS +/-NO. Name Min M-A M-A M-A OR DR тот PF FD BS BA 15 JT Toppin 31:50 2-7 3 2 2 -24 F 0-1 2-4 6 4 10 6 1 1 1 1 23 Nelly Joseph F 33:35 5-9 4-7 12 2 6 14 2 0 0 -11 0-0 4 8 1 1 33:27 -23 2 Donovan Dent G 3-8 0-0 0-0 2 3 2 1 6 2 0 0 1 1 1 0 0 0 5 Jamal Mashburn, Jr. G 23:22 1-11 0-6 4-4 1 1 3 6 0 1 0 0 -13 2 2 10 Jaelen House G 30:39 4-14 2-8 2-2 0 5 3 12 2 4 0 0 0 -17 1-3 22 Mustapha Amzil 13:27 1-4 0-2 1 2 3 2 3 3 0 1 1 0 0 -9 09:08 0 0 0 0 2 0 0 0 Jemarl Baker Jr. 1-3 0-2 0-0 0 0 0 0 -15 Tru Washington 3 21:08 2-8 1-4 2 5 7 2 6 1 2 2 0 1 1-1 1 1 0 0 0 Braden Appelhans 01:08 0-0 0-0 0-0 0 0 0 0 0 0 0 0 2 1 0 2 11 Quinton Webb 01:08 0-0 0-0 0-0 0 0 0 0 0 0 0 0 0 0 2 21 Sebastian Forsling 01:08 0-0 0-0 1-2 1 0 1 0 1 1 0 0 0 0 0 2 1 3 0 0 Team 19-64 3-23 15-23 25 16 20 56 4 Totals 17 42 6 13 2 4 -21 Technical Fouls::NONE

Shooting By Period ₁st FG% 12-35 34.3% 3PT% 2-11 18.2% 50% FT% 2-4 2nd FG% 7-29 24.1% 3PT% 1-12 8.3% 13-19 68.4% FT% GM FG% 19-64 29.7% 3PT% 3-23 13.0% FT% 15-23 65 2%

Dead Ball Rebounds: 4, 1

Clems	son - 77	Re	cord: 22	-11															
			FG	3P	FT	Re	bou	nds	Fo	uls	тр	46	то	ст	Blo	cks	. /		
NO.	Name	Min	M-A	M-A	M-A	OR	DR	тот	PF	FD	18	AS	10	51	BS	ВА	+/-	1 st	
4	Ian Schieffelin F	26:49	6-10	1-3	3-4	4	8	12	3	3	16	0	3	0	0	0	20		;
24	PJ Hall F	18:59	5-9	2-3	2-2	0	3	3	4	1	14	0	2	1	0	0	21		ļ
1	Chase Hunter G	31:11	8-16	1-4	4-7	1	2	3	0	5	21	6	1	2	0	1	14	2 nd	1
5	Jack Clark G	36:11	1-2	0-1	4-4	1	7	8	2	2	6	4	0	1	1	0	23		;
11	Joseph Girard III G	34:58	2-12	2-8	1-2	0	2	2	1	2	7	3	2	0	0	0	26		I
2	Dillon Hunter	13:39	1-2	0-1	0-0	0	1	1	3	3	2	2	0	1	0	0	6	GM	I
10	RJ Godfrey	20:31	3-6	0-0	0-0	1	4	5	5	0	6	1	0	1	3	0	2		ļ
21	Chauncey Wiggins	11:55	2-6	1-1	0-0	1	2	3	1	0	5	0	0	1	0	1	2		I
0	Josh Beadle	02:31	0-0	0-0	0-0	0	0	0	0	0	0	0	0	0	0	0	-3		-
32	Daniel Nauseef	01:08	0-0	0-0	0-0	0	0	0	1	0	0	0	0	0	0	0	-2		
13	Andrew Latiff	01:04	0-0	0-0	0-0	0	1	1	0	0	0	0	0	0	0	0	-2		
20	Matt Kelly	01:04	0-0	0-0	0-0	0	0	0	0	0	0	0	1	0	0	0	-2		
Tean	n					2	1	3			0		0		•				
Tota	ls		28-63	7-21	14-19	10	31	41	20	16	77	16	9	7	4	2	21		

Shooting By Period FG% 15-31 48.4% 3PT% 4-9 44.4% FT% 8-10 80% 13-32 FG% 40.6% **3PT%** 3-12 25.0% FT% 6-9 66.7% FG% 28-63 44.4% **3PT%** 7-21 33.3% FT% 14-19 73.7%

Dead Ball Rebounds: 4, 1

Technical Fouls::NONE

	UNM	CLE	
			Poi
Biggest lead	2 (1 st 19:46)	23 (2 nd 2:04)	Tur
Best Scoring Run	8(2 nd 13:29)	12(1 st 9:51)	Pair
Lead Changes		1	Sec
Times Tied		2	Fas
Time with Lead	00:30	38:11	Ber

UNM CLE ints from Period by Period Scoring novers 6 19 1st 2nd TOT 28 38 int UNM 28 28 56 cond Chance 12 15 st Breaks 9 8 CLE 42 35 77 nch 12 13

Game Notes:13:15 1st UNM #23 Flagrant 1 ♦

CLEMSON VS. BAYLOR BOX SCORE Game Time: 5:10 PM



Official Basketball Box Score - Final **Clemson at Baylor**

03/24/24 FedExForum, Memphis

NCAA Division I Men's Basketball Championship - Second Round

Officials: Jeffrey Anderson, James Breeding, Bart Lenox

Game Duration: 2:11

Attendance: 13,506

Clem	son - 72		Re	cord: 23	-11													
				FG	3P	FT	Re	bou	nds	Fo	uls	ΤР	46	то	ST	Blo	cks	
NO.	Name		Min	M-A	M-A	M-A	OR	DR	тот	PF	FD	18	AS	10	51	BS	ва	+/
4	Ian Schieffelin	F	28:54	4-6	1-2	2-4	0	6	6	2	3	11	3	1	0	1	1	З
24	PJ Hall	F	19:33	4-11	0-1	3-4	0	3	3	5	3	11	1	2	0	1	0	-4
1	Chase Hunter	G	39:12	5-10	3-5	7-8	0	2	2	4	5	20	6	4	2	0	0	7
5	Jack Clark	G	34:03	3-5	1-3	0-0	2	6	8	4	0	7	1	1	1	1	0	6
11	Joseph Girard III	G	34:48	4-9	1-5	4-4	0	3	3	2	3	13	3	1	1	0	0	4
10	RJ Godfrey		18:46	2-4	0-0	4-4	1	4	5	1	2	8	1	2	0	0	1	1
21	Chauncey Wiggins		18:44	1-2	0-1	0-0	0	1	1	2	0	2	1	0	0	1	0	5
2	Dillon Hunter		06:00	0-0	0-0	0-0	0	1	1	1	0	0	0	0	0	0	0	5
Tear	n						0	3	3			0		0				
Tota	ls			23-47	6-17	20-24	3	29	32	21	16	72	16	11	4	4	2	8
Technical Fouls::NONE																		

Shooti	ng By Pe	eriod
1 st FG%	13-25	52.0%
3PT%	6-11	54.5%
FT%	3-4	75%
2 nd FG%	10-22	45.5%
3PT%	0-6	0.0%
FT%	17-20	85%
GM FG%	23-47	48.9%
3PT%	6-17	35.3%
FT%	20-24	83.3%

Dead Ball Rebounds: 3, 1

Baylo	or - 64		Re	cord: 24	l-11													
				FG	3P	FT	Re	bou	nds	Fo	uls	ТР	AS	то	ст	Blo	cks	. /
NO.	Name		Min	M-A	M-A	M-A	OR	DR	тот	PF	FD		AS	10	51	BS	ва	+/-
11	Jalen Bridges	F	38:01	3-4	1-2	3-4	2	3	5	3	3	10	1	2	0	0	0	-4
21	Yves Missi	F	18:36	1-4	0-0	0-1	2	2	4	2	1	2	0	2	0	1	0	-12
2	Jayden Nunn	G	31:38	1-8	0-3	1-2	0	3	3	2	3	3	2	0	3	0	1	-11
4	Ja'Kobe Walter	G	37:25	6-13	3-9	5-11	3	3	6	3	8	20	1	2	1	0	0	-6
10	RayJ Dennis	G	39:12	9-21	2-10	7-8	1	5	6	2	5	27	2	3	3	0	2	-7
15	Josh Ojianwuna		21:24	1-1	0-0	0-0	0	3	3	3	1	2	0	0	1	1	0	4
1	Miro Little		02:18	0-0	0-0	0-0	0	0	0	0	0	0	0	0	0	0	0	-2
33	Caleb Lohner		11:26	0-3	0-0	0-0	0	3	3	1	0	0	1	1	0	0	1	-2
Team 3 0 3 0 0																		
Tota	ls			21-54	6-24	16-26	11	22	33	16	21	64	7	10	8	2	4	-8
Technical Fouls::NONE																		

	Shooti	ng By Pe	eriod
1 st	FG%	8-24	33.3%
	3PT%	3-9	33.3%
	FT%	6-8	75%
2 nd	FG%	13-30	43.3%
	3PT%	3-15	20.0%
	FT%	10-18	55.6%
GM	FG%	21-54	38.9%
	3PT%	6-24	25.0%
	FT%	16-26	61.5%

Dead Ball Rebounds: 2, 0

	CLE	BAY							
Diverset load			Points from	CLE	BAY	Period	by Pe	eriod S	coring
Biggest lead	15 (2 nd 6:41)	0 (1 st 20:00)	Turnovers	12	13		1st	2nd	TOT
Best Scoring Run	7(1 st 1:48)	9(2 nd 4:19)	Paint	22	30	015		07	70
Lead Changes	C)	Second Chance	4	9	CLE	35	37	72
Times Tied	2	2	Fast Breaks	7	7	BAY	25	39	64
Time with Lead	37:57	00:00	Bench	10	2	DAT	25	39	64

÷. **2023-24 GAME NOTES**

CLEMSON VS. ARIZONA BOX SCORE



Official Basketball Box Score - Final Clemson at Arizona 03/28/24 Crypto.com Arena, Los Angeles

2023-24 Men's Basketball

Officials: Bert Smith, Brent Hampton, Jeb Hartness

Game Duration: 2:10

Clem	son - 77	Re	cord: 24	l-11															
			FG	3P	FT	Re	bou	Inds	Fo	uls	ΤР	AS	то	ст	Blo	cks	. /	Shootii	۱g
NO.	Name	Min	M-A	M-A	M-A	OR	DR	тот	PF	FD	16	AS	10	51	BS	ВА	+/-	1 st FG%	16
4	Ian Schieffelin F	36:02	5-12	2-5	2-2	0	7	7	3	1	14	3	1	2	1	1	0	3PT%	5
24	PJ Hall F	31:24	7-15	1-5	2-3	2	6	8	3	6	17	0	3	1	0	1	8	FT%	2
1	Chase Hunter G	35:07	8-15	0-5	2-3	1	6	7	1	2	18	5	4	1	1	1	1	2 nd FG%	13
5	Jack Clark G	30:03	2-3	1-1	2-2	3	1	4	2	2	7	2	1	0	0	0	0	3PT%	3
11	Joseph Girard III G	31:34	1-5	1-5	1-3	0	4	4	2	2	4	6	1	0	0	0	-4	FT%	9
2	Dillon Hunter	13:45	1-2	0-1	0-1	0	2	2	2	2	2	1	0	0	0	0	14	GM FG%	29
10	RJ Godfrey	11:11	2-3	1-1	2-2	0	1	1	4	1	7	0	0	0	0	1	7	3PT%	8
21	Chauncey Wiggins	10:54	3-4	2-2	0-0	0	0	0	2	0	8	0	0	0	0	0	-1	FT%	11
Tear	n					0	3	3			0		0					Dead	Ball
Tota	IIS		29-59	8-25	11-16	6	30	36	19	16	77	17	10	4	2	4	5		
						•						Te	chn	ical	Foul	s::N	ONE		

By Period 16-30 53.3% 5-11 45.5% 2-2 100% 13-29 44.8% 21.4% 3-14 9-14 64.3% 29-59 49.2% 32.0% 8-25 11-16 68.8%

Dead Ball Rebounds: 2, 0

Arizo	na - 72	R	ecord: 27	7-9														
			FG	3P	FT	Re	bou	Inds	Fo	uls	ТР	40	то	ст	Blo	cks	. /	
NO.	Name	Min	M-A	M-A	M-A	OR	DR	тот	PF	FD		AS	10	51	BS	BA	+/-	1
16	Keshad Johnson	31:11	3-8	0-3	0-0	5	6	11	2	0	6	3	0	1	0	0	-4	
11	Oumar Ballo 0	29:23	7-10	0-0	1-7	7	8	15	3	6	15	1	2	0	1	1	-2	
2	Caleb Love C	35:01	5-18	0-9	3-3	1	1	2	2	3	13	1	3	2	0	1	1	2
3	Pelle Larsson C	37:20	2-9	1-6	3-4	0	2	2	2	2	8	4	2	1	0	0	-1	
4	Kylan Boswell C	G 21:13	1-6	1-5	0-0	0	2	2	0	0	3	1	0	2	0	0	-10	
0	Jaden Bradley	25:12	4-9	2-4	8-9	0	4	4	4	5	18	3	2	1	2	0	-3	Ģ
14	Motiejus Krivas	08:12	1-1	0-0	0-0	1	2	3	1	1	2	0	0	0	1	0	-3	
5	KJ Lewis	12:28	2-6	1-1	2-2	2	0	2	2	2	7	1	0	1	0	0	-3	
Tear	n					1	2	3			0		0					
Tota	ls		25-67	5-28	17-25	17	27	44	16	19	72	14	9	8	4	2	-5	

	Shooti	ng By Pe	eriod
1 st	FG%	13-32	40.6%
	3PT%	2-11	18.2%
	FT%	3-8	37.5%
2 nd	FG%	12-35	34.3%
	3PT%	3-17	17.6%
	FT%	14-17	82.4%
GM	FG%	25-67	37.3%
	3PT%	5-28	17.9%
	FT%	17-25	68.0%

Dead Ball Rebounds: 3, 0

Technical Fouls::NONE

	CLEM	UA							
D :		-		CLEM	UA	Period b	v Pe	riod S	corina
Biggest lead	13 (1 st 7:19)	1 (2 nd 14:32)	Turnovers	13	15		1st	2nd	TOT
Best Scoring Run	5(1 st 14:07)	8(2 nd 16:33)	Paint	30	40				
Lead Changes		2	Second Chance	2	15	CLEM	39	38	77
Times Tied		2	Fast Breaks	5	22		01	44	70
Time with Lead	37:05	00:20	Bench	17	27	UA	31	41	72

SEASON STATISTICS



2023-24 Clemson Men's Basketball Combined Team Statistics All games

Page 1/1 as of Mar 29, 2024

Game Records					Score by Periods				
Record	Overall	Home	Away	Neutral	Team	1st	2nd	ОТ	тот
ALL GAMES	24-11	12-4	6-6	6-1		1283	1401	-	2703
CONFERENCE	11-9	6-4	5-5	0-0	Clemson			19	
NON-CONFERENCE	13-2	6-0	1-1	6-1	Opponents	1124	1328	22	2474

	Diama				Total		3-Poir	nt	F-Thro	w		Reb	ounds									
NO.	Player	GP-GS	MIN	AVG	FG-FGA	FG%	3FG-3FGA	3FG%	FT-FTA	FT%	OFF	DEF	тот	AVG	PF	DQ	Α	то	BLK	STL	PTS	AVG
24	HALL, PJ	35-35	1015:24	29.0	234-478	.490	51-161	.317	126-160	.788	56	171	227	6.5	108	7	49	62	51	28	645	18.4
11	GIRARD III, Joseph	35-35	1147:06	32.8	155-364	.426	100-244	.410	115-123	.935	8	107	115	3.3	50	0	103	55	4	22	525	15.0
1	HUNTER, Chase	35-35	1147:56	32.8	155-366	.423	46-145	.317	95-112	.848	17	72	89	2.5	61	0	110	63	10	23	451	12.9
4	SCHIEFFELIN, Ian	35-35	955:50	27.3	130-230	.565	23-47	.489	64-85	.753	96	233	329	9.4	92	2	78	45	18	21	347	9.9
10	GODFREY, RJ	35-0	541:41	15.5	87-148	.588	3-7	.429	30-49	.612	32	87	119	3.4	76	2	27	33	22	16	207	5.9
21	WIGGINS, Chauncey	35-18	627:01	17.9	76-169	.450	29-82	.354	15-21	.714	19	57	76	2.2	46	0	32	26	10	6	196	5.6
12	HEMENWAY, Alex	5-0	78:03	15.6	8-21	.381	8-19	.421	2-4	.500	0	3	3	0.6	5	0	7	4	1	2	26	5.2
5	CLARK, Jack	24-16	558:48	23.3	38-96	.396	15-51	.294	20-24	.833	29	90	119	5.0	37	0	34	14	13	18	111	4.6
0	BEADLE, Josh	31-0	344:58	11.1	35-74	.473	3-21	.143	22-32	.688	4	26	30	1.0	31	0	26	20	1	6	95	3.1
2	HUNTER, Dillon	35-1	516:03	14.7	33-83	.398	9-34	.265	8-19	.421	7	48	55	1.6	42	1	46	14	2	15	83	2.4
33	LEYTE, Bas	20-0	90:34	4.5	6-11	.545	1-3	.333	2-5	.400	5	11	16	0.8	15	0	6	4	4	1	15	0.8
13	LATIFF, Andrew	5-0	07:56	1.6	1-4	.250	0-3	.000	0-0	.000	1	3	4	0.8	0	0	0	1	0	0	2	0.4
32	NAUSEEF, Daniel	5-0	09:27	1.9	0-1	.000	0-1	.000	0-0	.000	0	3	3	0.6	2	0	0	0	0	0	0	0.0
20	KELLY, Matt	5-0	09:13	1.8	0-1	.000	0-0	.000	0-0	.000	0	0	0	0.0	0	0	0	1	0	1	0	0.0
Теа	am										40	50	90					13				
To	tal	35	7050		958-2046	.468	288-818	.352	499-634	.787	314	961	1275	36.4	565	12	518	355	136	159	2703	77.2
Op	ponents	35	7050		856-2078	.412	275-843	.326	487-664	.733	339	843	1182	33.8	556	13	376	328	84	215	2474	70.7

Team	Statistics

Team Results

I calli Statistics			ream nesults	3			
	CU	OPP	Date	Opponent		Score	Att
Scoring	2703	2474	11/06/2023	Winthrop	W	78-56	6361
Points per game	77.2	70.7	11/10/2023	vs UAB	W	77-76	3319
Scoring margin	+6.5	-	11/12/2023	vs Davidson	W	68-65	3129
Field goals-att	958-2046	856-2078	11/19/2023	Boise St.	W	85-68	5748
Field goal pct	.468	.412	11/24/2023	Alcorn	W	90-69	5791
3 point fg-att	288-818	275-843	11/28/2023	at Alabama	W	85-77	10725
3-point FG pct	.352	.326	12/03/2023	at Pittsburgh	W	79-70	7713
3-pt FG made per game	8.2	7.9	12/06/2023	South Carolina	W	72-67	9000
Free throws-att	499-634	487-664	12/09/2023	vs TCU	W	74-66	5281
Free throw pct	.787	.733	12/16/2023	at Memphis	L	77-79	15052
F-Throws made per game	14.3	13.9	12/22/2023	Queens (NC)	W	109-79	6871
Rebounds	1275	1182	12/29/2023	Radford	W	93-58	7276
Rebounds per game	36.4	33.8	01/03/2024	at Miami (FL)	L	82-95	6800
Rebounding margin	+2.7	-	01/06/2024	North Carolina	L	55-65	9000
Assists	518	376	01/10/2024	at Virginia Tech	L	72-87	8925
Assists per game	14.8	10.7	01/13/2024	Boston College	W	89-78	8708
Turnovers	355	328	01/16/2024	Georgia Tech	Lot2	90-93	7217
Turnovers per game	10.1	9.4	01/20/2024	at Florida St.	W	78-67	10033
Turnover margin	-0.8	9.4	01/27/2024	at Duke	L	71-72	9314
Assist/turnover ratio	1.5	1.1	01/30/2024	Louisville	W	70-64	6760
,	1.5	215	02/03/2024	Virginia	L	65-66	9000
Steals		-	02/06/2024	at North Carolina	W	80-76	20689
Steals per game	4.5	6.1	02/10/2024	at Syracuse	W	77-68	23050
Blocks	136	84	02/14/2024	Miami (FL)	W	77-60	7211
Blocks per game	3.9	2.4	02/17/2024	NC State	L	77-78	9000
Winning streak	3	-	02/21/2024	at Georgia Tech	W	81-57	4567
Home win streak	3	-	02/24/2024	Florida St.	W	74-63	9000
Attendance	123289	136469	02/27/2024	Pittsburgh	W	69-62	7346
Home games-Avg/Game	16-7706	12-11372	03/02/2024	at Notre Dame	L	62-69	7313
Neutral site-Avg/Game	-	7-7348	03/05/2024	Syracuse	W	90-75	9000
			03/09/2024	at Wake Forest	L	76-81	12288
			03/13/2024	vs Boston College	L	55-76	13445
			03/22/2024	vs New Mexico	W	77-56	12754
			03/24/2024	vs Baylor	W	72-64	13506
			03/28/2024	vs Arizona	W	77.72	0

10

03/28/2024

vs Arizona

0

77-72

W

ACC STATISTICS



2023-24 Clemson Men's Basketball Combined Team Statistics In Conference games

Page 1/1 as of Mar 14, 2024

Game Records					Score by Periods				
Record	Overall	Home	Away	Neutral	Team	1st	2nd	ОТ	тот
ALL GAMES	11-9	6-4	5-5	0-0	Clemson	706	-	-	1514
CONFERENCE	11-9	6-4	5-5	0-0					
NON-CONFERENCE	0-0	0-0	0-0	0-0	Opponents	643	781	22	1446

Теа	m Box Score																					
No	Player				Tota		3-Poir	nt	F-Thr	w		Rebo	ounds									
NO.	Player	GP-GS	MIN	AVG	FG-FGA	FG%	3FG-3FGA	3FG%	FT-FTA	FT%	OFF	DEF	тот	AVG	PF	DQ	Α	то	BLK	STL	PTS	AVG
24	HALL, PJ	20-20	616:31	30.8	127-280	.454	29-101	.287	75-97	.773	32	113	145	7.3	63	5	24	38	21	15	358	17.9
11	GIRARD III, Joseph	20-20	670:07	33.5	92-214	.430	61-145	.421	81-83	.976	5	50	55	2.8	28	0	47	35	3	13	326	16.3
1	HUNTER, Chase	20-20	677:15	33.9	89-207	.430	26-83	.313	58-66	.879	10	37	47	2.4	37	0	55	34	5	11	262	13.1
4	SCHIEFFELIN, lan	20-20	565:16	28.3	78-134	.582	12-24	.500	41-51	.804	60	139	199	10.0	58	2	42	26	8	15	209	10.5
21	WIGGINS, Chauncey	20-10	367:02	18.4	38-94	.404	16-50	.320	8-11	.727	11	29	40	2.0	25	0	20	11	7	4	100	5.0
5	CLARK, Jack	14-9	353:44	25.3	24-62	.387	10-33	.303	9-11	.818	17	64	81	5.8	21	0	24	11	8	13	67	4.8
10	GODFREY, RJ	20-0	285:48	14.3	39-68	.574	1-4	.250	13-22	.591	12	40	52	2.6	33	0	13	15	7	8	92	4.6
0	BEADLE, Josh	19-0	227:28	12.0	20-50	.400	1-16	.063	15-20	.750	3	16	19	1.0	18	0	21	14	1	2	56	2.9
2	HUNTER, Dillon	20-1	257:11	12.9	17-41	.415	3-14	.214	3-11	.273	3	18	21	1.1	20	1	15	6	2	7	40	2.0
33	LEYTE, Bas	9-0	29:38	3.3	2-5	.400	0-2	.000	0-0	.000	1	2	3	0.3	7	0	2	1	3	0	4	0.4
Теа	m										26	23	49					8				
Tot	al	20	4050		526-1155	.455	159-472	.337	303-372	.815	180	531	711	35.6	310	8	263	199	65	88	1514	75.7
Ор	ponents	20	4050		507-1178	.430	166-466	.356	266-359	.741	179	486	665	33.3	315	9	221	181	49	118	1446	72.3

Team Statistics

	CU	OPP
Scoring	1514	1446
Points per game	75.7	72.3
Scoring margin	+3.4	-
Field goals-att	526-1155	507-1178
Field goal pct	.455	.430
3 point fg-att	159-472	166-466
3-point FG pct	.337	.356
3-pt FG made per game	8.0	8.3
Free throws-att	303-372	266-359
Free throw pct	.815	.741
F-Throws made per game	15.2	13.3
Rebounds	711	665
Rebounds per game	35.6	33.3
Rebounding margin	+2.3	-
Assists	263	221
Assists per game	13.2	11.1
Turnovers	199	181
Turnovers per game	10.0	9.1
Turnover margin	-0.9	-
Assist/turnover ratio	1.3	1.2
Steals	88	118
Steals per game	4.4	5.9
Blocks	65	49
Blocks per game	3.3	2.5
Winning streak	0	-
Home win streak	3	-
Attendance	82242	110692
Home games-Avg/Game	10-8224	10-11069
Neutral site-Avg/Game	-	0-0

Date	Opponent		Score	Att.
12/03/2023	at Pittsburgh	W	79-70	7713
01/03/2024	at Miami (FL)	L	82-95	6800
01/06/2024	North Carolina	L	55-65	9000
01/10/2024	at Virginia Tech	L	72-87	8925
01/13/2024	Boston College	w	89-78	8708
01/16/2024	Georgia Tech	Lot2	90-93	7217
01/20/2024	at Florida St.	w	78-67	10033
01/27/2024	at Duke	L	71-72	9314
01/30/2024	Louisville	w	70-64	6760
02/03/2024	Virginia	L	65-66	9000
02/06/2024	at North Carolina	w	80-76	20689
02/10/2024	at Syracuse	W	77-68	23050
02/14/2024	Miami (FL)	w	77-60	7211
02/17/2024	NC State	L	77-78	9000
02/21/2024	at Georgia Tech	w	81-57	4567
02/24/2024	Florida St.	W	74-63	9000
02/27/2024	Pittsburgh	w	69-62	7346
03/02/2024	at Notre Dame	L	62-69	7313
03/05/2024	Syracuse	W	90-75	9000
03/09/2024	at Wake Forest	L	76-81	12288

NCAA TOURNAMENT STATS



2023-24 Clemson Men's Basketball Combined Team Statistics Specific games

Page 1/1 as of Mar 29, 2024

Score

Att.

0

12754 13506

Game Records					Score by Periods				
Record	Overall	Home	Away	Neutral	Team	1st	2nd	ОТ	тот
ALL GAMES	3-0	0-0	0-0	3-0		116	110	0	226
CONFERENCE	0-0	0-0	0-0	0-0	Clemson		-	0	-
NON-CONFERENCE	3-0	0-0	0-0	3-0	Opponents	84	108	0	192

Team Box Score

No	Player				Tota	al	3-Poi	nt	F-Th	row		Reb	ound	s								
NO.	Player	GP-GS	MIN	AVG	FG-FGA	FG%	3FG-3FGA	3FG%	FT-FTA	FT%	OFF	DEF	тот	AVG	PF	DQ	Α	то	BLK	STL	PTS	AVG
1	HUNTER, Chase	3-3	105:30	35.2	21-41	.512	4-14	.286	13-18	.722	2	10	12	4.0	5	0	17	9	1	5	59	19.7
24	HALL, PJ	3-3	69:56	23.3	16-35	.457	3-9	.333	7-9	.778	2	12	14	4.7	12	1	1	7	1	2	42	14.0
4	SCHIEFFELIN, Ian	3-3	91:45	30.6	15-28	.536	4-10	.400	7-10	.700	4	21	25	8.3	8	0	6	5	2	2	41	13.7
11	GIRARD III, Joseph	3-3	101:20	33.8	7-26	.269	4-18	.222	6-9	.667	0	9	9	3.0	5	0	12	4	0	1	24	8.0
10	GODFREY, RJ	3-0	50:28	16.8	7-13	.538	1-1	1.000	6-6	1.000	2	9	11	3.7	10	1	2	2	3	1	21	7.0
5	CLARK, Jack	3-3	100:17	33.4	6-10	.600	2-5	.400	6-6	1.000	6	14	20	6.7	8	0	7	2	2	2	20	6.7
21	WIGGINS, Chauncey	3-0	41:33	13.8	6-12	.500	3-4	.750	0-0	.000	1	3	4	1.3	5	0	1	0	1	1	15	5.0
2	HUNTER, Dillon	3-0	33:24	11.1	2-4	.500	0-2	.000	0-1	.000	0	4	4	1.3	6	0	3	0	0	1	4	1.3
13	LATIFF, Andrew	1-0	01:04	1.1	0-0	.000	0-0	.000	0-0	.000	0	1	1	1.0	0	0	0	0	0	0	0	0.0
0	BEADLE, Josh	1-0	02:31	2.5	0-0	.000	0-0	.000	0-0	.000	0	0	0	0.0	0	0	0	0	0	0	0	0.0
32	NAUSEEF, Daniel	1-0	01:08	1.1	0-0	.000	0-0	.000	0-0	.000	0	0	0	0.0	1	0	0	0	0	0	0	0.0
20	KELLY, Matt	1-0	01:04	1.1	0-0	.000	0-0	.000	0-0	.000	0	0	0	0.0	0	0	0	1	0	0	0	0.0
Tea	am										2	7	9									
Tot	tal	3	600		80-169	.473	21-63	.333	45-59	.763	19	90	109	36.3	60	2	49	30	10	15	226	75.3
Ор	ponents	3	600		65-185	.351	14-75	.187	48-74	.649	45	74	119	39.7	48	1	27	32	8	20	192	64.0

Feam Statistics			Team Results			
	CU	OPP	Date	Opponent		S
Scoring	226	192	03/22/2024	vs New Mexico	W	77-56
Points per game	75.3	64.0	03/24/2024	vs Baylor	W	72-64
Scoring margin	+11.3	-	03/28/2024	vs Arizona	W	77-72
Field goals-att	80-169	65-185				
Field goal pct	.473	.351				
3 point fg-att	21-63	14-75				
3-point FG pct	.333	.187				
3-pt FG made per game	7.0	4.7				
Free throws-att	45-59	48-74				
Free throw pct	.763	.649				
F-Throws made per game	15.0	16.0				
Rebounds	109	119				
Rebounds per game	36.3	39.7				
Rebounding margin	-3.3	-				
Assists	49	27				
Assists per game	16.3	9.0				
Turnovers	30	32				
Turnovers per game	10.0	10.7				
Turnover margin	+0.7	-				
Assist/turnover ratio	1.6	0.8				
Steals	15	20				
Steals per game	5.0	6.7				
Blocks	10	8				
Blocks per game	3.3	2.7				
Winning streak	3	-				
Home win streak	0	-				
Attendance	0	0				
Home games-Avg/Game	0-0	0-0				
Neutral site-Avg/Game	-	3-8753				

NCAA TOURNAMENT RECORDS

Category Points: Field Goals:

Field Goal Attempts:

- Field Goal % (min. 8 att.): 3-Point Goals: 3-Point Attempts: Free Throws:
- Free Throw Attempts: Free Throw Perfection: Rebounds: Offensive Rebounds: Assists: Blocked Shots: Steals:

Minutes

- Cateorgy Points:
- Field Goals: Field Goal Attempts: Field Goal %: 3-Point Goals: 3-Point Attempts: Free Throws: Free Throw Attempts: Free Throw %: Rebounds: Offensive Rebounds: Assists:

Turnovers: Blocked Shots: Steals:

INDIVIDUAL RECORDS

- Clemson 31 by Gabe DeVoe vs. Kansas, 3-23-2018
- 10 by Billy Williams vs Brigham Young, 3-8-1980 by Elden Campbell vs. Saint Mary's, 3-16-1989 by Elden Campbell vs. Arizona, 3-8-1989
 - by Jerai Grant vs. UAB, 3-15-2011 by Gabe DeVoe vs. New Mexico State, 3-16-2018
 - by Gabe DeVoe vs. Kansas, 3-23-2018 by Billy Williams vs. Brigham Young, 3-8-1980
- 19 by Billy Williams vs. Brigham Young, 3-8by Billy Williams vs. UCLA, 3-15-1980
- by Harold Jamison (7-8) vs. Western Michigan, 3-13-1998
 by Gabe DeVoe vs. Auburn, 3-18-18
- 11 by K.C. Rivers vs. Villanova, 3-21-2008
- 10 by Dale Davis vs. La Salle, 3-17-1990
- by Mohamed Woni vs. Minnesota, 3-20-1997 14 by Dale Davis vs. La Salle, 3-17-1990
- 10-10 by Mohamed Woni vs. Minnesota, 3-20-1997
 - 17 by Dale Davis vs. La Salle (3-17-1990), Connecticut, (3-22-1990)
 - 8 by Tom Wideman vs. Tulsa, 3-16-1997
 - 8 by Billy Williams vs. Brigham Young, 3-8-1980
 - 4 by Elden Campbell vs. Saint Mary's, 3-16-1989
 - 4 by Terrell McIntyre vs. Western Michigan, 3-13-1998
 - by Tanner Smith vs. UAB, 3-15-2011 42 by Merl Code vs. Minnesota, 3-20-1997 by Terrell McIntyre vs. Minnesota, 3-20-1997

Clemson

84

33

67

.604

12

33

28

38

55

23

19

23

12

10

857

vs. Minnesota, 3-20-1997

vs. New Mexico State, 3-16-18

vs. Saint Mary's (32-53), 3-16-1989

vs. Auburn, 3-18-18

vs. UCLA, 3-15-1980

vs. Missouri, 3-19-2010

vs. Villanova, 3-21-2008

vs. Michigan, 3-19-2009

vs. La Salle, 3-17-1990

vs. Tulsa, 3-16-1997

vs. Tulsa, 3-16-1997

vs. Tulsa, 3-16-1997

vs. UCLA, 3-15-1980

vs. Auburn. 3-18-18

vs. UAB, 3-15-2011

vs. Lamar, 3-12-1980

vs. Saint Mary's, 3-16-1989

TEAM RECORDS


- Opponents 94 by Arizona, 3-8-1989
- 33 by Arizona, 3-8-198973 by La Salle, 3-17-1990
- 73 by La Salle, 3-17-1990 .556 by UCLA (30-54), 3-15-1980
- 12 by UAB, 3-15-2011
- 35 by La Salle, 3-17-1990
- 34 by Minnesota, 3-20-1997
- 45 by Minnesota, 3-20-1997 .778 by Lamar (14-18), 1980
- 40 by UCLA, 3-15-1980
- 16 by Connecticut, 3-22-1990
- 17 by UCLA, 3-15-1980
- 20 by Utah State, 3-6-1980
- 7 by Arizona, 3-8-1989 11 by La Salle, 3-17-1990
- by Minnesota, 3-20-1997



- 36 by Bobby Jackson of Minnesota, 3-20-1997
- 12 by Lionel Simmons of La Salle, 3-17-1990

23 by Roshod Johnson of Western Michigan, 3-13-1998

- .833 by Alan Taylor (10-12) of Brigham Young, 3-8-1980
- 8 by Roshod Johnson of Western Michigan, 3-13-1998
- 15 by Roshod Johnson of Western Michigan, 3-13-1998
- 12 by Bobby Jackson of Minnesota, 3-20-1997
- 13 by Bobby Jackson of Minnesota, 3-20-1997
- 8-8 by Mike Sanders of UCLA, 3-15-1980
- 15 by Scott Burrell of Connecticut, 3-22-1990
- 6 by Oumar Ballo of Arizona, 3-28-24
- 8 by Mike Brooks of Lamar, 3-12-1980
- by Anthony Cook of Arizona, 3-8-1989
 by Jason Kimbrough of Western Michigan, 3-13-1998
- 49 by Bobby Jackson of Minnesota, 3-20-1997





CL	EMSON'S	NCA	A TOURNAMEN	r histor	Y — G/	AME BY GAME (14-13)
Site		Seed	Opponent	WL	Score	Clemson's Top Players
Ogden, Utah	West	6	Utah State	W	76-73	Williams 22 pts, Gilliams 14 pts, Nance 13 pts
Ogden, Utah	West	6	Brigham Young	W	71-66	Williams 16 pts, Nance 16 pts, 11 reb
Tucson, Ariz.	West	6	Lamar	W	74-66	Nance 16 pts, Campbell 15 pts, 12 reb
Tucson, Ariz.	West	6	UCLA	L	74-85	Williams 18 pts, Gilliam 13 pts, 9 reb
Atlanta, Ga.	Southeast	4	Southwest Missouri State	L	59-65	Grant 16 pts, Brown 14 pts, Middleton 11 pts
Boise, Idaho	West	9	Saint Mary's	W	83-70	Campbell 20 pts, Young 19 pts, Davis 18 pts
Boise, Idaho	West	9	Arizona	L	68-94	Campbell 24 pts, Forrest 21 pts, Cash 13 pts
Hartford, Conn.	East	5	Brigham Young	W	49-47	Campbell 15 pts
Hartford, Conn.	East	5	La Salle	W	79-75	Davis 26 pts & 17 reb, Tyson 17 pts & 11 reb
East Rutherford, N.J.	East	5	Connecticut	L	70-71	Davis 15 pts &17 reb, Campbell 15 pts & 8 reb
Albuquerque, N.M.	West	9	Georgia	L	74-81	Buckner 20 pts, Jurkunas 19 pts
Kansas City, Mo.	Midwest	4	Miami (Ohio)	W	68-56	Buckner 22 pts & 9 reb, Code 12 pts, Iturbe 7 reb
Kansas City, Mo.	Midwest	4	Tulsa	W	65-59	McIntyre 16 pts, Code 15 pts, Wideman 11 reb
San Antonio, Texas	Midwest	4	Minnesota	L	84-90^^	Buckner 22 pts, McIntyre 17 pts, Woni 12 pts &10-10 FTs
Chicago, III.	Midwest	6	Western Michigan	L	72-75	Jamison 14 pts & 10 rebs, McIntyre 10 pts, 7 asts, 6 rebs
Tampa, Fla.	Midwest	5	Villanova	L	69-75	Rivers 15 pts, Stitt 14 pts (4-4 on 3-pt goals)
Kansas City, Mo.	South	7	Michigan	L	59-62	Booker 18 pts & 11 rebs; Rivers 13 pts & 9 rebs
Buffalo, N.Y.	East	7	Missouri	L	78-86	Stitt 21 pts, Young 19 pts (combined 9-13 on 3-pt goals)
Dayton, Ohio	East (First Four)	12	UAB	W	70-52	Grant 22 pts, 7 rebs
Tampa, Fla.	East	12	West Virginia	L	76-84	Young 22 pts, Stitt 16 pts
San Diego, Calif.	Midwest	5	New Mexico State	W	79-68	Mitchell 23 pts, DeVoe 22 pts
San Diego, Calif.	Midwest	5	Auburn	W	84-53	DeVoe 22 pts, Thomas 18 pts
Omaha, Neb.	Midwest	5	Kansas	L	76-80	DeVoe 31 pts, 9 rebs; Reed 13 pts; Mitchell 12 pts
Indianapolis, Ind.	Midwest	7	Rutgers	L	56-60	Simms 15 pts, 11 rebs, 3 asts; Trapp 14 pts, 3 rebs; Tyson 10 pts
Memphis, Tenn.	West	6	New Mexico	W	77-56	Hunter 21 pts, 6 asts, 2 stls; Schieffelin 16 pts, 12 reb; Hall 14 pts
Memphis, Tenn. Los Angeles, Calif.	West West	6	Baylor Arizona	W	72-64 77-72	Hunter 20 pts, 6 asts. 2 stls; Girard 13 pts; Schieffelin 11 pts, 6 reb, 3 asts Hunter 18 pts, 7 reb, 5 asts; Hall 17 pts, 8 reb; Schieffelin 14 pts, 7 reb
	Site Ogden, Utah Ogden, Utah Tucson, Ariz. Tucson, Ariz. Tucson, Ariz. Atlanta, Ga. Boise, Idaho Boise, Idaho Hartford, Conn. Hartford, Conn. Hartford, Conn. East Rutherford, N.J. Albuquerque, N.M. Kansas City, Mo. San Antonio, Texas Chicago, III. Tampa, Fla. Kansas City, Mo. Buffalo, N.Y. Dayton, Ohio Tampa, Fla. San Diego, Calif. San Diego, Calif. San Diego, Calif. Omaha, Neb. Indianapolis, Ind.	Site Regional Ogden, Utah West Ogden, Utah West Ogden, Utah West Tucson, Ariz. West Tucson, Ariz. West Atlanta, Ga. Southeast Boise, Idaho West Hartford, Conn. East Hartford, Conn. East Albuquerque, N.M. West Kansas City, Mo. Midwest San Antonio, Texas Midwest Tampa, Fla. Midwest San Diego, Calif. Midwest	SiteRegionalSeedOgden, UtahWest6Ogden, UtahWest6Tucson, Ariz.West6Tucson, Ariz.West6Atlanta, Ga.Southeast4Boise, IdahoWest9Hartford, Conn.East5Hartford, Conn.East5Albuquerque, N.M.West9Kansas City, Mo.Midwest4Kansas City, Mo.Midwest4Chicago, III.Midwest4Chicago, III.Midwest5Tampa, Fia.Midwest5San Diego, Calif.Midwest5San Diego, Calif.Midwest5San Akeb.Midwest5Indianpolis, Ind.Midwest7Memphis, Tenn.West6	SiteRegionalSeedOpponentOgden, UtahWest6Utah StateOgden, UtahWest6Brigham YoungTucson, Ariz.West6LamarTucson, Ariz.West6UCLAAtlanta, Ga.Southeast4Southwest Missouri StateBoise, IdahoWest9Saint Mary'sBoise, IdahoWest9ArizonaHartford, Conn.East5Brigham YoungHartford, Conn.East5La SalleEast Rutherford, N.J.East5ConnecticutAlbuquerque, N.M.West9GeorgiaKansas City, Mo.Midwest4Miami (Ohio)Kansas City, Mo.Midwest6Western MichiganTampa, Fla.Midwest5VillanovaKansas City, Mo.South7MischiganBuffalo, N.Y.East7MissouriDayton, OhioEast (First Four)12UABTampa, Fla.East12West VirginiaSan Diego, Calif.Midwest5AuburnOrnaha, Neb.Midwest5AuburnOrnaha, Neb.Midwest7RutgersIndianapolis, Ind.Midwest7RutgersIndianapolis, Ind.Midwest7Rutgers	SiteRegionalSeedOpponentWLOgden, UtahWest6Utah StateWOgden, UtahWest6Brigham YoungWTucson, Ariz.West6LamarWTucson, Ariz.West6UCLALAtlanta, Ga.Southeast4Southwest Missouri StateLBoise, IdahoWest9Saint Mary'sWBoise, IdahoWest9ArizonaLHartford, Conn.East5Brigham YoungWHartford, Conn.East5La SalleWAlbuquerque, N.M.West9GeorgiaLAlbuquerque, N.M.West9GeorgiaLAlbuquerque, N.M.West9GeorgiaLChicago, III.Midwest4Miami (Ohio)WKansas City, Mo.Midwest5VillanovaLChicago, III.Midwest5VillanovaLBuffalo, N.Y.East7MissouriLBuffalo, N.Y.East12WABWTampa, Fla.East12West VirginiaLDayton, OhioEast (First Four)12WABWSan Diego, Calif.Midwest5New Mexico StateWSan Diego, Calif.Midwest5KansasLIndianapolis, Ind.Midwest6New MexicoWMemphis, Tenn.West6New MexicoW </td <td>Ogden, UtahWest6Utah StateW76-73Ogden, UtahWest6Brigham YoungW71-66Tucson, Ariz.West6LamarW74-66Tucson, Ariz.West6UCLAL74-85Atlanta, Ga.Southeast4Southwest Missouri StateL59-65Boise, IdahoWest9ArizonaL68-94Hartford, Conn.East5Brigham YoungW49-47Hartford, Conn.East5L SalleW79-75East Rutherford, N.J.East5ConnecticutL70-71Albuquerque, N.M.West9GeorgiaL74-81Kansas City, Mo.Midwest4Miami (Ohio)W68-56San Antonio, TexasMidwest6Western MichiganL72-75Tampa, Fla.Midwest5VillanovaL69-75Kansas City, Mo.South7MissouriL78-86Dayton, OhioEast (First Four)12UABW70-52Tampa, Fla.East (First Four)12West VirginiaL76-84San Diego, Calif.Midwest5AuburnW84-53Omaha, Neb.Midwest5KansasL76-84San Diego, Calif.Midwest7RutgersL56-60Indianapolis, Ind.Midwest7RutgersL56-60Indianapolis, Ind.<!--</td--></td>	Ogden, UtahWest6Utah StateW76-73Ogden, UtahWest6Brigham YoungW71-66Tucson, Ariz.West6LamarW74-66Tucson, Ariz.West6UCLAL74-85Atlanta, Ga.Southeast4Southwest Missouri StateL59-65Boise, IdahoWest9ArizonaL68-94Hartford, Conn.East5Brigham YoungW49-47Hartford, Conn.East5L SalleW79-75East Rutherford, N.J.East5ConnecticutL70-71Albuquerque, N.M.West9GeorgiaL74-81Kansas City, Mo.Midwest4Miami (Ohio)W68-56San Antonio, TexasMidwest6Western MichiganL72-75Tampa, Fla.Midwest5VillanovaL69-75Kansas City, Mo.South7MissouriL78-86Dayton, OhioEast (First Four)12UABW70-52Tampa, Fla.East (First Four)12West VirginiaL76-84San Diego, Calif.Midwest5AuburnW84-53Omaha, Neb.Midwest5KansasL76-84San Diego, Calif.Midwest7RutgersL56-60Indianapolis, Ind.Midwest7RutgersL56-60Indianapolis, Ind. </td

^ - overtime; Note: 1990 games vacated.

NCAA TOURNAMENT RECORDS

Gladin Bosia 1 0 00	Name T Zavier Anderson	rn	GP	FG-A 0-1	Pct	3Pt-A 0-0	Pct	FT-A 0-0	Pct	Reb 5	PF	A-T 1-6	B-S 0-2	Min 20	Pts 0	Avg 0.0
Sandara bahr I <t< td=""><td></td><td>1</td><td>1</td><td></td><td></td><td></td><td></td><td></td><td></td><td></td><td></td><td></td><td></td><td>1</td><td></td><td></td></t<>		1	1											1		
Jone Barg I 0.00 <		1	1							7				17		
Devin Bookar 2 3 9 19 47 55 26 70 25 8.8 Michael Bookar 2 3 1 42 500 0 0.00 1 2 0 7 55 2.6 0 1																
Timor Bookar 3 1424 583 0.00 7.15 467 25 35 21 35 11 Ware Bucken Buck 1 </td <td></td>																
Corp. Strong 2 4 0.53 0.00 1.20 0.01 1.20 <th1.20< th=""> 1.20 <th1.20< th=""> <th< td=""><td></td><td></td><td></td><td></td><td></td><td></td><td></td><td></td><td></td><td></td><td></td><td></td><td></td><td></td><td></td><td></td></th<></th1.20<></th1.20<>																
Michael Boym 1 1 6-7 897 2-3 667 0-0 000 1 3 1-0 0-0 1-0 <td></td> <td></td> <td></td> <td></td> <td>.583</td> <td></td> <td></td> <td></td> <td></td> <td></td> <td></td> <td></td> <td>3-5</td> <td></td> <td></td> <td></td>					.583								3-5			
Ware Backsglam 1 3 3.8 77 0.0 0.00 1.4 250 6 2 0.40 24 7 2.5 Sint Campoint 1 0 0.45 1.2 1																
Greg Backwarf 3 5 31.61 100 77 14.4 Bort Campbal 5 34.93 550 121 557 550 124 125 557 550 124 557 550 124 557 550 124 125 557 550 126																
Bein Campalini 3 6 566 12 100 14.5 14.5 14.5 Brin Checkin 1 1 0.0								18-28								
Machine Cash 2 5 18.3 395 4.4.8 390 18.7 27.1 16 23.1 0.3 168 52 16.4 Jack Gark 1 3 6.10 0.00 0.01 0.00 0.01 0.00 0.01 0.00 0.01 0.00 0.01 0.00 0.01 0.00 0.01 <td></td> <td></td> <td>6</td> <td>36-64</td> <td>.562</td> <td></td> <td></td> <td>14-21</td> <td>.667</td> <td>36</td> <td>21</td> <td>1-18</td> <td>14-4</td> <td>170</td> <td>87</td> <td>14.5</td>			6	36-64	.562			14-21	.667	36	21	1-18	14-4	170	87	14.5
Branchester Branc																
Gorg Contrais 3 5 1.2 3 5 1.2 31 32 6.4 Back Clark 1 35 6.11 554 4 10 32 1.2 31 32 6.4 Bobby Corrend 1 4 6.16 375 90 10 156 667 7 16 15.10 0.4 103 22 5.5 Bobby Corrend 1 3 24.4 22 11 12.3 7.6 15.10 2.3 7.6 15.10 2.3 7.7 16.3 2.9 7.7 17.3 31.2 </td <td></td> <td></td> <td></td> <td></td> <td></td> <td></td> <td>.500</td> <td></td> <td></td> <td></td> <td></td> <td></td> <td></td> <td></td> <td></td> <td></td>							.500									
Lack Cart 1 3 6.10 4.00 4.50 4.00 1.000 2.00 8 7.2 2.2 1.00 3.00	Brian Chester															
Med Code 1 3 7.30 2.33 4.19 211 19-23 2830 11 7 4.5 13 14 100 37 12.5 55 At Am Downe 1 2.83 2.75 2.83 0.67 7 16 15.10 0.4 103 22 5.55 At Am Downe 1 2.83 2.75 2.83 0.67 7 16.3 22 5.2 0.83 0.67 10.13 2.5 10.2 7.8 8.8 15 10.8 0.4 0.7 7.2 2.5 0.7 10.7																
Boby Cornel 1 4 6.16 375 115 667 7 16 15.10 647 103 622 15.5 Borb hard 2 3 8.65 0 17.23 667 17.23 667 17.23						<u>2-3</u>						1.3	1.1			12.3
Date Savis 2 5 2.83 6.83 0.00 0.726 654 6.77 10 2.97 7.5 169 6.3 12.5 Arm Dexes 1 4 12.32 5.72 2.3 6.76 0.93 0.93 8 8.25 0.7 2.3 0.0 1.8 2.9 2.0 0.0 0.7 1.83 2.9 2.3 0.0		*				4-15	.211				16					
Al-Ame Daves: 1 3.8 375 2.3 667 0.0 0.0 2 3.2 0.0 30 8 8.0 Galo Davies 1 2.447 5.8 5.0 10.2 10.2 7.7 7.7 Mark Dornal 1 0.40 0.00 1.5 2000 0.00 0.1 7.7 2.3 0.0 3.2 9.7 7.7 Mark Dornal 1 0.00 0.4 0.00 0.0 0.00 0.0 0.00 0.0 <td></td> <td></td> <td></td> <td></td> <td></td> <td>0-0</td> <td>.000</td> <td></td> <td></td> <td></td> <td></td> <td></td> <td></td> <td></td> <td></td> <td>12.6</td>						0-0	.000									12.6
Chen Goods I 4 4 12-23 521 13 200 5-88 625 6 4 11-12 3-18 83 29 7.3 Max Finise I 5 0.4-48 500 0-1 13 200 000 0-0 0-0 12-12 0.10 Denrick Forest 2 5 24-48 500 4-14 228 6-9 667 25 12 15-14 4-7 152 58 11.6 Denrick Forest 1 7 7-4 0-0 19 4 10 32 Denrick Forest 1 7 7-4 0-0 19 4 10 32 Denrick Forest 1 7 7-4 0-0 19 4 10 32 Denrick Forest 1 7 7-4 0-0 19 4 10 32 Denrick Forest 1 7 7-4 0-0 19 4 10 32 Denrick Forest 1 7 7-4 0-0 19 4 10 32 Denrick Forest 1 7 7-4 0-0 19 4 10 32 Denrick Forest 1 7 7-4 0-0 19 4 10 32 Denrick Forest 1 7 7-4 0-0 19 4 10 32 Denrick Forest 1 7 7-4 0-0 19 4 10 32 Denrick Forest 1 7 7-4 0-0 19 4 10 32 Denrick Forest 1 7 7-4 0-0 19 4 10 32 Denrick Forest 1 7 7-4 0-0 19 4 10 32 Denrick Forest 1 7 7-4 0-0 19 7 19 7 12 7 10 7 12 7 10 7 12 7 10 7 12 7 10 7 12 7 12					375											
Chen Goods I 4 4 12-23 521 13 200 5-88 625 6 4 11-12 3-18 83 29 7.3 Max Finise I 5 0.4-48 500 0-1 13 200 000 0-0 0-0 12-12 0.10 Denrick Forest 2 5 24-48 500 4-14 228 6-9 667 25 12 15-14 4-7 152 58 11.6 Denrick Forest 1 7 7-4 0-0 19 4 10 32 Denrick Forest 1 7 7-4 0-0 19 4 10 32 Denrick Forest 1 7 7-4 0-0 19 4 10 32 Denrick Forest 1 7 7-4 0-0 19 4 10 32 Denrick Forest 1 7 7-4 0-0 19 4 10 32 Denrick Forest 1 7 7-4 0-0 19 4 10 32 Denrick Forest 1 7 7-4 0-0 19 4 10 32 Denrick Forest 1 7 7-4 0-0 19 4 10 32 Denrick Forest 1 7 7-4 0-0 19 4 10 32 Denrick Forest 1 7 7-4 0-0 19 4 10 32 Denrick Forest 1 7 7-4 0-0 19 4 10 32 Denrick Forest 1 7 7-4 0-0 19 4 10 32 Denrick Forest 1 7 7-4 0-0 19 4 10 32 Denrick Forest 1 7 7-4 0-0 19 7 19 7 12 7 10 7 12 7 10 7 12 7 10 7 12 7 10 7 12 7 12	Gabe DeVoe	1			.622	11-23	.478		.889	15					75	25.0
Isaar Felds 1 0 0.00 <t< td=""><td>Chris Dodds</td><td>1</td><td></td><td></td><td>.521</td><td></td><td></td><td></td><td></td><td></td><td></td><td></td><td></td><td></td><td></td><td></td></t<>	Chris Dodds	1			.521											
Derick Formst 2 5 24.48 500 41.4 286 6-5 667 25 12 1.5 1.6 1.6 RI Godrign 1 3 7.13 558 4.18 222 5.9 867 7 3 2.6 3.1 50 22 5.0 7 3 2.6 3.3 50 22 7.0 1.0	Mark Donnal															
Fred Gilliam 1 4 16.32 563 33 20 7 7.4 0.0 98 41 10.3 Deeph Giard 1 3 7.13 333 1.1 1.200 667 9 5 12.4 0.0 1.0 0.0																
Joseph Grard III 1 3 7.26 28 64.18 222 6.9 6.67 9 5 12.4 0.10 12.4 0.11 10 22.4 13 10 12.4 10 12.4 10 12.5 10 10 12.5 10 10 12.5 10 10 12.5 10 10 12.5 10 10 12.5 10 10 12.5 13 10 10 10 12.5 10 11.5 14 10.0						4-14	.286				12					
RJ. Godry 1 3 7-13 553 1-1 1000 6-6 1.000 11 10 2.2 3-1 50 21 7.0 arga Garat 3 4 1033 541 0-0 0.000 3-2 667 3 2-6 0-3 40 16 16.0 Bill Harder 2 2 1-3 333 1-2 500 0-0 0.00 3 1 0-0 0-0 15 6 3.0 Aler Kineseney 1 1-3 333 1-2 500 0-0 0.00 0 1 1 0-1 0-1 2 2 3.0 Aler Kineseney 1 1-3 0.00 0-1 0.00 0-0 0.00 0 1 1 0-1 0.00 1 0.00 0.00 0.0 0.00 0.0 0.0 0.0 0.0 0.0 0.0 0.0 0.0 0.0 0.0 0.0 0.0<						A 10	222									
Hones Grant 1 7 1 656 7 7 2 8 0 16 16 Grant Grant 3 4 20.3 541 0.0 0.00 21.2 750 24.4 1 0.0 10 </td <td></td> <td></td> <td>-</td> <td></td>			-													
Jeral Grant 3 4 20-37 541 0-0 .000 9-12 .750 24 6 44.4 1 106 49 12.3 Difference 2 1 1.3 4.30 35.3 333 7.0 700 15 4 10 30.7 28 8 8 Difference 2 1 1.3 333 1.3 333 1.3 333 1.3 1.3 1.3 1.4 1.6			-													
Cliff Hammonds 1 1 4-10 Ado 0-6 .000 -7 2 2.0 0-2 32 28 8.0 Bit Hard 2 4 16.5 AST 333 1-2 .000 3 14 1.0 2.1 2.1 2.2 4.2 4.0 0.5 0.0 <																
Pi Hall 2 4 16-35 Af7 37 15 14 1.7 21 72 42 10.3 Bir Harder 2 1.3 333 1.2 500 0.00 3 1 0.0	Cliff Hammonds	1	1	4-10	.400	0-6	.000	0-0	.000	7	2	2-0	0-2	32	8	8.0
Alex Henemony 1 1 1 1 1 1 0-1 20 3 3.33 0-0 0.00 1 1 1-1 0-1 20 3 3.30 Nick horm 1 1 0-0 0.00 0 </td <td>PJ Hall</td> <td></td> <td></td> <td>16-35</td> <td></td> <td></td> <td></td> <td></td> <td></td> <td></td> <td>14</td> <td></td> <td></td> <td>72</td> <td>42</td> <td></td>	PJ Hall			16-35							14			72	42	
Jeff Höstein 1 1 0-00 0.00 0 0-00 0.00 1 0 0.00 Kirkland frowling 2 5 1.48 1.257 0.55 0.00 0.00 0 1 0.00 1 2.20 2.20 Kirkland frowling 2 5 1.48 1.257 2.316 2.200 1.1 0.00 0.1 2.000 0.1 1.200 2.20 2.20 1.1 1.22 2.20 1.1 1.22 2.20 1.1 1.1 1.22 2.20 1.1 1.1 1.22 2.20 1.1 1.1 0.01 0.10 1.1 0.00 0.1 0.00 2.0 1.1 1.1 0.0 0.00 1.1 1.1 0.0 0.00 1.1 0.00 0.00 0.00 0.00 0.00 1.1 0.0 0.00 0.00 1.1 0.0 0.00 0.0 0.00 0.0 0.00 0.0 0.00 0.0 0.0 0.00 0.0 0.0 0.0 0.0 0.0 0.0 0.0 0.00																
Nick Honor 1 1 1-8 1.25 0-5 0.00 0-0 0.01 0-1 0-1 22 2 2 2 Chase Hunter 2 4 1.245 .457 4.16 .250 13-18 722 12 8 13-9 0-5 52 12-3 0.0 65 14-28 Chase Hunter 2 4 12-21 .571 0-6 0.00 2 10 0-1 0.00 65 14 0.0 0.0 0.0 0.0 0.00 1 0.00 0.0 0.00 0.0 0.00 0.0						1-3	.333									
Kirklan Howling 2 5 4 2 4 2 4 6 4 6 5 1 3 0 55 1 2 1 2 1 2 1 1 1 2 1 1 1 1 2 1 1 1 1 2 1 <th1< th=""> 1 1</th1<>		-	-			0.5	000									
Chase Hunter 2 4 24 500 1-18 .722 12 5 18-9 2-5 120 61 13.3 Biren Hunte 2 4 11.29 .330 2-6 .333 8-16 .500 22 11 9-10 0-5 92 32 8.0 Harol Jamsion 3 5 1.22 5.7 0.0 .000 27 2.80 32 11 9-10 0-5 92 32 5.5 0.0 0.0 0.0 0.0 5.6 0.0 0.00 0 0 0.0 <t< td=""><td></td><td></td><td></td><td></td><td></td><td></td><td></td><td></td><td></td><td></td><td></td><td></td><td></td><td></td><td></td><td>2.0</td></t<>																2.0
Dillo Hunter 1 3 24 500 0-1 .000 4 6 3-0 0-1 33 4 13 Herd Lamion 3 5 12.21 .570 0-0 .000 2.7 .280 2 13 5-9 5.2 110 26 5.2 Harod Jamion 3 5 12.21 .570 0.0 0.000 2 13 5-9 5.2 110 26 5.2 Martinoy Jenking 2 3 667 2.33 607 0.0 0.0 0 0.0 0.0 1.6 6.6 0.0 Norly Jones 2 4 7.74 .500 5.10 5.00 1.0 0.0 0 0 0 0.0 0	Chase Hunter															15.3
iker lurbe 2 4 1:29 380 2-6 333 8-16 500 21 11 9-10 0-5 92 32 8.0 Artitory Jenkins 1 1 0-2 000 0-1 000 2-0 2-1 0-1 10 0 0.0 Demy Jenkins 1 2-2 3 4.11 364 2-5 200 2-1 0-1 10 0 0.0 Demy Jenkins 1 2-3 4.11 364 2-5 200 2-0 1-0 0 0.5 6 0.0 0 <t< td=""><td></td><td></td><td></td><td></td><td></td><td></td><td></td><td></td><td></td><td></td><td></td><td></td><td></td><td></td><td></td><td>1.3</td></t<>																1.3
Harold Jamison 3 5 12-21 571 0-0 0.000 2-7 286 32 13 5-9 5-2 117 26 5.2 Anthony Jennings 2 3 4-11 364 1.5 2.00 7.8 8.75 7 6 5-3 0-0 41 16 5.3 Neel Johnson 1 2-3 .667 2.3 0.00 0 0.0 6 6.0 Neel Johnson 2 4 7.714 5500 7.0 3 3.30 2 2.3 0.0 1.1 4.3 2.0 0.0 0 0 0.0 0 0.0 0 0.0 0 0.0 0 0.0 0																
Miton Jennings 2 3 4-11 364 1-5 200 7-8 875 7 6 5-3 0-0 41 16 5.3 Neel Johnson 1 1 2-3 .667 0-0 .000 0 2 0-1 0-0 15 6 6.0 Neel Johnson 1 1 2-5 .400 2-4 .500 0-0 0.00 0 0 0-1 0-0 1.5 6 6.0 Matt Kelly 1 0 0.00 0-0 0.000 0 0 0-1 0 0.0 0 0 0 0-1 0 0.0 0		3	5	12-21	.571	0-0	.000	2-7	.286	32		5-9	5-2		26	5.2
Dany Johnson 1 1 2-3 667 2-3 667 0-0 000 0 1 0-0 0-0 5 6 6.6 0 Ricky Jones 2 4 3-7 4.28	Anthony Jenkins	1														
Neel Jonson 1 1 2-5 400 2-4 500 0-0 000 0 2 0-1 0-0 15 6 6.0 Andrus Jurkunas 2 4 7.14 500 5-10 500 1-2 500 7 6 0-3 1-1 43 20 5.0 Stam Lastinger 1 2 0-3 0.00 0																
Ricky Jones 2 4 3-7 4.28 1-3 3.33 4 2 3-3 1-0 31 7 1.88 Andrus Jurkunas 2 4 7-14 500 5-10 1-2 500 7 6 0-3 1-1 43 20 5.0 Matt Kely 1 1 0-0 0.00 0-0 0.00 0-1 1.2 5.00 1.2 5.00 1.1 1.0 0.00 0.0																
Andrius Jurkunas 2 4 7-14 500 5-10 500 1-2 5.00 0						2-4	.500									
Matt Keily 1 0 0.00 <						5 10	500		.333	4		3-3	1-0	31		
Tim Kincald 1 2 0.5 Shawn Lastinger 1 1 0 0 6 0																
Shawn Lastinger 1 2 1-3 333 1-2 500 0-0 000 1 1 1-0 0-0 6 3 3.0 Grayson Marshall 1 1 1-2 500 1-1 1.00 0-0 000 2 2 5-4 0-0 37 3 3.0 James Mays 1 1 1-2 5500 0-0 000 2.6 333 3.5 1-3 0-1 30 4 4.0 Terrell Midtleton 1 1.4 8.00 0-2 0.00 3-3 1.00 3 5 4-1 0-1 27 11 11.0 Johnty Miller 1 4 4.00 2.40 4.00 3-2 1-0 0-1 17 8-13 3-2 126 58 14.5 10 0.00 10 0.00 1.0 0.00 1.0 0.00 1.0 0.00 1.0 0.00 0.00 0.00 1.0 <td></td> <td></td> <td></td> <td></td> <td></td> <td>0-0</td> <td>.000</td> <td></td> <td></td> <td></td> <td></td> <td></td> <td></td> <td></td> <td></td> <td></td>						0-0	.000									
Andrew Latiff 1 1 0.000 0.00 0.000 1 0 0.00 0.00 0.00 0.00 2 2 5.4 0.00 3 3.00 James Mays 1 1 1.2 5.50 1.0 1.00 0.00 2 5.4 0.00 3.3 3.0 1.11 1.10 1.00 3.3 3.5 1.13 0.1 3.00 4 4.00 Carry Middleton 1 1 4.40 0.2 .000 3.3 1.00 3 1.3 4.0 2.10 1.00 3 1.4 0.2 1.00 1.00 3 1.3 3.33 0.1 0.00 3 6 1.0 0.1 1.0 0.0 0.00 0.00 3 6 1.0 0.1 1.0 0.1 0.0 0.0 0.00 0.00 0.00 0.00 1.0 0.00 0.0 0.00 0.0 0.00 0.00 0.0 0.00 0.		-				1-2	.500			-						
James Mays 1 1 1-2 500 0-0 000 2-6 333 3 5 1-3 0-1 30 4 4.0 Ierrell Michtyne 3 5 23-53 At44 6-18 333 1-01 10 11 1-10 100 63 5 4-1 0-1 27 11 11.00 Johnny Miller 1 1 4-10 400 2-6 333 0-0 000 3 2 2-1 0-1 27 10 10.00 Shetton Mitchell 1 3 13-32 406 4-10 400 15-17 882 10 3 13-43 -22 102 45 15.0 Bryan Narcisse 2 3 1-3 333 0-1 000 0-0 000 0 1 0-0 0-0 30 0 0.0 John Newman III 1 1 0-1 000 0-0 000 0		1	1				.000	0-0	.000					0		
Terrell McIntyre 3 5 25-53 .444 6-18 .333 11-10 12 17-11 1-10 190 63 12.6 Larry Midleton 1 1 4-10 .400 2-6 .333 0-000 3 2 2-1 0-1 23 10 10.00 Sheton Mitchell 1 3 13-32 .406 .410 400 2-0 600 37 13 8-13 -3-2 105 10.00 Daniel Nauseef 1 1 0-0 .000 0-0 .000 0 1 0-0 0.00 1 0-0 .000 1 0-0 0.00 1 0-0 0.00 10 0.00 1 0-0 0.00 1 0 0.00 0.00 0.00 1 0 0.00 0.00 0.00 1 0 0.00 0.00 1.00 1 0 0 0.00 0.00 0.00 1.00 1.00		1														
Larry Middlefon 1 1 4-8 .500 0-2 .000 3 5 4-1 0-1 27 11 11.10 Johnny Miller 1 1 3-13-2 .406 4-10 .400 15-17 .882 10 3 13-4 0-2 102 45 15.0 Lary Mance 1 4 23-48 .479 12-20 .660 37 13 8-13 -32 126 5.8 14.5 Bryan Narcisse 2 3 1-3 .333 0-1 .000 -0.000 0 0.000 1 0-0 0-0 1 0 0.00 1 0.00 0.0 0.000 1 1 0-0 0.0 0.0 0.00 1 1 0-0 0.0 0.0 0.000 1 1 0-0 0.0 0.0 0.00 1 1 0-0 0.0 0.0 1 0.0 0 0.0 0.0 1 1 0.0 0.0 0.0 0.0 0.0 0.0 0.0 0.0 0.0<								2-6								
Johnny Miller 1 1 4-10 400 2-6 333 0-0 000 3 2 2-1 0-1 23 10 10.0 Larry Mance 1 4 23:48 479 12:20 6600 37 13 8:13 3:2 126 58 14,5 Bryan Narcise 2 3 1:3 333 0-1 000 0-0 000 3 6 1:0 0-1 17 2 0,7 Danie Newman III 1 1:0 0:00 0-0 000 0 1:0 0:00 1:0 0:00 1:0 0:00 3:0 0:00 0:00 0:00 1:0 0:0																
Shelton Mitchell 1 3 13-32 406 4-10 400 15.17 .882 10 3 13-4 0-2 102 45 15.0 Bryan Narcisse 2 3 1-3 333 0-1 000 0-0 000 3 6 1-0 0-1 17 2 0.7 Darlel Naverisse 1 1 0-0 000 0-0 000 0 1 0-0 0-0 1 0 0 0 0.0 0.0 0 1 1 0-0 0.0 0 0 0 0.0 0 0 0 0 0 0 0 0 0 0.0 0		-	-													
Larry Nance 1 4 23-48 .479 1-20 600 37 13 8-13 3-22 126 58 14.5 Bryan Narcisse 2 3 1.3 333 0-1 000 0-0 000 0 1 0-0 0-1 17 2 0.7 Daniel Naussef 1 1 0-0 000 0.0 0.00 0.0 0.00 1 0-0 0-0 1 0 0 0.00 John Newman III 1 1 0-1 0.00 0.0 0.00 0.0 0.00 1 0-0 0-2 28 6 2.0 0.00 1 0-0 0.0 <t< td=""><td></td><td></td><td></td><td></td><td></td><td></td><td>.333</td><td></td><td></td><td></td><td></td><td></td><td></td><td>102</td><td>45</td><td></td></t<>							.333							102	45	
Bryan Narcisse 2 3 1-3 .333 0-1 .000 0-0 .000 3 6 1-0 0-1 17 2 0.7 Daniel Naveman III 1 1 0-0 .000 0-0 .000 0-0 .000 1 0-0 0-0 3 0 0.00 Anthony Oliver III 1 3 2-7 .286 2-7 .286 0.0 .000 7 1 1-0 0-2 28 6 2.0 Greene Coglesby 2 2 2-19 .105 2-15 .133 8-8 1.000 4 5 2-5 0-1 32 1.4 .0 .0 .000 2.3 0-1 0-0 1.5 2 2.0 .0 .0 .000 2.3 0-1 0-0 1.5 2 2.0 .0		*				4-10	.400									14.5
Daniel Nauseef 1 0-0 0.00 0-0 0.00 0-0 1 0-0 1 0-0 1 0.0 John Newman III 1 1 0.10 0.00 0.00 0.00 0.00 1 1 0-0 0.0 0.00 Anthony Oliver II 1 3 2-7 286 2-7 .286 0.00 7 1 1.0 0-2 28 6 2.0 Sam Perry 1 1 1.4 .250 0-0 0.000 0.0 0.00						0-1	.000									
Anthony Oliver II 1 3 2-7 286 2-7 286 0-0 0000 7 1 1-0 0-2 28 6 2.0 Sam Pery 1 1 1-4 250 0-0 0.00 0.00 2 3 0-0 15 2 2.0 David Porter 3 3 4-17 255 0-1 32 14 7.0 David Porter 2 3 4-10 .200 0-0 0.000 2 3 0-0 15 2 2.0 David Porter 2 3 4-10 .400 -0 1 0.00 6 2 2-1 1-0 47 8 2.7 Marcquise Reed 1 3 19-46 .413 2-10 .200 4-5 800 18 9 6-7 0-4 102 44 1.4 2-3 .667 -0 0.00 2 0 0-0 133 4 4 2-3 667 5.0 2.3 2.61 0.00 0 0.00		1	1							Ö					ō	
Terrence Oglesby 2 2 2-19 1.05 2-15 1.33 8-8 1.000 4 5 2-5 0-1 32 14 7.0 Sam Perry 1 1 14 250 0-0 0.00 0-0 0.00 2 3 0-1 0-0 15 2 2.0 David Pottler 3 3 4-17 .235 2-9 .222 2-3 .667 6 10 2-3 0-0 15 2 2.0 Jerry Pryor 2 3 4-10 .400 -0 0.00 6 2 2-1 1-0 47 8 2.7 Marcquise Reed 1 3 19-46 .413 2-10 .200 4-5 .800 102 44 14.7 Bill Ross 1 4 2-3 .667 -6 1.000 13 4 4-3 2-4 192 28 14.10 1-2 32 60 15 5.0 23 24 11.7 3 3667 5-6 833 13		1	1			0-0				1	1					
$ \begin{array}{c c c c c c c c c c c c c c c c c c c $										7						
David Potter 3 3 4-17 .225 2-9 .222 2-3 .667 6 10 2-3 0-0 53 12 4.0 Jerry Pryor 2 3 4-10 .400 0 0 62 2-1 1-0 47 8 2.7 Marcquise Reed 1 3 19-46 .413 2-10 .200 4-5 .800 18 9 6-7 0-4 102 44 1.47 K.C. Rivers 2 9-28 .321 4-16 250 6-6 1.000 13 4 4-3 2.4 59 2.8 4.10 1.01 Ian Schieffein 1 3 15-28 5.36 4.10 7.00 7.00 2.8 6-5 2.2 99 2.9 7.3 David Skara 1 3 6-10 .600 5-6 .833 13 9 8-7 6-6 124 17 4.3 Scott Spencer	Terrence Oglesby															
Jerry Pror 2 3 4-10 .400 -0-1 .000 6 2 2-1 1-0 47 8 2.7 Marcquise Reed 1 3 19-46 .413 2-10 200 4-5 .800 18 9 6-7 0-4 102 44 14.7 K.C. Rivers 2 2 9-28 .321 4-16 .250 6-6 1.000 13 4 4-3 2-4 59 28 14.0 Bill Ross 1 4 2-3 .667 -0 .000 2 0 0-0 13 4 1.3 1.5 24 11.22 .500 2-3 .667 5-6 .833 20 4 5-1 3-2 99 29 7.3 David Skara 1 3 6-10 .000 0-6 .833 13 9 8-7 0-6 124 17 4.43 Scott Spencer 1 1 0 0.0 0.0 0.00 0.0 0.0 0.0 0.0 0.0 0.0 0	Sam Perry															
Marcquise Reed 1 3 19-46 4.13 2-10 200 4-5 800 18 9 6-7 0-4 102 44 14.7 KC. Rivers 2 2 9-28 321 4-16 .250 6-6 1.000 13 4 43 2.4 59 28 14.0 Bill Ross 1 4 2-3 .667 0-0 000 2 0 0-0 13 4 1.3 2.4 1.0 Ian Schieffelin 1 3 15-28 .536 4-10 .700 25 8 6-5 2.2 92 41 1.3 David Skara 1 3 6-10 .600 0-1 .000 3.8 .375 1.4 10 1-2 3.2 60 15 5.0 Tanner Smith 3 4 6-23 .261 0-6 0.00 0.00 0.00 0.00 0.00 0.00 0.00 0.00 0.00 0.00 0.00 0.00 0.00 0.00 0.00 0.00						2-9	.222									
K.C. Rivers 2 2 9-28 321 4-16 .250 6-6 1.000 13 4 4-3 2.4 59 28 14.0 Ian Schieffelin 1 3 15-28 .536 4-10 .400 7-10 .700 25 8 6-5 2-2 92 41 13.7 Aamir Simms 2 4 11-22 .500 2-3 .667 5-6 .833 20 4 5-1 3-2 99 29 7.7 .73 David Skara 1 3 6-10 .600 0-1 .000 3-8 .375 14 10 1-2 3-2 99 29 .73 David Skara Tanner Smith 3 4 6-23 .261 0-6 .000 .56 .833 13 9 8-7 0-6 124 17 4.43 Scott Spencer 1 0-1 .000 0-0 .000 .000 0 .000 0 .000 .000 .000 .000 .000 .000 .000 </td <td></td> <td></td> <td></td> <td>19-46</td> <td>.413</td> <td>2-10</td> <td>.200</td> <td>4-5</td> <td></td> <td>18</td> <td></td> <td></td> <td></td> <td></td> <td></td> <td></td>				19-46	.413	2-10	.200	4-5		18						
Bill Ross 1 4 2-3 .667 0-0 000 2 0 0-0 13 4 1.0 Jan Schieffein 1 3 15-28 536 4-10 .7400 7-10 700 25 8 6-5 2-2 92 91 13.7 Aamir Simms 2 4 11-22 500 2-3 667 5-6 833 20 4 5-1 3-2 99 29 7.3 David Skara 1 3 6-10 600 0-1 .000 3-8 .375 14 10 1-2 3-2 60 15.5 50 Tanner Smith 3 4 6-23 .261 0-6 .000 5-6 .833 13 9 8-7 0-6 124 17 4.3 Scott Spencer 1 1 0-1 .000 0-0 .000 0-0 .000 0-1 .000 2 0-0 .00 0-0 .000 0-0 .000 0-0 .000 0-0 .000 .000																
Ian Schieffelin 1 3 15-28 -536 4-10 400 7-10 700 25 8 6-5 2-2 92 41 13.7 Amir Simms 2 4 1.22 .500 2.3 .667 5-6 .833 20 4 5-1 3-2 99 29 7.3 David Skara 1 3 6-10 .600 0-1 .000 3-8 .375 14 10 1-2 3-2 60 15 5.0 Tanner Smith 3 4 6-23 .261 0-6 .000 5-6 .833 13 9 8-7 0-6 124 17 4.3 Scott Spencer 1 1 0-1 .000 0-0 .000 0 1 3-0 0-0 13 4 2.0 Demotez Mait 14 16-17 3-4 14 0-1 2.0 3 1.0 14 10 10 0						. 10	.200									
David Skara 1 3 6-10 .600 0-1 .000 3-8 .375 14 10 1-2 3-2 60 15 5.0 Tanner Smith 3 4 6-23 .261 0-6 .000 5-6 .833 13 9 8-7 0-6 .124 17 4.3 Scott Spencer 1 1 0-1 .000 0-0 .000 0 1 3-0 0-0 13 4 2.0 Demontez Stitt 4 5 21.48 .438 9-19 .474 9-11 .818 14 14 16-17 3-4 144 60 12.0 Demontez Stitt 4 5 21.48 .438 9-19 .474 9-11 .818 14 14 16-17 3-4 46.0 12.0 12.0 3-0 2-0 30 12.6 6.0 12.0 12.0 12.0 12.0 14.4 4.7 Hunter Tyson	Ian Schieffelin	1	3	15-28		4-10	.400	7-10	.700	25	8		2-2	92	41	
Tanner Smith 3 4 6-23 .261 0-6 .000 5-6 .833 13 9 8-7 0-6 124 17 4.3 Scott Spencer 1 1 0-1 .000 0-0 .000 0 0 0.00 0.0 0.00	Aamir Simms	2			.500	2-3	.667	5-6	.833	20			3-2		29	7.3
Scott Spencer 1 1 0-1 .000 0-1 .000 2 2 0-0 0-0 10 0 0.0 Cory Stanton 1 2 2-2 1.000 0-0 .000 0-0 0.00 0 0 </td <td></td>																
Cary Stanton 1 2 2-2 1.000 0-0 .000 0 1 3-0 0-0 13 4 2.0 Demontez Stitt 4 5 21-48 438 9-19 .474 9-11 818 14 14 16-17 3-4 144 60 12.0 Raymond Sykes 2 2 6-8 .750 0-0 .000 0-0 .000 3 3 0-0 2.0 30 12 6.0 Michael Tait 1 2-6 .333 2-4 .500 0-0 .000 3 3 2-1 0-0 26 6 </td <td></td> <td></td> <td></td> <td></td> <td></td> <td>0-6</td> <td></td>						0-6										
Demontez Stitt 4 5 21-48 ,438 9-19 ,474 9-11 818 14 16-17 3-4 144 60 12.0 Raymond Sykes 2 2 6-8 .750 0-0 .000 6 3 0-0 2-0 30 12 6.0 Michael Tait 1 1 2-6 .333 2-4 .500 0-0 .000 6 3 0-0 26 6 6.0 Eljah Thomas 1 3 11-24 .458 0-0 .000 6-10 .600 29 9 6-2 8-1 84 28 9.3 Clyde Trapp 2 3 5-7 .714 1-3 .333 3-31 1.000 3 7 2-2 1-0 44 4 4 4 4 7 Baen Tyson 1 1 4-10 .400 2-3 .667 0-0 .000 2 1 0-0 <																
Raymond Sykes 2 2 6-8 .750 0-0 .000 0-0 .000 6 3 0-0 2-0 30 12 6.6 Biligh Thomas 1 1 2-6 .33 2-4 .500 0-0 .000 3 3 2-1 0-0 26 6 6.0 Elijah Thomas 1 3 11-24 .458 0-0 .000 6-10 .600 29 9 6-2 .8-1 .84 28 .9.3 Clyde Trapp 2 3 5-7 .714 1-3 .333 .33 1.000 3 7 2-2 1-0 .44 14 .47 Hunter Tyson 1 3 13-25 .520 2-8 .250 18 1 7-5 0-4 63 28 9.3 Vincent Whit 2 4 2-7 .286 0-0 .000 1-3 .33 9 8 2-1 0-0 .85																
Michael Tait 1 1 2-6 333 2-4 .500 0-0 000 3 3 2-1 0-0 26 6 6.0 6.0 6.00 29 9 6-2 8-1 84 28 9.3 Clyde Irapp 2 3 5-7 .714 1-3 .333 3-3 1.000 3 7 2-2 1-0 44 14 4.7 Hunter Tyson 1 1 4-10 .400 2-3 .667 0-0 .000 2 1 0-1 0-2 23 10 10.0 Sean Tyson 1 3 13-25 .520 2-8 250 18 1 7-5 0-4 63 28 9.3 Ciyde Irapp 3 5 10-18 .556 0-0 .000 1-3 .333 9 8 2-1 0-0 38 5 1.3 Tom Wideman 1 1 1-1 1.00 0-0 0.00 1																
Elijah Thomas 1 3 11-24 .458 0-0 .000 6-10 .600 29 9 6-2 8-1 84 28 9.3 Clyde Trapp 2 3 5-7 .714 1-3 .333 3-3 1.000 3 7 2.2 1-0 44 14 4.7 Hunter Tyson 1 1 4-10 .400 2-3 .667 0-0 .000 2 1 0-1 0-2 23 10 10.0 Sean Tyson 1 3 13-25 .520 -2.8 .250 18 1 7-5 0-4 63 28 9.3 Vincent Whitt 2 4 2-7 .286 -0 .000 1-3 .333 9 8 2-1 0-0 38 5 1.3 Tom Wideman 3 5 10-18 .556 0-0 .000 1-2 .500 1 0 0-0 0-2 3 3 3.0 Billy Williams 1 4 31-67 .462 14-18																
Clyde Trapp 2 3 5-7 .7.14 1-3 .333 3-3 1.000 3 7 2-2 1-0 44 14 4.7 Hunter Tyson 1 1 4.10 .400 2-3 .667 0-0 .000 2 1 0-1 0-2 23 10 10.0 Sean Tyson 1 3 13-25 .520 -2-8 .250 18 1 7-5 0-4 63 28 9.3 Vincent Whith 2 4 2-7 .286 0-0 .000 1-3 .333 9 8 2-1 0-0 38 5 1.3 Tom Wideman 3 5 10-18 .556 0-0 .000 6-12 .500 31 13 10-7 1-2 101 26 5.2 Maik William 1 1 1-1 100 0 0-0 0-0 0-0 2 3 3.0 Billy Williams 1	Elijah Thomas			11-24		0-0	.000	6-10		29				84	28	
Hunter Tyson 1 1 4-10 .400 2-3 .667 0-0 .000 2 1 0-1 0-2 23 10 10.0 Sean Tyson 1 3 13-25 .520 2-8 .250 18 1 7-5 0-4 63 28 9.3 Vincent Whitt 2 4 2-7 .286 0-0 .000 1-3 .333 9 8 2-1 0-0 38 5 1.3 Tom Wideman 3 5 10-18 .556 0-0 .000 1-2 .500 31 13 10-7 1-2 101 26 5.2 Maik William 1 1 1.1 0.00 0.00 12 .500 1 0 0-0 0-0 2 3.00 Billy Williams 1 4 31-67 .462 14-18 .778 15 10 16-14 1-4 142 76 19.0	Clyde Trapp					1-3	.333	3-3			7		1-0	44		4.7
Sean Tyson 1 3 13-25 .520 2-8 .250 18 1 7-5 0-4 63 28 9.3 Vincent Whith 2 4 2-7 .286 0-0 .000 1.3 .333 9 8 2-1 0-0 38 5 1.3 Tom Wideman 3 5 10-18 .556 0-0 .000 6-12 .500 31 13 10-7 1-2 101 26 5.2 Maik William 1 1 1-1 1.000 0-0 .000 1-2 .500 1 0 0-0 0-0 2 3.0 Billy Williams 1 4 31-67 .462 14-18 .778 15 10 16-14 1-4 142 76 19.0 Chauncey Wiggins 1 4 8.17 .707 0-4 .000 4 5 1-0 1-1 42 15 5.0 Mitche	Hunter Tyson	1	1	4-10	.400	2-3		0-0	.000	2	1	0-1	0-2	23	10	10.0
$ \begin{array}{c ccccccccccccccccccccccccccccccccccc$	Sean Tyson			13-25	.520			2-8	.250			7-5	0-4	63	28	9.3
Maik William 1 1 1-1 1.000 0-0 0.00 1-2 5.00 1 0 0-0 0-0 2 3 3.0 Billy Williams 1 4 31-67 .462 14-18 .778 15 10 16-14 1.4 142 76 19.0 Chauncey Wiggins 1 3 6-12 .500 3-4 .750 0-0 .000 4 5 1-0 1-1 42 15 5.0 Mitchell Wiggins 1 4 8-17 .470 0-4 .000 8 8 1-1 0-0 56 16 4.0 Mohamed Woni 2 4 4.9 .444 0-0 .000 10-10 1.00 12 6 1-9 1-0 74 18 4.5 Horace Watt 1 4 8-18 .444 1-4 .250 18 12 6-6 0-1 90 17 4.3 <td>Vincent Whitt</td> <td></td> <td></td> <td>2-7</td> <td>.286</td> <td></td> <td></td> <td>1-3</td> <td>.333</td> <td>9</td> <td></td> <td>2-1</td> <td>0-0</td> <td>38</td> <td>5</td> <td>1.3</td>	Vincent Whitt			2-7	.286			1-3	.333	9		2-1	0-0	38	5	1.3
Billy Williams 1 4 31-67 .462 14-18 .778 15 10 16-14 1.4 142 76 19.0 Chauncey Wiggins 1 3 6-12 .500 3-4 .750 0-0 .000 4 5 1-0 1-1 42 15 5.0 Mitchell Wiggins 1 4 8-17 .470 0-4 .000 8 8 1-1 0-0 56 16 4.0 Mohamed Woni 2 4 4-9 .444 0-0 .000 12 6 1-9 1-0 74 18 .45 Porace Watt 1 4 81 .444 1-4 .250 18 12 6-6 0-1 90 17 4.3					.556											
Chauncey Wiggins 1 3 6-12 .500 3-4 .750 0-0 .000 4 5 1-0 1-1 42 15 5.0 Mitchell Wiggins 1 4 8-17 .470 0-4 .000 8 8 1-1 0-0 56 16 4.0 Mohamed Woni 2 4 4-9 .444 0-0 .000 10-10 12 6 1-9 1-0 74 18 4.5 Horace Watt 1 4 8-18 .444 1-4 250 18 12 6-6 0-1 90 17 4.3		-				0-0	.000									
Mitchell Wiggins 1 4 8-17 .470 0-4 .000 8 8 1-1 0-0 56 16 4.0 Mohamed Woni 2 4 4-9 .444 0-0 .000 10-10 1.00 12 6 1-9 1-0 74 18 4.5 Drace Watt 1 4 8-18 .444 1-4 .250 18 12 6-6 0-1 90 17 4.3	Chaumaou Winging				.462	2.4	750									
Mohamed Woni 2 4 4-9 .444 0-0 .000 10-10 1.00 12 6 1-9 1-0 74 18 4.5 Porace Watt 1 4 8-18 .444 1-4 .250 18 12 6-6 0-1 90 17 4.3	Mitchell Wiggins					3-4	./50									
Horace Wyatt 1 4 8-18 .444 1-4 .250 18 12 6-6 0-1 90 17 4.3	Mohamed Woni					0_0	000						1-0	74		4.0
Andre Young 3 4 17-35 486 14-28 .500 10-10 1.000 7 5 8-3 0-6 114 58 14.5 David Young 2 5 10-22 .454 6-15 .300 2-2 1.00 7 8 12-10 2-2 95 28 5.6						0-0		1-4								4.3
David Young 2 5 10-22 .454 6-15 .300 2-2 1.00 7 8 12-10 2-2 95 28 5.6	Andre Young	3		17-35		14-28	.500		1.000	7	5				58	14.5
	David Young	2		10-22	.454	6-15	.300	2-2	1.00	7	8	12-10	2-2		28	





CLEMSON'S NCAA TOURNAMENT STATISTICAL LEADERS

POINTS		FIELD GOALS	FREE THRO	W PERCEN	TAGE	STEALS			
Player		Pts	Player	FGs	Player	FT-A	Pct	Player	Stls
Elden Campbell		87	Elden Campbell	36	Terrell McIntyre	11-11	1.000	Terrell McIntyre	10
Billy Williams		76	Billy Williams	31	Mohamed Woni	10-10	1.000	Derrick Forrest	7
Gabe DeVoe		75	Greg Buckner	31	Andre Young	10-10	1.000	Dale Davis	6
Greg Buckner		72	Gabe DeVoe	28	Terrence Oglesby	8-8	1.000	Tanner Smith	6
Terrell McIntyre		63						Andre Young	6
Dale Davis		63	THREE-POINT GOALS	REBOUNDS					
			Player	3FGs	Player		Rebs	BLOCKED SHOTS	
SCORING	AVERAGE		Andre Young	14	Dale Davis		57	Player	Blks
Player	GP	PPG	Gabe DeVoe	11	Larry Nance		37	Elden Campbell	14
Gabe DeVoe	3	25.0	Demontez Stitt	9	Elden Campbell		36	Elijah Thomas	8
Billy Williams	4	19.0	David Young	6	Harold Jamison		32	Dale Davis	7
Horace Grant	1	16.0	Terrell McIntyre	6				Harold Jamison	5
Chase Hunter	4	15.3			AS	SISTS			
Shelton Mitchell	3	15.0	FREE THROWS		Player		Asts	MINUTES PLAYED	
Marcquise Reed	3	14.7	Player	FTs	Marion Cash		23	Player	Mins
Elden Campbell	6	14.5	Merl Code	19	Terrell McIntyre		17	Terrell McIntyre	190
Larry Nance	4	14.5	Greg Buckner	18	Billy Williams		16	Elden Campbell	170
Andre Young	4	14.5	Marion Cash	18	Demontez Stitt		16	Dale Davis	169
			Dale Davis	17				Marion Cash	168

14

@CLEMSONMBB