

Clemson Tigers (21-10, 11-9 ACC) vs. Boston College (18-14, 8-12 ACC)

Game #32 • Neutral Site Game #4 • Postseason Game #1

TV: ESPNU

Radio: WCCP 105.5 FM

Wednesday, March 13 • Capital One Arena (Washington, D.C.) • 9:30 p.m. ET



30 POSTSEASON APPEARANCES | 13 NCAA TOURNAMENTS | 4 SWEET SIXTEENS | 1 ELITE EIGHT | 1990 ACC REGULAR SEASON CHAMPIONS

		RDS

Overall:	21-10	L1
vs. ACC opponents:	11-9	L1
Non-Conference regular-season:	10-1	W2
Home:	12-4	W3
Away:	6-6	L2
Neutral:	3-0	W3

BROADCAST INFORMATION

TV: ESPNU (Dave O'Brien; PxP, Cory Alexander; Analyst, Angel Gray: Sideline) Watch Link: https://bit.lv/3wTagn2

Radio: Clemson Athletic Network (Don Munson, Jim Davis and Ben Milstead)

CLEMSON BASKETBALL HEADLINES

Clemson Radio Affiliates: WCCP 105.5 The ROAR (Flagship) SiriusXM: Ch. 383, and on the SiriusXM App.

Live Stats: https://statb.us/v/clem/519048

CLEMSON vs. BOSTON COLLEGE

SERIES HISTORY

Overall: Clemson leads 21-9

In Clemson: Clemson leads 10-2

In Chestnut Hill: Clemson trails 6-7 At neutral sites: Clemson leads 5-0

Current streak: Clemson, 2

Coach Brownell vs. Boston College: 13-5

SCHEDULE & RESULTS

Date	CU	Rank Opp	Opponent	TV	Eastern Time
N 1	-	-	Newberry EXHIB	N/A	W, 90-39
Novem	ber (6	-0)			
N 6	-	-	Winthrop	ACCNX	W, 78-56
N 10	-	-	vs. UAB ¹	ESPN+	W, 77-76
N 12	-	-	vs. Davidson 1	ESPN2	W, 68-65
N 19	-	-	Boise State	ACCNX	W, 85-68
N 24	-	-	Alcorn State	ACCN	W, 90-69
N 28	-	23	at Alabama ²	ESPN	W, 85-77
Decem	ber (5	-1)			
D3	-	-	at Pittsburgh*	ACCN	W, 79-70
D 6	24	-	South Carolina	ACCN	W, 72-67
D 9	24	-	vs. TCU ³	FS1	W, 74-66
D 16	13	-	at Memphis	ESPN+	L, 77-79
D 22	18	-	Queens	ACCN	W, 109-79
D 29	18	-	Radford	ACCNX	W, 93-58
Januar	y (3-5))			
J3	16	-	at Miami (Fla.)*	ESPN	L, 82-95
J 6	16	8	North Carolina*	ESPN2	L, 55-65
J 10	21	-	at Virginia Tech*	ESPN2	L, 72-87
J 13	21	-	Boston College*	ACCN	W, 89-78
J 16	-	-	Georgia Tech*	ACCN	L, 90-93 (20T
J 20	-	-	at Florida State*	ACCN	W, 78-67
J 27	-	12	at Duke*	ESPN	L, 71-72
J 30	-	-	Louisville*	ACCN	W, 70-64
Februa	ry (6-2	2)			
F3	´ _	_	Virginia*	ESPN	L, 65-66
F 6	-	3	at North Carolina*	ESPN	W. 80-76
F 10	-	-	at Syracuse*	ESPN2	W, 77-68
F 14	-	-	Miami (Fla.)*	ESPN2	W, 77-60
F 17	-	-	NC State*	CW	L. 77-78
F 21	-	-	at Georgia Tech*	ACCN	W, 81-57
F 24	-	-	Florida State*	CW	W, 74-63
F 27		_	Pittsburgh	ACCN	W. 69-62
March	(1-2)				.,,
M 2	-	_	at Notre Dame*	CW	L, 62-69
M 5	-	-	Syracuse*	ESPN2	W, 90-75
M 9	_	_	at Wake Forest*	ACCN	L, 76-81
M 13			Boston College/Miami 4	ESPNU	9:30 p.m
				200	5.00 p.iii

Clemson and Boston College will meet for the 31st time in program history. Clemson leads 21-9 and the Tigers are 13-5 against the Eagles under Head Coach Brad Brownell.

CLEMSON BASKETBALL HEADLINES

- PJ Hall Is An All-American The senior center earned First Team All-ACC honors after garnering Preseason First Team All-ACC honors.
 - Hall becomes a two-time All-ACC player in his four year career after earning Third Team honors last season.
 - Hall was named to the John R. Wooden Award Preseason Top 50 Watch List, the Midseason Top 25 Watch List and was recently upgraded to the Late Season Top 20 Watch List for his play this season. Named to 2023-24 Lute Olson Midseason Watch List.
- Hall was named a finalist for the Naismith Basketball Hall of Fame Kareem Abdul-Jabbar Award (Nation's best center).
- Hall is just the fourth Tiger to amass 1,600+ points, 600+ rebounds and 100+ blocks in a career (Trevor Booker, Elden Campbell, Dale Davis). He became the 12th player in Clemson history to reach 1,500 career points at Syracuse (2/10). He moved into the Top 10 of Clemson's all-time scoring list against Pitt (2/27).
- 28 20-point games and one 30-point game in his career and posted 36-straight double-digit scoring games (ended 2/24 vs. FSU).
- He is one of four players in America averaging 18.5 points, 6.5 rebounds, 1.5 blocks and 1.5 assists per game.
- Seventh double-double of the season vs. Pittsburgh with 12 points and 10 rebounds. 14th career double-double.
- When PJ Hall scored 31 points against Georgia Tech on Jan. 16, he became the first Clemson center to score at least 30 in a game since Jan. 16, 1991 when Dale Davis scored 32 against Western Carolina. Thats right 33 years to the day. Hall's 31 points vs. the Yellow Jackets was the first 30 point game for a Clemson center in an ACC game since Feb. 15, 1987 when Horace Grant scored 30 against Georgia Tech. Thats right, the same school.
- Hall was named ACC Player of the Week (Dec. 4) for his performances at Alabama and Pittsburgh. The first of his career.
- Scored 17 points and totaled seven rebounds in the championship game against Davidson. Earned Tournament MVP honors.
- Followed up season opener 20-point performance with 27 points and nine rebounds in a win vs. UAB.
- Joseph Girard III Is All-ACC Third all-time in ACC history for 3-pointers made (388). Reached 2,000 career points at Syracuse (2/10).
 - Earned All-ACC Honorable Mention this season after turning in career highs in his shooting and rebounding. First ACC Player of the Week honor (2/12) for his performances at North Carolina and at Syracuse
 - Posted a then-season-high 25 points on 7-for-10 shooting and 6-for-9 from three at Pittsburgh (12/3).

 - Season-high 26 points (8-16 FG, 5-11 3FG, 5-6 FT) in a win over Boston College (1/13).
 - Tied career-high with nine rebounds at Memphis (12/16) had nine rebounds against Notre Dame on 1-22-20. Has nine 20-point games this season and made multiple 3-pointers in 11 consecutive games from Nov. 12-Jan 3.
 - He's posted 27 games with multiple 3-pointers, including 13 where he's connected on four or more
 - Became the second player since 1992-93 to achieve 2,000 points, 450 rebounds, 525 assists and 375 threes in a career.
- lan Schieffelin Is the ACC's Most Improved Player The 2024 ACC Most Improved Player of the Year.
- His first All-ACC honor and joins Jaron Blossomgame (2016) as Clemson's Most Improved winners
- One of 13 players in America averaging at least 9.5 points, 9.5 rebounds and 2.0 assists per game (Only player in the ACC). Finished with 16 points and 16 rebounds vs. Syracuse (3/5).
- Had 17 rebounds in Clemson's victory at Pittsburgh on December 3, 2023, the most by a Clemson player under Brad Brownell and the most in any game since Trevor Booker had 17 at East Carolina on December 5, 2007.
- Schieffelin's 31 rebounds over a two-game period were the most by a Tiger since the 1998-99 season. Tom Wideman had 17 rebounds in an NIT quarterfinal game against Butler on March 18, 1999, then had 15 against Xavier in the NIT semifinals in Madison Square Garden on March 23, 1999.
- Nine double-doubles this season. 15 double-digit rebounding games this season and 17 in his career.
- First player in the country this season and second player in the ACC since 2013 to post a stat line of 16 points, 11 rebounds, 5 steals and 4 blocks in a single game.

• Clemson Is No. 26 In This Week's NET Rankings — Clemson is ranked No. 26 in the nation in the latest NET rankings. Clemson is the third-highest ranked ACC team in the NET. Clemson is 5-5 in Quad 1 games and is tied for second among ACC teams with five Quad 1 wins (North Carolina, 6; Duke, 5). Clemson is No. 23 in RPI and has the No. 46 NET strength of schedule in the country. The Tigers' RPI strength of schedule is No. 13 (No. 302 last year). Clemson is ranked No. 14 in KPI, which also ranks the Tigers' SOS at No. 6.

PRONUNCIATIONS

Jake Heidbreder (HIDE-breeder); Ian Schieffelin (CHEF-lynn); Asa Thomas (ACE-uh); Bas Leyte (Boz LIGHT-uh); Daniel Nauseef (NAW-seef); Andrew Latiff (LUH-tiff); Brad Brownell (BROWN-nehl)

Ontario, Canada); ⁴ACC Tournament (Capital One Arena; Washington, D.C.)

TABLE OF CONTENTS

Broadcast Sheet	2
Roster	3
Head Coach Brad Brownell	4
Team Notes	5-11
Player Stats/Notes	12-19
Miscellaneous Stats	20
Superlatives	21
Stats	22-25
ACC's Most Improved - Schieff Is Cooking	26
Hall American	27
ACC Tournament Records	28-29

ATHLETIC COMMUNICATIONS

Address: 100 Perimeter Rd., Clemson, SC 29634 Basketball SID: Ben Winterrowd Email: winterr@clemson.edu Cell: 630-862-8828 Website: ClemsonTigers.com Twitter/Instagram:

Clemson Instagram Ht. Wt. Yr. Hometown GP/GS PPG RPG APG MPG G 6-3.5 180 1.0 0.9 Josh Beadle RSo. Columbia, S.C. 29/0 3.2 11.4 6-4.5 200 G Chase Hunter chasehun1er Atlanta, Ga. 31/31 12.6 2.4 2.9 32.6 Dillon Hunter G dillonnhunter 187 Atlanta, Ga. 1.6 2 6-3.5 So. 31/1 2.5 1.4 15.2 180 Floyds Knobs, Ind. G 3 Jake Heidbreder iakeheidbreder 6-5.5 REDSHIRT RJr. F 4 Ian Schieffelin ian4schieff 238 Loganville, Ga. 31/31 9.7 9.6 2.2 6-8 Jr. 27.0 5 Jack Clark jack5clark 6-10 207 Gr. Cheltenham, Pa 20/12 4.2 4.8 1.4 21.7 F 10 RJ Godfrev randallgodfreyjr 6-8 228 So. Suwanee, Ga. 31/0 5.9 3.3 0.8 154 G 11 Joseph Girard III 6-2 189 Gr. Glens Falls, N.Y. 31/31 15.7 32 2.9 32 6 jg3_ Alex Hemenway G 12 a1exhemenway 6-4 192 Gr. Newburgh, Ind. 5/0 5.2 0.6 1.4 15.6 a.latiff11 G 13 Andrew Latiff 6-5 184 Sr Clemson, S.C. 3/0 0.7 0.7 0.0 19 F 15 Asa Thomas _asathomas_ 6-7 185 Fr. Lake Forest, III. REDSHIRT G 20 Matt Kelly matt.kelly1 6-2 175 Jr. Charleston, S.C. 3/0 0.0 0.0 0.0 2.3 **Chauncey Wiggins** 6-10.5 210 F 21 chauncey.30 So. Grayson, Ga. 31/18 5.8 2.3 1.0 18.5 C 24 PI Hall pihall 24 6-10.5 238 Sr Spartanburg, S.C. 31/31 18.8 6.8 1.5 29 5 F 32 Daniel Nauseef dnauseef 6-7 210 Jr. Dayton, Ohio 3/0 0.0 1.0 0.0 2.4

Bergen op Zoom, Netherlands

20/0

0.8 0.8 0.3

6-10.5 225

basleyte

STATISTICAL OUTLOOK

F 33

Bas Leyte

4.5



JOSH BEADLE

RSO. • G • 6-3	.5 • 180 •	COLUN	IBIA, S.C.	/CARD	INAL NE	VMAN	
	MIN	PTS	REB	AST	FG%	3FG%	FT%
23-24	11.4	3.2	1.0	0.9	.473	.143	.667
Career	12.1	2.7	1.0	0.9	.419	.184	.659
Season Highs	: PTS (12), FG (4)	3FG (1),	FT (4),	REB (3),	AST (3),	STL (2)

best four made free throws » Averaged 16.9 points, 6.2 rebounds, 3.8 assists and 1.4 steals per game as a senior at

Career high 12 points at Florida State (1/20/24) on 4-for-6 shooting. Finished with career

Cardinal Newman. Eclipsed 1,000 career points.

» Won back-to-back SCISA Class 3A Championships and led team in scoring.

Three-time All-Region, All-State, All-Tournament and All-Star player.

» Chose Clemson over Wake Forest and VCU.

CHASE HUNTER

RSR. • G • 6-4.5 • 200 • ATLANTA, GA./WESTLAKE HS MIN PTS REB 3FG% FT% AST FG% 32.6 12.6 .425 .333 .870 Career 25.5 9.0 2.3 2.5 .412 .324 .805 Season Highs: PTS (20), REB (6), AST (7), FG (8), 3FG (4), FT (8), STL (2), BLK (1)

Eclipsed 1.000 career points vs. Louisville (1/30/24).

Career high with 26 points vs. The Citadel. Career-high 8 assists vs. Bellarmine (Nov. 18). Career-high 23 points (7-9 FG) in win at Boston College (Feb. 26). Tied career-high 7 reb. Scored then-career-high 21 points vs. Wake Forest (2/23/22). Totaled career-best 10 field goals.

Came to Clemson as a four-star prospect and No. 98 overall in 247Sports' Top 100.
Rated the No. 4 player in the state of Georgia and the No. 14 combo guard in the country.

First career start vs. Georgia Tech; Season-high 9 points (3-5 FG) vs. Yellow Jackets

Chose Clemson over Georgia, Virginia, Oklahoma and Michigan State

DILLON HUNTER

SO. • G • 6-3.5 • 187 • ATLANTA, GA./WESTLAKE HS

	MIN	PTS	REB	AST	FG%	3FG%	FT%
23-24	15.2	2.5	1.6	1.4	.395	.281	.444
Career	13.5	1.9	1.4	1.3	.353	.231	.515
Season Highs:	PTS (7),	FG (3),	3FG (1),	FT (2),	REB (4),	AST (5), STL	(2)

He is the younger brother of current Tiger Chase Hunter, was ranked No. 64 in the ESPN 100 and rated a four-star prospect. » Hunter chose Clemson over Baylor, Auburn, Florida State, Kentucky, Georgia and Georgia Tech.

» "He has excellent vision and a feel for the game, which makes him an outstanding passer and facilitator who complements our other freshmen very well."

JAKE HEIDBREDER (HIDE-BREEDER)

RJR. • F • 6-5.5 • 180 • FLOYDS KNOBS, IND./(FLOYDS KNOBS HS/AIR FORCE) MIN PTS REB AST FG% 3FG% FT% REDSHIRT 12.9 3.3 Career 33.3 1.8 .492.391 .838

2023 All-Mountain West Third Team, 303 points in 2022 was then-Air Force freshman record in Mountain West era (4th all time).

Averaged a team-leading 15.1 points per game last season at Air Force and was fourth in the Mountain West with 75 threes (seventh best in a season at Air Force). Shooting splits of .483/.399/.867 last season.

» Indiana Junior All-Star in high school and scored 1,228 points at Floyd Central H.S. Three-time First Team All-Hoosier Hills Conference: All-State Honorable Mention by AP

JR. • F • 6-8 • 238 • LOGANVILLE, GA./GRAYSON HS MIN

Season Highs:

IAN SCHIEFFELIN (CHEF-LIN)

3FG% FT% 2.2 1.7 23-24 27.0 97 9.6 579 .528 .767 5.5 .519 Career 19.6 6.1 .418.767Season Highs: PTS (20), REB (17), FG (8), 3FG (3), FT (6), AST (6), STL (5), BLK (4)

16 points, 11 rebounds vs. UNC (1/6); Added career highs in steals (5) and blocks (4). Career high 17 rebounds in win at Pittsburgh (7-10); Second career double-double vs. S. Care Career-high 20 points and 14 rebounds vs. The Citadel (Nov. 7); Career-best 9 off. rebounds.
Averaged 12.0 points, 12.0 rebounds and 3.0 blocks per game as a senior for a top-ranked program in Georgia (Grayson HS). Finished 10th in country and No. 1 among public schools. » Helped lead Grayson to a Region 8-AAAAAAA championship and 25-4 record as a soph.

Chose Clemson over Virginia Tech and Dayton.

23-24

JACK CLARK

GR. • F • 6-10 • 207 • CHELTENHAM, PA./(CHELTENHAM HS/NC STATE) MIN PTS REB AST FG% 3FG% FT% 217 4.2 4.8 375 295 .786 1.4 **Season Highs:** PTS (10), REB (10), AST (4), FG (4), 3FG (2), FT (4), STL (2), BLK (2)

Season-high eight points vs. Miami and NC State; season-high 10 rebounds at Syracuse Offseason transfer from ACC foe NC State.

Overcoming offseason hernia surgery.

Played last season for the Wolpack and his first three seasons at La Salle.

Averaged 9.0 points per game and 6.9 rebounds last season for NC State.

Has played 86 games in his career with 60 starts.

Redshirted the 2019-20 season due to injury.

RJ GODFREY Career

SO. • F • 6-8 • 228 • SUWANEE, GA./NORTH GWINNETT HS MIN PTS REB 3FG% FT% AST FG% 15.4 5.9 3.3 0.8 594 .333 .561 123 45 27 0.5 595 333 597 Season Highs: PTS (19), REB (10), FG (8), 3FG (1), FT (4), AST (2), STL (2), BLK (4)

Career high 19 points vs. Queens (12/22). Career-best eight made field goals. Rated as a three-star prospects by 247Sports (#130) and Rivals (#135).

» Godfrey averaged 16.0 points, 9.0 rebounds, 4.0 assists and 3.0 blocks per game last season. He is the rated the No. 5 player in the state of Georgia.

» His father, Randall Godfrey, is an 11-year NFL veteran who played linebacker for the Dallas Cowboys, Tennessee Titans, Seattle Seahawks, San Diego Chargers and the Washington Commanders. » Godfrey chose Clemson over Ole Miss, Texas Tech, Georgia Tech, Utah and Georgia.

GR. • G • 6-2 • 189 • GLENS FALLS, N.Y./(GLENS FALLS/SYRACUSE) MIN PTS REB **AST** FG% 3FG% 23-24 32.6 15.7 3.2 2.9 .437 .425 .956 Career 32.5 13.7 389 .886 Season Highs: PTS (26), REB (9), FG (9), 3FG (6), FT (8), AST (6), STL (2), BLK (2)

s Season-high 26 points in win vs. Boston College (8-16 FG, 5-11 3FG, 5-6 FT) 390 career 3-pointers is third all-time in the ACC 17 points and five assists in Asheville Championship title game against Davidson. Scored 1,652 points in four seasons at Syracuse with 360 rebounds, 445 assists and 165

iteals. Played in 125 games for the Orange, including 123 starts. The top returning scorer in the ACC during league play from last year (17.8 points per

ALEX HEMENWAY GR. • G • 6-4 • 192 • NEWBURGH.IND./CASTLE HS

3FG% FT% MIN PTS REB AST FG% 23-24 .421 .500 15.6 5.2 0.6 Career 16.5 5.3 1.3 0.6 446 429 .761 Season Highs: PTS (9), FG (3), 3FG (3), REB (2), AST (3), BLK (1), STL (1)

As it stands, he ranks tied for fifth all-time in 3-point percentage in school history (42.9%). 15 points and career-high 3 assists in win over Penn State (Nov. 29). Finished 5-for-5 from the field and 3-for-3 from three against Loyolya Maryland (Nov. 21).

Career-high 18 points (7-9 FG, 4-6 3FG) in 81-70 win over USC Upstate (Nov. 15).

Chose Clemson over Nebraska, Creighton, DePaul and Belmont

» Father, Todd, played high school soccer in Indiana with Head Coach Brad Brownell.

ASA THOMAS (ACE-UH)

FR. • F • 6-7 • 185 • LAKE FOREST, ILL./LAKE FOREST HS AST 3FG% MIN PTS **REB** FG% 23-24 REDSHIRT Career **Season Highs:**

Rated a three-star prospect, according to 247Sports and Rivals. Ranked as the eighth-best player in the 2023 class from the state of Illinois

Scored 1,130 career points at Lake Forest High School, averaging over 17.0 points per

Led the Illinois Wolves (AAU) on the UAA circuit, averaging 15.1 points per game. He was recognized by Synergy Sports as the most offensively efficient player on the UAA 17U circuit. Chose Clemson over Illinois, Iowa, Wisconsin, Virginia Tech, Marquette and DePaul.

CHAUNCEY WIGGINS

SO. • F • 6-10.5 • 210 • GRAYSON, GA./GRAYSON HS 3FG% MIN PTS REB AST FG% FT% 18.5 .338 .714 5.8 2.3 1.0 42 17 0.7 448 357 .708 Career 14.1 Season Highs: PTS (19), REB (7), FG (8), 3FG (4), FT (2), AST (4), BLK (3), STL (1)

Career-high 19 points vs. Memphis (12/16).

Rated a three-star prospect, according to 247Sports and Rivals.

Wiggins averaged 12.1 points, 6.6 rebounds, 2.3 assists, 1.2 steals and 1.8 blocks per game last season for Grayson. He was high school teammates with current Tiger lan Schief-felin (Loganville, Ga./Grayson). Wiggins is ranked as the fourth-best player in the 2022 class from the state of Georgia and is a Top 150 player according to 247Sports.

» Wiggins chose Clemson over NC State, Georgia, South Florida and Maryland

PJ HALL

SR. • C • 6-10.5 • 238 • SPARTANBURG, S.C./DORMAN HS

	MIN	PTS	REB	AST	FG%	3FG%	FT%
23-24	29.5	18.8	6.8	1.5	.490	.318	.788
Career	24.0	14.1	5.3	1.1	.504	.327	.784
Season High	s: PTS (31)	, REB (17),	FG (11),	3FG (3),	FT (8), AST	(4), STL (3),	BLK (4)

Career highs in points (31) and rebounds (17) vs. Georgia Tech (1/16). Tournament MVP at 2023 Asheville Championship.

10th on Clemson scoring list (1,625 points).
 Third Team All-ACC in 2022-23.

2020 No. 1 prospect in the state of South Carolina; ESPN ranked Hall No. 48 in its Top 100. Highest rated prospect of the Brownell Era and fourth all-time at Clemson (247Sports). Chose Clemson over Virginia Tech, Florida, Tennessee, Georgia Tech and South Carolina.

Offseason graduate transfer from Southern Conference member UNC Greensboro.

Will serve as primary backup to starting center PJ Hall.

Played in all 32 games last season and made 30 starts. Averaged 7.6 points and 3.4 rebounds per game last year for UNCG.

» Had 13 double-figure scoring games, and scored a season high 16 points against Chattanooga on Feb. 18, 2023. Recorded season-high 10 rebounds against Marshall on Dec. 13, 2022

BAS LEYTE (BOZ, LIGHT-uh) GR. • F • 6-10.5 • 225 • BERGEN OP ZOOM, NETHERLANDS/(NEW HAMPTON HS/

UNCG) MIN PTS REB **AST** FG% 3FG% 23-24 45 0.8 0.8 0.3 545 333 400 14.7 503 Career 4.6 3.0 0.6 .667 .192 Season Highs: PTS (3), FG (1), REB (3), AST (2), BLK (1), STL (1)



ANDREW LATIFF SR. • G • 6-5 • 184

CLEMSON, S.C. DANIEL HS » First career points vs. Queens (12/22/23). » Promoted undergraduate manager

Team captain and two-year starter in high school



MATT KELLY JR. • G • 6-2 • 175

CHARLESTON, S.C. PORTER-GAUD HS » First career points on a layup at North Carolina (Feb. 11, 2023).

» Second year in the program.



DANIEL NAUSEEF JR. • F • 6-7 • 210 DAYTON, OHIO

CHAMINADE IL II IENNE CATHOLIC » First career points vs. Richmond (Dec. 17, 2022). » Promoted undergraduate manager

No	Name	Pos	Hgt	Wgt	Year	Hometown	Previous School	Pronunciation/Notes
0	Josh Beadle	G	6-3.5	180	RSo.	Columbia, S.C.	Cardinal Newman HS	
1	Chase Hunter	G	6-4.5	200	RSr.	Atlanta, Ga.	Westlake HS	
2	Dillon Hunter	G	6-3.5	187	So.	Atlanta, Ga.	Westlake HS	
3	Jake Heidbreder	G	6-5.5	180	Jr.	Floyds Knobs, Ind.	Floyd Knobs HS/Air Force	HIDE-breeder
4	Ian Schieffelin	F	6-8	238	Jr.	Loganville, Ga.	Grayson HS	CHEF-lynn
5	Jack Clark	F	6-10	207	Gr.	Cheltenham, Pa.	Cheltenham/NC State	
10	RJ Godfrey	F	6-8	228	So.	Suwanee, Ga.	North Gwinnett HS	
11	Joseph Girard III	G	6-2	189	Gr.	Glens Falls, N.Y.	Glens Falls HS/Syracuse	
12	Alex Hemenway	G	6-4	192	Gr.	Newburgh, Ind.	Castle HS	
13	Andrew Latiff	G	6-5	184	Sr.	Clemson, S.C.	Daniel HS	LUH-tiff
15	Asa Thomas	F	6-7	185	Fr.	Lake Forest, III.	Lake Forest HS	ACE-uh
20	Matt Kelly	G	6-2	175	Jr.	Charleston, S.C.	Porter-Gaud HS	
21	Chauncey Wiggins	F	6-10.5	210	So.	Grayson, Ga.	Grayson HS	
24	PJ Hall	F	6-10.5	238	Sr.	Spartanburg, S.C.	Dorman HS	
32	Daniel Nauseef	F	6-7	210	Jr.	Dayton, Ohio	Chaminade Julienne Catholic	NAW-seef
33	Bas Leyte	F	6-10.5	225	Gr.	Bergen op Zoom, Netherlands	New Hampton HS/UNCG	BOZ, LIGHT-uh

Head Coach: Brad Brownell Associate Head Coach: Billy Donlon Assistant Coaches: Sean Dixon and Dick Bender Director of Basketball Operations: Andy Assaley Director of Strength & Conditioning: Preston Greene Special Assistant to the Head Coach: Jeff Reynolds **Director of Recruiting: Lucas McKay Director of Player Development:** Terrell McIntyre Sports Medicine: Brad Crowe

Video Coordinator: Aaron Stevens

Nutritionist: Michelle Sweeney Graduate Manager: Joel Dance and AJ Morris

Undergraduate Managers: Tyler Pepicelli, Conner Pederson, Luke Ferrell, Sebastian Miller, Luke Ciprich, Hayden Johnson, Robert Liollio, Cameron White, Jameson Browne, Ryan Gormley, Farrakhan Jones-James, Will Buchert, Carter Berry



#0 JOSH BEADLE G • 6-3.5 • 180 • RFr. Columbia, S.C.



#1 CHASE HUNTER Atlanta, Ga.



G • 6-4.5 • 200 • RSr. G • 6-3.5 • 187 • So. Atlanta, Ga.



#2 DILLON HUNTER **#3 JAKE HEIDBREDER** G • 6-5.5 • 180 • Jr. Floyds Knobs, Ind.



#4 IAN SCHIEFFELIN F • 6-8 • 238 • Jr. Loganville, Ga.



#5 JACK CLARK F • 6-10 • 207 • Gr. Cheltenham, Pa.



#10 RJ GODFREY F • 6-8 • 228 • So. Suwanee, Ga.



#11 JOSEPH GIRARD III G • 6-2 • 189 • Gr. Glens Falls, N.Y.



#12 ALEX HEMENWAY G • 6-4 • 192 • Gr. Newburgh, Ind.



#13 ANDREW LATIFF G • 6-5 • 184 • Sr. Clemson, S.C



#15 ASA THOMAS F • 6-7 • 185 • Fr. Lake Forest, III.



#20 MATT KELLY G • 6-2 • 175 • Jr. Charleston, S.C.



#21 CHAUNCEY WIGGINS F • 6-10.5 • 210 • So. C • 6-10.5 • 238 • Sr. Grayson, Ga.



#24 PJ HALL Spartanburg, S.C.



#32 DANIEL NAUSEEF F • 6-7 • 210 • Jr. Dayton, Ohio



#33 BAS LEYTE F • 6-10.5 • 225 • Gr.



BRAD BROWNELL Head Coach 14th Season



BILLY DONLON Associate Head Coach 2nd Season



SEAN DIXON **Assistant Coach** 2nd Season



DICK BENDER Assistant Coach 12th Season*



2nd Season



Recruiting 12th Season*



Strength and Conditioning Player Development 3rd Season*



TERRELL MCINTYRE 7th Season



BRAD CROWE Sports Medicine 8th Season



AARON STEVENS Video Coordinator 2nd Season



MICHELLE SWEENEY Nutrition 3rd Season



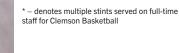
Graduate Manager 2nd Season



Graduate Manager 1st Season



BEN WINTERROWD Communications 7th Season



HEAD COACH BRAD BROWNELL



(Clicking on Coach Brownell's headshot will take you to his online bio)

CAREER RECORDS

Overall Record: 429-272

Conference Games (regular season career): 229-167

Non-Conference Games (at Clemson): 127-48

ACC Tournament: 7-12

NCAA Tournament (career): 3-6

Overtime Games (at Clemson): 14-8

NIT (career): 4-4

CAREER RECORDS (ACC PLAY)

Overall Record (Regular Season): 128-126 Overall Record (inc. postseason): 135-137

ACC Tournament: 6-11

VFΔR

ALL-TIME WINNINGEST COACHES

1.	Brad Brownell (2010-present)	262-187
2.	Cliff Ellis (1985-94)	177-128
3.	Bill Foster (1975-84)	156-106
4.	Oliver Purnell (2003-10)	138-88
5.	Joe Davis (1932-40)	101-86

SCHOOL

CAREER COACHING RECORDS

Season Victories: 25 Cliff Ellis, 1986-87 Oliver Purnell, 2006-07 Brad Brownell, 2017-18

Home Victories

174, Brad Brownell (174-57), 2010-23

ACC Season Victories

14. Brad Brownell, 2022-23

ACC Home Victories

9, Brad Brownell, 2022-23

ACC Regular Season Career Victories

128, Brad Brownell (128-126), 2010-23

Overall Wins vs. ACC Teams

135, Brad Brownell (135-138), 2010-23

Overall Winning Percentage

CONF.

vs. ACC Teams: .495, Brad Brownell (135-138),

POSTSEASON

2010-23

Overall ACC Home Winning Percentage .680, Brad Brownell (87-41), 2010-23

ABOUT BRAD BROWNELL

Born November 15, 1968 Hometown Evansville, Indiana High School Harrison High School Degree DePauw University (1991); history Master's University of Indianapolis (1994); history

FAMILY

Wife Paula Daughter Abby **Daughter** Kate

COACHING EXPERIENCE

Years	School, Position
1991-92	Evansville, graduate assistant
1992-94	Indianapolis; assistant coach
1994-2002	UNC Wilmington, assistant coach
2002-06	UNC Wilmington, head coach
2006-10	Wright State, head coach
2010-pres.	Clemson, head coach

PLAYING EXPERIENCE

Years 1988-91

DePauw University

(Ranks seventh in school history in career assists - 332; 15th in steals - 102; 17th in free throw percentage - .782)

1989-90 Season

.899 free throw percentage; 132 assists, 47 steals (all top 10 single season; 2nd in FT, 10th in AST, 9th in STL)

COACHING HONORS

2003	Colonial Athletic Association Coach of the Year
2006	Colonial Athletic Association Coach of the Year
2008	Horizon League Coach of the Year
2018	Sports Illustrated College Basketball Coach of the Year

COACHING TREE

Aaron Stevens (Video coordinator at Clemson) NBA DRAFT PICKS UNDER BROWNELL

Richie Riley (Head coach at South Alabama) Tanner Smith (Assistant coach at Appalachian State)

2014	KJ McDaniels, 32nd to Philadelphia
2017	Jaron Blossomgame, 59th to San Antonio
2023	Hunter Tyson, 37th to Denver

BROWNELL'S YEAR-BY-YEAR HEAD COACHING RECORD

OVERALL

			.1 01	COINT.	1 0010LA00II
2002-03	UNC Wilmington	24-7	.744	15-3	NCAA, 1st round
2003-04	UNC Wilmington	15-15	.500	9-9	
2004-05	UNC Wilmington	19-10	.655	13-5	
2005-06	UNC Wilmington	25-8	.758	15-3	NCAA, 1st round
2006-07	Wright State	23-10	.697	13-3	NCAA, 1st round
2007-08	Wright State	21-10	.677	12-6	
2008-09	Wright State	20-13	.606	12-6	
2009-10	Wright State	20-12	.625	12-6	
2010-11	Clemson	22-12	.647	9-7	NCAA, 2nd round
2011-12	Clemson	16-15	.516	8-8	
2012-13	Clemson	13-18	.419	5-13	
2013-14	Clemson	23-13	.639	10-8	NIT, Semifinals
2014-15	Clemson	16-15	.516	8-10	
2015-16	Clemson	17-14	.548	10-8	
2016-17	Clemson	17-16	.515	6-12	NIT, 1st Round
2017-18	Clemson	25-10	.714	11-7	NCAA, Sweet 16
2018-19	Clemson	20-14	.588	9-9	NIT, 2nd Round
2019-20	Clemson	16-15	.516	9-11	No Postseason Due to COVID-19
2020-21	Clemson	16-8	.667	10-6	NCAA, 1st Round
2021-22	Clemson	17-16	.515	8-12	
2022-23	Clemson	23-11	.676	14-6	NIT, 1st Round
2023-24	Clemson	21-10	.677	11-9	

PCT

TOTALS	429-272	.612	229-167
at Clemson	262-187	.584	128-126
at Wright State	84-45	.651	49-21
at UNC Wilmington	83-40	.675	52-20

NOTE: Conference record is regular season only.

CLEMSON**GRIT**

Program Definition: Passion and perseverance toward a long-term goal

Culture of Commitment: Integrity, Work Ethic, Sacrifice

» Instituted in 2016-17, the program embodies a workman-like culture and blue collar work ethic.

"Grit, passion and perseverance toward a long-term goal and that can be applied to many things. It's not just about a season. It might be a college career. It might be a professional career. It might be graduating from college. It can pertain to just about anything. You need to have tremendous passion for something in your life if you want to be successful." - Head Coach Brad Brownell

SERIES HISTORY VS. BOSTON COLLEGE

- Clemson and Boston College will meet for the 31st time in program history. Clemson leads 21-9 and the Tigers are 13-5 against the Eagles under Head Coach Brad Brownell.
- . The Tigers are 5-0 against the Eagles at neutral sites, including a March 8, 2018 win in Brooklyn in the ACC Tournament. The Tigers won 90-82.
- Both teams have met twice before that in the ACC Tournament. A 70-47 win in 2011 in Greensboro and a 82-48 win in 2008 in

CLEMSON RANKS SIXTH IN ACC IN WINS OVER LAST 6+ SEASONS

- Head Coach Brad Brownell has led the Tigers to the sixth-most overall wins amongst ACC teams since 2017-18.
- . The Tigers have won 72 games in the league, which ranks fifth in that same time frame.

MOST WINS SINCE 2017-18 (AS OF 3/9/24; ORDERED BY ACC WINS)

Rk	Team	2023-24	ACC	Overall	ACC
1.	Virginia	22-9	13-7	174-51	101-32
2.	Duke	24-7	15-5	182-54	96-38
3.	North Carolina	25-6	17-3	161-77	86-46
4.	Florida State	16-15	10-10	138-84	76-55
5.	Clemson	21-10	11-9	138-84	72-60
6.	Syracuse	20-11	11-9	132-94	67-65
7.	Virginia Tech	18-13	10-10	139-85	67-62
8.	NC State	17-14	9-11	130-92	64-69
9.	Miami	15-16	6-14	131-97	62-73
10.	Louisville	8-23	3-17	104-112	53-76
11.	Notre Dame	12-19	7-13	113-112	53-81
12.	Georgia Tech	14-17	7-13	102-115	51-81
13.	Wake Forest	19-12	11-9	104-110	51-83
14.	Pittsburgh	21-10	12-8	104-116	47-86
15.	Boston College	17-14	8-12	95-119	44-85

CLEMSON IS NO. 26 IN THIS WEEK'S NET RANKINGS

- Clemson is ranked No. 26 in the nation in the latest NET rankings. Clemson is the third-highest ranked ACC team in the NET.
- Clemson is 5-5 in Quad 1 games and is tied for second among ACC teams with five Quad 1 wins (North Carolina, 6; Duke, 5).
- · Clemson is No. 23 in RPI and has the No. 46 NET strength of schedule in the country.
- The Tigers' RPI strength of schedule is No. 13 (No. 302 last year).
- Clemson is ranked No. 14 in KPI, which also ranks the Tigers' SOS at No. 6

CLEMSON'S MOST SUCCESSFUL BACK-TO-BACK SEASONS IN THE ACC

- Clemson finished 11-9 in the ACC this season, tied for fifth in the league. The Tigers finished 14-6 in 2022-23 and have now gone 25-15 over the last two seasons.
- The .625 winning percentage is the highest in program history over the course of back-to-back seasons in the ACC dating back to 1953-54

CLEMSON'S MOST SUCCESSFUL TWO-YEAR RUNS IN ACC

Years	ACC Record	Pct.	Total Record	Pct.
2023-24	11-9	.550	25-15	.625
2022-23	14-6	.700		
1989-90	10-4	.714	17-11	.607
1988-89	7-7	.500		
1966-67	9-5	.643	17-11	.607
1965-66	8-6	.571		
2008-09	9-7	.562	19-13	.594
2007-08	10-6	.625		

CLEMSON IN THE ACC TOURNAMENT

- Clemson is 23-69 in the ACC Tournament over the years with two appearances in the championship game. Those appearances took place in 1962 and 2008.
- In 2008, the Tigers reach the Championship game in Charlotte with wins over Boston College by 34 points and Duke. The Blue Devils were ranked seventh in the nation, but the Tigers came away with a 78-74 victory behind 18 points from Trevor Booker. The win broke a 22-game losing streak for Clemson against Duke. Clemson lost the championship game the next day to North Carolina, 86-81.
- Clemson reached the ACC Championship game in 1962 in Raleigh. The Tigers were the sixth seed, but upset No. 3 seed and home standing NC State in the first round, 67-46, in one of the great upsets in Clemson history. The Tigers then beat No. 2 seed and eighth-ranked (AP) Duke in the semifinals, 77-72 behind 34 points by Jim Brennan. Wake Forest and point guard Billy Packer downed Clemson in the finals 77-66.
- One of the most exciting Clemson victories in the ACC Tournament took place in Greensboro in 1996. The Tigers defeated North Carolina 75-73 on a dunk by Greg Buckner with just 0.6 seconds left. Terrell McIntyre, who is now on the Clemson staff, was the starting point guard in that game. Freshman forward Harold Jamison, who had just 29 assists all season, made the pass that led to Buckner's dunk. It is still the only time Clemson has defeated North Carolina in the ACC Tournament.
- BY SFFD: Clemson has the following records: 1-1 as #1: 0-1 as #2: 6-6 as #3, 4-7 as #4, 1-6 as #5: 4-10 as #6, 1-14 as #7: 2-13 as #8; 2-8 as #9, 1-1 as #10, 0-1 as #11 and 1-1 as #12.
- BY CITY IN THE ACC TOURNAMENT: Clemson is 3-13 in Raleigh, 5-13 in Charlotte, 9-28 in Greensboro, 1-6 in Atlanta, 1-3 in Landover, 1-2 in Washington, D.C., 0-1 in Tampa and 3-3 in Brooklyn
- BY OPPONENT: Clemson is 3-0 vs. Boston College, 4-7 vs. Duke, 2-6 vs. Florida State, 1-4 vs. Georgia Tech, 2-9 vs. Maryland, 1-2 vs. Miami, 1-15 vs. North Carolina, 5-7 vs. NC State, 0-2 vs. South Carolina, 1-8 vs. Virginia, 0-2 vs. Virginia Tech and 3-7 vs.

CLEMSON'S SIX WINS IN FEBRUARY ARE MOST SINCE 1990

- Clemson finished the month of February with a 6-2 record, the most wins in the month since the Tigers went 8-0 in 1990.
- The Tigers have won six or more games in the month of February just eight times since joining the ACC in 1953-54.
- The six wins are tied for the fourth-most in program history in the month of February, but the .750 win percentage is tied for third-

CLEMSON'S MOST WINS IN FERRUARY (ACC FRA)

Year	February Record	Pct.	Final Record	Pct.
1990	8-0	1.000	24-8	.750
1967	7-1	.875	17-8	.680
1966	7-3	.700	15-10	.600
2024	6-2	.750		
1987	6-2	.750	25-6	.806
1977	6-2	.750	22-6	.786
1980	6-3	.667	23-9	.719

CLEMSON PRODUCED RECORD ROAD SUCCESS

- Clemson defeated Georgia Tech in Atlanta by an 81-57 score on Feb. 21, the Tigers fifth ACC road win of the season. The 24-point margin was the largest for the Clemson program in Atlanta.
- The five ACC road wins this year have tied the school record for a season. The Tigers were 5-2 on the road in the ACC in 1986-87, Horace Grant's senior year, and had five league road wins last year when Clemson was 5-5.
- Clemson won three consecutive ACC road games with wins at North Carolina, Syracuse and Georgia Tech. It is just the fifth time in school history Clemson has won three consecutive ACC road games. Clemson also accomplished the feat last year, in 1996-97, 1986-87 and 1976-77. This is just the second time Clemson has won its first three ACC road games in the month of February. Clemson won its first five ACC road games in 1986-87, including three to start February.
- Clemson has five Quad 1 wins this year and all but one are away from home. Those Quad 1 victories are at home against Boise State. at North Carolina, at Alabama, at Pittsburgh and against TCU in a neutral game in Toronto, Canada.
- Clemson has nine wins away from home this year, six on the opponent's home court and three at neutral sites. This is already the most wins away from home in a season since 2017-18. That year Clemson was 10-9 away from home. That includes postseason play.
- The Clemson record for wins away from home in any season is 11, set in 1996-97 when the Tigers were 6-4 away and 5-3 at neutral sites. That includes two NCAA Tournament victories.

CLEMSON ROAD WINS OVER TOP 10 NET TEAMS

- Clemson owns two wins over Top 10 NET programs this season.
- An 85-77 win at No. 8 Alabama and an 80-76 win at No. 7 North

QUICK FACTS - CLEMSON

Nickname	Tigers
Location	Clemson, S.C. 29633
Colors	Tiger Orange and Regalia
Founded	1889
Enrollment	27,341
President Dr. James P. Cler	ments (Maryland-Baltimore County '86)
Director of Athletics	Graham Neff (Georgia Tech '06)
Conference	Atlantic Coast Conference
Facility (Capacity)	Littlejohn Coliseum (9,000)
Year Opened	1968 (Renovated 2015-16)
Record at Facility	597-211
Record Crowd	13,863 (Jan. 9, 1980 vs. Duke)
Head Coach	Brad Brownell (DePauw '91)
Years as full-time co	ollege coach (inc. GA) 33
Winning seasons (H	C & Asst. & GA) 27
Record as a head co	pach 429-272
Record at Clemson 262-18	
First Year of Basketball	1911-12
Seasons of Basketball	112
Overall Record	1422-1367-1

Carolina.

CLEMSON LOVES PLAYING ON VALENTINE'S DAY

- Clemson hosted Miami (Fla.) on Valentine's Day. Historically Feb. 14 has been a very good day for Clemson basketball.
- With the 77-60 victory, Clemson has an overall record of 26-21 on Valentine's Day and the 26 wins are the most on any day on the calendar. It is two more than the 24 wins on December 29 and Feb. 15.
- Clemson has won six in a row one Valentine's Day with the last loss coming at Wake Forest by a 67-65 score in 2007. So Head Coach Brad Brownell is 5-0 in his Clemson career on Valentine's Day.
- The 26 total wins on Valentine's Day includes a 19-4 record at home. That is five more home wins than any other date on the calendar. Clemson has won seven in a row at home on Valentine's Day with the last home loss coming 28 years ago, a 53-48 loss at Littlejohn to North Carolina in 1996. That is Clemson's only home loss on Valentine's Day since 1979.

CLEMSON WINS AT SYRACUSE IN JOSEPH GIRARD III'S RETURN

- · Clemson won its second road game of the week on Feb. 10 when it defeated Syracuse 77-68.
- Joseph Girard III continued his strong week with a game-high 18-points in his return to the JMA Wireless Dome.
- · Girard also secured his 2,000th career point in the process, hitting it on the head with his final free throw of the game to help seal the Tiger victory.
- · It marked just the fourth time in program history that Clemson had won consecutive road ACC contests within a week of each other

CLEMSON'S ACC WINS ROAD WINS WITHIN ONE WEEK OF EACH OTHER

Date	Opponent	AP (CU/Opp)	Final Score				
2-10-24	Syracuse		77-68				
2-6-24	North Carolina	NR/3	80-76				
1-7-23	Pittsburgh		75-74				
1-4-23	Virginia Tech		68-65				
2-14-87	Virginia	12/NR	94-90 (OT)				
2-11-87	NC State	12/NR	78-75				
1-21-76	Maryland	NR/2	82-77				
1-17-76	Wake Forest	NR/5	86-81				

CLEMSON BASKETBALL WINS FOR SECOND TIME EVER IN **CHAPEL HILL**

- Clemson never trailed in an 80-76 win over No. 3 North Carolina on Feb. 6, 2024.
- The win was the program's second-ever win on the road against the Tar Heels and also the highest ranked opponent Clemson has beaten on the opponents home court since Jan. 21, 1976. An 82-77 win at No. 2 Maryland.
- The win was Clemson's first over a Top 3 team since Jan. 14, 2020 when Clemson defeated No. 3 Duke in Clemson 79-72.
- · The Tigers were led by PJ Hall who finished with 25 points, nine rebounds and three assists. Hall finished with four 3-pointers. Joseph Girard III totaled 21 points and connecting on five 3-pointers. He added six boards and three assists.
- Ian Schieffelin totaled his sixth double-double of the season and seventh of his career with a 14-point, 11-rebound performance. The ACC's Most Improved Player candidate finished 5-of-7 from the field. Chase Hunter added a team-high five assists to go with seven points
- · Clemson jumped out to a 17-4 advantage in the opening stanza

5

and pushed the lead to a game-high 16 points near the end of the first half at 41-25. Leading by nine at the break, Clemson held North Carolina at bay for most of the night, but the Tar Heels made a run.

- With 8:57 remaining in the game, the Tar Heels engineered a 16-7 run to tie the game at 70-70 with a little over four minutes left.
- Clemson responded with a 7-0 run themselves to seemingly put the game out of reach. A last-second three by RJ Davis close the seven-point deficit to just four and Clemson prevailed 80-76.
- The Tigers finished with 14 assists and just five turnovers in the game.
- The Tigers' first-ever win in Chapel Hill came on January 11, 2020 in a 79-76 overtime victory.
- $\bullet\,$ The victory snapped a 37-game losing streak against ranked UNC teams in Chapel Hill.
- The win was just Clemson's second in program history on the road against a Top 3 opponent in the AP Poll. The last time was an 82-77 win at Maryland on Jan. 21, 1976.

CLEMSON'S WINS OVER TOP 3 TEAMS IN AP POLL

Date	Opponent	AP	Final Score
2-6-24	at North Carolina	3	80-76
1-14-20	Duke	3	79-72
2-18-01	North Carolina	1	75-65
11-15-96	vs. Kentucky	3	79-71 (OT)
2-17-94	North Carolina	2	77-69
2-1-89	North Carolina	3	85-82
1-9-80	Duke	1	87-82 (OT)
1-27-79	North Carolina	2	66-61
1-21-76	at Maryland	2	82-77
1-22-75	Maryland	3	83-82

CLEMSON COMMITTED JUST FIVE TURNOVERS AT UNC

- Clemson committed just five turnovers against North Carolina in the Tigers' 80-76 win on Feb. 6.
- The five turnovers are tied for the third-fewest by an opponent in Smith Center history.
- Virginia committed four on 2-25-23 and Wisconsin had four on 11-30-11.
- Clemson was the fourth team in Smith Center history to commit just five in a game.

CLEMSON CLAIMS DOUBLE-DIGIT WIN AT FLORIDA STATE

- Clemson won just the 10th game in 36 tries all-time at Florida State on Jan. 20.
- The Tigers topped the Seminoles 78-67 for an 11-point victory margin in the Donald L. Tucker Center.
- It marked the first double-digit road win at Florida State since a 78-49 thrashing on Feb. 15, 1998.
- Both games are the only two double-digit wins on the road in Tallahassee in program history.
- The Tigers have now won 6-of-the-last-8 games against the Seminoles in the all-time series dating back to 2020.

GAMES IN WHICH TWO PLAYERS GARNER 20-POINT, 15-REBOUND PEFORMANCES

- PJ Hall and Ian Schieffelin did something that hasn't been done at Clemson since at least the 1996-97 season.
- Hall posted 31 points and 17 rebounds, while Schieffelin added 20 points and 15 rebounds in a loss to Georgia Tech.
- It marked the first time a pair of teammates for Clemson have garnered at least 20 points and 15 rebounds in a game and just the third time in Division I that it has occurred since the 1996-97 season, per Stats Perform.

GAMES TWO TEAMMATES HAVE HAD 20-POINT, 15-REBOUND PERFORMANCES (DIVISION L SINCE 1996-97)

	(DIVIDION I DING	L 1330-31)		
Date	Player, Team	Opponent	Pts.	Reb.
1-16-24	PJ Hall, Clemson	Georgia Tech	31	17
	Ian Schieffelin, Clemson		20	15
12-19-09	Damion Jones, Texas	North Carolina	25	15
	Dexter Pittman, Texas		23	15
3-20-05	Sean May, UNC	Iowa State	24	17
	Marvin Williams, UNC		20	15

TIGERS SET RECORD FOR HAVING MORE ASSISTS THAN TURNOVERS

- Clemson's streak of 19 consecutive games with more assists
 than turnovers is the longest for a Clemson in history and ended in
 game #20 against Louisville (13/13). The previous best for a Tiger
 team was the 1982-83 season when then Head Coach Bill Foster's
 Tigers had a streak of 13 consecutive games. That streak took place
 from the Jan. 24, 1983 Georgia Tech game through the March 5,
 1983 Illinois-Chicago game.
- There has been just one other streak of seven games over the last 40 years and that came in 1983-84 when Clemson had a sevengame streak. The Tigers led the nation in assists per game that year with 20.39.

 Clemson has 312 assists and 210 turnovers so far this season for a 1.49 ratio. That is ahead of the Clemson single season record of 1.48 set during the 1980-81 season. Clemson is averaging 15.6 assists per game, the most on a per game basis since the 1989-90 Clemson team averaged 17.2 per contest.

GAMES CLEMSON HAS POSTED TWO 25+ POINT SCORERS

- Clemson's PJ Hall (26) and Joseph Girard III (26) each posted over 25 points in the Tigers' 89-78 win over Boston College (1/13).
- It was the first time since Jan. 28, 2023 that two players for Clemson have had 25 or more points in a game. Hunter Tyson (27) and Chase Hunter (26).
- Since 1996-97 it has only happened three times in program history, per Stats Peform.

GAMES CLEMSON HAS HAD TWO 25+ POINT SCORERS (SINCE 1996-97)

Date	Opponent	Player	Points
1-13-24	Boston College	PJ Hall	26
		Joseph Girard III	26
1-28-23	at Florida State	Hunter Tyson	27
		Chase Hunter	26
2-13-02	Wake Forest	Edward Scott	30
		Tony Stockman	30

GAMES A PLAYER HAS POSTED AT LEAST 15 POINTS, 10 REBOUNDS, 4 STEALS AND BLOCKS IN A GAME

- Clemson's Ian Schieffelin is the first Tiger to post a stat line of at least 15 points, 10 rebounds, four steals and four blocks in a single game dating back to the 1996-97 season.
- Furthermore, he is just the 10th player in the ACC to do so in that same time span, per Stats Perform.
- The last Tiger player that had at least 16 points, 11 rebounds, four steals and four blocks in a game was Sharone Wright who had 21 points, 13 rebounds, four steals and six blocks on 12-30-92 against Mercer.

GAMES A PLAYER HAS TOTALED AT LEAST 15 POINTS, 10 REBOUNDS, 4 STEALS AND 4 BLOCKS IN A GAME (SINCE 1996-97, ACC PLAYERS)

11-19-17 Ben Lammers, GT Boston College 19 3-17-17 Jayson Tatum, Duke Troy 18 2-3-15 Rakeem Christmas, SU Virginia Tech 15 12-21-13 J.P. Tokoto, UNC Davidson 22 11-14-10 Chris Singleton, FSU UNCG 22 12-6-08 Alade Aminu, GT Vanderbilt 16 2-4-06 Shelden Williams, Duke FSU 27	Reb Sti i	BIK
3-17-17 Jayson Tatum, Duke Troy 18 2-3-15 Rakeem Christmas, SU Virginia Tech 15 12-21-13 J.P. Tokoto, UNC Davidson 22 11-14-10 Chris Singleton, FSU UNCG 22 12-6-08 Alade Aminu, GT Vanderbilt 16 2-4-06 Shelden Williams, Duke FSU 27	11 5	4
2-3-15 Rakeem Christmas, SU Virginia Tech 15 12-21-13 J.P. Tokoto, UNC Davidson 22 11-14-10 Chris Singleton, FSU UNCG 22 12-6-08 Alade Aminu, GT Vanderbilt 16 2-4-06 Shelden Williams, Duke FSU 27	13 4	8
12-21-13 J.P. Tokoto, UNC Davidson 22 11-14-10 Chris Singleton, FSU UNCG 22 12-6-08 Alade Aminu, GT Vanderbilt 16 2-4-06 Shelden Williams, Duke FSU 27	12 4	4
11-14-10 Chris Singleton, FSU UNCG 22 1 12-6-08 Alade Aminu, GT Vanderbilt 16 2 2-4-06 Shelden Williams, Duke FSU 27 1	12 4	5
12-6-08 Alade Aminu, GT Vanderbilt 16 1 2-4-06 Shelden Williams, Duke FSU 27 1	11 5	4
2-4-06 Shelden Williams, Duke FSU 27	11 10	4
	11 4	4
11-22-02 Travis Watson, UVA LIU 26	13 4	4
	13 4	4
3-4-01 Shane Battier, Duke UNC 25 1	11 4	5

CLEMSON HELD RADFORD TO JUST 13 TOTAL REBOUNDS

- In Clemson's victory over Radford, the Tigers held the Highlanders to just 13 total rebounds and outrebounded them overall by 32 (45-13).
- $\bullet \quad$ The +32 rebounding was tied for the fourth-best in a single game in program history.
- The 13 rebounds allowed were the lowest by the program since Dec. 29, 2007 when the Tigers allowed 11 to Samford in a 78-45 win
- Note that the date was exactly 16 years ago to the day and it was a 30-point victory that also moved a Clemson team to 11-1 before the New Year.

CLEMSON TEAM GAME BEST REBOUND MARGIN

No.	CU-Opp	Site-Opponent	Date
+43	71-28	H-West Virginia Tech	12-16-1980
+39	65-26	H-Georgia	1-3-1963
+34	64-30	H-Duke	2-15-1975
+32	45-13	H-Radford	12-29-2023
+32	54-22	H-Wake Forest	1-6-1986

OPPONENTS WITH 13 REBOUNDS OR LESS IN A GAME (LAST 45 SEASONS)

Date	Site-Opponent	Off. Reb-Total Reb
12-29-23	H-Radford	2-13
12-29-07	H-Samford	2-11
12-19-81	N-Mississippi State	N/A-12

OFFENSIVE ONSLAUGHT VS. QUEENS

- Clemson turned it up more than it has in a long time offensively in a 109-79 win over Queens (12/22/23).
- Clemson tied a school record with 69 first half points. The Tigers previously had 69 in the first half against Boston College on 12-28-76.
- It was the third-highest scoring half in Clemson history. The

BRAD BROWNELL VS. 2023-24 OPPONENTS

Opponent	at Clemson	Overall
Alabama	3-1	3-1
Alcorn State	0-0	1-0
Boise State	1-0	1-0
Boston College	13-5	13-5
Davidson	3-0	3-0
Duke	4-14	4-14
Florida State	13-17	13-17
Georgia Tech	21-9	21-9
Louisville	6-6	6-6
Memphis	0-1	0-1
Miami (Fla.)	9-11	9-11
North Carolina	4-14	4-16
NC State	12-10	12-11
Notre Dame	3-9	3-9
Pittsburgh	12-2	12-2
Queens	1-0	1-0
Radford	2-0	2-0
South Carolina	7-6	7-6
Syracuse	8-6	8-6
TCU	2-0	2-0
UAB	2-0	2-0
Virginia	3-17	3-17
Virginia Tech	9-12	9-12
Wake Forest	15-4	15-5
Winthrop	2-1	2-1

CLEMSON VS. 2023-24 OPPONENTS

Opponent	Overall
Alabama	8-4
Alcorn State	1-0
Boise State	1-0
Boston College	21-9
Davidson	26-18
Duke	33-113
Florida State	39-46
Georgia Tech	77-68
Louisville	6-9
Memphis	0-1
Miami (Fla.)	18-17
North Carolina	24-136
NC State	58-106
Notre Dame	3-9
Pittsburgh	12-3
Queens	1-0
Radford	5-0
South Carolina	81-92
Syracuse	10-6
TCU	4-0
UAB	2-2
Virginia	54-82
Virginia Tech	19-24
Wake Forest	67-102
Winthrop 70	10-2

record is 72.

- Clemson's 109 points was the most in the Brownell Era and the most in a game since 118 in a triple OT win vs. Wake Forest on 2-13-02. It was the most in regulation since 120 at Charleston Southern on 12/1/93.
- In the first half, Clemson shot 71.1 percent —a new high mark in the Brownell Era.

CLEMSON GOT OFF TO BEST START SINCE 2008-09

- Clemson won its first nine games before a loss at Memphis, its best start under Brad Brownell and its best start since beginning 16-0 in 2008-09. Clemson had such a strong start and had played just four of the nine games at home. The Tigers were 4-0 at home, 2-0 on the opponent's home court and 3-0 at neutral sites, including the Dec. 9 win over TCU in Toronto during that stretch.
- This marked the 12th start of 9-0 or better in Clemson history, but just the fourth time Clemson has done it by playing just four games or fewer at home. Clemson won its first nine games in 2008-09 and did it by going 4-0 at home, 2-0 on the road and 3-0 at neutral site, the exact same W-L line as this year.
- Clemson went 17-0 to start 2006-07 and had a 4-0 mark at home, 3-0 on the road and 2-0 at neutral site in this first nine games. Back in 1934-35 the Tigers started 9-0 and six of the nine wins were on the road. That Clemson team finished 15-3.

LITTLEJOHN COLISEUM

First Game: Nov. 30, 1968 (Clemson 76, Georgia Tech 72)
Games: 821

Overall Record: 606-215 (.738)

Non-Conference: 367-44 (.893) | ACC: 240-171 (.584) Brownell Era: 158-53 (.749) | Non-Con: 78-12 (.867) | ACC: 80-39 (.672) Total Attendance (Avg.): 6,622,860 (8,067)

Total Attendance (Avg. Minus COVID-19): 6,601,257 (8,160)

Most Wins / Season: 16 (2006-07; 2013-14)

LITTLEJOHN COLISEUM HOME RECORD

		DEIZEOM HO		
Year	Overall	Pct.	Attn.	Avg.
1968-69	4-7	.364	55,150	5,014
1969-70	6-5	.546	50,877	4,625
1970-71	8-4	.667	63,488	5,291
1971-72	6-4	.600	81,278	8,128
1972-73	9-2	.818	85,750	7,795
1973-74	9-4	.692	103,519	7,963
1974-75	11-1	.917	113,515	9,460
1975-76	8-5	.615	107,220	8,248
1976-77	13-2	.867	134,841	8,883
1977-78	10-5	.667	138,115	9,208
1978-79	13-3	.813	144,535	9,033
1979-80	15-0	1.000	130,900	8,727
1980-81	12-4	.750	145,792	9,112
1981-82	11-5	.688	139,731	8,733
1982-83	9-7	.563	131,063	8,191
1983-84	11-5	.688	129,600	8,100
1984-85	12-4	.750	130,136	8,134
1985-86	14-5	.737	144,699	7,616
1986-87	15-2	.882	142,274	7,328
1987-88	12-4	.750	117,250	7,328
1988-89	13-1	.929	114,123	8,151
1989-90	14-0	1.000	122,540	8,753
1990-91	9-7	.563	121,314	7,582
1991-92	12-4	.750	114,691	7,168
1992-93	11-5	.688	113,803	7,113
1993-94	11-4	.733	108,074	7,205
1994-95	11-5	.688	116,754	7,203
1995-96	14-2	.875	150,037	9,377
1996-97	12-3	.800	147,019	9,801
1997-98	11-3	.786	156,103	11,151
1998-99	12-3	.800	141,728	9,449
1999-00	7-9	.438	142,679	8,918
2000-01	9-7	.563	137,909	8,619
2001-02	8-8	.500	139,954	8,747
2002-03	5-4	.555	80,600	8,956
2003-04	10-6	.625	122,900	7,681
2004-05	10-5	.667	111,886	7,459
2005-06	12-4	.750	106,251	6,641
2006-07	16-4	.800	147,122	7,356
2007-08	14-2	.875	137,739	8,609
2008-09	13-3	.813	135,619	8,476
2009-10	14-2	.875	151,442	9,465
2010-11	15-2	.882	140,920	8,289
2011-12	11-5	.688	125,249	7,828
2012-13	8-7	.533	118,305	7,887
2013-14	16-3	.842	142,231	7,486
2014-15	11-6	.611	129,800	7,635
2015-16			lle, S.C. due to	
2016-17	11-6	.611	123,442	7,262
2017-18	15-1	.938	123,895	7,743
2017-18	14-5	.737	133,290	7,745
2019-20				
	11-6	.647	116,139	6,832
2020-21*	11-1	.912	21,613	1,801
2021-22	11-5	.688	106,578	6,662
2022-23	15-2	.882	110,795	6,518
2023-24	12-4	.750	123,289	7,706
* limited c	anacity due to	COVID 10 roc	rulations and	

*- limited capacity due to COVID-19 regulations and protocols (1,876 max capacity).

Largest Crowds

Attendance	Date	W/L	Results	
13,863	1-9-1980	W	Clemson 87, Duke 82 (OT)	
13,136	2-28-1990	W	Clemson 97, Duke 93	
12,632	1-29-1977	W	Clemson 93, UNC 73	
12,611	1-7-1987	W	Clemson 73, NC State 69	
12,267	1-19-1981	L	Virginia 74, Clemson 59	
12,258	1-17-1981	L	Maryland 68, Clemson 62 (OT)	
12,013	2-24-1990	W	Clemson 69, UNC 61	
11,909	1-11-1978	L	Duke 107, Clemson 85	
11,800	1-22-1975	W	Clemson 83, Maryland 82	
11,800	2-22-1975	W	Clemson 92, NC State 70	
11,800	1-24-1976	L	Virginia 69, Clemson 62	
11,742	1-23-1988	W	Clemson 69, S. Carolina 65	

Note: The arena was named for J.C. Littlejohn, a long-time Clemson University employee, for many years the school's business manager.

CLEMSON'S BEST STARTS TO A SEASON

Year	Start	Final Record
1986-87	17-0	25-6, NCAA First Round
2006-07	17-0	25-11, NIT Championship Game
2008-09	16-0	23-9, NCAA First Round
1985-86	11-0	19-15, NIT Quarterfinals
1995-96	11-0	18-11, NCAA First Round
1994-95	10-0	15-13, NIT First Round
2007-08	10-0	24-10, NCAA First Round
1934-35	9-0	15-3, No Postseason
1978-79	9-0	19-10, NIT Second Round
1992-93	9-0	17-13, NIT Second Round
2002-03	9-0	15-13, No Postseason
2023-24	9-0	

CLEMSON WINS OUTSIDE THE UNITED STATES AGAINST TCU

- Clemson played its first ever game in Canada and beat TCU, 74-66, on December 9 in Toronto. It was Clemson's first regular season game outside the U.S. since November 21, 2018 when the Tigers played the third of three games against Creighton in the championship game of a tournament in the Cayman Islands.
- Overall, Clemson is now 20-9 in games outside the United States. The first took place in the season opener of the 1987-88 season when the Tigers defeated Oregon State, 69-54 in Taiwan. Clemson played just one official game on that trip, but also had two exhibition games against foreign teams.
- Brad Brownell has a 7-3 record in games played outside the United States. He also has taken two Clemson teams to the Virgin Islands

CLEMSON REGULAR SEASON GAMES OUTSIDE UNITED STATES

(20-9)

	(20-9)				
Date	Opponent	Site	W-L	Score	
12-9-23	TCU	Toronto, Canada	W	74-66	
11-21-18	Creighton	Cayman Islands	L	82-87	
11-20-18	Georgia	Cayman Islands	W	64-49	
11-19-18	Akron	Cayman Islands	W	72-69	
11-24-14	LSU	Virgin Islands	W	64-61	
11-22-14	Nevada	Virgin Islands	W	59-50	
11-21-14	Gardner-Webb	Virgin Islands	L	70-72	
11-22-10	Seton Hall	Virgin Islands	W	64-58 (OT)	
11-21-10	Old Dominon	Virgin Islands	L	60-61	
11-19-10	Long Beach State	Virgin Islands	W	69-55	
12-22-07	Ole Miss	Puerto Rico	L	82-85	
12-21-07	DePaul	Puerto Rico	W	90-74	
12-20-07	Puerto Rico-Mayaguez	Puerto Rico	W	90-73	
12-21-05	Akron	Puerto Rico	W	66-69	
12-20-05	Holy Cross	Puerto Rico	W	71-48	
12-19-05	Puerto Rico-Mayaguez	Puerto Rico	W	101-60	
11-20-01	Miami (Fla.)	Virgin Islands	L	65-67	
11-19-01	La Salle	Virgin Islands	W	81-69	
11-17-01	Morris Brown	Virgin Islands	W	70-57	
12-22-00	Washington	Puerto Rico	L	76-77 (OT)	
12-21-00	Cincinnati	Puerto Rico	L	80-88	
12-20-00	Florida Atlantic	Puerto Rico	W	94-81	
12-1-96	Minnesota	Puerto Rico	L	65-75	
11-30-96	Missouri	Puerto Rico	W	47-45	
11-29-96	Delaware	Puerto Rico	W	78-71	
11-28-89	Alabama	Puerto Rico	L	48-57	
11-26-89	Stetson	Puerto Rico	W	74-61	
11-24-89	American-PR	Puerto Rico	W	87-73	
11-27-87	Oregon State	Taiwan	W	69-54	

SCHIEFFELIN PULLS IN 17 REBOUNDS AT PITTSBURGH - MOST BY A TIGER IN ALMOST 16 YEARS

- Clemson forward Ian Schieffelin had 17 rebounds in Clemson's victory at Pittsburgh on December 3, 2023, the most by a Clemson player under Brad Brownell and the most in any game since Trevor Booker had 17 at East Carolina on December 5, 2007.
- Schieffelin had a 14-rebound effort at Alabama the previous game on November 28. Those two individual efforts were big reasons Clemson won at Alabama and Pittsburgh and allowed the Tigers to stay even on the boards at Alabama and +7 at Pittsburgh. Alabama and Pittsburgh were both among the top 25 teams in the nation in rebounding with margins of at least +10 rebounds per game entering those contests.
- Schieffelin's 31 rebounds over a two-game period were the most by a Tiger since the 1998-99 season. Tom Wideman had 17 rebounds in an NIT quarterfinal game against Bulter on March 18, 1999, then had 15 against Xavier in the NIT semifinals in Madison Square Garden on March 23, 1999.

TIGERS POST CONSECUTIVE ROAD WINS

 Clemson posted consecutive road victories, 85-77 at Alabama (Nov. 28) and 79-70 at Pittsburgh (Dec. 3) in the ACC opener. This marks the first time since November 29-December 2, 2006 that

TIGERS IN TH	E NBA
Randy Mahaffey, F	1968-69
Kentucky Colonels New York Nets	1969-70
Carolina Cougars	1970-71
Carollila Cougars	1970-71
Skip Wise, G	
San Antonio Spurs	1975-76
Tree Rollins, C	
Atlanta Hawks	1978-88
Cleveland Cavaliers	1989-90
Detroit Pistons	1990-91
Houston Rockets	1991-93
Orlando Magic	1993-95
Larry Nance, F	
Phoenix Suns	1982-88
Cleveland Cavaliers	1988-94
Horace Grant, F	1000.04
Chicago Bulls	1988-94
Orlando Magic	1994-99, 2001-03
Seattle Supersonics	1999-2000
Los Angeles Lakers	2000-01, 2003-04
Devin Gray, F	
San Antonio Spurs, Sacramento Kings	1996-97
Houston Rockets	1999-2000
Elden Campbell, C	1000.00
Los Angeles Lakers Charlotte/New Orleans Hornets	1990-99
Seattle Supersonics	1999-2002 2002-03
Detroit Pistons	2002-05
Detroit Fisterie	2000 00
Dale Davis, F	
Indiana Pacers	1991-2000, 2004-05
Portland Trailblazers	2000-04
Golden State Warriors	2004-05
Detroit Pistons	2005-07
Chris Whitney, G	
San Antonio Spurs	1993-95
Washington Wizards	1995-2002, 2003-04
Denver Nuggets	2002-03
Orlando Magic	2002-03
Sharone Wright, C	
Philadelphia 76ers	1994-95
Toronto Raptors	1995-98
Greg Buckner, G	1000 0000 0000
Dallas Mavericks	1999-2002, 2006-07
Philadelphia 76ers	2002-04
Denver Nuggets	2004-06
Minnesota Timberwolves	2007-08
Memphis Grizzlies	2008-09
Harold Jamison, F	
Miami Heat	1999-2000
Los Angeles Clippers	2001-02
Will Solomon, G	
Memphis Grizzlies	2001-02
opriio di izziloo	2001-02

н-

Trevor Booker, F	
Washington Wizards	2010-14
Utah Jazz	2014-16
Brooklyn Nets	2016-18
Indiana Pacers	2018

2008-09

2018-19

K.J. McDaniels, G

Toronto Raptors, Sacramento Kings

Philadelphia 76ers	2014-15
Houston Rockets	2015-17
Brooklyn Nets	2017
Toronto Rapters	2017

Jaron Blossomgame, F

Cleveland Cavaliers	2018-19
Donte Grantham, F	

Oklahoma City Thunder

Hunter Tyson, F	
Denver Nuggets	2023-24

1.000 POINT SCORERS

Rk	Name	Years	GP	Avg	P
1.	Elden Campbell*	1986-90	123	15.3	188
2.	Terrell McIntyre*	1995-99	126	14.6	183
3.	Butch Zatezalo*	1967-70	75	23.5	176
4	Greg Buckner*	1994-98	122	14.4	175
5.	Jaron Blossomgame	2013-17	128	13.5	173
6.	Trevor Booker*	2006-10	134	12.9	172
7.	Horace Grant*	1983-87	122	13.9	169
8.	K.C. Rivers*	2005-09	134	12.6	168
9.	Dale Davis*	1987-91	121	13.6	16
	PJ Hall	2020-pres		14.1	162
11.	Bill Yarborough*	1952-57	85	18.3	155
12.		1980-85	116	13.2	153
13.		2016-19	99	15.0	148
	Cliff Hammonds*	2004-08	134	10.9	146
15.	Tree Rollins*	1973-77	110	13.3	146
16.	Will Solomon	1998-01	94	15.2	143
17.	Stan Rome	1974-78	109	12.5	136
	Demontez Stitt	2007-11	126	10.8	136
19.	Vince Yockel*	1955-58	74	18.2	135
20.	Larry Nance*	1977-81	117	11.5	134
21.	Devin Gray	1991-95	94	14.1	132
22.	Jim Brennan*	1961-64	76	17.3	131
23.	Sharone Wright*	1991-94	92	14.2	130
24.	Vernon Hamilton	2003-07	127	9.7	123
25.	Harold Jamison	1995-99	129	9.5	123
26.	Jim Sutherland*	1964-67	71	17.3	123
27.	Edward Scott*	1999-03	112	10.9	122
28.	Andre Young	2008-12	129	9.5	122
	Shawan Robinson	2002-06	120	9.8	117
30.	Randy Mahaffey*	1964-67	73	16.0	117
	Chase Hunter	2019-pres		9.0	115
32.	Sharrod Ford	2001-05	118	9.8	115
<u></u> .	Devin Booker	2009-13	128	9.0	115
34.	Hunter Tyson	2018-23	140	8.1	113
	Choppy Patterson*	1959-63	76	14.8	113
36.		1985-89	123	9.1	112
	Aamir Simms	2017-21	122	9.2	112
	Donte Grantham	2014-18	114	9.6	110
	Shelton Mitchell	2016-19	94	11.6	108
	Billy Williams*	1977-80	85	12.7	107
41.	Johnny Snee	1948-52	82	13.1	107
	Colon Abraham	1874-78	106	10.0	106
	K.J. McDaniels	2011-14	94	11.0	103
	Richie Mahaffey	1966-70	75	13.6	103
44. 45.	Derrick Johnson	1975-79	111	9.1	101
45. 46.		1975-79			
	e: Names in bold playe		115	8.8	101

Clemson has recorded road wins over Power 6 Conference schools by at least eight points in the same week.

- The last time it happened the Tigers won at Miami (Fla.) on November 29, 2006 by a 90-68 score, then defeated South Carolina in Columbia on December 2, 2006 by a 74-53 count.
- Last year on Jan 4-7, Clemson defeated Virginia Tech (68-65) and Pittsburgh (75-74) in consecutive road games, but obviously those game were much closer.

SNAPPING STREAKS

- The win over Alabama snapped its 19-game home winning streak and also its 18-game non-conference opponent home winning streak.
- The Tigers improved to 6-0 with the victory —the program's best start since beginning the 2008-09 season 16-0.

CLEMSON'S SECOND NON-CONFERENCE TOP-25 ROAD WIN IN PROGRAM HISTORY

- Clemson's win over No. 23 Alabama (11/28) was the program's second non-conference ranked true road win in program history.
- The Tigers overcame a 53-46 deficit in the second half, thanks to a 13-0 run and beat the Crimson Tide 85-77 to win its first-ever game in the ACC/SEC Challenge.
- Head Coach Brad Brownell has both of Clemson's victories on the road against Top-25 non-conference opponents.

CLEMSON'S RANKED NON-CON TRUE ROAD VICTORIES

Date	Location	AP (CU/Opp)	W/L	Score
11-28-23	Tuscaloosa, Ala.	NR/23	W	85-77
12-21-16	Columbia, S.C.	NR/22	W	62-60

REGULAR SEASON TOURNAMENTS UNDER BROWNELL

- Since the 2010-11 season, Clemson is 21-16 in regular season tournaments, including wins over UAB and Davidson in this year's 2023 Asheville Championship.
- PJ Hall was named Tournament MVP of the Asheville Championship.

Clemson defeated Mississippi State and Purdue in the 2020
 Space Coast Challenge to clinch the tournament championship.

CLEMSON REGULAR SEASON TOURNAMENT CHAMPIONSHIPS

- $\bullet\,$ The Tigers have won 29 regular season championships in history.
- The 2023 Asheville Championship marks the second won by Head Coach Brad Brownell at Clemson.

CLEMSON REGULAR SEASON TOURNAMENT CHAMPIONSHIPS

	•		
Year	Tournament	Site	Victories
2023-24	Asheville Champ.	Asheville, N.C.	UAB, Davidson
2020-21	Space Coast	Melbourne, Fla.	Miss. St., Purdue
2008-09	Charleston Classic	Charleston, S.C.	Hofstra, TCU, Temple
2006-07	Cox Comm. Classic	Norfolk, Va.	A-State, Monmouth
2005-06	San Juan Shootout	San Juan, P.R.PR-M	layaguez, Holy Cross, Akron
1990-91	FIU Invite	Miami, Fla.	Coppin St., Fla. Atlantic
1986-87	Hawaii Pacific Inv.	Honolulu, Hawaii	Fordham, Hawaii, Pacific
1986-87	TCBY Invite	Little Rock, Ark.	Delaware St., UALR
1986-87	IPTAY Invite	Clemson, S.C.	Georgia St., Boston U.
1985-86	IPTAY Invite	Clemson, S.C.	ETSU, South Fla.
1984-85	Music City Invite	Nashville, Tenn.	UMass, Vandy
1984-85	IPTAY Invite	Clemson, S.C.	Campbell, South Fla.
1983-84	IPTAY Invite	Clemson, S.C.	Marquette, Furman
1981-82	IPTAY Invite	Clemson, S.C.	Bowling Green, Stetson
1980-81	Rainbow Classic	Honolulu, Hawaii	La. Tech, Indiana, Hawaii
1980-81	IPTAY Invite	Clemson, S.C.	Cornell, Fairfield
1979-80	IPTAY Invite	Clemson, S.C.	Siena, MTSU
1978-79	Sun Bowl	El Paso, Texas	UTEP, Texas Tech
1978-79	IPTAY Invite	Clemson, S.C.	Brown, Kent State
1977-78	Charleston Invite	Charleston, S.C.	Catholic, Canisius
1977-78	IPTAY Invite	Clemson, S.C.	TCU, Rhode Island
1976-77	IPTAY Invite	Clemson, S.C.	Yale, Florida State
1975-76	Charlotte Invite	Charlotte, N.C.	BC, Davidson
1973-74	Poinsettia Classic	Greenville, S.C.	Delaware, Furman
1973-74	IPTAY Invitational	Clemson, S.C.	Auburn, St. John's
1971-72	Poinsettia Classic	Greenville, S.C.	Holy Cross, Auburn
1966-67	Poinsettia Classic	Greenville, S.C.	LSU, Furman
1965-66	Poinsettia Classic	Greenville, S.C.	Ole Miss, Manhattan
1955-56	Gator Bowl	Jacksonville, Fla.	LSU, South Carolina

LARGEST COMEBACK VICTORIES IN PROGRAM HISTORY

- Clemson was down 23-5 in the 2023 Asheville Championship game to Davidson, before engineering an 18-2 run to get back into the game
- From that point, 23-5, the Tigers outscored the Wildcats by 21 to win 68-65.
- It tied for the fifth-largest comeback in program history and the second largest under Head Coach Brad Brownell.
- The Tigers overcame a 19-point deficit to NC State (31-12) to win 60-50 on Jan. 25, 2011.

CLEMSON'S LARGEST COMEBACK VICTORIES IN PROGRAM HISTORY

(RANKED LARGEST TO SMALLEST)

Final Casus

Date	Opponent	Delicit	I IIIai Score
3-2-08	at Maryland	20 (59-39)	73-70
12-9-78	The Citadel	20 (26-6)	71-58
1-25-11	NC State	19 (31-12)	60-50
3-17-90	vs. La Salle	19 (41-22)	79-75
11-12-23	Davidson	18 (23-5)	68-65
12-30-01	Coastal Carolina	18 (37-19)	81-68

GAMES WITH AT LEAST 40.0 PERCENT 3-POINT SHOOTING

 Below is yearly rundown of games Clemson has shot at least 40 percent on three-point shots, total games played and Clemson's record when shooting at least 40 percent on threes.

GAMES WITH 40.0 PERCENT 3-POINT SHOOTING

Year	40% Games-Total Games	W-L
1986-87	18-31	16-2
1987-88	8-29	4-4
1988-89	10-30	8-2
1989-90	10-35	8-2
1990-91	8-28	4-4
1991-92	14-28	7-7
1992-93	10-30	8-2
1993-94	13-34	10-3
1994-95	11-28	7-4
1995-96	8-29	5-3
1996-97	6-33	6-0
1997-98	11-32	8-3
1998-99	9-35	4-5
1999-00	11-30	4-7
2000-01	7-31	2-5

CLEMSON BIRTHDAYS

February 7	Chauncey Wiggins
February 14	Jack Clark
February 16	Asa Thomas
February 21	PJ Hall
March 1	Ian Schieffelin
	Andrew Latiff
March 4	Josh Beadle
March 5	Jake Heidbreder
April 4	Bas Leyte
April 8	Chase Hunter
April 16	Dillon Hunter
June 10	RJ Godfrey
June 17	Alex Hemenway
August 1	Matt Kelly
September 29	Daniel Nauseef
November 15	Brad Brownell
November 27	Joseph Girard III

2001-02	9-30	5-4
2002-03	9-28	6-3
2003-04	6-28	4-2
2004-05	7-32	5-2
2005-06	7-32	6-1
2006-07	11-36	8-3
2007-08	12-34	10-2
2008-09	11-32	9-2
2009-10	13-32	12-1
		166-73

PROWNELL ED

BROWNELL ERA		
2010-11	10-34	6-4
2011-12	12-31	8-4
2012-13	9-31	9-0
2013-14	6-36	4-2
2014-15	3-31	3-0
2015-16	8-31	5-3
2016-17	10-33	7-3
2017-18	12-35	12-0
2018-19	8-34	6-2
2019-20	5-31	5-0
2020-21	9-24	6-3
2021-22	15-33	11-4
2022-23	12-33	11-1
2023-24	11-30	11-0
		104-26
TOTAL		270-99 (.732)

Clemson is 104-26 under Brownell when the Tigers make at

least 40.0 percent on 3-point shots.

CLEMSON HAS OVERCOME HALFTIME DEFICIT 22 TIMES SINCE 2019-20

- Clemson overcame its first halftime deficit of the year and managed to come back and win the game over UAB (11/10).
- The Tigers trailed by three at the break and by a game-high nine points with 7:01 remaining before a 14-0 run put the Tigers in position to win. Clemson would close it out 77-76 on late free throws by Chase Hunter.
- In as many games, the Tigers overcome a second halftime deficit in the championship game against Davidson of the 2023 Asheville Championship.
- Clemson trailed Davidson 23-5, but used an 18-2 run to close the gap and outscored the Wildcats by 21 points the rest of the way to win by three.
- The Tigers trailed the Gamecocks by seven (30-23) for its third halftime deficit overcome to win this season.
- It was the largest halftime deficit overcome by Clemson in series history against South Carolina to win. The previous high was five (25-20) and won 55-52 on Feb. 1, 1992.
- Clemson overcame its first halftime deficit in ACC play with a 69-62 win over Pittsburgh on Feb. 24. The Tigers trailed by four at halftime.

OVERCOMING HALFTIME DEFICITS (2019-20 to Present)

Site	Half	Opponent	Half Margin	Final
Н	27-31	Pittsburgh	-4	69-62
Н	23-30	South Carolina	-7	72-67
N	23-28	Davidson	-5	68-65
N	39-42	UAB	-3	77-76
Α	33-34	Florida State	-1	82-81
Н	26-33	Virginia Tech	-5	26-31
Н	30-34	Duke	-4	72-64
Α	38-40	Pittsburgh	-2	75-74
Α	29-32	Virginia Tech	-3	68-65
	H N N A H H	H 27-31 H 23-30 N 23-28 N 39-42 A 33-34 H 26-33 H 30-34 A 38-40	H 27-31 Pittsburgh H 23-30 South Carolina N 23-28 Davidson N 39-42 UAB A 33-34 Florida State H 26-33 Virginia Tech H 30-34 Duke A 38-40 Pittsburgh	H 27-31 Pittsburgh -4 H 23-30 South Carolina -7 N 23-28 Davidson -5 N 39-42 UAB -3 A 33-34 Florida State -1 H 26-33 Virginia Tech -5 H 30-34 Duke -4 A 38-40 Pittsburgh -2

12-2-22	Н	26-33	Wake Forest	-7	77-57
11-29-22	Н	29-35	Penn State	-6	101-94 (20T)
3-5-22	Н	30-33	Virginia Tech	-3	63-59
3-2-22	Н	27-33	Georgia Tech	-6	68-65
11-9-21	Н	24-32	Presbyterian	-8	64-53
2-12-21	Н	26-30	Georgia Tech	-4	74-72
1-27-21	Н	21-22	Louisville	-1	54-50
1-5-21	Н	32-39	NC State	-7	74-70 (OT)
1-2-21	Α	32-34	Miami (Fla.)	-2	66-65
12-29-20	Н	29-34	Florida State	-5	77-67
3-11-20	N	21-23	Miami (Fla.)	-2	69-64
2-29-20	Н	32-39	Florida State	-7	70-69
1-28-20	Н	33-35	Syracuse	-2	71-70
1-21-20	Н	31-37	Wake Forest	-6	71-68
1-11-20	Α	29-39	North Carolina	-10	79-76 (OT)
11-24-19	N	23-25	TCU	-2	62-60 (OT)

OVERCOMING HALFTIME DEFICITS AND WIN BY 20 OR MORE

Date	Site	Half	Opponent	Half Margin	Final
12-2-22	Н	26-33	Wake Forest	-7	77-57
11-19-15	Н	31-33	Texas Southern	-2	76-56
2-7-98	Н	28-29	Wake Forest	-1	71-46
2-5-83	Н	32-35	Baptist	-3	81-60
2-3-77	Н	32-33	Cleveland State	-1	77-55

ADDED EXPERIENCE

- This year's club will benefit from four transfers who have played a combined 393 college basketball games over 14 seasons of experience. The transfers have a combined 3,978 points, 1,469 rebounds and 754 assists. Clemson added Joseph Girard III (Syracuse), Jack Clark (NC State), Jake Heidbreder (Air Force) and Bas Leyte (UNCG) through the transfer portal.
- Girard III totaled a then-season-high 17 points in the title game of the 2023 Asheville Championship against Davidson (11/12).
- Girard also collected a team-high five assists in the contest. He poured in a season-high 23 points in a win over Boise State (11/19).
- Girard now has 310 threes in his career, just the 12th player in ACC history to do so. He is 10th on the list.
- · Heidbreder is redshirting the 2023-24 season.

CLEMSON SIGNS THREE FOR 2024-25; CLASS RANKS 20TH NATIONALLY

- Head Coach Brad Brownell and his staff added Dallas Thomas (Little Rock, Ark-/Parkview Magnet), Del Jones (Largo, Md./AZ Compass Prep) and Ace Buckner (Cleveland, Ohio/La Lumiers School) to the Clemson University men's basketball program on Nov. 8. All three signed letters of intent to play for the Tigers beginning in 2024-25.
- The Clemson recruiting class ranks 20th nationally, according to 247Sports, and is fourth in the Atlantic Coast Conference.
 Themas and Jones join PJ Hall (Spartanburg, S.C./Dorman) in the 247Sports' top five rated Clemson recruits of all time.
- "I'm excited about the addition of Dallas, Del and Ace to our basketball family. These are three talented players who help solidify our backcourt and perimeter positions. Their an athletic group whose versatility should allow them to play multiple positions and blend well with our team."
- Thomas is a 6-9, 180-pound four-star forward who ranks as the No. 67 overall prospect and second in Arkansas in the 2024 class.
 He is the No. 24 small forward in the class, according to On3. As a junior, Thomas nearly averaged a double-double with 16.5 points and 9.4 rebounds along with 2.3 assists and 2.1 blocks. He was named to the SBLive Arkansas All-State Second Team.
- "Dallas is a highly skilled forward with tremendous length that allows him to score at all three levels. I love his size and versatility, which will give me the opportunity to utilize him in a variety of ways in our system. Dallas has a great feel for the game and high IQ, having the benefit of being raised by a father who was a good Division I college player and was coached in high school by Arkansas legend Scottie Thurman."
- Thomas chose Clemson over Arkansas, LSU, Memphis and Missouri.
- Jones is a 6-2, 180-pound four-star point guard and ranks as the No. 66 overall player and No. 14 point guard according to ESPN.
 He ranks No. 90 overall and No. 7 point guard in the 2024 class, according to 247Sports.
- "Del is a superfast combo guard that has played against a lot
 of great competition in both high school and on the EYBL circuit.
 Offensively, he excels in the open court by attacking the paint and
 creating offense for himself and others. He is an explosive athlete
 whose competitiveness and toughness impressed our staff. We
 certainly feel like he has the ability to impact the game on both ends
 of the floor while at Clemson."
- He played for Team Durant on the EYBL Circuit and averaged 10.8 points, 4.5 assists and 3.5 rebounds per game.
- Jones chose Clemson over Arizona State, Oregon, Seton Hall and West Virginia.
- Buckner is a 6-2, 175-pound combo guard who ranks as a

three-star, according to On3. Buckner is the son of former Littlejohn Legend Greg Buckner who played for the Tigers from 1994-98.

- Averaged 8.8 points per game with All Ohio Red on the EYBL Circuit. Buckner boasted nearly a 2:1 assist/turnover ratio through 24 games on the circuit. He exploded for a 29-point performance at Peach Jam in July.
- "Ace is another combo guard who is comfortable playing with or without the basketball in his hands. He's an excellent on-ball defender who, with strength, will excel at that end of the floor. Offensively, he can make threes off the bounce or catch and has a quick first step which helps him play in the paint. As a legacy, he has always had a dream to play at Clemson and we couldn't be more excited about the opportunity to add a player of his caliber."

SEASON OPENING DOMINANCE

- With a win Winthrop on Nov. 6, 2023, Clemson has won 38-out-of-39 games (38-1) to open a season, which dates back to the 1985-86 season.
- Head coach Brad Brownell is 13-1 in season openers at Clemson.

CLEMSON CONSISTENTLY EXCEEDING PRESEASON EXPECTATIONS

- The Tigers were picked to finished fifth in the ACC this season, as voted on by selected media members.
- Fifth is the highest the Tigers have been picked in the preseason media poll since the 2008-09 season. Clemson was also picked fifth that season.
- Last season, picked 11th in the preseason poll, the Tigers finished with a 14-6 mark, the most conference wins in program history, the Tigers finished eight spots ahead of their projected finish.
- Clemson has exceeded the preseason poll projection 10 times in Head Coach Brad Brownell's 13 full seasons leading the program.
- With a 10-6 record in 2020-21, Clemson finished the season in a tie for fifth place in the ACC standings entering games. The Tigers were picked 10th in the preseason vote by the Atlantic Coast Conference Media a five-place improvement over the preseason prediction.
- Brad Brownell's team had the second-best standing relative to its preseason prediction. Only Virginia Tech was better, standing eight spots ahead of its preseason prediction. Virginia Tech was 11th in the preseason media poll and finished in third.
- Brownell's teams have finished equal to or better than its preseason prediction by the ACC media in nine-of-his-previous 12 years. That includes a 10-place improvement in 2017-18 when the Tigers were picked 13th in the preseason and finished third.
- That is the all-time record improvement in ACC history from the preseason to the postseason. That team also reached the Sweet 16 of the NCAA Tournament and Brownell was named the National College Coach of the Year by Sports Illustrated.

CLEMSON ACC STANDING RELATIVE TO PRESEASON RANKING UNDER HEAD COACH BRAD BROWNELL

Year	Preseason	Final Record	Rank	+/-
2023-24	5th	11-9	T5th	E
2022-23	11th	14-6	3rd	+8
2021-22	11th	8-12	10th	+1
2020-21	10th	10-6	5th	+5
2019-20	11th	9-11	8th	+3
2018-19	6th	9-9	9th	-3
2017-18	13th	11-7	3rd	+10
2016-17	11th	6-12	12th	-1
2015-16	12th	10-8	7th	+5
2014-15	11th	8-10	9th	+2
2013-14	14th	10-8	6th	+8
2012-13	8th	5-13	11th	-3
2011-12	7th	8-8	7th	E
2010-11	7th	9-7	4th	+3

BOLD signifies years that Clemson finished at least even with preseason rank.

-- IT'S ALL IN THE FAMILY --

CURRENT BROTHERS AND/OR TWINS PLAYING ON THE SAME TEAM

- Chase and Dillon Hunter playing together for the second season in a row.
- The Hunters are one of 25 sets of brothers nationwide to play on the same team.
- The Hunters join Trevor and Devin Booker, George and John Coakley, Horace and Harvey Grant, Eddie and George Krajack and Donnie, Richie, Randy and Tom Mahaffey and Jack and Daniel Nauseef.
- The list below is ordered alphabetically by school.

Taran and Tre Armstrong, California Baptist Ryan and Robby Beasley, San Francisco Isaac and Paul Bruns, South Dakota Elliyas and Jaiden Delaire, San Diego Caleb and Josh Furst, Purdue Guillermo Diaz and Jorge Diaz Graham, Pitt (twins) Ashton and Jayden Hardaway, Memphis

Chase and Dillon Hunter, Clemson

Isaac and K.J. Hymes, Nevada Precious and Promise Idiaru, Kansas City (twins) Milos and Veljko Ilic, Loyola-Maryland (twins) Tai and Terell Strickland, LIU Amhad and Armon Jarrard, IUPUI Braden and Shae Korpela, Washington State (twins) Keyshaun and Kobe Langley, UNCG (twins)

Marcus and Myles Rigsby, Troy Payton and Pryce Sandfort, Iowa

Caleb and Isaiah Shaw, Baylor Jason and Greg Spurgin, Bowling Green

D.J. Wagner and Kareem Watkins, Kentucky Kareem and Kaseem Watson, CSU Bakersfield (twins) Jarron and Jariyon Wilkens, Southern (twins)

Jared and Peyton Frey, Stony Brook Carter and Hayden Welling, UC Irvine Lamar and Shamar Wright, SIUE (twins)

IT'S IN THE CLEMSON FAMILY

- While current Special Assistant to the Head Coach, Jeff Reynolds, was an assistant at UNCG in 1995, he recruited the Tigers' second all-time leading scorer and current Director of Player Development Terrell McIntyre. Needless to say, Reynolds is happy to finally be working with McIntyre.
- Current undergraduate manager Conner Pederson is the son of former basketball manager and current Coastal Carolina women's basketball Head Coach Kevin Pederson.
- Conner is in his senior year and fourth working with the men's program. His sister, Clary, works with the women's program.
- Conner's mom, Adair, was as student worker in the sports information office for longtime SID and current basketball radio analyst Tim Bourret. Adair's father, Gary Clary, worked as a student in sports information for legendary SID Bob Bradley.

-- MISCELLANEOUS RECORDS --

*LIT*TLEJOHN COLISEUM

- $\bullet~$ The Tigers are 88-24 (.786) dating back to the beginning of the 2017-18 season on their home floor.
- Since the inception of the newly renovated Littlejohn Coliseum
 (2016, 17 access), the Tirgre are 20, 20 access (767 access).
- (2016-17 season), the Tigers are 99-30 overall (.767 percent).
 In non-conference regular season games, the Tigers are 45-3 during that span (.938 percent).
- In total non-conference games, including home NIT games, the Tigers are 46-6 (.885 percent).

CLEMSON SEASON BREAKDOWN BY UNIFORM

- In 2017-18 the Tigers debuted three new jerseys to their arsenal, including a new version of its home white and road orange uniform.
 They also debuted purple, anthracite and throwback jerseys.
- Clemson wore its 2017-18 home whites the most last season, wearing them for 19-out-of-their-32 regular season games.
- With the exception of one home game in which Clemson wore 1990's throwback home white uniform against Pittsburgh, the Tigers wore its 17-18 home whites on the road in a 14-point win at Ohio State. The Buckeyes wore all red that night.
- They also wore white during their two-point triumphant comeback win over then No. 22-ranked Florida on Dec. 16 in the Orange Bowl Classic.
- 18 of the Tigers' 25 wins in 2017-18 came while wearing their home whites.

CLEMSON'S RECORD BY UNIFORM (17/18-pres.)

Uniform	Times Worn	Wins	Losses
Home White	113	92	21
Road Orange	72	31	41
Home Orange	1	1	0
90's Throwback Home White	16	6	10
Home Purple	1	1	0
Purple	10	4	6
Anthracite	5	1	4

TIGERS WON 15 IN A ROW AT LITTLEJOHN

- Clemson extended its home winning streak to 15 with a 72-51 win over Georgia Tech on Jan. 24.
- That 15-game home winning streak was the longest for the Clemson program since the Tigers had a 12-game home streak between Jan. 27, 2021 and Jan. 4, 2022. Virginia broke the streak with a 75-65 win over the Tigers on Jan. 4, 2022.
- Clemson last had a 15-game home streak between March 1,

9

2017 and Feb. 18, 2018. Duke broke the streak with a 66-57 win over the Tigers on Feb. 18, 2018.

- The longest home winning streak in Clemson history is a 29-gamer from Jan. 7, 1989 to December 15, 1991. Charlotte ended that 29-game streak with a 108-100 victory.
- Overall, the 15-game winning streak is now tied for sixth longest in school history.

CLEMSON'S LONGEST HOME WINNING STREAKS

Streak First Win	Streak Ended	Length
1-7-89, Maryland, 75-58	12-15-91, Charlotte, 100-108	29
2-21-79, Duke, 70-49	1-17-81, Maryland, 62-68 (OT) 24
2-12-06, Maryland, 89-77	1-6-08, UNC, 88-90 (OT)	19
1-12-08, FSU, 97-85 (20T)	1-17-09, Wake Forest, 68-78	16
1-30-85, UNC, 52-50	1-11-86, Virginia, 81-83	16
3-1-17, NC State, 78-74	2-18-18, Duke, 57-66	15
1-16-51, Furman, 85-59	12-6-52, Georgia, 55-57	15
2-23-22, Wake Forest, 80-69	2-4-23, Miami (Fla.), 74-78	15
3-2-82, Duke, 93-86	1-21-84, Virginia, 73-74	12
3-1-95, NC State, 62-45	1-27-96, NC State, 61-64	12
1-27-21, Louisville, 54-50	1-4-22, Virginia, 65-75	12

-- CLEMSON TIGERS IN THE NBA --

HUNTER TYSON DRAFTED 37TH OVERALL BY DENVER NUGGETS

- Tyson was selected 37th overall by the Oklahoma City Thunder in the second round of the 2023 NBA Draft on June 22. The pick was made by the Denver Nuggets as part of a previously agreed upon trade.
- Tyson was selected the highest in the NBA Draft by a Tigers since K.J. McDaniels was picked 32nd by the Philadelphia 76ers in 2014. He was the first Tiger selected since Jaron Blossomgame in the 2017 NBA Draft (59th overall).
- Tyson earned his first career All-ACC honor last season and was named to the All-ACC First Team for his performance in 2022-23. Tyson put together a career year this past season season.
- He averaged a team-best 15.3 points and 9.6 rebounds per game while shooting 47.9 percent from the floor, 40.5 percent from three and 83.8 percent at the free throw line. In league play, he was even better. He averaged 16.4 points and 9.9 rebounds while shooting 50.5 percent and 84.3 percent at the charity stripe.
- He was named the 2023 ACC Skip Prosser Scholar-Athlete of the Year for his work on the court and in the classroom.
- Tyson became the 44th player in Clemson history to amass 1,000 career points and has since moved into the top 40 all time.
 He was named to the 2023 Naismith Hall of Fame Karl Malone Award Top 10 and the 2023 USBWA Oscar Robertson Trophy Award Midseason Watch List.
- He collected 16 double-doubles which tied him for eighth alltime in Clemson history for a single season with Sharone Wright (1992-93). It is the most in a season since Wright posted 18 in 1993-94
- Tyson ranked 11th in the nation in double-doubles and is second in the ACC. He's first in defensive rebounding per game (8.26) and second nationally. His 325 rebounds are fourth in the league and 18th nationally.
- The Monroe, N.C. native became just the 17th player in Clemson history to eclipse 1,000 points and 600 rebounds in a career. In Clemson's win over the Wolfpack (Feb. 25), Tyson became the all-time games played leader in Clemson history (136).

TYSON SHOWS OUT IN 2023 NBA SUMMER LEAGUE

- Tyson was named to the NBA 2K24 All-Summer League First Team after an oustanding showing in Las Vegas.
- Tyson averaged 20.8 points and 6.0 rebounds, while shooting 54.1 percent from the field and 50.0 percent from three.
- Here are Tyson's five games presented statistically:
- 7/7 vs Milwaukee: 27 minutes, 21 points, 5 rebounds, 1 assist, 1 steal, 1 block, 7/13 FG, 3/7 3P, 4/5 FT
- 7/9 vs Atlanta: 24 minutes, 16 points, 3 rebounds, 3 assists, 1 block, 5/10 FG, 2/4 3P, 4/5 FT
- 7/12 vs Utah: 31 minutes, 19 points, 12 rebounds, 2 assists, 1 steal, $5/12\,{\rm FG},\,3/9\,3{\rm P},\,6/6\,{\rm FT}$
- 7/14 vs Miami: 27 minutes, 31 points, 4 rebounds, 2 assists, 11/13 FG, 7/9 3P, 2/2 FT, +43
- 7/15 vs New York: 36 minutes, 17 points, 6 rebounds, 1 assist, 2 steals, 1 block, 5/13 FG, 3/7 3P, 4/5 FT

HUNTER TYSON MAKES NBA DEBUT

- Hunter Tyson made his NBA debut against the Oklahoma City Thunder on Oct. 29, 2023. Tyson played three minutes and grabbed one rebound.
- Tyson scored his first career NBA points at the Minnesota Timberwolves on November 1. He played a season-high four minutes and finished 1-for-2 from the field with his first basket coming on a dunk. He also added a rebound.

PARKER FOX - MILWAUKEE BUCKS FRONT OFFICE

- Parker Fox (2018-22) spent three seasons as a walk-on for the Tiger basketball team before earning a scholarship his senior season in 2021-22.
- Fox graduated from Clemson and immediately began work as a Basketball Operations intern in the Milwaukee Bucks front office.

GREG BUCKNER - ASSOCIATE HEAD COACH, CLEVELAND CAVALIERS

- Greg Buckner (1994-98) has served on an NBA coaching staff since 2017. He started as an assistant for the Memphis Grizzlies from 2017-19 and has been with the Cleveland Cavaliers since 2020
- Buckner was promoted from assistant to associate head coach prior to the 2022 season and currently serves in that role.
- Buckner enjoyed a long playing career in the NBA: Dallas Mavericks (1999-02, 2006-07), Philadelphia 76ers (2002-04), Denver Nuggets (2004-06), Minnesota Timberwolves (2007-08) and Memphis Grizzlies (2008-09).

-- NO. 1 GUARD CHASE HUNTER --

HUNTER ON A TEAR

- Chase Hunter has netted double-figure scoring in 12 of the last 14 games, including a 20-point outing in a win over Miami (Fla.).
- He has made multiple threes in six of those games, including tying his career high with five in the win over Miami (Fla.).
- Clemson has won seven of its last nine games and the performance of Chase Hunter has had a lot to do with that.

HUNTER AMASSES 1.000 CAREER POINTS

• Chase Hunter became the 46th player in Clemson history to amass 1,000 career points against Louisville (1/30).

HUNTER SETS CAREER-HIGH ASSIST MARK IN 2022-23

- Chase Hunter totaled 11 assists against Syracuse (2/22/23). That set a new career-best for Hunter.
- The 11 assists tied for the most by an individual player during the Brad Brownell Era (since 2010).

CLEMSON PLAYERS WITH AT LEAST 11 ASSISTS IN A GAME SINCE 2010

Date Player		Opponent	Assists	
2-22-23	Chase Hunter	Syracuse	11	
2-6-21	Clyde Trapp	Syracuse	11	
1-28-18	Marcquise Reed	Georgia Tech	11	

-- NO. 4 FORWARD IAN SCHIEFFELIN --

IAN SCHIEFFELIN IS THE ACC'S MOST IMPROVED PLAYER

- Ian Schieffelin is the only player in the ACC averaging at least 9.5 points, 9.5 rebounds and 2.0 assists per game this season. There are only 12 other players in America averaging that right now.
- Schieffelin has significant raises in his points per game (+4.2), rebounds per game (+5.5), field goal percentage (+6.8%), 3-point percentage (+19.5%) and free throw percentage (+7.9%).
- He is third in the ACC in rebounding per game (9.6) and 31st nationally. He is third in offensive rebounding and 64th nationally (2.87 per game). He is second in defensive rebounding and 30th nationally (6.74 per game).
- He has totaled nine double-doubles this season, good for fourthmost in the ACC.
- The Tigers are +109 when Ian Schieffelin is on the court this season.

QUOTABLES

"The kid Schieffelin is maybe as improved as anybody in this whole league ... especially the rebounding numbers. He's the ultimate glue guy." -- Pittsburgh Head Coach Jeff Capel

"I think this guy might be the most improved player in the ACC. Averaging nearly a double-double and the only player to average [9.5 points, 9.5 rebounds and 2.0 assists] this stat line." — ESPN's Rece Davis

IAN SCHIEFFELIN DOUBLE-DOUBLES

Date	Opponent	Points	Rebounds
3-5-24	Syracuse	16	16
3-2-24	at Notre Dame	10	14
2-27-24	Pittsburgh	15	12
2-6-24	North Carolina	14	11
1-16-24	Georgia Tech	20	15
1-6-24	North Carolina	16	11
1-3-24	at Miami (Fla.)	11	11
12-16-23	at Memphis	11	11
12-6-23	South Carolina	12	12
11-7-22	The Citadel	20	14

IAN SCHIEFFELIN DOUBLE-DIGIT REBOUNDING GAMES

Date	Opponent	O-Reb	Reb
3-5-24	Syracuse	5	16
3-2-24	at Notre Dame	2	12
2-27-24	Pittsburgh	2	12
2-24-24	Florida State	2	11
2-14-24	Miami (Fla.)	2	11
2-6-24	North Carolina	3	11
1-27-24	Duke	2	11
1-16-24	Georgia Tech	8	15
1-6-24	North Carolina	4	11
1-3-24	at Miami (Fla.)	4	11
12-29-23	Radford	4	13
12-16-23	at Memphis	2	11
12-6-23	South Carolina	3	12
12-3-23	at Pittsburgh	7	17
11-28-23	at Alabama	3	14
11-7-22	The Citadel	9	14
2-10-22	Duke	1	10

GAMES A PLAYER HAS TOTALED AT LEAST

16 POINTS, 11 REBOUNDS, 5 STEALS AND 4 BLOCKS IN A GAME Name, School Opponent Pts Reb Stl Blk Date Ian Schieffelin, Clemson North Carolina 16 11 5 1-6-24 Norchad Omeir, Ark St. Coast, Carolina 2-23-22 23 15 5 12-29-18 Moses Greenwood, SE La. UL Lafayette 18 11 5 12-21-13 J.P. Tokoto, UNC Davidson 22 11 5 4 2-9-11 Ken Horton, CCSU Bryant 23 11 6 11-20-10 Aaric Murray, La Salle Morgan State 20 11 5 9 11-16-10 Draymond Green, MSU South Carolina 18 12 6 11-14-10 Chris Singleton, FSU UNC Greensboro 22 11 10

- Clemson forward lan Schieffelin produced his fifth career double-double in a monster game against North Carolina (1/6). He posted 16 points and 11 rebounds, in addition to five steals and four blocks. He was the first player in the country to accomplish that feat this season and just the eighth since 2010 to do so.
- Ian Schieffelin secured his fourth career double-double at Miami (Fla.) (1/3) and the third of his current campaign with 11 points and 11 rebounds.
- He posted his third career double-double and second of the season at Memphis (12/16). He had 11 points and 11 rebounds.
- He posted his second career double-double in a 72-67 win over South Carolina on Dec. 6, 2023. He had 12 points and 12 rebounds.
- He had 17 rebounds in Clemson's victory at Pittsburgh on December 3, 2023, the most by a Clemson player under Brad Brownell and the most in any game since Trevor Booker had 17 at East Carolina on December 5, 2007.
- Schieffelin had a 14-rebound effort at Alabama the previous game on November 28. Those two individual efforts were big reasons Clemson won at Alabama and Pittsburgh and allowed the Tigers to stay even on the boards at Alabama and +7 at Pittsburgh. Alabama and Pittsburgh were both among the top 25 teams in the nation in rebounding with margins of at least +10 rebounds per game entering those contests.
- Schieffelin's 31 rebounds over a two-game period were the most by a Tiger since the 1998-99 season. Tom Wideman had 17 rebounds in an NIT quarterfinal game against Bulter on March 18, 1999, then had 15 against Xavier in the NIT semifinals in Madison Square Garden on March 23, 1999.
- Ian Schieffelin tied his career high with 14 rebounds in an 85-77 win at Alabama (11/28). He's the 12th Clemson player since 2010-11 to post at least 14 rebounds in a game and just the fifth to do it in a true road game.

SCHIEFFELIN IN 2022-23

- Schieffelin demolished his previous career high with a 20 point performance on 9-of-13 shooting from the floor in the season opener against The Citadel in 2022 (11/6/22)
- The nine made field goals also served as a career high.
- Schieffelin had a monster night on the boards, tallying a careerbest 14 rebounds. He secured a career-best nine on the offensive glass.
- The nine offensive rebounds were the most for a Tiger since James Mays had 10 at Maryland on Jan. 13, 2007.
- It was the most by a Tiger in Littlejohn since Sharrod Ford had 10 vs. Georgia Tech on Feb. 28, 2004.

-- NO. 11 GUARD JOSEPH GIRARD III --

JOSEPH GIRARD III SHINES IN RETURN TO SYRACUSE

- Joseph Girard III made his return to Syracuse on Feb. 10 as a member of the visiting team.
- Girard finished 5-for-6 from the floor and 4-of-5 from three, in addition to a perfect 4-for-4 at the free throw line.
- He finished with a game-high 18 points in the 77-68 win and eclipsed exactly 2,000 points.

10

- Girard was no stranger to the visiting locker room at the JMA Wireless Dome. He's been in it only twice in his lifetime, but as a high school football player. Both times he won a New York State Championship in football, his teams used the visiting locker room.
- Girard spent four seasons playing at Syracuse for Head Coach
 Jim Boeheim before transferring to Clemson prior to the 2023-24
- Girard played 125 games for Syracuse and made 123 starts scoring 1,652 points.

GIRARD III ECLIPSES 2,000 POINTS

- Joseph Girard III reached exactly 2,000 career points with an 18-point performance at Syracuse on Feb. 10. Of his 2,000, he's scored 488 as a Clemson Tiger. In four years at Syracuse Girard scored 1.662.
- He became the 17th player in college basketball since 2019-20 to amass 2,000 career points.

GIRARD III ON PACE FOR RARE CAREER STATISTICAL MARK

- Joseph Girard III has amassed 2,000 points, 400 rebounds, 500 assists, 375 3-pointers. He is just the fourth player since at least the 1992-93 season to achieve this feat.
- He is the lone ACC player on the list.
- Since appearing in his first game as a freshman at Syracuse, Girard III is the second player since 2019-20 to accumulate 2,000 points, 400 rebounds, 500 assists and 375 threes in a career (Max Abmas, Texas).
- With a 23-point performance in an 85-68 win over Boise State, Joseph Girard III went over 1,700 points for his career.
- Girard notched his 300th career 3-pointer in a win over Davidson (11/12) in the 2023 Asheville Championship.

LIST OF ACC PLAYERS WITH 300 OR MORE CAREER 3-POINTERS

Pla	yer, School	Years	3FG
1.	JJ Redick, Duke	2003-06	457
2.	Curtis Staples, Virginia	1995-98	413
3.	Joseph Girard III, Clemson/Syracuse	2020-Pres.	390
4.	Dennis Scott, Georgia Tech	1988-90	351
5.	Trajan Langdon, Duke	1995-99	342
6.	Scott Wood, NC State	2010-13	334
7.	Randolph Childress, Wake Forest	1991, 93-95	329
8.	Rodney Monroe, NC State	1988-91	322
9.	Justin Gray, Wake Forest	2003-06	319
10.	Jay Williams, Duke	2000-02	313
11.	Buddy Boeheim, Syracuse	2019-22	309
12.	Tony Atkins, Georgia Tech	1999-02	301

ACC CAREER FREE THROW PERCENTAGE (minimum two years played, 200 free throws or 2.5 made/game)

,				, 5	
Pla	yer, School	Years	FT	FTA	Pct.
1.	JJ Redick, Duke	2003-06	662	726	.912
2.	Jack McClinton, Miami (Fla.)	2007-09	332	369	.900
3.	Scott Wood, NC State	2010-13	233	263	.886
	Joseph Girard III, Clemson/Syracus	e 2020-24	398	449	.886
5.	Malcolm Brogdon, Virginia	2013-16	422	482	.876
6.	Charlie Davis, Wake Forest	1969-71	578	662	.873
7.	Roger Mason, Virginia	2000-02	318	366	.869
8.	Luke Kennard, Duke	2016-17	248	286	.867
9.	Trajan Langdon, Duke	1995, 96-99	386	448	.862
10	Ion Schever Duke	2007-10	608	706	861

FREE THROW PERCENTAGE – SINGLE SEASON

2017-19 366 426 .859

11. Marcquise Reed, Clemson

IN CLEMSON HISTORY				
Rk	Name	Year	Pct.	
1.	Joseph Girard III	2023-24	.956	
2.	Shawan Robinson	2005-06	.913	
3.	Marcquise Reed	2016-17	.906	
4.	Gary Burnisky	1963-64	.898	
5.	Jim Sutherland	1966-67	.897	

THREE-POINT FIELD GOAL PERCENTAGE LEADERS IN CLEMSON HISTORY (Min. 50 Attempts)

Rk	Name	Yrs	Years	FGM	FGA	Pct.
1.	Michael Tait	2	1985-87	70	136	.515
2.	Marc Campbell	4	1980-84	37	73	.507
3.	Anthony Jenkins	4	1982-87	91	199	.457
4.	Michael Brown	1	1986-87	34	76	.447
5.	Alex Hemenway	4	2019-Pres.	124	289	.429
6.	Joseph Girard III	1	2023-24	93	219	.425
7.	Chris Whitney	2	1991-93	167	404	.413
8.	Terrence Oglesby	2	2007-09	177	448	.395
9.	Avry Holmes	2	2015-17	119	306	.389
10.	Bruce Martin	4	1991-95	129	336	.384
11.	K.C. Rivers	4	2005-09	281	729	.385

THREE-POINT FIELD GOALS MADE – SINGLE SEASON IN CLEMSON HISTORY

Rk	Name	Year	GP	Att	Made
1.	Terrell McIntyre	1998-99	35	246	99
2.	Will Solomon	2000-01	30	252	95
3.	Will Solomon	1999-00	30	248	93
	Joseph Girard III	2023-24	31	219	93
5.	Terrence Oglesby	2008-09	32	237	92
6.	K.C. Rivers	2006-07	36	223	88
7.	Chris Whitney	1992-93	30	213	87
8.	Gabe DeVoe	2017-18	35	217	86
9.	Terrence Oglesby	2007-08	34	211	85
10.	Chris Whitney	1991-92	28	191	80
	Tony Stockman	2001-02	27	220	80
	K.C. Rivers	2007-08	34	199	80
	Andre Young	2010-11	34	202	80

THREE-POINT FIELD GOALS PER GAME – SINGLE SEASON IN CLEMSON HISTORY

Rk	Name	Year	Made	GP	3Pt/G
1.	Will Solomon	2000-01	95	30	3.16
2.	Will Solomon	1999-00	93	30	3.10
3.	Joseph Girard III	2023-24	93	31	3.00
4.	Chris Whitney	1992-93	87	30	2.90
5.	Terrence Oglesby	2008-09	92	32	2.88

-- NO. 24 CENTER PJ HALL --

CLEMSON ALL-CONFERENCE CENTERS

Year	Player
2023-24	PJ Hall
1993-94	Sharone Wright
1988-90	Elden Campbell
1986-87	Horace Grant
1975-77	Tree Rollins
1938-40	Banks McFadden

HALL'S CAREER DOUBLE-DOUBLES

PJ Hall has totaled seven double-doubles this year. Hall has 14 in his career.

PJ HALL DOUBLE-DOUBLES

Date	Opponent	Points	Rebounds
2-27-24	Pittsburgh	12	10
2-10-24	at Syracuse	15	10
1-27-24	Duke	19	10
1-16-24	Georgia Tech	31	17
1-13-24	Boston College	26	11
12-3-23	at Pittsburgh	22	11
11-24-23	Alcorn State	29	10
3-10-23	Virginia	13	10
1-28-23	Florida State	17	10
1-7-23	at Pittsburgh	12	10
12-21-22	at Georgia Tech	25	10
1-25-22	at Duke	14	10
1-18-22	at Syracuse	19	11
12-11-21	vs. Drake	22	13

CLEMSON'S 30-POINT, 15-REBOUND PERFORMANCES

- PJ Hall scored a career-high 31 points and grabbed a careerbest 17 rebounds in Clemson's 93-90 double-overtime loss to Georgia Tech (1/16).
- It was just the fifth such game by a Tiger in the last 60 years. Hunter Tyson last accomplished the feat against NC State on 12/30/22 with 31 points and 15 rebounds.

CLEMSON'S 30-POINT. 15-REBOUND PERFORMANCES

Date	Player	Opponent	Pts.	Reb.
1-16-24	PJ Hall	H-Georgia Tech	31	17
12-30-22	Hunter Tyson	H-NC State	31	15
2-18-87	Horace Grant	H-Wake Forest	33	20
11-28-86	Horace Grant	H-Georgia State	30	15
12-7-64	Randy Mahaffey	H-The Citadel	31	16

CONSECUTIVE 20-POINT GAMES TO OPEN A SEASON

- PJ Hall scored 20 points in a season-opening win over Winthrop on Nov. 6 and then followed it up with a 27-point performance in a 77-76 win over UAB in the first round of the 2023 Asheville Championship.
- Hall became the first player since 1999-00 to accomplish the feat, which was done by Will Solomon. Before that, it had been since 1986-87 when the Tigers' lone ACC Player of the Year, Horace Grant, netted 20+ in games against Georgia State and Boston University.
- In total, Clemson has had six players accomplish this with just one that has advanced the streak past two games.
- The record is held by Bill Yarborough during the 1954-55 season. He scored 20+ points in the first 16 games of the season

from Dec. 1 to Feb. 5.

CONSECUTIVE 20-POINT GAMES TO OPEN THE SEASON

COMSE	CUTIVE 20-PUII	AI GAINES	IO OPEN THE S	EMOUN
Year	Player	Date	Opponent	Points
2023-24	PJ Hall	11-10-23	UAB	27
		11-6-23	Winthrop	20
1999-00	Will Solomon	11-21-99	Wofford	27
		11-19-99	ETSU	21
1986-87	Horace Grant	11-29-86	Boston U.	27
		11-28-86	Georgia State	30
1970-71	Dave Thomas	12-5-70	Mercer	20
		12-3-70	Furman	20
1963-64	Jim Brennan	12-5-63	Georgia	25
		12-3-63	North Carolina	24
1954-55	Bill Yarborough	2-5-55	NC State	28
		2-4-55	Wake Forest	24
		2-1-55	Presbyterian	29
		1-29-55	Furman	20
		1-18-55	South Carolina	46
		1-15-55	North Carolina	26
		1-11-55	Duke	25
		1-8-55	Maryland	33
		1-4-55	Tennessee Tech	23
		1-3-55	Tennessee	20
		12-17-54	Virginia	40
		12-14-54	NC State	30
		12-7-54	Georgia	33
		12-4-54	North Carolina	25
		12-3-54	Duke	21
		12-1-54	Presbyterian	34

CLEMSON PLAYERS WITH AT LEAST 28 POINTS ON THE ROAD SINCE 2010

Date Player		Opponent	Points
2-18-23	PJ Hall	Louisville	28
2-15-22	PJ Hall	Florida State	28
2-21-18	Marcquise Reed	Virginia Tech	28
2-20-16	Jaron Blossomgame	NC State	33
2-11-14	KJ McDaniels	Notre Dame	30

CLEMSON PLAYERS WITH AT LEAST 28 POINTS IN ANY GAME SINCE 2010

Date	Player	Opponent	Points
11-24-23	PJ Hall	Alcorn State	29
2-18-23	PJ Hall	at Louisville	28
2-15-22	PJ Hall	at Florida State	28
1-28-20	Tevin Mack	Syracuse	32
2-23-19	Marcquise Reed	Boston College	31
1-16-19	Marcquise Reed	Georgia Tech	30
3-23-18	Gabe DeVoe	vs. Kansas	31
2-21-18	Marcquise Reed	at Virginia Tech	28
12-13-16	Jaron Blossomgame	S.C. State	29
3-1-16	Jaron Blossomgame	Virginia	31
2-20-16	Jaron Blossomgame	at NC State	33
2-8-16	Jaron Blossomgame	Georgia State	30
3-18-14	K.J. McDaniels	Georgia State	30
2-11-14	K.J. McDaniels	at Notre Dame	30
1-27-11	Milton Jennings	Virginia Tech	28
1-21-11	Andre Young	Georgia Tech	29

HALL SCORES CAREER HIGH 31 VS. GEORGIA TECH

- PJ Hall scored 31 points in the Tigers 93-90 double-overtime loss to Georgia Tech (1/16). It set a new career high and was just the seventh game of at least 28 points by a Clemson center in the last 30 years.
- The game also marked Hall's 11th career double-double.
- The only other Clemson centers to score at least 28 points in a game since 1992 are Trevor Booker and Chris Hobbs. Booker did it twice in 2007-08, in consecutive games against Charlotte (32) and Florida State (29). Booker also had a 31-point game as a senior against Western Carolina, but he was a power forward that year. Raymond Sykes was the center in 2009-10.

HIGHEST SCORING GAMES BY CLEMSON CENTER IN THE LAST 30 YEARS laver Date Clark Communication of the Cl

Player	Date	Site-Opponent	Points
Trevor Booker	1-9-2008	H-Charlotte	32
PJ Hall	1-16-2024	H-Georgia Tech	31
Trevor Booker	1-12-2008	H-Florida State	29
PJ Hall	11-24-2023	H-Alcorn State	29
PJ Hall	2-15-2022	A-Florida State	28
PJ Hall	2-18-2023	A-Louisville	28
Chris Hobbs	11-27-2001	H-Virginia	28

HIGHEST SCORING AVERAGES BY CENTERS IN CLEMSON HISTORY

Year	Player	Height	Class	Avg.
1986-87	Horace Grant	6-10	Sr.	21.0

1987-88 Elden Campbell 6-10 So. 18.8 2023-24 18.8 PJ Hall 6-10 Sr. 1990-91 Dale Davis 17.9 6-10 Sr. 1988-89 Elden Campbell 6-10 17.5 1964-65 Randy Mahaffey 6-7 17.3 So. 1966-67 Randy Mahaffey 6-7 Sr. 16.8 1967-68 Randy Mahaffey 6-7 16.6 Jr. 1989-90 Elden Campbell 6-10 Sr. 16.4 2021-22 PJ Hall 6-10.5 15.5 1993-94 Sharone Wright 15.4 6-11 2022-23 6-10.5 PJ Hall 15.3 1992-93 Sharone Wright 6-11 15.0

-- BOBBY CONRAD (1976-80) --

FORMER TIGER ROBERT (BOBBY) CONRAD APPOINTED DIRECTOR OF THE ADMINISTRATIVE OFFICE OF U.S. COURTS

WASHINGTON, D.C. — Chief Justice John G. Roberts Jr., today announced the appointment of Judge Robert J. Conrad Jr., as the Director of the Administrative Office of the U.S. Courts, effective March 1, 2024. He will succeed Judge Roslynn R. Mauskopf who has served as Director since February 1, 2021, and who will retire from the Federal Judiciary on January 31, 2024.

Conrad was a letterman on the Clemson basketball team between 1976-77 and 1979-80. His senior year he was the starting point guard on the only Clemson men's basketball team in history to reach the Elite Eight of the NCAA Tournament.

The native of Glen Ellyn, III. was an Academic All-American and was named the ACC's James Weaver Award Winner as the league's top student-athlete over all sports. Additionally, he won Clemson University's Norris Medal as the school's Outstanding Student.

Judge Conrad graduated magna cum laude from Clemson University in 1980, and earned his law degree from the University of Virginia School of Law.

Conrad was inducted into the Clemson Athletic Hall of Fame in 1993 and received a Distinguished Service Award from the Clemson Alumni Association in 2015.

The Director of the Administrative Office is the chief administrative officer of the federal courts.

The Director serves under the direction of the Judicial Conference of the United States, the principal policy-making body for the federal court system. The Chief Justice is the presiding officer of the Conference, which is composed of the chief judges of the 13 courts of appeals, a district judge from each of the 12 geographic circuits, and the chief judge of the Court of International Trade. The Chief Justice selects the Director

"I welcome Judge Conrad to his new position. His long service to our branch in many important capacities makes him well-suited to lead the AO in tackling the issues that the Judiciary faces now and in the years ahead."

Judge Conrad currently serves as a Senior Judge of the United States District Court for the Western District of North Carolina. Appointed to the bench in June 2005, Judge Conrad served as Chief Judge from 2006 to 2013. Prior to taking the bench, Judge Conrad served for fifteen years in the United States Attorney's Office for the Western District of North Carolina including as the United States Attorney from 2001 to 2004.

In accepting this appointment, Judge Conrad said, "I am grateful and humbled by Chief Justice Roberts' selection of me to serve as Director of the Administrative Office of the U.S. Courts. I will strive for excellence in the performance of this role. Over mearly 20 years of service as a judge, I have witnessed the devotion to the rule of law and the sacrificial commitment to serve the judiciary extended by the men and women of the Judicial Branch. I look forward to working with them to meet the challenges ahead."

In accordance with 28 U.S.C. §133(b), Judge Conrad will assume full-time responsibility for the management of the Administrative Office, which has over 1,000 employees, and for providing administrative support to 2,400 judicial officers, and over 28,000 court employees and Federal Defender employees. He will serve as liaison for the Judicial Branch in its relations with Congress, including working with congressional committees to secure the Judiciary's annual appropriation and executing the Judiciary's budget.

CLEMSON VS. BOSTON COLLEGE JANUARY 13, 2024 CLEMSON, S.C.

NC44

Official Basketball Box Score - Final Boston College at Clemson 01/13/24 Littlejohn Coliseum, Genson 2023-24 Genson Men's Basketball Game Time: 3:00 FM Game Duration: 1:50

Officials: Pat Driscoll, Clarence Armstrong, Jeff Pon

Bosto	on College - 78	R	ecord: 1	10-6 (1-4	l)												
			FG	3P	FT	Re	bοι	ınds	Fo	uls	TD	40	то	СТ	Blo	cks	+/-
NO.	Name	Min	M-A	M-A	M-A	OR	DR	TOT	PF	FD	IP	AS	10	31	BS	BA	- /-
21	Devin McGlockton F	30:51	2-6	0-1	1-2	2	2	4	5	2	5	1	2	0	0	0	-10
31	Elijah Strong F	26:16	6-9	2-3	0-0	1	3	4	1	2	14	0	1	0	0	0	-4
1	Claudell Harris Jr. G	35:45	7-16	2-8	1-1	0	1	1	2	1	17	2	1	2	0	0	-11
3	Jaeden Zackery G	36:07	8-12	2-4	0-1	0	2	2	3	3	18	6	1	2	0	1	-7
45	Mason Madsen G	30:00	4-8	2-3	4-4	0	5	5	3	2	14	0	0	1	0	2	-2
00	Chas Kelley III	20:37	2-4	2-3	2-4	0	1	1	0	3	8	2	2	2	0	1	-2
13	Donald Hand Jr.	20:25	1-4	0-3	0-0	1	4	5	2	1	2	0	1	0	0	0	-19
Tea	m					1	0	1			0		0				
Tota	als		30-59	10-25	8-12	5	18	23	16	14	78	11	8	7	0	4	-11

Shooting By Period							
1 st	FG%	13-31	41.9%				
	3PT%	3-12	25.0%				
	FT%	6-9	66.7%				
2 nd	FG%	17-28	60.7%				
	3PT%	7-13	53.8%				
	FT%	2-3	66.7%				
	FG%	30-59	50.8%				
	3PT%	10-25	40.0%				
	FT%	8-12	66.7%				
	Dead B	all Rebo	unds: 0, 1				

Technical Fouls: NONE

Clemson - 89 Record: 12-4 (2-3)

			FG	3P	FT	Re	bou	ınds	Fo	uls	тр	24	то	ет	Blo	cks	+/-
NO.	Name	Min	M-A	M-A	M-A	OR	DR	TOT	PF	FD		?	.0	5	BS	BA	/-
4	lan Schieffelin F	16:37	3-5	0-1	1-1	3	3	6	4	1	7	1	2	0	0	0	-4
21	Chauncey Wiggins F	20:38	2-5	0-2	3-3	1	2	3	1	1	7	1	0	0	1	0	7
24	PJ Hall F	32:13	10-18	0-2	6-6	2	9	11	0	5	26	0	1	1	2	0	6
1	Chase Hunter G	29:07	2-5	1-2	2-3	1	3	4	1	2	7	2	0	0	0	0	8
11	Joseph Girard III G	34:21	8-16	5-11	5-6	0	6	6	1	5	26	1	1	1	1	0	0
2	Dillon Hunter	20:39	1-2	1-1	0-0	0	1	1	3	0	3	1	1	1	0	0	10
10	RJ Godfrey	19:27	5-6	0-0	1-3	1	2	3	2	2	11	1	1	1	0	0	10
0	Josh Beadle	25:24	1-2	0-1	0-0	1	2	3	2	0	2	3	2	0	0	0	18
33	Bas Leyte	01:34	0-0	0-0	0-0	0	0	0	0	0	0	0	1	0	0	0	0
Tear	n					1	0	1			0		0				
Tota	als		32-59	7-20	18-22	10	28	38	14	16	89	10	9	4	4	0	11
	Technical Fouls: NONE																

Shooting By Period									
1st FG%	14-33	42.4%							
3PT%	4-13	30.8%							
FT%	12-14	85.7%							
2nd FG%	18-26	69.2%							
3PT%	3-7	42.9%							
FT%	6-8	75%							
GMFG%	32-59	54.2%							
3PT%	7-20	35.0%							
FT%	18-22	81.8%							
	- II D - I								

Dead Ball Rebounds: 2, 0

 BC
 CU

 Biggest lead
 5 (1 st 16:54)
 19 (2 nd 8:30)

 Best Scoring Run
 5 (1 st 16:54)
 10 (1 st 12:47)

 Lead Changes
 1

 Times Tied
 2

 Time with Lead
 03:15
 34:31

Points from	BC	CU
Turnovers	14	6
Paint	26	44
Second Chance	7	15
Fast Breaks	13	5
Bench	10	16

Perio	d by F	Period	Scoring
	1st	2nd	TOT
вс	35	43	78
CU	44	45	89

12

O JOSH BEADLE

G • 6-3.5 • 180 • CARDINAL NEWMAN (S.C.) • R-SOPHOMORE

LAST FIVE GAMES

				F	ield Go	als		3-PT						Rebound	s							
Date	Opponent	W/L	Min.	FG	FGA	Pct.	FG	FGA	Pct.	FT	FTA	Pct.	OR	DR	TOT	PF	Α	TO	Blk	Stl	+/-	Pts.
2/24	Florida State	W	11	1	2	.500	0	0	.000	2	2	1.000	0	0	0	0	1	1	0	0	5	4
2/27	Pittsburgh	W	17	4	8	.500	0	2	.000	0	0	.000	1	2	3	4	1	2	0	0	5	8
3/2	Notre Dame	L	16	0	1	.000	0	1	.000	2	2	1.000	0	1	1	2	2	2	0	0	-4	2
3/5	Syracuse	W	1	0	0	.000	0	0	.000	0	0	.000	0	0	0	0	0	0	0	0	0	0
3/9	Wake Forest	L	10	1	1	1.000	0	0	.000	0	0	.000	0	0	0	0	1	1	0	0	-4	2

Notes

- Career high 12 points on 4-of-6 shooting at Florida State (1/20). Both career highs in his career have come against the Seminoles (previous high of 10 came vs. FSU).
- Played a season high 27 minutes against FSU and made a career high four free throws
- Season high eight points in win over Queens (12/22). Finished 3-3 from the field.
- Then-season-high six points in win at Alabama (11/28). Finished 3-3 from the field.
- Provided a much needed spark into the Clemson lineup against Davidson (11/12). Scored five points in eight minutes to get the Tigers going offensively in the first half.



Career

- Played in 33 games last season, making two starts and averaged 12.8 minutes per contest.
- First career points came in a win over USC Upstate (11/15/22).
- Scored a career-high 10 points in a win over Florida State (2/15/23). Finished 4-for-6 from the floor,
- 1-2 from three and at the foul line. Added two assists and one steal.
- Totaled three assists on four occasions and finished with 28 overall. Also collected to steals and six blocks. He blocked a career-best two in an overtime win over Penn State (11/29/22).
- Redshirted the 2021-22 season and served as scout team point guard.
- Rated a three-star prospect prior to arriving at Clemson.
- Averaged 16.9 points, 6.2 rebounds, 3.8 assists and 1.4 steals per game at Cardinal Newman.
- $\bullet~$ Won back-to-back SCISA Class 3A Championships and led the $\overline{\rm team}$ in scoring. Eclipsed 1,000 career points.
- . Beadle chose Clemson over Wake Forest and VCU.

2023-24 SEASON HIGHS		CAREER HIGHS
12 at Florida State (1/20/24)	.PTS.	
4, 2x, last vs. Pittsburgh (2/27/24)	FG	4, 3x, last at Florida State (1/20/24)
1, 2x, last vs. Queens (12/22/23)	.3FG.	
4 at Florida State (1/20/24)	FT	
1, 2x, last at Florida State (1/20/24)	OR	
3 at Virginia Tech (1/10/24)	DR	
3, 4x, last vs. Pittsburgh (2/27/24)	. TOT .	
3, 2x, last vs. Boston College (1/13/24)	AST.	
2 vs. Radford (12/29/23)	.STL.	
1 vs. North Carolina (1/6/24)	.BLK.	2 vs. Penn State (11/29/22)
27 at Florida State (1/20/24)	.MIN.	29 vs. NC State (12/30/22)

Player Facts

Major: Parks, Recreation, Tourism Management Birthday: March 4, 2003 Instagram: @jbeadle0

Full bio, game-by-game stats, career stats and NIL opportunities available:

CLEMS#NTIGERS.COM

Career St	tats																							
Year	GP	GS	Min.	FG	FGA	Pct.	FG	FGA	Pct.	FT	FTA	Pct.	OR	DR	TOT	Avg.	PF	DQ	Α	TO	Blk	Stl	Pts.	Avg.
2021-22											F	REDSHIR	Г											
2022-23	33	2	421	32	86	.372	6	28	.214	7	11	.636	2	32	34	1.0	51	1	28	31	6	10	77	2.3
2023-24	29	0	331	35	74	.473	3	21	.143	20	30	.667	4	26	30	1.0	28	0	26	20	1	6	93	3.2
TOTAL	62	2	753	67	160	.419	9	49	.184	27	41	.659	6	58	64	1.0	79	1	54	51	7	16	170	2.7

1 CHASE HUNTER

G • 6-4.5 • 200 • WESTLAKE (GA.) • R-SENIOR

LAST FIVE GAMES

1				F	ield Go	als		3-P1						Rebound	S							
Date	Opponent	W/L	Min.	FG	FGA	Pct.	FG	FGA	Pct.	FT	FTA	Pct.	OR	DR	TOT	PF	Α	TO	Blk	Stl	+/-	Pts.
2/24	Florida State	W	36	6	12	.500	2	5	.400	2	3	.667	1	1	2	2	4	3	0	0	11	16
2/27	Pittsburgh	W	36	4	7	.571	1	3	.333	6	6	1.000	0	0	0	2	2	1	0	1	10	15
3/2	Notre Dame	L	33	1	8	.125	0	3	.000	2	2	1.000	0	3	3	2	0	2	1	0	-6	4
3/5	Syracuse	W	37	7	14	.500	3	8	.375	0	0	.000	0	1	1	3	3	1	0	0	21	17
3/9	Wake Forest	L	36	5	10	.500	2	6	.333	5	5	1.000	0	0	0	3	3	2	0	1	-7	17

Notes

- Season-high +39 in 16 point, five assist performance against Radford (12/29).
- Played in 100th career game against Davidson (11/12)

Career

- Turned in a career year offensively for the Tigers, helping propel the team to 23 wins and 14 league wins.
- $\bullet~$ Averaged 13.8 points, 3.0 rebounds, 4.5 assists and 0.5 steals per game, while adding in 0.3 blocks per game.
- Shot 41.0 percent from the floor and 35.6 percent from three, while adding in 81.3 percent from the free throw line.
- $\bullet\,$ Posted a 138:70 assist-to-turnover ratio last season, including 17 steals and eight blocks.
- Posted double-digit points in 26 contests, including 20+ points four times.
- Scored a career-high 26 points at Florida State (Jan. 28), which included the game-winning three-point play. He finished 7-for-12 from the floor, 2-for-5 from three and 10-for-11 from the foul line. The 10 made free throws tied a career high.
- Posted his first career double-double with a 13-point, 11-assist performance in a win over Syracuse (Feb. 22). It marks just the third such double-double (points/assists) under Brad Brownell at Clemson (Marcquise Reed and Clyde Trapp).
- Had six games garnering at least five rebounds, including a career-best-tying seven against Louisville (Jan. 11). He also had 13 games of at least five assists, while assuming the point guard role for the first time in his career last season.
- Hunter chose Clemson over Georgia, Virginia, Oklahoma and Michigan State.

0	.000	0	1	1	3	3	1	0	0	21	17
5	1.000	0	0	0	3	3	2	0	1	-7	17
	2023-24	SEASO	N HIGHS						CA	REER H	IGHS
	20 vs. Mi	ami (Fla	.) (2/14/24	1)	PTS			. 26 at F	lorida S	tate (1/2	8/23)
	8 vs. Nor	th Caroli	ina (1/6/24	1)	FG			. 10 vs. '	Wake Fo	rest (2/2	3/22)
	5 vs. Mia	mi (Fla.)	(2/14/24)		3FG		5, 2x,	last vs.	Miami (F	la.) (2/1	4/24)
E	8. 2x. las	t at Flori	ida State (1/20/24) FT			. 10 at F	lorida S	tate (1/2	8/23)

Player Facts

Major: Parks, Recreation, Tourism Management (Graduated December 2022)
Birthday: April 8, 2001
Instagram: @chasehun1er

Full bio, game-by-game stats, career stats and NIL opportunities available:

CLEMS#NTIGERS.COM

Career St	ats																							
Year	GP	GS	Min.	FG	FGA	Pct.	FG	FGA	Pct.	FT	FTA	Pct.	OR	DR	TOT	Avg.	PF	DQ	Α	то	Blk	Stl	Pts.	Avg.
2019-20	9	4	175	17	45	.378	7	23	.304	7	11	.636	1	8	9	1.0	17	0	14	12	0	7	48	5.3
2020-21	24	4	337	28	90	.311	5	35	.143	8	12	.667	6	23	29	1.2	27	0	22	19	3	10	69	2.9
2021-22	33	15	749	78	173	.451	20	58	.345	45	60	.750	16	72	88	2.7	57	0	60	33	6	15	221	6.7
2022-23	31	31	994	144	351	.410	48	135	.356	91	112	.813	7	86	93	3.0	69	1	138	70	8	17	427	13.8
2023-24	31	31	1011	134	315	.425	42	126	.333	80	92	.870	15	59	74	2.4	55	0	91	52	9	18	390	12.6
TOTAL	128	85	3266	401	974	.412	122	377	.324	231	287	.805	45	248	293	2.3	225	1	325	186	26	67	1155	9.0

2 DILLON HUNTER

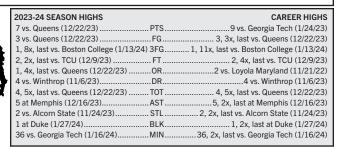
G • 6-3.5 • 187 • WESTLAKE (GA.) • SOPHOMORE

LAST FIVE GAMES

				F	ield Go	als		3-PT						Rebound	s							\neg
Date	Opponent	W/L	Min.	FG	FGA	Pct.	FG	FGA	Pct.	FT	FTA	Pct.	OR	DR	TOT	PF	Α	TO	Blk	Stl	+/-	Pts.
2/24	Florida State	W	9	1	1	1.000	0	0	.000	3	4	.750	0	1	1	1	0	0	1	0	-3	5
2/27	Pittsburgh	W	5	0	1	.000	0	0	.000	0	0	.000	0	0	0	0	0	1	0	0	-3	0
3/2	Notre Dame	L	11	1	3	.333	0	2	.000	0	0	.000	0	2	2	1	1	0	0	0	5	2
3/5	Syracuse	W	6	0	1	.000	0	0	.000	0	0	.000	0	1	1	0	0	1	0	0	-6	0
3/9	Wake Forest	L	1	0	1	.000	0	0	.000	0	0	.000	0	0	0	0	0	0	0	0	0	0

Career

- Appeared in 33 games and made three starts as a freshman.
- Played 12.0 minutes per game, averaging 1.4 points, 1.2 rebounds and 1.2 assists per game
- Scored career-high nine points in a win over Georgia Tech (Jan. 24). He finished 3-for-5 from the floor, 1-for-1 from three and 2-for-2 at the foul line. Also added two assists and one steal.
- Finished with 11 games of two or more assists, including a career-high five in a win at Florida State (Jan. 28). He totaled four on two separate occasions.
- He is the younger brother of current Tiger Chase Hunter, and was ranked No. 64 in the ESPN 100 and rated a four-star prospect.
- Hunter chose Clemson over Baylor, Auburn, Florida State, Kentucky, Georgia and Georgia Tech.



Player Facts

Major: Parks, Recreation, Tourism Management Birthday: April 16, 2003

Instagram: @dillonnhunter

Full bio, game-by-game stats, career stats and NIL opportunities available:

CLEMS#NTIGERS.com

Career St	ats																							
Year	GP	GS	Min.	FG	FGA	Pct.	FG	FGA	Pct.	FT	FTA	Pct.	OR	DR	TOT	Avg.	PF	DQ	Α	TO	Blk	Stl	Pts.	Avg.
2022-23	33	3	395	17	57	.298	3	20	.150	9	15	.600	5	35	40	1.2	34	0	40	22	1	14	46	1.4
2023-24	31	1	472	30	76	.395	9	32	.281	8	18	.444	7	44	51	1.6	36	1	43	14	2	14	77	2.5
TOTAL	64	4	867	47	133	.353	12	52	.231	17	33	.515	12	79	91	1.4	70	1	83	36	3	28	123	1.9

3 JAKE HEIDBREDER (HIDE-breeder)

G • 6-5.5 • 180 • FLOYD CENTRAL HS (IND.) • JUNIOR

LAST FIVE GAMES

ш					- 1	rield Go	ials		3-P1						Rebound								
Ш	Date	Opponent	W/L	Min.	FG	FGA	Pct.	FG	FGA	Pct.	FT	FTA	Pct.	OR	DR	TOT	PF	Α	TO	Blk	StI	+/-	Pts.
Ш																							

Notes

Redshirting the 2023-24 season.

Career

- 2023 All-Mountain West Third Team, Mountain West Freshman of the Week (Jan. 3, 2022)
- 303 points in 2022 was then-Air Force freshman record in MW era (4th all-time).
- 194 points in MW play in 2022 is an Air Force freshman record.
- 2022 Academic All-Mountain West, 2022 Mountain West Scholar-Athlete,
 2023 College Sports Communicators, (CSC) Academic All-District, 2022-23 (Air Force)
- 2023 All-Mountain West Third Team (first sophomore to earn All-MW at Air Force since 2013).
- Team-leading 15.1 ppg., Fourth in Mountain West with 75 three's made. 75 three's seventh best in a season at Air Force.
- $\bullet \quad \text{Finished last season 32-for-52 (.615) from the floor in his last five games, including 15-for-30 (.500) from three.}$
- $\bullet \quad \text{Led team in scoring 17 times and scored 20+ points six times. Shooting splits of .483/.399/.867}\\$
- Led team in scoring in MW play, averaging 14.2 ppg.
- Collegiate Hoops Roadshow All-Tournament Team
- Led Floyd Central to its first section title in 31 years as a junior, averaged 19.9 ppg as a senior and scored 1,228 career points.
- Scored career-high 44 points in final regular season game of high school career.
- 3x first-team All-Hoosier Hills Conference. Indiana Junior All-Star, Indiana Basketball Coaches Association Large School All-State Team and All-State honorable mention by AP.

2023-24 SEASON HIGHS		CAREER HIGHS
	PTS	27 vs. South Dakota (12/6/22)
	FG	11 vs. New Mexico (2/10/23)
	3FG	5 at UNLV (3/8/23)
	FT	11 vs. Delaware (11/11/22)
	OR	4 at San Jose St. (1/25/22)
	DR	8 at UNLV (3/8/23)
	TOT	9 at UNLV (3/8/23)
	AST	7 at Utah St. (2/14/23)
	STL	
	BLK	
	MIN	45 at UNLV (3/8/23)

Player Facts

Major: Economics Birthday: March 5, 2003

Instagram: @jakeheidbreder

Full bio, game-by-game stats, career stats and NIL opportunities available:

CLEMS#NTIGERS.COM

Career St	ats			Fi	eld Go	als	;	3-PT						Rebound	s									
Year	GP	GS	Min.	FG	FGA	Pct.	FG	FGA	Pct.	FT	FTA	Pct.	OR	DR	TOT	Avg.	PF	DQ	Α	TO	Blk	Stl	Pts.	Avg.
2021-22*	29	29	988	106	213	.498	44	116	.379	47	59	.797	25	69	94	3.2	72	1	56	36	3	15	303	10.4
2022-23*	32	32	1042	168	344	.488	75	188	.399	72	83	.867	13	93	106	3.3	63	1	53	54	1	19	483	15.1
2023-24												F	REDSHIRT	Γ										
TOTAL	61	61	2030	274	557	.492	119	304	.391	119	142	.838	38	162	200	3.3	135	2	109	90	4	34	786	12.9
* Games play	yed at Ai	r Force																						

IAN SCHIEFFELIN (CHEF-lynn)

F • 6-8 • 238 • GRAYSON (GA.) • JUNIOR

LAST FIVE GAMES

				F	ield Go	als		3-PT						Rebound	s							
Date	Opponent	W/L	Min.	FG	FGA	Pct.	FG	FGA	Pct.	FT	FTA	Pct.	OR	DR	TOT	PF	Α	TO	Blk	Stl	+/-	Pts.
2/24	Florida State	W	27	1	6	.167	0	1	.000	1	2	.500	2	9	11	4	2	2	2	0	8	3
2/27	Pittsburgh	W	31	5	9	.556	1	2	.500	4	5	.800	2	10	12	2	3	0	0	0	8	15
3/2	Notre Dame	L	36	5	9	.556	0	1	.000	0	0	.000	2	12	14	4	3	0	0	1	-6	10
3/5	Syracuse	W	36	5	5	1.000	1	1	1.000	5	5	1.000	5	11	16	1	3	2	0	2	14	16
3/9	Wake Forest	L	27	2	7	.286	1	2	.500	0	0	.000	2	4	6	3	0	0	0	0	-21	5

Notes

- Ninth career double-double with (16p/16r) vs. Syracuse (3/5).
- New season-high seven made field goals at Virginia Tech (1/10).
- Career highs in blocks (5) and steals (4) vs. UNC (1/6)
- Set a new season high with seven offensive rebounds and career-high with 17 rebounds in win at Pittsburgh (12/3).
- Tied his then-career high with 14 rebounds at Alabama (11/28).
- Opened the season with 16 and seven against Winthrop (11/6).

Career

- · Appeared in 34 games and made 22 starts (both career highs), while averaging a career-best 19.8 minutes per contest.
- Averaged career highs in points (5.5), rebounds (4.1), assists (1.9), field goal percentage (51.1) and 3-point percentage (33.3).
- · Totaled five double-digit scoring games, one double-digit rebounding game, his first career doubledouble and 10 games with at least three assists.
- First career double double came in the season opener against The Citadel (Nov. 7). Scored 20 points and collected 14 rebounds, including nine on the offensive glass.
- The nine offensive rebounds were the most for a Tiger since James Mays had 10 at Maryland on Jan. 13, 2007. It was the most by a Tiger in Littlejohn Coliseum since Sharrod Ford had 10 vs. Georgia Tech on Feb. 28, 2004.
- Produced a big game in a 72-64 win over Duke (Jan. 14). Posted six points, eight rebounds and six assists, while drawing a career-high three charges. He was just one charge off from the program record of four in a game. He played a career-high 36 minutes against the Blue Devils.
- · Of his five double-digit scoring games, two came in back-to-back contests against Notre Dame (March 4) and NC State in the ACC Tournament (March 9).
- Schieffelin chose Clemson over Virginia Tech and Dayton

2023-24 SEASON HIGHS		CAREER HIGHS
20 vs. Georgia Tech (1/16/24)	PTS	20, 2x, last vs. Georgia Tech (1/16/24)
7, 2x, last vs. Georgia Tech (1/16/24)FG	
2 vs. Winthrop (11/6/23)	3FG	3 vs. NC State (3/9/23)
6, 2x, last vs. Georgia Tech (1/16/24) FT	
8 vs. Georgia Tech (1/16/24)	OR	
11, 2x, last vs. Syracuse (3/5/24)	DR	11 at Alabama (11/28/23)
17 at Pittsburgh (12/3/23)	TOT	17 at Pittsburgh (12/3/23)
5 vs. TCU (12/9/23)	AST	
4 vs. North Carolina (1/6/24)	STL	4 vs. North Carolina (1/6/24)
5 vs. North Carolina (1/6/24)	BLK	5 vs. North Carolina (1/6/24)
38 vs. Georgia Tech (1/16/24)	MIN	38 vs. Georgia Tech (1/16/24)

Player Facts

Major: Management Birthday: March 1, 2003 Instagram: @ian4schieff

Full bio, game-by-game stats, career stats and NIL opportunities available:

Career St	tats																							
Year	GP	GS	Min.	FG	FGA	Pct.	FG	FGA	Pct.	FT	FTA	Pct.	OR	DR	TOT	Avg.	PF	DQ	Α	TO	Blk	Stl	Pts.	Avg.
2021-22	30	7	349	34	86	.395	5	16	.313	20	28	.714	28	56	84	2.8	48	1	27	22	6	7	93	3.1
2022-23	34	22	672	72	141	.511	9	27	.333	33	48	.688	41	100	141	4.1	62	1	64	37	9	11	186	5.5
2023-24	31	31	837	113	195	.579	19	36	.528	56	73	.767	89	209	298	9.6	84	2	68	38	15	19	301	9.7
TOTAL	95	60	1858	219	422	.519	33	79	.418	109	149	.732	158	365	523	5.5	194	4	159	97	30	37	580	6.1

JACK CLARK

F • 6-10 • 207 • CHELTENHAM HS (PA.) • GRADUATE

LAST FIVE **GAMES**

l					ield Go	oals		3-P1						Rebound	S							
Date	Opponent	W/L	Min.	FG	FGA	Pct.	FG	FGA	Pct.	FT	FTA	Pct.	OR	DR	TOT	PF	Α	TO	Blk	Stl	+/-	Pts.
2/21	Georgia Tech	W	27	3	6	.500	2	4	.500	0	0	.000	1	4	5	1	4	1	1	1	21	8
2/24	Florida State	W	33	0	5	.000	0	3	.000	1	2	.500	3	8	11	1	1	2	1	1	9	1
2/27	Pittsburgh	W	35	1	2	.500	0	1	.000	0	0	.000	0	9	9	1	1	1	0	0	15	2
3/5	Syracuse	W	28	3	6	.500	1	3	.333	0	0	.000	0	1	1	2	5	1	1	3	15	7
3/9	Wake Forest	L	33	4	5	.800	2	3	.667	0	0	.000	0	3	3	2	0	1	0	2	-6	10

Notes

• Best game in return to Clemson rotation on 1/20 with seven points, seven rebounds and four assists in win at Florida State.

Career

 Made return to lineup on 2/11 at Boston College after missing previous 10. games due to injury suffered at end of Clemson game (Dec. 30, 2022).

Stuffed stat sheet with 14 points, 9 rebounds and a career-high 6 assists in win over Louisville (Dec. 22). Posted a double-double with 10 points/10 rebounds and added a career-high 5

steals in win over Campbell (Nov. 11) Made NC State debut on Nov. 7 vs. Austin Peay and had 15 points, 7 rebounds, 3

steals and a career-high tying 2 blocks

Averaged 12.0 points per game last season at La Salle

* Games played at La Salle; ^ Games played at NC State

- Scored career-high 30 points on 13-of-19 shooting at Duquesne on 3/5/22
- Averaged 12.0 points per game, improving the number to 13.7 points in conference play at La Salle
- In 2020-21, returned from injury to play in 24 games, including 19 starts. Led Explorers in scoring (9.9 ppg) and ranked second in rebounding (5.2 rpg).
- Medical redshirt in 2019-20.
- Jack's grandfather, John Parker, was one of the first black referees in the NBA. The day he debuted as a referee in 1969, his first game was also the professional debut of Kareem Abdul-Jabbar. It was a nationally televised game on ABC's Wide World of Sports.

2023-24 SEASON HIGHS		CAREER HIGHS
8, 2x, last vs. NC State (2/17/24)	PTS.	
3, 3x, last vs. Syracuse (3/5/24)	FG	
2 vs. Winthrop (11/6/23)	3FG.	5 at St. Joseph's (1/17/22)
4 at North Carolina (2/6/24)	FT	
3, 3x, last vs. Florida State (2/24/24)	OR	5, 3x, last at Duke (2/28/23)
7 at Syracuse (2/10/24)	DR	
11 vs. Florida State (2/24/24)	TOT.	13, 2x, last vs. St. Joseph's (3/9/22)
5 vs. Syracuse (3/5/24)	AST.	6 vs. Louisville (12/22/22)
3 vs. Syracuse (3/5/24)	STL .	5 vs. Campbell (11/11/22)
2 vs. Miami (Fla.) (2/14/24)	BLK.	
35 vs. Pittsburgh (2/27/24)	MIN.	

Player Facts

Major: Athletic Leadership Birthday: February 14, 2000 Instagram: @jack5clark

Career St	ats			F	ield Go	als		3-PT						Rebound	s									
Year	GP	GS	Min.	FG	FGA	Pct.	FG	FGA	Pct.	FT	FTA	Pct.	OR	DR	TOT	Avg.	PF	DQ	Α	TO	Blk	Stl	Pts.	Avg.
2018-19*	9	1	242	28	68	.412	16	39	.410	23	30	.767	13	26	39	4.3	20	0	10	10	2	9	95	10.6
2020-21*	24	19	619	91	231	.394	32	116	.276	23	29	.793	28	96	124	5.2	53	1	28	47	7	22	237	9.9
2021-22*	30	23	912	133	346	.384	48	161	.298	47	59	.797	51	124	175	5.8	48	1	49	57	7	35	361	12.0
2022-23^	23	17	618	79	181	.436	28	97	.289	21	25	.840	46	112	158	6.9	48	2	35	11	9	39	207	9.0
2023-24	20	12	435	30	80	.375	13	44	.295	11	14	.786	21	75	96	4.8	28	0	27	12	11	15	84	4.2
TOTAL	106	72	2829	361	906	.398	137	457	.300	125	157	.796	159	433	592	5.6	207	4	149	137	36	120	984	9.3

10 F • 6-8 • 228 • NORTH GWINNETT (GA.) • SOPHOMORE **RJ GODFREY**

LAST **FIVE GAMES**

				F	ield Go	als		3-PT						Rebound	s							
Date	Opponent	W/L	Min.	FG	FGA	Pct.	FG	FGA	Pct.	FT	FTA	Pct.	OR	DR	TOT	PF	Α	TO	Blk	Stl	+/-	Pts.
2/24	Florida State	W	22	4	5	.800	0	0	.000	4	4	1.000	1	5	6	3	0	1	2	2	12	12
2/27	Pittsburgh	W	15	1	4	.250	0	0	.000	0	2	.000	1	1	2	1	1	1	0	0	-5	2
3/2	Notre Dame	L	8	0	0	.000	0	0	.000	0	0	.000	0	0	0	0	0	0	0	0	-9	0
3/5	Syracuse	W	10	0	1	.000	0	0	.000	2	2	1.000	1	2	3	1	0	0	1	0	1	2
3/9	Wake Forest	L	10	2	2	1.000	0	0	.000	1	1	1.000	1	3	4	3	1	1	0	1	6	5

Notes

- Career high 19 points on a career best eight field goals vs. Queens (12/22/23).
- Appeared in 33 games last season, including one start against NC State (Dec. 30). He averaged 9.4 minutes per contest.
- Averaged 3.2 points, 2.1 rebounds and 0.3 assists per game. He shot 59.7 percent from the floor and 33.3 percent from three.
- Scored a career-high 10 points in a win at Virginia Tech (Jan. 4). Hit two huge 3-pointers and finished 4-for-5 from the floor in the victory. The two made threes were a season high.
- · Produced 10 games of 3 or more rebounds, including a career high eight at Boston College (Jan. 31).
- He also had three offensive rebounds earlier in the year against Loyola Chicago (Dec. 10).
- Steady contributor off the Tiger bench all season long, giving great minutes, scoring punches, rebounding and rim protection. He blocked 17 shots last season which was second on the team behind All-ACC center PJ Hall.
- Finished a stretch of games 13-for-16 from the floor from Dec. 17 to Jan. 11.
- The gap of games included his 4-for-5 against Virginia Tech and also a 3-for-3 game at Louisville (Jan. 11).
- Godfrey is a 6-7, 225-pound forward from Suwanee, Ga. and is rated as a three-star prospects by 247Sports (#130) and Rivals (#135).
- Godfrey averaged 16.0 points, 9.0 rebounds, 4.0 assists and 3.0 blocks per game last season. He is the rated the No. 5 player in the state of Georgia.
- His father, Randall Godfrey, is an 11-year NFL veteran who played linebacker for the Dallas Cowboys, Tennessee Titans, Seattle Seahawks, San Diego Chargers and the Washington Football Team.
- Godfrey chose Clemson over Ole Miss, Texas Tech, Georgia Tech, Utah and Georgia.

2023-24 SEASON HIGHS		CAREER HIGHS
19 vs. Queens (12/22/23)	PTS	
8 vs. Queens (12/22/23)	FG	
1 vs. Winthrop (11/6/23)	3FG	
4, 2x, last vs. Florida State (2/24/2	24)FT	4, 2x, last vs. Florida State (2/24/24)
4, 2x, last vs. Radford (12/29/23).	OR	4 vs. Boise State (11/19/23)
7 vs. TCU (12/9/23)	DR	7 vs. TCU (12/9/23)
10 vs. TCU (12/9/23)	TOT	
3 at Duke (1/27/24)	AST	3 at Duke (1/27/24)
2, 2x, last vs. Florida State (2/24/2	24) STL	2, 2x, last vs. Florida State (2/24/24)
4 vs. Boise State (11/19/23)	BLK	4 vs. Boise State (11/19/23)
26 vs. Davidson (11/12/23)	MIN	26 vs. Davidson (11/12/23)

Player Facts

Major: Parks, Recreation, Tourism Management Birthday: June 10, 2003 Instagram: @randallgodfrevi

Full bio, game-by-game stats, career stats and NIL opportunities available:

F • 6-2 • 189 • GLENS FALLS HS (N.Y.) • GRADUATE

Career St	ats																							
Year	GP	GS	Min.	FG	FGA	Pct.	FG	FGA	Pct.	FT	FTA	Pct.	OR	DR	TOT	Avg.	PF	DQ	Α	TO	Blk	Stl	Pts.	Avg.
2022-23	33	1	310	43	72	.597	3	9	.333	17	26	.654	22	47	69	2.1	50	1	11	25	17	8	106	3.2
2023-24	31	0	477	79	133	.594	2	6	.333	23	41	.561	28	75	103	3.3	62	1	24	31	18	14	183	5.9
TOTAL	64	1	787	122	205	.595	5	15	.333	40	67	.597	50	122	172	2.7	112	2	35	56	35	22	289	4.5

LAST FIVE **GAMES**

				F	ield Go	als		3-PT						Rebound	s							
Date	Opponent	W/L	Min.	FG	FGA	Pct.	FG	FGA	Pct.	FT	FTA	Pct.	OR	DR	TOT	PF	Α	TO	Blk	Stl	+/-	Pts.
2/24	Florida State	W	30	5	12	.417	4	11	.364	10	10	1.000	0	0	0	1	0	3	0	0	8	24
2/27	Pittsburgh	W	22	5	6	.833	3	3	1.000	2	2	1.000	0	0	0	3	0	3	0	0	2	15
3/2	Notre Dame	L	31	3	12	.250	2	8	.250	3	3	1.000	1	1	2	1	2	1	0	1	-6	11
3/5	Syracuse	W	36	5	8	.625	4	7	.571	7	7	1.000	0	3	3	3	4	1	0	0	15	21
3/9	Wake Forest	L	34	4	11	.364	2	8	.250	4	4	1.000	1	3	4	0	2	0	0	2	1	14

Notes

11

Girard netted a season-best 26 points in win over Boston College (1/13).

JOSEPH GIRARD III

- Previous high was 25 points in a win at Pitt (12/3).
- Girard III scored a then-season-high 23 points on nine field goals, including three 3-pointers in a win over Boise State (11/19). Tallied four rebounds and three assists.
- Became just the 15th player since the 1992-93 season to accumulate 1,800+ points, 325+ 3-pointers and 475+ assists in a career. Girard is the lone ACC
- representative. Since appearing in his first game as a freshman at Syracuse, Girard III is one of just two players since 2019-20 to accumulate at least 1,800 points, 475 assists
- and 325 threes. He's joined by Antoine Davis (Detroit). • Girard III netted a season-best 17 points in the Tigers win over Davidson (11/12) and he finished with six field goals, five from 3-point range. Added five assists.

Career

- Girard was one of 20 players named to the Jerry West Award watch list prior to the 2022-23. The award recognizes the top shooting guard in college basketball.
- Has played in 128 games and made 126 total starts, playing in over 4,000 minutes.
- Nearing 1,700 career points and is currently 22 points shy (1,678).
- Has made over 300 3-pointers in his career and achieved that feat with his first triple against Davidson (11/12/23) in the 2023 Asheville Championship.
- Girard has made 154-straight starts after coming off the bench his first two games as a freshman at Syracuse

2023-24 SEASON HIGHS		CAREER HIGHS
26 vs. Boston College (1/13/24)	PTS	31 vs. Richmond (11/21/22)
9 vs. Boise State (11/19/23)	FG	12 vs. Richmond (11/21/22)
6 at Pittsburgh (12/3/23)	3FG	7 at Miami (Fla.) (1/5/22)
10 vs. Florida State (2/24/24)	FT	
1, 2x, last vs. Queens (12/22/23)	OR	3 at Notre Dame (1/22/20)
9 at Memphis (12/16/23)	DR	9 at Memphis (12/16/23)
9 at Memphis (12/16/23)	TOT	
6 vs. Queens (12/22/23)	AST	
2, 2x, last at Virginia Tech (1/10/24	STL	6 vs. Northeastern (12/16/20)
2 at Miami (Fla.) (1/3/24)	BLK	2 at Miami (Fla.) (1/3/24)
43 vs. Georgia Tech (1/16/24)	MIN	

Player Facts

Major: Athletic Leadership Birthday: November 27, 2000

Instagram: @ jg3

Career St	ats			F	ield Go	als		3-PT						Rebound	s									
Year	GP	GS	Min.	FG	FGA	Pct.	FG	FGA	Pct.	FT	FTA	Pct.	OR	DR	TOT	Avg.	PF	DQ	Α	TO	Blk	StI	Pts.	Avg.
2019-20*	32	30	1057	122	351	.348	70	216	.324	84	94	.894	5	92	97	3.0	47	0	113	60	3	47	398	12.4
2020-21*	28	28	776	92	259	.355	50	150	.333	39	50	.780	6	75	81	2.9	34	0	99	59	2	39	273	9.8
2021-22*	33	33	1126	142	362	.392	89	221	.403	82	93	.882	11	81	92	2.8	42	0	138	92	1	53	455	13.8
2022-23*	32	32	1109	177	439	.403	88	231	.381	84	98	.857	6	84	90	2.8	31	0	95	78	0	26	526	16.4
2023-24	31	31	1010	143	327	.437	93	219	.425	109	114	.956	8	91	99	3.2	44	0	89	49	4	19	488	15.7
TOTAL	156	154	5074	676	1739	.389	390	1038	.376	398	449	.886	36	424	460	2.9	198	0	533	338	10	184	2140	13.7
* Games play	ed at Sy	racuse																						

PLAYERS

12 **ALEX HEMENWAY** G • 6-4 • 192 • CASTLE (IND.) • GRADUATE

LAST FIVE GAMES

				F	ield Go	als	;	3-PT						Rebound	s							
Date	Opponent	W/L	Min.	FG	FGA	Pct.	FG	FGA	Pct.	FT	FTA	Pct.	OR	DR	TOT	PF	Α	TO	Blk	Stl	+/-	Pts.
11/6	Winthrop	W	21	3	4	.750	3	4	.750	0	0	.000	0	0	0	1	3	1	1	0	19	9
11/10	UAB	W	18	0	3	.000	0	3	.000	0	0	.000	0	2	2	1	1	0	0	1	-5	0
11/12	Davidson	W	20	3	8	.375	3	8	.375	0	0	.000	0	1	1	2	2	2	0	0	11	9
11/19	Boise State	W	10	1	3	.333	1	2	.500	2	2	1.000	0	0	0	0	1	1	0	1	6	5
11/24	Alcorn State	W	10	1	3	.333	1	2	.500	0	2	.000	0	0	0	1	0	0	0	0	-1	3

Notes

- Announced his return for his fifth season on April 7, 2023.
- Sixth all-time in three-point shooting in Clemson history 42.9 percent.

- Battled plantar fascia in his foot most of the year, but appeared in 20 games and made 12 starts, averaging 24.0 minutes per contest.
- Averaged 6.9 points, 1.8 rebounds and 1.1 assists, while shooting 50.0 percent from the field and 47.1 percent from three.
- Produced five double-digit scoring games and six in which he made at least three 3-pointers.
- Scored a season-high 18 points against USC Upstate (Nov. 15).
- · Finished 7-for-9 from the floor and 4-for-6 from three.
- Totaled three-straight games in double-figures from Nov. 29 to Dec. 7.
- · Scored 15 points in an overtime win over Penn State (Nov. 29), hitting five field goals, including four threes.
- Netted 12 points in a comeback win over Wake Forest (Dec. 2) in the ACC opener and finished 4-for-6 from 3-point range.
- Scored 15 points in a victory over Towson (Dec. 7), finishing 4-for-6 from the field and 3-for-4 from three.
- He finished the stretch of games 11-for-16 from 3-point range to propel the Tigers to a 3-0 record in those contests.
- Hurt his foot in a win over Richmond (Dec. 17) and returned for the first time on Jan. 31, playing limited minutes in eight games the rest of the season.

2023-24 SEASON HIGHS		CAREER HIGHS
9 vs. Winthrop (11/6/23)	PTS	
3, 2x, last vs. Davidson (11/12)	FG	7 vs. USC Upstate (11/15/22)
3, 2x, last vs. Davidson (11/12)	3FG	5 at Wake Forest (2/24/21)
2 vs. Boise State (11/19/23)	FT	6 vs. Morehead State (12/21/20)
	OR	
2 vs. UAB (11/10/23)	DR	5 vs. California (11/26/22)
2 vs. UAB (11/10/23)	TOT	6 vs. California (11/26/22)
3 vs. Winthrop (11/6/23)	AST	
1 vs. UAB (11/10/23)	STL	2, 3x, last at Boston College (1/31/23)
1 vs. Winthrop (11/6/23)	BLK	
21 vs. Winthrop (11/6/23)	MIN	41 vs. Penn State (11/29/22)

Player Facts

Major: Athletic Leadership Birthday: June 17, 2001 Instagram: @a1exhemenwa

Career St	ats																							
Year	GP	GS	Min.	FG	FGA	Pct.	FG	FGA	Pct.	FT	FTA	Pct.	OR	DR	TOT	Avg.	PF	DQ	Α	TO	Blk	Stl	Pts.	Avg.
2019-20	15	0	183	25	50	.500	20	42	.476	2	2	1.000	3	10	13	0.9	12	0	6	6	0	0	72	4.8
2020-21	24	11	376	36	86	.419	24	62	.387	16	18	.889	0	31	31	1.3	33	0	14	19	2	9	112	4.7
2021-22	31	2	454	50	121	.413	39	96	.406	22	31	.710	6	35	41	1.3	40	0	10	10	0	7	161	5.2
2022-23	20	12	480	46	92	.500	33	70	.471	12	16	.750	3	32	35	1.8	32	0	21	13	2	9	137	6.9
2023-24	5	0	78	8	21	.381	8	19	.421	2	4	.500	0	3	3	0.6	5	0	7	4	1	2	26	5.2
TOTAL	95	25	1571	165	370	.446	124	289	.429	54	171	.761	12	111	123	1.3	122	0	58	52	5	27	508	5.3

13 **ANDREW LATIFF** (LUH-tiff)

G • 6-5 • 184 • DANIEL (S.C.) • SENIOR

LAST FIVE **GAMES**

				F	ield Go	oals		3-PT						Rebound	ls							
Date	Opponent	W/L	Min.	FG	FGA	Pct.	FG	FGA	Pct.	FT	FTA	Pct.	OR	DR	TOT	PF	Α	TO	Blk	StI	+/-	Pts.
11/24	Alcorn State	W	1	0	1	.000	0	1	.000	0	0	.000	0	0	0	0	0	0	0	0	0	0
12/22	Queens	W	2	1	2	.500	0	1	.000	0	0	.000	1	1	2	0	0	0	0	0	-5	2
12/29	Radford	W	2	0	1	.000	0	1	.000	0	0	.000	0	0	0	0	0	1	0	0	-6	0

Notes

- · First season on the active roster after serving two years as a team manager. Heavy contributor on scout team.
- Attended nearby Daniel High School and served as a team captain. Led team to a 23-6 record – an all-time best for Daniel.
- Selected to play in All Star Tri-County Tip Off Classic
- Mountain Lakes First Team Selection
- All-Region runner-up
- All-Academic team for four years
- Highest 3-point percentage for Daniel High School
- · Played AAU for Carolina Pressure



2023-24 SEASON HIGHS		CAREER HIGHS
2 vs. Queens (12/22/23)	PTS	
1 vs. Queens (12/22/23)	FG	
	3FG	
	FT	
1 vs. Queens (12/22/23)	OR	
1 vs. Queens (12/22/23)	DR	
2 vs. Queens (12/22/23)	TOT	
	AST	
	STL	
	BLK	
2, 2x, last vs. vs. Radford (12	/29/23)MIN	2, 2x, last vs. Radford (12/29/23)

Player Facts Major: Management Birthday: March 1, 2002

Instagram: @a.latiff11

Career Sta	ats			F	ield Go	als	;	3-PT						Rebound	S									
Year	GP	GS	Min.	FG	FGA	Pct.	FG	FGA	Pct.	FT	FTA	Pct.	OR	DR	TOT	Avg.	PF	DQ	Α	TO	Blk	StI	Pts.	Avg.
2023-24	3	0	6	1	4	.250	0	3	.000	0	0	.000	1	1	2	0.7	0	0	0	1	0	0	2	0.7
TOTAL	3	0	6	1	4	.250	0	3	.000	0	0	.000	1	1	2	0.7	0	0	0	1	0	0	2	0.7



15 ASA THOMAS (ACE-uh)


F • 6-7 • 185 • LAKE FOREST (ILL.) • FRESHMAN

LAST FIVE GAMES Field Goals 3-PT Rebounds

Date Opponent W/L Min. FG FGA Pct. FG FGA Pct. FT FTA Pct. OR DR TOT PF A TO Blk Stl +/- Pts.

Notes

- · Redshirting the 2023-24 season.
- Thomas is a 6-7, 185-pound guard from Lake Forest, Ill. and is rated a three-star prospect, according to 247Sports and Rivals.
- Thomas led the Illinois Wolves (AAU) in scoring this past summer on the UAA circuit averaging 15.1 points per game, while shooting 45.0 percent from the field and 38.0 percent from three. He was recognized by Synergy Sports as being the most offensively efficient player on the UAA 17U circuit this past summer. Thomas averaged a circuit-best 1.07 points per possession.
- At Lake Forest High School, Thomas averaged 17.1 points and 6.3 rebounds per game, while shooting 40.3 percent from three and 85.2 percent from the foul line. He made a school-record 98 three-point field goals and scored 1,130 career points.
- Thomas was ranked as the eighth-best player in the 2023 class from the state of Illinois.
- Thomas chose Clemson over Illinois, Iowa, Wisconsin, Virginia Tech, Marquette and DePaul.
- IBCA First Team All-State
- Chicago Sun Times First Team All-State
- North Suburban Conference Player of the Year
- Chicago Sun Times First Team All-Area
- Under Armour Association No. 1 in Scoring Efficiency



Player Facts

Major: Sports Communication Birthday: February 16, 2005 Instagram: @_asathomas_

Full bio, game-by-game stats, career stats and NIL opportunities available

CLEMS&NTIGERS.COM

Career St	ats			F	ield Go	als		3-PT						Rebounds	S									
Year	GP	GS	Min.	FG	FGA	Pct.	FG	FGA	Pct.	FT	FTA	Pct.	OR	DR	TOT	Avg.	PF	DQ	Α	TO	Blk	Stl	Pts.	Avg.
2023-24													REDSHIR	Г										
TOTAL																								

20 MATT KELLY

G • 6-2 • 175 • PORTER-GAUD (S.C.) • JUNIOR

LAST FIVE GAMES

ll				F	ield Go	als		3-PT						Rebound	S							
Date	Opponent	W/L	Min.	FG	FGA	Pct.	FG	FGA	Pct.	FT	FTA	Pct.	OR	DR	TOT	PF	Α	TO	Blk	Stl	+/-	Pts.
11/24	Alcorn State	W	1	0	0	.000	0	0	.000	0	0	.000	0	0	0	0	0	0	0	0	0	0
12/22	Queens	W	2	0	1	.000	0	0	.000	0	0	.000	0	0	0	0	0	0	0	1	-5	0
12/29	Radford	W	3	0	0	.000	0	0	.000	0	0	.000	0	0	0	0	0	0	0	0	-1	0

Career

- Appeared in six games last season and totaled seven minutes last season.
- Scored first career points at North Carolina (Feb. 11).
- Finished the season 2-for-2 from the field, scoring in two games, including a win over Florida State (Feb. 15).
- Attended Porter-Gaud High School and lettered in both football and basketball.



2023-24 SEASON HIGHS		CAREER HIGHS
	PTS	2, 2x, last vs. Florida State (2/15/23)
	FG	1, 2x, last vs. Florida State (2/15/23)
	3FG	
	FT	
	OR	
	DR	
	TOT	
	AST	
1 vs. Queens (12/22/23)	STL	
	BLK	, ,
		3 vs. Radford (12/29/23)

Player Facts

Major: Parks, Recreation, Tourism Management Birthday: August 1, 2002

Instagram: @matt.kelly1

Full bio, game-by-game stats, career stats and NIL opportunities available:

CLEMS#NTIGERS.COM

Career S	tats			F	ield Go	als	:	3-PT						Rebound	s									
Year	GP	GS	Min.	FG	FGA	Pct.	FG	FGA	Pct.	FT	FTA	Pct.	OR	DR	TOT	Avg.	PF	DQ	Α	TO	Blk	Stl	Pts.	Avg.
2022-23	6	0	7	2	2	1.000	0	0	.000	0	0	.000	0	1	1	0.2	0	0	1	0	0	1	4	0.7
2023-24	3	0	7	0	1	.000	0	0	.000	0	0	.000	0	0	0	0.0	0	0	0	0	0	1	0	0.0
TOTAL	9	0	14	2	3	.667	0	0	.000	0	0	.000	0	1	1	0.1	0	0	1	0	0	2	4	0.4

21 **CHAUNCEY WIGGINS**

F • 6-10.5 • 210 • GRAYSON (GA.) • SOPHOMORE

LAST **FIVE GAMES**

				F	ield Go	als		3-PT						Rebound	s							
Date	Opponent	W/L	Min.	FG	FGA	Pct.	FG	FGA	Pct.	FT	FTA	Pct.	OR	DR	TOT	PF	Α	TO	Blk	Stl	+/-	Pts.
2/24	Florida State	W	16	1	4	.250	0	2	.000	0	2	.000	0	1	1	1	1	0	1	2	14	2
2/27	Pittsburgh	W	8	0	1	.000	0	0	.000	0	0	.000	0	1	1	0	0	0	0	0	-5	0
3/2	Notre Dame	L	32	5	7	.714	1	3	.333	1	2	.500	2	1	3	3	2	0	0	0	-4	12
3/5	Syracuse	W	12	1	3	.333	0	1	.000	0	0	.000	0	0	0	0	2	0	0	0	0	2
3/9	Wake Forest	L	16	2	3	.667	1	1	1.000	0	0	.000	1	0	1	1	0	2	0	0	5	5

• New career high of 19 points at Memphis (12/16). Finished 8-for-12 from the floor (new career best) and 3-for-6 from three (tied career best).

- Appeared in 27 games last season, all off of the Tiger bench. He averaged 8.9 minutes per game.
- Averaged 2.4 points, 0.9 rebounds and 0.4 assists per game last season, including two double-digit scoring games.
- Totaled three blocks and four steals.
- . Finished the season shooting 44.4 percent from the floor, 40.0 percent from three and 66.7 percent at the foul line.
- Scored in double-figures twice in a three game stretch, including a career-high 12 points in a win over Georgia Tech (Jan. 24).
- . He finished 5-for-7 from the floor and 2-for-3 from three.
- The 12 points and five made field goals were both season highs.
- Netted 10 points at Wake Forest (Jan. 17) and made a season high three 3-pointers. Also collected a season high four rebounds in the loss to Wake.
- · Wiggins is a 6-9, 205-pound forward from Covington, Ga. and is rated a three-star prospect, according to 247Sports and Rivals.
- Wiggins averaged 12.1 points, 6.6 rebounds, 2.3 assists, 1.2 steals and 1.8 blocks per game last season for Grayson. He was high school teammates with current Tiger Ian Schieffelin (Loganville, Ga./ Grayson).
- Wiggins is ranked as the fourth-best player in the 2022 class from the state of Georgia and is a Top 150 player according to 247Sports.
- Wiggins chose Clemson over NC State, Georgia, South Florida and Maryland.

	2023-24 SEASON HIGHS		CAREER HIGHS
	19 at Memphis (12/16/23)	PTS	19 at Memphis (12/16/23)
	8 at Memphis (12/16/23)	FG	8 at Memphis (12/16/23)
	4 at Miami (Fla.) (1/3/24)	3FG	4 at Miami (Fla.) (1/3/24)
	3 vs. Boston College (1/13/24)	FT	3 vs. Boston College (1/13/24)
	2, 2x, last vs. Radford (12/29/23)	OR	2 at Memphis (12/16/23)
	5, 3x, last vs. Queens (12/22/23)	DR	5, 3x, last vs. Queens (12/22/23)
	7, 2x, last vs. Louisville (1/30/24)	TOT	7, 2x, last vs. Louisville (1/30/24)
	4 vs. Louisville (1/30/24)	AST	4 vs. Louisville (1/30/24)
	1, 3x, last at Syracuse (2/10/24)	STL	
	3 vs. Louisville (1/30/24)	BLK	3 vs. Louisville (1/30/24)
ı	34 at Memphis (12/16/23)	MIN	34 at Memphis (12/16/23)

Player Facts

Major: Parks, Recreation, Tourism Management Birthday: February 7, 2004 Instagram: @chauncev.30

Full bio, game-by-game stats, career stats and NIL opportunities available:

Career St	ats			F	ield Go	als	;	3-PT						Rebound	s									
Year	GP	GS	Min.	FG	FGA	Pct.	FG	FGA	Pct.	FT	FTA	Pct.	OR	DR	TOT	Avg.	PF	DQ	Α	TO	Blk	Stl	Pts.	Avg.
2022-23	27	0	241	24	54	.444	14	35	.400	2	3	.667	2	22	24	0.9	13	0	10	6	3	4	64	2.4
2023-24	31	18	574	70	156	.449	26	77	.338	15	21	.714	18	54	72	2.3	39	0	30	25	9	5	181	5.8
TOTAL	58	18	815	94	210	.448	40	112	.357	17	24	.708	20	76	96	1.7	52	0	40	31	12	9	245	4.2

24 PJ HALL

C • 6-10.5 • 238 • DORMAN (S.C.) • SENIOR

LAST FIVE **GAMES**

					iela Go	oais		3-P1						Rebound	S							
Date	Opponent	W/L	Min.	FG	FGA	Pct.	FG	FGA	Pct.	FT	FTA	Pct.	OR	DR	TOT	PF	Α	TO	Blk	Stl	+/-	Pts.
2/24	Florida State	W	16	3	3	1.000	0	0	.000	1	1	1.000	0	2	2	5	0	2	2	1	-9	7
2/27	Pittsburgh	W	30	3	10	.300	2	4	.500	4	6	.667	0	10	10	4	2	2	2	0	8	12
3/2	Notre Dame	L	32	8	19	.421	2	10	.200	3	5	.600	0	7	7	2	0	2	1	0	-5	21
3/5	Syracuse	W	34	11	19	.579	2	6	.333	1	2	.500	2	5	7	4	0	3	1	0	15	25
3/9	Wake Forest	L	34	6	16	.375	1	6	.167	5	6	.833	0	2	2	5	4	3	0	3	1	18
II —																						

Notes

- Finished with 25 points and nine rebounds in win at No. 3 North Carolina (2/6).
- Career high 31 points and 17 rebounds in loss to Georgia Tech (1/16).
- First player to score more points than minutes played since Gabe DeVoe (3-3-15), Hall scored 27 points in 19 minutes.
- Fifth double-double of the season at Duke (19p, 10r). 12th of career.
- Totaled 21 points and eight rebounds in 21 minutes in 85-77 win over Alabama.
- 27 20-point games in his career and 36-straight double-digit scoring games (ended 2/24 vs. FSU).
- Added 17 points and seven rebounds in a win over Davidson (11/12) to claim the Asheville Championship. He was named Tournament MVP in the process. Totaled a then-season-high 27 points and nine rebounds in a win over UAB (11/10).
- He opened the season with consecutive 20-point games, 20 against Winthrop and 27 against UAB. Hall is the first Clemson player to open the season with consecutive 20-point games since Will Solomon opened the 1999-00 season with consecutive 20-point games against Tennessee State (21) and Wofford (28).

Career

- Averaged 17.6 points in ACC play last season and was the second leading returning scorer in the ACC this coming season in 2023-24. He was second to new teammate Joseph Girard III.
- Despite being on a minutes restriction for the first two months of the season, he produced 27 double-digit scoring games, 10 20-point games and four double-doubles en route to an All-ACC Third Team season.
- Produced double-doubles in wins at Georgia Tech (25/10), at Pittsburgh (12/10), at Florida State (17/10) and in a loss to Virginia (13/10) in the ACC Tournament semifinals.
- Totaled 26 points and four rebounds in a home victory over Duke (Jan. 14).
- Scored a season-high 28 points to along with eight rebounds at Louisville (Feb. 18).

2023-24 SEASON HIGHS		CAREER HIGHS
31 vs. Georgia Tech (1/16/24)	PTS	31 vs. Georgia Tech (1/16/24)
11, 5x, last vs. Syracuse (3/5/24)	FG	12, 2x, last at Louisville (2/18/23)
4 at North Carolina (2/6/24)	3FG	4 at Florida State (2/15/22)
10 vs. Virginia (2/3/24)	FT	
9 vs. Georgia Tech (1/16/24)	OR	9 vs. Georgia Tech (1/16/24)
10 at Pittsburgh (12/3/23)	DR	
17 vs. Georgia Tech (1/16/24)	TOT	17 vs. Georgia Tech (1/16/24)
4, 2x, last vs. Alcorn State (11/24/2	23)AST	
3, 2x, last vs. Georgia Tech (1/16/2	4) STL	
4, 3x, last vs. Queens (12/22/23)	BLK	5 vs. Morehead State (3/15/23)
41 vs. Georgia Tech (1/16/24)	MIN	41 vs. Georgia Tech (1/16/24)

Player Facts

Major: Sports Communication Birthday: February 21, 2002 Instagram: @pjhall_24

Career S	tats			F	ield Go	als	;	3-PT						Rebound	s									
Year	GP	GS	Min.	FG	FGA	Pct.	FG	FGA	Pct.	FT	FTA	Pct.	OR	DR	TOT	Avg.	PF	DQ	Α	TO	Blk	StI	Pts.	Avg.
2020-21	21	0	208	30	61	.492	2	15	.133	12	16	.750	14	28	42	2.0	28	0	2	9	5	4	74	3.5
2021-22	30	29	823	179	363	.493	24	78	.308	82	105	.781	52	122	174	5.8	76	1	48	54	38	16	464	15.5
2022-23	33	27	811	192	359	.535	33	83	.398	88	112	.786	52	135	187	5.7	75	0	33	57	37	22	505	15.3
2023-24	31	31	914	210	429	.490	47	148	.318	115	146	.788	53	159	212	6.8	93	6	48	54	49	26	582	18.8
TOTAL	115	87	2756	611	1212	.504	106	324	.327	297	379	.784	171	444	615	5.3	272	7	131	174	129	68	1625	14.1

32 **DANIEL NAUSEEF** (NAW-seef)

• 210 • CHAMINADE JULIENNE CATHOLIC (OHIO) • JUNIOR

LAST FIVE GAMES

				F	ield Go	als		3-PT						Rebound	s							
Date	Opponent	W/L	Min.	FG	FGA	Pct.	FG	FGA	Pct.	FT	FTA	Pct.	OR	DR	TOT	PF	Α	TO	Blk	StI	+/-	Pts.
11/24	Alcorn State	W	1	0	0	.000	0	0	.000	0	0	.000	0	1	1	0	0	0	0	0	0	0
12/22	Queens	W	4	0	1	.000	0	1	.000	0	0	.000	0	1	1	0	0	0	0	0	-2	0
12/29	Radford	W	2	0	0	.000	0	0	.000	0	0	.000	0	1	1	1	0	0	0	0	-6	0

Career

- Appeared in seven games and played 10 minutes last season.
- Scored first career basket in a win over Richmond (Dec. 17). He was assisted by his brother Jack Nauseef on the play.
- · Totaled his second basket of the season in home win over Notre Dame (March 4).
- Collected four rebounds in four separate games.
- Tallied first career assist in a win over Georgia Tech (Jan. 24). First career block was against Loyola Maryland (Nov. 21) and first career steal was against Notre Dame.
- Appeared in two games in 2021-22.
- Grabbed first career rebound at Notre Dame (Jan. 12).



2023-24 SEASON HIGHS		CAREER HIGHS
	PTS	
	FG	
	3FG	
	FT	
	OR	
1, 3x, last vs. Radford (12/29/23)	DR	
1, 3x, last vs. Radford (12/29/23)	TOT	
	AST	1 at Georgia Tech (12/21/22)
	STL	
	BLK	1 vs. Loyola Maryland (11/21/22)
4 vs. Queens (12/22/23)	MIN	

Player Facts

Major: Microbiology

Birthday: September 29, 2002

Instagram: @dnauseef

Career St	ats			F	ield Go	als		3-PT						Rebound	S									
Year	GP	GS	Min.	FG	FGA	Pct.	FG	FGA	Pct.	FT	FTA	Pct.	OR	DR	TOT	Avg.	PF	DQ	Α	TO	Blk	Stl	Pts.	Avg.
2021-22	2	0	2	0	0	.000	0	0	.000	0	0	.000	1	0	1	0.5	0	0	0	0	0	0	0	0.0
2022-23	7	0	8	2	3	.667	0	0	.000	0	0	.000	1	3	4	0.6	2	0	1	1	1	1	4	0.6
2023-24	3	0	7	0	1	.000	0	1	.000	0	0	.000	0	3	3	1.0	1	0	0	0	0	0	0	0.0
TOTAL	12	0	17	2	4	.500	0	1	.000	0	0	.000	2	6	8	0.7	3	0	1	1	1	1	4	0.3

33 BAS LEYTE (BOZ, LIGHT-uh)

F • 6-10.5 • 225 • NEW HAMPTON (NETHERLANDS) • GRADUATE

LAST FIVE **GAMES**

ll .				F	ield Go	als		3-PT						Rebound	S							
Date	Opponent	W/L	Min.	FG	FGA	Pct.	FG	FGA	Pct.	FT	FTA	Pct.	OR	DR	TOT	PF	Α	TO	Blk	Stl	+/-	Pts.
1/13	Boston College	W	2	0	0	.000	0	0	.000	0	0	.000	0	0	0	0	0	1	0	0	0	0
1/16	Georgia Tech	L	1	0	0	.000	0	0	.000	0	0	.000	0	0	0	0	0	0	0	0	0	0
1/20	Florida State	W	2	1	1	1.000	0	0	.000	0	0	.000	0	0	0	1	0	0	0	0	0	2
1/30	Louisville	W	6	0	0	.000	0	0	.000	0	0	.000	0	0	0	0	0	0	1	0	2	0
2/21	Georgia Tech	W	3	0	2	.000	0	1	.000	0	0	.000	0	0	0	2	1	0	0	0	-2	0

Career

- Played in all 32 games with 30 starts last season.
- Finished the season with 244 points after averaging 7.6 points per game.
- Posted 139 rebounds on the season and averaged 3.4 per game.
- Finished out the season with 35 total assists.
- Totaled 13 double-figure scoring games.
- Notched a season-high of 16 points against Chattanooga on Feb. 18.
- Recorded a season-high of 10 rebounds against Marshall on Dec. 13.



2023-24 SEASON HIGHS		CAREER HIGHS
3, 2x, last vs. Radford (12/29/23)	PTS	
1, 6x, last at Florida State (1/20/24)	FG	
1 vs. Radford (12/29/23)	3FG	3 vs. The Citadel (2/5/20)
1 vs. South Carolina (12/6/23)	FT	
2 at Alabama (11/28/23)	OR	7 vs. UMass (11/19/21)
3 vs. Winthrop (11/6/23)	DR	6, 3x, last at Western Carolina (2/7/22)
3, 2x, last at Alabama (11/28/23)	TOT	
2 vs. Winthrop (11/6/23)	AST	3, 6x, last at Chattanooga (2/18/23)
1 vs. Winthrop (11/6/23)	STL	7 vs. Coppin State (11/15/21)
1 at Alabama (11/28/23)	BLK	
14, 2x, last at Alabama (11/28/23) .	MIN	34 vs. VMI (2/2/22)

Player Facts
Major: Athletic Leadership Birthday: April 4, 2001 Instagram: @basleyte

Career St	ats			F	ield Go	als		3-PT						Rebound	s									
Year	GP	GS	Min.	FG	FGA	Pct.	FG	FGA	Pct.	FT	FTA	Pct.	OR	DR	TOT	Avg.	PF	DQ	Α	TO	Blk	StI	Pts.	Avg.
2019-20*	29	0	243	22	49	.449	8	21	.381	11	19	.579	18	21	39	1.3	22	0	5	4	3	8	63	2.2
2020-21*	29	0	227	15	31	.484	1	11	.091	6	13	.462	20	30	50	1.7	28	0	11	6	7	2	37	1.3
2021-22*	31	19	753	108	202	.535	2	18	.111	78	107	.729	82	103	185	6.0	55	1	27	39	13	19	296	9.5
2022-23*	32	30	756	97	200	.485	3	25	.120	47	72	.653	65	74	139	4.3	65	0	35	29	16	18	244	7.6
2023-24	20	0	91	6	11	.545	1	3	.333	2	5	.400	5	11	16	0.8	15	0	6	4	4	1	15	0.8
TOTAL	141	49	2071	248	493	.503	15	78	.192	144	216	.667	190	239	429	3.0	185	1	84	82	43	48	655	4.6
* Games play	ed at UN	VCG																						

MISCELLANEOUS STATS

THE LAST TIME...

CLEMSON 1/26/93 vs. Maryland (Sharone Wright, 12p/14r/10b) 1/16/24 vs. Georgia Tech (PJ Hall, 31p/17r; Ian Schieffelin 20p/15r)

12/17/90 vs. SC State (Dale Davis, 22p/21r)

1/16/24 vs. Georgia Tech (PJ Hall, 31)

1/24/01 vs. Georgia Tech (Will Soloman, 41)

2/17/1916 (J.W. Stribling, 50)

1/14/87 vs. Furman (Horace Grant, 15)

1/27/13 vs. Virginia Tech (Milton Jennings, 16)

3/4/99 vs. Florida State (Harold Jamison, 20)

2/13/02 vs. Wake Forest (Edward Scott. 16)

2/13/16 vs. Georgia Tech (Avry Holmes, 6)

2/6/16 vs. Virginia Tech (Landry Nnoko, 8)

3/5/24 vs. Syracuse (Joseph Girard III, 5:42 2H)

Never Accomplished

2/24/23 vs. Florida State (Joseph Girard III, 10-10)

12/22/23 vs. Queens (109)

1/23/18 at Virginia (36)

11/24/23 vs. Alcorn State (26)

12/18/21 vs. South Carolina (51)

2/22/20 at Boston College (.689)

12/29/23 vs. Radford (14-14)

1/26/19 at NC State (0-7)

2/13/02 vs. Wake Forest (Stockman, 30; Scott, 30) 1/13/24 vs. Boston College (Hall, 26; Girard III 26)

3/5/24 vs. Syracuse (Hall, 25; Girard III, 21)

3/4/06 vs. Georgia Tech (Hamilton, 24; Akingbala 22; Robinson, 22)

2/27/24 vs. Pittsburgh (Schieffelin, Hall)

1/11/14 vs. Duke (McDaniels, Blossomgame, Nnoko)

12/14/21 vs. Miami (Oh.) (W. 89-76)

A player had a triple-double A player had a 20-point, 15-rebound game A player had a 20-point, 20-rebound game

A player had 30+ points A player had 40+ points

A player had 50+ points

A player had 15+ field goals

A player had 15+ free throws

A player had 20+ rebounds

A player had 15+ assists

A player had 6+ steals

A player had 8+ blocks

A player converted a four-point play

A player was perfect from the field (min. 10 FGA)

A player was perfect from the foul line (min. 10 FTA)

A team scored 100+ points

A team scored less than 40

A team had 25+ assists A team had 50+ rebounds

A team shot .650+ from the field

A team did not miss a free throw (min. 10 FTA)

A team did not make a three-pointer

A team had two players score 30+ points

A team had two players score 25+ points A team had two players score 20+ points

A team had three players score 20+ points

A team had two double-doubles

A team had three double-doubles

A team had six players score 10+ points

Played an overtime game

Played a triple-overtime game..... Clemson was ranked (AP Poll)......

Clemson played a ranked opponent (AP Poll)......

Clemson faced No. 1 (AP Poll)... Clemson defeated No. 1 (AP Poll)......

Clemson defeated Top 10 (AP Poll)

Chauncey Wiggins (6)

Charges Taken (18): Joseph Girard III (3), PJ Hall (9), Chase Hunter (1), Dillon Hunter (1), Ian Schieffelin (4) 20-Point Games (22): Joseph Girard III (9), PJ Hall (11), Chase Hunter (1), Ian Schieffelin (1)

30-Point Games (1): P.J Hall (1) Double-Doubles (16): PJ Hall (7), Ian Schieffelin (9)

Double Figure Scoring (109): Josh Beadle (1), Jack Clark (1), Joseph Girard III (26), RJ Godfrey (8), PJ Hall (29), Chase Hunter (22), Ian Schieffelin (16), Chauncey Wiggins (7)

Double Figure Rebounding (25): Jack Clark (2), J Godfrey (1), PJ Hall (7), Ian Schieffelin (15) Led Clemson in Scoring: Joseph Girard III (8), PJ Hall (12), Chase Hunter (3), Ian Schieffelin (2),

MISCELLANEOUS STATS

Dunks (66): Jack Clark (4), RJ Godfrey (11), PJ Hall (21), Chase Hunter (7), Ian Schieffelin (17),

Chauncev Wiggins (1) Led Clemson in Rebounding: RJ Godfrey (1), PJ Hall (4), Chase Hunter (1), Ian Schieffelin (17) Led Clemson in Assists: Josh Beadle (1), Jack Clark (1), Joseph Girard III (8), PJ Hall (1), Chase

Hunter (9), Ian Schieffelin (6) Consecutive Field Goals Made: PJ Hall (5) vs. Davidson (11/12/23)

Consecutive Points Scored: 12 by Joseph Girard III at Pittsburgh (12/3/23)

Consecutive Free Throws Made: 66 by Joseph Girard III (1/13 to 3/9)

Consecutive Three-Pointers Made: 4 by Joseph Girard III vs. Davidson (11/12/23)

Largest Lead: 43 vs. Radford (12/29/23)

Largest Deficit: 18 vs. Davidson (11/12/23)

Largest Halftime Deficit: 8 vs. Virginia (2/3/24)

Largest Deficit Overcome for Victory: 18 vs. Davidson (8:45 1H, 11/12/23)

Most Consecutive Clemson Points: 14 vs. UAB (11/10/23); 14 vs. Queens (12/22/23); 14 at Georgia Tech (2/21/24)

Most Consecutive Opponent Points: 18 vs. Davidson (11/12/23)

OPPONENT

Never Accomplished

Not accomplished since at least 2010 1/11/06 vs. Wake Forest (Eric Williams, 22p/20r) 1/10/24 at Virginia Tech (Sean Pedulla, 32) 3/12/11 vs. North Carolina (Harrison Barnes, 40) 2/24/55 at Furman (Darrell Floyd, 56) 2/24/82 at Duke (Vince Taylor, 16)

3/9/16 vs. Georgia Tech (Marcus Georges-Hunt, 15) 3/6/19 at Notre Dame (John Mooney, 20) 1/10/87 vs. Wake Forest (Tyrone "Mugsey" Bogues, 17) 2/3/07 at Georgia Tech (Javaris Crittenton, 7)

3/11/94 vs. Duke (Cherokee Parks, 10) 11/19/23 vs. Boise State (Chibuzo Agbo, 8:32 1H)

3/8/92 at Georgia Tech (Matt Geiger 10-10)

11/21/18 vs. Creighton (Tv-Son Alexander, 11-11)

2/5/17 vs. Florida State (109) 12/2/20 vs. SC State (38) 2/1/68 vs. Georgia Tech (35)

11/11/22 at South Carolina (50)

2/5/17 at Florida State (.661) 11/26/21 vs. Charleston Southern (15-15)

2/1/06 at Florida State (0-9) 1/9/80 vs. Duke (Banks, 31; Gminski, 30)

1/30/18 vs. North Carolina (Johnson, 32; Berry, 27) 2/6/24 at North Carolina (Bacot, 24: Davis, 22) 1/3/24 at Miami (Fla.) (Pack 25, Omier 23, Cleveland 23)

1/17/23 at Wake Forest (Carr, Hildreth) 2/28/90 vs. Duke (Henderson, Hurley, Laettner) 12/2/01 vs. Duke (L. 80-96)

. 1/16/24 vs. Georgia Tech (90-93)

......2/18/84 vs. Maryland (65-66)

... January 8, 2024 (21)

vs. Duke (68-87) on January 5, 2019

... at No. 3 North Carolina (80-76) on Feb. 6, 2024

CLEMSON'S RECORD...

At home	12-4
On the road	6-6
At neutral sites	3-0
In overtime	0-1
Vs. ranked opponents	2-2
In games decided by 3 points or less	2-5
In games decided by 5 points or less	2-1
In games decided by 7 or more points	15-4
When leading at halftime	16-4
When trailing at halftime	4-5
When tied at halftime	1-1
When leading with 5:00 left	21-4
When trailing with 5:00 left	0-5
When leading with 1:00 left	20-3
When trailing with 1:00 left	1-7
When shooting 50% or better	9-0
When opponent shoots less than 50%	19-6
When scoring 70 or more points	19-7
When winning the rebound margin	15-4
When winning the turnover margin	8-4
When winning points in the paint	17-5
When winning bench points	12-3

In November 6-0

2023-24 STARTING LINEUPS (3) PCT. Game # G/F С G W-L Lineup # G 1-3, 7-16, 18-21, 29 Girard III Schieffelin C. Hunter Wiggins Hall 18 11-7 .611 2 C. Hunter Girard III Schieffelin 4-6, 22-28, 30-31 Clark Hall 12 10-2 .833 3 C. Hunter Girard III D. Hunter 0-1 .000

In December.....

In January

SUPERLATIVE STATS

INDIVIDUAL GAME HIGHS/INDIVIDUAL HIGHS UNDER BROWNELL italic indicates all-time under Coach Bro

	CLEMSON
	HIGHS
Points	31, PJ Hall, 1/16/24 vs. Georgia Tech
	33, Jaron Blossomgame, 2/20/16 at NC State
FG	11, PJ Hall, 5x, last 3/5/24 vs. Syracuse
	13, Jaron Blossomgame, last on 2/8/16 vs. Notre Dame
FGA	23, PJ Hall, 1/16/24 vs. Georgia Tech
	24, KJ McDaniels, 2/11/14 at Notre Dame
FG Perfection	5, Ian Schieffelin, 2/10/24 at Syracuse
	7, last by Ian Schieffelin, 3/4/23 vs. Notre Dame
3FG	6, Joseph Girard III, 12/3/23 at Pittsburgh
	8, Marcquise Reed, 2/21/18 at Virginia Tech*
3FGA	11, Joseph Girard III, 1/13/24 vs. Boston College
	20, Marcquise Reed, 2/21/18 at Virginia Tech
3FG Perfection	2, PJ Hall, 12/22/23 vs. Queens
	5, Gabe DeVoe, 11/24/17 vs. Texas Southern
FT	10, PJ Hall, 2/3/24 vs. Virginia; Joseph Girard III, 2/24/24 vs. Florida State
	16, Milton Jennings, 1/27/13 vs. Virginia Tech
FTA	12, PJ Hall, 2/3/24 vs. Virginia
	18, Milton Jennings, 1/27/13 vs. Virginia Tech
FT Perfection	10, Joseph Girard III, 2/24/24 vs. Florida State
	10, Brevin Galloway, 2/25/23 at NC State; Joseph Girard III, 2/24/24 vs. Florida State
Rebounds	17, Ian Schieffelin, 12/3/23 at Pittsburgh; PJ Hall, 1/16/24 vs. Georgia Tech
	17, Ian Schieffelin, 12/3/23 at Pittsburgh; PJ Hall, 1/16/24 vs. Georgia Tech
Offensive Reb.	9, PJ Hall, 1/16/24 vs. Georgia Tech
	9, Ian Schieffelin, 11/7 vs. The Citadel; PJ Hall, 1/16/24 vs. Georgia Tech
Assists	7, Chase Hunter, 11/24/23 vs. Alcorn State; 2/10/24 at Syracuse
	11, last by Chase Hunter, 2/22/23 vs. Syracuse
Blocks	4, by many (5), last by Ian Schieffelin, 1/6/24 vs. North Carolina
	8, last by Landry Nnoko, 2/6/16 at Virginia Tech
Steals	5, Ian Schieffelin, 1/6/24 vs. North Carolina
	6, Avry Holmes, 2/13/16 vs. Georgia Tech
Minutes	43, Joseph Girard III, 1/16/24 vs. Georgia Tech
	^^48, KJ McDaniels, 3/2/14 vs. Maryland

	OPPONENT
	HIGHS
Points	32, Sean Pedulla, 1/10 at Virginia Tech
	40, Harrison Barnes, 3/12/11 vs. North Carolina
FG	11, Tre White, 1/30 vs. Louisville
	12, last by Landers Nolley II, 11/5/19 vs. Virginia Tech
FGA	21, Judah Mintz, 3/5 vs. Syracuse
	23, Landers Nolley II, 11/5/19 vs. Virginia Tech
FG Perfection	3, Matthew Marsh, 3/9 at Wake Forest
	8, Mark Williams, 2/10/22 vs. Duke
3FG	6, many (3), last by Sean Pedulla, 1/10 at Virginia Tech
	8, Lamar Peters, 12/8/18 vs. Mississippi State
3FGA	11, AJ McKee, 12/22 vs. Queens; DJ Horne, 2/17 vs. NC State
	12, last by Antoine Davis, 11/17/19 vs. Detroit Mercy
3FG Perfection	3, Mohamed Diarra, 2/17 vs. NC State
	5, last by Chris Childs, 11/15/21 vs. Bryant
FT	10, Armando Bacot, 2/6 at North Carolina
	15, Marcus Georges-Hunt, 3/9/16 at Georgia Tech
FTA	12, David Jones, 12/16 at Memphis
	16, Marcus Georges-Hunt, 3/9/16 at Georgia Tech
FT Perfection	8, Sean Pedulla, 1/10 at Virginia Tech; Tae Davis, 3/2 at Notre Dame
	8, Sean Pedulla, 1/10 at Virginia Tech; Tae Davis, 3/2 at Notre Dame
Rebounds	16, Armando Bacot, 1/6 vs. North Carolina
	20, John Mooney, 3/9/19 at Notre Dame
Offensive Reb.	6, Ernest Udeh Jr., 12/9 vs. TCU
	8, Jordan Murphy, 11/30/15 at Minnesota
Assists	7, Sean Peduall/MJ Collins, 1/10 at Virginia Tech
	13, Kendall Marshall, 2/18/12 at North Carolina
Blocks	4, 2x, last by Kyle Filipowski, 1/27 at Duke
	7, James Banks III, 2/6/19 at Georgia Tech
Steals	4, by many (5), last by Maliq Brown and Justin Taylor, 2/10/24 at Syracuse
	6, Makai Ashton-Langford, 1/31/23 at Boston College
Minutes	43, Kowacie Reeves, 1/16 vs. Georgia Tech
	^^50, Eric Atkins, 2/11/14 at Notre Dame

^ - denotes one overtime period, * - denotes school record

2023-24 TEAM HIGHS & LOWS

CLEMSON											
	HIGHS	LOWS									
Points	109, 12/22 vs. Queens	55, 1/6 vs. North Carolina									
1st Half Points	69, 12/22 vs. Queens	dson; 12/6 vs. South Carolina									
2nd Half Points	52, 11/28 at Alabama	21, 1/6 vs. North Carolina									
1st Half FG%	71.1, 12/22 vs. Queens	29.0, 1/27 at Duke									
2nd Half FG%	70.4, 12/29 vs. Radford	. 31.4, 2/6 vs. North Carolina									
Scoring Margin	+35, 12/29 vs. Radford	15, 1/10 vs. Virginia Tech									
FG	43, 12/22 vs. Queens	20, 2/3 vs. Virginia									
FGA	70, 2x, last 1/16 vs. Georgia Tech	48, 2/27 vs. Pittsburgh									
FG%	63.2, 12/22 vs. Queens	35.7, 2/3 vs. Virginia									
3FG	14, 2/21 at Georgia Tech	1, 1/6 vs. North Carolina									
3FGA	32, 11/6 vs. Winthrop	14, 2/10 at Syracuse									
3FG% (Min. 10)	53.3, 11/19 vs. Boise State	5.6, 1/6 vs. North Carolina									
FT	29, 1/16 vs. Georgia Tech	4, 11/12 vs. Davidson									
FTA	38, 1/16 vs. Georgia Tech	7, 2/21 at Georgia Tech									
FT% (Min. 10)	100.0, 12/29 vs. Radford	61.1, 11/24 vs. Alcorn State									
Rebounds	45, 2x, last 1/16 vs. Georgia Tech	26, 11/10 vs. UAB									
Offensive Reb.	22, 1/16 vs. Georgia Tech	4, 1/30 vs. Louisville									
Rebound Margin	+32, 12/29 vs. Radford	19, 1/30 vs. Louisville									
Assists	26, 11/24 vs. Alcorn State	6, 1/6 vs. North Carolina									
Turnovers	21, 2/10 at Syracuse	4, 2/3 vs. Virginia									
Blocks	9, 1/6 vs. North Carolina; 2/24 vs. Florida State 1, 3	8x, last 2/6 vs. North Carolina									
Steals	9, 3/9 at Wake Forest	1, 2/27 vs. Pittsburgh									
Fouls	24, 12/9 vs. TCU	Radford; 2/14 vs. Miami (Fla.)									

OPPONENT										
	HIGHS	LOWS								
Points	95, 1/3 at Miami (Fla.)	56, 11/6 vs. Winthrop								
1st Half Points	53, 1/10 vs. Virginia Tech									
2nd Half Points	60, 1/3 at Miami (Fla.)									
1st Half FG%	64.5, 1/10 vs. Virginia Tech									
2nd Half FG%	75.0, 1/3 at Miami (Fla.)	24.0, 2/21 at Georgia Tech								
FG	35, 1/3 at Miami (Fla.)									
FGA	74, 12/22 vs. Queens	52, 11/6 vs. Winthrop; 11/24 vs. Alcorn State								
FG%	54.4, 1/10 vs. Virginia Tech	30.2, 2/21 at Georgia Tech								
3FG	15, 1/16 vs. Georgia Tech									
3FGA	42, 12/22 vs. Queens	14, 11/24 vs. Alcorn State								
3FG% (Min. 10)	54.2, 1/10 vs. Virginia Tech									
FT	25, 12/9 vs. TCU	4, 2/14 vs. Miami (Fla.)								
FTA	33, 2x, last 1/27 at Duke	5, 2/14 vs. Miami (Fla.)								
FT% (Min. 10)	93.3, 1/3 at Miami (Fla.)	54.5, 12/3 at Pittsburgh								
Rebounds	48, 1/30 vs. Louisville	13, 12/29 vs. Radford								
Offensive Reb.	21, 1/30 vs. Louisville	2, 11/24 vs. Alcorn State; 12/29 vs. Radford								
Assists	19, 1/3 at Miami (Fla.)	4, 1/30 vs. Louisville; 2/27 vs. Pittsburgh								
Turnovers	16, 1/30 vs. Louisville									
Blocks	5, 2x, last 2/17 vs. NC State									
Steals	14, 2/10 at Syracuse	0, 2/21 at Georgia Tech								
Fouls	24, 2/24 vs. Florida State									

TEAM HIGHS & LOWS UNDER BROWNELL

	CLEMSON	
	HIGHS	LOWS
Points	109, 12/22/23 vs. Queens	36, 1/23/18 at Virginia
1st Half Points	69, 12/22/23 vs. Queens	
2nd Half Points	56, last on 1/16/18 at North Carolina	
1st Half FG%	71.1, 12/22/23 vs. Queens	12.0, 1/8/13 at Duke
2nd Half FG%	85.0, 1/12/11 vs. Georgia Tech	23.5, 3/2/11 at Duke
Scoring Margin	+45, 11/14/14 vs. Florida A&M	48, 2/5/17 at Florida State
FG	43, 12/22/23 vs. Queens	14, last on 12/15/19 vs. South Carolina
FGA	73, 3/4/12 at Florida State	33, 1/12/13 vs. Virginia
FG%	69.2, 1/12/11 vs. Georgia Tech	
3FG	15, 1/30/18 vs. North Carolina	0, last on 1/26/19 at NC State
3FGA	36, last on 2/21/18 at Virginia Tech	7, 1/26/19 at NC State
3FG% (Min. 10)	78.6, 1/12/11 vs. Georgia Tech	5.6, 1/6 vs. North Carolina
FT	32, 1/10/16 vs. Louisville	0, last on 1/25/22 at Duke
FTA	46, 11/12/10 vs. Western Carolina	
FT% (Min. 10)	100.0, 1/31/23 at Boston College (16-16) .	38.5, 2/25/14 at Wake Forest (5-13)
Rebounds	51, last on 12/18/21 vs. South Carolina	19, 1/31/12 at Virginia
Offensive Reb.	23, last on 12/13/16 vs. SC State	2, 1/19/16 at Virginia
Rebound Margin	+32, 12/29/23 vs. Radford	22, 1/10/16 vs. Louisville
Assists	28, 2/22/23 vs. Syracuse	
Turnovers	22, 2/5/17 at Florida State	1, 2/20/16 at NC State
Blocks	12, last on 11/17/13 vs. South Carolina	0, last on 3/2/13 at Virginia Tech
Steals	16, 1/1/13 vs. The Citadel	0, last on 1/11/18 at NC State
Fouls	26, 1/17/23 at Wake Forest	5, 12/13/16 vs. SC State

OPPONENT											
	HIGHS	Lows									
Points	109, 2/5/17 at Florida State	35, 12/14/13 vs. Furman									
1st Half Points	51, 2/5/17 at Florida State	14, last on 11/21/22 vs. Loyola Maryland									
2nd Half Points	60, 1/3/24 at Miami (Fla.)	11, 12/20/19 vs. Jacksonville									
1st Half FG%	64.0, 3/4/12 at Florida State	17.2, 2/14/13 at Georgia Tech									
2nd Half FG%	75.0, 1/3 at Miami (Fla.)	16.7, 11/13/13 vs. Delaware State									
FG	41, 2/5/17 at Florida State	11, 12/17/10 vs. Savannah State									
FGA	79, 3/2/14 vs. Maryland	38, 2/25/14 at Wake Forest									
FG%	66.1, 2/5/17 at Florida State	22.9, 12/17/10 vs. Savannah State									
3FG	19, 12/8/18 vs. Mississippi State										
3FGA	42, 12/22/23 vs. Queens	9, last on 11/23/12 vs. UTEP									
3FG% (Min. 10)	72.7, 2/7/12 vs. Maryland	7.7, 11/13/13 vs. Delaware State									
FT	25, last on 2/15/22 at Florida State										
FTA	35, 1/22/11 at Maryland										
FT% (Min. 10)	96.0, 11/26/19 vs. Colorado	18.2, 11/22/13 vs. Davidson									
Rebounds	63, 3/2/14 vs. Maryland	13, 12/29/23 vs. Radford									
Offensive Reb.	24, 1/10/16 vs. Louisville	1, 1/12/12 at Boston College									
Assists	26, 2/5/17 at Florida State	2, 12/18/18 vs. Charleston Southern									
Turnovers	25, 1/1/13 vs. The Citadel	4, 11/21/13 vs. Temple									
Blocks	11, 12/22/21 at Virginia	0, last on 1/13/24 vs. Boston College									
Steals	17, 12/12/20 vs. Alabama 0, 11/	17/17 vs. Hofstra; 2/21/24 at Georgia Tech									
Fouls	32, 11/12/10 vs. Western Carolina	6, 12/29/23 vs. Radford									

GAME-BY-GAME RESULTS

Opponent	Score	By Periods	FGM-A-Pct.	3FGM-A-Pct	FTM-A-Pct.	Reb (O-D)	PF-DQ	Α	то	BS	S	1H-FG%	2H-FG%	Bench
H-Winthrop	56	24-32	18-52346	5-18278	15-18833	30 (6-24)	13-0	6	14	0	6	.350	.344	17
Clemson	78	33-45	27-62435	13-32406	11-12917	39 (10-29)	17-0	21	10	6	7	.367	.500	27
N-UAB	76	42-34	28-60467	9-22409	11-16688	39 (12-27)	23-2	14	14	2	5	.500	.429	34
Clemson	77	39-38	27-55491	6-19316	17-27630	26 (5-21)	16-0	16	10	7	4	.483	.500	16
N-Davidson	65	28-37	22-56393	9-25360	12-17706	35 (9-26)	15-0	12	9	2	5	.345	.444	24
Clemson H-Boise State	68	23-45 38-30	26-57456 22-56393	12-31387 7-23304	4-8500 17-22773	31 (7-24) 25 (7-18)	16-0 18-0	17	10 11	6	3	.321 .423	.586 .367	27
Clemson	85	41-44	31-61508	8-15533	17-22773 15-16938	40 (13-27)	18-0 18-0	15	12	6	3	.533	.484	27
H-Alcorn State	69	37-32	26-52500	5-14357	12-21571	28 (2-26)	17-0	8	9	3	4	.577	.423	5
Clemson	90	48-42	34-70486	11-29379	11-18611	42 (13-29)	15-1	26	7	2	5	.514	.457	17
A-Alabama	77	32-45	23-67343	11-35314	20-26769	41 (16-25)	15-0	12	7	3	7	.278	.419	12
Clemson	85	33-52	32-60533	11-21524	10-15-66.7	41 (8-33)	22-0	12	11	7	4	.467	.600	24
A-Pittsburgh	70	26-44	25-58431	8-23348	12-22545	33 (10-23)	16-0	13	7	4	6	.375	.500	0
Clemson	79	37-42	28-60467	11-30367	12-15800	40 (11-29)	19-0	15	9	1	5	.417	.542	8
H-South Carolina	67	30-37	22-61361	10-30300	13-19684	38 (10-28)	15-0	13	8	3	5	.387	.333	12
Clemson	72	23-49	25-56446	8-18444	14-20700	42 (9-33)	16-0	13	10	7	5	.310	.593	9
N-TCU	66	35-31	19-59322	3-16188	25-33758	38 (15-23)	20-1	10	9	2	10	.324	.320	18
Clemson	74	36-38	24-58414	7-27259	19-24792	43 (13-30)	24-1	18	13	5	5	.483	.345	15
A-Memphis	79	32-47	29-67433	4-26154	17-23739	35 (11-24)	14-0	12	6	2	9	.371	.500	25
Clemson	77	39-38	30-61492	7-23304	10-15667	37 (8-29)	20-0	20	15	4	3	.500	.483	5
H-Queens	79	36-43	28-74378	14-42333	9-13692	33 (12-21)	15-0	12	10	2	6	.351	.405	12
Clemson	109	69-40	43-68632	10-19526	13-17765	42 (6-36)	10-0	24	7	6	6	.711	.533	37
H-Radford	58 93	23-35 49-44	22-53415	8-22364 11-29379	6-7857	13 (2-11)	13-0	8	9 13	4 2	7 7	.385	.444 .704	15
Clemson A-Miami (Fla.)	95 95	35-60	34-60567 35-66530	11-29379	14-14-1.000 14-15933	45 (15-30) 36 (8-28)	6-0 10-0	14 19	9	3	7	.455 .368	.750	23
Clemson	95 82	35-60	31-68456	11-24456	9-9-1.000	32 (9-23)	10-0 14-1	15	11	3	5	.429	.750 .485	8
H-North Carolina	65	34-31	25-60417	8-23348	7-12583	44 (14-30)	16-0	14	10	3	3	.469	.357	14
Clemson	55	34-21	21-58362	1-18056	12-16750	33 (9-24)	14-1	6	5	7	9	.407	.323	2
A-Virginia Tech	87	53-34	31-57544	13-24542	12-14857	35 (9-26)	10-0	17	11	5	7	.645	.423	39
Clemson	72	44-28	28-63444	9-26346	7-8875	28 (10-18)	14-0	13	11	3	4	.552	.353	13
H-Boston College	78	35-43	30-59508	10-25400	8-12667	23 (5-18)	16-0	11	8	0	7	.419	.607	10
Clemson	89	44-45	32-59542	7-20350	18-22818	38 (10-28)	14-0	10	9	4	4	.424	.692	16
H-Georgia Tech	93	30-41-11-11	31-62500	15-35429	16-20800	33 (9-24)	15-1	13	12	4	5	.355	.583	33
Clemson	90	32-39-11-8	29-70414	3-21143	29-38763	45 (22-23)	15-1	13	10	4	5	.414	.522	8
A-Florida State	67	30-37	22-54407	4-18222	19-26731	22 (3-19)	20-0	7	11	4	5	.414	.400	18
Clemson	78	30-48	25-49510	7-17412	21-25840	39 (7-32)	19-1	17	15	1	6	.423	.609	28
A-Duke	72	32-40	21-51412	9-21429	21-33636	33 (4-29)	17-0	8	7	4	7	.379	.455	6
Clemson	71	26-45	23-60383	7-23304	18-22818	42 (11-31)	20-1	14	16	2	3	.290	.483	20
H-Louisville Clemson	64 70	22-42 34-36	22-64344 22-51431	2-20100 5-22227	18-23783 21-25840	48 (21-27) 29 (4-25)	20-1 20-1	4 13	16 13	0 6	4	.242 .500	.452 .379	12 5
H-Virginia	66	34-32	26-59441	5-15333	9-13692	38 (15-23)	17-1	9	6	4	3	.419	.464	21
Clemson	65	26-39	20-56357	7-20350	18-21857	33 (13-20)	11-0	9	4	2	3	.355	.360	5
A-North Carolina	76	34-42	24-65369	9-27333	19-25760	43 (9-34)	20-0	14	6	1	4	.314	.433	12
Clemson	80	43-37	27-68397	11-31355	15-20750	42 (11-31)	20-0	14	5	1	3	.485	.314	7
A-Syracuse	68	24-44	25-64391	7-23304	11-15733	24 (8-16)	15-0	11	8	2	14	.294	.500	13
Clemson	77	37-40	31-51608	6-14429	9-13692	41 (7-34)	12-0	17	21	5	5	.567	.667	12
H-Miami (Fla.)	60	30-30	22-59373	12-32375	4-5.800	34 (8-26)	12-0	17	12	2	4	.314	.458	9
Clemson	77	31-46	25-56446	13-30433	14-17824	36 (7-29)	6-0	18	8	2	5	.357	.536	13
H-NC State	78	39-39	27-55491	9-20450	15-22682	31 (5-26)	15-1	12	7	5	8	.433	.560	16
Clemson	77	35-42	27-58466	9-24375	14-17824	33 (8-25)	15-0	11	11	2	2	.483	.448	16
A-Georgia Tech	57	31-26	16-53302	6-21286	19-21905	34 (10-24)	8-0	6	9	3	0	.357	.240	17
Clemson	81	43-38	31-58534	14-29483	5-7714	31 (5-26)	16-0	21	5	4	4	.500	.577	11
H-Florida State	63	28-35	24-65369	4-19211	11-15733	36 (15-21)	24-1	7	12	2	11	.323	.412	18
Clemson	74	38-36	22-50478	6-22273	24-30800	39 (10-29)	18-1	9	25	9	6	.478	.407	23
H-Pittsburgh	62 69	31-31	20-61328	7-25280	15-20750	32 (10-22)	10-0 17-0	4	3 11	2 2	5 1	.379	.281	15 10
Clemson A-Notre Dame	69	27-42 31-38	23-48479 24-57421	7-15467 10-28357	16-21762 11-14786	39 (5-34) 35 (5-30)	17-0 11-0	10 11	11 7	0	6	.391 .387	.560 .462	10 11
Clemson	62	31-36 34-28	23-59390	5-28179	11-14786 11-14786	35 (5-30)	11-0 15-0	10	7	2	2	.448	.333	4
H-Syracuse	75	30-45	28-59475	8-22364	11-14/88	26 (8-18)	16-0	9	7	0	4	.414	.533	26
Clemson	90	42-48	32-57561	11-26423	15-16938	33 (8-25)	14-0	17	10	3	5	.515	.625	4
A-Wake Forest	81	34-47	29-50580	9-21429	14-16875	25 (3-22)	14-0	15	13	2	5	.519	.652	10
Clemson	76	28-48	26-56464	9-26346	15-16938	23 (6-17)	17-1	11	10	0	9	.375	.583	12
						(- 1)				_				

SEASON STATISTICS



2023-24 Clemson Men's Basketball Combined Team Statistics All games

Page 1/1 **as of Mar 10, 2024**

Game Records

Record	Overall	Home	Away	Neutral
ALL GAMES	21-10	12-4	6-6	3-0
CONFERENCE	11-9	6-4	5-5	0-0
NON-CONFERENCE	10-1	6-0	1-1	3-0

score by Periods													
Team	1st	2nd	OT	тот									
Clemson	1139	1264	19	2422									
Opponents	1000	1184	22	2206									

Team Box Score

	III BOX SCOLE	1					1															
No	Player				Total	l	3-Poir	nt	F-Thro	-Throw Rebounds												
NO.	riayei	GP-GS	MIN	AVG	FG-FGA	FG%	3FG-3FGA	3FG%	FT-FTA	FT%	OFF	DEF	TOT	AVG	PF	DQ	Α	то	BLK	STL	PTS	AVG
24	HALL, PJ	31-31	914:11	29.5	210-429	.490	47-148	.318	115-146	.788	53	159	212	6.8	93	6	48	54	49	26	582	18.8
11	GIRARD III, Joseph	31-31	1010:29	32.6	143-327	.437	93-219	.425	109-114	.956	8	91	99	3.2	44	0	89	49	4	19	488	15.7
1	HUNTER, Chase	31-31	1011:04	32.6	134-315	.425	42-126	.333	80-92	.870	15	59	74	2.4	55	0	91	52	9	18	390	12.6
4	SCHIEFFELIN, lan	31-31	836:41	27.0	113-195	.579	19-36	.528	56-73	.767	89	209	298	9.6	84	2	68	38	15	19	301	9.7
10	GODFREY, RJ	31-0	476:49	15.4	79-133	.594	2-6	.333	23-41	.561	28	75	103	3.3	62	1	24	31	18	14	183	5.9
21	WIGGINS, Chauncey	31-18	574:09	18.5	70-156	.449	26-77	.338	15-21	.714	18	54	72	2.3	39	0	30	25	9	5	181	5.8
12	HEMENWAY, Alex	5-0	78:03	15.6	8-21	.381	8-19	.421	2-4	.500	0	3	3	0.6	5	0	7	4	1	2	26	5.2
5	CLARK, Jack	20-12	434:46	21.7	30-80	.375	13-44	.295	11-14	.786	21	75	96	4.8	28	0	27	12	11	15	84	4.2
0	BEADLE, Josh	29-0	331:27	11.4	35-74	.473	3-21	.143	20-30	.667	4	26	30	1.0	28	0	26	20	1	6	93	3.2
2	HUNTER, Dillon	31-1	472:09	15.2	30-76	.395	9-32	.281	8-18	.444	7	44	51	1.6	36	1	43	14	2	14	77	2.5
33	LEYTE, Bas	20-0	90:34	4.5	6-11	.545	1-3	.333	2-5	.400	5	11	16	0.8	15	0	6	4	4	1	15	0.8
13	LATIFF, Andrew	3-0	05:38	1.9	1-4	.250	0-3	.000	0-0	.000	1	1	2	0.7	0	0	0	1	0	0	2	0.7
32	NAUSEEF, Daniel	3-0	07:05	2.4	0-1	.000	0-1	.000	0-0	.000	0	3	3	1.0	1	0	0	0	0	0	0	0.0
20	KELLY, Matt	3-0	06:55	2.3	0-1	.000	0-0	.000	0-0	.000	0	0	0	0.0	0	0	0	0	0	1	0	0.0
Tea	ım										38	42	80					13				
Tot	:al	31	6250		859-1823	.471	263-735	.358	441-558	.790	287	852	1139	36.7	490	10	459	317	123	140	2422	78.1
Op	ponents	31	6250		766-1835	.417	251-739	.340	423-574	.737	281	739	1020	32.9	492	12	337	287	73	190	2206	71.2

Team Statistics

	CU	OP
Scoring	2422	2206
Points per game	78.1	71.2
Scoring margin	+7.0	
Field goals-att	859-1823	766-1835
Field goal pct	.471	.417
3 point fg-att	263-735	251-739
3-point FG pct	.358	.340
3-pt FG made per game	8.5	8.3
Free throws-att	441-558	423-574
Free throw pct	.790	.73
F-Throws made per game	14.2	13.
Rebounds	1139	1020
Rebounds per game	36.7	32.
Rebounding margin	+3.8	
Assists	459	337
Assists per game	14.8	10.
Turnovers	317	28
Turnovers per game	10.2	9.
Turnover margin	-1.0	
Assist/turnover ratio	1.4	1.3
Steals	140	190
Steals per game	4.5	6.
Blocks	123	7:
Blocks per game	4.0	2.4
Winning streak	0	
Home win streak	3	
Attendance	123289	136469
Home games-Avg/Game	16-7706	12-1137
Neutral site-Avg/Game	-	3-3910

Team Results

Date	Opponent		Score	Att.
11/06/2023	Winthrop	W	78-56	6361
11/10/2023	vs UAB	W	77-76	3319
11/12/2023	vs Davidson	W	68-65	3129
11/19/2023	Boise St.	W	85-68	5748
11/24/2023	Alcorn	w	90-69	5791
11/28/2023	at Alabama	W	85-77	10725
12/03/2023	at Pittsburgh	W	79-70	7713
12/06/2023	South Carolina	W	72-67	9000
12/09/2023	vs TCU	W	74-66	5281
12/16/2023	at Memphis	L	77-79	15052
12/22/2023	Queens (NC)	W	109-79	6871
12/29/2023	Radford	W	93-58	7276
01/03/2024	at Miami (FL)	L	82-95	6800
01/06/2024	North Carolina	L	55-65	9000
01/10/2024	at Virginia Tech	L	72-87	8925
01/13/2024	Boston College	W	89-78	8708
01/16/2024	Georgia Tech	Lot2	90-93	7217
01/20/2024	at Florida St.	W	78-67	10033
01/27/2024	at Duke	L	71-72	9314
01/30/2024	Louisville	W	70-64	6760
02/03/2024	Virginia	L	65-66	9000
02/06/2024	at North Carolina	W	80-76	20689
02/10/2024	at Syracuse	w	77-68	23050
02/14/2024	Miami (FL)	W	77-60	7211
02/17/2024	NC State	L	77-78	9000
02/21/2024	at Georgia Tech	W	81-57	4567
02/24/2024	Florida St.	W	74-63	9000
02/27/2024	Pittsburgh	W	69-62	7346
03/02/2024	at Notre Dame	L	62-69	7313
03/05/2024	Syracuse	W	90-75	9000
03/09/2024	at Wake Forest	L	76-81	12288

ACC STATISTICS



2023-24 Clemson Men's Basketball Combined Team Statistics In Conference games

Page 1/1 **as of Mar 10, 2024**

25

Game Records

Record	Overall	Home	Away	Neutral
ALL GAMES	11-9	6-4	5-5	0-0
CONFERENCE	11-9	6-4	5-5	0-0
NON-CONFERENCE	0-0	0-0	0-0	0-0

Score by Periods

Team	1st	2nd	ОТ	ТОТ
Clemson	706	789	19	1514
Opponents	643	781	22	1446

Team Box Score

Na	Player				Tota		3-Poir	nt	F-Thre	ow		Rebo	unds									
NO.	Player	GP-GS	MIN	AVG	FG-FGA	FG%	3FG-3FGA	3FG%	FT-FTA	FT%	OFF	DEF	TOT	AVG	PF	DQ	Α	то	BLK	STL	PTS	AVG
24	HALL, PJ	20-20	616:31	30.8	127-280	.454	29-101	.287	75-97	.773	32	113	145	7.3	63	5	24	38	21	15	358	17.9
11	GIRARD III, Joseph	20-20	670:07	33.5	92-214	.430	61-145	.421	81-83	.976	5	50	55	2.8	28	0	47	35	3	13	326	16.3
1	HUNTER, Chase	20-20	677:15	33.9	89-207	.430	26-83	.313	58-66	.879	10	37	47	2.4	37	0	55	34	5	11	262	13.1
4	SCHIEFFELIN, Ian	20-20	565:16	28.3	78-134	.582	12-24	.500	41-51	.804	60	139	199	10.0	58	2	42	26	8	15	209	10.5
21	WIGGINS, Chauncey	20-10	367:02	18.4	38-94	.404	16-50	.320	8-11	.727	11	29	40	2.0	25	0	20	11	7	4	100	5.0
5	CLARK, Jack	14-9	353:44	25.3	24-62	.387	10-33	.303	9-11	.818	17	64	81	5.8	21	0	24	11	8	13	67	4.8
10	GODFREY, RJ	20-0	285:48	14.3	39-68	.574	1-4	.250	13-22	.591	12	40	52	2.6	33	0	13	15	7	8	92	4.6
0	BEADLE, Josh	19-0	227:28	12.0	20-50	.400	1-16	.063	15-20	.750	3	16	19	1.0	18	0	21	14	1	2	56	2.9
2	HUNTER, Dillon	20-1	257:11	12.9	17-41	.415	3-14	.214	3-11	.273	3	18	21	1.1	20	1	15	6	2	7	40	2.0
33	LEYTE, Bas	9-0	29:38	3.3	2-5	.400	0-2	.000	0-0	.000	1	2	3	0.3	7	0	2	1	3	0	4	0.4
Tea	ım										26	23	49					8				
Tot	:al	20	4050		526-1155	.455	159-472	.337	303-372	.815	180	531	711	35.6	310	8	263	199	65	88	1514	75.7
Op	ponents	20	4050		507-1178	.430	166-466	.356	266-359	.741	179	486	665	33.3	315	9	221	181	49	118	1446	72.3

Team Statistics

	CU	OPF
Scoring	1514	1446
Points per game	75.7	72.3
Scoring margin	+3.4	-
Field goals-att	526-1155	507-1178
Field goal pct	.455	.430
3 point fg-att	159-472	166-466
3-point FG pct	.337	.356
3-pt FG made per game	8.0	8.3
Free throws-att	303-372	266-359
Free throw pct	.815	.741
F-Throws made per game	15.2	13.3
Rebounds	711	665
Rebounds per game	35.6	33.3
Rebounding margin	+2.3	-
Assists	263	221
Assists per game	13.2	11.1
Turnovers	199	181
Turnovers per game	10.0	9.1
Turnover margin	-0.9	-
Assist/turnover ratio	1.3	1.2
Steals	88	118
Steals per game	4.4	5.9
Blocks	65	49
Blocks per game	3.3	2.5
Winning streak	0	-
Home win streak	3	-
Attendance	82242	110692
Home games-Avg/Game	10-8224	10-11069
Neutral site-Avg/Game		0-0

Team Results

Team Results				
Date	Opponent		Score	Att.
12/03/2023	at Pittsburgh	W	79-70	7713
01/03/2024	at Miami (FL)	L	82-95	6800
01/06/2024	North Carolina	L	55-65	9000
01/10/2024	at Virginia Tech	L	72-87	8925
01/13/2024	Boston College	W	89-78	8708
01/16/2024	Georgia Tech	Lot2	90-93	7217
01/20/2024	at Florida St.	W	78-67	10033
01/27/2024	at Duke	L	71-72	9314
01/30/2024	Louisville	W	70-64	6760
02/03/2024	Virginia	L	65-66	9000
02/06/2024	at North Carolina	W	80-76	20689
02/10/2024	at Syracuse	W	77-68	23050
02/14/2024	Miami (FL)	W	77-60	7211
02/17/2024	NC State	L	77-78	9000
02/21/2024	at Georgia Tech	W	81-57	4567
02/24/2024	Florida St.	W	74-63	9000
02/27/2024	Pittsburgh	W	69-62	7346
03/02/2024	at Notre Dame	L	62-69	7313
03/05/2024	Syracuse	W	90-75	9000
03/09/2024	at Wake Forest	L	76-81	12288

MOST IMPROVED - SCHIEFF IS COOKING



HALL AMERICAN



ACC TOURNAMENT RECORDS

Date	Site	CU Seed	Opponent (Seed)	W/L	Margi		CU Top Scorer	Opp. Top Scorer
3-5-54	Raleigh	7	Maryland (2)		L -16	59-75	Bill Yarborough (25)	Gene Shue (28)
3-3-55	Raleigh	8	NC State (1)		L -25	76-101	Bill Yarborough (34)	Ronnie Shavlik (27)
3-1-56	Raleigh	8	NC State (1)		L -4	84-88	Vince Yockel (25)	John Maglio (27)
3-7-57	Raleigh	8	North Carolina (1)		L -20	61-81	Brinkley/Yockel (16)	Len Rosenbluth (45)
3-6-58	Raleigh	6	North Carolina (3)		L -11	51-62	Walt Gibbons (17)	Pete Brennan (22)
3-5-59	Raleigh	7	North Carolina (2)		L -24	69-93	G. Krajack/E. Krajack (16)	Lee Shaffer (21)
3-3-60	Raleigh	7	Wake Forest (2)		L -15	59-74	George Krajack (19)	Len Chappell (24)
3-2-61	Raleigh	5	Maryland (4)		L -16	75-91	Choppy Patterson (28)	Robert Eicher (23)
3-1-62	Raleigh	6	NC State (3)	W	+21	67-46	Brennan/T. Mahaffey (15)	Russ Marvel (12)
3-2-62	Raleigh	6	Duke (2)	W	+5	77-72	Jim Brennan (34)	Art Heyman (27)
3-3-62	Raleigh	6	Wake Forest (1)	••	L -11	66-77	Jim Brennan (21)	Len Chappell (31)
2-28-63	Raleigh	4	NC State (5)		L -1	78-79	Gary Burnisky (15)	Pete Auksrel (12)
3-5-64	Raleigh	3	Maryland (6)	W	+14	81-67	Nick Milasnovich (30)	George Suder (13)
		3		VV	L -22	64-86		
3-6-64	Raleigh		Wake Forest (2)				Jim Brennan (19)	Bob Leonard (25)
3-4-65	Raleigh	6	Maryland (3)		L -11	50-61	Randy Mahaffey (18)	Gary Ward (18)
3-3-66	Raleigh	3	South Carolina (6)		L -8	52-60	Garry Helms (17)	Skip Harlieka (22)
3-9-67	Greensboro	4	Wake Forest (5)		L -2	^^61-63	Randy Mahaffey (21)	Jerry Montgomery (18)
3-7-68	Greensboro	7	Duke (2)		L -3	40-43	Randy Mahaffey (16)	Mike Lewis (13)
3-6-69	Charlotte	8	North Carolina (1)		L -24	70-94	Butch Zatezalo (28)	Clark/Delany (22)
3-5-70	Charlotte	8	South Carolina (1)		L -1	33-34	Ronnie Yates (12)	Tom Owens (9)
3-11-71	Greensboro	8	North Carolina (1)		L -35	41-76	Dave Thomas (17)	Lee Dedmon (15)
3-9-72	Greensboro	7	Maryland (2)		L -2	52-54	Mike Browning (21)	Tom McMillen (16)
3-8-73	Greensboro	6	Maryland (3)		L -16	61-77	Van Gregg (14)	Jim O'Brien (21)
3-7-74	Greensboro	5	Virginia (4)		L -5	63-68	Tree Rollins (17)	Gus Gerard (30)
3-6-75	Greensboro	3	Duke (6)	W	+2	78-76	Wayne Croft (20)	Will Hodge (16)
3-7-75	Greensboro	3	North Carolina (2)		L -5	^71-76	Skip Wise (22)	Phil Ford (29)
3-4-76	Landover	4	Wake Forest (5)	W	+13	76-63	Stan Rome (20)	Brown/Shellenberger (14)
3-5-76	Landover	4	North Carolina (1)		L -8	74-82	Stan Rome (18)	Walter Davis (17)
3-3-70	Greensboro	3	Duke (6)	W	+8	82-74	Stan Rome (19)	Jim Spanarkel (23)
3-4-77	Greesnboro	3	Virginia (7)	VV	L -12	60-72	Tree Rollins (14)	Bobby Stokes (16)
3-4-77	Greesnboro	<u>3</u>	Duke (2)		L -12	72-83	John Campbell (16)	Kenny Denard (22)
3-1-79	Greensboro	5	Maryland (4)	144	L -8	67-75	Billy Williams (15)	Albert King (20)
2-28-80	Greensboro	4	Virginia (5)	W	+8	57-49	Williams/Nance (14)	Ralph Sampson (17)
2-29-80	Greensboro	4	Maryland (1)		L -6	85-91	Billy Williams (19)	Albert King (38)
3-5-81	Landover	6	Wake Forest (3)		L -9	71-80	Larry Nance (27)	Frank Johnson (32)
3-5-82	Greensboro	7	Virginia (2)		L -2	54-56	Vince Hamilton (22)	Ralph Sampson (13)
3-11-83	Atlanta	8	North Carolina (1)		L -26	79-105	Raymond Jones (27)	Doherty/Jordan (28)
3-9-84	Greensboro	8	North Carolina (1)		L -12	66-78	Murray Jarman (28)	Matt Doherty (22)
3-8-85	Atlanta	6	NC State (3)		L -7	63-70	Glenn Corbit (22)	Spud Webb (18)
3-7-86	Greensboro	7	Georgia Tech (2)		L -18	61-79	Horace Grant (22)	Ferrell-Price (20)
3-6-87	Landover	2	Wake Forest (7)		L -7	62-69	Horace Grant (19)	Bogues/Watson (21)
3-11-88	Greensboro	7	NC State (2)		L -7	72-79	Elden Campbell (19)	Charles Shackelford (26)
3-10-89	Atlanta	6	Virginia (3)		L -17	73-90	Dale Davis (21)	John Crotty (18)
3-9-90	Charlotte	1	Wake Forest (8)	W	+9	79-70	Forrest/Tyson (16)	Chris King (21)
3-10-90	Charlotte	1	Virginia (5)	**	L -3	66-69	Dale Davis (21)	John Crotty (16)
3-8-91	Charlotte	8	North Carolina (1)		L -8	59-67	Dale Davis (21)	Hubert Davis (15)
3-12-92		9			L -6	75-81		
	Charlotte		Maryland (8)	W			Chris Whitney (18)	Walt Williams (38)
3-12-93	Charlotte	7	Florida State (2)	VV	+12		Sharone Wright (24)	James Edwards (22)
3-13-93	Charlotte	7	Georgia Tech (6)		L -8	61-69	Chris Whitney (21)	James Forrest (26)
3-10-94	Charlotte	8	NC State (9)	W	+13		Devin Gray (23)	Lakista McCuller (14)
3-11-94	Charlotte	8	Duke (1)		L -13	64-77	Devin Gray (19)	Grant Hill (23)
3-10-95	Greensboro	7	North Carolina (2)		L -16	62-78	Greg Buckner (15)	Donald Williams (15)
3-8-96	Greensboro	6	North Carolina (3)	W	+2	75-73	Buckner, McIntyre (20)	Jeff McInnis (22)
3-9-96	Greensboro	6	Wake Forest (2)		L -8	60-68	Greg Buckner (16)	Tim Duncan (22)
3-7-97	Greensboro	4	Maryland (5)		L -15	61-76	Greg Buckner (17)	Obinna Ekezie (20)
3-6-98	Greensboro	5	Wake Forest (4)	W	+19	75-56	Greg Buckner (21)	Robert O'Kelley (23)
3-7-98	Greensboro	5	Duke (1)		L -2	64-66	Iker Iturbe (19)	Roshown McLeod (17)
3-4-99	Charlotte	7	Florida State (8)		L -2	^85-87	Terrell McIntyre (28)	Terrell Baker (28)
3-9-00	Charlotte	9	Duke (1)		L -31	63-94	Will Solomon (14)	Shane Battier (19)
3-8-01	Atlanta	9	Florida State (8)	W	+2	66-64	Ray Henderson (15)	Antwuan Dixon (23)
3-9-01	Atlanta	9	North Carolina (1)	••	L -18	81-99	Will Solomon (23)	Jason Capel (23)
3-7-02	Charlotte	9	Florida State		L -10	84-91	Edward Scott (23)	Delvon Arrington (24)
3-13-03	Greensboro	8	Florida State		L -11	61-72	Shawan Robinson (14)	Tim Pickett (22)
3-13-03		9				^79-83		
	Greensboro		Virginia (8)	W			Vernon Hamilton (19)	Todd Billet (20)
3-10-05	Washington, D.C.	9	Maryland (8)	W	+12	84-72	Shawan Robinson (24)	Chris McCray (24)
3-11-05	Washington, D.C.	9	North Carolina (1)		L -7	81-88	Shawan Robinson (17)	Raymond Felton (29)
3-9-06	Greensboro	9	Miami, Fla. (8)		L -3	63-66	Vernon Hamilton (17)	Guillermo Diaz (22)
3-8-07	Tampa	8	Florida State (9)		L -1	66-67	Trevor Booker (18)	Al Thornton (25)
3-14-08	Charlotte	3	Boston College (11)	W	+34	82-48	James Mays (15)	Tyrese Rice (15)
3-15-08	Charlotte	3	Duke (2)	W	+4	78-74	Trevor Booker (18)	Greg Paulus (17)
3-16-08	Charlotte	3	North Carolina (1)		L -5	81-86	K.C. Rivers (28)	Wayne Ellington (24)
3-12-09	Atlanta	5	Georgia Tech (12)		L -5	81-86	Trevor Booker (17)	Lewis Clinch (32)
3-11-10	Greensboro	6	NC State (11)		L -2	57-59	Trevor Booker (17)	Tracy Smith (19)
3-11-11	Greensboro	4	Boston College (5)	W	+23	70-47	Demontez Stitt (20)	Joe Trapani (20)
3-12-11	Greensboro	4	North Carolina (1)		L -5	^87-92	Demontez Stitt (25)	Harrison Barnes (40)
3-8-12	Atlanta	7	Virginia Tech (10)		L -5	63-68	Devin Coleman (15)	Erick Green (24)
3-14-13	Greensboro	11	Florida State (6)		L -4	69-73	Jordan Roper (18)	Okaro White (24)
3-14-14	Greensboro	6	Georgia Tech (11)	W	+4	^69-65	K.J. McDaniels (18)	Trae Golden (23)
3-14-14	Greensboro	6	Duke (3)	VV	L -1	62-63	Rod Hall (13)	Jabari Parker (18)
3-11-15	Greensboro	8	Florida State (9)		L -1	73-76	Rod Hall (15)	Xavier Rathan-Mayes (30)
3-9-16	Washington, D.C.	7	Georgia Tech (10)	147	L -3	^85-88	Jaron Blossomgame (22)	Marcus Georges-Hunt (28)
3-7-17	Brooklyn, N.Y.	12	NC State (13)	W	+14	75-61	Blossomgame/Mitchell (22)	Abu/Rowan (14)
3-8-17	Brooklyn, N.Y.	12	Duke (5)		L -7	72-79	Jaron Blossomgame (19)	Tatum/Kennard/Jackson (20)
3-8-18	Brooklyn, N.Y.	4	Boston College (12)	W	+8	90-82	Gabe DeVoe (25)	Ky Bowman (23)
3-9-18	Brooklyn, N.Y.	4	Virginia (1)		L -6	58-64	Shelton Mitchell (18)	Kyle Guy (15)
3-13-19	Charlotte, N.C.	9	NC State (8)		L -1	58-59	Marcquise Reed (16)	Markell Johnson (23)
3-11-20	Greensboro, N.C.	8	Miami (9)	W	+5	69-64	Al-Amir Dawes (18)	Chris Lykes (21)
3-12-20	Greensboro, N.C.	8	Florida State (1)		Cancelled du			* *
3-10-21	Greensboro, N.C.	5	Miami (11)		L -3	64-67	Aamir Simms (17)	Isaiah Wong (20)
3-8-22	Brooklyn, N.Y.	10	NC State (15)	W	+6	70-64	PJ Hall (17)	Dereon Seabron (19)
3-9-22	Brooklyn, N.Y.	10	Virginia Tech (7)	VV	L -1	^75-76	PJ Hall (16)	Keve Aluma (19)
J-J-66	Greensboro, N.C.	3	NC State (6)	W	+16		PJ Hall (16) PJ Hall/lan Schieffelin (15)	DJ Burns Jr. (12)
		3	ING State (0)	VV	+16	ou-04	ru man/tan ochlenenn (15)	DJ DUI115 Jf. (12)
3-9-23 3-10-23	Greensboro, N.C.	3	Virginia (2)		L -20	56-76	Hunter Tyson (15)	Jayden Gardner (23)

Note: ^ - one overtime period

ACC TOURNAMENT RECORDS

				VS. BOSTO	ON COLL	EGE (3-0)		1969	L	70	94	Quar	Char.	Zatezalo (28)	Bunting, Clark (22)
Year	W/L	CU	DU	Rd	Site	CU Top Scorer	BC Top Scorer	1971	L	41	76	Quar	Gre.	Thomas (17)	Dedmon (15)
2008	W	82	48	Quar	Char.	Mays (15)	Rice (15)	1975*	L	71	76	Semi	Gre.	Wise (22)	Ford (29)
2011	W	70	47	Quar	Gre.	Stitt (20)	Trapani (20)	1976	L	74	82	Semi	Lan.	Rome (18)	Davis (17)
2018	W	90	82	Quar	Brook.	DeVoe (25)	Bowman (23)	1983	L	79	105	Quar	Atl.	Jones (27)	Doherty, Jordan (28)
2010		50	O.E.	Quui	D. Ook	20100 (20)	Downlan (20)	1984	L	66	78	Quar	Gre.	Jarman (28)	Doherty (22)
				VS.	DUKE (4	-7)		1991	L	59	67	Quar	Char.	D. Davis (15)	H. Davis (15)
Year	W/L	CU	DU	Rd .	Site	CU Top Scorer	DU Top Scorer	1995	L	62	78	First	Gre.	Buckner (15)	Williams (15)
1962	W	77	72	Semi	Ral.	Brennan (34)	Heyman (27)	1996	W	75	73	First	Gre.	Buckner, McIntyre (20)	McInnis (22)
1968	Ë	40	43	Quar	Gre.	Mahaffey (16)	Lewis (13)	2001	L	81	99	Quar	Atl.	Solomon (23)	Capel (23)
1975	w	78	76	Quar	Gre.	Croft (20)	Hodge (16)	2005	L	81	88	Quar	DC	Robinson (17)	Felton (29)
1977	w	78	76	Quar	Gre.	Rome (19)	Spanarkel (23)	2008	L	81	86	Final	Char.	Rivers (28)	Ellington (24)
1978	Ľ	72	83	Quar	Gre.	Campbell (16)	Dennard (22)	2011*	Ē	87	92	Semi	Gre	Stitt (25)	Barnes (40)
1994	Ĺ	64	77	Quar	Char.	Gray (19)	Topli (23)								
1998	Ĺ	64	66	Quar	Gre.	Iturbe (19)	McLeod (17)					VS. NO	CSTATE	(5-7)	
2000	Ĺ	63	94	First	Char.	Solomon (14)	Battier (19)	Year	W/L	CU	NCS	Rd	Site	CU Top Scorer	NCS Top Scorer
2008	w	78	74	Semi	Char.	Booker (18)	Paulus (17)	1955	L	76	101	Quar	Ral.	Yarborough (34)	Shavik (27)
2014	L	62	63	Quar	Gre.	Hall (13)	Parker (18)	1956	Ē	84	88	Quar	Ral.	Yockel (25)	Maglio (27)
2017	Ĺ	72	79	Second	Brook.	Blossomgame (19)	Tatum/Kennard/Jackson (20)	1962	W	67	46	Quar	Ral.	Brennan, T. Mahaffey (15)	Marvel (12)
2017	L	12	79	Second	DIOUK.	Biossoriiganie (19)	latum/Kemilaru/Jackson (20)	1963	ï	78	79	Quar	Ral.	Burnisky (15)	Auksel (12)
				VS FLOR	RIDA STA	TF (2-6)		1985	ī	63	70	Quar	Atl.	Corbit (22)	Webb (18)
Year	W/L	CU	GT	Rd	Site	CU Top Scorer	FS Top Scorer	1988	Ē	72	79	Quar	Gre.	Campbell (19)	Shackleford (26)
1993	W	87	75	Quar	Char.	Wright (24)	Edwards (22)	1994	w	76	63	First	Char.	Gray (19)	McCuller (14)
1993	L VV	85	75 87	First	Char.	McIntvre (28)	Baker (28)	2010	ï	57	59	First	Gre.	T. Booker (17)	Smith (19)
2001	W	66	654		Atl.	Henderson (15)		2017	w	74	61	First	Brook.	Blossomgame/Mitchell (22)	
2001	L VV	84	91	First First	Char.	Scott (23)	Dixon (23)	2019	ï	58	59	First	Char.	Reed (16)	Johnson (23)
2002	L	61	72				Arrington (24)	2022	w	70	64	First	Brook.	Hall (18)	Seabron (19)
	L			First First	Gre. Tam.	Robinson (14)	Pickett (22)	2023	W	80	64	Quar	Gre.	Hall/Schieffelin (15)	Burns Jr. (12)
2007	L	66 69	67 73		Gre.	Booker (18)	Thornton (25)	2023	"	00	04	Quui	uic.	rian/ocinencini (15)	Dui113 31. (12)
2013				First		Roper (18)	White (24)					VS. SOUTH	CAROL	INA (0-2)	
2015	L	75	76	Second	Gre.	Hall (25)	Rathan-Mayes (30)	Year	W/L	CU	SC	Rd	Site	CU Top Scorer	SC Top Scorer
				VS CEO	RGIA TEC	CH (1 4)		1966	L	52	60	Quar	Ral.	Helms (17)	Harlicka (22)
V	W/L	CU	GT	Rd Rd	Site		CT T C	1970	ī	33	34	Quar	Char.	Yates (12)	Owens (9)
Year						CU Top Scorer	GT Top Scorer	1370	_	55	34	Quui	Onar.	lutes (12)	Oweris (5)
1986	L	61	79	Quar	Gre.	Grant (22)	Ferrell, Price (20)					VS VI	RGINIA	(1-7)	
1993	L L	61 81	69 85	Quar	Char.	Whitney (21)	Forrest (26)	Year	W/L	CU	VA	Rd	Site	CU Top Scorer	VA Top Scorer
2009 2014*	W	69	65	First Second	Atl. Gre.	Booker (17) McDaniels (18)	Clinch (32)	1974	L	63	68	Quar	Gre.	Rollins (17)	Gerard (30)
2014*	L VV	85	88	Second	DC		Golden (23)	1977	ī	60	72	Semi	Gre.	Rollins (14)	Stokes (16)
2016	L	83	00	Second	DC	Blossomgame (22)	Georges-Hunt (28)	1980	w	57	49	Quar	Gre.	Nance, Williams (14)	Sampson (17)
				VC M	ARYLAND	(2.0)		1982	ï	54	56	Quar	Gre.	Hamilton (22)	Sampson (13)
V	W/L	CU	MD	Rd Rd	Site	CU Top Scorer	MD Top Scorer	1989	ī	73	90	Quar	Atl.	Davis (21)	Crotty (18)
Year 1954	VV/L L	59	75		Ral.	Yarborough (25)	Shue (28)	1990	ī	66	69	Semi	Char.	Davis (21)	Crotty (16)
1954	L	75	81	Quar Quar	Ral.	Patterson (28)	Eicher (23)	2004	ī	79	83	First	Gre.	Hamilton (19)	Billet (20)
		81						2018	ī	58	64	Semi	Brook.	Mitchell (18)	Guy (15)
1964 1965	w	50	67 61	Quar	Ral. Ral.	Milasnovich (30)	Suder (13)	2023	ī	56	76	Semi	Gre.	Tyson (15)	Gardner (23)
1965	L L	53	54	Quar		Mahaffey (18)	Ward (18) McMillen (16)	2025	_	30	70	ociiii	uic.	193011 (13)	duranci (25)
1972	L	61	54 77	Quar	Gre.	Browning (21)						VS. VIRG	INIA TEC	CH (0-2)	
1973	L	67	77 75	Quar	Gre.	Gregg (14)	O'Brien (21)	Year	W/L	CU	VT	Rd	Site	CU Top Scorer	VT Top Scorer
				Quar	Gre.	Williams (15)	King (20)	2012	L	63	68	First	Atl.	Coleman (15)	Green (24)
1980	L	85	91	Semi	Gre.	Williams (19)	King (38)	2022	Ĺ	75	76	Second	Brook.	Hall (16)	Aluma (19)
1992	L	75 67	81	First	Char	Whitney (18)	Williams (38)	2022	L	75	76	Second	DIOUK.	naii (10)	Alullia (19)
1997	L		76	First	Gre.	Buckner (17)	Ekezie (20)					VS. WAK	E EUDE	ST (3-7)	
2005	W	84	72	First	DC	Robinson (24)	McCray (24)	Year	W/L	CU	WF	Rd	Site	CU Top Scorer	WF Top Scorer
				VC MI	NAL /FL A	\(1.0\)		1960	VV/L L	59	74	Quar	Ral.	G. Krajack (19)	Chappell (24)
.,					AMI (FLA			1962	Ĺ	66	77	Final	Ral.	Brennan (21)	Chappell (31)
Year	W/L	CU	UM	Rd	Site	CU Top Scorer	UM Top Scorer	1964	Ĺ	64	86	Semi	Ral.	Brennan (19)	Leonard (25)
2006	L	63	66	First	Gre.	Hamilton (17)	Diaz (22)	1967**	į.	61	63	Quar	Gre.	Ra. Mahaffey (21)	Montgomery (18)
2020	W	69	64	Second	Gre.	Dawes (18)	Lykes (21)	1976	W	76	63	Quar	Lan.	Rome (20)	Shellenberger (14)
2021	L	64	67	Second	Gre.	Simms (17)	Wong (20)	1981	L	71	80	Quar	Lan.	Nance (27)	Johnson (32)
				C NORT	LOADOL	INIA (1.15)		1981	Ĺ	62	69	Quar	Lan. Lan.	Grant (19)	Bogues, Watson (21)
.,				VS. NORTH					W						
Year	W/L	CU	NC	Rd	Site	CU Top Scorer	NC Top Scorer	1990 1996	W	79 60	70 68	Quar	Char.	Forrest, Tyson (16)	King (21) Duncan (22)
1957	L	61	81	Quar	Ral.	Brink (16)	Rosenbluth (45)	1996	W	75	56	Quar Quar	Gre. Gre.	Buckner (16)	O'Kelley (23)
1958	L	51	62	Quar	Ral.	Brennan (22)	Ribbons (17)	1998	vv	/5	90	Quar	Gre.	Buckner (21)	O Reliey (23)
1959	L	69	93	Quar	Ral.	E. Krajack, G. Krajack (16)	Shaffer (21)	I .							

Note: * - denotes one overtime period

CLEMSON'S ACC TOURNAMENT SUPERLATIVES

	mi), 1980), 2018 2005 2005 2008 1969) North Carolina (1st), 1957
105 by North Carolina (1st), 1 36 by many 97 by NC State (1st), 1955 610 by Maryland (36-59) (Se 17), 2018 17 by Duke (1st), 2000 106 33 by Boston College (Quar) 47 by North Carolina (2nd), 47 by North Carolina (2nd), 941 by Duke (16-17) (Semi), 67 by NC State (1st), 1955 427 by North Carolina (1st), 1 984 23 by Maryland (2nd), 1986 11 by Duke (2nd), 1994 15 by Duke (1st), 2000 VIDUAL OPPONENTS 45 by Lennie Rosenbluth of 19 by Lennie Rosenbluth of 31 by Lennie Rosenbluth of	mi), 1980), 2018 2005 2005 2008 1969) North Carolina (1st), 1957
36 by many 97 by NC State (1st), 1955	mi), 1980), 2018 2005 2005 2008 1969) North Carolina (1st), 1957
97 by NC State (1st), 1955 6:10 by Maryland (36-59) (Se 17) by Duke (1st), 2000 016 33 by Boston College (Quar) 37 by North Carolina (2nd), 47 by North Carolina (2nd), 941 by Duke (16-17) (Semi), 67 by NC State (1st), 1955 +27 by North Carolina (1st), 1 984 23 by Maryland (2nd), 1984 11 by Duke (2nd), 1994 15 by Lennie Rosenbluth of 19 by Lennie Rosenbluth of 31 by Lennie Rosenbluth of 31 by Lennie Rosenbluth of	North Carolina (1st), 1957
10	North Carolina (1st), 1957
ur), 2018 17 by Duke (1st), 2000 016 33 by Boston College (Quar) 37 by North Carolina (2nd), 47 by North Carolina (2nd), 941 by Duke (16-17) (Semi), 67 by NC State (1st), 1955 +27 by North Carolina (1st), 1 984 23 by Maryland (2nd), 1994 11 by Duke (2nd), 1994 15 by Duke (1st), 2000 VIDUAL OPPONENTS 45 by Lennie Rosenbluth of 19 by Lennie Rosenbluth of 31 by Lennie Rosenbluth of	North Carolina (1st), 1957
016 33 by Boston College (Quar) 37 by North Carolina (2nd), 47 by North Carolina (2nd), 941 by Duke (16-17) (Semi), 67 by NC State (1st), 1955 +27 by North Carolina (1st), 1984 23 by Maryland (2nd), 1980 11 by Duke (2nd), 1994 15 by Duke (1st), 2000 VIDUAL OPPONENTS 45 by Lennie Rosenbluth of 19 by Lennie Rosenbluth of 31 by Lennie Rosenbluth of	2005 2005 2008 1969) North Carolina (1st), 1957
37 by North Carolina (2nd), 47 by North Carolina (2nd), 941 by Duke (16-17) (Semi), 67 by NC State (1st), 1956 +27 by North Carolina (1st), 1954 23 by Maryland (2nd), 1984 11 by Duke (2nd), 1994 15 by Duke (1st), 2000 VIDUAL	2005 2005 2008 1969) North Carolina (1st), 1957
47 by North Carolina (2nd),	2005 2008 1969) North Carolina (1st), 1957 North Carolina (1st), 1957
941 by Duke (16-17) (Semi), 67 by NC State (154), 1955 +27 by North Carolina (1st), 1956 11 by Duke (2nd), 1980 11 by Duke (2nd), 1994 15 by Duke (1st), 2000	2008 1969) North Carolina (1st), 1957 North Carolina (1st), 1957
67 by NC State (1st), 1955	1969) North Carolina (1st), 1957 North Carolina (1st), 1957
+27 by North Carolina (1st), 1 984 23 by Maryland (2nd), 1980 11 by Duke (2nd), 1994 15 by Duke (1st), 2000 VIDUAL OPPONENTS 45 by Lennie Rosenbluth of 19 by Lennie Rosenbluth of 31 by Lennie Rosenbluth of) North Carolina (1st), 1957 North Carolina (1st), 1957
984 23 by Maryland (2nd), 1980 11 by Duke (2nd), 1994 15 by Duke (1st), 2000 VIDUAL OPPONENTS 45 by Lennie Rosenbluth of 19 by Lennie Rosenbluth of 31 by Lennie Rosenbluth of) North Carolina (1st), 1957 North Carolina (1st), 1957
VIDUAL 11 by Duke (2nd), 1994 by Duke (1st), 2000 VIDUAL OPPONENTS 45 by Lennie Rosenbluth of 31 b	North Carolina (1st), 1957 North Carolina (1st), 1957
VIDUAL OPPONENTS 45 by Lennie Rosenbluth of 19 by Lennie Rosenbluth of 31 by Lennie Rosenbluth of	North Carolina (1st), 1957
VIDUAL OPPONENTS 45 by Lennie Rosenbluth of 19 by Lennie Rosenbluth of 31 by Lennie Rosenbluth of	North Carolina (1st), 1957
OPPONENTS 45 by Lennie Rosenbluth of 19 by Lennie Rosenbluth of 31 by Lennie Rosenbluth of	North Carolina (1st), 1957
OPPONENTS 45 by Lennie Rosenbluth of 19 by Lennie Rosenbluth of 31 by Lennie Rosenbluth of	North Carolina (1st), 1957
45 by Lennie Rosenbluth of 19 by Lennie Rosenbluth of 31 by Lennie Rosenbluth of	North Carolina (1st), 1957
19 by Lennie Rosenbluth of 31 by Lennie Rosenbluth of	North Carolina (1st), 1957
31 by Lennie Rosenbluth of	
31 by Lennie Rosenbluth of	
6 by Jason Capel of North	
,	orth Carolina (Semi), 2011
by Lewis Clinch of Georgi 1.000 by Mike Dunleavy of Duk	
	Carolina (6-6) (2nd), 2001
15 by Phil Ford of North Car	
	t of Georgia Tech (2nd), 2016
18 by Phil Ford of North Car	rolina (Semi), 1975
	ind (13-14) (1st), 1997
	2li (1-t) 10E0
5() by Jerry Montgomery of V	
10 by Cherokee Parks of Du 6 by Mark Price of Georgia	
	962 .929 by Keith Booth of Maryla 2014 21 by Lee Shaffer of North (13 by Drew Barry of Georgia 50 by Jerry Montgomery of 50 by Jerry Montgomery of 10 by Cherokee Parks of Du