

2024 GAME NOTES Ole Miss Athletics Communications | 908 All-American Dr. | Oxford, MS 38677 | 662-915-7031 SB Contact: Connor Allen | callen7@olemiss.edu | 662-832-3181 (c) Web: OleMissSports.com/sports/softball | Twitter: @OleMissSports, @OleMissSoftball Facebook: Facebook.com/OleMissSports, Facebook.com/OleMissSoftball | Instagram: @olemisssoftball

FEB. 23-25 // CLEMSON. S.C.

	RECORD 9-1	-@RECORD 0-0	 NKING	₩RANKING —
L			OM RECO	RD — YEAR — 4th

2024 SCHEDIII F

	ZUZ4 SCHEDULE	
DATE	OPPONENT R	ESULT/TIME (CT)
Feb. 8	vs. BYU \$	L, 4-7
Feb. 9	vs. Nevada \$	W, 3-2 (8)
Feb. 9	vs. Kansas City \$	W, 9-1 (6)
Feb. 10	at Hawaii \$	W, 15-0 (5)
Feb. 11	at Hawaii \$	W, 5-1
Feb. 16	vs. Pitt &	W, 11-0 (5)
Feb. 16	at Kennesaw State &	W, 3-1
Feb. 17	vs. ETSA &	W, 5-3
Feb. 17	at Kennesaw State &	W, 14-5 (6)
Feb. 18	vs. Pitt &	W, 2-1
Feb. 23	vs. UConn %	10 a.m.
Feb. 23	at #9 Clemson %	3 p.m.
Feb. 24	vs. Miami (OH) %	10 a.m.
Feb. 25	vs. TBD %	TBD
March 1	SOUTHEAST LOUISIANA !	3:30 p.m.
March 1	UAB !	6 p.m.
March 2	KENT STATE !	3:30 p.m.
March 2	SOUTHEAST LOUISIANA !	6 p.m.
March 3	UAB !	12:30 p.m.
March 5	at Memphis	6 p.m.
March 8	Mississippi State *	6 p.m.
March 9	Mississippi State *	3 p.m.
March 10	Mississippi State * [SEC Netwo	
March 13	at Nicholls State	5 p.m.
March 13	at Nicholls State	7 p.m.
March 15	at LSU *	6 p.m.
March 16	at LSU * [ESPN2]	4:30 p.m.
March 17	at LSU * [SEC Network]	6 p.m.
March 22	GEORGIA *	6 p.m.
March 23	GEORGIA *	3 p.m.
March 24	GEORGIA *	1 p.m.
March 29	SOUTH CAROLINA *	6 p.m
March 30	SOUTH CAROLINA *	3 p.m.
March 31	SOUTH CAROLINA * [SEC Netw	
April 2	UT MARTIN	6 p.m.
April 5	at Alabama *	6 p.m.
April 6	at Alabama * [SEC Network]	5 p.m.
April 7	at Alabama *	1:30 p.m.
April 9	at Louisiana Tech	4 p.m.
April 9	at Louisiana Tech	6 p.m.
April 10	SOUTHERN MISS [SEC Network	
April 12	WESTERN KENTUCKY	6 p.m.
April 13	WESTERN KENTUCKY	3 p.m.
April 14	WESTERN KENTUCKY	1 p.m.
April 19	at Texas A&M *	6 p.m.
April 20	at Texas A&M *	4 p.m.
April 21	at Texas A&M *	1 p.m.
April 26	AUBURN * [SEC Network]	5 p.m.
April 27	AUBURN *	3 p.m.
April 28	AUBURN * [SEC Network]	12 p.m.
May 3	at Arkansas *	6 p.m.
May 4	at Arkansas * [SEC Network]	3 p.m.
May 5	at Arkansas * [SEC Network]	1 p.m.
May 7-11	vs. SEC Tournament #	TBD
,		

Ranking: NFCA Coaches Poll | Home Games in Bold and Caps

\$ - Paradise Classic (Honolulu, Hawaii)

- & Kennesaw State Tournament (Kennesaw, Ga.)
- % Clemson Classic (Clemson, S.C.) ! - Ole Miss Classic (Oxford, Miss.)
- * Southeastern Conference game
- # SEC Tournament (Auburn, Ala.)
- NCAA Tournament



host No. 9 Clemson.

0.82 ERA and 31 strikeouts.

10 games for the Rebels this season.

nationally) and a .500 mark at the plate.



LEADING OFF

history. This weekend, the Rebels hit the road for the Clemson

Classic, featuring matchups with Clemson, Miami (OH) and the

• Right-hand pitcher Makenna Kliethermes has looked sharp

for Ole Miss, boasting a 4-0 record (13th nationally) with a

• Fifth-year senior Delaney Rummell has recorded a hit in all

• Junior Jaden Pone leads the Rebels with 16 hits (22nd

• Head coach Jamie Trachsel became the fastest to 100

season, Ole Miss Softball is off to its best start in program

• With a 9-1 record through the first 10 games of the







Clemson Classic

Dates: Feb. 23-25, 2024 Friday: vs. UConn/at #9 Clemson Saturday: vs. Miami (OH) Sunday: vs. TBD Location: Clemson Classic Venue: McWhorter Stadium TV: ACCNX (Friday Only) Live Stats: OleMissStats.com Twitter Updates: @OleMissSoftball

NUMBERS TO KNOW

In 2024, Ole Miss is playing its 28th season of collegiate softball. Through the first 10 games of the season, the Rebels boast their best start in program history with a 9-1 record.

career wins at Ole Miss last season, needing only 159 games to accomplish the feat.

• Ole Miss' coaching staff features three new faces. Daniel Nicolaisen, Karl Gollan and DJ Sanders all join the Rebels for their first season in Oxford.

• Ole Miss returns 13 players from last season's roster, including fifth-year seniors Paige Smith and Makenna Kliethermes. The 2024 roster also includes four impact transfers in Brianna Lopez, Jaden Pone, Delaney Rummell and Ryan Starr.

The Ole Miss Softball Complex is in the midst of a \$32 million stadium project, set to be completed by the 2025 season, as part of Ole Miss' Champions. Now. Campaign.

> Fifth-year senior Paige Smith is making a run at the all-time Ole Miss runs batted in record. With 141, she stands

just 27 RBI shy of passing Abbey Latham for the crown.



QUICK FACTS

UNIVERSITY	
Name Universi	ty of Mississippi (Ole Miss)
Location	Oxford, Miss.
Founded	Nov. 6, 1848
Enrollment	
Nickname	Rebels
Colors	. Cardinal Red & Navy Blue
Conference	Southeastern
Chancellor	Dr. Glenn Boyce
Athletics Director	Keith Carter

COACHING/SUPPORT STAFF

Head Coach	Jamie Trachsel
Alma Mater	St. Cloud State, 2001
Record at Ole Miss	118-70
Year at Ole Miss	4th
Overall Record (14th S	Season) 464-254-1
Assistant Coach	Daniel Nicolaisen
Alma MaterNe	eumann University, 2016
Year at Ole Miss	1st
Assistant Coach	Karl Gollan
Alma Mater St. A	mbrose University, 2024
Year at Ole Miss	1st
Assistant Coach	DJ Sanders
Alma Mater Lo	ouisiana-Lafayette, 2018
Year at Ole Miss	1st

PROGRAM HISTORY

First Year of Fastpitch Softball 1997
All-Time Record (28 Seasons) 716-804 (.471)
All-Time SEC Record 207-487 (.298)
SEC Tourn. Appearances
11 (06, 07, 08, 15, 16, 17, 18, 19, 21, 22, 23)
SEC Tournament Record8-10 (.444)
NCAA Tournament Appearances
NCAA Tournament Record 17-15 (.531)

TEAM INFORMATION

2023 Overall Record	32-28 (.533)
2023 SEC Record	8-16 (.333)
2023 NCAA Postseason	NCAA Regional
2023 Final Rankings	RV
Letterwinners Returning/Lost	
Position Starters Returning/Lost	
Pitchers Returning/Lost	
Newcomers	

WEEK 3: CLEMSON CLASSIC

		DAILY S	CHEDULE		
TUESDAY	WEDNESDAY	THURSDAY	FRIDAY	SATURDAY	SUNDAY
• Team Practice	• Team Practice	 Team Practice in Oxford Travel to Clemson 	 vs. UConn 10 a.m. CT at Clemson 3:30 pm CT 	• vs. Miami (OH) 10 a.m. CT	• vs. TBD
					* All times central

ATHLETICS COMMUNICATIONS: Ole Miss Assistant Director of Athletic Communications Connor Allen handles all communications duties for the Ole Miss Softball Program. For any questions or special requests, contact him on his cell at (662) 832-3181 or reach him by email at callen?@olemiss.edu.

PRACTICES/INTERVIEWS: The Rebels practice throughout the week, with practice times varying. Media wishing to arrange interviews with coaches or players via phone call, Zoom or in person should contact Assistant Director of Athletic Communications Connor Allen. During the season, the Rebels generally take Monday's off. All interview requests must be made at least 24 hours in advance. Media availability for players is subject to the team's time management plan.

WWW.OLEMISSSPORTS.COM: All information regarding the Rebels, including player/coach bios, game recaps, notes, stats, and more, can be found online at the Official Website of Ole Miss Athletics, OleMissSports.com.

LIVE STATS: Live stats are available for each Ole Miss softball game. Links to follow will be made available online at OleMissSports.com, and can generally be found specifically in the game previews or in the game notes. For all Rebel home games, live stats are available via StatBroadcast on the schedule page at OleMissSports.com or by visiting olemiss. statbroadcast.com.

WORKING CREDENTIALS: Only approved media will be given access to cover home games upon request. Media space is very limited, so early notice is suggested if you wish to cover games. Media seating is located outside in front of the press box, so accomodations for weather should be considered. Any media who wish to cover games should notify Connor Allen at least 48 hours in advance so proper accomodations can be made.

TELEVISION INFORMATION: All Ole Miss home games not already scheduled for national television are broadcasted live on SEC Network + via WatchESPN.com and the ESPN app. Links for these broadcasts are made available on the schedule page at OleMissSports.com, as well as in each week's preview. All other games scheduled on the ESPN family of networks can be found on the schedule page online.

FOLLOW THE REBELS: Fans and media alike can get an exclusive, behind-the-scenes look at the Rebels on their official social media accounts, listed below and to the left. All four platforms will provide exclusive content throughout the season. Fans and media can also follow the Official Social Media Accounts of Ole Miss Athletics on Twitter (@OleMissSports), on Facebook (Facebook.com/OleMissSports) and on Instagram (olemissathletics).



Jamie Trachsel 3rd Base/Dugout



Daniel Nicolaisen Dugout/First Base



Karl Gollan Mound Visits/Dugout



DJ Sanders First Base/Dugout

Ole Miss.

_							2024 ROSTER		
NUMERICAL ALPHABETICAL									
NO.	NAME	POS.	B/T	HT.	YR.	EXP.	HOMETOWN (PREVIOUS SCHOOL)	: NO.	NAME
1	Jalia Lassiter	UT	R/R	5-7	So.	1L	Atmore, Ala. (Flomaton)	31	Lexie Brady
2	Ma'Nia Womack	UT	R/R	5-8	Fr.	HS	Brandon, Miss. (Hartfield Academy)	11	Hallie Burns
6	Jaden Pone	UT	L/R	5-3	Jr.	TR	Hope Mills, N.C. (Gray's Creek/Longwood)	26	Angelina Deleon
8	Annie Orman	OF	R/R	5-7	Jr.	2L	Myrtle, Miss. (West Union)	18	Aynslie Furbush
9	Paige Smith	INF	R/R	5-5	Sr.	4L	Corona, Calif. (Norco)	12	Stella Gidcumb
10	Delaney Rummell	INF	R/R	5-6	Sr.	TR	Gilberts, III. (Hampshire/Illinois)	25	Tenly Grisham
11	Hallie Burns	RHP	R/R	5-3	Fr.	HS	Booneville, Miss. (Booneville)	15	Makenna Kliethermes
12	Stella Gidcumb	UTL	L/R	5-8	Fr.	HS	Paso Robles, Calif. (Buchanan)	1	Jalia Lassiter
15	Makenna Klietheri	mesRHP	R/R	5-10	Sr.	1L	Wardsville, Mo. (Blair Oaks/Oregon)	16	Brianna Lopez
16	Brianna Lopez	LHP	L/L	5-7	Jr.	TR	Riverside, Calif. (Ramona/Hawai'i)	20	Jamie Mackay
17	Catelyn Riley	RHP	R/R	5-10	Jr.	2L	Dandridge, Tenn. (Jefferson County)	22	Taylor Malvin
18	Aynslie Furbush	RHP/UT	R/R	5-8	Sr.	3L	Longwood, Fla. (Winter Springs)	8	Annie Orman
20	Jamie Mackay	С	R/R	5-10	So.	1L	Laguna Beach, Calif. (Pacifica Christian)	6	Jaden Pone
21	Grace Thompson	INF	R/R	5-8	R-Fr.	HS	Beaumont, Texas (West Brook)	17	Catelyn Riley
22	Taylor Malvin	OF	L/R	5-6	So.	1L	Johns Creek, Ga. (Buford)	33	Alexa Rosales
23	Grace Sparks	RHP	R/R	5-10	So.	1L	Crosby, Texas (Crosby)	10	Delaney Rummell
25	Tenly Grisham	INF	L/R	5-4	So.	1L	Philadelphia, Miss. (Neshoba)	9	Paige Smith
26	Angelina Deleon	INF	R/R	5-5	Jr.	2L	Valley Springs, Calif. (Calaveras)	23	Grace Sparks
28	Ryan Starr	INF	L/R	5-3	So.	TR	New York, N.Y. (Massapequa/Syracuse)	28	Ryan Starr
31	Lexie Brady	C/UT	R/R	5-9	Jr.	2L	Sioux Falls, S.D. (O'Gorman)	21	Grace Thompson
33	Alexa Rosales	OF	R/R	5-6	Fr.	HS	Chino Hills, Calif. (Chino Hills)	2	Ma'Nia Womack
								- •	

COACHING STAFF

Head Coach: Jamie Trachsel, 4th season (St. Cloud St., 2001)
Assistant Coach: Daniel Nicolaisen, 1st season (Neumann, 2016)
Assistant Coach: Karl Gollan, 1st season (St. Ambrose University, 2024)
Assistant Coach: DJ Sanders, 1st season (Louisiana-Lafayette, 2018)

SUPPORT STAFF

Director of Operations: Savana Sikes, 1st season (Georgia, 2022) Athletic Trainer: Brittney Roberts, 2nd season (Florida State, 2013) Strength and Conditioning: Chas Ossenheimer, 4th season (UCF, 2009) Graduate Managers: Matt Burke, Mackense Greico and Anna Tate

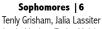
ROSTER BREAKDOWN

OleMiss

BY CLASS

Seniors | 4 Aynslie Furbush, Makenna Kliethermes Delaney Rummell, Paige Smith

> Juniors | 6 Lexie Brady, Angelina Deleon Brianna Lopez, Annie Orman Jaden Pone, Catelyn Riley



Jamie Mackay, Taylor Malvin Grace Sparks, Ryan Starr

Redshirt Freshmen | 1 Grace Thompson

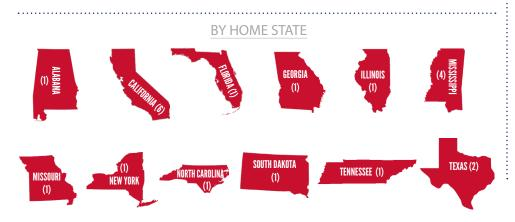
Freshmen | 4 Hallie Burns, Stella Gidcumb Alexa Rosales, Ma'Nia Womack Newcomers | 8 Hallie Burns, Stella Gidcumb Brianna Lopez, Jaden Pone Alexa Rosales, Delaney Rummell Ryan Starr, Ma'Nia Womack

PRONUNCIATION GUIDE

Angelina Deleon	DAY-Leon
Aynslie Furbush	ANNS-lee
Makenna Kliethermes	KLEE-thermus
Jalia Lassiter	JAY-la
Jamie Mackay	MUH-kay
Ma'Nia Womack	MUH-Ny-uh

Jamie Trachsel

TRACK-suhl



SCOUTING REPORT

CLEMSON

Entering his fifth season as head coach of the Tigers, John Rittman is coming off of a 2023 season where he brought Clemson to a Super Regional. The Tigers, ranked No. 9 nationally in the NFCA Coaches Top 25 Poll and the ESPN/USA Softball Top 25, are off to a 6-2 start to their 2024 season. Last weekend, Clemson competed at the Puerto Vallarta College Challenge in Mexico, defeating Wichita State and UC San Diego while falling to Mississippi State. The Tigers' talented roster is highlighted by Valarie Cagle, who returns to both the circle and the batter's box for 2024. The reigning National Player of the Year has started the season off with a team-leading .385 batting average to go alongside a 2-1 record in the circle with a 1.52 ERA. Friday's matchup will be the first-ever meeting between the two programs.

MIAMI (OH)

In her fourth year, Head Coach Kirin Kumar has turned Miami (OH) into a powerhouse in the MAC. In her short time with the Red Hawks, she has accumulated a 125-47-1 record while leading the program to three NCAA Tournaments. Mami (OH) boasts a perfect 7-0 record to start the 2024 campaign. The 2023 MAC Player of the Year, Jenna Golembiewski, has continued to lead the Red Hawks, averaging a .500 mark at the plate while also hitting four home runs thus far. Miami (OH) won the only meeting between the two teams, which came in 1999 when the Red Hawks won 8-7.

UCONN

Laura Valentino is in her fifth season as the head coach, leading UConn to back-toback BIG EAST regular season titles in the past two seasons. The Huskies are off to a 4-7 start so far in 2024 and are coming off a 3-2 weekend at the NC State Tournament. Reigning BIG EAST Freshman of the Year, Grace Jenkins picked up where she left off last year, leading the team with a .452 batting average while starting in every game thus far. Friday's contest will mark the third meeting between the two programs. Ole Miss leads the all-time series 2-0, with the most recent victory coming in 2021.

OleMiss.

SERIES HISTORY

CLEMSON First Meeting

MIAMI (OH) UM leads, 0-1

In Oxford, Miss.:			 						0-0
In Oxford, Ohio:		 					 		0-0
In Tallahassee, Fla.:		 					 		0-1
Longest Ole Miss Win Streak		 					 		N/A
Longest Miami Win Streak: .		 					 1,	, 1	999

lear	Site	core
1999	Tallahassee L	, 7-8

UCONN

Ole Miss leads, 2-0
In Oxford:
In Storrs, Conn.:0-0
In Orlando, Fla.:
In Waco, Texas:
Longest Ole Miss Win Streak:
Longest UConn Win Streak:N/A
-

Year	SiteScore	e
2013	Orlando	3
2021	Waco	С

DON'T LET THE REBS GET HOT

Through the first 10 games of the 2024 campaign, Ole Miss softball is off to a blistering start. The Rebels boast a 9-1 record, their best start to a season in program history. Winners of nine straight games, Ole Miss bounced back after losing its season opener to BYU in Hawaii to finish opening weekend with a 4-1 record before sweeping through the competition at the Kennesaw State Tournament. The Rebels will put their record to the test at the Clemson Classic before returning home to host the annual Ole Miss Classic March 1-3.

RETURN OF THE MAK

One of the Rebels' top arms in the circle last season, Makenna Kliethermes, is back for her fifth year of eligibility and is already on a tear to start her 2024 campaign. In just four appearances, she boasts a 4-0 record, good for 13th nationally. The Wardsville, Missouri, native has gone the distance in three of her victories while holding batters to a .167 mark at the plate and racking up 31 strikeouts (24th in the country) in 25.2 innings of work.

HOT HITTING

Scoring 71 runs and racking up 98 hits over the first 10 games of the season, Ole Miss' offense is firing on all cylinders. The team's .360 mark at the plate ranks as the 23rd best batting average in the nation after two weekends of play. Further, the Rebels have recorded at least 10 hits in six contests thus far, including five of the first six games to start the season.

Not only are the Rebels seeing the ball fly off the bat, but they are showing patience at the plate, drawing 35 walks (35th nationally) to boast the 15th best on-base percentage in all of Division I softball at .458.

Junior Jaden Pone leads Ole Miss at the plate with a .500 batting average, including a career-best 4-for-5 performance at Kennesaw State. She ranks 22nd nationally with 16 hits already in 2024. Three other Rebels, Delaney Rummell, Aynslie Furbush and Jalia Lassiter, all boast batting averages over the .400 mark too. Rummell has recorded a hit in all 10 contests this season, the second-best streak of her career, and Lassiter has tallied 15 hits to go along with nine runs and 11 RBI.

BRADY BUNCH

After patiently waiting for her opportunity, Lexie Brady took over as the Rebels' starting catcher for 19 of the final 20 games last season, powering Ole Miss down the stretch. Over Opening Weekend in Hawaii, she started her junior season off with a bang, mashing three home runs, including her first career multi-home run game. Brady, a Sioux Falls, South Dakota, native, was responsible for 14 of the Rebels' 36 runs on the weekend, finishing with 11 RBI. Last weekend at the Kennesaw State Tournament, she homered and tripled, added three more RBI to give her 14 on the season, the third most in the SEC and the 14th most nationally.

ON ISLAND TIME

Traveling over 4,000 miles to Honolulu, Hawaii, the Rebels opened the 2024 season at the Paradise Classic. Despite dropping the opener to BYU, Ole Miss finished with a 4-1 record, picking up wins over Nevada, Kansas City and a pair over Hawaii.

WEEK 3: CLEMSON CLASSIC

	- 11	
THE REBELS' RECORD WH		
Category	Overall	SEC
Overall	9-1	0-0
Home	0-0	0-0
Away	4-0	0-0
Neutral	5-1	0-0
Day games	7-1	0-0
Night (6 p.m. or later) games	2-0	0-0
In February	9-1	0-0
In March	0-0	0-0
In April	0-0	0-0
In May	0-0	0-0
vs. Left-handed starters	1-1	0-0
vs. Right-handed starters	8-0	0-0
vs. Ranked teams	0-0	0-0
vs. naineu teams	0-0	0-0
One-run games	2-0	0-0
Two-run games	2-0	0-0
5+ run games	4-0	0-0
In extra innings	1-0	0-0
Shutouts	2-0	0-0
Scoring first	5-1	0-0
Scoring in 1st inning	3-1	0-0
Scoring 0-2 runs	1-0	0-0
Scoring 3-5 runs	4-1	0-0
Scoring 6-9 runs	1-0	0-0
Scoring 10 or more runs	3-0	0-0
Leading after four innings	5-0	0-0
Leading after five innings	5-0	0-0
Leading after six innings	4-0	0-0
Tied after six innings	1-0	0-0
Trailing after six innings	0-1	0-0
Outhitting the opponent	8-1	0-0
Outhit by the opponent	1-0	0-0
Same number of hits as opponent	0-0	0-0
Hitting a home run	4-1	0-0
Not hitting a home run	5-0	0-0
Allowing a home run	2-0	0-0
Not allowing a home run	7-1	0-0
Making no errors	3-0	0-0
Making one error	6-0	0-0
Making two or more errors	0-1	0-0
Opponent makes no errors	3-0	0-0
Opponent makes one error	1-1	0-0
Opponent makes two or more errors	5-0	0-0
In Powder Jerseys	0-0	0-0
In White Jerseys	0-0	0-0
In Navy Jerseys	0-1	0-0
In Red Jerseys	2-0	0-0
In Pinstripe Jerseys	4-0	0-0
In Gray Jerseys	3-0	0-0
In Teal Jerseys	0-0	0-0



WEEK 3: CLEMSON CLASSIC

REBEL DEBUTS

So far this season, seven different Rebels have played their first game in an Ole Miss uniform. Transfers Jaden Pone, Delaney Rummell and Ryan Starr have all found a spot in the starting lineup, while Brianna Lopez has made an impact out of the bullpen. Freshman Alexa Rosales and Ma'Nia Womack also made their collegiate debuts in Hawaii, with Womack recording her first career home run. After missing the entire 2023 season with an injury, redshirt freshman Grace Thompson also stepped onto the field for the first time in her career.

LEGACY AND LOYALTY

Playing in her fifth and final season of eligibility, Paige Smith elected to return to Ole Miss for legacy and loyalty. With unfinished business on her mind, Smith looks to leave her mark as one of the program's top sluggers. A true threat in the middle of the Rebel lineup, she is one of seven players in Ole Miss history with 100 hits and 100 RBI and ranks third in the record books with 141 RBI. With over 200 career games under her belt. Smith brings a veteran presence to the team and looks to carry Ole Miss back on a deep postseason run.

THE BULL IS BACK

Nicknamed "The Bull" for her relentless energy and competitive mentality, Catelyn Riley has become one of the go-to arms in the circle for the Rebels. Back for her junior season, Riley boasts 19 career wins and a 3.26 ERA in 172.0 innings pitched over the last two years in an Ole Miss uniform. As a freshman, she racked up a team-high 12 wins, the second most ever by a freshman pitcher in program history. Last season, she tossed a team-high 106.2 innings and owned the second-best ERA on the team with a 2.69 mark and was instrumental to the Rebels, earning ranked wins over No. 10 LSU, No. 19 Auburn, No. 15 Kentucky, No. 14 Florida and No. 16 Baylor. Now a junior, the Dandridge, Tennessee, native has already picked up one win and is just six wins shy of cracking the top 10 in Ole Miss history.

BUILDING SOMETHING SPECIAL

One of the most exciting things fans and student-athletes have to look forward to in 2024 is a brand new softball stadium as part of Ole Miss' Champions. Now. Campaign. This past May, the Ole Miss Softball Complex, which served as the Rebels' home field since 1998 and has seen one SEC Tournament, two NCAA Regionals and countless other memories, saw its final game ever as the Rebels walked off No. 14 Alabama with a four-spot in the bottom of the seventh inning. Just 23 days later, construction crews began demolition on the ballpark as part of a brand new \$32 million facility upgrade. The Ole Miss Softball Stadium renovations will include numerous fan amenities, upgraded grandstands, restrooms and concessions. The team will benefit from enlarged bullpens, as well as improved team offices, locker rooms and storage.

AROUND THE SEC
SEC STANDINGS
(as of 2/19)

School	SEC	Pct.	Overall	Pct.	Last 10	<u>Strk</u>	
Alabama	0-0	.000	10-0	1.000	10-0	W10	
Missouri	0-0	.000	10-0	1.000	10-0	W10	
Georgia	0-0	.000	9-0	1.000	9-0	W9	
Texas A&M	0-0	.000	9-0	1.000	9-0	W9	
LSU	0-0	.000	8-0	1.000	8-0	W8	
Ole Miss	0-0	.000	9-1	.900	9-1	W9	
Florida	0-0	.000	8-1	.889	8-1	W7	
Mississippi State	0-0	.000	8-1	.889	8-1	L1	
South Carolina	0-0	.000	8-1	.889	8-1	W2	
Arkansas	0-0	.000	8-2	.800	8-2	W3	
Kentucky	0-0	.000	6-2	.750	6-2	L1	
Auburn	0-0	.000	4-1-1	.750	4-1-1	W3	
Tennessee	0-0	000	4-2	667	4-2	12	

PLAYER OF THE WEEK

Week 1: Rylie West (Tennessee) Week 2: Jocelyn Erickson (UF) & Allie Enright (TAMU) Week 3:

Week 4: Week 5: Week 6:

Week 7: Week 8:

Week 9:

Week 10:

Week 11:

Week 12:

Week 13:

PITCHER OF THE WEEK

Week 1: Stephanie Schoonover (Kentucky) Week 2: Aspen Wesley (MSU) & Emiley Kennedy (TAMU) Week 3: Week 4:

Week 5:

Week 6:

Week 7: Week 8:

Week 9:

Week 10:

Week 11: Week 12:

Week 13:

Week 12:

Week 13:

FRESHMAN OF THE WEEK

Week 1: Lauren Johnson (Ala.) & Olivia Miller (UF) Week 2: Keagan Rothrock (UF) Week 3: Week 4: Week 5: Week 6: Week 7: Week 8: Week 9: Week 10: Week 11:

RANKINGS ROUNDUP Preseason 1 2 3 4 5 6 7 8 9 10 11 12 13 14 15 Final USA Today/NFCA USA Softball/ESPN RV ------Softball America D1Softball ---------NCAA RPI

OleMiss.

TRANSFER TO THE 'SIP

Head Coach Jamie Trachsel dipped into the transfer portal this offseason to add top-tier talent to her 2024 roster, welcoming in four transfers who look to make an immediate impact.

Brianna Lopez joins the Rebels after spending two seasons at Hawaii, where she posted a career 2.25 ERA with 30 victories in the circle and a pair of All-Big West honors. Last season, she posted a 16-12 record and fired her first career no-hitter on April 1. As a freshman, Lopez registered the 75th best ERA in the nation while firing 19 complete games and five shutouts.

After spending four seasons with the Illini, Delaney Rummell signed to play her final year of eligibility in Oxford. The former All-Big Ten Defensive Team and All-Big Ten Second Teamer boasts a .271 career mark at the plate and a .968 fielding percentage. A consistent presence in the lineup, she has 40 hits and 30 RBI in each of her previous three seasons to go along with only 10 total errors.

Jaden Pone comes to Oxford after spending two seasons at Longwood. The infielder boasts a .412 career batting average with 153 hits, 82 runs scored and 62 stolen bases. Last season, she was named Big South Player of the Year and earned a First Team NFCA All-Region nod. As a freshman, Pone tallied 79 hits, including a 19-game hitting streak to set the Longwood program record for single-season hits.

Ryan Starr joins the Rebels after playing her freshman year at Syracuse last

THE LAST TIME...

Ole Miss			
Scored 15+ runs in a game	February 10, 2024 at Hawaii (W, 15-0 (5))	-	
Scored 20+ runs in a game	April 19, 2019 vs. Mississippi State (W, 21-0)	Kan	<u>k Te</u>
Recorded 15+ hits in a game	February 17, 2024 at Kennesaw State (15)	1	Ok
Recorded 20+ hits in a game	March 11, 2015 vs. UAPB (21)	2	Tex
Drew 10 or more walks in a game	May 11, 2022 vs. Georgia (10)	3	Ge
Stole seven or more bases in a game	February 19, 2020 vs. Mississippi Valley State (9)	4	Wa
Defeated a top-five ranked team	February 17, 2018 vs. No. 3 Oregon (W, 1-0 (9))	5	Tei
Defeated the No. 1 ranked team	May 11, 2017 vs. No. 1 Florida - SEC Tournament Quarterfinals (W, 2-0)		
Defeated a ranked opponent at home	May 7, 2023 vs. No. 14 Alabama (W, 5-4)	6	Du
Defeated a ranked opponent on the road	April 29, 2023 at No. 14 Florida (W, 7-2)	7	LS
Defeated ranked opponent at a neutral site	May 20, 2023 vs. No. 18 Baylor (W, 9-2)	8	Ok
Won a run-rule game Won an extra inning game	February 17, 2024 at Kennesaw State (W, 14-5 (6)) February 9, 2024 vs. Nevada (W, 3-2 (18))	9	Cle
Won an extra-inning game Lost an extra-inning game	February 27, 2023 at Louisiana (L, 2-3 (8))	10	Ala
Came back in the 7th inning for a victory	May 7, 2023 vs. No. 14 Alabama (W, 5-4)	11	Flo
came back in the 7 th initial for a victory	May 7, 2023 V3. NO. 14 Mabama (W, 3-4)	12	Sta
A Rebel		13	Mis
Recorded 4+ hits in a game	4, Jaden Pone at Kennesaw State (2/17/24)	14	Arl
Scored 4+ runs in a game	4, Tate Whitley at Georgia (5/7/22)		
Drove in 5+ runs in a game	5, Abbey Latham vs. Eastern Kentucky (2/19/22)	15	Ke
Hit 2+ home runs in a game	2, Lexie Brady vs. Kansas City (2/9/24)	16	Flo
Hit a grand slam	Keila Kamoku vs. Southern Illinois (2/16/23)	17	Tex
Hit back-to-back home runs	Lexie Brady and Aynslie Furbush vs. Kansas City (2/9/24)	18	So
Hit back-to-back-to-back home runs	Brittany Finney, Alex Schneider, Abbey Latham vs. UT Martin (4/25/15)	19	UC
Drew 4+ walks in a game Stole 3+ bases in a game	4, Autumn Gillespie at UAB (2/22/20) 3, Jalia Lassiter vs. Memphis (3/28/23)	20	Mis
Had a walk-off home run	Three-run home run, Aynslie Furbush vs. No. 21 Texas A&M (4/21/23)	21	Vir
Had a walk-off hit	RBI-double, Mya Stevenson vs. No. 14 Alabama (5/7/23)	22	Ba
Led off a game with a home run	Blaise Biringer vs. Sam Houston $(2/27/21)$		
Hit an inside-the-park home run	Jalia Lassiter at Kennesaw State (2/17/24)	23	Ari
I		24	Au
Pitched a seven-inning complete-game shutout	Aynslie Furbush vs. SEMO (3/4/23)	25	Or
Pitched an extra-inning complete-game shutout	8 innings, Anna Borgen vs. Auburn (4/23/20)		
Pitched a perfect game	Carly Hummel vs. Utah State (3/3/14)	Othe	ers Re
	Innah Diederich, Brooke Vestal, Landyn Bruce vs. Tennessee State (4/5/22)	Nort	hwest
Pitched a solo no-hitter	Carly Hummel vs. Utah State (3/3/14)		Bosto
Pitched a seven-inning complete game one-hitter	Aynslie Furbush vs. SEMO (3/4/23)	• •	ni-OH
Recorded 12+ strikeouts in a game	13, Makenna Kliethermes vs. Mount St. Mary's (3/3/23)	riidfi	11-011
Pitched 10+ innings in a game	10.0 innings, Molly Jacobsen vs. No. 6 Florida (3/29/19)		

WEEK 3: CLEMSON CLASSIC

NATIONAL POLLS USA Today/NECA Coaches Top 25 Poll

	(as of February 20, 2024)				
Rank	Team	Record	Prev.		
1	Oklahoma	9-0	1		
2	Texas	7-0	3		
3	Georgia	9-0	4		
4	Washington	6-1	5		
5	Tennessee	4-2	2		
6	LSU	8-0	12		
7	Oklahoma State	6-2	6		
8	Duke	8-1	10		
9	Clemson	6-2	8		
10	Alabama	10-0	11		
11	Missouri	10-0	14		
12	Florida State	5-3	7		
13	Stanford	5-4	9		
14	Florida	8-1	16		
15	Arkansas	8-2	15		
16	Kentucky	6-2	18		
17	South Carolina	8-1	20		
18	Texas A&M	9-0	-		
19	UCLA	3-4	19		
20	Utah	5-4	13		
21	California	10-1	-		
22	Arizona	10-1	-		
23	Oregon	6-5	17		
24	Northwestern	5-2	22		
25	Mississippi State	8-1	-		

Others Receiving Votes: Auburn (102), Virginia Tech (88), Baylor (61), Louisiana (31), Boston University (22), San Diego State (9), Miami University (6), Penn State (3), Boise State (2), Grand Canyon (1), Indiana (1).

USA Softball Top 25 Poll

(as of February 20, 2024)				
Rank	Team	Record	Prev.	
1	Oklahoma	9-0	1	
2	Texas	7-0	3	
3	Georgia	9-0	4	
4	Washington	6-1	6	
5	Tennessee	4-2	2	
6	Duke	8-1	10	
7	LSU	8-0	12	
8	Oklahoma State	6-2	8	
9	Clemson	6-2	7	
10	Alabama	10-0	11	
11	Florida State	5-3	5	
12	Stanford	5-4	9	
13	Missouri	10-0	15	
14	Arkansas	8-2	13	
15	Kentucky	6-2	18	
16	Florida	8-1	19	
17	Texas A&M	9-0	25	
18	South Carolina	8-1	21	
19	UCLA	3-4	20	
20	Mississippi State	8-1	-	
21	Virginia Tech	7-2-1	17	
22	Baylor	3-3	22	
23	Arizona	10-1	RV	
24	Auburn	4-1-1	24	
25	Oregon	6-5	14	

Others Receiving Votes: California (62), Utah (61), Louisiana (28), Northwestern (27), Indiana (11), San Diego State (10), Texas Tech (8), Boston U (7), McNeese (5), Louisville (4), Florida Atlantic (2), Miami-OH (2), UCF (2), Boise State (1), Grand Canyon (1)



season. She started 42 games at shortstop and finished the year with 23 hits while recording a .237 mark at the plate. The New York native flashed her speed on the basepaths, swiping 14 bags and scoring 19 runs. In the field, Starr only committed eight errors in 122 chances.

NEW FACES ON THE DIAMOND

Along with eight new faces to the locker room, head coach Jamie Trachsel also welcomed in three new members to her coaching staff ahead of the 2024 season.

Daniel Nicolaisen arrives in Oxford with an elite resume that includes four years in the St. Louis Cardinals organization, where he was promoted to the majorleague staff as an assistant hitting coach at the age of 29, three seasons with Seton Hall softball and background in men's fastpitch that features two European Championship titles.

Karl Gollan comes to Oxford with over 30 years of softball playing experience, including 25 years at the international and world championship level. A former member of New Zealand's national team from 2004-2017, he helped lead his country to the top spot in the WBSC/ISF and ISC rankings. As a coach, Gollan assisted the NZ Black Sox and still serves as an advisor for the national team. He also has experience working with athletes, many of whom have gone on to play college softball at his School of Fastpitch.

DJ Sanders returns to the Magnolia State, joining the Rebels from the professional ranks of Athletes Unlimited. The Columbus, Mississippi, native was a 2017 NFCA First Team All-American at Louisiana and has recently coached with Memphis, Mississippi State and Missouri.

REBELS IN THE	SEC/NCAA	(2024)	
TEAM	VALUE		NCAA
Batting Average	.360	4	23
Double Plays Per Game	0.10	13	225
Doubles	14	7	50
Doubles Per Game	1.40 1.64	9 6	83 35
Earned Run Average Fielding Percentage	.967	10	35 98
Home Runs Per Game	0.80	9	50
On Base Percentage	.458	3	15
Scoring	7.10	5	28
Shutouts	2	8	41
Slugging Percentage	.515	7	42
Stolen Bases Per Game	1.30	6	107
Strikeout-to-Walk Ratio	2.43	12	62
Win-Loss Percentage	.900	6	24
Walks	35	9	35
INDIVIDUAL LEXIE BRADY			
Home Runs	4	1	10
RBI	14	3	11
RBI Per Game	1.40	7	49
MAKENNA KLIETHERMES			
ERA	0.82	12	70
Hits Per Seven Innings	4.09	15	77
Strikeouts	31	3	24
Strikeouts Per Seven Innings	8.5	10	58
Wins	4	2	13
JADEN PONE			
Batting Average	.500	7	64
Hits	16	5	22
Runs Per Game	1.00	14	106
Stolen Bases	4	9	89
DELANEY RUMMELL			
Batting Average	.483	8	106
Hits	14	7	49
On-Base Percentage	.559	10	110
JALIA LASSITER			
Hits	15	6	32
Stolen Bases	5	5	55
Total Bases	22	9	76

	HOME	RUN TRACKER	(202	4)		
Player	Date	Орр.	OB	Inn.	Outs	Score
Lexie Brady	2/8	BYU	2	7	2	1-7
Lexie Brady	2/9	Kansas City	0	3	0	0-1
Aynslie Furbush	2/9	Kansas City	0	3	0	1-1
Jamie Mackay	2/9	Kansas City	0	3	1	2-1
Lexie Brady	2/9	Kansas City	2	6	1	6-1
Ma'Nia Womack	2/10	Hawaii	0	5	0	11-0
Lexie Brady	2/16	Kennesaw State	1	1	2	0-0
Jalia Lassiter	2/17	Kennesaw State	2	5	2	8-3

AISCELLANEOUS STATS (2	024)	

5+	Total	Multiple RBI Games	2	3	4	5+	Total
-	5	31 Lexie Brady	1	2	1	-	4
-	5	1 Jalia Lassiter	1	1	1	-	3
-	3	10 Delaney Rummell	1	1	-	-	2
-	2	9 Paige Smith	1	-	1	-	2
-	2	27 Ryan Starr	1	-	-	-	1
-	2	8 Annie Orman	-	-	1	-	1
-	1	6 Jaden Pone	1	-	-	-	1
-	1	18 Aynslie Furbush	-	1	-	-	1
-	1	TEAM	6	5	4	0	15
0	22						

Hitting Streaks	Longest	Current
10 Delaney Rummell	10	10
1 Jalia Lassiter	9	-
6 Jaden Pone	6	6
18 Aynslie Furbush	6	6
31 Lexie Brady	5	1
20 Jamie Mackay	3	3
27 Ryan Starr	2	-
22 Taylor Malvin	2	-
9 Paige Smith	2	-
8 Annie Orman	1	1
26 Angelina DeLeon	1	-
2 Ma'Nia Womack	1	-

3 4

1

1

1

7 2 0

3 1

2 1

13

1

1 1

Multiple Hit Games

10 Delaney Rummell

1 Jalia Lassiter 6 Jaden Pone

20 Jamie Mackay

31 Lexie Brady 8 Annie Orman

9 Paige Smith

27 Ryan Starr

TFAM

18 Aynslie Furbush

Reached Base Streaks	Longest	Current
10 Delaney Rummell	10	10
1 Jalia Lassiter	9	-
18 Aynslie Furbush	7	7
27 Ryan Starr	6	-
6 Jaden Pone	6	6
20 Jamie Mackay	6	6
31 Lexie Brady	5	1
9 Paige Smith	4	3
22 Taylor Malvin	3	3
26 Angelina DeLeon	3	2
2 Ma'Nia Womack	2	-
33 Alexa Rosales	1	1
8 Annie Orman	1	1
21 Grace Thompson	1	-

WEEK 3: CLEMSON CLASSIC



CAREER RECORD WATCH

Batting Av 1374 2365 3364 4354 5342 6324 7316 8315 9313 10308	Lauren Grill (2007-10) Kylan Becker (2016-19) RT Cantillo (2011-14) Tate Whitley (2019-23) Miranda Strother (2014-17) DeDe Justice (2002-05) Mary Jane Callahan (2004-07) Allison Brown (2012-15)
At-Bats1.7302.7283.6754.6655.658	Elantra Cox (2015-18) Heather Swinney (1997-00) Kylan Becker (2016-19) Lisa Conchos (2006-09) Abbey Latham (2018-22)
Hits 1. 273 2. 246 3. 223 4. 220 5. 196 196 8. 191 9. 187 10. 185	Elantra Cox (2015-18) Kylan Becker (2016-19) Lauren Grill (2007-10) Tate Whitley (2019-23) Abbey Latham (2018-22) Miranda Strother (2014-17) Allison Brown (2012-15) Heather Swinney (1997-00) Lisa Conchos (2006-09) DeDe Justice (2002-05)
Doubles 1. 42 3. 40 5. 38 33 33 8. 30 9. 29 10. 28	Allison Brown (2012-15) Heather Swinney (1997-00) Abbey Latham (2018-22) Lauren Grill (2007-10) Lisa Conchos (2006-09) RT Cantillo (2011-14) Londen Ladner (2011-14) Paige Smith (2020-Pres.) Lauren Rowe (2005-08) DeDe Justice (2002-05)
Triples 1. 16 2. 12 3. 8 6. 7 7. 6 8. 6 6. 6 6. 6	Kylan Becker (2016-19) Miranda Strother (2014-17) Autumn Gillespie (2018-2021) Elantra Cox (2015-18) Heather Swinney (1997-00) Lauren Grill (2007-10) Jalia Lassiter (2023-Pres.) Kaylee Horton (2017-2019) Haley Culley (2013-16) Britte Hardy (2001-04)
Home Run 1. 49 2. 44 3. 39 4. 32 5. 25 6. 23 7. 21 8. 18 18 18 18	DeDe Justice (2002-05) Lauren Grill (2007-10) Abbey Latham (2018-Pres.) Paige Smith (2022-Pres.) Londen Ladner (2011-14) Allison Brown (2012-15) Autumn Gillespie (2018-2021) Jessica Puk (2018-2021) Brittany Finney (2017-19) Madi Osias (2013-16) Lauren Rowe (2005-08)

:	Dum	Datta	4 1-
÷	1.	Batte 167	Abbey Latham (2018-22.)
÷	2.	143	Lauren Grill (2007-10)
÷	3.	141	Paige Smith (2020-Pres.)
-	4.	140	Allison Brown (2012-15)
÷	5.	133	DeDe Justice (2002-05)
÷	7	121	Londen Ladner (2011-14)
÷	7. 8.	116 98	Miranda Strother (2014-17) Autumn Gillespie (2018-2021)
:	0.	98	Heather Swinney (1997-00)
:	10.	93	Jessica Puk (2018-2021)
÷		93	RT Cantillo (2011-14)
÷			
÷	Runs	s 156	Elantra Cox (2015-18)
	2.	140	Miranda Strother (2014-17)
÷	3.	135	Tate Whitley (2019-23)
÷		135	Kylan Becker (2016-19)
:		135	Lauren Grill (2007-10)
÷	6.	126	RT Cantillo (2011-14)
÷	7. 8.	124 120	DeDe Justice (2002-05) Abbey Latham (2018-22)
÷	9.	114	Brittany Broome (2010-13)
÷	10.	113	Allison Brown (2012-15)
÷			
:	Walk		Lauran (rill (2007, 10)
÷	1. 2.	132 106	Lauren Grill (2007-10) DeDe Justice (2002-05)
÷	3.	100	RT Cantillo (2011-14)
÷	4.	97	Mikayla Allee (2019-23)
÷	5.	95	Londen Ladner (2011-14)
÷	6.	75	Allison Brown (2012-15)
÷	7. 8.	70 70	Abbey Latham (2018-22) Autumn Gillespie (2018-2021)
÷	9.	69	Brooke Turner (2002-05)
÷	10.	68	Kylan Becker (2016-19)
:			
÷			ercentage (Min. 250 At-Bats)
÷	1. 2.	.669 .632	Lauren Grill (2007-10) DeDe Justice (2002-05)
÷	3.	.536	Abbey Latham (2018-22)
÷	4.	.515	RT Cantillo (2011-14)
÷	5.	.506	Allison Brown (2012-15)
÷	6. 7.	.491	Londen Ladner (2011-14)
÷	7. 8.	.473 . 470	Miranda Strother (2014-17) Paige Smith (2020-Pres.)
÷	9.	.467	Autumn Gillespie (2018-2021)
÷	10.	.458	Aynslie Furbush (2021-Pres.)
÷	0	D	(Min 250 At B.t.)
:	On-E 1.	3 ase Pe .481	ercentage (Min. 250 At-Bats) RT Cantillo (2011-14)
÷	2.	.477	Lauren Grill (2007-10)
-	3.	.428	Kylan Becker (2016-19)
÷	4.	.426	DeDe Justice (2002-05)
÷	5. 6	.420	Miranda Strother (2014-17)
÷	6.	.417 .417	Mikayla Allee (2019-23) Londen Ladner (2011-14)
÷	8.	.415	Elantra Cox (2015-18)
:	9.	.404	Tate Whitley (2019-Pres.)
÷	10.	.390	Autumn Gillespie (2018-2021)
÷		.390	Allison Brown (2012-15)
	Gam	es Play	ved
÷	1.	256	Mikayla Allee (2019-23)
÷	2.	245	Heather Swinney (1997-00)
÷	3.	238	Kylan Becker (2016-19)
÷	4.	237	Tate Whitley (2019-23)
÷		237	Abbey Latham (2018-22)
÷	Gam	es Star	ted
:	1.	256	Mikayla Allee (2019-23)
÷	2.	236	Heather Swinney (1997-00)
÷	3.	230	Tate Whitley (2019-23)
÷	4. 5.	229 226	Kylan Becker (2016-19) Lauren Rowe (2005-08)
÷	٦.	220	Lauren nowe (2003-00)

Ole Miss.

Wins		
1. 2. 3. 5. 6. 7. 8. 9.	42 41 40 39 32 30 28 27 27	Mary Jane Callahan (2004-07) Becky Nye (2007-10) Madi Osias (2013-16) Amanda Fine (1997-99) Kaitlin Lee (2017-18) Lindsey Perry (2008-11) Dana Brill (2003-06) Anna Borgen (2018-22) Brittany Finney (2017-19) Jennifer Hughes (1999-01)
1. 2. 3. 4. 5. 6. 7. 8. 9.	gs Pitc 677.0 670.2 540.2 526.2 511.2 425.0 421.1 412.1 388.2 353.1	Becky Nye (2007-10) Mary Jane Callahan (2004-07) Dana Brill (2003-06) Amanda Fine (1997-99) Lindsay Price (2000-03)
1. 2. 3. 4. 6. 7. 8. 9.	ed Run 1.97 2.03 2.11 2.22 2.22 2.36 2.53 2.54 2.60 2.66	Average (Min. 150 IP) Jennifer Hughes (1999-01) Kaitlin Lee (2017-18) Aynslie Furbush (2021-Pres.) Mary Jane Callahan (2004-07) Amanda Fine (1997-99) Dana Brill (2003-06) Molly Jacobsen (2019-20) Tara Willitt (2004-08) Ava Tillmann (2018-2021) Brittany Finney (2017-19)
2. 3. 4. 5. 6. 7. 8. 9.	eouts 557 471 425 374 346 306 299 298 267 265	Mary Jane Callahan (2004-07) Becky Nye (2007-10) Dana Brill (2003-06) Amanda Fine (1997-99) Lindsay Price (2000-03) Lindsey Perry (2008-11) Madi Osias (2013-16) Jennifer Hughes (1999-01) Kendall Bruning (2011-12) Savannah Diederich (2019-22)
1. 2. 3. 4. 5. 6. 7. 8. 10.	nent B .196 .229 .230 .236 .237 .240 .242 .242 .242 .244 .245 .245	atting Average (Min. 150 IP) Aynslie Furbush (2021-Pres.) Jennifer Hughes (1999-01) Becky Nye (2007-10) Amanda Fine (1997-99) Mary Jane Callahan (2004-07) Kaitlin Lee (2017-18) Savannah Diederich (2019-22) Ava Tillmann (2018-Pres.) Holly Burris (2000-01) Molly Jacobsen (2019-20) Brittany Barnhill (2010-11)
3.	7 7 6 6 6	Anna Borgen (2018-22) Madi Osias (2013-2016) Savannah Diederich (2019-22) Kayla Landwehrmier (2015-16) Becky Nye (2007-10)

•••••••••••

JAMIETRACHSEL Run down

Head coach Jamie Trachsel enters her fourth season at the helm of the Ole Miss softball program heading into the 2024 season. In just three years in Oxford, she has guided the Rebels to back-to-back-back NCAA Regional Finals appearances. In 2023, she became the fastest coach in Ole Miss Softball history to achieve her 100th victory, needing only 159 games to accomplish the feat.

The sixth head softball coach in Ole Miss history and the 2019 NFCA Great Lakes Region Coach of the Year, Trachsel has collected 11 conference regular-season and tournament championships, developed 48 allconference honorees, and guided her teams to the NCAA Tournament in 10-of-12 seasons, including a trip to the 2019 Women's College World Series with the Golden Gophers.

Despite playing the sixth toughest schedule in the nation in 2023, Trachsel's squad battled adversity and finished with a 32-28 record and an 8-16 mark in the SEC. The Rebels solidified their spot in the postseason after knocking off ranked opponents in conference play all season, earning a spot in the Salt Lake City Regional, where they went on to play in the Regional Final.

Ole Miss opened the season in Puerto Vallarta, Mexico, before returning stateside for three other nonconference tournaments, including a pair in Oxford. The Rebels began conference play where they would earn victories over No. 10 LSU, No. 19 Auburn, No. 15 Kentucky, No. 21 Texas A&M, No. 14 Florida and No. 14 Alabama, as well as take the series at Missouri. Trachsel also earned her 100th career victory at Ole Miss on April 9, becoming the fastest coach in program history to reach the milestone. Ole Miss earned a spot as the No. 11 seed in the SEC Tournament and went on to win its opening game for the second consecutive year. In the NCAA Tournament, the Rebels advanced to the Regional Final with a pair of wins over Baylor, including a shutout, but fell to No. 15 national seed and host Utah.

Freshman Jalia Lassiter earned NFCA All-South Region honors, grabbing a spot on the third team, while senior Tate Whitley was named to the SEC All-Defensive team. Whitley and senior Mya Stevenson also registered their 200th career hits nearly a week apart. Graduate transfer Savana Sikes tied for the team lead with 48 hits, while fifth-year senior Mikayla Allee put together the best offensive season of her career, posting a .288 average (third on the team) and 46 hits (18 more than her single-season high). The Rebels also saw success in the circle, with Aynslie Furbush and Catelyn Riley leading the way with nine and eight wins, respectively.

The 2022 campaign was one for the record books as Trachsel and Ole Miss got off to a blistering 21-4 start to the season, tied for the best record through 25 games in program history. The Rebels won 41 games on the year, the second most in a single season

in school history. With a tough conference slate that featured three consecutive series against top-10 opponents, Ole Miss managed to pick up marquee wins over No. 9 Arkansas and No. 8 Kentucky. The Rebels got hot down the stretch, winning nine of their final 11 contests and taking series from No. 11 Tennessee and at No. 16 Georgia to close out the regular season and tie the program record with 38 regular season victories.

Ending the regular season with a 38-16 mark, Ole Miss cracked the top 25 in multiple polls and finished eighth in the SEC. The Rebels went on to win a game at the SEC Tournament for the first time since 2019 and secure the program's sixth straight NCAA Regional bid, earning the No. 2 seed in the Los Angeles Regional. Despite dropping the opening game of the regional, they climbed back into the regional final with wins over Grand Canyon and LMU before falling to No. 5 UCLA.

Following a standout season, three Rebel outfielders in Tate Whitley, Abbey Latham and Bre Roper each earned NFCA All-Region honors. Whitley led the SEC in hits with 74 during the regular season, while Latham became the program's all-time RBI leader in March. Roper shined as a graduate transfer, she ranked second on the team with a .364 batting average and 64 hits and 39 runs scored. Ole Miss also saw unparalleled success in the classroom, posting a 3.70 team GPA during the spring semester, the highest in program history.

Picked to finish dead last in the 2021 SEC Preseason Coaches Poll, Ole Miss exceeded all expectations in Trachsel's first campaign at the helm. The Rebs collected a 36-22 overall record, including a 12-12 mark in SEC play, good for an eighth place finish and the second most conference victories in program history. Ole Miss received its fifth-consecutive NCAA Tournament bid for its work, earning the No. 2 seed in the Tucson Regional. The Rebels made Oxford a fortress in Trachsel's inaugural season, posting a 24-3 home record, including the first-ever sweep of rival Mississippi State and a three-game sweep of No. 25 UCF.

Under Trachsel's guidance, four Rebels received SEC postseason honors, tied for the most in a single season in program history. Paige Smith was named to the newly minted SEC All-Newcomer Team, while rookies Blaise Biringer and Aynslie Furbush received a nod for the all-freshman squad. One of the most feared backstops in the country, Rebel catcher Autumn Gillespie was tabbed to the SEC All-Defense Team.

In her three-year stint with the Golden Gophers, Trachsel took over a program on the rise and kept the ascent going to the upper echelon of the softball world. After finishing off her inaugural season in Minneapolis with 41 wins, a Big Ten Tournament title, an appearance in the NCAA Seattle Regional Final and four All-Big Ten and NFCA All-Region honorees,



Trachsel helmed the Gophers to their most prolific season in history in 2019.

Playing arguably the nation's most challenging schedule, Minnesota racked up a 41-12 record during the regular season, setting the stage for a magical postseason run. The No. 8 national seeded Gophers ripped through the Regional and Super Regional rounds of the NCAA Tournament with five straight wins, including two apiece over SEC foes in No. 14 Georgia and No. 10 LSU. Minnesota then set sail for Oklahoma City, making its first trip to the Women's College World Series in the NCAA era.

Five Gophers were named to the All-Big Ten and NFCA All-Region squads, respectively, following Trachsel's second season at Minnesota, while Gopher ace Amber Fiser was named the Big Ten Pitcher of the Year and a First Team All-American.

Minnesota finished the season ranked No. 8 in both the USA Today/NFCA Top-25 Coaches Poll and the ESPN.com/USA Softball Collegiate Top-25 Poll. The No. 8 ranking is the highest the Gophers have finished a season in either major poll. Minnesota also finished





No. 7 in the NCAA RPI, which is not only the school's highest RPI to finish a season, but the highest at any point in program history. For their efforts, Trachsel and her staff were named the NFCA Great Lakes All-Region Coaching Staff of the Year.

Ranked in the top 10 in five different preseason polls heading into 2020, Trachsel and the Gophers hit the ground running once again. Minnesota collected a 15-9-1 record prior to the cancelation of the remainder of the spring season due to the coronavirus, including ranked wins over No. 5 Florida State and No. 19 Missouri. Sophomore slugger Natalie DenHartog was tabbed a Shortened Season All-American by Softball America.

The Gophers also made history in the classroom under Trachsel. Their spring 2019 semester GPA of 3.63 was the highest in program history, while eleven different players notched 2019 Academic All-Big Ten honors. In total, Trachsel's players have received 41 academic all-league honors.

Prior to taking over Minnesota, Trachsel spent one season in the Big XII as the head coach at Iowa State. She led the Cyclones to a fifth-place conference finish in 2017, garnering their highest league win total in eight years along with the best regular-season Big XII finish since 1994. Trachsel's squad also saw improvement in the circle, dropping its team era by nearly two runs per game to the lowest since 2010. Two Cyclones earned NFCA All-Region First Team honors in Kelsey McFarland and Sami Williams, the latter selected to the All-Big XII First Team as well, one of only three freshmen leaguewide to earn that award.

Trachsel arrived in Ames following 14 seasons at North Dakota State, including the final six as co-head coach. In those half-dozen seasons, NDSU compiled a 221-109 overall record (.670), a 98-19 mark (.838) in the Summit League and advanced to NCAA Regional play five times. The Bison won their conference regular-season championship and the tournament championship five times each with Trachsel as co-head coach.

NDSU won at least 30 games — including a schoolrecord 45 in 2015 when it climbed as high as 41st in the NCAA Percentage Ratings Index (RPI) — for 10 straight seasons. The Bison advanced to the NCAA Regionals in seven of Trachsel's final eight seasons in Fargo. In 2009, NDSU pulled a shocking upset, claiming the Norman Regional over perennial power Oklahoma.

Her tenure with NDSU began with two seasons (2002-04) as a graduate assistant, followed by three (2005-07) as an assistant coach, three (2008-10) as associate head coach and the last six (2011-16) as co-head coach.

During her stay in Fargo, Trachsel coached five All-Americans, 25 All-Region players and 59 All-Conference student athletes, including five Summit League Players of the Year and five Summit League Pitchers of the Year. The Minnesota native was also a part of staffs recognized as NFCA Midwest Region Coaching Staff of the Year twice in 2009 and 2015.

As a player, Trachsel competed for NCAA Division II program St. Cloud State in St. Cloud, Minnesota. She led the Huskies to three straight NCAA Division II tournament appearances and one conference title. Trachsel made the 1999 NCAA Division II All-Region Tournament Team and received All-Academic honors from the NFCA twice. SCSU won 127 games during her career.

As a prep athlete, Trachsel earned 17 letters across four sports at Duluth (Minn.) Central High School. She is also a nine-time national champion in racquetball (1988-93 and 2003-05).

	YEAR	-BY-YEAR	RECORE	
Year	School	W-L	Conf.	Postseason
2011	NDSU	30-27	17-7	NCAA Regionals
2012	NDSU	38-22	18-6	NCAA Regionals
2013	NDSU	33-16	17-1	Summit Tournament
2014	NDSU	36-18	13-3	NCAA Regionals
2015	NDSU	45-11	16-2	NCAA Regionals
2016	NDSU	39-15	17-0	NCAA Regionals
2017	Iowa State	23-35	6-12	Big XI Tournament
2018	Minnesota	41-17	17-4	NCAA Regionals
2019	Minnesota	46-14	20-2	WCWS
2020	Minnesota	15-9-1	0-0	Season Canceled
2021	Ole Miss	36-22	12-12	NCAA Regionals
2022	Ole Miss	41-19	12-12	NCAA Regionals
2023	Ole Miss	32-28	8-16	NCAA Regionals
Total	13 Seasons	455-253-1	173-77	-

PATH TO ole miss	
Ole Miss Head Coach	2021-
Minnesota Head Coach	2018-20
Iowa State Head Coach	2017
North Dakota State Co-Head Coach	2011-16
North Dakota State Associate Head Coach	2008-10
North Dakota State Assistant Coach	2005-07
North Dakota State Graduate Assistant	2002-04
	Ole Miss Head CoachMinnesota Head CoachIowa State Head CoachNorth Dakota State Co-Head CoachNorth Dakota State Associate Head CoachNorth Dakota State Associate Head CoachNorth Dakota State Associate Head CoachNorth Dakota State Associate Head CoachNorth Dakota State Assistant CoachNorth Dakota State



WEEK 3: CLEMSON CLASSIC

OLEMISSSPORTS.COM

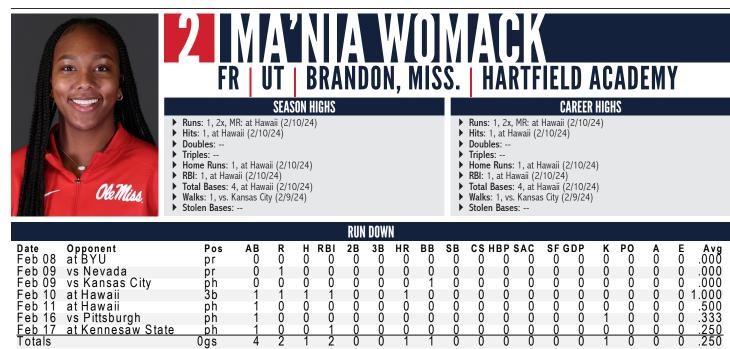
			S	0	UT			MO		, A	LA.	R F							
Otomisa	Runs: 3, vs. Pit Hits: 3, at Haw. Doubles: 2, vs. Triples: 1, at H Home Runs: 1, RBI: 4, at Kenn Total Bases: 5 Walks: 2, vs. E Stolen Bases:	aii (2/11 Kansas awaii (2/ at Kenn esaw Sta at Hawa ISU (2/1	24) /24) City (2 /11/24 esaw S ate (2/ aii (2/1 7/24)	4) State (2 17/24) 11/24)	2/17/24	.)				* * * * * *	Hits: 3 Double Triples Home RBI: 4, Total E Walks:	3, vs. Pitt , at Hawai es: 2, vs. H :: 1, 6x, M Runs: 1, 4 , at Kenne: Bases: 5, 2 2, 3x, MR Bases: 3	(2/16/24 (2/11/2 (ansas Ci R: at Haw x, MR: ai aw State 2x, MR: a : vs. ETSI	24) ity (2/9/ vaii (2/1 t Kenne e (2/17/ t Hawaii U (2/17	/24) 1/24) saw Sta /24) i (2/11 //24)	ate (2/1 /24)	7/24)		
						RUN	DOW	N											
DateOpponentFeb 08at BYUFeb 09vs NevadaFeb 09vs Kansas CityFeb 10at HawaiiFeb 11at HawaiiFeb 16vs PittsburghFeb 16at Kennesaw StateFeb 17vs ETSUFeb 18vs PittsburghTotals	Pos *of *of *of/dh *of *of *of *of *of *of 10gs	AB 4 5 4 3 4 2 4 3 7	R 0 0 1 1 3 1 2 0 9	H 1 2 2 2 3 2 1 1 1 1 5	RBI 0 3 1 2 0 0 4 0 1	2B 0 2 0 0 0 0 0 0 0 0 0 0 0 0 0 2	3B 0 0 0 1 0 0 0 0 0 0	HR 0 0 0 0 0 0 0 1 0	BB 0 0 0 0 1 0 2 1 0 4	SB 0 0 0 0 1 1 2 1 0 5	CSH 0 0 0 0 0 0 0 0 0 0	0 0 0 0 0 0 0 0 0 0 0 0 0 0 0 0 0 0 0 0		G D P 0 0 0 0 0 0 0 0 0 0 0 0 0 0 0 0	к 1 0 0 0 1 0 0 0 0 2	PO 3 0 1 0 2 2 2 2 1 0 0 0	A 0 0 0 0 0 0 0 0 0 0 0 0	E 0 0 0 0 0 0 0 0 0 0	Avg 250 375 .417 .412 .476 .500 .464 .467 .441 .405 .405

										LASS	ITER'	S CAREE	R STA	TS											
Year	Avg.	GP	GS	AB	R	Н	2B	3B	HR	RBI	TB	SLG%	BB	HBP	SO	GDP	OB%	SF	SH	SB	ATT	PO	Α	Е	FLD%
2023	.287	60	59	167	38	48	8	5	3	22	75	.449	18	4	18	0	.366	2	4	19	25	96	2	0	1.000
2024	.405	10	10	37	9	15	2	1	1	11	22	.595	4	0	2	0	.463	0	0	5	5	11	0	0	1.000
TOTAL	.309	70	69	204	47	63	10	6	4	33	97	.475	22	4	20	0	.384	2	4	24	30	107	2	0	1.000



<u>Feb 17 at Kennesaw State</u> Totals

n



n

 Ω n

n

ph

Ogs

										WOM	IACK'	S CAREE	R STA	TS											
Year	Avg.	GP	GS	AB	R	Н	2B	3B	HR	RBI	TB	SLG%	BB	HBP	SO	GDP	0B%	SF	SH	SB	ATT	PO	Α	Е	FLD%
2024	.250	7	0	4	2	1	0	0	1	2	4	1.000	1	0	1	0	.400	0	0	0	0	0	0	0	.000
TOTAL	.250	7	0	4	2	1	0	0	1	2	4	1.000	1	0	1	0	.400	0	0	0	0	0	0	0	.000





DEN PON Hope Mills, N.C. | Gray's creek | Longwood JR UT **CAREER HIGHS SEASON HIGHS**

- Runs: 3, vs. Pitt (2/16/24)
- Hits: 4, at Kennesaw State (2/17/24) Doubles: 1, 2x, MR: vs. ETSU (2/17/24) ▶
- ▶ Triples: --
- Home Runs: RBI: 2, vs. Pitt (2/16/24)
- Total Bases: 4, at Kennesaw State (2/17/24)
 Walks: 1, 2x, MR: vs. Pitt (2/16/24)
- Stolen Bases: 1, 4x, MR: at Kennesaw State (2/17/24)

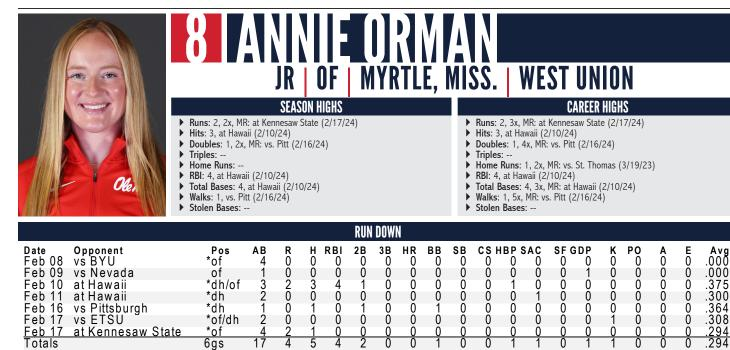
- Runs: 3, 5x, MR: vs. Pitt (2/16/24)
 Hits: 4, 3x, MR: at Kennesaw State (2/17/24)
- ۲
- Doubles: 2, vs. George Mason (3/29/23) Triples: 1, 11x, MR: vs. Winthrop (4/22/23) Home Runs: 1, 3x, MR: vs. Radford (4/29/23) RBI: 4, vs. USC Upstate (4/1/23)

- Total Bases: 6, 2x, MR: vs. Radford (4/29/23)
 Walks: 1, 18x, MR: vs. Pitt (2/16/24)
 Stolen Bases: 4, vs. Presbyterian (4/16/23)

							RUN	DOW	N												
Date Feb 08	Opponent at BYU	Pos *of	АВ 4	R 2	Н 2	RBI 1	2B 0	3B 0	HR 0	BB 0	SВ 1	CSH 0	IBP SA	A C	SFG	DP 0	K 0	РО 1	A 0	E 0	Avg .500
Feb 09 Feb 09	vs Nevada vs Kansas City	*of *of	4	Ō	1	Ö	Ŏ	Ŏ	Ŏ	0 1	Ö	Ő	Ŏ	Ŏ	Ŏ	Ŏ	1	2	Ŏ	Ő	.375
Feb 10	at Hawaii	ph/of	1	Ő	Ő	Ŏ	Ŏ	Ŏ	Ő	Ó	1	Ő	Ŏ	Ŏ	Ő	Ő	Ő	Ŏ	Ő	Ő	.273
Feb 11 Feb 16	at Hawaii vs Pittsburgh	*of/dh *of/of	3	2	2	2	1	0	0	1	0	0	0	0	0	0	1	1	0	0	.429 .471
Feb 16 Feb 17	at Kennesaw State vs ETSU	*of *of/of	4	0	1	0	0	0	0	0	0	0	0	0	0	0	1 0	1 2	0	0	.429 .458
Feb 17 Feb 18	at Kennesaw State vs Pittsburgh	*of *of	5 3	2 0	4	0	0	0	0	0	1	0	0	0 0	0 0	0	0	1	0	1 0	.517 .500
Totals	g	9gs	32	10	16	4	Ž	Ŏ	Ŏ	Ž	4	Ō	Ő	Ź	Ŏ	Ō	3	10	Ō	1	.500

										PO	NE'S (CAREER	STATS	1											
Year	V															FLD%									
2022	.414	57	56	191	37	79	3	4	0	15	90	.471	7	3	21	0	.443	0	3	26	35	51	11	3	.954
2023	.411	53	53	180	45	74	10	7	3	21	107	.594	9	4	15	0	.451	0	3	36	41	88	71	9	.946
2024	.500	10	9	32	10	16	2	0	0	4	18	.563	2	0	3	0	.529	0	2	4	4	10	0	1	.909
TOTAL	.419	120	118	403	92	169	15	11	3	40	215	.533	18	7	39	0	.453	0	8	66	80	149	82	13	.947






6gs

										ORN	AAN'S	CAREEI	R STAT	S											
Year	Avg.	GP	GS	AB	R	Н	2B	3B	HR	RBI	TB	SLG%	BB	HBP	SO	GDP	0B %	SF	SH	SB	ATT	PO	Α	Е	FLD%
2022	.071	19	0	14	1	1	0	0	1	3	4	.286	2	0	4	0	.188	0	0	0	0	5	1	0	1.000
2023	.200	32	4	30	5	6	2	0	1	3	11	.367	2	0	11	0	.250	0	0	0	0	3	0	0	1.000
2024	.294	7	6	17	4	5	2	0	0	4	7	.412	1	1	1	1	.368	0	1	0	0	0	0	0	.000
TOTAL	.197	58	10	61	10	12	4	0	2	10	22	.361	5	1	16	1	.269	0	1	0	0	8	1	0	1.000



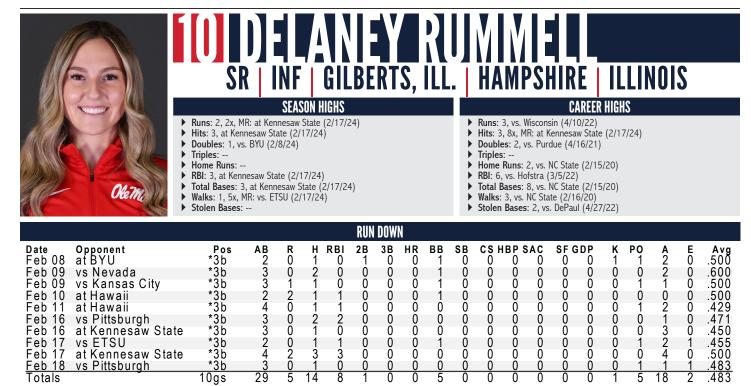
WEEK 3: CLEMSON CLASSIC

OLEMISSSPORTS.COM



										SM		CAREER	STAT												
Year	Avg. GF	, e	ŝS	AB	R	Н	2B	3B	HR	RBI	TB	SLG%	BB	HBP	SO	GDP	0B%	SF	SH	SB	ATT	PO	Α	Е	FLD%
2020	.242 25	2	25	62	7	15	3	0	2	11	24	.387	11	2	13	0	.368	1	3	3	3	44	37	4	.953
2021	.295 58	5	58	166	31	49	5	0	11	39	87	.524	23	16	21	1	.427	1	1	1	1	35	95	5	.963
2022	.250 60) 6	50	180	31	45	13	0	9	40	85	.472	20	6	35	0	.338	4	1	1	1	48	108	12	.929
2023	.229 60) 6	50	175	20	40	9	1	10	44	81	.463	11	4	30	3	.281	6	2	0	0	375	8	6	.985
2024	.267 10) 1	10	30	7	8	3	0	0	7	11	.367	5	5	2	0	.450	0	0	0	0	61	1	1	.984
TOTAL	.256 21	3 2	13	613	96	157	33	1	32	141	288	.470	70	33	101	4	.357	12	7	5	5	563	249	28	.967

OleMiss



										RUM	MELL'	S CAREI	ER STA	TS											
Year	Avg.	GP	GS	AB	R	Н	2B	3B	HR	RBI	TB	SLG%	BB	HBP	SO	GDP	0B%	SF	SH	SB	ATT	PO	Α	Е	FLD%
2020	.194	22	22	62	10	12	1	0	5	13	28	.452	7	1	9	1	.278	2	0	0	0	25	35	4	.938
2021	.314	44	44	137	14	43	13	0	4	33	68	.496	5	1	18	0	.336	3	3	6	6	33	64	4	.960
2022	.263	56	56	167	31	44	6	0	10	34	80	.479	9	4	19	1	.313	2	6	9	11	50	71	4	.968
2023	.271	56	56	177	22	48	10	1	5	31	75	.424	4	3	19	1	.294	3	3	7	8	58	88	2	.986
2024	.483	10	10	29	5	14	1	0	0	8	15	.517	5	0	1	0	.559	0	0	0	0	5	18	2	.920
TOTAL	.281	188	188	572	82	161	31	1	24	119	266	.660	30	9	66	3	.322	10	12	22	25	171	276	16	.965





										BU	RNS" (AREEF	R STATS												
Year	ERA	W	L	Арр	GS	CG	SHO	CBO	SV	IP	Н	R	ER	BB	SO	2B	3B	HR	BF	B/Avg	WP	HBP	BK	SFA	SHA
2024	0.00	0	0	0	0	0	0	0	0	0.0	0	0	0	0	0	0	0	0	0	.000	0	0	0	0	0
TOTAL	0.00	0	0	0	0	0	0	0	0	0.0	0	0	0	0	0	0	0	0	0	.000	0	0	0	0	0

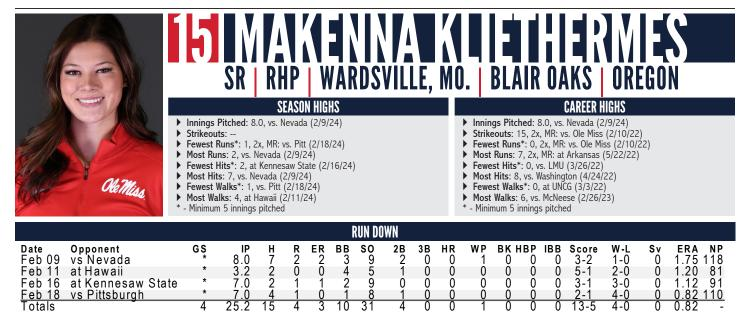




										GIDC	UMB'	S CAREE	R STA	TS											
Year	Avg.	GP	GS	AB	R	Н	2B	3B	HR	RBI	TB	SLG%	BB	HBP	SO	GDP	0B %	SF	SH	SB	ATT	PO	Α	Е	FLD%
2024	.000	0	0	0	0	0	0	0	0	0	0	.000	0	0	0	0	.000	0	0	0	0	0	0	0	.000
TOTAL	.000	0	0	0	0	0	0	0	0	0	0	.000	0	0	0	0	.000	0	0	0	0	0	0	0	.000

Ole Miss.

<u>4-0</u> 4-0



Δ

n

*

<u>7.0</u> 25.2

										KLIETH	IERME	S' CAR	EER ST	ATS											
Year	ERA	W	L	Арр	GS	CG	SHO	CBO	SV	IP	Н	R	ER	BB	SO	2B	3B	HR	BF	B/Avg	WP	HBP	BK	SFA	SHA
2020	1.05	0	0	5	1	0	0	2	0	6.2	0	1	1	8	11	0	0	0	28	.000	1	0	0	0	0
2021	3.45	7	6	22	8	2	1	4	2	67.0	52	36	33	23	88	10	1	10	279	.211	5	6	0	3	1
2022	3.65	11	7	32	16	5	1	1	0	117.0	105	68	61	48	116	15	1	17	510	.240	13	14	0	3	7
2023	3.59	6	6	33	17	2	0	5	4	93.2	78	51	48	60	92	10	1	9	416	.226	7	6	0	1	4
2024	0.82	4	0	4	4	3	0	0	0	25.2	15	4	3	10	31	4	0	0	103	.167	1	0	0	2	1
TOTAL	3.29	28	19	96	46	12	2	12	6	310.0	250	160	146	149	338	39	3	36	1346	.218	27	26	0	9	13



Feb 11 at Hawaii

<u>Feb 17 vs ETSU</u> Totals

Ŏ-Ŏ

1-0

1 - 0


5

ſ

0 19-5 Ŏ

ſ

0



1

3 6

1.1

5.1

0

ſ

1 1 1

ſ

0 0 0

C

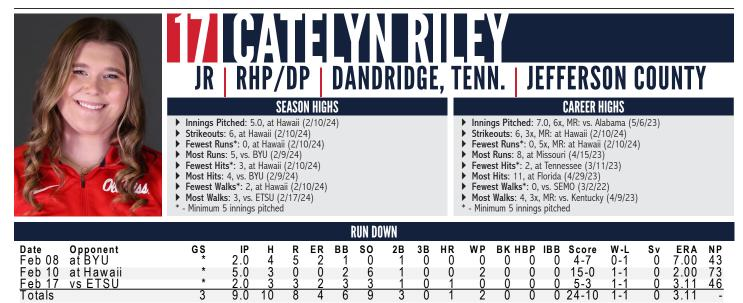
1

n

										LO	PEZ'S (CAREEF	R STATS	S											
Year	ERA	W	L	Арр	GS	CG	SHO	CBO	SV	IP	Н	R	ER	BB	SO	2B	3B	HR	BF	B/Avg	WP	HBP	BK	SFA	SHA
2022	2.67	14	8	28	24	19	4	1	3	162.0	140	57	48	66	113	17	2	6	701	.232	10	12	0	4	15
2023	3.12	15	12	31	29	17	5	0	0	167.1	146	80	58	69	140	21	1	6	729	.230	10	15	0	2	8
2024	1.31	1	0	3	0	0	0	0	0	5.1	3	1	1	3	6	0	0	0	22	.167	1	0	0	0	1
TOTAL	2.23	30	20	62	53	36	9	1	3	334.2	289	138	107	138	259	38	3	12	1452	.201	21	27	0	6	24

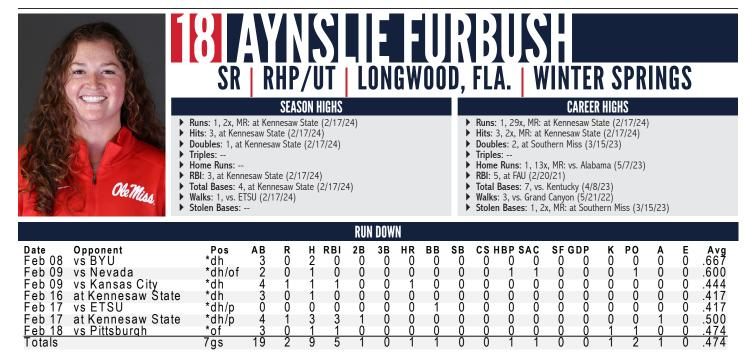


1-1



										RIL	EY'S (CAREER	R STATS	3											
Year	ERA	W	L	Арр	GS	CG	SHO	CBO	SV	IP	Н	R	ER	BB	SO	2B	3B	HR	BF	B/Avg	WP	HBP	BK	SFA	SHA
2022	3.46	12	4	30	11	3	1	5	1	81.0	83	47	40	36	58	12	1	11	365	.261	4	6	0	1	4
2023	2.69	8	7	27	17	4	0	1	1	106.2	125	56	41	42	61	16	1	7	495	.287	5	7	0	3	8
2024	3.11	1	1	3	3	1	1	0	0	9.0	10	8	4	6	9	3	0	1	46	.263	2	0	0	0	2
TOTAL	3.03	21	12	60	31	8	2	6	2	196.2	218	111	85	84	128	31	2	19	906	.276	11	13	0	4	14

OleMi	•
Ute mut	<u>.</u>



										FUR	BUSH'	S CAREE	R STA	TS											
Year	Avg.	GP	GS	AB	R	Н	2B	3B	HR	RBI	TB	SLG%	BB	HBP	SO	GDP	OB%	SF	SH	SB	ATT	PO	Α	Е	FLD%
2021	.232	39	19	56	5	13	3	0	3	18	25	.446	10	6	20	0	.392	2	2	0	0	0	1	0	1.000
2022	.236	45	25	72	9	17	4	0	3	12	30	.417	14	5	20	0	.396	0	0	1	1	40	6	1	.979
2023	.239	48	42	117	13	28	7	0	6	18	53	.453	10	8	36	0	.338	1	0	1	1	23	18	1	.976
2024	.474	7	7	19	2	9	1	0	1	5	13	.684	1	1	1	0	.524	0	1	0	0	2	1	0	1.000
TOTAL	.254	139	93	264	29	67	15	0	13	53	121	.458	35	20	77	0	.379	3	3	2	2	65	26	2	.978






Date Opponent	GS	IP	Н	R	ER	BB	so	2B	3B	HR	WΡ	вк нвр	IBB	Score	W-L	Sv	ERA	ΝP
Feb 17 vs ETSU		2.0	2	0	0	2	0	0	0	0	0	0 0	0	5-3	0-0	1	0.00	33
Feb 17 at Kennesaw State		1.1	0	0	0	1	1	0	0	0	0	0 0	0	14-5	0-0	1	0.00	22
Totals	0	3.1	2	0	0	3	1	0	0	0	0	0 0	0	19-8	0-0	1	0.00	-

										FURB	BUSH'S	CARE	ER STA	ſS											
Year	ERA	W	L	Арр	GS	CG	SHO	CBO	SV	IP	Н	R	ER	BB	SO	2B	3B	HR	BF	B/Avg	WP	HBP	BK	SFA	SHA
2021	1.56	0	1	8	0	0	0	5	0	9.0	6	2	2	2	12	1	0	0	36	.194	0	1	0	0	2
2022	2.13	5	1	20	4	2	1	4	1	52.2	37	19	16	13	43	8	0	5	218	.188	7	7	0	0	1
2023	2.24	9	6	29	12	3	1	1	0	87.2	65	36	28	29	55	6	3	9	377	.201	5	16	0	5	3
2024	0.00	0	0	2	0	0	0	0	1	3.1	2	0	0	3	1	0	0	0	14	.182	0	0	0	0	0
TOTAL	2.11	14	8	59	16	5	2	10	2	152.2	110	57	46	47	111	15	3	14	645	.196	12	24	0	5	6

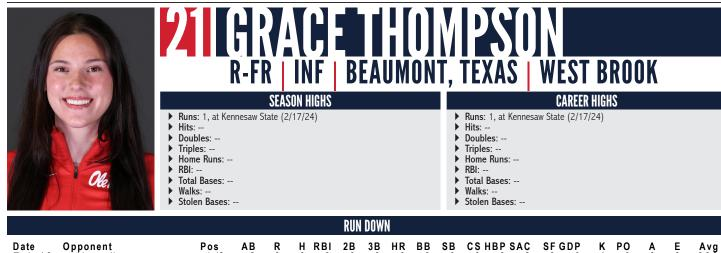




 6gs

										MAC	CKAY'S	S CAREE	R STA	rs											
Year	Avg.	GP	GS	AB	R	H	2B	3B	HR	RBI	TB	SLG%	BB	HBP	SO	GDP	OB%	SF	SH	SB	ATT	PO	A	E	FLD%
2023	.277	35	27	47	7	13	2	0	1	8	18	.383	3	2	7	0	.346	0	0	0	0	135	14	2	.987
2024	.600	6	6	15	4	9	2	0	1	3	14	.933	3	1	1	0	.684	0	2	0	0	21	1	1	.957
TOTAL	.355	41	33	62	11	22	4	0	2	11	32	.516	6	3	8	0	.437	0	2	0	0	156	15	3	.983





Date Opponent	Pos	AB	R	н	RBI	2B	3B	HR	BΒ	SB	CSF	IBP S	AC	SFG	DP	Κ	PO	Α	Е	Avg
Feb 10 at Hawaii	ph/2	2	0	0	0	0	0	0	0	0	0	0	0	0	0	1	0	0	0	.00Ō
Feb 16 at Kennesaw State	ph	0	0	0	0	0	0	0	0	0	0	1	0	0	0	0	0	0	0	.000
Feb 17 vs ETSU	dh	1	0	0	0	0	0	0	0	0	0	0	0	0	0	1	0	0	0	.000
Feb 17 at Kennesaw State	pr	0	1	0	0	0	0	0	0	0	0	0	0	0	0	0	0	0	0	.000
Totals	Ogs	3	1	0	0	0	0	0	0	0	0	1	0	0	0	2	0	0	0	.000

										THOM	PSON	I'S CARE	ER ST	ATS											
Year	Avg.	GP	GS	AB	R	Н	2B	3B	HR	RBI	TB	SLG%	BB	HBP	SO	GDP	0B%	SF	SH	SB	ATT	PO	Α	Е	FLD%
2023	.000	0	0	0	0	0	0	0	0	0	0	.000	0	0	0	0	.000	0	0	0	0	0	0	0	.000
2024	.000	4	0	3	1	0	0	0	0	0	0	.000	0	1	2	0	.250	0	0	0	0	0	0	0	.000
TOTAL	.000	4	0	3	1	0	0	0	0	0	0	.000	0	1	2	0	.250	0	0	0	0	0	0	0	.000





JOHNS CREEK, GA. | BUFORD 22 LOR A OF SO SEASON HIGHS

- Runs: 2, vs. Pitt (2/16/24)
 Hits: 1, 2x, MR: at Kennesaw State (2/16/24)
- Doubles: --Þ
- ۲ Triples: --
 - Home Runs: -
- ▶ **RBI**: 1, vs. ETSU (2/17/24)
- Total Bases: 1, 2x, MR: at Kennesaw State (2/16/24)
 Walks: 1, 3x, MR: vs. ETSU (2/17/24)
- Stolen Bases: 1, 3x, MR: at Kennesaw State (2/17/24)

CAREER HIGHS

- Runs: 2, vs. Pitt (2/16/24)
 Hits: 1, 2x, MR: at Kennesaw State (2/16/24)

- Doubles: Triples: Home Runs: RBI: 1, vs. ETSU (2/17/24)

- Total Bases: 1, 2x, MR: at Kennesaw State (2/16/24)
 Walks: 1, 3x, MR: vs. ETSU (2/17/24)
 Stolen Bases: 1, 5x, MR: at Kennesaw State (2/17/24)

							RUN	DUW	N												
Date Feb 08	Opponent at BYU	Pos Of	АВ 0	R 0	н 0	rbi 0	2В 0	3В 0	hr O	вв 0	SВ 0	cs⊦ 0	IBP SA 0	c 0	sfg 0	DP 0	к 0	РО 0	A 0	Е 0	Avg .000
Feb 09 Feb 09	vs Nevada vs Kansas City	pr ph/of	0 0	1	0	0	0	0 0	0	0 1	0	0 0	0 0	0 0	0 0	0 0	0 0	0 0	0 0	0 0	.000 .000
Feb 10 Feb 11	at Hawaii at Hawaii	*of/of of	2 1	1	0	0	0	0	0	1	1	0	0	0	0	0 0	1	0 1	0	0	.000 .000
Feb 16 Feb 16	vs Pittsburgh at Kennesaw State	pr/of *of	1	2	1	0	0	0	0	0	1	0	0	0	0	0	0	1	0	0	.250 .333
Feb 17 Feb 17	vs ETSU at Kennesaw State	pr/of pr/dh	1	1	0	1	0	0	0	1	0	1	0	0	0	0	0	0	0	0	.286
<u>Feb 18</u> Totals	vs Pittsburgh	pr 2gs	7	8	2	1	0	0	0	3	3	1	0	1	0	0	1	3	0	0	<u>.286</u> .286

										MAL	.VIN'S	S CAREEI	R STAT	S											
Year	Avg.	GP	GS	AB	R	Н	2B	3B	HR	RBI	TB	SLG%	BB	HBP	SO	GDP	OB%	SF	SH	SB	ATT	PO	Α	Е	FLD%
2023	.000	28	0	1	9	0	0	0	0	0	0	.000	0	0	1	0	.000	0	0	2	2	0	0	0	.000
2024	.286	10	2	7	8	2	0	0	0	1	2	.286	3	0	1	0	.500	0	1	3	4	3	0	0	1.000
TOTAL	.250	38	2	8	17	2	0	0	0	1	2	.250	3	0	2	0	.455	0	1	5	6	3	0	0	1.000



	23	ſ	R					P		R		S							
				SŌ	ÌÌ	ŔΗ	P	CR	OS	ΒŸ,	, TE	XÁS	S	C	ROS	BY			
	 Innings I Strikeout Fewest F Most Rut Fewest N Most Hit: Fewest V Most Wa * - Minimum 	ts: 7, 2x, M Runs*: 0, v ns: 5, at Ke lits*: 1, vs s: 9, at Ke Valks*: 0, lks: 3, vs.	.0, 2x, I IR: at K s. Pitt (ennesau . Pitt (2 nnesaw vs. Pitt BYU (2)	MR: vs (ennes (2/16/2 w State 2/16/2 v State (2/16, (2/16, /8/24)	aw Stai 24) e (2/17 4) (2/17/ /24)	2/16/2 te (2/1 7/24)					 Strike Fewe Most Fewe Most Fewe Most 	eouts: 1 est Runs' Runs: 5 est Hits*: Hits: 9, est Walks	0, vs. *: 0, 3 , at K : 1, vs at Ke s*: 0, 7, at	5.0, vs. UT Ma 3x, MR (ennesa s. Pitt (ennesa vs. Pitt Tennes	CAREER I UT Martin artin (4/4/2 : vs. Pitt (2 aw State (2 (2/16/24) w State (2) t (2/16/24) see (3/11 ed	(4/4/23) 23) 2/16/24) 2/17/24) /17/24) ·)			
							RUN D	OWN											
Date Opponent Feb 08 at BYU	G S *	IP 4.0	H 5	R 2	ER 2	вв 3	SO 3	2B 0	3B 0	HR 0	W P 0	вк н 0	BP 0	IBB 0	Score 4-7	W-L 0-0	Sv 0	ERA 3.50	

Date	Opponent	GS	IP	н	R	ER	BB	SO	2B	3B	HR	WΡ	BK HB	P IBB	Score	W-L	Sv	ERA	NP
Feb 08	aťBYU		4.0	5	2	2	3	3	0	0	0	0	0) O	4-7	0-0	0	3.50	59
Feb 09	vs Kansas City	*	5.0	8	1	0	0	7	1	0	0	0	0) O	9-1	1-0	0	1.56	82
Feb 11	at Hawaii		2.0	2	0	0	2	0	0	0	0	0	0) O	5-1	1-0	0	1.27	43
Feb 16	vs Pittsburgh	*	5.0	1	0	0	0	4	0	0	0	0	0) O	11-0	2-0	0	0.88	67
Feb 17	at Kennesaw State	*	4.2	9	5	5	1	7	2	0	1	0	0	10	14-5	3-0	0	2.37	97
Totals		3	20.2	25	8	7	6	21	3	0	1	0	0	10	43-14	3-0	0	2.37	-


										SPA	RKS'	CAREE	R STATS	S											
Year	ERA	W	L	Арр	GS	CG	SHO	CBO	SV	IP	Н	R	ER	BB	SO	2B	3 B	HR	BF	B/Avg	WP	HBP	BK	SFA	SHA
2023	3.04	4	4	22	7	1	1	3	1	48.1	52	29	21	29	32	9	0	1	228	.278	5	7	0	0	5
2024	2.37	3	0	5	3	1	1	0	0	20.2	25	8	7	6	21	3	0	1	94	.287	0	1	0	0	0
TOTAL	2.84	7	4	27	10	2	2	3	1	69.0	77	37	28	35	53	12	0	2	322	.281	5	8	0	0	5





										GRIS	HAM'	S CAREE	R STA	TS											
Year	Avg.	GP	GS	AB	R	Н	2B	3B	HR	RBI	TB	SLG%	BB	HBP	SO	GDP	OB%	SF	SH	SB	ATT	PO	Α	Е	FLD%
2023	.000	29	0	0	13	0	0	0	0	0	0	.000	0	0	0	0	.000	0	0	4	6	0	0	0	.000
2024	.000	0	0	0	0	0	0	0	0	0	0	.000	0	0	0	0	.000	0	0	0	0	0	0	0	.000
TOTAL	.000	29	0	0	13	0	0	0	0	0	0	.000	0	0	0	0	.000	0	0	4	6	0	0	0	.000





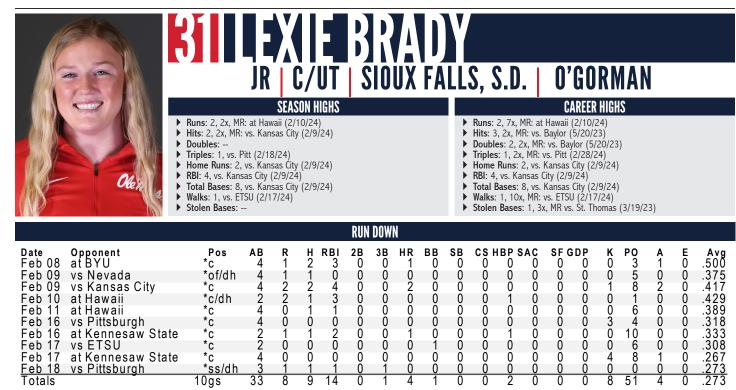
										DEL	EON'S	CAREEI	R STAT	<u>S</u>											
Year	Avg.	GP	GS	AB	R	Н	2B	3B	HR	RBI	TB	SLG%	BB	HBP	SO	GDP	OB%	SF	SH	SB	ATT	PO	Α	Е	FLD%
2022	.265	44	38	83	17	22	7	0	1	11	32	.386	10	7	17	0	.390	0	2	2	2	48	39	7	.926
2023	.231	15	3	13	3	3	0	0	0	1	3	.231	1	1	7	0	.313	1	0	1	1	7	6	1	.929
2024	.130	10	10	23	3	3	0	0	0	3	3	.130	4	3	5	1	.333	0	0	0	0	14	10	2	.923
TOTAL	.235	69	51	119	23	28	7	0	1	15	38	.319	15	11	29	1	.370	1	2	3	3	69	55	10	.925



	SO	N INF		NEW	YO	RK	A , N	P X Y		MASS	API	EQU	A	S	YR	AC	USE
	Runs: 2, vs. ET Hits: 2, vs. Nev Doubles: 1, vs. Triples: Home Runs: RBI: 2, vs. Neva Total Bases: 2, Walks: 2, at Ha Stolen Bases: 1	ada (2/9 BYU (2/ ada (2/9/ vs. Neva waii (2/1	SEAS //24) /24) 8/24) /24) ada (2/' 0/24)	on high 9/24)	S				* * * *	Runs: 3, at Hits: 2, 5x, Doubles: 1 Triples: 1, Home Runs RBI: 2, vs. Total Base: Walks: 2, a Stolen Bas	North F MR: vs. , 3x, MR at Corne s: Nevada s: 3, 2x, t Hawaii	CA lorida (2 Nevada : vs. BYU II (4/26/ (2/9/24) MR: at C (2/10/2-	(2/9/24 (2/9/24 (2/8/2 (2/8/2 (2/8/2 (2/8/2 (2/8/2 (2/8/2 (2/8/2) (2/8)	HIGHS) 1) 24) (4/26/3	23)		
DateOpponentFeb 08vs BYUFeb 09vs NevadaFeb 09vs Kansas CityFeb 10at HawaiiFeb 11at HawaiiFeb 16vs PittsburghFeb 16at Kennesaw StateFeb 17vs ETSUFeb 18vs PittsburghFeb 18vs PittsburghFeb 18vs Pittsburgh	Pos *ss/dh *ss *ss *ss *ss *ss *ss *ss *ss *ss *s	AB 1 3 2 1 3 1 2 3 2 22	R 1 1 1 1 2 1 0 8			3 B 0 0 0 0 0 0 0 0 0 0 0 0 0 0 0 0	H R 0 0 0 0 0 0 0 0 0 0 0 0 0 0	BB 0 1 2 0 0 0 0 1 0 0 4	SB 0 0 1 0 0 0 0 0 0 0	CSHBP 000 000 000 000 000 000 000 000 000 0	1 0 0 1 0	SF G 0 0 0 0 0 0 0 0 0 0 0 0 0	D P 0 0 0 0 0 0 0 0 0 0 0 0	к 0 0 0 1 0 1 0 2	PO 0 2 0 2 4 1 0 1 2 2 14	A 1 0 2 4 5 4 4 0 4 25	E Avg 1 1.000 0 .600 0 .375 0 .300 0 .364 1 .357 0 .333 0 .353 0 .353 0 .350 0 .318 2 .318

										ST/	ARR'S	CAREER	STAT	S											
Year	Avg.	GP	GS	AB	R	Н	2B	3B	HR	RBI	TB	SLG%	BB	HBP	SO	GDP	0B%	SF	SH	SB	ATT	PO	Α	Е	FLD%
2023	.237	43	42	97	19	23	2	1	0	3	27	.278	4	0	14	0	.267	0	2	14	14	46	68	8	.934
2024	.318	10	10	22	8	7	1	0	0	3	8	.364	4	0	2	0	.423	0	3	1	1	14	25	2	.951
TOTAL	.275	53	52	109	27	30	3	1	0	3	35	.330	8	0	16	0	.325	0	5	15	15	60	93	10	.939





										BR/	ADY'S	CAREER	R STAT	S											
Year	Avg.	GP	GS	AB	R	Н	2B	3B	HR	RBI	TB	SLG%	BB	HBP	SO	GDP	OB %	SF	SH	SB	ATT	PO	Α	Е	FLD%
2022	.214	19	5	28	5	6	1	0	1	5	10	.357	4	0	11	1	.313	0	0	1	1	51	2	0	1.000
2023	.312	44	29	77	16	24	8	1	3	18	43	.558	8	5	23	3	.411	0	0	3	4	146	13	7	.958
2024	.273	10	10	33	8	9	0	1	4	14	23	.697	1	2	8	0	.333	0	0	0	0	51	4	0	1.000
TOTAL	.283	73	44	138	29	39	9	2	8	37	76	.551	13	7	42	4	.373	0	0	4	5	248	19	7	.974



	33	A FR	O F	A CH	R Ino	IS HILLS	S, CALIF.	CHINO	HILL	S
	 Runs: Hits: Doubles: Triples: Home Runs: RBI: Total Bases: Walks: 1, at H Stolen Bases: 	- - awaii (2/10	SEASON I /24)	HIGHS			 Runs: Hits: Doubles: Triples: Home Runs: RBI: Total Bases: Walks: 1, at Ha Stolen Bases: 	awaii (2/10/24)	HIGHS	
				R	UN DOWN					
Date Opponent Feb 10 at Hawaii Feb 16 at Kennesaw Sta <u>Feb 18 vs Pittsburgh</u> Totals	Pos of dh <u>pr</u> Ogs	AB 0 0 0 0	R H 0 0 0 0 0 0 0 0 0 0	~	B 3B 0 0 0 0 0 0 0 0 0 0	HR BB 0 1 0 0 0 0 0 0 0 1	SB CS HBP SA 0 0 0 0 0 0 0 0 0 0 0 0 0 0 0	AC SF GDP 0 0 0 0 0 0 0 0 0 0 0 0 0 0 0	K PO 0 0 0 0 0 0 0 0 0 0	A E Avg 0 0 .000 0 0 .000 0 0 .000 0 0 .000 0 0 .000

	ROSALES' CAREER STATS																								
Year	Avg.	GP	GS	AB	R	Н	2B	3B	HR	RBI	TB	SLG%	BB	HBP	SO	GDP	OB%	SF	SH	SB	ATT	PO	Α	Е	FLD%
2024	.000	3	0	0	0	0	0	0	0	0	0	.000	1	0	0	0	1.000	0	0	0	0	0	0	0	.000
TOTAL	.000	3	0	0	0	0	0	0	0	0	0	.000	1	0	0	0	1.000	0	0	0	0	0	0	0	.000

Ole Miss-

Opponent	C	1B	2B	3B	SS	LF	CF	RF	DP/Flex	Р
Feb. 8 - vs. BYU	Brady	Smith	DeLeon	Rummell	Starr	Pone	Lassiter	Orman	Furbush	Riley
Feb. 9 - vs. Nevada	Mackay	Smith	DeLeon	Rummell	Starr	Pone	Lassiter	Furbush	Brady	Kliethermes
Feb. 9 - vs. Kansas City	Brady	Smith	DeLeon	Rummell	Starr	Pone	Lassiter	Mackay	Furbush	Sparks
Feb. 10 - at Hawaii	Brady	Smith	DeLeon	Rummell	Starr	Malvin	Lassiter	Mackay	Orman	Riley
Feb. 11 - at Hawaii	Brady	Smith	DeLeon	Rummell	Starr	Pone	Lassiter	Mackay	Orman	Kliethermes
Feb. 16 - vs. Pitt	Brady	Smith	DeLeon	Rummell	Starr	Pone	Lassiter	Mackay	Orman	Sparks
Feb. 16 - at Kennesaw State	Brady	Smith	DeLeon	Rummell	Starr	Malvin	Lassiter	Pone	Furbush	Kliethermes
Feb. 17 - vs. ETSU	Brady	Smith	DeLeon	Rummell	Starr	Pone	Lassiter	Orman	Furbush	Riley
Feb. 17 - at Kennesaw State	Brady	Smith	DeLeon	Rummell	Starr	Pone	Lassiter	Orman	Furbush	Sparks
Feb. 18 - vs. Pitt	Mackay	Smith	DeLeon	Rummell	Starr	Pone	Lassiter	Furbush	Brady	Kliethermes
Feb. 23 - vs. UConn	. I donay		2020011		o tui i		Lubbitter	, and a short	Diady	
Feb. 23 - at Clemson										
Feb. 24 - vs. Miami (OH)										
Feb. 25 - vs. TBD										
March 1 - SELA										
March 1 - UAB										
March 2 - Kent State										
March 2 - SELA										
March 3 - UAB										
March 5 - at Memphis										
March 8 - MSU										
March 9 - MSU										
March 10 - MSU										
March 13 - at Nicholls										
March 13 - at Nicholls										
March 15 - at LSU										
March 16 - at LSU										
March 17 - at LSU										
March 22 - Georgia										
March 23 - Georgia										
March 24 - Georgia										
March 29 - South Carolina										
March 30 - South Carolina										
March 31 - South Carolina										
April 2 - UT Martin										
April 5 - at Alabama										
April 6 - at Alabama										
April 7 - at Alabama										
April 9 - at Louisiana Tech										
April 9 - at Louisiana Tech										
April 10 - Southern Miss										
April 12 - WKU										
April 13 - WKU										
April 14 - WKU										
April 19 - at Texas A&M										
April 20 - at Texas A&M										
April 21 - at Texas A&M										
April 26 - Auburn										
April 27 - Auburn										
April 28 - Auburn										
May 3 - at Arkansas										
May 4 - at Arkansas										
May 5 - at Arkansas										

GAME-BY-GAME STARTERS BY POSITION

OLEMISSSPORTS.COM

WEEK 3: CLEMSON CLASSIC

- Ole Miss -

		GAME-B	-GAME STAR	FERS BY BATTI	NG ORDER				
Opponent	1	2	3	4	5	6	7	8	9
Feb. 8 - vs. BYU	Lassiter	Pone	Smith	Brady	Orman	Rummell	Furbush	DeLeon	Starr
Feb. 9 - vs. Nevada	Lassiter	Pone	Smith	Brady	Furbush	Rummell	Mackay	DeLeon	Starr
Feb. 9 - vs. Kansas City	Lassiter	Pone	Smith	Brady	Furbush	Rummell	Mackay	DeLeon	Starr
Feb. 10 - at Hawaii	Lassiter	Rummell	Smith	Brady	Mackay	Orman	DeLeon	Malvin	Starr
Feb. 11 - at Hawaii	Lassiter	Pone	Smith	Brady	Rummell	Mackay	Orman	DeLeon	Starr
Feb. 16 - vs. Pitt	Lassiter	Pone	Smith	Brady	Rummell	Mackay	Orman	DeLeon	Starr
Feb. 16 - at Kennesaw State	Lassiter	Pone	Smith	Brady	Rummell	Furbush	Malvin	DeLeon	Starr
Feb. 17 - vs. ETSU	Lassiter	Pone	Smith	Brady	Rummell	Furbush	Orman	DeLeon	Starr
Feb. 17 - at Kennesaw State	Lassiter	Pone	Smith	Brady	Rummell	Furbush	Orman	DeLeon	Starr
Feb. 18 - vs. Pitt	Lassiter	Pone	Smith	Brady	Rummell	Furbush	Mackay	DeLeon	Starr
Feb. 23 - vs. UConn	Eassiter	Tone	Sinth	Drady	nummen	Turbush	Паскау	Deleon	Starr
Feb. 23 - at Clemson									
Feb. 24 - vs. Miami (OH)									
Feb. 25 - vs. TBD									
March 1 - SELA									
March 1 - UAB									
March 2 - Kent State									
March 2 - SELA									
March 3 - UAB									
March 5 - at Memphis									
March 8 - MSU									
March 9 - MSU									
March 10 - MSU									
March 13 - at Nicholls									
March 13 - at Nicholls									
March 15 - at LSU									
March 16 - at LSU									
March 17 - at LSU									
March 22 - Georgia									
March 23 - Georgia									
March 24 - Georgia									
March 29 - South Carolina									
March 30 - South Carolina									
March 31 - South Carolina									
April 2 - UT Martin									
April 5 - at Alabama									
April 6 - at Alabama									
April 7 - at Alabama									
April 9 - at Louisiana Tech									
April 9 - at Louisiana Tech									
April 10 - Southern Miss									
April 12 - WKU									
April 13 - WKU									
April 14 - WKU									
April 20 - at Texas A&M									
April 21 - at Texas A&M									
April 22 - at Texas A&M									
April 26 - Auburn									
April 27 - Auburn									
April 28 - Auburn									
May 3 - at Arkansas									
May 4 - at Arkansas									
May 5 - at Arkansas									

WEEK 3: CLEMSON CLASSIC

Ole Miss -

2024 SEASON STATISTICS

2024 Ole Miss Softball Overall Statistics for Ole Miss (as of Feb 22, 2024) (All games Sorted by Batting avg)

Record: 9-1 Hon	ne: 0-0	Away: 4-0	Neutral: 5-1	SEC: 0-0
-----------------	---------	-----------	--------------	----------

			1													1				1			
Player	avg	gp-gs	ab	r	h	2b	3b	hr	rbi	tb	slg%	bb	hp	so g	jdp	ob%	sf	sh	sb-att	ро	а	е	fld%
6 Jaden Pone	.500	10-9	32	10	16	2	0	0	4	18	.563	2	0	3	0	.529	0	2	4-4	10	0	1	.909
10 Delaney Rummell	.483	10-10	29	5	14	1	0	0	8	15	.517	5	0	1	0	.559	0	0	0-0	5	18	2	.920
18 Aynslie Furbush	.474	7-7	19	2	9	1	0	1	5	13	.684	1	1	1	0	.524	0	1	0-0	2	1	0	1.000
1 Jalia Lassiter	.405	10-10	37	9	15	2	1	1	11	22	.595	4	0	2	0	.463	0	0	5-5	11	0	0	1.000
27 Ryan Starr	.318	10-10	22	8	7	1	0	0	3	8	.364	4	0	2	0	.423	0	3	1-1	14	25	2	.951
8 Annie Orman	.294	7-6	17	4	5	2	0	0	4	7	.412	1	1	1	1	.368	0	1	0-0	0	0	0	.000
31 Lexie Brady	.273	10-10	33	8	9	0	1	4	14	23	.697	1	2	8	0	.333	0	0	0-0	51	4	0	1.000
9 Paige Smith	.267	10-10	30	7	8	3	0	0	7	11	.367	5	5	2	0	.450	0	0	0-0	61	1	1	.984
26 Angelina DeLeon	.130	10-10	23	3	3	0	0	0	3	3	.130	4	3	5	1	.333	0	0	0-0	14	10	2	.923
20 Jamie Mackay	.600	6-6	15	4	9	2	0	1	3	14	.933	3	1	1	0	.684	0	2	0-0	21	1	1	.957
22 Taylor Malvin	.286	10-2	7	8	2	0	0	0	1	2	.286	3	0	1	0	.500	0	1	3-4	3	0	0	1.000
2 Ma'Nia Womack	.250	7-0	4	2	1	0	0	1	2	4	1.000	1	0	1	0	.400	0	0	0-0	0	0	0	.000
21 Grace Thompson	.000	4-0	3	1	0	0	0	0	0	0	.000	0	1	2	0	.250	0	0	0-0	0	0	0	.000
17 Catelyn Riley	.000	1-1	1	0	0	0	0	0	0	0	.000	0	0	1	0	.000	0	0	0-0	0	4	0	1.000
33 Alexa Rosales	.000	3-0	0	0	0	0	0	0	0	0	.000	1	0	0	0	1.000	0	0	0-0	0	0	0	.000
Totals	.360	10	272	71	98	14	2	8	65	140	.515	35	14	31	2	.458	0	10	13-14	192	72	9	.967
Opponents	.225	10	244	21	55	10	0	2	18	71	.291	28	1	68	0	.305	2	4	8-10	188	82	16	.944

LOB - Team (73), Opp (67). DPs turned - Team (1), Opp (4). IBB - Team (2), J. Mackay 1, D. Rummell 1.

(All games Sorted by Earned run avg)

Player	era	w-l	app gs	cg	sho	sv	ip	h	r	er	bb	so	2b	3b	hr	b/avg	wp	hp	bk s	sfa s	<u>sha</u>
18 Aynslie Furbush	0.00	0-0	2 0	0	0/0	1	3.1	2	0	0	3	1	0	0	0	.182	0	0	0	0	0
15 Makenna Klietherm	0.82	4-0	4 4	3	0/0	0	25.2	15	4	3	10	31	4	0	0	.167	1	0	0	2	1
16 Brianna Lopez	1.31	1-0	3 0	0	0/0	0	5.1	3	1	1	3	6	0	0	0	.167	1	0	0	0	1
23 Grace Sparks	2.37	3-0	53	1	1/0	0	20.2	25	8	7	6	21	3	0	1	.287	0	1	0	0	0
17 Catelyn Riley	3.11	1-1	33	1	1/0	0	9.0	10	8	4	6	9	3	0	1	.263	2	0	0	0	2
Totals	1.64	9-1	10 10	5	2/0	1	64.0	55	21	15	28	68	10	0	2	.225	4	1	0	2	4
Opponents	6.93	1-9	10 10	1	0/0	0	62.2	98	71	62	35	31	14	2	8	.360	8	14	0	0	10

PB - Team (1), J. Mackay 1. SBA/ATT - M. Klietherm (7-7), L. Brady (5-7), G. Sparks (1-3), J. Mackay (3-3).

2024 TEAM GAME-BY-GAME STATISTICS

2024 Ole Miss Softball Team Game-by-Game for Ole Miss (as of Feb 22, 2024) Batting (All games)

Date	Opponent	ab	r	h	rbi	2b	3b	hr	tb	bb	ibb	sb	cs	hbp	sac	sf	gdp	k	ро	а	е	lob	avg
Feb 08	vs BYU	28	4	10	4	2	0	1	15	2	0	1	0	1	1	0	1	4	18	9	3	7	.357
Feb 09	vs Nevada	30	3	11	3	0	0	0	11	2	2	0	0	2	2	0	1	3	24	9	1	11	.362
Feb 09	vs Kansas City	28	9	10	9	2	0	4	24	7	0	0	0	1	0	0	0	1	18	5	1	9	.360
Feb 10	at Hawaii	25	15	9	13	2	0	1	14	9	0	3	0	3	0	0	0	3	15	4	0	7	.360
Feb 11	at Hawaii	29	5	13	5	0	1	0	15	1	0	1	0	1	3	0	0	0	21	8	0	8	.379
Feb 16	vs Pittsburgh	25	11	13	10	5	0	0	18	3	0	2	0	2	1	0	0	7	15	6	1	5	.400
Feb 16	at Kennesaw State	26	3	6	2	0	0	1	9	0	0	2	0	2	2	0	0	3	21	8	0	6	.377
Feb 17	vs ETSU	22	5	6	4	1	0	0	7	7	0	2	1	0	1	0	0	4	21	9	1	7	.366
Feb 17	at Kennesaw State	36	14	15	13	1	0	1	19	3	0	2	0	0	0	0	0	4	18	7	1	7	.373
Feb 18	vs Pittsburgh	23	2	5	2	1	1	0	8	1	0	0	0	2	0	0	0	2	21	7	1	6	.360
Totals		272	71	98	65	14	2	8	140	35	2	13	1	14	10	0	2	31	192	72	9	73	.360

2024 Ole Miss Softball Team Game-by-Game for Ole Miss (as of Feb 22, 2024) Pitching (All games)

Date	Opponent	ір	h	r	er	bb	S 0	2b	3b	hr	wp	bk	hbp	dp	ibb	score	w-l	sv	era
Feb 08	vs BYU	6.0	9	7	4	4	3	1	0	0	0	0	0	0	0	4-7	0-1	0	4.67
Feb 09	vs Nevada	8.0	7	2	2	3	9	2	0	0	1	0	0	0	0	3-2	1-1	0	3.00
Feb 09	vs Kansas City	6.0	8	1	0	0	9	1	0	0	0	0	0	0	0	9-1	2-1	0	2.10
Feb 10	at Hawaii	5.0	3	0	0	2	6	1	0	0	2	0	0	0	0	15-0	3-1	0	1.68
Feb 11	at Hawaii	7.0	5	1	1	7	6	1	0	0	1	0	0	0	0	5-1	4-1	0	1.53
Feb 16	vs Pittsburgh	5.0	1	0	0	0	4	0	0	0	0	0	0	0	0	11-0	5-1	0	1.32
Feb 16	at Kennesaw State	7.0	2	1	1	2	9	0	0	0	0	0	0	0	0	3-1	6-1	0	1.27
Feb 17	vs ETSU	7.0	7	3	2	7	6	1	0	1	0	0	0	1	0	5-3	7-1	1	1.37
Feb 17	at Kennesaw State	6.0	9	5	5	2	8	2	0	1	0	0	1	0	0	14-5	8-1	1	1.84
Feb 18	vs Pittsburgh	7.0	4	1	0	1	8	1	0	0	0	0	0	0	0	2-1	9-1	1	1.64
Totals		64.0	55	21	15	28	68	10	0	2	4	0	1	1	0	71-21	9-1	1	1.64







Head Coach



Assistant Coach



Olo

LEXIE BRADY Jr. • C/UT • 5-9

Ole Miss

31



33 ALEXA ROSALES Fr. • OF • 5-6



Assistant Coach