Clemson Stats

	6-5 0	verall, 4-4 A	CC, 5–1 Home, 1–4 Away, 0–0	Neutral, 2	2-0 Ove	ertime, 5	5–2 Day, 1	-3 Night		81		100 m		
Team Stats							ensive S							
	CU	Opp.	# RUSHING	GP-S	Car	Gain	Loss	Net	Y/C	C/G	Y/G	TD	10+ 20+	
TOTAL OFFENSE	3252 736	3600 825	37 Reggie Merriweather, TB	11-6 9-2	136 83	695 308	25 24	670 284	4.9 3.4	12.4 9.2	60.9 31.6	11	21 5	62 20
Total Plays Touchdowns	22	25	3 Duane Coleman, TB5 Yusef Kelly, RB	10-2	38	119	10	109	2.9	3.8	10.9	1	2 (
Yards Per Play	4.4	4.4	28 Kyle Browning, TB	11-1	14	109	4	105	7.5	1.3	9.5	1	1	54
Yards Per Game	295.6	327.3	6 Charlie Whitehurst, QB	11-11	81	259	216	43	0.5	7.4	3.9	1	9 0	26
RUSHING YARDS	1183	1492	2 Chansi Stuckey, WR	9-9	10	48	35	13	1.3	1.1	1.4	0	3 (14
Attempts	381	466	1 Airese Currie, WR	11-11	6	17	9	8	1.3	0.5	0.7	0	0 (9
Touchdowns	15	15	7 Jad Dean, PK	11-8	1	6	0	6	6.0	0.1	0.5	0	0 (6
Yards Per Rush	3.1	3.2	9 Justin Miller, CB	11-11	2	3	1	2	1.0	0.2	0.2	0	0 (3
Yards Per Game	107.5 2069	135.6 2108	14 Will Proctor, QB	3-0	1	0	1		-1.0	0.3	-0.3	0	0 (-1
PASSING YARDS Attempts	355	359	TEAM CLEMSON	11-11 11-11	9 381	0 1564	56 381	-56 1183	-6.2 3.1	0.8 34.6	-5.1 107.5	0	0 (43 1(-1
Completions	178	183	Opponents	11-11	466	1934	442	1492	3.2	42.4	135.6	15	55 11	
Had Intercepted	17	11	opponents		100	1004	112	1102	0.2	12.1	100.0	10		00
Touchdowns	7	10	# PASSING	GP-S	Cm	-Att-I	Yards	TD LG	20+	Cm%	Y/A	Y/C	Y/G	Eff
Completion Percentage	50.1	51.0	6 Charlie Whitehurst, QB	11-11	177-34	49-17	2067	7 56	28	50.7	5.92	11.7	187.9	97.3
Yards Per Attempt	5.83	5.87	9 Justin Miller, CB	11-11		1-1-0	2	0 2	0	100.0	2.00	2.0	0.2	116.8
Yards Per Completion	11.6	11.5	14 Will Proctor, QB	3-0		0-3-0	0	0	0	0.0	0.00		0.0	0.0
Efficiency	96.0	103.4	2 Chansi Stuckey, WR	9-9		0-2-0	0	0	0	0.0	0.00		0.0	0.0
Yards Per Game	188.1 2716	191.6 3026	CLEMSON	11-11	178-3		2069	7 56		50.1	5.83	11.6	188.1	96.0
PUNTING YARDS Number of Punts	69	78	Opponents	11-10	183-3	59-11	2108	10 85	23	51.0	5.87	11.5	191.6	103.4
Average Punt	39.4	38.8	# DECENTING	00		Pee	Varda	V/Doo	Poo		VIC	TD	20.	10
Had Blocked	1	4	# RECEIVING 1 Airese Currie, WR		-11	61	Yards 868	Y/Rec 14.2		5.5	Y/G 78.9	TD 2	20+ 14	LG 47
Net Punting	35.3	33.8	2 Chansi Stuckey, WR		-11 9-9	25	280	14.2		5.5 2.8	31.1	2	14	23
PUNT RETURN YARDS	388	281	88 Kelvin Grant, WR		9-9 0-5	23	274	11.2		2.3	27.4	0	2	23
Number of Returns	33	36	18 Curtis Baham, WR		0-6	16	188	11.8		1.6	18.8	2	3	24
Touchdowns	2	0	3 Duane Coleman, TB		9-2	15	125	8.3		1.7	13.9	1	2	23
Average Return	11.8	7.8	87 Ben Hall, TE	11	1-9	9	142	15.8	(0.8	12.9	1	2	56
INTERCEPTION RETURN YARDS	139	176	82 Michael Collins, WR	1	1-1	8	86	10.8	(0.7	7.8	0	0	17
Number of Interceptions Touchdowns	11	17	37 Reggie Merriweather, TB	11	1-6	7	26	3.7	(0.6	2.4	0	0	15
Return Yards Per Interception	12.6	10.4	28 Kyle Browning, TB		1-1	5	15	3.0		0.5	1.4	1	0	11
FUMBLE RETURN YARDS	0	3	26 La'Donte Harris, WR		1-0	3	21	7.0		0.3	1.9	0	0	12
Number of Returns	0	1	5 Yusef Kelly, RB		0-2	2	28	14.0		0.2	2.8	0	1	20
Touchdowns	0	0	36 Cliff Harrell, FB		0-1	2	8	4.0 6.0		0.2 0.1	0.8 0.5	0	0	6
Average Return		3.0	35 Steven Jackson, FB6 Charlie Whitehurst, QB		1-1 -11	1	0	2.0		0.1	0.5	0	0	0
TOTAL RETURN YARDS	527	460	CLEMSON		-11	178	2069	11.6		6.2	188.1	7	28	56
MISCELLANEOUS RETURN YARDS	0	0	Opponents		-11	183	2108	11.5		6.6	191.6	10	23	85
Number of Returns	0	0	opponente											
Touchdowns	0	0	# TOTAL OFFENSE	G	P-S	PL	Rush	n Pa	ass	Tot	t Y	//PL	TDR	Y/G
Average Return KICKOFF RETURN YARDS	920	409	6 Charlie Whitehurst, QB	1	1-11	430	43	3 20	067	2110)	4.9	8	191.8
Number of Returns	34	21	37 Reggie Merriweather, TB		11-6	136	670			670)	4.9	11	60.9
Touchdowns	2	0	3 Duane Coleman, TB		9-2	83	284			284		3.4	1	31.6
Average Return	27.1	19.5	5 Yusef Kelly, RB		10-2	38	109			109		2.9	1	10.9
FIRST DOWNS	184	209	28 Kyle Browning, TB		11-1	14	105			105		7.5	1	9.5
By Rushing	69	100	2 Chansi Stuckey, WR 1 Airese Currie, WR	4	9-9 1-11	12	13	2	0	13		1.1	0	1.4
By Passing	91	97	7 Jad Dean, PK		11-8	1	E	5		6		6.0	0	0.5
By Penalty	24	12	9 Justin Miller, CB		1-11	3	2	2	2	4		1.3	0	0.4
Per Game PENALTIES (#-Yards)	16.7 59-510	19.0 80-653	14 Will Proctor, QB		3-0	4	-1		0	-1		-0.3	0	-0.3
Penalties Per Game	5.4	7.3	TEAM	1	1-11	9	-56	5		-56	i	-6.2	0	-5.1
Penalty Yards Per Game	46.4	59.4	CLEMSON	1	1-11	736	1183		069	3252		4.4	22	295.6
FUMBLES (#-Lost)	21-7	18-5	Opponents	1	1-11	825	1492	2 2	108	3600		4.4	25	327.3
TURNOVERS	24	16		0.0	~		Death	Dee		V		Tet	TD	NIC
Points Off Turnovers	26	51	# ALL-PURPOSE 1 Airese Currie, WR	GP- 11-1		PL 75	Rush 8	868	PR		OR 212	Tot 1088	TD 2	Y/G 98.9
AVERAGE STARTING FIELD POSITION	C32	O30	9 Justin Miller, CB	11-		48	2		339		61	1002	3	91.1
SACKS BY (#-Yards)	42-303	25-192	37 Reggie Merriweather, TB		-6	143	670	26				696	11	63.3
THIRD-DOWN CONVERSIONS Percentage	52-164 31.7	71-188 37.8	3 Duane Coleman, TB		1-2	98	284	125				409	2	45.4
FOURTH-DOWN CONVERSIONS	4-11	7-16	2 Chansi Stuckey, WR	9	9-9	40	13	280	30		17	340	0	37.8
Percentage	36.4	43.8	88 Kelvin Grant, WR	10)-5	23		274				274	0	27.4
TIME OF POSSESSION	305:58	354:02	18 Curtis Baham, WR)-6	16		188				188	2	18.8
Per Game	27:49	32:11	87 Ben Hall, TE		-9	10	100	142			-4	138	1	12.5
			5 Yusef Kelly, RB	10 11)-2	40 19	109 105	28 15				137 120	0	13.7
		0.00	28 Kyle Browning, TB 82 Michael Collins, WR	11		8	105	86				86	0	7.8
Team Scoring	011	Opp.	the second		11	82	43	2				45	1	4.1
	CU 236		6 Charlie Whitehurst OB						5		30	35	0	3.2
TOTAL POINTS	236	229	6 Charlie Whitehurst, QB 12 C.J. Gaddis, CB		-0	4			•				100 M	1.9
				11	-0 -0	4 3		21				21	0	
TOTAL POINTS Points Per Game	236 21.5	229 20.8	12 C.J. Gaddis, CB	11	-0	4 3 2		21				21 14	0 0	
TOTAL POINTS Points Per Game TOUCHDOWNS By Rushing By Passing	236 21.5 27	229 20.8 26	 12 C.J. Gaddis, CB 26 La'Donte Harris, WR 93 Gaines Adams, DE 36 Cliff Harrell, FB 	11 11 11 10	-0 -1)-1	4 3 2 2		21				21 14 8	0 0 0	0.8
TOTAL POINTS Points Per Game TOUCHDOWNS By Rushing By Passing By Return	236 21.5 27 15 7 5	229 20.8 26 15 10 1	 12 C.J. Gaddis, CB 26 La'Donte Harris, WR 93 Gaines Adams, DE 36 Cliff Harrell, FB 7 Jad Dean, PK 	11 11 11 10 11	-0 -1)-1 -8	4 3 2 2 1	 6	21 8 	 14 			21 14 8 6	0 0 0 0	0.8 0.5
TOTAL POINTS Points Per Game TOUCHDOWNS By Rushing By Passing By Return By Recovery	236 21.5 27 15 7 5 0	229 20.8 26 15 10 1 0	 12 C.J. Gaddis, CB 26 La'Donte Harris, WR 93 Gaines Adams, DE 36 Cliff Harrell, FB 7 Jad Dean, PK 35 Steven Jackson, FB 	11 11 11 10 11 11	-0 -1 -1 -8 -1	4 3 2 1 1	6	21 8 6	 14 			21 14 8	0 0 0 0 0	0.8 0.5 0.5
TOTAL POINTS Points Per Game TOUCHDOWNS By Rushing By Passing By Return By Recovery FIELD GOALS	236 21.5 27 15 7 5 0 15-20	229 20.8 26 15 10 1 0 16-18	 12 C.J. Gaddis, CB 26 La'Donte Harris, WR 93 Gaines Adams, DE 36 Cliff Harrell, FB 7 Jad Dean, PK 35 Steven Jackson, FB 81 Bobby Williamson, DE 	11 11 11 10 11 11 11	-0 -1 -1 -8 -1	4 3 2 1 1 1	6	21 8 	 14 			21 14 8 6 4	1	0.8 0.5 0.5
TOTAL POINTS Points Per Game TOUCHDOWNS By Rushing By Passing By Return By Recovery FIELD GOALS PAT (Kicks)	236 21.5 27 15 7 5 0 15-20 23-25	229 20.8 26 15 10 1 0 16-18 25-25	 12 C.J. Gaddis, CB 26 La'Donte Harris, WR 93 Gaines Adams, DE 36 Cliff Harrell, FB 7 Jad Dean, PK 35 Steven Jackson, FB 81 Bobby Williamson, DE 14 Will Proctor, QB 	11 11 10 11 11 11 3	-0 -1 -8 -1 -0 3-0	4 3 2 1 1 1 9	 6 -1	21 8 	 14 0			21 14 8 6	0 0 0 0 1 0 0	0.8 0.5 0.5 0.4
TOTAL POINTS Points Per Game DUCHDOWNS By Rushing By Passing By Return By Recovery FIELD GOALS PAT (Kicks) PAT (Runs)	236 21.5 27 15 7 5 0 15-20	229 20.8 26 15 10 1 0 16-18	 12 C.J. Gaddis, CB 26 La'Donte Harris, WR 93 Gaines Adams, DE 36 Cliff Harrell, FB 7 Jad Dean, PK 35 Steven Jackson, FB 81 Bobby Williamson, DE 14 Will Proctor, QB TEAM 	11 11 11 10 11 11 11	-0 -1 -8 -1 -0 3-0	4 3 2 1 1 1 1 9 626	6	21 8 6 	 14 0			21 14 8 6 4 -1	1	0.8 0.5 0.5 0.4 -0.3 -5.1
TOTAL POINTS Points Per Game TOUCHDOWNS By Rushing By Passing By Return By Recovery FIELD GOALS PAT (Kicks)	236 21.5 27 15 7 5 0 15-20 23-25 0-1	229 20.8 26 15 10 1 0 16-18 25-25 0-0	 12 C.J. Gaddis, CB 26 La'Donte Harris, WR 93 Gaines Adams, DE 36 Cliff Harrell, FB 7 Jad Dean, PK 35 Steven Jackson, FB 81 Bobby Williamson, DE 14 Will Proctor, QB 	11 11 10 11 11 11 3 11-	-0 -1 -1 -8 -1 -0 3-0 -11 -1	17. C	 6 -1 -56	21 8 6 	 14 0 	9		21 14 8 6 4 -1 -56	1 0 0	0.8 0.5 0.4 -0.3 -5.1 414.5
<section-header><text><text></text></text></section-header>	236 21.5 27 15 7 5 0 15-20 23-25 0-1 1-1 2	229 20.8 26 15 10 1 0 16-18 25-25 0-0 0-0	 12 C.J. Gaddis, CB 26 La'Donte Harris, WR 93 Gaines Adams, DE 36 Cliff Harrell, FB 7 Jad Dean, PK 35 Steven Jackson, FB 81 Bobby Williamson, DE 14 Will Proctor, QB TEAM CLEMSON 	11 11 11 10 11 11 3 11- 11 -	-0 -1 -1 -8 -1 -0 3-0 -11 -1	626	 6 -1 -56 1183	21 8 6 2069	 14 0 388	9	 4 20	21 14 8 6 4 -1 -56 4560	1 0 0 26	1.3 0.8 0.5 0.5 0.4 -0.3 -5.1 414.5 390.0
TOTAL POINTSPoints Per Game DOCHDOWNS By RushingBy PassingBy ReturnBy RecoveryFELD GOALSPAT (Kicks)PAT (Passes)SAFETIES	236 21.5 27 15 7 5 0 15-20 23-25 0-1 1-1 2 2 ers	229 20.8 26 15 10 1 1 0 16-18 25-25 0-0 0-0 0-0 0	 12 C.J. Gaddis, CB 26 La'Donte Harris, WR 93 Gaines Adams, DE 36 Cliff Harrell, FB 7 Jad Dean, PK 35 Steven Jackson, FB 81 Bobby Williamson, DE 14 Will Proctor, QB TEAM CLEMSON 	11 11 11 10 11 11 3 11- 11 -	-0 -1 -1 -8 -1 -0 3-0 -11 -1	626	 6 -1 -56 1183	21 8 6 2069	 14 0 388	9	 4 20	21 14 8 6 4 -1 -56 4560	1 0 0 26	0.8 0.5 0.5 0.4 -0.3 -5.1 414.5
TOTAL POINTSPoints Per GameTOUCHDOWNSBy RushingBy PassingBy ReturnBy RecoveryFIELD GOALSPAT (Kicks)PAT (Runs)PAT (Passes)SAFETIESScoring By Quart1st2nd2nd	236 21.5 27 15 7 5 0 15-20 23-25 0-1 1-1 2 ers 4th	229 20.8 26 15 10 1 1 0 16-18 25-25 0-0 0-0 0-0 0 0 0 0 0 0 0 0 0 0 0 0 0	 12 C.J. Gaddis, CB 26 La'Donte Harris, WR 93 Gaines Adams, DE 36 Cliff Harrell, FB 7 Jad Dean, PK 35 Steven Jackson, FB 81 Bobby Williamson, DE 14 Will Proctor, QB TEAM CLEMSON 	11 11 11 10 11 11 3 11- 11 -	-0 -1 -1 -8 -1 -0 3-0 -11 -1	626	 6 -1 -56 1183	21 8 6 2069	 14 0 388	9	 4 20	21 14 8 6 4 -1 -56 4560	1 0 0 26	0.8 0.5 0.5 0.4 -0.3 -5.1 414.5
TOTAL POINTSPoints Per GameTOUCHDOWNSBy RushingBy PassingBy ReturnBy RecoveryFIELD GOALSPAT (Kicks)PAT (Passes)SAFETIESScoring By Quart	236 21.5 27 15 7 5 0 15-20 23-25 0-1 1-1 2 ers 4th 63	229 20.8 26 15 10 1 1 0 16-18 25-25 0-0 0-0 0-0 0	 12 C.J. Gaddis, CB 26 La'Donte Harris, WR 93 Gaines Adams, DE 36 Cliff Harrell, FB 7 Jad Dean, PK 35 Steven Jackson, FB 81 Bobby Williamson, DE 14 Will Proctor, QB TEAM CLEMSON 	11 11 11 10 11 11 3 11- 11 -	-0 -1 -1 -8 -1 -0 3-0 -11 -1	626	 6 -1 -56 1183	21 8 6 2069	 14 0 388	9	 4 20	21 14 8 6 4 -1 -56 4560	1 0 0 26	0.8 0.5 0.5 0.4 -0.3 -5.1 414.5

0

E.

118



Clemson Stats

		Defe	ensive	Stats							Special T	eams a	& Miscella	neous Sta	ts		
# Player	GP-S	*PL	Hit	Ast	Tot	TFL	Sacks	PBU	QP	^ST	# PUNTING P	Yards		100	0+ T	в нв	Net
43 Leroy Hill, LB	11-11	677	74	32	106	19-88	8-66	1	7	0.	30 Cole Chason, P 66	2656	and the second s	52 18	5	4 1	36.2
29 Travis Pugh, FS	11-11	804	58	31	89	2-4	0.00	6	4		39 Chris Wiksell, P 1	35		35 1	~	0 0	35.0
40 Anthony Waters, LB	11-11	578	46	24	70	9-40	2-21	1	3	2	6 Charlie Whitehurst, QB 1	25		25 1		0 0	25.0
24 Jamaal Fudge, ROV	11-11	753	52	14	66	2-10	2-10	10	1	-	TEAM 1	0	0.0	0 0	0	0	10.0
20 Tramaine Billie, WHIP	11-6	410	44	18	62	9-37	2-17	10	5	9	CLEMSON 69	2716		52 20	5	4 1	35.3
9 Justin Miller, CB	11-11	718	46	8	54	0.07	2 17	9	2	0	Opponents 78	3026	38.8	67 17	13	7 4	
32 Nick Watkins, LB	11-0	260	40	13	53	7-8		0	2	10							
8 Tye Hill, CB	11-11	784	38	14	52	2-12	1-9	21	-	10	# FIELD GOALS FG-FGA	Pct	11-29 3	30-39 40-49	5	0+ L	G HB
86 Charles Bennett, DE	11-10	452	30	18	48	14-70	5-48	2	11	2	7 Jad Dean, PK 12-15	80.0) 6-6	2-2 4-6	6 0)-1 4	0 84
76 Eric Coleman, DT	11-11	513	26	20	46	8-34	5-27	4	5	2	48 Stephen Furr, PK 3-5	60.0) 1-1	1-3 1-1	C	-0 4	12 0
93 Gaines Adams, DE	11-1	346	22	13	35	8-26	5-20	4	5		CLEMSON 15-20	75.0) 7-7	3-5 5-7	0)-1 4	0 81
92 Trey Tate, DT	11-11	496	22	12	34	3-17	2-15		3		Opponents 16-18	88.9	5-5	6-8 3-3	3 2	-2 5	53 0
99 Maurice Fountain, DE	11-11	508	20	14	34	5-22	1-6		8								
81 Bobby Williamson, DE	11-0	287	12	18	30	7-42	5-38		U	1	# KICKOFFS KO	- Corner	GL OB	Ret	Y/R	-	art -21
31 David Dunham, LB	11-0	162	20	8	28	2-5	0.00			5	7 Jad Dean, PK 50	25	4 2	21-409	19.5	22 Y. L	
7 Cory Groover, DT	11-0	241	18	9	27	6-9	1-2	2	4	0	CLEMSON 50	25	4 2				ine 36
38 Eric Sampson, WHIP	7-5	273	14	9	23	2-15	2-15	1	1		Opponents [^] 50	13	11 1	34-920	27.1	31 Y. L	ine 22
12 C.J. Gaddis, CB	11-0	186	13	8	21	2-5	210	1	2	3	# DUNT DETUDNO						
44 Donnell Clark, DT	11-0	294	12	5	17	1-1		1	2	0	# PUNT RETURNS	PR	Yards			TD	LG
23 Tavaghn Monts, FS	11-0	46	10	5	15	1-1		2	0	6	9 Justin Miller, CB2 Chansi Stuckey, WR	26	339			1	69
15 Sergio Gilliam, CB	11-0	83	10	4	14	1-1		1		5	93 Gaines Adams, DE	4	30			0	22
91 Chris McDuffie, DT	10-0	128	4	8	12	1-2			1	5	12 C.J. Gaddis, CB	2	14	7.(0	14
54 Geoff Rigsby, LS	11-0		9	1	10	1-5				10	81 Bobby Williamson, DE	0	5	5.0		1	Э
46 Lionel Richardson, WHIP		113	5	5	10	10				10	CLEMSON	33	388			2	69
5 Yusef Kelly, RB	10-2		5	4	9					8	Opponents	36	281	7.0		0	49
35 Steven Jackson, FB	11-1		6	3	9					g	opponente	00	201		·	•	
42 Maurice Nelson, ROV	11-0	47	2	4	6					9	# KICKOFF RETURNS	KOR	Yards	Avg	1	TD	LG
52 Vontrell Jamison, DE	3-0	62	3	2	5	1-9	1-9				9 Justin Miller, CB	20	661	33.		2	97
28 Kyle Browning, TB	11-1		3	1	4	1.0	1.5			А	1 Airese Currie, WR	8	212			0	49
2 Chansi Stuckey, WR	9-9		2	1	3					7	12 C.J. Gaddis, CB	3	30			0	16
55 Nigel Vaughn, LB	9-0	0	1	2	3					3	2 Chansi Stuckey, WR	1	17	17.()	0	17
7 Jad Dean, PK	11-8		2	1	3					3	81 Bobby Williamson, DE	1	4	4.()	0	4
88 Kelvin Grant, WR	10-5		2	0	2					0	87 Ben Hall, TE	1	-4	-4.()	0	-4
18 Curtis Baham, WR	10-6		1	1	2						CLEMSON	34	920	27.	1	2	97
30 Cole Chason, P	11-10		1	1	2					2	Opponents	21	409	19.	5	0	43
6 Charlie Whitehurst, QB	11-11		1	1	2					-							
59 Nic Riddle, LS	1-0		1	0	1					1	# FUMBLE RETURNS	FR	Yards	Ave)	TD	LG
98 Kwam Williams, DE	3-0	12	1	0	1						CLEMSON	0	0			0	
49 Roosevelt Nelson, LB	10-0	10	1	0	1						Opponents	1	3	3.0)	0	3
36 Cliff Harrell, FB	10-1		0	1	1					1					50		D1 /0
1 Airese Currie, WR	11-11		1	0	1						# SCORING GP-		R-P-*Re #	#2Pt SPAT	FG-		
87 Ben Hall, TE	11-9		1	0	1						37 Reggie Merriweather, TB 11-		11-0-0	17.10	10.1	66 5 53	
72 Roman Fry, OG	11-1		0	1	1						7 Jad Dean, PK 11- 9 Justin Miller, CB 11-1		0-0-0 0-0-3	17-18	12-1	5 53 18	
53 Tommy Sharpe, C	11-11		0	1	1						48 Stephen Furr, PK 3-		0-0-3	6-7	3-	- 1 m	
95 Brandon Cannon, DE	4-0	15	0	0	0						3 Duane Coleman, TB 9-	1997 - 1997 - 1997 - 1997 - 1997 - 1997 - 1997 - 1997 - 1997 - 1997 - 1997 - 1997 - 1997 - 1997 - 1997 - 1997 -	1-1-0	0-7	0	12	
Totals	11-11		679	335	1014	112-462	42-303	66	67	84	18 Curtis Baham, WR 10-		0-2-0			12	North N
								a second	ens.		28 Kyle Browning, TB 11-		1-1-0			12	
# INTERCEPTIONS		Int	Yard	ds	A	vg	TD			LG	1 Airese Currie, WR 11-1		0-2-0			12	
24 Jamaal Fudge, ROV		3		55		3.3	0			30	5 Yusef Kelly, RB 10-		1-0-0			6	0.6
9 Justin Miller, CB		3		14		1.7	0			14	76 Eric Coleman, DT 11-1		0-0-1			6	0.5
86 Charles Bennett, DE		2		43	21	.5	0			39	87 Ben Hall, TE 11-	9 1	0-1-0			6	0.5
76 Eric Coleman, DT		1		20		0.0	1			20	6 Charlie Whitehurst, QB 11-1	1 1	1-0-0			6	0.5
7 Cory Groover, DT		1		7		7.0	0			7	81 Bobby Williamson, DE 11-	0 1	0-0-1			6	0.5
20 Tramaine Billie, WHIP		1		0	0	0.0	0			0	TEAM 11-1	1 0	0-0-0	2		4	0.4
CLEMSON		11	1:	39	12	2.6	1			39	88 Kelvin Grant, WR 10-	5 0	0-0-0	1		2	0.2
Opponents		17	1	76	10).4	1			41	CLEMSON 11-1		15-7-5	3 23-25	15-2		
											Opponents 11-1	1 26	15-10-1	0 25-25	16-1	8 229	20.8
Caused Fumbles (7): C. Ben	nett 3, B	aham 1, E	Billie 1, D	unham	1, Wate	rs 1						-		TO			Time
Recovered Fumbles (5): Pug	gh 2, Fou	intain 1, S	Jackso	on 1, Mi	ller 1						RED-ZONE Pos.	TD 17	FG	TO MI	G D	owns	Time
Takeaways (16): Miller 4, Fud	lge 3, C.	Bennett 2	, Pugh 2	2, Billie	1, E. Col	eman 1, F	ountain 1	1, Gro	over	1, S.	CLEMSON 27	17 17	8 5	1	1	0	0
Jackson 1											Opponents 29	17	5	4		2	0

Blocked Kicks (4): Adams 2, Gaddis 1, Stuckey 1

* - defensive plays only; also does not necessarily denote plays, but rather snaps; ^ - special teams tackles; Note: Special teams tackles and tackles after turnovers are included in tackle totals.

FIRST & GOAL	Pos.	TD	FG	то	MFG	Downs	Time
CLEMSON	13	9	4	0	0	0	0
Opponents	18	12	4	0	0	2	0

^ - attempted two on-side kicks, which do not count as a kickoff; \$ - kicking PATs only; * returns and recoveries; # - PATs and safeties

						Sco	oreboard			
Date 9-4	Site H	W-L W	Score ^37-30	Opponent (AP,USA) * Wake Forest	Attendance 78,624	CU AP,USA	Leading Rusher	Leading Passer	Leading Receiver(s) Currie (9-152)	Leading Tackler(s) L. Hill, Miller (9)
9-11	н	ï	24-28	* Georgia Tech	81,427	15,16 20,18	Y. Kelly (19-57) Merriweather (8-90)	Whitehurst (20-41-288) Whitehurst (20-42-275)	Currie, Grant (6-80)	L. Hill (14)
9-18	A	L	6-27	Texas A&M	71,565	NR,25	Merriweather (8-53)	Whitehurst (20-42-273)	Grant (7-63)	Pugh (10)
9-25	А	L	22-41	* Florida State (8,11)	83,538		D. Coleman (5-29)	Whitehurst (10-24-88)	Currie (3-29)	L. Hill (13)
10-7	A	L	10-30	* Virginia (10,9)	61,833		D. Coleman (9-26)	Whitehurst (16-28-166)	Currie (7-61)	L. Hill, Pugh (10)
10-16	н	W	35-6	Utah State	76,514		Merriweather (18-84)	Whitehurst (15-23-179)	Collins (6-64)	Fountain, Watkins (6)
10-23	н	W	10-7	* Maryland	76,603		Merriweather (17-60)	Whitehurst (14-31-170)	Currie (5-89)	L. Hill (11)
10-30	н	W	26-20	* N.C. State	77,399		Merriweather (14-49)	Whitehurst (14-33-183)	Currie (7-108)	Billie, L. Hill, Pugh (10)
11-6	А	W	º24-17	* Miami (FL) (11,10)	55,225		Merriweather (20-114)	Whitehurst (21-37-258)	Currie (7-128)	L. Hill (11)
11-13	А	L	13-16	* Duke	24,714		Merriweather (18-76)	Whitehurst (12-26-117)	Currie (6-75)	L. Hill, Pugh (10)
11-20	н	W	29-7	South Carolina	82,372	N	Aerriweather (28-125)	Whitehurst (15-28-151)	Stuckey (7-74)	Billie (9)

* - ACC game; ^o - single overtime game; ^ - double overtime game; Note: **Bold** denotes a Clemson home game; rankings are prior to the particular game; official home attendance - 472,939 (78,823 per game), official total (home, away, and neutral) attendance - 769,814 (69,983 per game).



Team Game-By-Game Stats

Category Total Offense	^WFU 371 410	GAT 461 363	TAM 250 502	FSU 173 370	UVA 211 464	USU 379 139	UMD 206 194	NCS 267 381	⁰MIA 371 346	DUK 250 234	USC 313 197	Totals 3252 3600
Plays	76	74	63	52	49	72	71	68	73	62	76	736
	79	84	79	85	80	61	68	80	84	70	55	825
Yards Per Play	4.9	6.2	4.0	3.3	4.3	5.3	2.9	3.9	5.1	4.0	4.1	4.4
	5.2	4.3	6.4	4.4	5.8	2.3	2.9	4.8	4.1	3.3	3.6	4.4
Rushing Yards	83	186	58	85	45	200	36	82	113	133	162	1183
	254	112	324	186	239	-20	83	126	101	21	66	1492
Rush Attempts	35	31	27	26	21	48	40	34	36	35	48	381
	54	48	53	51	54	30	37	35	38	38	28	466
Passing Yards	288	275	192	88	166	179	170	185	258	117	151	2069
	156	251	178	184	225	159	111	255	245	213	131	2108
Pass Completions	20	20	20	10	16	15	14	15	21	12	15	178
	10	20	14	20	14	16	14	24	22	20	9	183
Pass Attempts	41	43	36	26	28	24	31	34	37	27	28	355
	25	36	26	34	26	31	31	45	46	32	27	359
Had Intercepted	2	2	3	3	1	2	0	0	1	2	1	17
	0	1	0	0	0	1	2	5	0	1	1	11
Completion %	48.8	46.5	55.6	38.5	57.1	62.5	45.2	44.1	56.8	44.4	53.6	50.1
	40.0	55.6	53.8	58.8	53.8	51.6	45.2	53.3	47.8	62.5	33.3	51.0
Passing Efficiency	114.1	98.6	92.9	56.5	111.6	108.5	91.2	99.5	109.9	66.0	91.7	96.0
	105.6	145.2	111.4	114.0	139.2	88.2	62.3	86.0	92.6	122.5	78.9	103.4
First Downs	23	19	18	12	9	20	16	17	18	13	19	184
	20	24	27	21	24	13	13	24	21	14	8	209
Total Touchdowns	4	3	1	3	1	5	1	2	3	1	3	27
	3	4	3	5	3	1	1	2	2	1	1	26
Rushing Touchdowns	1	2	0	0	0	4	1	0	3	1	3	15
	2	0	3	3	2	1	1	1	2	0	0	15
Passing Touchdowns	2	1	1	1	1	0	0	1	0	0	0	7
	1	4	0	1	1	0	0	1	0	1	1	10
Field Goals	2-3	1-2	0-0	0-0	1-1	0-0	1-1	4-4	1-4	2-2	3-3	15-20
	3-3	0-0	2-2	2-2	3-3	0-0	0-1	2-2	1-2	3-3	0-0	16-18
Punting	5-40.6	7-38.9	7-43.1	7-39.6	6-41.0	5-31.2	9-40.0	5-37.0	8-39.0	6-40.3	4-40.3	69-39.4
	5-36.8	10-42.0	6-35.7	7-32.4	1-37.0	11-40.9	7-40.6	3-44.7	10-45.6	9-34.7	9-34.2	78-38.8
Time of Possession	30:09	26:37	25:14	21:27	23:39	31:44	29:01	29:00	29:15	23:29	36:23	27:49
	29:51	33:23	34:46	38:33	36:21	28:16	30:59	31:00	30:45	36:31	23:37	32:11
Third-Down	6-16	4-15	2-11	3-12	5-14	6-15	3-16	8-17	6-19	1-12	8-17	52-164
Conversions	8-18	5-17	5-13	9-20	14-20	2-13	7-18	7-15	5-19	5-19	4-16	71-188
Average Starting Field	27	30	29	27	24	38	35	34	31	25	47	32
Position*	30	33	27	37	30	24	28	28	28	43	18	30
Turnovers	3	2	4	5	1	2	0	1	1	4	1	24
	1	1	0	0	1	1	2	6	1	1	2	16
Points Off Turnovers	0	0	0	0	0	0	0	16	0	0	10	26
	0	0	14	14	7	0	0	3	0	6	7	51
Penalties	5-30	10-93	5-39	3-19	5-24	8-81	4-55	8-73	5-35	4-41	2-20	59-510
	13-125	5-60	10-80	7-61	5-45	9-67	6-47	10-62	7-46	3-25	5-35	80-653
Punt Returns	3-75	4-4	2-5	1-5	1-22	5-100	4-51	3-37	5-63	2-5	3-21	33-388
	4-19	4-43	2-58	5-70	2-15	2-1	8-59	2-2	4-17	2-2	1-(-5)	36-281
Kickoff Returns	5-101	3-96	5-151	7-286	4-94	0-0	1-27	2-43	4-102	3-20	0-0	34-920
	4-93	2-46	0-0	1-20	3-79	1-17	1-15	1-21	2-17	3-61	3-40	21-409
Interceptions	0-0	1-0	0-0	0-0	0-0	1-30	2-14	5-84	0-0	1-4	1-7	11-139
	2-47	2-4	3-7	3-45	1-0	2-53	0-0	0-0	1-0	2-17	1-3	17-176
Sacks	4-26	6-56	1-2	4-22	1-12	11-84	3-15	2-8	4-41	5-26	1-11	42-303
	1-9	1-13	5-42	4-27	0-0	1-1	5-37	2-21	2-15	2-9	2-18	25-192

* - in teams' own territory; ^o - single overtime game; ^ - double overtime game; Note: Clemson totals on top, opponent totals on bottom; bold denotes a Clemson home game.



8

Superlatives

Category Total Offense Plays

Yards Per Play Rushing Yards Rush Attempts

Rushing Touchdowns

Yards Per Rush Longest Rush Passing Yards Pass Completions Pass Attempts Completion % (min. 10 comp.) Pass Efficiency (min. 10 comp.) Passing Touchdowns Longest Pass First Downs Total Touchdowns Points Field Goals


Punting Average (min. 3 punts) Time of Possession

	Clemson Team High
161	vs. Georgia Tech, 9/11
76	vs. Wake Forest^, 9/4
76	vs. South Carolina, 11/20
6.2	vs. Georgia Tech, 9/11
200	vs. Utah State, 10/16
48	vs. Utah State, 10/16
48	vs. South Carolina, 11/20
4	vs. Utah State, 10/16
6.0	vs. Georgia Tech, 9/11
62	vs. Georgia Tech, 9/11
288	vs. Wake Forest^, 9/4
21	vs. Miamiº, 11/6
43	vs. Georgia Tech, 9/11
2.5	vs. Utah State, 10/16
1 1	Wake Forest 0/4


- 114.1 vs. Wake Forest^, 9/4
 - 2 vs. Wake Forest^, 9/4
 - 56 vs. Virginia, 10/723 vs. Wake Forest[^], 9/4
 - 5 vs. Utah State, 10/16
 - 37 vs. Wake Forest[^], 9/4
 4 vs. N.C. State, 10/30
- 43.1 vs. Texas A&M, 9/18 36:23 vs. South Carolina, 11/20

Opponent Team High502by Texas A&M, 9/1885by Florida State, 9/25

6.4 by Texas A&M, 9/18 by Texas A&M, 9/18 324 54 by Wake Forest^, 9/4 by Virginia, 10/7 54 by Texas A&M, 9/18 3 by Florida State, 9/25 by Texas A&M, 9/18 6.1 50 by Wake Forest^, 9/4 255 by N.C. State, 10/30 24 by N.C. State, 10/30 46 by Miami^o, 11/6 62.5 by Duke, 11/13 145.2 by Georgia Tech, 9/11 4 by Georgia Tech, 9/11 85 by Wake Forest^, 9/4 by Texas A&M, 9/18 27 5 by Florida State, 9/25 41 by Florida State, 9/25 3 by Wake Forest^, 9/4 by Virginia, 10/7 3 by Duke, 11/13 45.6 by Miamiº, 11/6 38:33 by Florida State, 9/25



Airese Currie had 152 receiving yards in the 37-30 double-overtime win against Wake Forest.



Penalties Penalty Yards Turnovers Third-Down Conversions

Third-Down Conversion %

Average Starting Field Position* Punt Return Yards Kickoff Return Yards Interception Return Yards Interceptions By Defense

Fumble Return Yards Sacks By Defense

-		140				
\sim	-	4.	-	-	-	-
	2	н	64		0	r
-	5 -4	200	-		~	

Total Offense Rushing Yards Rush Attempts Rushing Touchdowns

Longest Rush Passing Yards Pass Completions Pass Attempts Completion % (min. 10 comp.) Pass Efficiency (min. 10 comp.) Passing Touchdowns Receptions

10	vs. Georgia Tech, 9/11
93	vs. Georgia Tech, 9/11
5	vs. Florida State, 9/25
8	vs. N.C. State, 10/30
8	vs. South Carolina, 11/20
47.1	vs. N.C. State, 10/30
47.1	vs. South Carolina, 11/20
47	vs. South Carolina, 11/20
100	vs. Utah State, 10/16
286	vs. Florida State, 9/25
84	vs. N.C. State, 10/30
5	vs. N.C. State, 10/30

1 vs. Utah State, 10/16

	Clemson Individual Best
303	by Charlie Whitehurst vs. Wake Forest^, 9/4
125	by Reggie Merriweather vs. South Carolina, 11/20
28	by Reggie Merriweather vs. South Carolina, 11/20
3	by Reggie Merriweather vs. Miamiº, 11/6
3	by Reggie Merriweather vs. South Carolina, 11/20

by Reggie Merriweather vs. Georgia Tech, 9/11
by Charlie Whitehurst vs. Wake Forest^, 9/4
by Charlie Whitehurst vs. Miami^o, 11/6
by Charlie Whitehurst vs. Georgia Tech, 9/11
by Charlie Whitehurst vs. Utah State, 10/16
by Charlie Whitehurst vs. Wake Forest^, 9/4
by Charlie Whitehurst vs. Wake Forest^, 9/4
by Charlie Whitehurst vs. Wake Forest^, 9/4

13	by Wake Forest^, 9/4
125	by Wake Forest^, 9/4
6	by N.C. State, 10/30
14	by Virginia, 10/7
70.0	by Virginia, 10/7
43	by Duke, 11/13

70 by Florida State, 9/25
93 by Wake Forest[^], 9/4
53 by Utah State, 10/16
3 by Texas A&M, 9/18
3 by Florida State, 9/25

- B by Duke, 11/13
- 5 by Texas A&M, 9/18
- 5 by Maryland, 10/23

Justin Miller had two interceptions in the 26–20 victory against N.C. State on October 30.

Opponent Individual Best

307	by Reggie McNeal (Texas A&M), 9/18
179	by Chris Barclay (Wake Forest^), 9/4
29	by Chris Barclay (Wake Forest^), 9/4
2	by Courtney Lewis (Texas A&M), 9/18
2	by Alvin Pearman (Virginia), 10/7
2	by Frank Gore (Miami ^o), 11/6
50	by Chris Barclay (Wake Forest^), 9/4
255	by Jay Davis (N.C. State), 10/30
24	by Jay Davis (N.C. State), 10/30
46	by Brock Berlin (Miami ^o), 11/6
65.4	by Wyatt Sexton (Florida State), 9/25
45.2	by Reggie Ball (Georgia Tech), 9/11
4	by Reggie Ball (Georgia Tech), 9/11
8	by Calvin Johnson (Georgia Tech), 9/11
8	by Levon Thomas (Georgia Tech), 9/11
8	by T.I. Williams (N.C. State), 10/30

8 by I.J. Williams (N.C. State), 10/30

Receiving Yards Receiving Touchdowns All-Purpose Yards Total Touchdowns

Points

Field Goals

Punting Average (min. 3 punts)
Punt Return Yards
Kickoff Return Yards
Interception Return Yards
Interceptions
Fumble Return Yards
Tackles
Sacks
Tackles For Loss

- by Airese Currie vs. Wake Forest[^], 9/4
 by many (5) vs. many (6), many times (7)
 by Justin Miller vs. Florida State, 9/25
 by Reggie Merriweather vs. Miami^o, 11/6
 by Reggie Merriweather vs. South Carolina, 11/20
 by Reggie Merriweather vs. Miami^o, 11/6
 by Reggie Merriweather vs. South Carolina, 11/20
 by Reggie Merriweather vs. South Carolina, 11/20
 by Alter vs. N.C. State, 10/30
- 45.0 by Cole Chason vs. Maryland, 10/23
 86 by Justin Miller vs. Utah State, 10/16
 282 by Justin Miller vs. Florida State, 9/25
 39 by Charles Bennett vs. N.C. State, 10/30
 2 by Justin Miller vs. N.C. State, 10/30
 - --
 - 14 by Leroy Hill vs. Georgia Tech, 9/11
 - 2 by many (5) vs. many (3)
 - 3 by Leroy Hill vs. many (2)
 - 3 by Anthony Waters vs. many (2)
 - 3 by Charles Bennett vs. Duke, 11/13

by Jason Anderson (Wake Forest^), 9/4
by Calvin Johnson (Georgia Tech), 9/11
by Chris Barclay (Wake Forest^), 9/4
by Calvin Johnson (Georgia Tech), 9/11
by Calvin Johnson (Georgia Tech), 9/11

- 3 by Matt Wisnosky (Wake Forest^), 9/4
- 3 by Connor Hughes (Virginia), 10/7
- 3 by Matt Brooks (Duke), 11/13
- 46.0 by Ryan Plackemeier (Wake Forest^), 9/4
- 58 by Erik Mayes (Texas A&M), 9/18
- 80 by Kevin Marion (Wake Forest^), 9/4
- 41 by Leroy Smith (Florida State), 9/25
- 1 by many (17)
- 3 by Daniel Charbonnet (Duke), 11/13

* - in teams' own territory; ² - single overtime game; ^ - double overtime game; Note: Bold denotes a Clemson home game.



Individual Offensive & Special Teams Game-By-Game Stats

RUSHING	#28 Browning	#3 D. Coleman	#1 Currie	#7 Dean	#5 Y. Kelly	#27 Morrissother	HO Churches	
and the second	Car-Yds-TD					#37 Merriweather		
Opponent		Car-Yds-TD	Car-Yds-TD		Car-Yds-TD	Car-Yds-TD	Car-Yds-TD	Car-Yds-TD
Wake Forest^	0-0-0	********	3-1-0	0-0-0	19-57-1	0-0-0	4-10-0	9-15-0
Georgia Tech	5-80-1			0-0-0	9-28-0	8-90-1	2-2-0	
Texas A&M	7-26-0	3-7-0		0-0-0				
Florida State						8-53-0	0-0-0	- (/ -
	1-(-2)-0	5-29-0		0-0-0	0-0-0	5-19-0	1-13-0	13-27-0
Virginia	0-0-0	9-26-0		0-0-0	7-15-0	0-0-0	1-(-2)-0	3-12-0
Utah State	1-1-0	21-82-1		0-0-0	2-7-0	18-84-2		6-26-1
Maryland	0-0-0	9-27-0	1-(-6)-0					
and the second			1-(-0)-0		0-0-0	17-60-1	1-(-15)-0	9-(-22)-0
N.C. State	0-0-0	10-35-0		0-0-0	0-0-0	14-49-0		8-(-4)-0
Miami (FL) ^o	0-0-0	6-0-0	1-4-0	1-6-0	1-2-0	20-114-3	0-0-0	6-(-12)-0
Duke	0-0-0	7-35-0	1-9-0	0-0-0	0-0-0	18-76-1	1-5-0	
South Carolina	0-0-0	13-43-0	0-0-0					
oouur ouronnu	000	10 40 0	0-0-0	0-0-0	0-0-0	28-125-3	0-0-0	6-(-4)-0
Totals	14-105-1	83-284-1	6-8-0	1-6-0	38-109-1	136-670-11	10-13-0	81-43-1
and the second sec								
PASSING		#9 Miller		#14 Proctor		#2 Stuckov		
Opponent	Cm.	Att-Yds-Int-TD	C.			#2 Stuckey		#6 Whitehurst
	UIII-		CI	m-Att-Yds-Int-TD	Ci	m-Att-Yds-Int-TD		Cm-Att-Yds-Int-TD
Wake Forest^		0-0-0-0-0				0-0-0-0		20-41-288-2-2
Georgia Tech		0-0-0-0-0		0-0-0-0-0		0-1-0-0-0		20-42-275-2-1
Texas A&M		0-0-0-0-0				0-0-0-0		
Florida State		0-0-0-0-0		00000				20-36-192-3-1
A DESCRIPTION DEPARTMENT				0-2-0-0-0		0-0-0-0		10-24-88-3-1
Virginia		0-0-0-0				0-0-0-0		16-28-166-1-1
Utah State		0-0-0-0-0		0-1-0-0-0				15-23-179-2-0
Maryland		0-0-0-0-0				0-0-0-0-0		
N.C. State		1-1-2-0-0						14-31-170-0-0
								14-33-183-0-1
Miami (FL) ^o		0-0-0-0-0				0-0-0-0-0		21-37-258-1-0
Duke		0-0-0-0				0-1-0-0-0		12-26-117-2-0
South Carolina		0-0-0-0-0				0-0-0-0-0		15-28-151-1-0
						00000		13-20-131-1-0
Totals		11200		00000				
TOLAIS		1-1-2-0-0		0-3-0-0-0		0-2-0-0-0		177-349-2067-17-7
a second s								
RECEIVING	#18 Baham	#3 D. Coleman	#82 Collins	#1 Currie	#88 Grant	#87 Hall	#37 Merriweather	#2 Stuckey
Opponent	Rec-Yds-TD	Rec-Yds-TD	Rec-Yds-TD	Rec-Yds-TD	Rec-Yds-TD	Rec-Yds-TD		
Wake Forest^	0-0-0		1100-103-10				Rec-Yds-TD	Rec-Yds-TD
				9-152-1	1-14-0	0-0-0	0-0-0	8-112-0
Georgia Tech	3-41-1			6-80-0	6-80-0	1-26-0	1-4-0	1-23-0
Texas A&M	1-7-0	0-0-0		5-64-0	7-63-0	2-29-1	0-0-0	2-20-0
Florida State	1-12-1	2-11-0		3-29-0	2-32-0	0-0-0	0-0-0	
Virginia	0-0-0	3-13-1					0-0-0	2-4-0
virgina	0-0-0	3-1-3-1				1 70 0		
Likely Chate				7-61-0	0-0-0	4-72-0	0-0-0	1-12-0
Utah State	3-29-0	1-20-0	6-64-0	5-66-0	0-0-0	4-72-0 0-0-0	0-0-0 0-0-0	1-12-0
Utah State Maryland				5-66-0		0-0-0	0-0-0	
	3-29-0	1-20-0 1-4-0	6-64-0 1-14-0	5-66-0 5-89-0	4-49-0	0-0-0 0-0-0	0-0-0 1-3-0	
Maryland N.C. State	3-29-0 2-28-0	1-20-0 1-4-0 1-14-0	6-64-0 1-14-0 0-0-0	5-66-0 5-89-0 7-108-1	 4-49-0 1-11-0	0-0-0 0-0-0 1-8-0	0-0-0 1-3-0 0-0-0	
Maryland N.C. State Miami (FL) ^o	3-29-0 2-28-0 4-56-0	1-20-0 1-4-0 1-14-0 3-20-0	6-64-0 1-14-0 0-0-0 0-0-0	5-66-0 5-89-0 7-108-1 7-128-0	4-49-0 1-11-0 2-25-0	0-0-0 0-0-0 1-8-0 0-0-0	0-0-0 1-3-0 0-0-0 4-24-0	
Maryland N.C. State Miami (FL) ^o Duke	3-29-0 2-28-0 4-56-0 0-0-0	1-20-0 1-4-0 1-14-0 3-20-0 1-9-0	6-64-0 1-14-0 0-0-0	5-66-0 5-89-0 7-108-1	 4-49-0 1-11-0	0-0-0 0-0-0 1-8-0	0-0-0 1-3-0 0-0-0	
Maryland N.C. State Miami (FL) ^o	3-29-0 2-28-0 4-56-0	1-20-0 1-4-0 1-14-0 3-20-0	6-64-0 1-14-0 0-0-0 0-0-0	5-66-0 5-89-0 7-108-1 7-128-0	4-49-0 1-11-0 2-25-0	0-0-0 0-0-0 1-8-0 0-0-0	0-0-0 1-3-0 0-0-0 4-24-0	1-7-0 1-5-0 2-23-0
Maryland N.C. State Miami (FL) ^o Duke	3-29-0 2-28-0 4-56-0 0-0-0	1-20-0 1-4-0 1-14-0 3-20-0 1-9-0	6-64-0 1-14-0 0-0-0 0-0-0 1-8-0	5-66-0 5-89-0 7-108-1 7-128-0 6-75-0	4-49-0 1-11-0 2-25-0 0-0-0	0-0-0 0-0-0 1-8-0 0-0-0 1-7-0	0-0-0 1-3-0 0-0-0 4-24-0 1-(-5)-0	1-7-0 1-5-0
Maryland N.C. State Miami (FL) ^o Duke	3-29-0 2-28-0 4-56-0 0-0-0	1-20-0 1-4-0 1-14-0 3-20-0 1-9-0	6-64-0 1-14-0 0-0-0 0-0-0 1-8-0	5-66-0 5-89-0 7-108-1 7-128-0 6-75-0 1-16-0	4-49-0 1-11-0 2-25-0 0-0-0 0-0-0	0-0-0 0-0-0 1-8-0 0-0-0 1-7-0 0-0-0	0-0-0 1-3-0 0-0-0 4-24-0 1-(-5)-0 0-0-0	1-7-0 1-5-0 2-23-0 7-74-0
Maryland N.C. State Miami (FL) ^o Duke South Carolina	3-29-0 2-28-0 4-56-0 0-0-0 2-15-0	1-20-0 1-4-0 1-14-0 3-20-0 1-9-0 3-34-0	6-64-0 1-14-0 0-0-0 0-0-0 1-8-0 0-0-0	5-66-0 5-89-0 7-108-1 7-128-0 6-75-0	4-49-0 1-11-0 2-25-0 0-0-0	0-0-0 0-0-0 1-8-0 0-0-0 1-7-0	0-0-0 1-3-0 0-0-0 4-24-0 1-(-5)-0	1-7-0 1-5-0 2-23-0
Maryland N.C. State Miami (FL) [®] Duke South Carolina Totals	3-29-0 2-28-0 4-56-0 0-0-0 2-15-0 16-188-2	1-20-0 1-4-0 1-14-0 3-20-0 1-9-0 3-34-0 15-125-1	6-64-0 1-14-0 0-0-0 0-0-0 1-8-0 0-0-0 8-86-0	5-66-0 5-89-0 7-108-1 7-128-0 6-75-0 1-16-0 61-868-2	4-49-0 1-11-0 2-25-0 0-0-0 0-0-0 23-274-0	0-0-0 0-0-0 1-8-0 0-0-0 1-7-0 0-0-0 0-0-0	0-0-0 1-3-0 0-0-0 4-24-0 1-(-5)-0 0-0-0 7-26-0	1-7-0 1-5-0 2-23-0 7-74-0
Maryland N.C. State Miami (FL) ^o Duke South Carolina Totals KICKING	3-29-0 2-28-0 4-56-0 0-0-0 2-15-0 16-188-2 #7 Dea	1-20-0 1-4-0 1-14-0 3-20-0 1-9-0 3-34-0 15-125-1 an FG	6-64-0 1-14-0 0-0-0 0-0-0 1-8-0 0-0-0 8-86-0 #48 Furr FG	5-66-0 5-89-0 7-108-1 7-128-0 6-75-0 1-16-0 61-868-2 #30	4-49-0 1-11-0 2-25-0 0-0-0 0-0-0 23-274-0 Chason PUNTINC	0-0-0 0-0-0 1-8-0 0-0-0 1-7-0 0-0-0 9-142-1	0-0-0 1-3-0 0-0-0 4-24-0 1-(-5)-0 0-0-0 7-26-0 #39 Wikse	1-7-0 1-5-0 2-23-0 7-74-0 25-280-0
Maryland N.C. State Miami (FL) [®] Duke South Carolina Totals KICKING Opponent	3-29-0 2-28-0 4-56-0 0-0-0 2-15-0 16-188-2	1-20-0 1-4-0 1-14-0 3-20-0 1-9-0 3-34-0 15-125-1 an FG Missed	6-64-0 1-14-0 0-0-0 0-0-0 1-8-0 0-0-0 8-86-0 #48 Furr FG Made Missed	5-66-0 5-89-0 7-108-1 7-128-0 6-75-0 1-16-0 61-868-2	4-49-0 1-11-0 2-25-0 0-0-0 0-0-0 23-274-0 Chason PUNTING	0-0-0 0-0-0 1-8-0 0-0-0 1-7-0 0-0-0 9-142-1	0-0-0 1-3-0 0-0-0 4-24-0 1-(-5)-0 0-0-0 7-26-0 #39 Wikse	1-7-0 1-5-0 2-23-0 7-74-0
Maryland N.C. State Miami (FL) [®] Duke South Carolina Totals KICKING Opponent Wake Forest^	3-29-0 2-28-0 4-56-0 0-0-0 2-15-0 16-188-2 #7 Dea	1-20-0 1-4-0 1-14-0 3-20-0 1-9-0 3-34-0 15-125-1 an FG Missed	6-64-0 1-14-0 0-0-0 0-0-0 1-8-0 0-0-0 8-86-0 #48 Furr FG	5-66-0 5-89-0 7-108-1 7-128-0 6-75-0 1-16-0 61-868-2 #30	4-49-0 1-11-0 2-25-0 0-0-0 0-0-0 23-274-0 Chason PUNTING s Avg -20	0-0-0 0-0-0 1-8-0 0-0-0 1-7-0 0-0-0 9-142-1	0-0-0 1-3-0 0-0-0 4-24-0 1-(-5)-0 0-0-0 7-26-0 #39 Wikse	1-7-0 1-5-0 2-23-0 7-74-0 25-280-0
Maryland N.C. State Miami (FL) [®] Duke South Carolina Totals KICKING Opponent	3-29-0 2-28-0 4-56-0 0-0-0 2-15-0 16-188-2 #7 Dea Made	1-20-0 1-4-0 1-14-0 3-20-0 1-9-0 3-34-0 15-125-1 an FG Missed	6-64-0 1-14-0 0-0-0 0-0-0 1-8-0 0-0-0 8-86-0 #48 Furr FG Made Missed	5-66-0 5-89-0 7-108-1 7-128-0 6-75-0 1-16-0 61-868-2 #30 # Yds	4-49-0 1-11-0 2-25-0 0-0-0 0-0-0 23-274-0 Chason PUNTINO S Avg -20 3 40.6 (1)	0-0-0 0-0-0 1-8-0 0-0-0 1-7-0 0-0-0 9-142-1	0-0-0 1-3-0 0-0-0 4-24-0 1-(-5)-0 0-0-0 7-26-0 #39 Wikse # Yds	1-7-0 1-5-0 2-23-0 7-74-0 25-280-0
Maryland N.C. State Miami (FL) [®] Duke South Carolina Totals KICKING Opponent Wake Forest^	3-29-0 2-28-0 4-56-0 0-0-0 2-15-0 16-188-2 #7 Dea Made	1-20-0 1-4-0 3-20-0 1-9-0 3-34-0 15-125-1 an FG Missed	6-64-0 1-14-0 0-0-0 0-0-0 1-8-0 0-0-0 8-86-0 #48 Furr FG Made Missed 42,23 33	5-66-0 5-89-0 7-108-1 7-128-0 6-75-0 1-16-0 61-868-2 #30 # Yds 5 203 6 247	4-49-0 1-11-0 2-25-0 0-0-0 0-0-0 23-274-0 S Avg -20 3 40.6 (0 7 41.2 1	0-0-0 0-0-0 1-8-0 0-0-0 1-7-0 0-0-0 9-142-1 3 0 50+ 0 0 1 1	0-0-0 1-3-0 0-0-0 4-24-0 1-(-5)-0 0-0-0 7-26-0 #39 Wikse # Yds	1-7-0 1-5-0 2-23-0 7-74-0 25-280-0 IIPUNTING Avg -20 50+
Maryland N.C. State Miami (FL)® Duke South Carolina Totals KICKING Opponent Wake Forest^ Georgia Tech Texas A&M	3-29-0 2-28-0 4-56-0 0-0-0 2-15-0 16-188-2 #7 Dea Made	1-20-0 1-4-0 3-20-0 1-9-0 3-34-0 15-125-1 an FG Missed	6-64-0 1-14-0 0-0-0 1-8-0 0-0-0 8-86-0 8-86-0 #48 Furr FG Made Missed 42,23 33 37 35	5-66-0 5-89-0 7-108-1 7-128-0 6-75-0 1-16-0 61-868-2 #30 # Yds 5 203 6 247 7 302	4-49-0 1-11-0 2-25-0 0-0-0 0-0-0 23-274-0 S Avg -20 3 40.6 0 7 41.2 1 2 43.1 3	0-0-0 0-0-0 1-8-0 0-0-0 1-7-0 0-0-0 9-142-1 3 0 1 1 3 2	0-0-0 1-3-0 0-0-0 4-24-0 1-(-5)-0 0-0-0 7-26-0 #39 Wikse # Yds	1-7-0 1-5-0 2-23-0 7-74-0 25-280-0
Maryland N.C. State Miami (FL) ^o Duke South Carolina Totals KICKING Opponent Wake Forest^ Georgia Tech Texas A&M Florida State	3-29-0 2-28-0 4-56-0 0-0-0 2-15-0 16-188-2 #7 Dea Made	1-20-0 1-4-0 3-20-0 1-9-0 3-34-0 15-125-1 an FG Missed	6-64-0 1-14-0 0-0-0 0-0-0 1-8-0 0-0-0 8-86-0 8-86-0 #48 Furr FG Made Missed 42,23 33 37 35	5-66-0 5-89-0 7-108-1 7-128-0 6-75-0 1-16-0 61-868-2 # 30 # Yds 5 203 6 247 7 302 7 277	4-49-0 1-11-0 2-25-0 0-0-0 0-0-0 23-274-0 S Avg -20 3 40.6 7 41.2 43.1 2 43.1 3 9.6	0-0-0 0-0-0 1-8-0 0-0-0 1-7-0 0-0-0 9-142-1 3 0 1 1 3 2 0 1 1 3 2 0 1	0-0-0 1-3-0 0-0-0 4-24-0 1-(-5)-0 0-0-0 7-26-0 #39 Wikse # Yds	1-7-0 1-5-0 2-23-0 7-74-0 25-280-0 IIPUNTING Avg -20 50+
Maryland N.C. State Miami (FL) ^o Duke South Carolina Totals KICKING Opponent Wake Forest^ Georgia Tech Texas A&M Florida State Virginia	3-29-0 2-28-0 4-56-0 0-0-0 2-15-0 16-188-2 #7 Dea Made	1-20-0 1-4-0 3-20-0 1-9-0 3-34-0 15-125-1 an FG Missed	6-64-0 1-14-0 0-0-0 1-8-0 0-0-0 8-86-0 8-86-0 #48 Furr FG Made Missed 42,23 33 37 35	5-66-0 5-89-0 7-108-1 7-128-0 6-75-0 1-16-0 61-868-2 #30 # Yds 5 203 6 247 7 302 7 302 7 277 6 246	4-49-0 1-11-0 2-25-0 0-0-0 0-0-0 23-274-0 Chason PUNTINO S Avg -20 3 40.6 7 41.2 43.1 2 43.1 3 9.6 6 41.0 3	0-0-0 0-0-0 1-8-0 0-0-0 1-7-0 0-0-0 9-142-1 3 0 1 1 3 2	0-0-0 1-3-0 0-0-0 4-24-0 1-(-5)-0 0-0-0 7-26-0 #39 Wikse # Yds	1-7-0 1-5-0 2-23-0 7-74-0 25-280-0 IPUNTING Avg -20 50+
Maryland N.C. State Miami (FL) ^o Duke South Carolina Totals KICKING Opponent Wake Forest^ Georgia Tech Texas A&M Florida State Virginia Utah State	3-29-0 2-28-0 4-56-0 0-0-0 2-15-0 16-188-2 #7 Dea Made 43 	1-20-0 1-4-0 3-20-0 1-9-0 3-34-0 15-125-1 an FG Missed	6-64-0 1-14-0 0-0-0 0-0-0 1-8-0 0-0-0 8-86-0 8-86-0 #48 Furr FG Made Missed 42,23 33 37 35	5-66-0 5-89-0 7-108-1 7-128-0 6-75-0 1-16-0 61-868-2 # 30 # Yds 5 203 6 247 7 302 7 277	4-49-0 1-11-0 2-25-0 0-0-0 0-0-0 23-274-0 Chason PUNTINO S Avg -20 3 40.6 7 41.2 43.1 2 43.1 3 9.6 6 41.0 3	0-0-0 0-0-0 1-8-0 0-0-0 1-7-0 0-0-0 9-142-1 3 0 1 1 3 2 0 1 3 1 3 1	0-0-0 1-3-0 0-0-0 4-24-0 1-(-5)-0 0-0-0 7-26-0 #39 Wikse # Yds 4 	1-7-0 1-5-0 2-23-0 7-74-0 25-280-0 II PUNTING Avg -20 50+
Maryland N.C. State Miami (FL) ^o Duke South Carolina Totals KICKING Opponent Wake Forest^ Georgia Tech Texas A&M Florida State Virginia	3-29-0 2-28-0 4-56-0 0-0-0 2-15-0 16-188-2 #7 Dea Made 43	1-20-0 1-4-0 1-14-0 3-20-0 1-9-0 3-34-0 15-125-1 an FG Missed	6-64-0 1-14-0 0-0-0 0-0-0 1-8-0 0-0-0 8-86-0 8-86-0 #48 Furr FG Made Missed 42,23 33 37 35 	5-66-0 5-89-0 7-108-1 7-128-0 6-75-0 1-16-0 61-868-2 #30 # Yds 5 203 6 247 7 302 7 302 7 277 6 246	4-49-0 1-11-0 2-25-0 0-0-0 0-0-0 23-274-0 Chason PUNTINO S Avg -20 3 40.6 7 41.2 43.1 2 43.1 3 9.6 6 41.0 3 30.2 2 2	0-0-0 0-0-0 1-8-0 0-0-0 1-7-0 0-0-0 9-142-1 3 0 1 1 3 2 0 1 3 2 0 1 3 1 3 2 0	0-0-0 1-3-0 0-0-0 4-24-0 1-(-5)-0 0-0-0 7-26-0 #39 Wikse # Yds 4 	1-7-0 1-5-0 2-23-0 7-74-0 25-280-0 IPUNTING Avg -20 50+
Maryland N.C. State Miami (FL) ^o Duke South Carolina Totals KICKING Opponent Wake Forest^ Georgia Tech Texas A&M Florida State Virginia Utah State	3-29-0 2-28-0 4-56-0 0-0-0 2-15-0 16-188-2 #7 Dea Made 43 43 21	1-20-0 1-4-0 1-14-0 3-20-0 1-9-0 3-34-0 15-125-1 an FG Missed	6-64-0 1-14-0 0-0-0 0-0-0 1-8-0 0-0-0 8-86-0 8-86-0 #48 Furr FG Made Missed 42,23 33 37 35 	5-66-0 5-89-0 7-108-1 7-128-0 6-75-0 1-16-0 61-868-2	4-49-0 1-11-0 2-25-0 0-0-0 0-0-0 23-274-0 Chason PUNTING S Avg -20 3 40.6 0 7 41.2 1 2 43.1 3 2 43.1 3 3 9.6 0 5 41.0 3 1 30.2 2 0 45.0 3	0-0-0 0-0-0 1-8-0 0-0-0 1-7-0 0-0-0 9-142-1 0 0 1 1 2 0 1 1 3 2 0 1 3 1 3 2 0 1 3 1 3 2 0 3 0 1 3 1 3 2 0 3 0 0 1 3 1 1 3 1 1 3 1 1 3 1 1 1 1 1 1 1 1 1 1 1 1 1	0-0-0 1-3-0 0-0-0 4-24-0 1-(-5)-0 0-0-0 7-26-0 #39 Wikse # Yds 4 1 35 3 	1-7-0 1-5-0 2-23-0 7-74-0 25-280-0 1 PUNTING Avg -20 50+ 5.0 1 0
Maryland N.C. State Miami (FL)® Duke South Carolina Totals KICKING Opponent Wake Forest^ Georgia Tech Texas A&M Florida State Virginia Utah State Maryland N.C. State	3-29-0 2-28-0 4-56-0 0-0-0 2-15-0 16-188-2 #7 Dea Made 43 43 21 21,47,36,42	1-20-0 1-4-0 3-20-0 1-9-0 3-34-0 15-125-1 an FG Missed 	6-64-0 1-14-0 0-0-0 0-0-0 1-8-0 0-0-0 8-86-0 8-86-0 42,23 33 37 35 	5-66-0 5-89-0 7-108-1 7-128-0 6-75-0 1-16-0 61-868-2	4-49-0 1-11-0 2-25-0 0-0-0 0-0-0 23-274-0 Chason PUNTINO S Avg -20 3 40.6 7 41.2 43.1 2 43.1 3 9.6 6 41.0 3 30.2 3 37.0 1	0-0-0 0-0-0 1-8-0 0-0-0 1-7-0 0-0-0 9-142-1 9-142-1 0 1 1 2 0 1 1 3 2 0 1 3 1 2 0 1 3 1 1 3 1 3 1 1 3 1 3 1 3 1 1 3 1 1 3 1 3 1 3 1 3 1 3 1 3 1 3 1 3 1 3 1 3 1 3 1 3 1 3 1 3 1 3 1 3 1 3 1 3 1 3 1 1 3 1 3 1 1 3 1 1 3 1 1 3 1 1 1 1 1 1 1 1 1 1 1 1 1	0-0-0 1-3-0 0-0-0 4-24-0 1-(-5)-0 0-0-0 7-26-0 #39 Wikse # Yds / 	1-7-0 1-5-0 2-23-0 7-74-0 25-280-0 I PUNTING Avg -20 50+ 35.0 1 0
Maryland N.C. State Miami (FL)° Duke South Carolina Totals KICKING Opponent Wake Forest^ Georgia Tech Texas A&M Florida State Virginia Utah State Maryland N.C. State Miami (FL)°	3-29-0 2-28-0 4-56-0 0-0-0 2-15-0 16-188-2 #7 Dea Made 43 43 21 21,47,36,42 48	1-20-0 1-4-0 3-20-0 1-9-0 3-34-0 15-125-1 an FG Missed 52,47,44	6-64-0 1-14-0 0-0-0 0-0-0 1-8-0 0-0-0 8-86-0 8-86-0 842,23 33 37 35 	5-66-0 5-89-0 7-108-1 7-128-0 6-75-0 1-16-0 61-868-2 #30 # Yds 5 203 6 243 7 302 7 302 7 277 6 246 4 121 8 360 5 185 8 312	4-49-0 1-11-0 2-25-0 0-0-0 0-0-0 23-274-0 Chason PUNTING S Avg -20 3 40.6 7 41.2 43.1 2 43.1 3 9.6 6 41.0 3 39.6 6 41.0 1 30.2 3 39.0 1 39.0	0-0-0 1-8-0 0-0-0 1-7-0 0-0-0 1-7-0 0-0-0 9-142-1 3 0 1 1 3 2 0 1 3 1 3 2 0 1 3 1 1 3 1 1 3 1 1 3 1 1 3 1 1 1 3 1 1 3 1 1 3 1 1 1 3 1 1 1 3 1 1 1 3 1 1 3 1 1 3 1 1 3 1 1 3 1 1 3 1 1 3 1 1 3 1 1 3 1 1 3 1 1 3 1 1 3 1 1 3 1 1 1 3 1 1 1 1 1 1 1 1 1 1 1 1 1	0-0-0 1-3-0 0-0-0 4-24-0 1-(-5)-0 0-0-0 7-26-0 #39 Wikse # Yds 4 1 35 3 	1-7-0 1-5-0 2-23-0 7-74-0 25-280-0 1 PUNTING Avg -20 50+ 5.0 1 0
Maryland N.C. State Miami (FL) ⁹ Duke South Carolina Totals KICKING Opponent Wake Forest^ Georgia Tech Wake Forest Georgia Tech Texas A&M Florida State Virginia Utah State Maryland N.C. State Miami (FL) ⁹ Duke	3-29-0 2-28-0 4-56-0 0-0-0 2-15-0 16-188-2 #7 Dea Made 43 43 43 21 21,47,36,42 48 20,32	1-20-0 1-4-0 3-20-0 1-9-0 3-34-0 15-125-1 an FG Missed 	6-64-0 1-14-0 0-0-0 0-0-0 1-8-0 0-0-0 8-86-0 8-86-0 42,23 33 37 35 	5-66-0 5-89-0 7-108-1 7-128-0 6-75-0 1-16-0 61-868-2 #30 # Yds 5 203 6 247 7 302 7 277 6 246 4 121 8 360 5 185 8 312 6 242	$ \begin{array}{c} $	0-0-0 0-0-0 1-8-0 0-0-0 1-7-0 0-0-0 9-142-1 9-142-1 0 0 1 1 2 0 1 3 1 2 0 1 3 1 2 0 1 3 1 2 0 1 3 1 2 0 1 3 1 1 3 1 1 1 1 3 1 1 3 1 1 3 1 1 1 3 1 1 1 3 1 1 1 1 1 1 1 1 1 1 1 1 1	0-0-0 1-3-0 0-0-0 4-24-0 1-(-5)-0 0-0-0 7-26-0 #39 Wikse # Yds / 	1-7-0 1-5-0 2-23-0 2-23-0 7-74-0 25-280-0 1 PUNTING Avg -20 50+ 5.0 1 0 5.0 1 0
Maryland N.C. State Miami (FL)° Duke South Carolina Totals KICKING Opponent Wake Forest^ Georgia Tech Texas A&M Florida State Virginia Utah State Maryland N.C. State Miami (FL)°	3-29-0 2-28-0 4-56-0 0-0-0 2-15-0 16-188-2 #7 Dea Made 43 43 21 21,47,36,42 48	1-20-0 1-4-0 3-20-0 1-9-0 3-34-0 15-125-1 an FG Missed 52,47,44	6-64-0 1-14-0 0-0-0 0-0-0 1-8-0 0-0-0 8-86-0 8-86-0 842,23 33 37 35 	5-66-0 5-89-0 7-108-1 7-128-0 6-75-0 1-16-0 61-868-2 #30 # Yds 5 203 6 243 7 302 7 302 7 277 6 246 4 121 8 360 5 185 8 312	4-49-0 1-11-0 2-25-0 0-0-0 0-0-0 23-274-0 Chason PUNTING Avg -20 3 40.6 7 41.2 43.1 3 9.6 6 41.0 3 30.2 2 39.0 45.0 3 37.0 40.3 0 40.3 0 40	0-0-0 0-0-0 1-8-0 0-0-0 1-7-0 0-0-0 9-142-1 9-142-1 0 0 1 1 2 0 1 3 1 2 0 1 3 1 2 0 1 3 1 2 0 1 3 1 2 0 1 3 1 1 3 1 1 1 1 3 1 1 3 1 1 3 1 1 1 3 1 1 1 3 1 1 1 1 1 1 1 1 1 1 1 1 1	0-0-0 1-3-0 0-0-0 4-24-0 1-(-5)-0 0-0-0 7-26-0 #39 Wikse # Yds / 	1-7-0 1-5-0 2-23-0 7-74-0 25-280-0 I PUNTING Avg -20 50+
Maryland N.C. State Miami (FL) ⁹ Duke South Carolina Totals KICKING Opponent Wake Forest^ Georgia Tech Wake Forest^ Georgia Tech Texas A&M Florida State Virginia Utah State Maryland N.C. State Miami (FL) ⁹ Duke	3-29-0 2-28-0 4-56-0 0-0-0 2-15-0 16-188-2 #7 Dea Made 43 43 43 21 21,47,36,42 48 20,32	1-20-0 1-4-0 1-14-0 3-20-0 1-9-0 3-34-0 15-125-1 an FG Missed 52,47,44 	6-64-0 1-14-0 0-0-0 0-0-0 1-8-0 0-0-0 1-8-0 0-0-0 8-86-0 8-86-0 8-86-0 1-1 	5-66-0 5-89-0 7-108-1 7-128-0 6-75-0 1-16-0 61-868-2 #30 # Yds 5 203 6 247 7 302 7 277 6 246 4 121 8 360 5 185 8 312 6 242	$ \begin{array}{c} $	0-0-0 0-0-0 1-8-0 0-0-0 1-7-0 0-0-0 9-142-1 9-142-1 0 0 1 1 2 0 1 3 1 2 0 1 3 1 3 1 3 0 1 3 1 3 0 1 3 1 3 0 1 3 1 3 0 1 3 1 3 1 3 0 1 3 1 1 3 1 1 1 1 3 1 1 3 1 1 3 1 1 1 3 1 1 1 3 1 1 1 1 1 1 1 1 1 1 1 1 1	0-0-0 1-3-0 0-0-0 4-24-0 1-(-5)-0 0-0-0 7-26-0 #39 Wikse # Yds / 	1-7-0 1-5-0 2-23-0 7-74-0 25-280-0 1 1 1 1-5-0 2-23-0 7-74-0 1 1 1 1 1 1 1 1 1 1 1 1 1
Maryland N.C. State Miami (FL) ⁹ Duke South Carolina Totals KICKING Opponent Wake Forest^ Georgia Tech Wake Forest^ Georgia Tech Texas A&M Florida State Virginia Utah State Maryland N.C. State Miami (FL) ⁹ Duke	3-29-0 2-28-0 4-56-0 0-0-0 2-15-0 16-188-2 #7 Dea Made 43 43 43 21 21,47,36,42 48 20,32	1-20-0 1-4-0 1-14-0 3-20-0 1-9-0 3-34-0 15-125-1 an FG Missed 52,47,44 	6-64-0 1-14-0 0-0-0 0-0-0 1-8-0 0-0-0 8-86-0 8-86-0 8-86-0 8-33 37 33 37 35 	5-66-0 5-89-0 7-108-1 7-128-0 6-75-0 1-16-0 61-868-2	$\begin{array}{c}$	0-0-0 0-0-0 1-8-0 0-0-0 1-7-0 0-0-0 9-142-1 3 0 1 1 3 2 0 1 3 1 2 0 1 3 1 3 2 0 1 3 1 3 2 0 1 3 1 3 2 0 1 3 1 3 2 0 1 3 1 3 2 0 1 3 1 3 2 0 1 3 1 3 2 0 1 3 1 1 3 1 1 3 1 1 3 1 1 1 3 1 1 3 1 1 1 3 1 1 3 1 1 1 1 1 1 1 1 1 1 1 1 1	0-0-0 1-3-0 0-0-0 4-24-0 1-(-5)-0 0-0-0 7-26-0 #39 Wikse # Yds / 	1-7-0 1-5-0 2-23-0 7-74-0 25-280-0 1 1 1 2 2 2 2 2 2 2 2 2 2 2 2 2
Maryland N.C. State Miami (FL) [®] Duke South Carolina Totals KICKING Opponent Wake Forest^ Georgia Tech Wake Forest^ Georgia Tech Texas A&M Florida State Virginia Utah State Maryland N.C. State Miami (FL) [®] Duke South Carolina	3-29-0 2-28-0 4-56-0 0-0-0 2-15-0 16-188-2 #7 Dea Made 43 43 43 21 21,47,36,42 48 20,32 21,24,20	1-20-0 1-4-0 3-20-0 1-9-0 3-34-0 15-125-1 an FG Missed 52,47,44 	6-64-0 1-14-0 0-0-0 0-0-0 1-8-0 0-0-0 1-8-0 0-0-0 8-86-0 8-86-0 8-86-0 1-1 	5-66-0 5-89-0 7-108-1 7-128-0 6-75-0 1-16-0 61-868-2 #30 # Yds 5 203 6 247 7 302 7 277 6 246 4 121 8 360 5 185 8 312 6 242	$\begin{array}{c}$	0-0-0 0-0-0 1-8-0 0-0-0 1-7-0 0-0-0 9-142-1 3 0 1 1 3 2 0 1 3 1 2 0 1 3 1 3 2 0 1 3 1 3 2 0 1 3 1 3 2 0 1 3 1 3 2 0 1 3 1 3 2 0 1 3 1 3 2 0 1 3 1 3 2 0 1 3 1 1 3 1 1 3 1 1 3 1 1 1 3 1 1 3 1 1 1 3 1 1 3 1 1 1 1 1 1 1 1 1 1 1 1 1	0-0-0 1-3-0 0-0-0 4-24-0 1-(-5)-0 0-0-0 7-26-0 #39 Wikse # Yds / 	1-7-0 1-5-0 2-23-0 7-74-0 25-280-0 1 1 1 1-5-0 2-23-0 7-74-0 1 1 1 1 1 1 1 1 1 1 1 1 1
Maryland N.C. State Miami (FL)® Duke South Carolina Totals KICKING Opponent Wake Forest^ Georgia Tech Texas A&M Florida State Virginia Utah State Maryland N.C. State Miami (FL)® Duke South Carolina	3-29-0 2-28-0 4-56-0 0-0-0 2-15-0 16-188-2 #7 Dea Made 43 43 21 21,47,36,42 48 20,32 21,24,20	1-20-0 1-4-0 3-20-0 1-9-0 3-34-0 15-125-1 an FG Missed 52,47,44 3	6-64-0 1-14-0 0-0-0 0-0-0 1-8-0 0-0-0 8-86-0 8-86-0 8-86-0 8-36-0 1-0 1-0 1-0 1-0 1-0 1-0 1-0 1-0 1-0 1	5-66-0 5-89-0 7-108-1 7-128-0 6-75-0 1-16-0 61-868-2	4-49-0 1-11-0 2-25-0 0-0-0 0-0-0 23-274-0 Chason PUNTINO S Avg -20 3 40.6 7 41.2 43.1 3 9.6 6 41.0 3 30.2 2 39.0 45.0 3 39.0 40.3 40	0-0-0 0-0-0 1-8-0 0-0-0 1-7-0 0-0-0 9-142-1 3 0 1 1 3 2 0 1 1 3 2 0 1 1 3 2 0 1 3 1 3 2 0 1 3 1 3 2 0 1 3 2 5 5 5 5 5 5 5 5 5 5 5 5 5	0-0-0 1-3-0 0-0-0 4-24-0 1-(-5)-0 0-0-0 7-26-0 #39 Wikse # Yds 4 	1-7-0 1-5-0 2-23-0 7-74-0 25-280-0 1 1 1-5-0 2-23-0 7-74-0 2 2 2 2 2 2 2 2 2 2 2 2 2
Maryland N.C. State Miami (FL)° Duke South Carolina Totals KICKING Opponent Wake Forest^ Georgia Tech Texas A&M Florida State Virginia Utah State Maryland N.C. State Miami (FL)° Duke South Carolina Totals RETURNS	3-29-0 2-28-0 4-56-0 0-0-0 2-15-0 16-188-2 #7 Dea Made 43 43 21 21,47,36,42 48 20,32 21,24,20 12	1-20-0 1-4-0 3-20-0 1-9-0 3-34-0 15-125-1 an FG Missed 52,47,44 3 s PR #9	6-64-0 1-14-0 0-0-0 0-0-0 1-8-0 0-0-0 8-86-0 8-86-0 8-86-0 8-86-0 8-86-0 8-86-0 8-86-0 8-86-0 8-80-0 8-90-0 9-90-0 8-90-0	5-66-0 5-89-0 7-108-1 7-128-0 6-75-0 1-16-0 61-868-2	4-49-0 1-11-0 2-25-0 0-0-0 0-0-0 23-274-0 Chason PUNTINO S Avg -20 3 40.6 7 41.2 43.1 3 40.6 7 41.2 43.1 3 39.6 6 41.0 3 39.6 6 41.0 3 39.6 1 30.2 2 39.0 1 30.2 3 40.3 40.3 1 30.2 3 40.3 1 30.2 1 40.3 1	0-0-0 0-0-0 1-8-0 0-0-0 1-7-0 0-0-0 9-142-1 9-142-1 3 0 1 1 3 2 0 1 3 1 3 2 0 1 3 1 3 2 0 1 3 1 3 2 0 1 3 2 0 1 3 2 0 1 3 2 0 1 3 2 0 1 3 2 0 1 3 2 0 1 3 2 0 1 3 2 0 1 3 2 0 1 3 2 0 1 3 2 0 1 3 2 0 1 3 2 0 1 3 2 0 1 3 1 2 0 3 1 3 2 0 3 1 3 2 0 3 1 3 2 0 3 1 3 2 0 3 1 3 2 0 3 1 3 2 0 3 1 3 2 0 3 1 3 2 0 3 1 3 2 0 3 1 3 2 0 3 1 3 2 0 3 1 3 2 0 3 1 3 2 5 5 5 5 5 5 5 5 5 5 5 5 5	0-0-0 1-3-0 0-0-0 4-24-0 1-(-5)-0 0-0-0 7-26-0 #39 Wikse # Yds / 1 35 3 1 35 3 1 35 3 1 35 3 1 35 3	1-7-0 1-5-0 2-23-0 7-74-0 25-280-0 1 1 1 2 2 2 2 2 2 2 2 2 2 2 2 2
Maryland N.C. State Miami (FL) [®] Duke South Carolina Totals KICKING Opponent Wake Forest^ Georgia Tech Texas A&M Florida State Virginia Utah State Maryland N.C. State Miami (FL) [®] Duke South Carolina	3-29-0 2-28-0 4-56-0 0-0-0 2-15-0 16-188-2 #7 Dea Made 43 43 43 43 43 43 21,47,36,42 48 20,32 21,24,20 12 12 #93 Adams # Yds	1-20-0 1-4-0 3-20-0 1-9-0 3-34-0 15-125-1 an FG Missed 52,47,44 52,47,44 3 s PR #9 Avg #	6-64-0 1-14-0 0-0-0 0-0-0 1-8-0 0-0-0 8-86-0 8-86-0 8-86-0 8-86-0 1-1 1-1 1-2 1-2 1-2 1-2 1-2 1-2	5-66-0 5-89-0 7-108-1 7-128-0 6-75-0 1-16-0 61-868-2	4-49-0 1-11-0 2-25-0 0-0-0 0-0-0 23-274-0 Chason PUNTINO S Avg -20 3 40.6 7 41.2 43.1 3 9.6 6 41.0 3 30.2 2 39.0 45.0 3 39.0 40.3 40	0-0-0 0-0-0 1-8-0 0-0-0 1-7-0 0-0-0 9-142-1 3 0 1 1 3 2 0 1 1 3 2 0 1 1 3 2 0 1 3 1 3 2 0 1 3 1 3 2 0 1 3 2 5 5 5 5 5 5 5 5 5 5 5 5 5	0-0-0 1-3-0 0-0-0 4-24-0 1-(-5)-0 0-0-0 7-26-0 #39 Wikse # Yds 4 	1-7-0 1-5-0 2-23-0 7-74-0 25-280-0 1 1 1-5-0 2-23-0 7-74-0 2 2 2 2 2 2 2 2 3 3 1 0 1 1 1 1 1 1 1 1 2 2 2 3 1 1 1 1 1 1 1 1 1 1 1 1 1
Maryland N.C. State Miami (FL) ⁹ Duke South Carolina Totals KICKING Opponent Wake Forest^ Georgia Tech Texas A&M Florida State Virginia Utah State Maryland N.C. State Miami (FL) ⁹ Duke South Carolina	3-29-0 2-28-0 4-56-0 0-0-0 2-15-0 16-188-2 #7 Dea Made 43 43 21 21,47,36,42 48 20,32 21,24,20 12	1-20-0 1-4-0 3-20-0 1-9-0 3-34-0 15-125-1 an FG Missed 52,47,44 3 s PR #9	6-64-0 1-14-0 0-0-0 0-0-0 1-8-0 0-0-0 8-86-0 8-86-0 8-86-0 8-86-0 8-86-0 8-86-0 8-86-0 8-86-0 8-80-0 8-90-0 9-90-0 8-90-0	5-66-0 5-89-0 7-108-1 7-128-0 6-75-0 1-16-0 61-868-2	4-49-0 1-11-0 2-25-0 0-0-0 0-0-0 23-274-0 Chason PUNTINO S Avg -20 3 40.6 7 41.2 43.1 3 40.6 7 41.2 43.1 3 39.6 6 41.0 3 39.6 6 41.0 3 39.6 1 30.2 2 39.0 1 30.2 3 40.3 40.3 1 30.2 3 40.3 1 30.2 1 40.3 1	0-0-0 0-0-0 1-8-0 0-0-0 1-7-0 0-0-0 9-142-1 9-142-1 3 0 1 1 3 2 0 1 3 1 3 2 0 1 3 1 3 2 0 1 3 1 3 2 0 1 3 2 0 1 3 2 0 1 3 2 0 1 3 2 0 1 3 2 0 1 3 2 0 1 3 2 0 1 3 2 0 1 3 2 0 1 3 2 0 1 3 2 0 1 3 2 0 1 3 2 0 1 3 2 0 1 3 1 2 0 3 1 3 2 0 3 1 3 2 0 3 1 3 2 0 3 1 3 2 0 3 1 3 2 0 3 1 3 2 0 3 1 3 2 0 3 1 3 2 0 3 1 3 2 0 3 1 3 2 0 3 1 3 2 0 3 1 3 2 0 3 1 3 2 5 5 5 5 5 5 5 5 5 5 5 5 5	0-0-0 1-3-0 0-0-0 4-24-0 1-(-5)-0 0-0-0 7-26-0 #39 Wikse # Yds 1 35 3 1 35 3 1 35 3 1 35 3 1 35 3	1-7-0 1-5-0 2-23-0 7-74-0 25-280-0 1 1 1-5-0 2-23-0 7-74-0 25-280-0 1 1 1 1-5-0 2-23-0 7-74-0 2 2 2 2 2 3 3 4 4 9 Miller KOR # Yds Avg
Maryland N.C. State Miami (FL) [®] Duke South Carolina Totals KICKING Opponent Wake Forest^ Georgia Tech Texas A&M Florida State Virginia Utah State Maryland N.C. State Miami (FL) [®] Duke South Carolina	3-29-0 2-28-0 4-56-0 0-0-0 2-15-0 16-188-2 #7 Dea Made 43 43 43 43 43 43 21,47,36,42 48 20,32 21,24,20 12 12 #93 Adams # Yds	1-20-0 1-4-0 3-20-0 1-9-0 3-34-0 15-125-1 an FG Missed 52,47,44 52,47,44 3 s PR #9 Avg #	6-64-0 1-14-0 0-0-0 0-0-0 1-8-0 0-0-0 8-86-0 8-86-0 8-86-0 8-86-0 1-1 1-1 1-2 1-2 1-2 1-2 1-2 1-2	5-66-0 5-89-0 7-108-1 7-128-0 6-75-0 1-16-0 61-868-2	$ \begin{array}{c} 4-49-0 \\ 1-11-0 \\ 2-25-0 \\ 0-0-0 \\ 0-0-0 \\ 23-274-0 \\ \end{array} $ Chason PUNTINO s Avg -20 3 40.6 0 7 41.2 1 2 43.1 3 7 39.6 0 7 41.2 1 2 43.1 3 7 39.6 0 3 40.6 0 7 41.2 1 2 43.1 3 7 39.6 0 3 40.1 3 4 40.3 4 5 40.2 18 #1 Currie # Yds 1 26 \\	0-0-0 0-0-0 1-8-0 0-0-0 1-7-0 0-0-0 9-142-1 9-142-1 9-142-1 0 0 1 1 3 2 0 1 3 1 2 0 1 3 1 2 0 1 3 1 2 0 1 3 1 2 0 1 3 1 2 0 1 3 1 2 0 1 3 1 2 0 1 3 1 2 0 1 3 1 2 0 1 3 1 2 0 1 3 1 2 0 1 3 1 2 0 1 3 1 2 0 1 3 1 2 0 1 3 1 2 0 3 1 3 1 2 0 3 1 3 1 2 0 3 1 3 1 2 0 3 1 3 1 2 0 3 1 3 1 2 0 3 1 3 1 2 0 3 1 3 1 2 0 3 1 3 1 2 0 3 1 3 1 2 0 3 1 3 1 2 0 3 1 3 1 2 0 3 1 3 1 2 0 3 1 3 1 2 0 3 1 3 1 2 0 3 1 3 1 2 0 3 1 3 1 2 0 3 1 3 1 2 0 3 5 5 5 5 5 5 5 5 5 5 5 5 5	0-0-0 1-3-0 0-0-0 4-24-0 1-(-5)-0 0-0-0 7-26-0 #39 Wikse # Yds # Yds 1 35 3 1 35 3 Gaddis KOR Yds Avg 28 14.0	1-7-0 1-5-0 2-23-0 7-74-0 25-280-0 25-280-0 1 1 1-5-0 2-23-0 7-74-0 25-280-0 2 25-280-0 1 1 1 1 2 2 2 2 3 3 1 0 1 1 1 1 1 1 1 2 2 3 3 1 1 1 1 1 1 1 1 1 1 1 1 1
Maryland N.C. State Miami (FL)° Duke South Carolina Totals KICKING Opponent Wake Forest^ Georgia Tech Texas A&M Florida State Virginia Utah State Maryland N.C. State Miami (FL)° Duke South Carolina Totals	3-29-0 2-28-0 4-56-0 0-0-0 2-15-0 16-188-2 #7 Dea Made 43 43 43 43 43 43 12 12 #93 Adams # Yds 0 0 0 0	1-20-0 1-4-0 3-20-0 1-9-0 3-34-0 15-125-1 an FG Missed 52,47,44 52,47,44 3 s PR #9 Avg # 2 4	6-64-0 1-14-0 0-0-0 0-0-0 1-8-0 0-0-0 8-86-0 8-86-0 8-86-0 8-86-0 8-86-0 1-8-0 0-0-0 1-8-0 1-8-0 0-0-0 1-8-0 1-8-0 1-8-0 1-8-0 1-8-0 1-8-0 1-8-0 1-8-0 1-8-0 1-8-0 1-8-0 1-8-0 1-8-0 1-8-0 1-8-0 1-8-0 1-8-0 1-8-0 1-9 1-9 1-9 1-9 1-9 1-9 1-9 1-9	5-66-0 5-89-0 7-108-1 7-128-0 6-75-0 1-16-0 61-868-2	$ \begin{array}{c} 4-49-0 \\ 1-11-0 \\ 2-25-0 \\ 0-0-0 \\ 0-0-0 \\ 23-274-0 \\ \hline Chason PUNTING \\ s Avg -20 \\ 3 40.6 0 \\ 7 41.2 1 \\ 2 43.1 3 \\ 7 39.6 0 \\ 41.0 3 \\ 39.6 0 \\ 41.0 3 \\ 39.6 0 \\ 41.0 3 \\ 40.3 0 \\ 40 \\ 40 \\ 40 \\ $	0-0-0 0-0-0 1-8-0 0-0-0 1-7-0 0-0-0 9-142-1 3 9-142-1 3 9-142-1 3 1 3 2 0 1 3 1 3 2 0 1 3 1 3 2 0 1 3 1 3 2 0 1 3 1 2 0 3 1 3 2 0 1 3 1 2 0 3 1 3 2 0 3 1 3 2 0 3 1 3 2 0 3 1 3 2 0 3 1 3 2 0 3 1 3 2 0 3 1 3 2 0 3 1 3 2 0 3 1 3 2 0 3 1 3 2 0 3 1 3 2 0 3 1 3 2 0 3 1 3 2 0 3 1 3 2 0 3 1 3 2 0 3 1 3 2 0 3 1 3 2 0 3 1 3 2 0 3 1 3 1 2 0 3 1 3 2 0 3 1 3 1 2 0 3 1 3 1 2 0 3 5 5 5 5 5 5 5 5 5 5 5 5 5	0-0-0 1-3-0 0-0-0 4-24-0 1-(-5)-0 0-0-0 7-26-0 #39 Wikse # Yds / 1 35 3 1 35 3 1 35 3 1 35 3 1 35 3 1 35 3 1 35 3	1-7-0 1-5-0 2-23-0 7-74-0 25-280-0 1 1 1 1 1 2 2 2 2 2 2 3 3 1 1 1 1 1 1 1 1 1 1 1 1 1
Maryland N.C. State Miami (FL)° Duke South Carolina Totals KICKING Opponent Wake Forest^ Georgia Tech Texas A&M Florida State Virginia Utah State Maryland N.C. State Miami (FL)° Duke South Carolina Totals	3-29-0 2-28-0 4-56-0 0-0-0 2-15-0 16-188-2 #7 Dea Made 43 43 43 43 43 12 #93 Adams # Yds 0 0 0 0 0 0 0 0	1-20-0 1-4-0 3-20-0 1-9-0 3-34-0 15-125-1 an FG Missed 52,47,44 3 s PR #9 Avg # 2 4 0	6-64-0 1-14-0 0-0-0 0-0-0 1-8-0 0-0-0 8-86-0 8-86-0 8-86-0 8-86-0 1-1 -	5-66-0 5-89-0 7-108-1 7-128-0 6-75-0 1-16-0 61-868-2	$ \begin{array}{c} 4-49-0 \\ 1-11-0 \\ 2-25-0 \\ 0-0-0 \\ 0-0-0 \\ $	0-0-0 0-0-0 1-8-0 0-0-0 1-7-0 0-0-0 9-142-1 3 9-142-1 3 9-142-1 3 1 3 2 0 1 3 1 3 2 0 1 3 1 3 2 0 1 3 1 2 0 4 1 3 2 0 1 3 1 2 0 4 1 3 2 0 1 3 1 2 0 4 1 3 2 0 1 3 1 2 0 4 1 3 1 2 0 4 1 3 1 2 0 4 1 3 1 2 0 4 1 3 1 2 0 4 1 3 1 2 0 4 1 3 1 2 0 4 1 3 1 2 0 4 1 3 1 2 0 4 1 3 1 2 0 4 1 3 1 2 0 4 1 3 1 2 0 4 1 3 1 2 0 4 1 3 1 2 0 4 1 2 0 4 1 2 0 4 1 2 0 4 1 2 5 4 1 2 0 4 1 2 0 4 1 2 0 4 1 2 0 1 1 2 0 1 2 1 1 2 1 1 2 1 1 1 2 1 1 2 1 1 2 1 1 1 2 1 1 1 2 1 1 1 1 1 1 1 1 1 1 1 1 1	0-0-0 1-3-0 0-0-0 4-24-0 1-(-5)-0 0-0-0 7-26-0 #39 Wikse # Yds # Yds # Yds 1 35 3 1 35 3 Gaddis KOR Yds Avg 28 14.0 0 0 0	1-7-0 1-5-0 2-23-0 7-74-0 25-280-0 25-280-0 1 1 1 1 1 2 2 2 3 3 1 1 1 1 1 1 1 1 1 1 1 1 1
Maryland N.C. State Miami (FL) ⁹ Duke South Carolina Totals KICKING Opponent Wake Forest^ Georgia Tech Texas A&M Florida State Virginia Utah State Maryland N.C. State Miami (FL) ⁹ Duke South Carolina Totals	3-29-0 2-28-0 4-56-0 0-0-0 2-15-0 16-188-2 #7 Dea Made 43 43 43 43 43 43 12 #93 Adama # Yds 0 0 0 0 0 0 0 0 0 0 0 0 0 0	1-20-0 1-4-0 3-20-0 1-9-0 3-34-0 15-125-1 an FG Missed I 52,47,44 52,47,44 3 s PR #9 Avg # 2 4 0 0	6-64-0 1-14-0 0-0-0 0-0-0 1-8-0 0-0-0 8-86-0 8-86-0 8-86-0 8-86-0 8-86-0 8-86-0 1-1 1-1 1-8-0 0-0-0 1-8-0 0-0-0 1-8-0 0-0-0 1-8-0 0-0-0 1-8-0 0-0-0 1-8-0 0-0-0 1-8-0 0-0-0 1-8-0 0-0-0 1-8-0 0-0-0 1-8-0 0-0-0 1-8-0 0-0-0 1-8-0 0-0-0 1-8-0 0-0-0 1-8-0 0-0-0 1-8-0 0-0-0 1-8-0 0-0-0 1-8-0 1-8-0 0-0-0 1-8-0 1-8-0 0-0-0 1-8-0	5-66-0 5-89-0 7-108-1 7-128-0 6-75-0 1-16-0 61-868-2	4-49-0 1-11-0 2-25-0 0-0-0 0-0-0 23-274-0 Chason PUNTING S Avg -20 3 40.6 0 7 41.2 1 2 43.1 3 3 9.6 0 5 41.0 3 1 30.2 2 3 39.0 1 2 39.0 1 3 4 3 4 3 4 3 4 3 4 3 4 3 5 3 7 0 0 1 3 7 3 7 3 7 3 7 3 7 3 7 3 7 3 7	0-0-0 0-0-0 1-8-0 0-0-0 1-7-0 0-0-0 9-142-1 3 9-142-1 3 9-142-1 3 9 1 3 1 2 0 1 3 1 2 0 1 3 1 2 0 3 1 3 2 0 1 3 1 2 0 3 1 3 2 0 1 3 1 2 0 3 1 3 2 0 1 3 1 2 0 3 1 3 1 2 1 3 1 3 1 2 1 3 1 2 1 3 1 2 1 3 1 2 1 3 1 2 1 3 1 3 1 2 1 3 1 3 1 2 1 3 1 3 1 3 1 3 1 3 1 3 1 3 1 3 1 3 1 3 1 3 1 3 1 3 1 3 1 1 3 1 1 3 1 3 1 3 1 3 1 3 1 1 1 3 1 1 1 3 1 1 1 1 1 1 1 1 1 1 1 1 1	0-0-0 1-3-0 0-0-0 4-24-0 1-(-5)-0 0-0-0 7-26-0 #39 Wikse # Yds 1 35 3 1 35 3 1 35 3 1 35 3 -	1-7-0 1-5-0 2-23-0 7-74-0 25-280-0 25-280-0 1 25-280-0 1 2 2 3 5 1 1 1 1 1 1 1 1 1 1 1 1 1
Maryland N.C. State Miami (FL)° Duke South Carolina Totals KICKING Opponent Wake Forest^ Georgia Tech Texas A&M Florida State Maryland N.C. State Miami (FL)° Duke South Carolina Totals RETURNS Opponent Wake Forest^ Georgia Tech Make ForestA Georgia Tech Texas A&M Florida State	3-29-0 2-28-0 4-56-0 0-0-0 2-15-0 16-188-2 #7 Dea Made 43 43 43 43 21 21,47,36,42 48 20,32 21,24,20 12 #93 Adams # Yds 0 0 0 0 0 0 0 0 0 0 0 0 0 0 0	1-20-0 1-4-0 3-20-0 1-9-0 3-34-0 15-125-1 an FG Missed 52,47,44 52,47,44 3 s PR #9 Avg # 2 4 0 0 0	6-64-0 1-14-0 0-0-0 0-0-0 1-8-0 0-0-0 8-86-0 8-86-0 8-86-0 8-86-0 8-86-0 8-86-0 1-8 0-0-0 0-0-0 0-0-0 1-8-0 0-0-0 0-0-0 1-8-0 0-0-0 1-8-0 0-0-0 1-8-0 0-0-0 1-8-0 0-0-0 1-8-0 0-0-0 1-8-0 0-0-0 1-8-0 0-0-0 1-8-0 0-0-0 1-8-0 0-0-0 1-8-0 0-0-0 1-8-0 1-8-0 0-0-0 1-8-0 1-8-0 0-0-0 1-8	5-66-0 5-89-0 7-108-1 7-128-0 6-75-0 1-16-0 61-868-2	$ \begin{array}{c} 4-49-0 \\ 1-11-0 \\ 2-25-0 \\ 0-0-0 \\ 0-0-0 \\ $	0-0-0 0-0-0 1-8-0 0-0-0 1-7-0 0-0-0 9-142-1 3 9-142-1 3 9-142-1 3 1 3 2 0 1 3 1 3 2 0 1 3 1 3 2 0 1 3 1 2 0 4 1 3 2 0 1 3 1 2 0 4 1 3 2 0 1 3 1 2 0 4 1 3 2 0 1 3 1 2 0 4 1 3 1 2 0 4 1 3 1 2 0 4 1 3 1 2 0 4 1 3 1 2 0 4 1 3 1 2 0 4 1 3 1 2 0 4 1 3 1 2 0 4 1 3 1 2 0 4 1 3 1 2 0 4 1 3 1 2 0 4 1 3 1 2 0 4 1 3 1 2 0 4 1 3 1 2 0 4 1 2 0 4 1 2 0 4 1 2 0 4 1 2 5 4 1 2 0 4 1 2 0 4 1 2 0 4 1 2 0 1 1 2 0 1 2 1 1 2 1 1 2 1 1 1 2 1 1 2 1 1 2 1 1 1 2 1 1 1 2 1 1 1 1 1 1 1 1 1 1 1 1 1	0-0-0 1-3-0 0-0-0 4-24-0 1-(-5)-0 0-0-0 7-26-0 #39 Wikse # Yds # Yds # Yds 1 35 3 1 35 3 Gaddis KOR Yds Avg 28 14.0 0 0 0	1-7-0 1-5-0 2-23-0 7-74-0 25-280-0 25-280-0 1 1 1 1 1 2 2 2 3 3 1 1 1 1 1 1 1 1 1 1 1 1 1
Maryland N.C. State Miami (FL) [®] Duke South Carolina Totals KICKING Opponent Wake Forest^ Georgia Tech Texas A&M Florida State Virginia Utah State Maryland N.C. State Miami (FL) [®] Duke South Carolina Totals RETURNS Opponent Wake Forest^ Georgia Tech Texas A&M Florida State Virginia Utah State	3-29-0 2-28-0 4-56-0 0-0-0 2-15-0 16-188-2 #7 Dea Made 43 43 43 43 43 43 12 #93 Adama # Yds 0 0 0 0 0 0 0 0 0 0 0 0 0 0	1-20-0 1-4-0 3-20-0 1-9-0 3-34-0 15-125-1 an FG Missed I 52,47,44 52,47,44 3 s PR #9 Avg # 2 4 0 0	6-64-0 1-14-0 0-0-0 0-0-0 1-8-0 0-0-0 8-86-0 8-86-0 8-86-0 8-86-0 8-86-0 8-86-0 1-1 1-1 1-8-0 0-0-0 1-8-0 0-0-0 1-8-0 0-0-0 1-8-0 0-0-0 1-8-0 0-0-0 1-8-0 0-0-0 1-8-0 0-0-0 1-8-0 0-0-0 1-8-0 0-0-0 1-8-0 0-0-0 1-8-0 0-0-0 1-8-0 0-0-0 1-8-0 0-0-0 1-8-0 0-0-0 1-8-0 0-0-0 1-8-0 0-0-0 1-8-0 1-8-0 0-0-0 1-8-0 1-8-0 0-0-0 1-8-0	5-66-0 5-89-0 7-108-1 7-128-0 6-75-0 1-16-0 61-868-2	4-49-0 1-11-0 2-25-0 0-0-0 0-0-0 23-274-0 Chason PUNTING S Avg -20 3 40.6 0 7 41.2 1 2 43.1 3 3 9.6 0 5 41.0 3 1 30.2 2 3 39.0 1 2 39.0 1 3 4 3 4 3 4 3 4 3 4 3 4 3 5 3 7 0 0 1 3 7 3 7 3 7 3 7 3 7 3 7 3 7 3 7	0-0-0 0-0-0 1-8-0 0-0-0 1-7-0 0-0-0 9-142-1 3 9-142-1 3 9-142-1 3 9 1 3 1 2 0 1 3 1 2 0 1 3 1 2 0 3 1 3 2 0 1 3 1 2 0 3 1 3 2 0 1 3 1 2 0 3 1 3 2 0 1 3 1 2 0 3 1 3 1 2 1 3 1 3 1 2 1 3 1 2 1 3 1 2 1 3 1 2 1 3 1 2 1 3 1 3 1 2 1 3 1 3 1 2 1 3 1 3 1 3 1 3 1 3 1 3 1 3 1 3 1 3 1 3 1 3 1 3 1 3 1 3 1 1 3 1 1 3 1 3 1 3 1 3 1 3 1 1 1 3 1 1 1 3 1 1 1 1 1 1 1 1 1 1 1 1 1	0-0-0 1-3-0 0-0-0 4-24-0 1-(-5)-0 0-0-0 7-26-0 #39 Wikse # Yds 1 35 3 1 35 3 1 35 3 1 35 3 -	1-7-0 1-5-0 2-23-0 7-74-0 25-280-0 25-280-0 1 25-280-0 1 2 2 3 3 4 4 4 4 4 4 4 4 4 4 4 4 4
Maryland N.C. State Miami (FL)° Duke South Carolina Totals KICKING Opponent Wake Forest^ Georgia Tech Texas A&M Florida State Maryland N.C. State Miami (FL)° Duke South Carolina Totals RETURNS Opponent Wake Forest^ Georgia Tech Make ForestA Georgia Tech Texas A&M Florida State	3-29-0 2-28-0 4-56-0 0-0-0 2-15-0 16-188-2 #7 Dea Made 43 43 43 43 21 21,47,36,42 48 20,32 21,24,20 12 #93 Adams # Yds 0 0 0 0 0 0 0 0 0 0 0 0 0 0 0	1-20-0 1-4-0 3-20-0 1-9-0 3-34-0 15-125-1 an FG Missed 52,47,44 52,47,44 3 s PR #9 Avg # 2 4 0 0 0	6-64-0 1-14-0 0-0-0 0-0-0 1-8-0 0-0-0 8-86-0 8-86-0 8-86-0 8-86-0 8-86-0 8-86-0 1-8 0-0-0 0-0-0 0-0-0 1-8-0 0-0-0 0-0-0 1-8-0 0-0-0 1-8-0 0-0-0 1-8-0 0-0-0 1-8-0 0-0-0 1-8-0 0-0-0 1-8-0 0-0-0 1-8-0 0-0-0 1-8-0 0-0-0 1-8-0 0-0-0 1-8-0 0-0-0 1-8-0 1-8-0 0-0-0 1-8-0 1-8-0 0-0-0 1-8	$ \begin{array}{r} 5-66-0 \\ 5-89-0 \\ 7-108-1 \\ 7.128-0 \\ 6-75-0 \\ 1-16-0 \\ \end{array} $ $ \begin{array}{r} 30 \\ # Yds \\ 5 203 \\ 6 243 \\ 7 302 \\ 7 302 \\ 7 302 \\ 7 273 \\ 6 246 \\ 4 121 \\ 8 360 \\ 5 185 \\ 8 312 \\ 6 246 \\ 4 121 \\ 8 360 \\ 5 185 \\ 8 312 \\ 6 246 \\ 4 121 \\ 8 360 \\ 5 185 \\ 8 312 \\ 6 246 \\ 4 121 \\ 8 360 \\ 5 185 \\ 8 312 \\ 6 246 \\ 4 121 \\ 8 360 \\ 5 185 \\ 8 312 \\ 6 246 \\ 4 121 \\ 8 360 \\ 5 185 \\ 8 312 \\ 6 246 \\ 4 121 \\ 8 360 \\ 5 185 \\ 8 312 \\ 6 246 \\ 4 121 \\ 8 360 \\ 5 185 \\ 8 312 \\ 6 246 \\ 4 121 \\ 8 360 \\ 5 185 \\ 8 312 \\ 6 246 \\ 4 121 \\ 8 360 \\ 5 185 \\ 8 312 \\ 6 246 \\ 4 121 \\ 8 360 \\ 5 185 \\ 8 312 \\ 6 246 \\ 4 121 \\ 8 360 \\ 5 185 \\ 8 312 \\ 6 246 \\ 4 121 \\ 8 360 \\ 5 185 \\ 8 312 \\ 6 246 \\ 4 161 \\ 6 6 265 \\ 7 1 \\ 7 277 \\ 6 246 \\ 4 161 \\ 7 277 \\ 6 246 \\ 5 185 \\ 8 312 \\ 6 246 \\ 4 161 \\ 6 6 265 \\ 7 277 \\ 6 265 \\ 7 277 \\ 6 265 \\ 7 277 \\ 6 265 \\ 6 265 \\ 7 277 \\ 6 265 \\ 7 277 \\ 6 265 \\ 7 277 \\ 7 277 \\ 6 265 \\ 7 277 \\ 7 277 \\ 6 265 \\ 7 277 \\ 7 277 \\ 7 277 \\ 6 265 \\ 7 277 \\ 7 277 \\ 6 265 \\ 7 277 \\ $	4-49-0 1-11-0 2-25-0 0-0-0 0-0-0 23-274-0 Chason PUNTINO S Avg -20 3 40.6 0 7 41.2 1 2 43.1 3 7 39.6 0 5 41.0 3 1 30.2 2 3 39.0 1 2 40.3 0 1 30.2 2 3 40.3 0 1 30.2 18 <i>#1 Currie</i> <i># Yds</i> 1 26 2 86 0 0 0 0 1 18	0-0-0 0-0-0 1-8-0 0-0-0 1-7-0 0-0-0 9-142-1 9-142-1 9-142-1 0 9-142-1 0 1 0 0 1 1 2 0 1 3 2 0 1 3 2 0 1 3 2 0 1 3 2 0 1 3 2 0 1 3 2 0 1 3 2 0 1 3 2 0 1 3 2 0 1 3 2 0 1 3 1 2 0 3 1 2 0 3 1 2 0 3 1 2 0 3 1 3 2 0 1 3 2 0 1 3 1 2 0 3 1 3 2 0 3 1 3 2 0 3 1 3 2 0 3 1 3 2 0 3 1 3 2 0 3 1 3 2 0 3 1 3 2 0 3 0 1 3 1 2 0 3 0 1 3 2 0 3 0 1 3 2 0 3 0 1 3 2 0 3 0 1 3 2 0 3 0 1 3 0 1 3 2 1 3 2 1 3 1 2 0 3 1 3 1 2 0 3 1 3 1 2 0 3 1 3 1 2 0 3 1 1 3 1 1 3 1 1 3 1 3 1 1 1 3 1 3 1 3 1 3 1 3 1 3 1 3 1 3 1 3 1 3 1 3 1 1 3 1 1 1 1 1 1 1 1 1 1 1 1 1	0-0-0 1-3-0 0-0-0 4-24-0 1-(-5)-0 0-0-0 7-26-0 7-26-0 7-26-0 7-26-0 7-26-0 1 35 3 	1-7-0 1-5-0 2-23-0 7-74-0 25-280-0 25-280-0 1 PUNTING Avg -20 50+ 5.0 1 0 5.0 1 0 5.0 1 0 5.0 1 0 5.0 1 0 5.0 1 0 5.0 1 0 5.0 1 0 5.0 1 0 5.0 1 0 5.0 1 0 5.0 1 0
Maryland N.C. State Miami (FL) [®] Duke South Carolina Totals KICKING Opponent Wake Forest^ Georgia Tech Texas A&M Florida State Virginia Utah State Maryland N.C. State Miami (FL) [®] Duke South Carolina Totals RETURNS Opponent Wake Forest^ Georgia Tech Texas A&M Florida State Virginia Utah State	3-29-0 2-28-0 4-56-0 0-0-0 2-15-0 16-188-2 #7 Dea Made 43 43 43 43 43 43 43 43 43 12 #93 Adama # Yds 0 0 0 0 0 0 0 0 0 0 0 0 0 0 1 14	1-20-0 1-4-0 1-14-0 3-20-0 1-9-0 3-34-0 15-125-1 an FG Missed 52,47,44 52,47,44 3 s PR #9 Avg # 2 14.0 4	6-64-0 1-14-0 0-0-0 0-0-0 1-8-0 0-0-0 8-86-0 #48 Furr FG Made Missed 42,23 33 37 35 3 2 Miller PR Yds Avg 72 36.0 4 1.0 0 0 86 21.5 51 12.8	5-66-0 5-89-0 7-108-1 7-128-0 6-75-0 1-16-0 61-868-2	4-49-0 1-11-0 2-25-0 0-0-0 0-0-0 23-274-0 Chason PUNTING Avg -20 3 40.6 0 7 41.2 1 2 43.1 3 40.6 0 7 41.2 1 2 43.1 3 3 9.6 0 5 41.0 3 40.3 4 5 37.0 1 2 39.0 1 3 40.3 4 5 37.0 1 2 39.0 1 2 39.0 1 2 39.0 1 2 39.0 1 2 39.0 1 3 40.3 4 5 37.0 1 3 40.3 4 5 37.0 1 2 39.0 1 2 39.0 1 3 40.3 4 5 37.0 1 3 40.3 4 5 37.0 1 2 39.0 1 3 40.3 4 5 37.0 0 1 3 40.3 4 5 37.0 0 1 3 40.3 4 5 37.0 0 0 0 0 0 0 0 0 0	0-0-0 0-0-0 1-8-0 0-0-0 1-7-0 0-0-0 9-142-1 3 9-142-1 3 9-142-1 3 1 1 1 1 1 1 1 1 1 1 1 1 1	0-0-0 1-3-0 0-0-0 4-24-0 1-(-5)-0 0-0-0 7-26-0 #39 Wikse # Yds 4 1 35 3 1 35 3 1 35 3 Gaddis KOR Yds Avg 28 14.0 0	1-7-0 1-5-0 2-23-0 7-74-0 25-280-0 25-280-0 25-280-0 25-280-0 25-280-0 25-280-0 25-280-0 25-280-0 25-280-0 25-280-0 25-280-0 25-280-0 25-280-0 25-280-0 26-20 50+
Maryland N.C. State Miami (FL) ⁹ Duke South Carolina Totals KICKING Opponent Wake Forest^ Georgia Tech Texas A&M Florida State Virginia Utah State Maryland N.C. State Miami (FL) ⁹ Duke South Carolina Totals RETURNS Opponent Wake Forest^ Georgia Tech Texas A&M Florida State Virginia Utah State Virginia Utah State	3-29-0 2-28-0 4-56-0 0-0-0 2-15-0 16-188-2 #7 Dea Made 43 43 43 21 21,47,36,42 48 20,32 21,24,20 12 #93 Adama # Yds 0 0 0 0 0 0 0 0 0 0 0 0 0 0 0	1-20-0 1-4-0 1-14-0 3-20-0 1-9-0 3-34-0 15-125-1 an FG Missed 52,47,44 52,47,44 3 s PR #9 Avg # 3 s PR #9 Avg # 3	6-64-0 1-14-0 0-0-0 0-0-0 1-8-0 0-0-0 8-86-0 #48 Furr FG Made Missed 42,23 33 37 35 33 35 3 2 Miller PR Yds Avg 72 36.0 4 1.0 0 3 3 2 Miller PR Yds Avg 72 36.0 4 1.0 0 86 21.5 51 12.8 37 12.3	5-66-0 5-89-0 7-108-1 7-128-0 6-75-0 1-16-0 61-868-2	$ \begin{array}{c} $	0-0-0 0-0-0 1-8-0 0-0-0 1-7-0 0-0-0 9-142-1 9-142-1 9 9-142-1 9 9-142-1 9 9 1 1 3 2 0 1 3 1 2 0 1 3 1 2 0 1 3 1 2 0 3 0 1	0-0-0 1-3-0 0-0-0 4-24-0 1-(-5)-0 0-0-0 7-26-0 #39 Wikse # Yds # Yds # Yds 1 35 3 1 35 3 -	1-7-0 1-5-0 2-23-0 7-74-0 25-280-0 25-280-0 1 1 1 1 1 1 1 1 1 1 1 1 1
Maryland N.C. State Miami (FL) ⁹ Duke South Carolina Totals KICKING Opponent Wake Forest^ Georgia Tech Texas A&M Florida State Virginia Utah State Maryland N.C. State Miami (FL) ⁹ Duke South Carolina Totals RETURNS Opponent Wake Forest^ Georgia Tech Texas A&M Florida State Virginia Utah State Make Forest^ Georgia Tech Texas A&M Florida State Virginia Utah State Miami (FL) ⁹	3-29-0 2-28-0 4-56-0 0-0-0 2-15-0 16-188-2 #7 Dea Made 43 43 43 43 43 43 43 12 #93 Adams # Yds 0 0 0 0 0 0 0 0 0 0 0 0 0 0 0	1-20-0 1-4-0 3-20-0 1-9-0 3-34-0 15-125-1 an FG Missed 52,47,44 52,47,44 3 s PR #9 Avg # 3 s PR 52,47,44 	6-64-0 1-14-0 0-0-0 1-8-0 0-0-0 8-86-0 #48 Furr FG Made Missed 42,23 33 37 35 3 2 Miller PR Yds Avg 72 36.0 4 1.0 0 3 -2 3 2 Miller SAVG 72 36.0 4 1.0 0 86 21.5 51 12.8 37 12.3 63 12.6	$ \begin{array}{r} 5-66-0 \\ 5-89-0 \\ 7-108-1 \\ 7.128-0 \\ 6-75-0 \\ 1-16-0 \\ \end{array} $ $ \begin{array}{r} 30 \\ 7 \\ 5 \\ 203 \\ 6 \\ 242 \\ 7 \\ 302 \\ 7 \\ $	$ \begin{array}{c} $	0-0-0 0-0-0 1-8-0 0-0-0 1-7-0 0-0-0 9-142-1 0 0 0 0 0 0 0 0 0 0 1 2 0 1 2 1 2 1 2 1 2 1 2 1 2 1 3 1 2 1 3 1 2 0 0 0 0 0 1 1 1 2 0 1 0 1 1 1 1 <td>0-0-0 1-3-0 0-0-0 4-24-0 1-(-5)-0 0-0-0 7-26-0 #39 Wikse # Yds / 1 35 3 1 35 3 1 35 3 Gaddis KOR Yds Avg 28 14.0 0</td> <td>1-7-0 1-5-0 2-23-0 7-74-0 25-280-0 25-280-0 25-280-0 25-280-0 25-280-0 25-280-0 25-280-0 25-280-0 25-280-0 25-280-0 26-20 50+ </td>	0-0-0 1-3-0 0-0-0 4-24-0 1-(-5)-0 0-0-0 7-26-0 #39 Wikse # Yds / 1 35 3 1 35 3 1 35 3 Gaddis KOR Yds Avg 28 14.0 0	1-7-0 1-5-0 2-23-0 7-74-0 25-280-0 25-280-0 25-280-0 25-280-0 25-280-0 25-280-0 25-280-0 25-280-0 25-280-0 25-280-0 26-20 50+
Maryland N.C. State Miami (FL) ⁹ Duke South Carolina Totals KICKING Opponent Wake Forest^ Georgia Tech Texas A&M Florida State Virginia Utah State Maryland N.C. State Miami (FL) ⁹ Duke South Carolina Totals RETURNS Opponent Wake Forest^ Georgia Tech Texas A&M Florida State Virginia Utah State Make Forest^ Georgia Tech Texas A&M Florida State Virginia Utah State Maryland N.C. State Miami (FL) ⁹ Duke	3-29-0 2-28-0 4-56-0 0-0-0 2-15-0 16-188-2 #7 Dea Made 43 43 43 43 43 43 43 21,47,36,42 48 20,32 21,24,20 12 #93 Adams # Yds 0 0 0 0 0 0 0 0 0 0 0 0 0 0 0	1-20-0 1-4-0 1-14-0 3-20-0 1-9-0 3-34-0 15-125-1 an FG Missed 52,47,44 52,47,44 3 s PR #9 Avg # 3 s PR #9 Avg # 	6-64-0 1-14-0 0-0-0 1-8-0 0-0-0 8-86-0 #48 Furr FG Made Missed 42,23 33 37 35 3 2 Miller PR Yds Avg 72 36.0 4 1.0 0 3 2 Miller SAU Yds Avg 72 36.0 4 1.0 0 86 21.5 51 12.8 37 12.3 63 12.6 5 2.5	$ \begin{array}{r} 5-66-0 \\ 5-89-0 \\ 7-108-1 \\ 7-128-0 \\ 6-75-0 \\ 1-16-0 \\ \end{array} $ $ \begin{array}{r} 30 \\ 4 \\ 7 \\ 5 \\ 203 \\ 6 \\ 247 \\ 7 \\ 302 \\ 7 \\ 7 \\ 7 \\ 7 \\ 7 \\ 6 \\ 247 \\ 6 \\ 242 \\ 4 \\ 161 \\ 7 \\ $	$ \begin{array}{c} $	0-0-0 0-0-0 1-8-0 0-0-0 1-7-0 0-0-0 9-142-1 9-142-1 9 9-142-1 9 9-142-1 9 9 1 1 3 2 0 1 3 1 2 0 1 3 1 2 0 1 3 1 2 0 3 0 1	0-0-0 1-3-0 0-0-0 4-24-0 1-(-5)-0 0-0-0 7-26-0 #39 Wikse # Yds # Yds # Yds 1 35 3 1 35 3 -	1-7-0 1-5-0 2-23-0 7-74-0 25-280-0 25-280-0 1 1 1 1 1 1 1 1 1 1 1 1 1
Maryland N.C. State Miami (FL) ⁹ Duke South Carolina Totals KICKING Opponent Wake Forest^ Georgia Tech Texas A&M Florida State Virginia Utah State Maryland N.C. State Miami (FL) ⁹ Duke South Carolina Totals RETURNS Opponent Wake Forest^ Georgia Tech Texas A&M Florida State Virginia Utah State Make Forest^ Georgia Tech Texas A&M Florida State Virginia Utah State Miami (FL) ⁹	3-29-0 2-28-0 4-56-0 0-0-0 2-15-0 16-188-2 #7 Dea Made 43 43 43 43 43 43 43 12 #93 Adams # Yds 0 0 0 0 0 0 0 0 0 0 0 0 0 0 0	1-20-0 1-4-0 3-20-0 1-9-0 3-34-0 15-125-1 an FG Missed 52,47,44 52,47,44 3 s PR #9 Avg # 3 s PR 52,47,44 	6-64-0 1-14-0 0-0-0 1-8-0 0-0-0 8-86-0 #48 Furr FG Made Missed 42,23 33 37 35 3 2 Miller PR Yds Avg 72 36.0 4 1.0 0 3 -2 3 2 Miller SAVG 72 36.0 4 1.0 0 86 21.5 51 12.8 37 12.3 63 12.6	$ \begin{array}{r} 5-66-0 \\ 5-89-0 \\ 7-108-1 \\ 7.128-0 \\ 6-75-0 \\ 1-16-0 \\ \end{array} $ $ \begin{array}{r} 30 \\ 7 \\ 5 \\ 203 \\ 6 \\ 242 \\ 7 \\ 302 \\ 7 \\ $	$ \begin{array}{c} $	0-0-0 0-0-0 1-8-0 0-0-0 1-7-0 0-0-0 9-142-1 0 0 0 0 0 0 0 0 0 0 1 2 0 1 2 1 2 1 2 1 2 1 2 1 2 1 3 1 2 1 3 1 2 0 0 0 0 0 1 1 1 2 0 1 0 1 1 1 1 <th>0-0-0 1-3-0 0-0-0 4-24-0 1-(-5)-0 0-0-0 7-26-0 #39 Wikse # Yds / 1 35 3 1 35 3 1 35 3 Gaddis KOR Yds Avg 28 14.0 0</th> <th>1-7-0 1-5-0 2-23-0 7-74-0 25-280-0 25-280-0 25-280-0 25-280-0 25-280-0 25-280-0 25-280-0 25-280-0 25-280-0 25-280-0 26-20 50+ </th>	0-0-0 1-3-0 0-0-0 4-24-0 1-(-5)-0 0-0-0 7-26-0 #39 Wikse # Yds / 1 35 3 1 35 3 1 35 3 Gaddis KOR Yds Avg 28 14.0 0	1-7-0 1-5-0 2-23-0 7-74-0 25-280-0 25-280-0 25-280-0 25-280-0 25-280-0 25-280-0 25-280-0 25-280-0 25-280-0 25-280-0 26-20 50+
Maryland N.C. State Miami (FL) ⁹ Duke South Carolina Totals KICKING Opponent Wake Forest^ Georgia Tech Texas A&M Florida State Maryland N.C. State Miami (FL) ⁹ Duke South Carolina Totals RETURNS Opponent Wake Forest^ Georgia Tech Texas A&M Florida State Virginia Utah State Make Forest^ Georgia Tech Texas A&M Florida State Virginia Utah State Maryland N.C. State Maryland N.C. State Miami (FL) ⁹ Duke Duke South Carolina	3-29-0 2-28-0 4-56-0 0-0-0 2-15-0 16-188-2 #7 Dea Made 43 43 43 43 43 43 43 21,47,36,42 48 20,32 21,24,20 12 #93 Adams # Yds 0 0 0 0 0 0 0 0 0 0 0 0 0 0 0	1-20-0 1-4-0 1-14-0 3-20-0 1-9-0 3-34-0 15-125-1 an FG Missed 52,47,44 52,47,44 3 s PR #9 Avg # 3 s PR #9 Avg # 	6-64-0 1-14-0 0-0-0 1-8-0 0-0-0 8-86-0 #48 Furr FG Made Missed 42,23 33 37 35 3 2 Miller PR Yds Avg 72 36.0 4 1.0 0 3 2 Miller SAU Yds Avg 72 36.0 4 1.0 0 86 21.5 51 12.8 37 12.3 63 12.6 5 2.5	$ \begin{array}{r} 5-66-0 \\ 5-89-0 \\ 7-108-1 \\ 7-128-0 \\ 6-75-0 \\ 1-16-0 \\ \end{array} $ $ \begin{array}{r} 30 \\ 4 \\ 7 \\ 5 \\ 203 \\ 6 \\ 247 \\ 7 \\ 302 \\ 7 \\ 7 \\ 7 \\ 7 \\ 7 \\ 6 \\ 247 \\ 6 \\ 242 \\ 4 \\ 161 \\ 7 \\ $	$ \begin{array}{c} $	0-0-0 0-0-0 1-8-0 0-0-0 1-7-0 0-0-0 9-142-1 0 0 0 0 0 0 0 0 0 0 1 2 0 1 2 1 2 1 2 1 3 2 1 3 1 3 1 3 1 3 1 3 1 3 1 2 0 0 0 1 0 1 0 1 0 1 0 1 1 <th>0-0-0 1-3-0 0-0-0 4-24-0 1-(-5)-0 0-0-0 7-26-0 #39 Wikse # Yds 4 1 35 3 1 35 3 1 35 3 1 35 3 1 35 3 1 35 3 1 35 3 1 35 3 1 35 3 1 35 3 1 35 3 </th> <th>1-7-0 1-5-0 2-23-0 7-74-0 25-280-0 1 1 1 1 1 1 1 1 1 1 1 1 1</th>	0-0-0 1-3-0 0-0-0 4-24-0 1-(-5)-0 0-0-0 7-26-0 #39 Wikse # Yds 4 1 35 3 1 35 3 1 35 3 1 35 3 1 35 3 1 35 3 1 35 3 1 35 3 1 35 3 1 35 3 1 35 3 	1-7-0 1-5-0 2-23-0 7-74-0 25-280-0 1 1 1 1 1 1 1 1 1 1 1 1 1
Maryland N.C. State Miami (FL) ⁹ Duke South Carolina Totals KICKING Opponent Wake Forest^ Georgia Tech Texas A&M Florida State Virginia Utah State Maryland N.C. State Miami (FL) ⁹ Duke South Carolina Totals RETURNS Opponent Wake Forest^ Georgia Tech Texas A&M Florida State Virginia Utah State Make Forest^ Georgia Tech Texas A&M Florida State Virginia Utah State Maryland N.C. State Maryland N.C. State Maryland N.C. State Maryland	3-29-0 2-28-0 4-56-0 0-0-0 2-15-0 16-188-2 #7 Dea Made 43 43 43 43 43 43 43 21 21,47,36,42 48 20,32 21,24,20 12 #93 Adama # Yds 0 0 0 0 0 0 0 0 0 0 0 0 0 0 1 14 0 0 0 0 1 14 0 0 0 0 1 0	1-20-0 1-4-0 1-14-0 3-20-0 1-9-0 3-34-0 15-125-1 an FG Missed 1 4 52,47,44 52,47,44 3 s PR #9 Avg # 2 3 s PR #9 Avg # 3 s PR 2 -	6-64-0 1-14-0 0-0-0 1-8-0 0-0-0 1-8-0 0-0-0 8-86-0 #48 Furr FG Made Missed 42,23 33 37 35 3 2 Miller PR Yds Avg 72 36.0 4 1.0 0 3 2 Miller S Yds Avg 72 36.0 4 1.0 0 86 21.5 51 12.8 37 12.3 63 12.6 5 2.5 21 10.5	$ \begin{array}{r} 5-66-0 \\ 5-89-0 \\ 7-108-1 \\ 7-128-0 \\ 6-75-0 \\ 1-16-0 \\ \end{array} $ $ \begin{array}{r} 30 \\ 4 \\ 7 \\ 5 \\ 203 \\ 6 \\ 247 \\ 7 \\ 302 \\ 7 \\ 7 \\ 7 \\ 302 \\ 7 \\ 7 \\ 7 \\ 302 \\ 7 \\ 7 \\ 7 \\ 302 \\ 7 \\ 7 \\ 302 \\ 7 \\ 7 \\ 302 \\ 7 \\ 7 \\ 302 \\ 7 \\ 7 \\ 302 \\ 7 \\ 7 \\ 302 \\ 7 \\ 7 \\ 302 \\ 7 \\ 7 \\ 302 \\ 7 \\ 7 \\ 302 \\ 7 \\ 7 \\ 302 \\ 7 \\ 302 \\ 7 \\ 302 \\ 7 \\ 302 \\ 7 \\ 302 \\ 7 \\ 302 \\ 7 \\ 302 \\ 7 \\ 302 \\ 7 \\ 302 \\ 7 \\ 302 \\ 7 \\ 302 \\ 7 \\ 302 \\ 7 \\ 302 \\ 7 \\ 302 \\ 7 \\ 302 \\ 7 \\ 7 \\ 302 \\ 7 \\ 302 \\ 7 \\ 302 \\ 7 \\ 302 \\ 7 \\ 7 \\ 302 \\ 7 \\ 302 \\ 7 \\ 7 \\ 7 \\ 302 \\ 7 \\ 7 \\ 302 \\ 7 \\ 7 \\ 302 \\ 7 \\ 302 \\ 7 \\ $	$ \begin{array}{c} $	0-0-0 0-0-0 1-8-0 0-0-0 1-7-0 0-0-0 9-142-1 9-142-1 9 9-142-1 9 9-142-1 9 9 1 1 3 2 0 1 3 1 2 0 3 0 1 0 3 0 4 0 3 0 4 0 5 5 8 5 8 5 8 5 8 5 8 5 8 5 8 5 8 5 8 5	0-0-0 1-3-0 0-0-0 4-24-0 1-(-5)-0 0-0-0 7-26-0 #39 Wikse # Yds 4 1 35 3 1 35 3 0 0 0 0 0 0 2 2.0 0 0 2 2.0 0 0 2 2.0 0	1-7-0 1-5-0 2-23-0 7-74-0 25-280-0 Avg -20 50+ Avg -20 50+ 3.0 1 0 1.0 10.0 3.0 1 0 4.134 33.5 6 6.282 47.0 3 3.76 25.3 0 0 0 3.85 28.3 0 0 0 3.85 28.3 0 0 3.85 28.3 0 0 3.85 28.3 0 0 3.85 28.3 0 0 3.85
Maryland N.C. State Miami (FL) ⁹ Duke South Carolina Totals KICKING Opponent Wake Forest^ Georgia Tech Texas A&M Florida State Virginia Utah State Maryland N.C. State Miami (FL) ⁹ Duke South Carolina Totals RETURNS Opponent Wake Forest^ Georgia Tech Texas A&M Florida State Virginia Utah State Make Forest^ Georgia Tech Texas A&M Florida State Virginia Utah State Maryland N.C. State Maryland N.C. State Miami (FL) ⁹ Duke South Carolina	3-29-0 2-28-0 4-56-0 0-0-0 2-15-0 16-188-2 #7 Dea Made 43 43 43 43 43 43 21 21,47,36,42 48 20,32 21,24,20 12 #93 Adams # Yds 0 0 0 0 0 0 0 0 0 0 0 0 1 14 0 0 0 0 1 0	1-20-0 1-4-0 1-14-0 3-20-0 1-9-0 3-34-0 15-125-1 an FG Missed 52,47,44 52,47,44 3 s PR #9 Avg # 3 s PR #9 Avg # 	6-64-0 1-14-0 0-0-0 1-8-0 0-0-0 8-86-0 #48 Furr FG Made Missed 42,23 33 37 35 3 2 Miller PR Yds Avg 72 36.0 4 1.0 0 3 2 Miller SAU Yds Avg 72 36.0 4 1.0 0 86 21.5 51 12.8 37 12.3 63 12.6 5 2.5	$ \begin{array}{r} 5-66-0 \\ 5-89-0 \\ 7-108-1 \\ 7-128-0 \\ 6-75-0 \\ 1-16-0 \\ \end{array} $ $ \begin{array}{r} 30 \\ 4 \\ 7 \\ 5 \\ 203 \\ 6 \\ 247 \\ 7 \\ 302 \\ 7 \\ 7 \\ 7 \\ 7 \\ 7 \\ 6 \\ 247 \\ 6 \\ 242 \\ 4 \\ 161 \\ 7 \\ $	$ \begin{array}{c} $	0-0-0 0-0-0 1-8-0 0-0-0 1-7-0 0-0-0 9-142-1 0 0 0 0 0 0 0 0 0 0 1 2 0 1 2 1 2 1 2 1 3 2 1 3 1 3 1 3 1 3 1 3 1 3 1 2 0 0 0 1 0 1 0 1 0 1 0 1 1 <th>0-0-0 1-3-0 0-0-0 4-24-0 1-(-5)-0 0-0-0 7-26-0 #39 Wikse # Yds 4 1 35 3 1 35 3 1 35 3 1 35 3 1 35 3 1 35 3 </th> <th>1-7-0 1-5-0 2-23-0 7-74-0 25-280-0 1 1 1 1 1 1 1 1 1 1 1 1 1</th>	0-0-0 1-3-0 0-0-0 4-24-0 1-(-5)-0 0-0-0 7-26-0 #39 Wikse # Yds 4 1 35 3 1 35 3 1 35 3 1 35 3 1 35 3 1 35 3 	1-7-0 1-5-0 2-23-0 7-74-0 25-280-0 1 1 1 1 1 1 1 1 1 1 1 1 1

⁹ - single overtime game; ^ - double overtime game; Note: **Bold** denotes a Clemson home game.

8

122



Individual Defensive Game-By-Game Stats

0	1000 D 1					and the second second	
Opponent	#93 Adams PL-Tac-TFL-Sk	#86 C. Bennett PL-Tac-TFL-Sk	#20 Billie PL-Tac-TFL-Sk	#95 Cannon PL-Tac-TFL-Sk	#44 Clark PL-Tac-TFL-Sk	#76 E. Coleman PL-Tac-TFL-Sk	#31 Dunhan PL-Tac-TFL-SI
ake Forest^	29-6-1-0	*57-3-0-0	9-3-0-0		29-3-0-0	*61-3-0-0	12-2-0-(
eorgia Tech	37-4-1-1	*20-1-0-0	12-3-0-0		37-3-0-0	*53-4-2-0	12-3-0-0
exas A&M							
	*48-4-0-0	29-5-2-0	40-6-2-0	3-0-0-0	30-1-0-0	*52-2-0-0	25-2-0-0
orida State	29-2-0-0	*53-10-2-0	33-8-1-0	3-0-0-0	36-1-0-0	*53-2-0-0	23-4-0-0
irginia	31-2-1-0	*50-3-1-0	21-1-0-0		31-2-0-0	*50-5-0-0	24-5-0-(
tah State	30-3-2-2	*27-4-2-2	*37-2-0-0	5-0-0-0	20-1-0-0	*27-5-1-1	11-3-1-0
aryland	25-4-1-1	*42-3-1-1	*50-8-0-0		27-1-0-0	*42-5-0-0	8-2-0-0
.C. State	32-2-0-0	*52-2-0-0	*60-10-1-0		23-1-0-0	*52-5-1-1	12-3-1-
liami (FL)º	33-1-1-0	*52-7-2-1	*61-7-2-0		20-0-0-0	*53-6-2-2	13-0-0-0
uke	31-3-1-1	*40-5-3-1	*44-5-1-1		20-2-1-0	*40-5-2-1	
							14-1-0-1
outh Carolina	21-4-0-0	*30-5-1-0	*43-9-2-1	4-0-0-0	21-2-0-0	*30-4-0-0	8-3-0-
otals	346-35-8-5	452-48-14-5	410-62-9-2	15-0-0-0	294-17-1-0	513-46-8-5	162-28-2-
	#99 Fountain	#24 Fudge	#12 Gaddis	#15 Gilliam	#7 Groover	#43 L. Hill	#8 T. Hi
pponent	PL-Tac-TFL-Sk	PL-Tac-PBU-Int	PL-Tac-PBU-Int	PL-Tac-PBU-Int	PL-Tac-TFL-Sk	PL-Tac-TFL-Sk	PL-Tac-PBU-In
/ake Forest^	*57-6-1-0	*87-6-1-0	7-1-0-0	0-0-0-0	29-4-1-1	*77-9-2-1	*87-4-2-
eorgia Tech	*54-4-0-0	*80-9-1-0	3-1-0-0	0-0-0-0	7-0-0-0	*74-14-3-2	*87-6-3-
		and the second					
exas A&M	*50-1-0-0	*74-7-1-0	26-1-0-0	12-0-1-0	4-0-0-0	*57-6-2-0	*72-3-0-
orida State	*53-3-0-0	*74-8-2-0	27-2-0-0	8-0-0-0	14-0-0-0	*65-13-3-1	*82-8-3-
rginia	*50-2-0-0	*67-5-0-0	22-3-0-0	14-3-0-0	24-6-0-0	*57-10-1-1	*67-6-0-
ah State	*27-6-2-1	*44-3-1-1	32-4-1-0	23-2-0-0	30-2-0-0	*42-5-1-1	*44-2-0-
aryland	*42-5-2-0	*62-4-2-1	20-3-0-0	6-3-0-0	17-3-1-0	*61-11-1-1	*63-3-3-
.C. State	*52-4-0-0	*69-7-1-1	15-1-0-0	4-1-0-0	31-2-0-0	*72-10-2-1	*82-8-1-
iami (FL)º	*53-0-0-0	*79-9-0-0	17-5-0-0	6-2-0-0	29-5-2-0	*68-11-2-0	*78-4-4-
uke	*40-2-0-0	*67-2-1-0	9-0-0-0	7-2-0-0	31-4-2-0	*57-10-1-0	*71-5-1-
outh Carolina	*30-1-0-0	*50-6-0-0	8-0-0-0	3-1-0-0	25-1-0-0	*47-7-1-0	*51-3-4-
otals	508-34-5-1	753-66-10-3	186-21-1-0	83-14-1-0	241-27-6-1	677-106-19-8	784-52-21-
	#52 Jamison	#91 McDuffie	#9 Miller	#23 Monts	#42 M. Nelson	#49 R. Nelson	#16 Nole
pponent	PL-Tac-TFL-Sk	PL-Tac-TFL-Sk	PL-Tac-PBU-Int	PL-Tac-PBU-Int	PL-Tac-PBU-Int	PL-Tac-TFL-Sk	PL-Tac-PBU-In
ake Forest^	14-2-0-0		*81-9-0-0	2-1-1-0	2-0-0-0		
eorgia Tech	39-3-1-1	27-2-0-0	*84-5-2-0	7-1-0-0	2-1-0-0	0-0-0-0	
exas A&M	9-0-0-0	24-2-0-0	*70-8-2-0	0-0-0-0	3-0-0-0	0-0-0-0	
orida State		18-0-0-0	*69-6-1-0	3-3-0-0	5-0-0-0	0-0-0	
rginia		10-1-0-0	*62-6-1-0	14-2-0-0	8-2-0-0	0-0-0-0	
tah State		9-1-0-0	*37-1-0-0	9-2-0-0	18-2-0-0	10-1-0-0	0-0-0-
aryland		8-1-0-0	*49-2-1-1	0-0-0-0	2-0-0-0	0-0-0-0	
and the second sec							
.C. State		11-2-0-0	*72-5-0-2	3-1-0-0	2-1-0-0	0-0-0-0	*******
liami (FL)º		6-1-1-0	*79-5-0-0	2-2-0-0	0-0-0-0	0-0-0-0	
luke		11-1-0-0	*67-4-1-0	3-2-0-0	0-0-0-0	0-0-0-0	0-0-0-
outh Carolina		4-1-0-0	*48-3-1-0	3-1-1-0	5-0-0-0	0-0-0	
otals	62-5-1-1	128-12-1-0	718-54-9-3	46-15-2-0	47-6-0-0	10-1-0-0	0-0-0-
	#29 Pugh	#27 R. Reese	#46 Richardson	#38 Sampson	#92 Tate	#55 Vaughn	#40 Water
ppopent	#29 Pugh PL-Tac-PBU-Int	#27 R. Reese PL-Tac-PBU-Int	#46 Richardson	#38 Sampson	#92 Tate P! -Tac-TEL-Sk	#55 Vaughn PL-Tac-TEL-Sk	#40 Water PL-Tac-TEL-S
No. mar i com	PL-Tac-PBU-Int	PL-Tac-PBU-Int	PL-Tac-TFL-Sk	PL-Tac-TFL-Sk	PL-Tac-TFL-Sk	PL-Tac-TFL-Sk	PL-Tac-TFL-S
ake Forest^	PL-Tac-PBU-Int *86-7-0-0	PL-Tac-PBU-Int 0-0-0-0	PL-Tac-TFL-Sk 0-0-0-0	PL-Tac-TFL-Sk *82-6-1-1	PL-Tac-TFL-Sk *57-3-0-0	PL-Tac-TFL-Sk 0-0-0-0	PL-Tac-TFL-S *63-8-0-
ake Forest^ eorgia Tech	PL-Tac-PBU-Int *86-7-0-0 *80-9-2-0	PL-Tac-PBU-Int 0-0-0-0 0-0-0-0	PL-Tac-TFL-Sk 0-0-0-0 0-0-0-0	PL-Tac-TFL-Sk *82-6-1-1 *73-4-0-0	PL-Tac-TFL-Sk *57-3-0-0 *53-5-0-0	PL-Tac-TFL-Sk 0-0-0-0 0-0-0-0	PL-Tac-TFL-S *63-8-0- *69-10-1-
ake Forest^ eorgia Tech	PL-Tac-PBU-Int *86-7-0-0	PL-Tac-PBU-Int 0-0-0-0	PL-Tac-TFL-Sk 0-0-0-0	PL-Tac-TFL-Sk *82-6-1-1	PL-Tac-TFL-Sk *57-3-0-0	PL-Tac-TFL-Sk 0-0-0-0	PL-Tac-TFL-S *63-8-0- *69-10-1-
ake Forest^ eorgia Tech exas A&M	PL-Tac-PBU-Int *86-7-0-0 *80-9-2-0	PL-Tac-PBU-Int 0-0-0-0 0-0-0-0	PL-Tac-TFL-Sk 0-0-0-0 0-0-0-0	PL-Tac-TFL-Sk *82-6-1-1 *73-4-0-0	PL-Tac-TFL-Sk *57-3-0-0 *53-5-0-0	PL-Tac-TFL-Sk 0-0-0-0 0-0-0-0	PL-Tac-TFL-S *63-8-0- *69-10-1- *55-6-0-
ake Forest^ eorgia Tech exas A&M orida State	PL-Tac-PBU-Int *86-7-0-0 *80-9-2-0 *84-10-1-0 *84-9-0-0	PL-Tac-PBU-Int 0-0-0-0 0-0-0-0 0-0-0-0 0-0-0-0	PL-Tac-TFL-Sk 0-0-0-0 0-0-0-0 5-1-0-0 3-1-0-0	PL-Tac-TFL-Sk *82-6-1-1 *73-4-0-0 *26-1-0-0 *32-4-1-1	PL-Tac-TFL-Sk *57-3-0-0 *53-5-0-0 *52-2-0-0 *53-4-1-0	PL-Tac-TFL-Sk 0-0-0-0 0-0-0-0 0-0-0-0 0-0-0-0	PL-Tac-TFL-S *63-8-0- *69-10-1- *55-6-0- *56-5-0-
ake Forest^ eorgia Tech exas A&M orida State irginia	PL-Tac-PBU-Int *86-7-0-0 *80-9-2-0 *84-10-1-0 *84-9-0-0 *67-10-0-0	PL-Tac-PBU-Int 0-0-0-0 0-0-0-0 0-0-0-0 0-0-0-0 0-0-0-0	PL-Tac-TFL-Sk 0-0-0-0 0-0-0-0 5-1-0-0 3-1-0-0 10-0-0-0	PL-Tac-TFL-Sk *82-6-1-1 *73-4-0-0 *26-1-0-0 *32-4-1-1 *45-7-0-0	PL-Tac-TFL-Sk *57-3-0-0 *53-5-0-0 *52-2-0-0 *53-4-1-0 *50-4-0-0	PL-Tac-TFL-Sk 0-0-0-0 0-0-0-0 0-0-0-0 0-0-0-0 0-1-0-0	PL-Tac-TFL-S *63-8-0- *69-10-1- *55-6-0- *56-5-0- *54-5-0-
ake Forest^ eorgia Tech exas A&M orida State rginia tah State	PL-Tac-PBU-Int *86-7-0-0 *80-9-2-0 *84-10-1-0 *84-9-0-0 *67-10-0-0 *53-5-1-0	PL-Tac-PBU-Int 0-0-0-0 0-0-0-0 0-0-0-0 0-0-0-0	PL-Tac-TFL-Sk 0-0-0-0 0-0-0-0 5-1-0-0 3-1-0-0 10-0-0-0 25-1-0-0	PL-Tac-TFL-Sk *82-6-1-1 *73-4-0-0 *26-1-0-0 *32-4-1-1	PL-Tac-TFL-Sk *57-3-0-0 *53-5-0-0 *52-2-0-0 *53-4-1-0 *50-4-0-0 *23-4-2-2	PL-Tac-TFL-Sk 0-0-0-0 0-0-0-0 0-0-0-0 0-1-0-0 0-0-0-0 0-0-0-0	PL-Tac-TFL-S *63-8-0- *69-10-1- *55-6-0- *56-5-0- *54-5-0- *30-5-1-
ake Forest^ eorgia Tech exas A&M orida State rginia tah State aryland	PL-Tac-PBU-Int *86-7-0-0 *80-9-2-0 *84-10-1-0 *84-9-0-0 *67-10-0-0 *53-5-1-0 *67-8-1-0	PL-Tac-PBU-Int 0-0-0-0 0-0-0-0 0-0-0-0 0-0-0-0 0-0-0-0	PL-Tac-TFL-Sk 0-0-0-0 0-0-0-0 5-1-0-0 3-1-0-0 10-0-0-0 25-1-0-0 17-2-0-0	PL-Tac-TFL-Sk *82-6-1-1 *73-4-0-0 *26-1-0-0 *32-4-1-1 *45-7-0-0	PL-Tac-TFL-Sk *57-3-0-0 *53-5-0-0 *53-4-1-0 *50-4-0-0 *23-4-2-2 *42-5-0-0	PL-Tac-TFL-Sk 0-0-0-0 0-0-0-0 0-0-0-0 0-1-0-0 0-1-0-0 0-1-0-0	PL-Tac-TFL-S *63-8-0- *69-10-1- *55-6-0- *56-5-0- *54-5-0- *30-5-1- *40-5-0-
ake Forest^ eorgia Tech exas A&M orida State rginia tah State aryland	PL-Tac-PBU-Int *86-7-0-0 *80-9-2-0 *84-10-1-0 *84-9-0-0 *67-10-0-0 *53-5-1-0	PL-Tac-PBU-Int 0-0-0-0 0-0-0-0 0-0-0-0 0-0-0-0	PL-Tac-TFL-Sk 0-0-0-0 0-0-0-0 5-1-0-0 3-1-0-0 10-0-0-0 25-1-0-0	PL-Tac-TFL-Sk *82-6-1-1 *73-4-0-0 *26-1-0-0 *32-4-1-1 *45-7-0-0	PL-Tac-TFL-Sk *57-3-0-0 *53-5-0-0 *52-2-0-0 *53-4-1-0 *50-4-0-0 *23-4-2-2	PL-Tac-TFL-Sk 0-0-0-0 0-0-0-0 0-0-0-0 0-1-0-0 0-0-0-0 0-0-0-0	PL-Tac-TFL-S *63-8-0- *69-10-1- *55-6-0- *56-5-0- *54-5-0- *30-5-1- *40-5-0-
ake Forest^ eorgia Tech exas A&M orida State irginia tah State aryland .C. State	PL-Tac-PBU-Int *86-7-0-0 *80-9-2-0 *84-10-1-0 *84-9-0-0 *67-10-0-0 *53-5-1-0 *67-8-1-0	PL-Tac-PBU-Int 0-0-0-0 0-0-0-0 0-0-0-0 0-0-0-0 0-0-0-0	PL-Tac-TFL-Sk 0-0-0-0 0-0-0-0 5-1-0-0 3-1-0-0 10-0-0-0 25-1-0-0 17-2-0-0	PL-Tac-TFL-Sk *82-6-1-1 *73-4-0-0 *26-1-0-0 *32-4-1-1 *45-7-0-0	PL-Tac-TFL-Sk *57-3-0-0 *53-5-0-0 *53-4-1-0 *50-4-0-0 *23-4-2-2 *42-5-0-0	PL-Tac-TFL-Sk 0-0-0-0 0-0-0-0 0-0-0-0 0-1-0-0 0-1-0-0 0-1-0-0	PL-Tac-TFL-S *63-8-0- *69-10-1- *55-6-0- *56-5-0- *54-5-0- *30-5-1- *40-5-0- *57-7-3-
ake Forest^ eorgia Tech exas A&M orida State rginia tah State aryland .C. State iami (FL) ^o	PL-Tac-PBU-Int *86-7-0-0 *80-9-2-0 *84-10-1-0 *84-9-0-0 *67-10-0-0 *67-8-1-0 *81-10-0-0	PL-Tac-PBU-Int 0-0-0-0 0-0-0-0 0-0-0-0 0-0-0-0 0-0-0-0 0-0-0-0	PL-Tac-TFL-Sk 0-0-0-0 0-0-0-0 5-1-0-0 3-1-0-0 10-0-0-0 25-1-0-0 17-2-0-0 14-2-0-0	PL-Tac-TFL-Sk *82-6-1-1 *73-4-0-0 *26-1-0-0 *32-4-1-1 *45-7-0-0	PL-Tac-TFL-Sk *57-3-0-0 *53-5-0-0 *52-2-0-0 *53-4-1-0 *50-4-0-0 *23-4-2-2 *42-5-0-0 *50-2-0-0	PL-Tac-TFL-Sk 0-0-0-0 0-0-0-0 0-0-0-0 0-1-0-0 0-1-0-0 0-1-0-0 0-1-0-0 0-0-0-0	PL-Tac-TFL-S *63-8-0- *69-10-1- *55-6-0- *56-5-0- *54-5-0- *30-5-1- *40-5-0- *57-7-3- *59-8-3-
pponent /ake Forest^ eorgia Tech exas A&M lorida State irginia tah State laryland .C. State liami (FL) ^o uke outh Carolina	PL-Tac-PBU-Int *86-7-0-0 *80-9-2-0 *84-10-1-0 *84-9-0-0 *67-10-0-0 *67-8-1-0 *67-8-1-0 *81-10-0-0 *82-8-0-0	PL-Tac-PBU-Int 0-0-0-0 0-0-0-0 0-0-0-0 0-0-0-0 0-0-0-0 0-0-0-0 0-0-0-0	PL-Tac-TFL-Sk 0-0-0-0 0-0-0-0 5-1-0-0 3-1-0-0 10-0-0-0 25-1-0-0 17-2-0-0 14-2-0-0 22-1-0-0	PL-Tac-TFL-Sk *82-6-1-1 *73-4-0-0 *26-1-0-0 *32-4-1-1 *45-7-0-0	PL-Tac-TFL-Sk *57-3-0-0 *53-5-0-0 *52-2-0-0 *53-4-1-0 *50-4-0-0 *23-4-2-2 *42-5-0-0 *50-2-0-0 *49-1-0-0	PL-Tac-TFL-Sk 0-0-0-0 0-0-0-0 0-0-0-0 0-1-0-0 0-1-0-0 0-1-0-0 0-1-0-0 0-1-0-0	PL-Tac-TFL-S *63-8-0- *69-10-1- *55-6-0- *56-5-0- *54-5-0- *30-5-1- *40-5-0- *57-7-3- *59-8-3- *52-8-0-
Ake Forest^ eorgia Tech exas A&M orida State irginia tah State aryland .C. State iami (FL) ⁹ uke outh Carolina	PL-Tac-PBU-Int *86-7-0-0 *80-9-2-0 *84-10-1-0 *84-9-0-0 *67-10-0-0 *67-8-1-0 *81-10-0-0 *82-8-0-0 *68-10-1-0	PL-Tac-PBU-Int 0-0-0-0 0-0-0-0 0-0-0-0 0-0-0-0 0-0-0-0 0-0-0-0	PL-Tac-TFL-Sk 0-0-0-0 0-0-0-0 5-1-0-0 3-1-0-0 10-0-0-0 25-1-0-0 17-2-0-0 14-2-0-0 22-1-0-0 10-0-0-0	PL-Tac-TFL-Sk *82-6-1-1 *73-4-0-0 *26-1-0-0 *32-4-1-1 *45-7-0-0	PL-Tac-TFL-Sk *57-3-0-0 *53-5-0-0 *52-2-0-0 *50-4-0-0 *23-4-2-2 *42-5-0-0 *50-2-0-0 *49-1-0-0 *37-3-0-0	PL-Tac-TFL-Sk 0-0-0-0 0-0-0-0 0-0-0-0 0-1-0-0 0-1-0-0 0-1-0-0 0-1-0-0	PL-Tac-TFL-S *63-8-0- *69-10-1- *55-6-0- *56-5-0- *54-5-0- *30-5-1- *40-5-0- *57-7-3- *59-8-3- *52-8-0- *43-3-1-
ake Forest^ eorgia Tech exas A&M orida State rginia tah State aryland C. State iami (FL) ^o uke outh Carolina	PL-Tac-PBU-Int *86-7-0-0 *80-9-2-0 *84-10-1-0 *84-9-0-0 *67-10-0-0 *67-8-1-0 *67-8-1-0 *82-8-0-0 *82-8-0-0 *68-10-1-0 *52-3-0-0	PL-Tac-PBU-Int 0-0-0-0 0-0-0-0 0-0-0-0 0-0-0-0 0-0-0-0 0-0-0-0 0-0-0-0	PL-Tac-TFL-Sk 0-0-0-0 5-1-0-0 5-1-0-0 10-0-0-0 25-1-0-0 17-2-0-0 14-2-0-0 22-1-0-0 7-2-0-0 10-0-0-0 7-2-0-0	PL-Tac-TFL-Sk *82-6-1-1 *73-4-0-0 *26-1-0-0 *32-4-1-1 *45-7-0-0	PL-Tac-TFL-Sk *57-3-0-0 *53-5-0-0 *52-2-0-0 *50-4-0-0 *23-4-2-2 *42-5-0-0 *49-1-0-0 *37-3-0-0 *30-1-0-0	PL-Tac-TFL-Sk 0-0-0-0 0-0-0-0 0-0-0-0 0-1-0-0 0-1-0-0 0-1-0-0	PL-Tac-TFL-S *63-8-0- *69-10-1- *55-6-0- *56-5-0- *54-5-0- *30-5-1- *40-5-0- *57-7-3- *59-8-3- *52-8-0- *43-3-1-
ake Forest^ eorgia Tech exas A&M orida State rginia ah State aryland C. State iami (FL) ^e uke buth Carolina	PL-Tac-PBU-Int *86-7-0-0 *80-9-2-0 *84-10-1-0 *84-9-0-0 *67-10-0-0 *53-5-1-0 *67-8-1-0 *82-8-0-0 *82-8-0-0 *68-10-1-0 *52-3-0-0 804-89-6-0	PL-Tac-PBU-Int 0-0-0-0 0-0-0-0 0-0-0-0 0-0-0-0 0-0-0-0 0-0-0-0 0-0-0-0 3-0-0-0 	PL-Tac-TFL-Sk 0-0-0-0 5-1-0-0 5-1-0-0 10-0-0-0 25-1-0-0 17-2-0-0 14-2-0-0 22-1-0-0 10-0-0-0 7-2-0-0 113-10-0-0	PL-Tac-TFL-Sk *82-6-1-1 *73-4-0-0 *26-1-0-0 *32-4-1-1 *45-7-0-0	PL-Tac-TFL-Sk *57-3-0-0 *53-5-0-0 *52-2-0-0 *50-4-0-0 *23-4-2-2 *42-5-0-0 *49-1-0-0 *37-3-0-0 *30-1-0-0	PL-Tac-TFL-Sk 0-0-0-0 0-0-0-0 0-0-0-0 0-1-0-0 0-1-0-0 0-1-0-0	PL-Tac-TFL-S *63-8-0- *69-10-1- *55-6-0- *56-5-0- *56-5-0- *54-5-0- *30-5-1- *40-5-0- *57-7-3- *59-8-3- *52-8-0- *43-3-1-
ake Forest^ eorgia Tech exas A&M orida State rginia ah State aryland C. State iami (FL) ^e uke buth Carolina	PL-Tac-PBU-Int *86-7-0-0 *80-9-2-0 *84-10-1-0 *84-9-0-0 *67-10-0-0 *67-8-1-0 *67-8-1-0 *82-8-0-0 *82-8-0-0 *68-10-1-0 *52-3-0-0 804-89-6-0 #32 Watkins PL-Tac-TFL-Sk	PL-Tac-PBU-Int 0-0-0-0 0-0-0-0 0-0-0-0 0-0-0-0 0-0-0-0 0-0-0-0 0-0-0-0 	PL-Tac-TFL-Sk 0-0-0-0 5-1-0-0 5-1-0-0 3-1-0-0 10-0-0-0 25-1-0-0 17-2-0-0 14-2-0-0 22-1-0-0 22-1-0-0 7-2-0-0 7-2-0-0 113-10-0-0 #81 Williamson PL-Tac-TFL-Sk	PL-Tac-TFL-Sk *82-6-1-1 *73-4-0-0 *26-1-0-0 *32-4-1-1 *45-7-0-0	PL-Tac-TFL-Sk *57-3-0-0 *53-5-0-0 *52-2-0-0 *50-4-0-0 *23-4-2-2 *42-5-0-0 *49-1-0-0 *37-3-0-0 *30-1-0-0	PL-Tac-TFL-Sk 0-0-0-0 0-0-0-0 0-0-0-0 0-1-0-0 0-1-0-0 0-1-0-0	
ake Forest^ eorgia Tech exas A&M orida State rginia tah State aryland C. State iami (FL) ^e uke buth Carolina	PL-Tac-PBU-Int *86-7-0-0 *80-9-2-0 *84-10-1-0 *84-9-0-0 *67-10-0-0 *53-5-1-0 *67-8-1-0 *82-8-0-0 *82-8-0-0 *68-10-1-0 *52-3-0-0 804-89-6-0 #32 Watkins PL-Tac-TFL-Sk 21-5-1-0	PL-Tac-PBU-Int 0-0-0-0 0-0-0-0 0-0-0-0 0-0-0-0 0-0-0-0 0-0-0-0 0-0-0-0 3-0-0-0 	PL-Tac-TFL-Sk 0-0-0-0 5-1-0-0 3-1-0-0 10-0-0-0 25-1-0-0 17-2-0-0 14-2-0-0 22-1-0-0 22-1-0-0 10-0-0-0 7-2-0-0 113-10-0-0 #81 Williamson PL-Tac-TFL-Sk 15-0-0-0	PL-Tac-TFL-Sk *82-6-1-1 *73-4-0-0 *26-1-0-0 *32-4-1-1 *45-7-0-0	PL-Tac-TFL-Sk *57-3-0-0 *53-5-0-0 *52-2-0-0 *50-4-0-0 *23-4-2-2 *42-5-0-0 *49-1-0-0 *37-3-0-0 *30-1-0-0	PL-Tac-TFL-Sk 0-0-0-0 0-0-0-0 0-0-0-0 0-1-0-0 0-1-0-0 0-1-0-0	PL-Tac-TFL-S *63-8-0- *69-10-1- *55-6-0- *56-5-0- *56-5-0- *54-5-0- *30-5-1- *40-5-0- *57-7-3- *59-8-3- *52-8-0- *43-3-1-
ake Forest^ eorgia Tech exas A&M orida State rginia tah State aryland C. State iami (FL) ^e uke buth Carolina otals	PL-Tac-PBU-Int *86-7-0-0 *80-9-2-0 *84-10-1-0 *84-9-0-0 *67-10-0-0 *53-5-1-0 *67-8-1-0 *81-10-0-0 *82-8-0-0 *82-8-0-0 *68-10-1-0 *52-3-0-0 804-89-6-0 #32 Watkins PL-Tac-TFL-Sk 21-5-1-0 19-5-2-0	PL-Tac-PBU-Int 0-0-0-0 0-0-0-0 0-0-0-0 0-0-0-0 0-0-0-0 0-0-0-0 0-0-0-0 	PL-Tac-TFL-Sk 0-0-0-0 5-1-0-0 5-1-0-0 3-1-0-0 10-0-0-0 25-1-0-0 17-2-0-0 14-2-0-0 22-1-0-0 22-1-0-0 7-2-0-0 7-2-0-0 113-10-0-0 #81 Williamson PL-Tac-TFL-Sk	PL-Tac-TFL-Sk *82-6-1-1 *73-4-0-0 *26-1-0-0 *32-4-1-1 *45-7-0-0	PL-Tac-TFL-Sk *57-3-0-0 *53-5-0-0 *52-2-0-0 *50-4-0-0 *23-4-2-2 *42-5-0-0 *49-1-0-0 *37-3-0-0 *30-1-0-0	PL-Tac-TFL-Sk 0-0-0-0 0-0-0-0 0-0-0-0 0-1-0-0 0-1-0-0 0-1-0-0	PL-Tac-TFL-S *63-8-0- *69-10-1- *55-6-0- *56-5-0- *56-5-0- *54-5-0- *30-5-1- *40-5-0- *57-7-3- *59-8-3- *52-8-0- *43-3-1-
ake Forest^ eorgia Tech exas A&M orida State rginia tah State aryland C. State iami (FL) ^e uke outh Carolina otals	PL-Tac-PBU-Int *86-7-0-0 *80-9-2-0 *84-10-1-0 *84-9-0-0 *67-10-0-0 *53-5-1-0 *67-8-1-0 *82-8-0-0 *82-8-0-0 *68-10-1-0 *52-3-0-0 804-89-6-0 #32 Watkins PL-Tac-TFL-Sk 21-5-1-0	PL-Tac-PBU-Int 0-0-0-0 0-0-0-0 0-0-0-0 0-0-0-0 0-0-0-0 0-0-0-0 0-0-0-0 	PL-Tac-TFL-Sk 0-0-0-0 5-1-0-0 3-1-0-0 10-0-0-0 25-1-0-0 17-2-0-0 14-2-0-0 22-1-0-0 22-1-0-0 10-0-0-0 7-2-0-0 113-10-0-0 #81 Williamson PL-Tac-TFL-Sk 15-0-0-0	PL-Tac-TFL-Sk *82-6-1-1 *73-4-0-0 *26-1-0-0 *32-4-1-1 *45-7-0-0	PL-Tac-TFL-Sk *57-3-0-0 *53-5-0-0 *52-2-0-0 *50-4-0-0 *23-4-2-2 *42-5-0-0 *49-1-0-0 *37-3-0-0 *30-1-0-0	PL-Tac-TFL-Sk 0-0-0-0 0-0-0-0 0-0-0-0 0-1-0-0 0-1-0-0 0-1-0-0	PL-Tac-TFL-S *63-8-0- *69-10-1- *55-6-0- *56-5-0- *56-5-0- *54-5-0- *30-5-1- *40-5-0- *57-7-3- *59-8-3- *52-8-0- *43-3-1-
ake Forest^ eorgia Tech exas A&M orida State rginia tah State aryland C. State iami (FL) [®] uke outh Carolina otals	PL-Tac-PBU-Int *86-7-0-0 *80-9-2-0 *84-10-1-0 *84-9-0-0 *67-10-0-0 *53-5-1-0 *67-8-1-0 *81-10-0-0 *82-8-0-0 *82-8-0-0 *68-10-1-0 *52-3-0-0 804-89-6-0 #32 Watkins PL-Tac-TFL-Sk 21-5-1-0 19-5-2-0	PL-Tac-PBU-Int 0-0-0-0 0-0-0-0 0-0-0-0 0-0-0-0 0-0-0-0 0-0-0-0 0-0-0-0 	PL-Tac-TFL-Sk 0-0-0-0 5-1-0-0 3-1-0-0 10-0-0-0 25-1-0-0 17-2-0-0 14-2-0-0 22-1-0-0 22-1-0-0 7-2-0-0 7-2-0-0 113-10-0-0 8#81 Williamson PL-Tac-TFL-Sk 15-0-0-0 24-4-1-1 17-3-1-1	PL-Tac-TFL-Sk *82-6-1-1 *73-4-0-0 *26-1-0-0 *32-4-1-1 *45-7-0-0	PL-Tac-TFL-Sk *57-3-0-0 *53-5-0-0 *52-2-0-0 *50-4-0-0 *23-4-2-2 *42-5-0-0 *49-1-0-0 *37-3-0-0 *30-1-0-0	PL-Tac-TFL-Sk 0-0-0-0 0-0-0-0 0-0-0-0 0-1-0-0 0-1-0-0 0-1-0-0	PL-Tac-TFL-S *63-8-0- *69-10-1- *55-6-0- *56-5-0- *54-5-0- *30-5-1- *40-5-0- *57-7-3- *59-8-3- *52-8-0- *43-3-1-
ake Forest^ eorgia Tech exas A&M orida State rginia tah State aryland C. State iami (FL) ^e uke buth Carolina otals	PL-Tac-PBU-Int *86-7-0-0 *80-9-2-0 *84-10-1-0 *84-9-0-0 *67-10-0-0 *53-5-1-0 *67-8-1-0 *82-8-0-0 *82-8-0-0 *82-8-0-0 *52-3-0-0 *52-3-0-0 25-3-0-0 25-3-0-0 32-7-0-0	PL-Tac-PBU-Int 0-0-0-0-0 0-0-0-0-0 0-0-0-0 0-0-0-0-0 0-0-0-0 0-0-0-0 0-0-0-0 0-0-0-0 0-0-0-0 0-0-0-0 0-0-0-0 0-0-0-0 0-0-0-0 0-0-0-0-0 0-0-0-0 0-0-0-0-0-0-0 0-	PL-Tac-TFL-Sk 0-0-0-0 5-1-0-0 3-1-0-0 10-0-0-0 25-1-0-0 17-2-0-0 10-0-0-0 22-1-0-0 10-0-0-0 7-2-0-0 7-2-0-0 113-10-0-0 8#81 Williamson PL-Tac-TFL-Sk 15-0-0-0 24-4-1-1 17-3-1-1 29-5-1-1	PL-Tac-TFL-Sk *82-6-1-1 *73-4-0-0 *26-1-0-0 *32-4-1-1 *45-7-0-0	PL-Tac-TFL-Sk *57-3-0-0 *53-5-0-0 *52-2-0-0 *50-4-0-0 *23-4-2-2 *42-5-0-0 *49-1-0-0 *37-3-0-0 *30-1-0-0	PL-Tac-TFL-Sk 0-0-0-0 0-0-0-0 0-0-0-0 0-1-0-0 0-1-0-0 0-1-0-0	PL-Tac-TFL-S *63-8-0- *69-10-1- *55-6-0- *56-5-0- *54-5-0- *30-5-1- *40-5-0- *57-7-3- *59-8-3- *52-8-0- *43-3-1-
ake Forest ^A eorgia Tech exas A&M orida State rginia ah State aryland C. State iami (FL) ⁹ uke outh Carolina otals	PL-Tac-PBU-Int *86-7-0-0 *80-9-2-0 *84-10-1-0 *84-9-0-0 *67-10-0-0 *53-5-1-0 *67-8-1-0 *82-8-0-0 *82-8-0-0 *82-8-0-0 *52-3-0-0 *52-3-0-0 25-3-0-0 25-3-0-0 25-3-0-0 27-5-0-0	PL-Tac-PBU-Int 0-0-0-0-0 0-0-0-0-0 0-0-0-0-0 0-0-0-0 0-0-0-0 0-0-0-0 0-0-0-0 0-0-0-0 0-0-0-0 0-0-0-0 0-0-0-0 0-0-0-0 0-0-0-0 0-0-0-0 0-0-0-0 0-0-0-0 0-0-0-0 0-0-0-0 0-0-0-0-0 0-0-0-0-0-0-0 0-	PL-Tac-TFL-Sk 0-0-0-0 5-1-0-0 3-1-0-0 10-0-0-0 25-1-0-0 17-2-0-0 14-2-0-0 22-1-0-0 22-1-0-0 7-2-0-0 7-2-0-0 113-10-0-0 #81 Williamson PL-Tac-TFL-Sk 15-0-0-0 24-4-1-1 17-3-1-1 29-5-1-1 31-1-0-0	PL-Tac-TFL-Sk *82-6-1-1 *73-4-0-0 *26-1-0-0 *32-4-1-1 *45-7-0-0	PL-Tac-TFL-Sk *57-3-0-0 *53-5-0-0 *52-2-0-0 *50-4-0-0 *23-4-2-2 *42-5-0-0 *49-1-0-0 *37-3-0-0 *30-1-0-0	PL-Tac-TFL-Sk 0-0-0-0 0-0-0-0 0-0-0-0 0-1-0-0 0-1-0-0 0-1-0-0	PL-Tac-TFL-S *63-8-0- *69-10-1- *55-6-0- *56-5-0- *54-5-0- *30-5-1- *40-5-0- *57-7-3- *59-8-3- *52-8-0- *43-3-1-
ake Forest^ eorgia Tech exas A&M orida State rginia tah State aryland C. State iami (FL) ⁹ uke outh Carolina otals pponent ake Forest^ eorgia Tech exas A&M orida State irginia tah State	PL-Tac-PBU-Int *86-7-0-0 *80-9-2-0 *84-10-1-0 *84-9-0-0 *67-10-0-0 *53-5-1-0 *67-8-1-0 *82-8-0-0 *82-8-0-0 *82-8-0-0 *52-3-0-0 *52-3-0-0 19-5-2-0 25-3-0-0 25-3-0-0 25-3-0-0 32-7-0-0 33-6-1-0	PL-Tac-PBU-Int 0-0-0-0-0 0-0-0-0-0 0-0-0-0 0-0-0-0-0 0-0-0-0 0-0-0-0 0-0-0-0 0-0-0-0 0-0-0-0 0-0-0-0 0-0-0-0 0-0-0-0 0-0-0-0 0-0-0-0-0 0-0-0-0 0-0-0-0-0-0-0 0-	PL-Tac-TFL-Sk 0-0-0-0 5-1-0-0 3-1-0-0 10-0-0-0 25-1-0-0 17-2-0-0 12-1-0-0 22-1-0-0 10-0-0-0 7-2-0-0 113-10-0-0 7-2-0-0 113-10-0-0 24-4-1-1 17-3-1-1 29-5-1-1 31-1-0-0 30-3-1-1	PL-Tac-TFL-Sk *82-6-1-1 *73-4-0-0 *26-1-0-0 *32-4-1-1 *45-7-0-0	PL-Tac-TFL-Sk *57-3-0-0 *53-5-0-0 *52-2-0-0 *50-4-0-0 *23-4-2-2 *42-5-0-0 *49-1-0-0 *37-3-0-0 *30-1-0-0	PL-Tac-TFL-Sk 0-0-0-0 0-0-0-0 0-0-0-0 0-1-0-0 0-1-0-0 0-1-0-0	PL-Tac-TFL-S *63-8-0- *69-10-1- *55-6-0- *56-5-0- *54-5-0- *30-5-1- *40-5-0- *57-7-3- *59-8-3- *52-8-0- *43-3-1-
ake Forest^ eorgia Tech exas A&M orida State rginia tah State aryland C. State iami (FL) ⁹ uke buth Carolina otals pponent ake Forest^ eorgia Tech exas A&M orida State rginia tah State	PL-Tac-PBU-Int *86-7-0-0 *80-9-2-0 *84-10-1-0 *84-9-0-0 *67-10-0-0 *53-5-1-0 *67-8-1-0 *82-8-0-0 *82-8-0-0 *82-8-0-0 *52-3-0-0 *52-3-0-0 25-3-0-0 25-3-0-0 25-3-0-0 27-5-0-0	PL-Tac-PBU-Int 0-0-0-0-0 0-0-0-0-0 0-0-0-0-0 0-0-0-0 0-0-0-0 0-0-0-0 0-0-0-0 0-0-0-0 0-0-0-0 0-0-0-0 0-0-0-0 0-0-0-0 0-0-0-0 0-0-0-0 0-0-0-0 0-0-0-0 0-0-0-0 0-0-0-0 0-0-0-0-0 0-0-0-0-0-0-0 0-	PL-Tac-TFL-Sk 0-0-0-0 5-1-0-0 3-1-0-0 10-0-0-0 25-1-0-0 17-2-0-0 14-2-0-0 22-1-0-0 22-1-0-0 7-2-0-0 7-2-0-0 113-10-0-0 #81 Williamson PL-Tac-TFL-Sk 15-0-0-0 24-4-1-1 17-3-1-1 29-5-1-1 31-1-0-0	PL-Tac-TFL-Sk *82-6-1-1 *73-4-0-0 *26-1-0-0 *32-4-1-1 *45-7-0-0	PL-Tac-TFL-Sk *57-3-0-0 *53-5-0-0 *52-2-0-0 *50-4-0-0 *23-4-2-2 *42-5-0-0 *49-1-0-0 *37-3-0-0 *30-1-0-0	PL-Tac-TFL-Sk 0-0-0-0 0-0-0-0 0-0-0-0 0-1-0-0 0-1-0-0 0-1-0-0	PL-Tac-TFL-S *63-8-0- *69-10-1- *55-6-0- *56-5-0- *54-5-0- *30-5-1- *40-5-0- *57-7-3- *59-8-3- *52-8-0- *43-3-1-
ake Forest^ eorgia Tech exas A&M orida State rginia tah State aryland C. State iami (FL) ⁹ uke outh Carolina otals pponent ake Forest^ eorgia Tech exas A&M orida State rginia tah State aryland	PL-Tac-PBU-Int *86-7-0-0 *80-9-2-0 *84-10-1-0 *84-9-0-0 *67-10-0-0 *53-5-1-0 *67-8-1-0 *82-8-0-0 *82-8-0-0 *82-8-0-0 *52-3-0-0 *52-3-0-0 19-5-2-0 25-3-0-0 25-3-0-0 25-3-0-0 32-7-0-0 33-6-1-0	PL-Tac-PBU-Int 0-0-0-0 0-0-0-0 0-0-0-0 0-0-0-0 0-0-0-0 0-0-0-0 0-0-0-0 0-0-0-0 0-0-0-0 3-1-0-0 3-1-0-0 5-0-0-0	PL-Tac-TFL-Sk 0-0-0-0 5-1-0-0 3-1-0-0 10-0-0-0 25-1-0-0 17-2-0-0 12-1-0-0 22-1-0-0 10-0-0-0 7-2-0-0 113-10-0-0 7-2-0-0 113-10-0-0 24-4-1-1 17-3-1-1 29-5-1-1 31-1-0-0 30-3-1-1	PL-Tac-TFL-Sk *82-6-1-1 *73-4-0-0 *26-1-0-0 *32-4-1-1 *45-7-0-0	PL-Tac-TFL-Sk *57-3-0-0 *53-5-0-0 *52-2-0-0 *50-4-0-0 *23-4-2-2 *42-5-0-0 *49-1-0-0 *37-3-0-0 *30-1-0-0	PL-Tac-TFL-Sk 0-0-0-0 0-0-0-0 0-0-0-0 0-1-0-0 0-1-0-0 0-1-0-0	PL-Tac-TFL-S *63-8-0- *69-10-1- *55-6-0- *56-5-0- *54-5-0- *30-5-1- *40-5-0- *57-7-3- *59-8-3- *52-8-0- *43-3-1-
ake Forest^ eorgia Tech exas A&M orida State rginia tah State aryland C. State iami (FL) ^e uke buth Carolina otals pponent ake Forest^ eorgia Tech exas A&M orida State rginia tah State aryland c. State	PL-Tac-PBU-Int *86-7-0-0 *80-9-2-0 *84-10-1-0 *84-9-0-0 *67-10-0-0 *53-5-1-0 *67-8-1-0 *81-10-0-0 *82-8-0-0 *82-8-0-0 *68-10-1-0 *52-3-0-0 *52-3-0-0 25-3-0-0 25-3-0-0 25-3-0-0 32-7-0-0 33-6-1-0 27-5-0-0	PL-Tac-PBU-Int 0-0-0-0 0-0-0-0 0-0-0-0 0-0-0-0 0-0-0-0 0-0-0-0 0-0-0-0 	PL-Tac-TFL-Sk 0-0-0-0 5-1-0-0 3-1-0-0 10-0-0-0 25-1-0-0 17-2-0-0 14-2-0-0 22-1-0-0 10-0-0-0 7-2-0-0 7-2-0-0 113-10-0-0 7-2-0-0 24-4-1-1 17-3-1-1 29-5-1-1 31-1-0-0 30-3-1-1 25-3-0-0 32-3-0-0	PL-Tac-TFL-Sk *82-6-1-1 *73-4-0-0 *26-1-0-0 *32-4-1-1 *45-7-0-0	PL-Tac-TFL-Sk *57-3-0-0 *53-5-0-0 *52-2-0-0 *50-4-0-0 *23-4-2-2 *42-5-0-0 *49-1-0-0 *37-3-0-0 *30-1-0-0	PL-Tac-TFL-Sk 0-0-0-0 0-0-0-0 0-0-0-0 0-1-0-0 0-1-0-0 0-1-0-0	PL-Tac-TFL-S *63-8-0- *69-10-1- *55-6-0- *56-5-0- *54-5-0- *30-5-1- *40-5-0- *57-7-3- *59-8-3- *52-8-0- *43-3-1-
ake Forest [^] eorgia Tech exas A&M orida State rginia tah State aryland C. State iami (FL) [®] uke buth Carolina otals pponent ake Forest [^] eorgia Tech exas A&M orida State rginia tah State aryland C. State iami (FL) [®]	PL-Tac-PBU-Int *86-7-0-0 *80-9-2-0 *84-10-1-0 *84-9-0-0 *67-10-0-0 *53-5-1-0 *67-8-1-0 *81-10-0-0 *82-8-0-0 *82-8-0-0 *68-10-1-0 *52-3-0-0 *52-3-0-0 25-3-0-0 25-3-0-0 32-7-0-0 33-6-1-0 27-5-0-0 18-1-0-0	PL-Tac-PBU-Int 0-0-0-0 0-0-0-0 0-0-0-0 0-0-0-0 0-0-0-0 0-0-0-0 	PL-Tac-TFL-Sk 0-0-0-0 5-1-0-0 3-1-0-0 10-0-0-0 25-1-0-0 17-2-0-0 14-2-0-0 22-1-0-0 10-0-0-0 7-2-0-0 113-10-0-0 7-2-0-0 113-10-0-0 24-4-1-1 17-3-1-1 29-5-1-1 31-1-0-0 30-3-1-1 25-3-0-0 32-3-2-0	PL-Tac-TFL-Sk *82-6-1-1 *73-4-0-0 *26-1-0-0 *32-4-1-1 *45-7-0-0	PL-Tac-TFL-Sk *57-3-0-0 *53-5-0-0 *52-2-0-0 *50-4-0-0 *23-4-2-2 *42-5-0-0 *49-1-0-0 *37-3-0-0 *30-1-0-0	PL-Tac-TFL-Sk 0-0-0-0 0-0-0-0 0-0-0-0 0-1-0-0 0-1-0-0 0-1-0-0	PL-Tac-TFL-S *63-8-0- *69-10-1- *55-6-0- *56-5-0- *54-5-0- *30-5-1- *40-5-0- *57-7-3- *59-8-3- *52-8-0- *43-3-1-
Ake Forest ^A eorgia Tech exas A&M lorida State irginia tah State laryland .C. State liami (FL) ⁹ uke outh Carolina otals pponent Ake Forest ^A eorgia Tech exas A&M lorida State irginia tah State laryland .C. State laryland .C. State liami (FL) ⁹ uke	PL-Tac-PBU-Int *86-7-0-0 *80-9-2-0 *84-10-1-0 *84-9-0-0 *67-10-0-0 *53-5-1-0 *67-8-1-0 *81-10-0-0 *82-8-0-0 *82-8-0-0 *68-10-1-0 *52-3-0-0 *52-3-0-0 19-5-2-0 25-3-0-0 25-3-0-0 27-5-0-0 33-6-1-0 27-5-0-0 18-1-0-0 19-5-1-0	PL-Tac-PBU-Int 0-0-0-0 0-0-0-0 0-0-0-0 0-0-0-0 0-0-0-0 0-0-0-0 	PL-Tac-TFL-Sk 0-0-0-0 5-1-0-0 3-1-0-0 10-0-0-0 25-1-0-0 17-2-0-0 14-2-0-0 22-1-0-0 10-0-0-0 7-2-0-0 113-10-0-0 7-2-0-0 113-10-0-0 24-4-1-1 17-3-1-1 29-5-1-1 31-1-0-0 30-3-1-1 25-3-0-0 32-3-2-0 31-4-1-1	PL-Tac-TFL-Sk *82-6-1-1 *73-4-0-0 *26-1-0-0 *32-4-1-1 *45-7-0-0	PL-Tac-TFL-Sk *57-3-0-0 *53-5-0-0 *52-2-0-0 *50-4-0-0 *23-4-2-2 *42-5-0-0 *49-1-0-0 *37-3-0-0 *30-1-0-0	PL-Tac-TFL-Sk 0-0-0-0 0-0-0-0 0-0-0-0 0-1-0-0 0-1-0-0 0-1-0-0	PL-Tac-TFL-S *63-8-0- *69-10-1- *55-6-0- *56-5-0- *56-5-0- *54-5-0- *30-5-1- *40-5-0- *57-7-3- *59-8-3- *52-8-0- *43-3-1-
ake Forest [^] eorgia Tech exas A&M orida State rginia tah State aryland .C. State iami (FL) [®] uke outh Carolina otals pponent ake Forest [^] eorgia Tech exas A&M orida State irginia tah State aryland .C. State iami (FL) [®]	PL-Tac-PBU-Int *86-7-0-0 *80-9-2-0 *84-10-1-0 *84-9-0-0 *67-10-0-0 *53-5-1-0 *67-8-1-0 *81-10-0-0 *82-8-0-0 *82-8-0-0 *68-10-1-0 *52-3-0-0 *52-3-0-0 19-5-2-0 25-3-0-0 32-7-0-0 33-6-1-0 27-5-0-0 18-1-0-0	PL-Tac-PBU-Int 0-0-0-0 0-0-0-0 0-0-0-0 0-0-0-0 0-0-0-0 0-0-0-0 	PL-Tac-TFL-Sk 0-0-0-0 5-1-0-0 3-1-0-0 10-0-0-0 25-1-0-0 17-2-0-0 14-2-0-0 22-1-0-0 10-0-0-0 7-2-0-0 113-10-0-0 7-2-0-0 113-10-0-0 24-4-1-1 17-3-1-1 29-5-1-1 31-1-0-0 30-3-1-1 25-3-0-0 32-3-2-0	PL-Tac-TFL-Sk *82-6-1-1 *73-4-0-0 *26-1-0-0 *32-4-1-1 *45-7-0-0	PL-Tac-TFL-Sk *57-3-0-0 *53-5-0-0 *52-2-0-0 *50-4-0-0 *23-4-2-2 *42-5-0-0 *49-1-0-0 *37-3-0-0 *30-1-0-0	PL-Tac-TFL-Sk 0-0-0-0 0-0-0-0 0-0-0-0 0-1-0-0 0-1-0-0 0-1-0-0	PL-Tac-TFL-S *63-8-0- *69-10-1- *55-6-0- *56-5-0- *54-5-0- *30-5-1- *40-5-0- *57-7-3- *59-8-3- *52-8-0- *43-3-1-

* - start; * - single overtime game; ^ - double overtime game; Note: "PL" does not include special team/offensive plays; special team tackles included; bold denotes a Clemson home game.



Security P

-	WF Wake Forest	30
me	Clemson	37
Ga	September 4, 200 Memorial Stadium • Clea	

Clemson used a last-minute drive, a two-point conversion, and two overtimes to defeat Wake Forest 37-30 in the season opener. Charlie Whitehurst found Kyle Browning for an 11-yard touchdown pass in the second overtime and the Tiger defense held Wake Forest on four downs to win a conference game on opening day for the first time since 1969.

Clemson got off to a quick start after a Whitehurst to Airese Currie 31-yard touchdown pass combined with a Justin Miller 69-yard punt return gave the Tigers a 14-3 after the opening quarter. Chansi Stuckey blocked a Ryan Plackemeier punt through the endzone for a safety and Stephen Furr from the pile on a third-and-two play and dashed 50 yards for a touchdown. After trailing 19-3, the Demon Deacons reeled off 24 unanswered points.

Whitehurst hit Stuckey on each of the first two plays of the game's most important drive to move the ball into Demon Deacon territory. The Tigers would end up taking eight snaps inside the Wake Forest 10-yard line before Yusef Kelly plunged over from a yard out to cut the Demon Deacon lead to 27-25 with 1:48 remaining. On the two-point conversion play, Whitehurst lofted a pass to Kelvin Grant in the corner of the endzone, and the sophomore receiver out-jumped the Wake Forest defender to pull down the two-pointer.

Clemson won the overtime coin toss and elected to play defense first. Wake Forest could not pick up a first down, and Wisnosky booted his third field goal of the day, this time a 38-yarder. Furr connected from 23 yards out to send the game to a second overtime period, a first in Clemson history.

The Tigers got the ball first in the second over-

Wake Fores	t 3	14	3	7	3	30
Clemson	14	5	0	8	10	37
WFU Wisn	osky 39 F	G, 1st,	4:46, 1	4-58		
CU Currie	31 pass from	n Whiteh	urst (Fu	rr kick)	, 1st, 2:0	9,7-70
CU Miller	69 punt r	eturn (F	Furr kid	ck), 1s	st, 0:00	
CU TEAM	A safety (S	tuckov	blocke	doun	t) 2nd	13:35
100	n barciy (C	luckey	DIOCKE	apan	MI CITU	10.00
	42 FG, 2nd				1), 2110,	10.00
CU Furr		d, 10:12	2, 7-18			
CU Furr 4 WFU Anders	42 FG, 2nd	d, 10:12 om Mauk	2, 7-18 (Wisnos	sky kick), 2nd, 9:5	68, 1-80
CU Furr 4 WFU Anders WFU Birgs	42 FG, 2nd ion 85 pass fr	d, 10:12 om Mauk snosky	2, 7-18 (Wisnos kick),	sky kick 2nd, (), 2nd, 9:5 5:21, 9-	68, 1-80
CU Furr 4 WFU Anders WFU Birgs WFU Wisn	42 FG, 2nd on 85 pass fr 2 run (Wis	d, 10:12 om Mauk snosky G, 3rd,	2, 7-18 (Wisnos kick), 0:04,	sky kick 2nd, (12-48), 2nd, 9:5 5:21, 9-	i8, 1-80 53
CU Furr 4 WFU Anders WFU Birgs WFU Wisn WFU Barcl	42 FG, 2nd on 85 pass fr 2 run (Wis osky 43 F0	d, 10:12 om Mauk snosky G, 3rd, Wisnos	2, 7-18 (Wisnos kick), 0:04, sky kic	sky kick 2nd, (12-48 k), 4th), 2nd, 9:5 5:21, 9- 1, 12:20	68, 1-80 53 , 3-58
CU Furr 4 WFU Anders WFU Birgs WFU Wisn WFU Barcl CU Y. Kel	42 FG, 2nd on 85 pass fr 2 run (Wis osky 43 Fo ay 50 run (d, 10:12 om Mauk snosky G, 3rd, Wisnos hitehurs	2, 7-18 (Wisnos kick), 0:04, sky kic st to Gra	sky kick 2nd, (12-48 k), 4th ant), 4), 2nd, 9:5 5:21, 9- 1, 12:20	68, 1-80 53 , 3-58
CU Furr 4 WFU Anders WFU Birgs WFU Wisn WFU Barch CU Y. Kel WFU Wisn	42 FG, 2nd on 85 pass fr 2 run (Wis osky 43 Fo ay 50 run (ly 1 run (Wi	d, 10:12 om Mauk snosky G, 3rd, Wisnos hitehurs G, 1st (2, 7-18 (Wisnos kick), 0:04, 0:04, sky kic st to Gra 0T, 4-4	sky kick 2nd, (12-48 k), 4th ant), 4), 2nd, 9:5 5:21, 9- 1, 12:20	68, 1-80 53 , 3-58

Team Statistics	WFU	CU
Rushing	54-254	35-83
Passing	10-25-156	20-41-288
Total Offense	79-410	76-371

booted a 42-yard field goal (his first career made field goal) off the left upright for a 19-3 Clemson lead.

Wake Forest came storming back, as backup quarterback Ben Mauk found Jason Anderson for an 85-yard touchdown pass, which tied for the longest pass in the history of Death Valley by an opponent. Wake Forest scored later in the quarter when Cornelius Birgs scored from two yards out.

The Wake Forest defense forced Clemson into a three-and-out on its next possession and needed only three plays to find the endzone. Chris Barclay, who rushed for 179 yards on 29 carries, broke free

2	10	Georgia Tech	28
me		Clemson	24
Ga	Mem	September 11, 200 orial Stadium • Clen	

Clemson scored on touchdown runs of 62 and 54 yards in the fourth quarter to take a 10 point lead, but could not hold on, as Georgia Tech struck twice in the final 1:50 to gain a wild 28-24 victory over Clemson in Death Valley. It was the eighth time in the last nine meetings between the two schools that time. After picking up a first down, Whitehurst dropped back and lofted a screen pass to Browning, and he raced untouched into the endzone. One Barclay run and three incomplete Cory Randolph passes gave Clemson its fourth overtime win in its history.

Currie and Stuckey became just the third tandem in Tiger history to amass at least 100 receiving yards in the same game. Anthony Waters and Miller led the Tigers with nine tackles apiece. Miller also was named ACC Defensive Back-of-the-Week for his performance.

Daniels short of the endzone on fourth-and-goal. The drive chewed up 5:48 off the clock.

In the fourth quarter, Reggie Merriweather found a hole off right tackle and dashed 62 yards untouched for his first career rushing touchdown.

The two teams again exchanged punts before the Yellow Jackets went on a five-play, 49-yard drive that ended with a Ball to Levon Thomas 19-yard touchdown pass to cut the Tiger lead to 17-14.

Clemson again answered with a long run on its third play of the ensuing drive. This time Kyle Browning ran up the middle for 54 yards, and the Tigers led by 10 with 3:18 remaining.

Georgia Tech moved the ball quickly down field

Rushing (Rush-Yards-TD)

WFU Barclay 29-179-1, Randolph 15-32, Birgs 7-31-1, Idlette 2-6, McWhite 1-6

CU Y. Kelly 19-57-1, Whitehurst 9-15, Stuckey 4-10, Currie 3-1

Passing (Cm-Att-Yards-I-TD)

 WFU
 Mauk 3-4-101-0-1, Randolph 7-21-55-0-0

 CU
 Whitehurst 20-41-288-2-2

Receiving (Rec-Yards-TD)

 WFU
 Anderson 7-139-1, Idlette 2-21, Barclay 1-(-4)

 CU
 Currie 9-152-1, Stuckey 8-112, Browning 2-10-1, Grant 1-14

	Game Stats				
Georgia Tech	7	0	0	21	28
Clemson	0	7	3	14	24

GAT C. Johnson 37 pass from Ball (Bell kick), 1st, 4:37, 8-80

CU Baham 22 pass from Whitehurst (Furr kick), 2nd, 12:49, 9-80

- CU Furr 37 FG, 3rd, 0:20, 10-74
- CU Merriweather 62 run (Furr kick), 4th, 8:19, 3-71
- GAT Thomas 19 pass from Ball (Bell kick), 4th, 4:36, 5-49
- CU Browning 54 run (Furr kick), 4th, 3:18, 3-65
- GAT C. Johnson 8 pass from Ball (Bell kick), 4th, 1:50, 8-51

GAT C. Johnson 11 pass from Ball (Bell kick), 4th, 0:11, 1-11 Attendance - 81,427

Team Statistics	GAT	CU
Team Statistics	UMI	00

the game was decided by five points or less.

Reggie Ball hit Calvin Johnson for an 11-yard touchdown pass with 11 seconds left to give the Yellow Jackets their first lead since the second quarter. Airese Currie returned the ensuing kickoff back to the Georgia Tech 31-yard line, giving the Tigers one last desperation heave into the endzone. Charlie Whitehurst's pass intended for Kelvin Grant was incomplete, which brought an end to the Tigers' sevengame home winning streak.

Georgia Tech struck first when Ball connected with a diving Johnson in the corner of the endzone from 37 yards out late in the first quarter.

Clemson went on a nine-play, 80-yard drive that culminated in a Whitehurst 22-yard touchdown pass to Curtis Baham. The teams went to the locker rooms deadlocked in a 7-7 tie.

Georgia Tech opened the second half with a 13-play drive that ended when Clemson stopped P.J.

124

and scored with 1:50 remaining, as Ball again hit Johnson on an eight-yard "jump ball." The Yellow Jackets' onside kick attempt was unsuccessful, and Clemson took over on its own 33-yard line.

Whitehurst ran for nine yards on first down, but the next two rushing attempts did not result in a first down. On fourth down with less than 25 seconds remaining, Geoff Rigsby snapped the ball low to Cole Chason. Rigsby had made 136 straight punt snaps without error. The Tiger punter could not scoop the ball, and when he fell on the ball at his own 11-yard line, Georgia Tech gained possession on downs with 16 seconds remaining.

On the next play, Ball found Johnson again in the endzone, giving Georgia Tech a bizzare victory. The Tigers were led defensively by Leroy Hill, who had 14 tackles, including three tackles for loss and two sacks. Hill was also named ACC Defensive Lineman-of-the-Week for his efforts.

Rushing	48-112	31-186
Passing	20-36-251	20-43-275
Total Offense	84-363	74-461

Rushing (Rush-Yards-TD)

- GAT Daniels 24-103, Woods 3-9, Ball 20-0, Grant 1-0
- CU Merriweather 8-90-1, Browning 5-80-1, Y. Kelly 9-28, Whitehurst 6-12, Stuckey 2-2, TEAM 1-(-26)

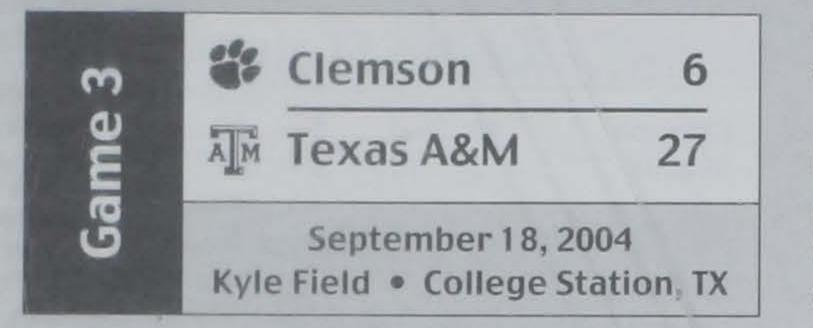
Passing (Cm-Att-Yards-I-TD)

- GAT Ball 20-36-251-1-4
- CU Whitehurst 20-42-275-2-1, Stuckey 0-1-0-0-0

Receiving (Rec-Yards-TD)

- GAT C. Johnson 8-127-3, Thomas 8-100-1, Bilbo 1-13, Grant 1-6, Woods 1-3, Daniels 1-2
- CU Currie 6-80, Grant 6-80, Baham 3-41, Hall 1-26, Stuckey 1-23, Y. Kelly 1-20, Merriweather 1-4, Browning 1-1





Clemson's first trip to play a football game in the state of Texas since 1974 was not a successful one, as Texas A&M defeated the Tigers 27-6. The Aggies benefited from four Tiger turnovers and got over 125 yards rushing from both Courtney Lewis and Reggie McNeal.

After receiving a punt, the Aggies drove 68 yards to the Tiger one-yard line. The big play of the drive was a 44-yard run by Lewis. After stopping Texas A&M twice, the Tigers could not keep Lewis out of the endzone on third and goal.

The Aggies needed only four plays to go 71 yards to produce another score. McNeal hit Jesse Woods for a 27-yard completion to the Clemson 29yard line on the drive's third play. On the following snap, Lewis ran 29 yards for his second touchdown. Clemson responded with a touchdown drive of its own on the following series. Justin Miller ran the kickoff back 41 yards. After Merriweather ran for two yards, Whitehurst found Ben Hall in the middle of the endzone, and the Clemson tight end made a nice catch between Texas A&M defenders for a 15-yard touchdown grab. Chason hit a career-long punt, this time a 52-yarder that was downed on the Texas A&M one-yard line.

It looked as though the Tigers had gained a little momentum, but it was short-lived. On the first snap from the one-yard line, McNeal hit DeQawn Mobley for 31 yards to get the Aggies out of the shadow of their own endzone. Texas A&M would end up going 99 yards on nine plays, with the drive culminating in a Jason Carter three-yard run. After Pegram's extra point was successful, the Aggies held a 24-6 lead.

The two teams exchanged punts twice and the Tigers got the ball back early in the fourth quarter, but again could not produce anything offensively. Texas A&M then went on a 10-play, 60-yard drive that took 5:32 off the clock. Pegram again came on to make a 36-yard field goal, and the Aggies had their biggest lead of the night (27-6).

Clemson moved the ball deep into Texas A&M territory with the help of two Kelvin Grant first down receptions. However, Whitehurst was picked off for the third time on the night when Mayes snatched a deflected ball at the Aggie 10-yard line. The Tigers would not see the ball again, as Texas A&M ran off the remaining 5:49, giving the Aggies a 9:32 advantage in time of possession for the game. Lewis led the Aggies with 165 rushing yards while McNeal followed with 129 yards of his own. It was the first time two opposing running backs gained over 100 yards in the same game in eight years. For the Tigers, Whitehurst completed 20 of 36 passes for 192 yards. It was the first time in nine games he did not throw for at least 200 yards.

	(Gan	nes	Stat	ts	
Clems	son	0	6	0	0	6
Texas	A&M	0	17	7	3	27
TAM	Lewis 1 r	run (Pe	gram I	kick), 2	nd, 12:43	. 8-69
TAM					2nd, 7:01	
CU	Hall 15 pass	s from W	hitehurst	(Furr kic	k failed), 2nd	1, 5:26, 4-59
TAM	Pegram	32 FG,	2nd, 2	2:13, 4	-7	

TAM Carter 3 run (Pegram kick), 3rd, 9:55, 9-99 TAM Pegram 36 FG, 4th, 8:43, 10-60 Attendance - 71,565

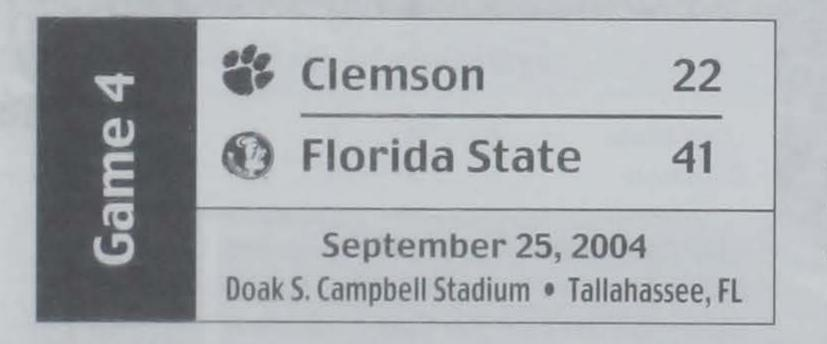
Team Statistics	CU	TAM
Rushing	27-58	53-324
Passing	20-36-192	14-26-178
Total Offense	63-250	79-502

Rushing (Rush-Yards-TD)

- CU Merriweather 8-53, Browning 7-26, D. Coleman 3-7, Whitehurst 9-(-28)
- TAM Lewis 28-165-2, McNeal 17-129, Joseph 6-23, T. Thomas 1-4, Carter 1-3-1

Passing (Cm-Att-Yards-I-TD) CU Whitehurst 20-36-192-3-1 TAM McNeal 14-26-178-0-0

To open the second half, the Tigers could only go 13 yards in five plays, resulting in another punt.



Justin Miller's NCAA record 282 kickoff return yards were not enough to lift Clemson to a win in Bowden Bowl VI, as #8 Florida State beat the Tigers 41-22 in Tallahassee. Miller also tied an NCAA record by returning two kickoffs for touchdowns.

After Xavier Beitia kicked a 29-yard field goal to give Florida State a 3-0 lead, Miller took the ensuing kickoff at his own three-yard line and raced untouched 97 yards for a touchdown. yards for a touchdown. The quick turn of events gave Florida State 14 points in just 18 seconds.

The Tigers answered the Seminole scores on their next drive, as Whitehurst opened the series with a 23-yard run to the Florida State 27. On a third down play from the 12, Whitehurst found Curtis Baham wide open for a touchdown.

Florida State took the second-half kickoff and scored on a Sexton to Chauncey Stovall 47-yard touchdown pass.

The Clemson defense forced Florida State to a three-and-out, and C.J. Gaddis blocked Chris Hall's punt out of the endzone for a safety.

On the following free kick, Miller caught the ball on his own 14-yard line and again raced 86 yards untouched for his second kickoff return for a touchdown of the day. Whitehurst was stopped just shy of the endzone on the two-point conversion attempt, and the Seminoles held on to a 24-22 lead.

Receiving (Rec-Yards-TD)

- CU Grant 7-63, Currie 5-64, Hall 2-29-1, Stuckey 2-20, Browning 2-4, Baham 1-7, Harris 1-5
- TAM Stutz 4-49, Mobley 2-41, Carter 2-23, E. Taylor 2-22, J. Woods 1-27, Joseph 1-6, Riley 1-5, T. Thomas 1-5

Game Stats							
Clem	son	7	7	8	0	22	
Florid	la State	3	14	14	10	41	
FSU	Beitia 29	FG, 1	st, 11:(00, 8-1	4		
CU	Miller 97	kickoff	return	n (Dea	n kick), 1s	t, 10:48	
FSU	Dean 2 r	un (Be	itia kic	k), 2nd	1, 4:06, 3-9	9	
FSU	Smith 41	interce	ption re	eturn (E	Beitia kick),	2nd, 3:48	
CU	Baham 12 p	Baham 12 pass from Whitehurst (Dean kick), 2nd, 1:47, 5-50					
FSU	Stovall 47 p	bass from	n Sexto	n (Beitia	kick), 3rd, 1	1:14, 10-80	
CU	TEAM sa	fety (G	addis	blocke	ed punt), 3	rd, 7:42	
CU	Miller 86 ki	ckoff ret	urn (WI	nitehurs	t rush failed	, 3rd, 7:30	
FSU	L. Washir	ngton 3	5 run (Beitia I	kick), 3rd, 3	1:20, 4-54	
FSU	Coleman	1 run	(Beitia	kick),	4th, 8:45,	10-51	
FSU	Beitia 38	FG, 4t	h, 2:10	0, 9-35	i		

After forcing a Florida State punt, the Tigers got the ball back and drove 61 yards to the Seminole 23-yard line. On a second-down play, Charlie Whitehurst was unable to handle the snap and Florida State recovered the fumble at its own 22yard line. It was the first of five turnovers, while Florida State did not commit a turnover.

Whitehurst was sacked and then fumbled the ball deep inside Clemson territory. Florida State began the next drive at the Clemson nine, and on third down, B.J. Dean scored on a two-yard run. At this point, starting quarterback Chris Rix left the game with a leg injury, bringing Wyatt Sexton into the game.

It did not take the Seminoles long to strike again, as Whitehurst was picked off by Leroy Smith on the next Tiger offensive snap. He returned it 41 Late in the third quarter, Leon Washington broke through the Tiger defense and raced down the sideline for a 35-yard touchdown run.

The Clemson offense could never get on track in the second half, and after another Chason punt, the Seminoles took over at their own 49. Florida State needed only one passing play on a scoring drive that covered 51 yards on 10 plays and chewed 4:42 off the clock. The drive culminated in a James Coleman one-yard run on fourth and goal.

Miller had 282 yards on his six kickoff returns, 34 more than any other player in NCAA history. Leroy Hill led the defense with 13 tackles and three tackles for loss. Attendance - 83,538

Team Statistics	CU	FSU
Rushing	26-85	51-186
Passing	10-26-88	20-34-184
Total Offense	52-173	85-370

Rushing (Rush-Yards-TD)

 CU D. Coleman 5-29, Whitehurst 13-27, Merriweather 5-19, Stuckey 1-13, Proctor 1-(-1), Browning 1-(-2)
 FSU Booker 20-92, L. Washington 14-76-1, Dean 2-15-1, Coleman 3-14-1, L. Lewis 2-6, Edwards 1-4, Rix 4-(-5), Sexton 5-(-16)

Passing (Cm-Att-Yards-I-TD)

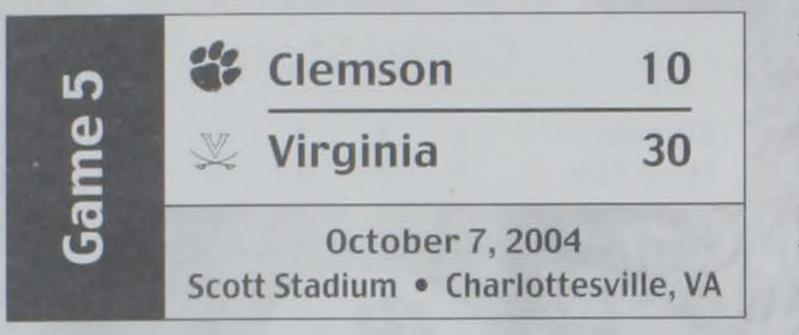
CU Whitehurst 10-24-88-3-1, Proctor 0-2-0-0-0 FSU Sexton 17-26-162-0-1, Rix 3-8-22-0-0

Receiving (Rec-Yards-TD)

 CU
 Currie 3-29, Grant 2-32, D. Coleman 2-11, Stuckey 2-4, Baham 1-12-1

 FSU
 Stovall 7-96-1, Thorpe 4-20, Booker 2-8, L. Washington 2-7, Coleman 1-14, Sam 1-14, Robinson 1-10, Reid 1-9, Dean 1-6





Clemson scored early and led after one quarter, but could not stop Virginia in the second half, as the #9 Cavaliers defeated the Tigers 30-10 on ESPN thanks to 14 third-down conversions in 20 tries.

0

The Tigers came out gunning, as three Duane Coleman runs netted 18 yards, and Charlie Whitehurst connected with Ben Hall for a 56-yard pass play to give Clemson a first-and-goal. After a run on first down, Whitehurst found Coleman for a five-yard touchdown pass.

The Cavaliers answered Clemson's score with another field goal. This time, Hughes connected from 43 yards. The key play of the drive was a Hagans completion to running back Wali Lundy for 15 yards on a third-down play.

33. Hughes came on for his third field goal of the night and again was true on a 50-yard attempt. Hughes finished 3-3 after entering the game 3-6.

The third quarter ended with Virginia leading 16-10, but the Cavaliers had the ball deep in Tiger territory. On the first play of the final quarter, Pearman scored on a two-yard run to put Virginia up 23-10 with 14:55 left to play.

Clemson picked up three first downs on its next drive, and looked ready to score and get back into the game. However, the turnover bug again bit the Tigers, as Whitehurst was intercepted by Tony Franklin at the Virginia 39.

Virginia again went on a scoring drive, this time chewing up 6:52 off the clock. The drive culminated with another Pearman two-yard touchdown run.

The Tigers got one more offensive possession, but could only move 21 yards in six plays. Virginia got the ball back with 2:53 and drained the clock for a 30-10 victory. Clemson's average start on its last six possessions was its own 15.

Game Stats								
Clem	son 10	0	0	0	10			
Virgir	nia 3	10	3	14	30			
CU	D. Coleman 5 pass	from White	hurst (D	ean kick), 1st	, 11:49, 6-80			
UVA	Hughes 21 FG	, 1st, 7:	16, 12	2-60				
CU	Dean 43 FG, 1	st, 0:25	, 8-16					
UVA	Hughes 43 FG	, 2nd, 1	1:03,	11-56				
UVA	H. Miller 3 pass fro	m Hagan	s (Hugh	ies kick), 2nd	1, 5:39, 9-58			
UVA	Hughes 50 FG	, 3rd, 3:	30, 6-	-26				
UVA	Pearman 2 rur	(Hugh	es kicl	k), 4th, 14	:55, 6-43			
UVA	Pearman 2 rur	1		. 27				
A 11-	dance - 61,833							

Team Statistics	CU	UVA
Rushing	21-45	54-239
Passing	16-28-166	14-26-225
Total Offense	49-211	80-464

Rushing (Rush-Yards-TD)

- D. Coleman 9-26, Y. Kelly 7-15, Whitehurst 3-CU 12, Stuckey 1-(-2), TEAM 1-(-6)
- Pearman 18-104-2, Lundy 20-85, Hagans 9-26, UVA

Virginia needed only nine plays to go 58 yards in the second quarter, and capped the drive with a Hagans three-yard touchdown pass to Heath Miller.

To open the second half, Virginia ran 7:35 off the clock and moved the ball 69 yards in 14 plays, but did not score, as Lundy fumbled at the Tiger six. Travis Pugh came up with Clemson's first turnover on defense during the three-game roadstand.

The Tiger defense played tough, as it bent but did not break, stopping the Cavaliers at the Clemson

9		Utah State	6
me		Clemson	35
Ga	Men	October 16, 200 norial Stadium • Cl	

Clemson used 11 sacks and a defense that yielded -20 net rushing yards in cruising to a 35-6 victory over Utah State on Homecoming. The -20 rushing yards were the fewest Clemson has ever allowed against a Division I-A opponent.

To open the second quarter, the Tigers went

The win was only the eighth in the series for Virginia, all of which have come since 1990. Clemson dropped its fourth game in a row, the first time it has suffered such a streak since 1998.

Hagans, led the Cavaliers by completing 14 of 26 passes for 225 yards and a touchdown. Pearman also amassed 104 rushing yards on 18 carries, as Virginia outgained Clemson 464-211 thanks to an 80-49 advantage in offensive plays. It was the fewest offensive plays for the Tigers since 1966.

Leroy Hill and Travis Pugh led the Tigers in tackles with 10 apiece.

Gaines Adams blocked the rugby-style punt of Leon Jackson III in the fourth quarter. Bobby Williamson fell on the ball in the endzone, and Clemson had its fourth special teams score of 2004.

The Tigers covered 32 yards in eight plays on their way to another second-half touchdown drive. Again, Clemson did not throw a pass, and the drive ended with Coleman scoring on a seven-yard touchdown run. Dean's extra point gave Clemson its largest lead of the season at 35-0.

Utah State scored on the game's final play when E.J. Reid recovered a fumble and stumbled in from one yard out. With the clock expired, no point after touchdown was attempted.

M. Johnson 5-20, H. Miller 1-6, TEAM 1-(-2)

Passing (Cm-Att-Yards-I-TD)

Whitehurst 16-28-166-1-1 CU

UVA Hagans 14-26-225-0-1

Receiving (Rec-Yards-TD)

- Currie 7-61, Hall 4-72, D. Coleman 3-13-1, CU Stuckey 1-12, Y. Kelly 1-8
- UVA Williams 5-83, H. Miller 4-55-1, Pearman 3-48, Lundy 2-39

Utah :	State	0	0	0	6	6
Clemson		0	7	14	14	35
CU	Morriwoot	her 2 ri	in (De	an kicl	<), 2nd, 10:	28 10-78
00	Mentweat	1101211	111 (000	annio	y cita, ion	20,1010
					ck), 3rd, 7	
CU	Merriwea	ther 4	run (D	ean ki		:37, 9-58
CU CU	Merriwea Whitehurs	ther 4 i st 1 rur	run (D n (Dea	ean ki In kick	ck), 3rd, 7	:37, 9-58 5, 4-46
	Merriwea Whitehurs Williamson	ther 4 i st 1 rur 0 blocke	run (D n (Dea ed pun	ean ki in kick treturn	ck), 3rd, 7), 3rd, 2:55	:37, 9-58 5, 4-46 4th, 10:18

Team Statistics	USU	CU
Rushing	30-(-20)	48-200
Passing	16-31-159	15-24-179

78 yards in 10 plays, with three of the 10 plays going for 15 yards or more. Charlie Whitehurst hit Michael Collins for a 17-yard pass, Reggie Merriweather had a 20-yard run, and Duane Coleman caught a pass for 20 yards. The drive ended when Merriweather scored from two yards out on third-and-goal.

Clemson forced Utah State to a three-and-out to open the second half and quickly went to work. Whitehurst scrambled for 26 yards for the longest run of his career, and Merriweather scored his second touchdown of the day from four yards out.

The Aggies again had trouble moving the ball and punted back to the Tigers. Clemson again went on a scoring drive, this time needing only four plays to go 46 yards. The big play on the drive was a Whitehurst to Airese Currie pass for 39 yards. Whitehurst ended the drive when he ran around right end for a one-yard touchdown run.

126

Michael Collins, who had only four career receptions and none in 2004 entering the game, led the team with six catches for 64 yards. Merriweather and Coleman combined for 166 rushing yards and three touchdowns, as Clemson rushed for 200 yards for the first time in 2004.

Coming into the game, no Tiger starting defensive lineman had a sack. The foursome of Charles Bennett, Eric Coleman, Maurice Fountain, and Trey Tate combined for six sacks, and the 11 total by the Tigers was one off the school record set against Furman in 1996.

The Tiger defense limited the Aggies to just two conversions in 13 attempts on third down. Clemson also held Utah State to just 139 yards of total offense, 73 of which came on the final drive with the Tigers' second and third-string defense on the field. It was the best total defense by a Tiger team against a Division I opponent since 1996.

Total Offense	61-139	72-379
and the second		

Rushing (Rush-Yards-TD)

- USU Forbes 11-31, Jackson III 5-7, McKinney 1-2, Reid 0-1-1, Lovelace 1-0, Cox 12-(-61)
- Merriweather 18-84-2, D. Coleman 21-82-1, CU Whitehurst 6-26-1, Y. Kelly 2-7, Browning 1-1

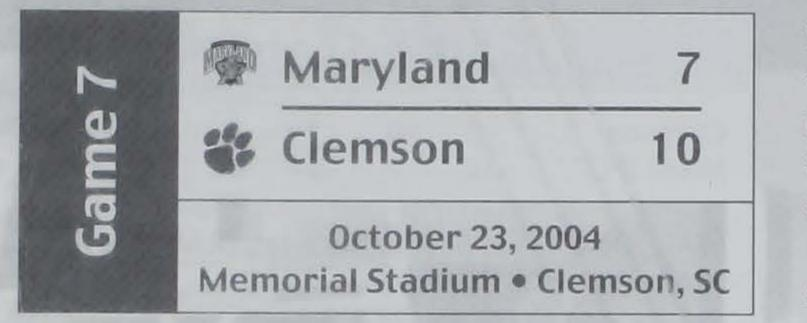
Passing (Cm-Att-Yards-I-TD)

- USU Cox 12-23-90-0-0, Jackson III 3-4-63-0-0, Crivello 1-3-6-0-0, Shields 0-1-0-1-0
- Whitehurst 15-23-179-2-0, Proctor 0-1-0-0-0 CU

Receiving (Rec-Yards)

- USU Robinson 4-85, Hicks 3-23, Pennyman 3-17, Forbes 3-3, Lovelace 1-13, Bohm 1-9, Stephens 1-9
- Collins 6-64, Curvie 5-66, Baham 3-29, D. CU Coleman 1-20





Reggie Merriweather scored on a two-yard touchdown run with 23 seconds left after Charlie Whitehurst completed 4-5 passes in the final 2:50 to give Clemson a 10-7 come-from-behind win over Maryland in Death Valley. It was the first time the Tigers defeated the Terrapins since 2000. It was also Maryland's first loss in 31 games under Head Coach Ralph Friedgen when leading at halftime.

In a game that featured two programs known for their offensive prowess, the defenses took over. The teams combined for only 400 yards of offense.

In the first quarter, two Whitehurst to ACC-leading-receiver Airese Currie passes gained 28 yards for the Tigers before the Terrapins forced a punt. David Holloway busted through the protection and blocked Cole Chason's punt at the Clemson 17-yard line. It was Chason' first punt-block of 2004. yard line to the Clemson 21. The drive took 15 plays and drained 6:38 off the clock. However, the Terrapins came up empty on the drive, as Novak missed a 38-yard field-goal attempt, the first miss by a Tiger opponent in 11 tries in 2004.

The Tigers took over with 7:30 on the clock and went on their longest drive of the year. Clemson moved 73 yards in 18 plays in a drive that lasted 7:21. The Tigers converted two third downs and one fourth down on the drive. However, Clemson had to settle for a field goal, as Jad Dean drilled a 21-yard field goal to give Clemson its first points.

Whitehurst completed four of five passes on Clemson's final drive of the game, with the big play coming on an 18-yard connection with Currie. On a first-and-goal play from the two, Merriweather was able to get the ball across the goal line, and Clemson led for the first time all day with only 23 seconds left on the clock. The drive was helped on a crucial pass interference call in the endzone on third-andgoal.

After Dean kicked the ball to the back of the

Game Stats							
Maryland	7	0	0	0	7		
Clemson	0	3	0	7	10		

UMD Allen 1 run (Novak kick), 1st, 7:12, 6-17
 CU Dean 21 FG, 2nd, 0:09, 18-73
 CU Merriweather 2 run (Dean kick), 4th, 0:23, 8-58
 Attendance - 76,603

Team Statistics	UMD	CU
Rushing	37-83	40-36
Passing	14-31-111	14-31-170
Total Offense	68-194	71-206

Rushing (Rush-Yards-TD)

- UMD Maldonado 11-39, Statham 11-27, Lattimore 4-11, Allen 10-8-1, TEAM 1-(-2)
- CU Merriweather 17-60-1, D. Coleman 9-27, Currie 1-(-6), TEAM 3-(-8), Stuckey 1-(-15), Whitehurst 9-(-22)

Passing (Cm-Att-Yards-I-TD)

JMD	Statham 14-31-111-2-0
211	Whitehurst 14 21 170.0.0

Maryland needed six plays to move 17 yards, and ended the drive with a one-yard Josh Allen touchdown run.

Clemson gained one first down on its next drive before the punting contest began. Each of the next four offensive drives in the quarter ended in punts.

Maryland got its offense rolling early in the second quarter, moving the ball from its own 19-

8	S N.C. State	20
me	Clemson	26
Ga	October 30, Memorial Stadium	

Clemson turned six N.C. State turnovers into 16 points to win the 24th edition of the Textile Bowl 26-20. It was the seventh game in the last eight meetings between the two teams that was decided by eight points or less.

After a Tiger turnover in its own territory, the Clemson defense was able to hold N.C. State out of endzone, Maryland began the next drive at its own 20. Joel Statham's first pass was intercepted by Miller, and Clemson had its second ACC win of the year.

Whitehurst completed 14 of 31 passes for 170 yards. Merriweather added 60 yards on the ground for the Tigers on 17 attempts including the winning score. The Tiger defense, which yielded under 200 yards for the second straight week, was led by Leroy Hill, who had 11 tackles. Maurice Fountain added two tackles for loss as well.

N.C. State had two touchdowns called back because of illegal procedure penalties, and the drive ended with Justin Miller intercepting Davis in the endzone.

The Tiger defense forced a three-and-out to begin the second half, and after Miller returned a punt 15 yards, Clemson began the drive in Wolfpack territory. After a another third-down conversion, Whitehurst hit Currie for 24 yards and a touchdown.

The Clemson defense again made a stand, as Jamaal Fudge intercepted a Davis pass on the next drive and returned it to the Tiger 42. A personal foul penalty against N.C. State moved the ball into Wolfpack territory, and after moving 13 yards, Dean hit his second field goal of the day. The 47-yarder by Dean gave the Tigers a 10-point lead. CO whitehurst 14-31-170-0-0

Receiving (Rec-Yards)

- UMD Parson 5-35, Fenner 4-35, Maldonado 1-14, Suter 1-13, Walker 1-7, Davis 1-4, Weatherly 1-3
- CU Currie 5-89, Grant 4-49, Collins 1-14, Stuckey 1-7, D. Coleman 1-4, Harris 1-4, Merriweather 1-3

Game Stats								
N.C. 9	State	3	7	7	3	20		
Clem	son	3	7	13	3	26		
NCS	S Deraney 28 FG, 1st, 12:57, 5-10							
CU	Dean 21	FG, 1s	t, 9:51	, 9-76				
CU	E. Colema	n 20 inter	rception	n return (Dean kick),	2nd, 12:15		
NCS	R. Davis 5	pass from	J. Davis	(Derane	y kick), 2nd,	6:41, 13-80		
CU	Currie 24 p	ass from	Whiteh	urst (Dea	n kick), 3rd,	11:05, 7-49		
CU	Dean 47	FG, 3rd	d, 6:58	3, 7-13				
CU	Dean 36	FG, 3rd	d, 4:54	1, 4-6				
NCS	R. Davis	10 run	(Dera	ney kic	k), 3rd, 2	:52, 6-80		
CU	Dean 42	FG, 4th	n, 8:50), 12-40)			
NCS	Deraney	44 FG,	4th, 6	6:02, 8-	39			
Attend	dance - 77	,399						

the endzone, and John Deraney kicked a 28-yard field goal for the first points of the day.

Whitehurst and the Tiger offense responded by moving the ball 76 yards in nine plays down to the N.C. State three. The drive stalled and Jad Dean connected on a 21-yard field goal to tie the score.

After a Tiger punt, the Wolfpack started their drive at their own 14-yard line. After picking up a first down, quarterback Jay Davis escaped pressure from the Tiger defensive line and tried to get the ball to his running back. However, the pass was intercepted by defensive tackle Eric Coleman and returned 20 yards for a touchdown.

The Wolfpack came storming back, as Davis led his team on a 13-play, 80-yard drive that culminated in a five-yard pass to Reggie Davis.

The Wolfpack took over again with 2:48 to play and moved as close as the Clemson 24-yard line. Whitehurst led the Tigers on a 12 play, 40-yard drive that again ended with a field goal by Dean. The sophomore's fourth field goal of the day, this time from 42 yards, put Clemson back up by two scores with 8:50 to play.

The Wolfpack again answered a Clemson score with a score of their own. This time it was in the form of a Deraney field goal from 44 yards away.

Davis directed the Wolfpack down to the Clemson 11-yard line with under 30 seconds to play. After three incomplete passes, N.C. State faced a fourth down with eight seconds to play. Charles Bennett intercepted Davis at the four-yard line in what was the Wolfpack's sixth turnover of the day.

Tramaine Billie, Leroy Hill, and Travis Pugh each had 10 tackles apiece, while Anthony Waters had a team-high three tackles for loss. Hill also had a sack for the fifth-straight game, tying a Tiger record.

Team Statistics	NCS	CU
Rushing	35-126	34-82
Passing	24-45-255	15-34-185
Total Offense	80-381	68-267

Rushing (Rush-Yards-TD)

 NCS
 Blackman 11-90, McLendon 12-31, R. Davis 6-25-1, B. Washington 2-(-3), J. Davis 4-(-17)

 CU
 Merriweather 14-49, D. Coleman 10-35, Miller 1-3, TEAM 1-(-1), Whitehurst 8-(-4)

Passing (Cm-Att-Yards-I-TD)

NCS J. Davis 24-45-255-5-1 CU Whitehurst 14-33-183-0-1, Miller 1-1-2-0-0

Receiving (Rec-Yards-TD)

- NCS T. Williams 8-82, Clark 3-39, Hall 3-30, R. Washington 3-18, Ritcher 2-12, Dunlap 1-35, Hicks 1-18, Barrett 1-11, Blackman 1-5, R. Davis 1-5-1
- CU Currie 7-108-1, Baham 2-28, D. Coleman 1-14, Harris 1-12, Grant 1-11, Hall 1-8, Harrell 1-2, Whitehurst 1-2





Clemson scored 21 unanswered points and held Miami (FL) scoreless in the second half to upset the #10 Hurricanes 24-17 in overtime at the Orange Bowl. The win was Clemson's third win over a top-10 team in the past two seasons. The Tigers also improved to 5-0 all time in overtime games.

The game did not start out well for the Tigers, as Frank Gore scored on a 23-yard touchdown run on the game's opening drive. It took the Hurricanes only five plays to move 68 yards in 2:04.

The Tigers were forced to punt on their first drive of the night, and again the Hurricanes wasted little time getting on the scoreboard. John Peattie connected on a 35-yard field goal. long. Reggie Merriweather busted through the line on the next play for 27 yards and a touchdown.

The Tigers moved the ball to the Hurricane nine yard-line and faced a fourth-and-two. Tommy Bowden reached into his bag of tricks, as Dean took an over-the-shoulder pitch from holder Cole Chason on a fake field goal and ran to the Miami three-yard line. Merriweather barreled into the endzone on the next play to tie the score at 17-17.

Neither team scored during the remainder of regulation, and the game moved into overtime. Miami won the toss and elected to play defense first. After a pass interference penalty in the endzone moved the ball to the Hurricane 11 yard-line, Whitehurst found Currie at the Miami two, just shy of a first down. Merriweather scored his third touchdown of the night on the next play.

Brock Berlin hit Roscoe Parrish for 20 yards down to the Clemson 10. Tyrone Moss ran for five yards, and two incomplete Berlin passes brought up a fourth down. Berlin's last gasp throw into the endzone sailed wide of Lance Leggett. The Tiger defense had 17 tackles for loss on the night, tied for second-most in a game in Tiger history. Eric Coleman also added two of the team's four sacks and was named the ACC Co-Defensive Lineman-of-the-Week.

Clem	son	3	0	7	7	7	24
Miam	ii (FL)	10	7	0	0	0	17
MIA	Gore 23	3 run (Pe	attie k	ick), 1	st, 12:	56, 5-6	8
MIA	Peattie	35 FG, 1	lst, 6:0)7, 13-	49		
CU	Dean 4	8 FG, 1s	t, 2:52	, 8-43			
MIA	Gore 14	4 run (Pe	attie k	ick), 2	nd, 0:1	9, 8-6	7
CU	Merriwe	eather 27	run (E)ean ki	ck), 3r	d, 8:00	, 7-76
CU	Merriwe	eather 1 r	run (De	ean kic	k), 4th	, 13:47	, 8-50
					1. 5. 2.4	t OT, 4	0.0

Team Statistics	CU	MIA
Rushing	36-113	38-101
Passing	21-37-258	22-46-245
Total Offense	73-371	84-346

Rushing (Rush-Yards-TD)

- CU Merriweather 20-114-3, Dean 1-6, Currie 1-4, Y. Kelly 1-2, D. Coleman 6-0, TEAM 1-(-1), Whitehurst 6-(-12)
- MIA Gore 20-105-2, T. Moss 7-15, Hester 2-12, Hill

The Clemson offense got on track on its next possession, moving 43 yards in eight plays. The 20,000th point in Clemson history was recorded by Jad Dean when he made a 48-yard field goal.

Miami got the ball back after a Clemson punt with 1:47 left in the first half, and Gore scored again on a 14-yard run to give the Hurricanes a 17-3 lead with just 19 seconds left before halftime.

Each team was forced to punt on their first drive of the second half. On Clemson's next possession, Whitehurst hit Currie for 37 yards on a third-and-

10	Clemson	13
ne	Duke	16
Gam	November 13 Wallace Wade Stadium	

Matt Brooks' 53-yard field goal sailed through the uprights as time expired to give Duke a 16-13 come-from-behind victory over Clemson. The Blue Devils scored 10 points in the final 1:21 to beat the Tigers for the first time since 1998.

In the first quarter, Clemson moved 66 yards in eight plays, and the drive ended in a Jad Dean 20-yard field goal. The key play on the drive was a Charlie Whitehurst 40-yard pass to Airese Currie. Clemson had not played in the Orange Bowl since winning its only national title on January 1, 1982 by beating Nebraska 22-15. It was Miami's first loss at home against a league opponent since 1998. It was also only Miami's third loss in their last 177 games when leading after three quarters.

46-yard line with 4:25 remaining. Mike Schneider completed five of six passes and hit Ronnie Drummer for a four-yard touchdown pass with 1:21 left in the game. Leroy Hill was injured and did not play on the final two Blue Devil drives.

Clemson began its next drive at its 26-yard line. On the first play of the drive, Whitehurst threw over the middle for Michael Collins, but Collins was on the ground when Deonto McCormick came up with an interception at the 50. He returned it eight yards to the Tiger 42.

Three passes gained six yards to the Clemson 36-yard line to set up Brooks. The Tigers used two of their three timeouts to try and ice Brooks, but it did not work, as he was good on his third-straight attempt of the day, and Clemson saw its chances at winning season in the conference fade away. The 53-yarder was a career long for the senior kicker. Merriweather led the Tiger rushing attack with 76 yards on 18 carries. Currie caught a game-high six passes for 75 yards and went over the 2,000yard mark for his career. The Clemson defense played well, as it allowed only 21 yards rushing and 234 total yards, while Duke had an average starting field position at its own 43. The rushing defense tied for the best by a Tiger team over the last 25 years in a loss. Clemson also had 14 tackles for loss and five sacks. Travis Pugh and Hill each had 10 tackles to lead the Tigers. The loss was Clemson's fourth in its last eight trips to Durham. It was also the seventh time in 2004 that the team that lost the 2003 game gained revenge by winning in 2004.

2-9, TEAM 1-(-2), Berlin 6-(-38)

Passing (Cm-Att-Yards-I-TD)

CU Whitehurst 21-37-258-1-0

MIA Berlin 22-46-245-0-0

Receiving (Rec-Yards)

- CU Currie 7-128, Baham 4-56, Merriweather 4-24, D. Coleman 3-20, Grant 2-25, Stuckey 1-5
- MIA Parrish 6-93, Jolla 4-43, Ortega 4-17, Gore 2-36, S. Moss 2-25, Jenkins 2-17, Everett 1-17, Hill 1-(-3)

Clems	on s	3	3	0	7	13
Duke		5	0	0	10	16
CU	Dean 20 FG,	1st,	9:10	, 8-66		
DUK Brooks 27 FG, 1st, 4:10, 11-59						
DUK	Brooks 21 FC	G, 19	st, 2:3	9, 5-1	5	
CU	Dean 32 FG,	2nd	1, 13:0)4, 12	-60	
CU	Merriweather	3 ru	n (De	an kicl	k), 4th, 12:	57, 11-76
DUK	Drummer 4 pass	from	Schnei	der (Bro	oks kick), 4th	, 1:21, 7-54
DUK	Brooks 53 FC	~ 1+	h 0.0	0 1 6		

Team Statistics	CU	DUK
Rushing	35-133	38-21

Duke answered the Tiger score with a field goal of its own, as Brooks connected from 27 yards out.

Clemson then fumbled the ensuing kickoff and the Blue Devils recovered the ball at the Tiger 19. Brooks hit his second field goal of the day, this time from 21 yards away.

The Tigers came back with a field goal of their own when Dean drilled a 32-yarder 1:56 into the second quarter. Reggie Merriweather carried six times on the drive for 46 yards.

The final quarter began with Clemson on its only touchdown drive of the day. It was a scoring march that covered 76 yards in 11 plays and ended with a Merriweather three-yard touchdown run.

The two defenses began to take over, as each team punted twice before Duke took over at its own

128

Passing	12-27-117	20-32-213
Total Offense	62-250	70-234

Rushing (Rush-Yards-TD)

- CU Merriweather 18-76-1, D. Coleman 7-35, Whitehurst 6-21, Currie 1-9, Stuckey 1-5, Miller 1-(-1), TEAM 1-(-12)
- DUK Dargan 19-25, Drummer 4-7, Boyle 4-5, Dapolito 2-2, Schneider 9-(-18)

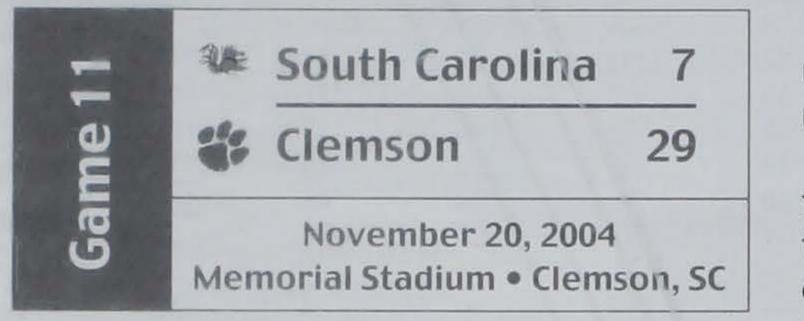
Passing (Cm-Att-Yards-I-TD)

CU Whitehurst 12-26-117-2-0, Stuckey 0-1-0-0-0 DUK Schneider 20-31-213-0-1, Dargan 0-1-0-1-0

Receiving (Rec-Yards-TD)

- CU Currie 6-75, Stuckey 2-23, D. Coleman 1-9, Collins 1-8, Hall 1-7, Merriweather 1-(-5)
- DUK Drummer 5-40-1, Wright 4-66, A. Roland 4-38, Patrick 3-42, C. Thompson 2-12, Elliott 1-15, Boyle 1-0





Clemson scored 14 early points and only allowed South Carolina to snap the ball in Tiger territory four times, as Clemson beat the Gamecocks for the seventh time in eight years by the score of 29-7. It was Clemson's 11th win in its last 12 games at Death Valley since 2003 as well.

The game got off to an exciting start for the Tigers when David Dunham hit Cory Boyd on the opening kickoff, jarring the ball loose from the Gamecock return man. Steven Jackson recovered for Clemson on the nine.

After a Charlie Whitehurst pass to Cliff Harrell, Reggie Merriweather scored his first of three touchdowns on the day from three yards out, and Clemson

Neither team could sustain a drive for the remainder of the first quarter, and the Gamecocks finally struck seven minutes into the second quarter.

On a third-and-14 play, South Carolina quarterback Syvelle Newton scrambled and threw deep to Boyd. The Gamecock receiver made a diving catch and skidded across the goal line to cut the Clemson lead in half at 14-7.

Clemson went on one of its most impressive drives of the season to open the second half when it covered 80 yards in 14 plays and burned 7:14 off the clock. Merriweather carried seven times on the drive for 48 yards and scored his third touchdown of the day from 12 yards out.

On the next Gamecock possession, Gaines Adams tipped a Mike Rathe pass and Cory Groover intercepted the ball for the Tigers. It was the fourth interception of the season by a Clemson defensive lineman. After a seven-yard return, Clemson had the ball deep in Gamecock territory at the 12.

After forcing another punt, the Tiger offense went on its final scoring drive of 2004. Merriweather carried five times, and Whitehurst hit Curtis Baham for 23 yards for a key third-down conversion on a drive that ended with Dean converting his third field goal of the day, this time from 20 yards out. Merriweather led the ground attack by carrying 28 times for 125 yards. Whitehurst completed 15 of 28 passes for 151 yards, and Chansi Stuckey caught seven passes for 74 yards. Tramaine Billie led the Tiger defense with nine tackles and a sack, while Tye Hill had four pass breakups.

Game Stats										
South	Carolina	0	7	0	0	7				
Clem	son	14	0	12	3	29				
CU CU CU CU CU Attend	Merriweat Merriweat C. Boyd 54 p Merriweath Dean 21 F Dean 24 F Dean 20 F dance - 82,3	ther 7 ass from er 12 ru =G, 3r =G, 3r =G, 4t	run (E n Newto In (Dea d, 2:3 d, 0:4	Dean ki on (J. Bro an kick fa 4, 9-39 0, 4-5	ck), 1st, 5 wn kick), 2n ailed), 3rd,	5: 17 , 9-58 d, 8:01, 8-77				

Team Statistics	USC	CU
Rushing	28-66	48-162
Passing	9-27-131	15-28-151
Total Offense	55-197	76-313

Rushing (Rush-Yards-TD)

- USC C. Boyd 5-19, Newton 10-17, Summers 7-14, Gray 3-12, J. Brown 1-4, A. Gause 1-3, Whiteside 1 - (-3)
- Merriweather 28-125-3, D. Coleman 13-43, CU TEAM 1-(-2), Whitehurst 6-(-4)

had a 7-0 lead 52 seconds into the contest. It was the earliest Clemson had scored in a game since September 28, 1996, when Joe Woods caught a Nealon Greene pass and raced 80 yards on the game's first play from scrimmage in a 21-10 victory over Wake Forest.

The Tigers moved the ball 58 yards in nine plays, with the drive culminating in a seven-yard Merriweather scoring run. Seven of the nine plays on the drive gained five yards or more.

Passing (Cm-Att-Yards-I-TD)

- USC Newton 7-18-113-0-1, Pinkins 1-3-12-0-0, Rathe 1-3-6-1-0, Mitchell 0-3-0-0-0
- Whitehurst 15-28-151-1-0 CU

Receiving (Rec-Yards-TD)

- USC C. Boyd 3-74-1, Williamson 3-26, A. Gause 1-27, Thomas 1-4, Gray 1-0
- Stuckey 7-74, D. Coleman 3-34, Baham 2-15, CU Currie 1-16, Harrell 1-6, S. Jackson 1-6

Game-By-Game Starters

Offense											
Position	WFU	GAT	TAM	FSU	UVA	USU	UMD	NCS	MIA	DUK	USC
LT	Pickens	Pickens	Pickens	Pickens	B. Richardson						
LG	Johnson	Johnson	Johnson	Johnson	Johnson	Johnson	Johnson	Johnson	Johnson	Johnson	Johnson
С	Sharpe	Sharpe	Sharpe	Sharpe	Sharpe	Sharpe	Sharpe	Sharpe	Sharpe	Sharpe	Sharpe
RG	N. Bennett	N. Bennett	N. Bennett	R. Fry	N. Bennett						
RT	Dukes	Dukes	Dukes	Dukes	Dukes	Dukes	Dukes	Dukes	Dukes	Dukes	Dukes
TE/WR/FB	Hall	Hall	Hall	Hall	Hall	Hall	Collins	Hall	Hall	Hall	Harrell
WR	Currie	Currie	Currie	Currie	Currie	Currie	Currie	Currie	Currie	Currie	Currie
QB	Whitehurst	Whitehurst	Whitehurst	Whitehurst	Whitehurst	Whitehurst	Whitehurst	Whitehurst	Whitehurst	Whitehurst	Whitehurst
ТВ	Y. Kelly	Y. Kelly	Browning	Merriweather	D. Coleman	D. Coleman	Merriweather	Merriweather	Merriweather	Merriweather	Merriweather
WR/TE/FB	Baham	Grant	Grant	Grant	Downer	S. Jackson	Grant	Grant	Baham	Baham	Baham
WR	Stuckey	Stuckey	Stuckey	Stuckey	Stuckey	Baham	Stuckey	Baham	Stuckey	Stuckey	Stuckey

	Defense												
Position	WFU	GAT	TAM	FSU	UVA	USU	UMD	NCS	MIA	DUK	USC		
DE	C. Bennett	C. Bennett	Adams	C. Bennett									
DT	E. Coleman												
DT	Tate												
DE	Fountain												
LB	Waters												
LB	L. Hill												
WHIP	Sampson	Sampson	Sampson	Sampson	Sampson	Billie	Billie	Billie	Billie	Billie	Billie		
CB	T. Hill												
ROV	Fudge												
FS	Pugh												
СВ	Miller												
					Speci	al Teams							
Position	WFU	GAT	TAM	FSU	UVA	USU	UMD	NCS	MIA	DUK	USC		
PK	Furr	Furr	Furr	Dean									
Р	Chason	Whitehurst	Chason										

Note: Bold denotes a Clemson home game.



Game-By-Game Participation

												-		
#	F Player	WFU	GAT	TAM	FSU	UVA	USU	UMD	NCS	MIA	DUK	USC	Total	GP-S
93	Gaines Adams, DE	29	37	*48	29	31	30	25	32	33	31	21	346	11-1
18	Curtis Baham, WR	*48	32	37	28	30	*55		*55	*63	*50	*57	455	10-6
82		*57	*20	29	*53	*50	*27	*42	*52	*52	*40	*30	452	11-10
63		*50	*57	*46	29	*29	*52	*47	*49	*53	*50	*48	510	11-10
		9	12	40	33	21	*37	*50	*60	*61	*44	*43	410	11-6
20	and the second se						57							
28	a las anna ann an	18	29	*35	8	ST	1	ST	ST	ST	ST	ST	91	11-1
94	Kevin Burnette, TE			ST	***							****	0	1-0
95	5 Brandon Cannon, DE			3	3		5					4	15	4-0
67	Christian Capote, OG						3				***		3	1-0
33	the second second						1					2	3	2-0
30		*ST	ST	*ST	0	11-10								
		29	37	30	36	31	20	27	23	20	20	21	294	11-0
44		29	57											
	B Duane Coleman, TB			13	25	*28	*34	23	26	26	15	34	224	9-2
76	5 Eric Coleman, DT	*61	*53	*52	*53	*50	*27	*42	*52	*53	*40	*30	513	11-11
82	2 Michael Collins, WR	9	13	7	4	17	33	*36	38	5	16	15	193	11-1
	Airese Currie, WR	*74	*68	*61	*52	*41	*48	*64	*51	*66	*54	*56	635	11-11
	Jad Dean, PK	ST	ST	ST	*ST	0	11-8							
7	and the second sec		3		6	2	16			14	8	34	92	8-0
7:		8	3		0	5	10			14	0	34	92	
56							3					1	4	2-0
90) Cole Downer, TE	ST	ST	1	3	*12	33	16	7	7	9	9	97	11-1
75	5 Marion Dukes, OT	*75	*75	*69	*49	*46	*59	*73	*74	*60	*54	*46	680	11-11
3	David Dunham, LB	12	12	25	23	24	11	8	12	13	14	8	162	11-0
		*57	*54	*50	*53	*50	*27	*42	*52	*53	*40	*30	508	11-11
99				50										
62		ST	8	1	9	21	21	5	15	10	18	31	145	11-0
7:	2 Roman Fry, OG	33	21	24	*26	22	23	26	25	13	8	25	246	11-1
24	Jamaal Fudge, ROV	*87	*80	*74	*74	*67	*44	*62	*69	*79	*67	*50	753	11-11
41		*ST	*ST	*ST									0	3-3
	2 C.J. Gaddis, CB	7	3	26	27	22	32	20	15	17	9	8	186	11-0
	the set of the second set of t	ST	ST	12	8	14	23	6	1	6	7	2	83	11-0
	5 Sergio Gilliam, CB				-				*46		16	5		
8	and the second	57	*63	*59	*39	14		*54	-46	27	16	5	380	10-5
8	4 Zach Green, TE		6	2		1	8	2	6	7	2	5	39	9-0
	7 Cory Groover, DT	29	7	4	14	24	30	17	31	29	31	25	241	11-0
8	7 Ben Hall, TE	*47	*34	*30	*32	*35	*28	24	*38	*40	*33	20	361	11-9
3		2	2	1	ST	4	18	11	27	ST		*3	68	10-1
		9	10	5	2	1	31	26	20	3	6	20	137	11-0
2	Service and the service of the servi			5	105	+				*00				
4		*77	*74	*57	*65	*57	*42	*61	*72	*68	*57	*47	677	11-11
	8 Tye Hill, CB	*87	*87	*72	*82	*67	*44	*63	*82	*78	*71	*51	784	11-11
8	9 Thomas Hunter, TE	ST	ST	2	ST	ST	ST	ST	ST	8	1	3	14	11-0
3	5 Steven Jackson, FB	8	7	1	ST	5	*21	11	6	6	5	39	109	11-1
3	2 Vontrell Jamison, DE	14	39	9									62	3-0
			1	0	2		14					2	20	4-0
	9 Chris Jefferson, WR	+70	+70	*50	*40	*40						100		
	5 Cedric Johnson, OG	*73	*70	*58	*49	*43	*46	*68	*54	*61	*54	*55	631	11-11
1	5 Yusef Kelly, RB	*68	*36		ST	24	3	1	2	4	ST	9	147	10-2
5	1 Clint LaTray, OG						3					1	4	2-0
1	3 Gerald McCloud, WR	1	2		3				6				12	4-0
	1 Chris McDuffie, DT		27	24	18	10	9	8	11	6	11	4	128	10-0
	0 Duncan McLaurin, WR						2						2	1-0
0							25		*42	*44	*52	*45	220	
3	7 Reggie Merriweather, TB	2	22	25	*22	ST	35	*50					339	11-6
	9 Justin Miller, CB	*81	*84	*70	*69	*62	*37	*49	*72	*79	*67	*48	718	11-11
	9 Justin Miller, QB										1		1	1-0
	9 Justin Miller, WR	***							3				3	1-0
2	3 Tavaghn Monts, FS	2	7	ST	3	14	9	ST	3	2	3	3	46	11-0
6	4 Chip Myrick, OG	10	8	10	6	6	36	5	20	21	12	32	166	11-0
	2 Maurice Nelson, ROV	2	2	3	5	8	18	2	2	ST	ST	5	47	11-0
		2	CT	OT	CT	CT	10	ST	ST	ST	ST	ST	10	10-0
	9 Roosevelt Nelson, LB		ST	ST	ST	ST								
	6 Brandon Nolen, ROV						ST				ST		0	2-0
	0 Jesse Pickens, OT	*76	*66	*31	*19		28	11	14	15	8	31	299	10-4
1	4 Will Proctor, QB	***	ST	***	3		3						6	3-0
2	9 Travis Pugh, FS	*86	*80	*84	*84	*67	*53	*67	*81	*82	*68	*52	804	11-11
	7 Robert Reese, CB	ST	ST	ST	ST	ST		ST	ST	ST			0	8-0
-	9 Barry Richardson, OT	7	12	38	36	*49	*44	*63	*60	*59	*54	*49	471	11-7
		ST	ST	50	3	10	25	17	14	22	10	7	113	11-0
	16 Lionel Richardson, WHIP	51	51	0	3	10		17	14	22	10		110	
	59 Nic Riddle, LS						ST						0	1-0
1	54 Geoff Rigsby, LS	ST	0	11-0										
1 :	38 Eric Sampson, WHIP	*82	*73	*26	*32	*45				***	10	5	273	7-5
	53 Tommy Sharpe, C	*83	*70	*62	*46	*28	*51	*68	*59	*64	*44	*49	624	11-11
	41 Brent Smith, FB			-						ST			0	1-0
	B2 Brian Sorrells, WR				-		2						2	1-0
		*68	*66	*62	*52	*40		*40		*67	*53	*67	515	9-9
9	2 Chansi Stuckey, WR													
	92 Trey Tate, DT	*57	*53	*52	*53	*50	*23	*42	*50	*49	*37	*30	496	11-11
A.A.	55 Nigel Vaughn, LB	ST	***		0	9-0								
E.	40 Anthony Waters, LB	*63	*69	*55	*56	*54	*30	*40	*57	*59	*52	*43	578	11-11
0	32 Nick Watkins, LB	21	19	25	32	27	33	27	27	18	19	12	260	11-0
	6 Charlie Whitehurst, P		'ST										0	1-1
Ca.	6 Charlie Whitehurst, QB	*81	*76	*68	*51	*49	*71	*73	*75	*77	*61	*80	762	11-11
													1	1-0
3	6 Charlie Whitehurst, WR						CT							
	39 Chris Wiksell, P		***				ST						0	1-0
	98 Kwam Williams, DE				3		5					- 4	12	3-0
	81 Bobby Williamson, DE	15	24	17	29	31	30	25	32	32	31	21	287	11-0
	81 Bobby Williamson, TE	7						-			-		7	1-0

* - start; ST - special teams only; Note: Numbers do not necessarily denote plays, but rather snaps; bold denotes a Clemson home game.



Non- Starting

B