1988 Clemson Football Stats

National Champions, 1980-87

AP
Georgia
Clemson
Penn State
Miami (FL)
BYU
Oklahoma
Penn State

Miami (FL)

Notre Dame

1980

1981

1982

1983

1984

1985

1986

1987

1988

Georgia
Clemson
Penn State
Miami (FL)
BYU
Oklahoma
Penn State
Miami (FL)
Notre Dame

(10-2-0 Overall, 6-1 ACC)
Final Rankings: 9th AP, 8th UPI,
10th USA Today, 6th Sports Illustrated, 12th Sporting News

10th USA Today, 6th Sports		THE RESERVE OF THE PARTY OF THE	ting News
TEAM STATISTICS		CLEM	OPP
TOTAL OFFENSE		4615	3329
Total Plays		874	788
Yards Per Play		5.28	4.22
Yards Per Game		384.6	277.4
NET YARDS RUSHING		3241	1394
Attempts		673	444
Yards Per Game		270.1	116.2
Yards Per Rush		4.82	3.14
PASSING YARDS		1374	1935
Attempts		201	344
Completions Had Intercepted		85	171
Completion %		.423	15 .497
Yards Per Attempt		6.84	5.63
Yards Per Completion		16.16	11.3
Yards Per Game		114.5	161.3
PUNTING YARDS		2259	2781
Number of Punts		55	69
Average Punt		41.07	40.3
Had Blocked		1	2
Net Punting		37.16	36.41
PUNT RETURN YARDS		269	215
Number of Returns		41	25
Touchdowns		0	1
Average Return		6.56	8.6
INTERCEPTION RETURN YARI	DS	171	2
# Interceptions		15	4
Touchdowns		1	0
Average Return		11.4	0.5
TOTAL RETURN YARDS		440	217
KICKOFF RETURN YARDS		538	1237
# Returns		27	64
Touchdowns		0	1
Average Return		19.9	19.3
TOTAL FIRST DOWNS		241	208
By Rushing		175	94
By Passing		55	93
By Penalty		11	21
PENALTIES (No-Yds)		81-802	69-620
FUMBLES (No-Lost) TOTAL TURNOVERS		25-9	34-19
QB SACKS BY		33-264	2-11
3rd Down Conversions		94-190	58-163
Percentage		.495	.356
4th Down Conversions		5-6	9-9
Percentage		.833	1.000
TIME OF POSSESSION		382:32	337:28
Per Game		31:52	28:08
Scoring By Quarters			
Clemson 78	97	65	102-342
Opponents 10	72	33	42—157
TEAM SCORING		CLEM	OPP
Total Points		342	157
Points Per Game		28.5	13.1
Touchdowns By Rushing		41	18
By Rushing By Passing		33	6
By Return		4	10
Field Goals		19-32	10-16
PAT-Kick		37-40	15-16
PAT-Run		1-1	0-0
PAT-Pass		0-0	2-2

RUSHING	GP-S	тс	Gain	Lost	Net	AVG	TD	LG
						WACI	10	LG
Allen, TB	12-12	216	1218	26	1192	5.5	10	63
Henderson, TB	12-0	110	549	- 11	538	4.9	4	41
T. Johnson, FB	11-10	113	445	4	441	3.9	8	26
McFadden, TB	12-2	83	354	0	354	4.3	1	31
R. Williams, QB	12-12	79	353	54	299	3.8	6	29
Cooper, WR	12-3	8	142	12	130	16.3	2	52
James, TB	7-0	14	104	0	104	7.4	2	32
Morocco, QB	12-0	13	75	6	69	5.3	0	22
Thomas, WR	8-0	2	62	0	62	31.0	0	47
Lawrence, TB	5-0	18	42	5	37	2.1	0	8
Cameron, QB	4-0	3	28	4	24	8.0	0	19
Kennedy, FB	8-0	5	20	0	20	4.0	0	14
Carter, FB	11-0	3	15	0	15	5.0	0	7
Gibson, TB	2-0	2	5	0	5	2.5	0	5
C. Davis, WR	12-1	1	0	4	-4	-4.0	0	4
Team	12-0	3	0	45	-45	-15.0	0	-3
CLEMSON	12	673	3412	171	3241	4.8	33	63
Opponents	12	444	1746	352	1394	3.1	6	78

Year	0-29	30-39	40-49	50+	TOT	LK	P	AT
1988	6-7	7-11	4-8	2-6	19-32	52	1	-1
Opp.	2-4	6-8	2-4	0-0	10-16	48	15	-16
RECEIV	ING	G	P-S	REC	YDS	AVG	TD	LG
Jennings	s, WR	12	2-12	30	397	13.2	1	27
Hooper,	WR	12	2-9	18	265	14.7	2	36
Cooper,	WR	13	2-3	13	417	32.1	3	79
Allen, TE	3	13	2-12	10	125	12.5	0	26
Coley, T	E	13	2-11	6	86	14.3	0	24
C. Davis	, WR	13	2-1	6	73	12.2	1	14
Ohan, Ti	E	10	0-0	1	9	9.0	0	9
Joe Hen	derson, TB	1,	2-0	1	2	2.0	0	2
CLEMS	ON		12	85	1374	16.2	7	79
Opponer	nts		12	171	1935	11.3	10	53

PASSING	GP-S	CM-AT	- 1	YDS	TD	LG	PCT	Y/A	Y/Cmp	EFF
Williams	12-12	78-186	4	1144	5	45	.419	6.2	14.7	98.2
Morocco	12-0	4-9	0	42	0	13	.444	4.7	10.5	83.6
C. Davis	12-1	2-2	0	109	- 1	61	1.000	54.5	54.5	722.8
Cameron	4-0	1-2	0	79	- 1	79	.500	39.5	79.0	546.8
T. Johnson	11-10	0-1	0	0	0	0	.000	0.0	0.0	0.0
Hewett	2-0	0-1	0	0	0	0	.000	0.0	0.0	0.0
CLEMSON	12	85-201	4	1374	7	79	.423	6.8	16.2	107.16
Opponents	12	171-344	15	1935	9	53	.497	5.6	11.3	96.87

TOTAL OFFENSE	GP	PLAYS	YDS	YDS/P	TOR	YDS/G
R. Williams, QB	12	265	1443	5.4	11	120.3
Allen, TB	12	216	1192	5.5	10	99.3
Joe Henderson, TB	12	110	538	4.9	4	44.8
T. Johnson, FB	11	113	441	3.9	8	40.1
McFadden, FB	12	83	354	4.3	1	29.5
Cameron, QB	4	5	103	20.6	1	25.8
James, TB	7	14	104	7.4	2	14.9
Cooper, WR	12	8	130	16.3	2	10.8
Morocco, QB	12	22	111	5.0	0	9.3
C. Davis, WR	12	3	105	35.0	1	9.5

PUNTING	NO	YDS	AVG	-20	+50	RET	LP	НВ	NET
				7	8	23-206	66	0	38.2
Gardocki Seyle	45	1924 311	42.76 38.88	4	1	0-0	52	0	38.9
Campbell	1	24	24.0	0	0	1-4	24	0	20.0
Team	1					1-5		1	
CLEMSON	55	2259	41.07	11	9	25-215	66	1	37.16
Opponents	69	2781	40.30	11	8	41-269	61	2	36.41
ALL DUDDO			EADE						
ALL-PURPOS		UNNING			050	no.		R	TOTAL
NAME, POS.			RUSI		REC	PR			
T. Allen, TB	00 3		119		125		20	7	1324 747
Joe Henders McFadden, T		В	35		-		32		678
G. Cooper, V			13		417				547
T. Johnson, I			44						441
Jennings, Wi	3				397				397
R. Hooper, V					265				265
R. Williams, (29	9	100				299
D. Woolford,	CB	-			192				192
SCORING	1	TD		R-P-R		PAT	FG-	FGA	PTS
Allen, TB		10		10-0-0					60
Gardocki, PK				000		1-1	19-	32	58 50
T. Johnson, I Williams, QB	В	8		8-0-0		1 run			36
Seyle, PK				000		35-38			35
Cooper, WR		5		2-3-0					30
Joe Henders	on, 1	TB 4		4-0-0					24
James, TB		2		2-0-0					12
Hooper, WR		2		0-2-0					12
Brewster, LB		1		0-0-1					6
Jennings, WF C. Davis, WR		1		0-1-0					6
McFadden, T		1		1-0-0					6
Kubu, PK						1-1			1
CLEMSON		41		33-7-1		37-40	19-	32	342
Opponents		18		6-10-2		15-16	10-	16	157
2 pt. plays:		Clemson	1-1 (1-1	run)		pponent	2-2 (2	2-2 pa	ass)
INTERCEPTI	ONS			NO	YDS	AVG		TD	LG
Beasley, SS				3	27	9.0		0	18
Charpia, SS				3	25			0	22
Brewster, LB				2	68			1	68
Hammond, D Kirkland, OLI				1	29 22	29.0		0	29 22
Dex. Davis, C				1	0	0.0		0	0
Lott, CB				1	0	0.0		0	0
Woolford, CE	3			1	0	0.0		0	0
Mariable, LB				1	0			0	0
Nunn, SS				1	0	0.0		0	0
CLEMSON				15	171	11.4		1	68
Opponents				4	2	0.5		0	2
PUNT RETUR	RNS			NO	YDS	AVG		TD	LG
Woolford, CE	3			29	192			0	31
Lott, CB				10	72			0	31
Jer. Henders	on,	CB		1	5			0	5
Team				1	0			0	0
CLEMSON				41 25	269 215			0	31 76
Opponents KICKOFF RE	Tite	NIC			YDS			TD	76 LG
	-	149		NO				-	
Joe Henders McFadden	on			9	207 324			0	51 32
Allen				2	7			0	5
CLEMSON				27	538			0	51
Opponents				64	1237			1	96
KICKOFFS									
Name				At		гв	Avg		Avg. Ret.
				-			24		18.1
Jon Kubu				4		6	25.		20.3
Chris Gardo	oki				1	0	22		22.0

CLEMSON DEFENSIVE STATS

(Includes Special Teams)

Name	GP-GS	Ht	At	Tot	TI-Yds	Sacks	PBU
McDaniel, LB	12-9	62	42	104	4-11		4
Hatcher, OLB	12-12	40	50	90	10-83	7.5-58	2
Brewster, LB	11-10	49	40	89			1
Drag, MG	12-12	32	46	78	12-45	1-9	1
Kirkland, OLB	12-7	38	33	71	9-65	5.5-62	2
Beasley, SS	12-11	39	27	66	1-2		3
Lott, CB	12-12	39	23	62			7
McCullough, DT	12-11	34	28	62	6-15	1.5-9	
Woolford, CB	12-12	45	16	61	5-18	1-8	15
J. Johnson, OLB	12-5	21	29	50	7-41	4-36	
Hammond, DT	12-7	20	27	47	8-21	2-9	
Dex. Davis, CB	11-7	23	13	36	4-6		10
Smith, FS	11-4	17	19	36	2-4		3
Harris, OLB	12-0	16	17	33	2-3	1-2	2
Taylor, LB	12-3	18	12	30		.5-1	3
Mariable, LB	8-2	16	13	29	2-8	1.5-8	1
Chavous, DT	12-3	16	13	29	3-11	1-8	
Harps, OLB	10-0	13	15	28	2-17	2-17	2
O'Brien, LB	11-0	15	10	25	1-10	1-10	2
Moore, DT	12-2	12	13	25	3-8	.5-4	1
Charpia, FS	12-0	10	14	24	1-5	1-5	3
Green, MG	12-0	15	8	23	2-14	1-9	
Nunn, SS	11-1	7	15	22			. 1
Harper, DT	11-1	5	14	19			
Henderson, CB	12-1	15	3	18			3
Mouzon, DB	11-0	3	15	18			
Bell, DB	11-0	5	4	9			
David Davis, DT	10-0	4	4	8	1-9	1-9	
Fox, MG	10-0	3	4	7			
Kennedy, FB	8-0	3	2	5			
Grimes, DB	8-0	2	3	5			
C. Davis, WR	12-1	3	1	4			
Ohan, TE	10-0	3	0	3			
Sizer, DT	5-0	2	1	3			1
Mauney, DB	11-0	2	0	2			1
Belton, DB	12-0	2	0	2			
Totals		649	574	1223	85-396	33-264	68

Caused Fumbles (21): McDaniel 3, Woolford 3, Hatcher 3, Kirkland 2, Harps 2, J. Johnson, Jerome Henderson, Green, Dexter Davis, Charpia, Lott, McCullough, Carter

Recovered Fumbles (19): Beasley 3, Brewster 3, Hatcher 2, Harps, Mariable, Lott, Beville, Gerald, Charpia, Moore, Nunn, Dexter Davis, McDaniel, Kirkland QB Pressures (71): Hatcher 11, J. Johnson 9, Drag 6, McCullough 6, Kirkland 6, Green 5, Harris 4, Hammond 4, Taylor 3, Moore 2, David Davis 2, Fox 2, Beasley 2, Harps 2, Charpia 2, Lott 1, McDaniel 1, Brewster 1, Chavous 1,

Blocked FG (2): Lott, Woolford

O'Brien 1

Blocked Punt (2): Nunn, Jerome Henderson

	ECIA	 	 N 10 1 1	
	E CIA	A BA		_
				_
the second second				

Name	Hts	Ast	Tot	Name	Hts	Ast	Tot
Levon Kirkland, OLB	9	12	21	Ed McDaniel, LB	2	3	5
Wayne Harps, OLB	7	7	14	Tony Kennedy, FB	3	2	- 5
Tyron Mouzon, DB	1	12	13	Jer. Henderson, CB	2	2	4
Arlington Nunn, DB	2	10	12	Chip Davis, WR	3	1	4
Reggie Harris, OLB	6	4	10	Chinedu Ohan, TE	3	1.	4
Richard Smith, FS	6	3	9	Jesse Hatcher, BAN	2	. 1	3
William Bell, DB	5	4	9	Donnell Woolford, CB	- 1	2	3
Rusty Charpia, FS	4	5	9	Doug Brewster, LB	1	1	2
Stacy Fields, OLB	3	4	7	T. Johnson, TB	- 1	0	1
Mark Inge, OT	2	4	6	Dexter Davis, CB	0	- 1	- 1
Tyler Grimes, DB	1	4	5	Chuck O'Brien, LB	0	1	- 1
Scott Beville, SN	4	1	5	Rusty Seyle, PK	- 1	0	1
Mitch Belton, CB	3	2	5	THE RESERVE OF THE PARTY OF THE			

		1988	CLEMSO	ON FOOTBALL SC	OREBOAR	ID.
Date	W-L	Site	CU-Opp	Opponent	Attend	AP-UPI-USA
S. 3	W	Н	40-7	Virginia Tech	78,714	4- 4- 5
S.10	W	Н	23-3	Furman	80,620	3- 3- 5
S.17	L	Н	21-24	Florida State	84,576	3- 3- 4
S.24	W	Α	30-13	Georgia Tech	45,106	12-12-12
0. 1	Oper	Date				12-12-12
0. 8	W	Α	10-7	Virginia	42,000	11-12-11
0.15	W	Н	49-17	Duke	83,356	11-11-12
0.22	L	Α	3-10	N.C. State	55,000	9- 9-10
0.29	W	Α	38-21	Wake Forest	27,300	15-18-16
N. 5	W	Н	37-14	North Carolina	78,369	17-18-17
N.12	W	А	49-25	Maryland	45,000	16-16-16
N.19	W	Н	29-10	South Carolina	84,867	15-15-15
		50000	2100 -		,	

Oklahoma

53,571

9- 8-10

Home Attendance: 490,502 (81,750 Avg.)
Overall Attendance: 758,727 (63,227 Avg.)
AP-UPI-USA is ranking prior to game
N1 at Florida Citrus Bowl, Orlando, FL

N1 13-6

J. 2 W

CLEMSON LEADERS										
Орр	Rushing	Passing	Receiving	Tackles						
VPI	Allen (9-83)	Williams (6-15-72)	Jennings (3-37)	McDaniel 9						
Fur	Henderson (15-72)	Williams (4-11-74)	Jennings (3-50)	Smith 14						
FSU	Allen (14-77)	Williams (7-24-96)	Hooper (3-31)	Brewster 11						
GT	Henderson (21-116)	Williams (9-18-131)	Jennings (3-45)	Drag 11						
UVA	Allen (24-145)	Williams (5-8-73)	Hooper (2-14)	Brewster 16						
Duke	Allen (17-134)	Williams (3-11-66)	Cooper (2-90)	McDaniel 12						
NCS	Allen (17-67)	Williams (4-23-55)	Jennings (4-55)	Brewster 10						
WF	Allen (16-154)	Williams (7-15-98)	Hooper (3-42)	Lott 10						
UNC	Allen (29-167)	Williams (6-10-91)	C. Davis (3-42)	McDaniel 8						
MD	Allen (19-110)	Williams (9-14-139)	Jennings (4-40)	Kirkland 13						
USC	Allen (20-73)	Williams (13-26-192)	Hooper (4-75)	Brewster 14						
ОК	McFadden (9-55)	Williams (5-11-57)	Allen (4-47)	McDaniel 14						

GAME-BY-GAME TEAM STATS (Clemson Totals on Top, Opponents on Bottom)

Category	VPI	FUR	FSU	GT	VA	DU	NCS	WF	UNC	MD	USC	OKLA
Total Offense	342 214	316 201	364 368	372 328	366 280	533 305	202 185	447 383	500 191	512 363	417 257	244 254
Plays	67 87	63 69	79 57	76 63	69 61	79 71	80 66	73 63	83 48	65 75	81 62	59 67
Yds/Play	5.1 2.5	5.0 2.9	4.6 6.5	4.9 5.2	5.3 4.6	6.7 4.3	2.7 2.8	6.1 6.1	6.0 4.0	7.9 4.8	5.1 4.1	4.1 3.8
Yds Rushing	261 98	234 140	207 127	241 122	293 195	388 54	147 47	349 155	336 109	373 115	225 116	187 116
Rush Att	49 51	51 51	54 29	57 32	61 38	65 20	57 38	56 44	69 24	51 42	55 32	48 43
Yds Passing	81 116	82 61	157 241	131 206	73 85	145 251	55 138	98 228	164 82	139 248	192 141	57 138
Pass Att	18 36	12 18	25 28	19 31	8 23	14 51	23 28	17 19	14 24	14	26 30	11
Pass Comp	7 17	5 7	8 18	9	5	4	4	7	9	9	13	5
Had Int	0	0	0	0	10	0	3	13	1	0	0	10
Comp %	.389	.417	.320	.470	.625	.286	.174	.412	.643	.643	.500	.455
First Downs	.472	.389	.643	.548	.435	.431	.500	.684	.458	.636	.367	.417
Total TDs	21 5	15 2	15	20	16 1	21 7	12	22 5	12 4	21 6	16 3	17
Rush TDs	5	0	2	1 2	0	2 5	1 0	3 4	3	3 6	1 3	0
Pass TDs	0	0	1	0	0	0 2	0	0	1	0	0	0
ТОР	26:58	25:24	33:38	31:33	34:00	1 31:48	33:09	31:15	40:09	28:01	37:07	0 29:30
3rd Dn Con	33:02	34:36	26:22	28:27 9-15	26:00 10-17	28:12 9-16	26:51 7-18	28:45 7-15	19:51 11-16	31:59 9-12	22:53 10-20	30:30 6-15
Punts	8-21 5-31.6	5-16 6-37.5	5-13 8-39.6	6-12 5-42.8	6-13 3-42.7	9-17 5-44.0	4-16 6-45.0	5-12 5-38.4	3-12 0-00.0	7-17 0-00.0	4-13 5-47.0	4-14 7-44.3
Turnovers	5-35.8	7-44.4	7-35.4	3-43.7	5-46.0 2	5-37.8	9-40.4	5-48.0 1	8-35.0 3	4-32.8	6-46.5 0	5-38.6
Penalties	6-55	8-95	7-70	5 13-111	2-17	5 7-88	3 6-48	6-62	9-95	7-40	3-45	7-76
Punt Ret	6-61 2-10	6-44 5-78	9-86 3-14	4-50 1-12	4-40 4-14	11-76 4-32	6-40 7-24	3-25 2-43	4-37 4-2	3-30 2-4	8-81 3-11	5-50 4-7
Kickoff Ret	2-9	0-0 2-47	3-95 5-77	3-17 3-60	2-15 1-24	2-1 4-72	2-11 2-31	3-18 2-47	0-0 1-2	0-0 3-68	3-13 0-0	5-36 2-48
Int Ret	8-145 2-9	6-91 0-0	4-85 0-0	4-75 2-71	3-59 1-0	7-231 4-0	1-19 2-40	6-91	6-9 1-29	8-146 1-22	8-155 1-0	3-50 1-0
Sacks	0-0 7-60 0-0	0-0 3-21 0-0	0-0 1-8 0-0	0-0 2-30 0-0	0-0 2-12 0-0	0-0 2-12 0-0	3-2 4-26 1-6	0-0 3-18 0-0	1-0 2-15 1-6	0-0 4-22 0-0	0-0 2-21 0-0	0-0 1-18 0-0

1988 Superlatives

List of Interest

Clemson's Conference Affiliations over the years:

Charter member of SIAA 1894-1920 Charter member of Southern 1921-1953

Conference

Charter member of Atlantic Coast 1953-present

Conference

Category

Rushing Attempts Rushing Yards Rushing TDs Pass Attempts Pass Completions Completion % Passing Yards TD Passes

Plays Total Offense Total TDs Points Sacks Punting Avg Field Goals First Downs

Time of Possession Penalties Penalty Yards Turnovers PR-Yds KOR-Yds IR-Yds

Clemson Team Best


69 vs. UNC 388 vs. Duke 6 vs. Maryland 26 vs. South Carolina 13 vs. South Carolina .642 (9-14) vs. UNC, Maryland 192 vs. South Carolina 2 vs. Duke

83 vs. North Carolina 533 vs. Duke 7 vs. Duke 49 vs. Duke, Maryland 7-60 vs. VPI 47.0 vs. South Carolina (5-235) 3 vs. Furman, UNC, USC 29 vs. UNC 40:09 vs. UNC 13 vs. Georgia Tech 111 vs. Georgia Tech 4 vs. N.C. State 3rd Down Conversions 11 vs. North Carolina 78 (5 Ret) vs. Furman 77 (5 Ret) vs. Florida State 68 vs. Georgia Tech

Opponent Team Best

51 by VPI, Furman 195 by Virginia 2 by Maryland 51 by Duke 22 by Duke .643 (18-28) by Florida State 251 by Duke 3 by Wake Forest

87 by Virginia Tech 383 by Wake Forest 3 by FSU, Wake Forest, Maryland 25 by Maryland 1 by N.C. State, UNC 46.5 (6 Att) by South Carolina 2 by Georgia Tech, Oklahoma 21 by Va. Tech, Duke, Maryland 34:36 by Furman 11 by Duke 86 by Florida State 5 by Georgia Tech, Duke 8 by Virginia Tech 95 (3 Ret) by Florida State 231 (7 Ret) by Duke 2 by N.C. State 3 by N.C. State



Jesse Hatcher

Category

Interceptions

Rushing Att Rushing Yds Rushing TDs Pass Att Pass Comp

Comp. % Passing Yds TD Passes Receptions

Reception Yds Receptions TDs Plays Total Offense TL TDs scored

Punting Avg Field Goals

Points

Sacks

Tackles PR Yds KOR Yds Int. Ret Yds Interceptions

Clemson Individual Bests

4 vs. Duke

29 by Allen vs. N. Carolina 167 by Allen vs. N. Carolina 2 by five players

26 by Williams vs. South Carolina 13 by Williams vs. South Carolina

.642 (9-14) by Williams vs. Maryland 192 by Williams vs. S. Carolina

1 by many 4 by many 99 by Cooper vs. Florida State

1 by many 35 by Williams vs. FSU

230 by Williams vs. S. Carolina 2 by many 12 by many 2-19 by John Johnson vs. VPI


2-15 by Hatcher vs. N.C. State 47.0 (5 Att) by Gardocki vs. USC 3 by Gardocki vs. Furman, UNC, USC

16 by Brewster vs. Virginia 39 by Woolford, Lott vs. Furman 77 by Henderson vs. Florida St. 68 by Brewster vs. Georgia Tech 1 by many


Opponent Individual Bests

19 by Goldsmith of Furman 116 by Martin of UNC 2 by Rick Johnson of Maryland 41 by Dilweg of Duke 18 by Ferguson of FSU 18 by Dilweg of Duke .688 (11-16) by Elkins of Wake Forest 241 by Ferguson of Florida St. 3 by Elkins of Wake Forest 8 by Hines of Duke 80 by Hines of Duke 2 by Proehl of Wake Forest 47 by Furrer of Virginia Tech 237 by Ferguson of Florida St. 3 by Rick Johnson of Maryland 18 by Rick Johnson of Maryland 1 by two players

46.5 by Price of S. Carolina 2 by Palmer of Georgia Tech 2 by Lasher of Oklahoma 16 by Hollier of UNC 95 by Sanders of Florida State 142 by McCracken of Duke 2 by Vinson of N.C. State 2 by Vinson of N.C. State



Donnell Woolford



Doug Brewster



Joe Henderson

Individual Gameby-Game Statistics

What A Start!

George Floyd will always hold a soft spot in the heart of Frank Howard. On Howard's first play as head coach in 1940 he called a wingback reverse for Floyd to carry the ball. He grabbed the call and sped for a touchdown against Presbyterian. Clemson went on to a 38-0 victory.

RUSHING Opponent		Henderson TC-YDS-TD TC		Allen Johnson C-YDS-TD TC-YDS-TD			McFadden Williams TC-YDS-TD TC-YDS-TD			James TC-YDS-TD		ooper YDS-TD
VPI		7- 75-2 9- 83-1			10- 48-1		5-17-0	5-25-1		4-13-0 11		11-0
Furman		15- 72-0 10- 36-0 19- 54-2 14- 77-0			INJ 12-69-1		9-38-0 2- 5-0		0- 0-0			5-52-0
Georgia Tech		21-116-1 15- 75-0		경기 시크 사건 시 경험	10-31-1		4-11-0		11-20-1 2-12-0			0- 0-0
Virginia		11- 38-0 24-145-0			13-52-0		2- 2-0		59-0	1- 6-0 DNP		0- 0-0 0- 0-0
Duke		10- 44-1 17-134-1		19-76-2		5-14-0		0-1	DNP		2- 8-0	
N.C. State		12- 48-0 17- 67-0		4-19-0		12-45-0		-6-0	DNP		1- 9-0	
Wake Fo	prest		18- 88-0 2- 8-0 16-154-1 29-167-1		0- 0-0 13-45-1		9-45-1	8-54-2		2- 3-0		11-0
Maryland			0-0 19-110-2		8-44-1		6-31-0 7-40-0		4-0 64-0	4-39-1 1-32-1		1-41-0
South Carolina		1- 3-0			9-26-1		13-51-0		38-1	0- 0-0		2-72-2 1-11-0
Oklahom	na	3- 10-0			10-31-0		9-55-0	8-29-0		DNP		1- 9-0
RECEIVING Opponent				ooper YDS-TD			Coley TC-YDS-TD	Allen TC-YDS-TD		C. Davis		
VPI		3-37-0 1-21-0		-21-0	1-12-0		0- 0-0	0- 0-0		1- 9-0		
Furman		3-50-0			0- 0-0		1-24-0	0- 0-0		1- 8-0		
FSU Georgia	Toch	2-13-0			3-31-0		0- 0-0	1-14-0		0- 0-0		
Virginia	recii	1-27-0	-45-1 1-33-0 -27-0 1-18-0		0- 0-0 2-14-0		3-29-0 0- 0-0	1-15-0 0- 0-0		0- 0-0		
Duke		1-27-0			1-28-0		0- 0-0	0- 0-0		1-14-1 0- 0-0		
N.C. Stat		4-55-0	그런 그런 그는 그는 그 그 그 그 그 그 가는 그 가득에 가득히 그린다.		0- 0-0		0- 0-0	0- 0-0		0- 0-0		
Wake Fo	rest	2-27-0			3-42-1		1-15-0	1-14-0		0- 0-0		
UNC Maryland	4	3-41-0 4-40-0	3-41-0 1-48-0		2-33-1		0- 0-0	0- 0-0		3-42-0 0- 0-0		
South Ca		4-35-0		-45-0 -63-0	1-20-0 4-75-0		1-18-0 0- 0-0		2-16-0			
Oklahoma		0- 0-0	그 그는 사람들이 그리다 그 그리고 그리고 그리고 그리고 하는데 아래를 다 했다.		1-10-0		0- 0-0	1-19-0 4-47-0		0- 0-0 0- 0-0		
										Punt Return	s Kic	koff Ret
PASSING Opponent		R. Williams Morocco Cm-At-Yds-I-TD Cm-At-Yds-I-TD		Gardocki Punting No-Yds-Avg—20		Gardocki FGS Made Missed		Woolford At-Yds-Avg	Mc	Fadden Yds-Avg		
VPI		6-15- 72-0-		- 9-0-0	1- 48-48		38,43	4	8	2-10- 5.0	0-	0- 0.0
Furman FSU		4-11- 74-0- 7-24- 96-0-		- 8-0-0 DNP	*6-311-37		38,46,31	5	8	3-39-13.0 3-14- 4.7		47-23.5
Georgia Tech		9-18-131-0-			8-317-39.6 1 5-214-42.8		NONE 28	/	48			0- 0.0
Virginia		5- 8- 73-0-			3-128-42.7 2		33		37			24-24.0
Duke		3-11- 66-0-			5-220-44.0 1		NONE					48-16.0
N.C. Stat Wake Fo		4-23- 55-3-			6-270-45.0 2		35	40,40		3-10- 3.3		26-26.0
UNC	rest	7-15- 98-0- 6-10- 91-1-			5-192-38.4 0 None		24 20,24,52	25,40		2-43-21.5		47-23.5
Maryland		9-14-139-0-			None		51,24	55,58 35,36		3-20- 6.7 11- 1.0		0- 0.0 58-22.7
South Ca	THE RESERVE OF THE PARTY OF THE	13-26-192-0-			5-235-47.0 2		47,31,37	51		3-11- 3.8		0- 0.0
Oklahoma		5-11- 57-0-		- 0-0-0	7-310-44	.3 0	20,46			2- 0- 0.0		48-24.0
Denotes	s Seyle Pul	nting, Gardo	cki did not j	punt vs. Fu		ENGIVE	STATISTICS					
	McDaniel	Hatcher	Brewster	Drag	Kirkland	Beasley	Woolford	McCullough	Lott	J. Johnson	Hammond	Dex. Davis
Game Va. Tech	PL-TOT-TL 54- 9-0	*48- 5-1	*47- 5-0	PL-TOT-TL	PL-TOT-TL	PL-TOT-INT	PL-TOT-PBU	PL-TOT-TL	PL-TOT-PBU		PL-TOT-TL	PL-TOT-PBU
Furman	40-10-1	*42- 8-0	42- 8-0	*35- 5-0 *34- 5-1	18- 7-1 *43- 7-1	*50- 5-1 45- 7-0	*52-5-1 *44-3-0	*31-5-0 *46-7-0	*53- 3-0 *44- 2-0	*45- 8-3 34- 5-0	35- 3-1 23- 5-1	31-0-0 21-1-0
Fla. State Ga. Tech	18- 2-1 *49- 8-0	*55-10-1 *56- 8-1	*46-11-0 *46- 5-1	*44- 4-1	4- 2-0	*61- 6-0	*61-1-0	*37-4-0	*61- 4-0	*55-10-2	31- 5-1	DNP
Virginia	*57-12-0	*51- 7-0	*53-16-0	*42-11-3 *42- 6-0	*55- 9-1 20- 3-1	*37- 6-0 *64- 4-0	*51-4-2 *64-5-2	35-9-1 *43-4-0	*56- 4-1 *64- 9-1	29- 3-0 *51- 3-0	*31- 4-1 26- 5-2	22-2-0 0-0-0
Duke N.C. State	*51-12-1 *53- 9-0	*58- 4-0 *55- 6-2	*56- 6-0	*38- 8-1	*59- 6-1	*67- 7-1	*68-6-1	*44-1-0	*65- 2-1	22- 2-0	*28- 2-0	*66-5-4
W. Forest	*51- 6-0	*42- 6-0	*67-10-0 * 8- 1-0	*55- 9-0 *49- 9-3	*61- 2-0 35- 5-0	*71- 3-1 *64- 3-0	*71-7-1 *75-7-1	*42-7-1 *42-8-2	*80- 5-1 *67-10-0	26- 1-0 *38- 5-1	*31- 3-0 *37- 7-1	*75-7-0 *70-7-0
N. Carolina	*32- 8-0	*38- 6-0	INJ	*30- 7-1	30- 7-1	*43- 5-0	*45-4-2	*24-3-0	*51- 2-0	*23- 2-0	17- 1-0	*53-4-0
Maryland S. Carolina	*68- 9-0 *55- 5-0	*57-12-2 *49-11-1	27- 5-0 *48-14-0	*39- 7-1 *38- 6-1	*48-13-3 *36- 4-0	*42-10-0 *43- 6-0	*62-8-1 *55-8-2	*33-3-0 *30-5-1	*62- 7-0 *55- 7-2	3- 0-0 30- 6-1	*29- 1-0 *26- 2-0	*41-5-2 *50-6-2
Oklahoma	*42-14-1	*47- 9-2	*59- 9-0	*10- 1-0	*37- 8-0	*50- 4-0	*67-5-2	*35-6-1	*67- 7-1	28- 5-0	*40-11-1	*60-2-2
Game	Smith PL-TOT-PBU	Taylor J PL-TOT-PBU	Harris PL-TOT-TL	Mariable PL-TOT-TL	Harps PL-TOT-TL	Chavous PL-TOT-TL	O'Brien PL-TOT-TL	Moore PL-TOT-TL	Charpia PL-TOT-INT	Nunn PL-TOT-PBU	Harper PL-TOT-TL	Henderson PL-TOT-PBU
Va. Tech Furman	*51- 4-2 *60-14-0	*75-7-1	28-6-0	56-5-1	33-5-0	*32-2-0	40-6-0	25-2-0	8-0-0	14-5-0	33-2-0	30-1-0
Fla. St.	*61- 4-0	*42-6-0 *43-4-1	30-2-0 0-2-0	DNP	30-4-1 0-1-0	26-5-0 18-0-0	28-5-1 15-1-0	*27-2-1 *31-1-0	11-4-0 0-1-0	*29-5-0 0-2-0	25-4-0 19-3-0	21-3-0 9-2-0
Ga. Tech Virginia	*13- 0-0	23-1-1	30-4-0	17-4-0	10-1-0	*31-4-1	9-3-0	23-1-0	8-0-1	41-4-0	21-2-0	61-1-0
Duke	DNP 30- 3-0	21-3-0 11-0-0	15-1-0 30-2-1	5-1-0 15-2-0	0-2-0 20-1-0	31-6-1 15-0-0	DNP 16-3-0	24-1-0 19-1-0	0-0-0 20-2-0	0-0-0 15-1-0	*14-2-0 16-0-0	*64-4-2 26-1-0
N.C. State	2- 1-0	21-2-0	20-2-0	DNP	10-0-0	18-3-1	13-0-0	31-7-1	36-3-1	DNP	DNP	0-0-0
W. Forest N. Carolina	5- 2-0 20- 1-0	22-4-0 22-1-0	30-5-1 30-4-0	40-7-0 *24-5-0	0-2-0 20-6-0	12-1-0 *15-4-0	40-2-0	24-5-0	24-4-0	3-0-1	21-2-0	0-1-0
Maryland	30- 4-1	20-0-0	25-2-0	*33-5-1	12-6-1	18-1-0	15-3-0 20-1-0	21-3-1 24-0-0	21-2-0 20-1-0	22-1-0 10-1-0	10-2-0 8-1-0	20-2-0 8-2-1
S. Carolina Oklahoma	15- 0-0 7- 3-0	15-3-0 25-0-0	13-3-0 15-0-0	16-0-0 DNP	INJ	16-0-0 19-3-0	10-0-0	20-1-0	28-7-1	15-1-0	18-0-0	8-1-0
		-denotes total ta			1140	13-3-0	8-1-0	34-0-0	5-0-0	8-2-0	8-0-0	0-0-0

1988 Honors and Records

	AP Top	20 Seas	sons	1977-1989	
1.	Nebraska	12	8.	Clemson	8
2.	Oklahoma	11		Penn State	8
3.	Michigan	10		Florida State	8
4.	Ohio State	9		Miami, Fla.	8
	Alabama	9	12.	Arkansas	7
	UCLA	9		Auburn	7
	USC	9		BYU	7
				Georgia	7

TEAM (10-2)

- ACC Champions (3rd straight, ties record;
 11th outright and 12th overall extend previous records)
- Citrus Bowl Champions
- 12th consecutive winning regular season (extends ACC record)
- · Ranked every week in all major polls
- Ranked 6th by Sports Illustrated, 8th by UPI,
 9th by AP, 10th by USA Today and 12th by
 Sporting News in final polls
- 1st in ACC in rushing offense
- 1st in ACC in scoring offense
- 1st in ACC in turnover margin
- 1st in ACC in yards gained per pass completion
- 1st in ACC in pass interception avoidance
- 1st in ACC in yards allowed per pass completion
- · Won third straight bowl to set school record
- Became only team in nation to win a conference title, finish in final AP Top 20 and win a bowl game three straight years
- 2nd in nation in turnover margin
- 8th in nation in scoring defense, 12th in total defense, 14th in rushing defense
- 9th in nation in rushing offense

DANNY FORD, HEAD COACH

- Runner-up ACC Coach-of-the-Year by AP
- Moved to 4th on NCAA Division I list of winningest active coaches
- Won 5th ACC Championship (tied record for outright titles held by Frank Howard)
- Coached 7th bowl game (Clemson record)
- Had 6th Top 20 season (ties school record held by Frank Howard)

21 TERRY ALLEN, TB

- 1st Team All-ACC by ACSWA—leading votegetter
- 1st Team All-ACC by AP
- 15th in nation in rushing (103.6/game)
- Runnerup ACC Player-of-the-Year by ACSWA
- Honorable Mention All-American by the Associated Press
- Honorable Mention All-American by The Sporting News
- 1st Team All-State (unanimous)
- Runner-up State Offensive Player of the Year
- 2nd in ACC in rushing
- 1st Clemson sophomore to gain 1,000 yards rushing
- 1st Clemson sophomore to have 2,000 allpurpose yards
- CarQuest Player-of-the-Game vs. Virginia
- CarQuest Player-of-the-Game vs. Wake Forest
- ACC Offensive Back-of-the-Week vs. Duke

- New York Times ACC Player-of-the-Week vs.
 Duke
- State Co-Offensive Player-of-the-Week vs.
 North Carolina
- New York Times ACC Player-of-the-Week vs.
 North Carolina
- State Offensive Player-of-the-Week vs. North Carolina
- CarQuest Player-of-the-Game vs. North Carolina
- Honorable Mention All-American by Football
 News
- · MVP of Citrus Bowl
- Chevrolet Player-of-the-Game vs. Oklahoma

60 JEFF BAK, C

- Tied Clemson record for games played in a career with 47
- Set Clemson record for games started at center in a career with 36 straight
- ACC Offensive Lineman-of-the-Week vs.
 Wake Forest
- ACC Offensive Lineman-of-the-Week vs.
 South Carolina
- Honorable Mention All-American by Football
 News
- 1st team All-State

25 GARY COOPER, WR

 Set Clemson career record for yards per reception (21.8)

92 DOUG BREWSTER, LB

- ACC Defensive Lineman-of-the-Week vs.
 Georgia Tech
- New York Times ACC Player-of-the-Week vs.
 Georgia Tech
- State Defensive Player-of-the-Week vs.
 Georgia Tech
- ACC Defensive Back-of-the-Week vs. Virginia

31 RUSTY CHARPIA, FS

- CarQuest Player-of-the-Game vs. N.C. State
- Textile Bowl MVP vs. N.C. State
- Signed baseball contract with Milwaukee
 Brewers

79 RAYMOND CHAVOUS

 Signed free agent contract with Tampa Bay Bucs

88 JAMES COLEY, TE

- Honorable Mention All-American by The Sporting News
- Signed free agent contract with Chicago Bears

9 DEXTER DAVIS, CB

 The Sporting News Freshman All-American Honor Roll

- ACC Rookie-of-the-Week vs. South Carolina
- Set Clemson freshman record for PBUs (10)

85 MARK DRAG, MG

- 1st Team All-ACC by ACSWA
- 1st Team All-ACC by AP
- Honorable Mention All-American by the Associated Press
- Honorable Mention All-American by The Sporting News
- ACC Defensive Lineman-of-the-Week vs.
 Maryland
- JPT/Schlitz Malt Liquor Student/Athlete-ofthe-Week vs. Maryland
- · Goody's Hit-of-the-Game vs. North Carolina
- Academic All-ACC
- 1st team All-State

46 STACY FIELDS, TE

- JPT/Schlitz Malt Liquor Student/Athlete-ofthe-Week vs. South Carolina
- Academic All-ACC

59 JEB FLESCH, OG

The Sporting News Freshman All-American
 Honor Roll

17 CHRIS GARDOCKI, P-PK

- 2nd Team All-ACC by AP
- 16th in nation in FG/game with 1.55
- Honorable Mention All-American by the Associated Press and UPI
- The Sporting News Freshman All-American Honor Roll
- 2nd in ACC in punting



Levon Kirkland was one of five Tigers on the Sporting News freshman honor roll.

- · Tied for 1st in ACC in field goals made
- · ACC Rookie-of-the-Week vs. Furman
- Set Clemson record for field goals by a Freshman
- Set Clemson record for scoring by a freshman

71 TY GRANGER, OT

- JPT/Schlitz Malt Liquor Student/Athlete-ofthe-Week vs. Va. Tech
- CBS/Toyota Leadership Award vs. Florida State
- Academic All-ACC for record-tying third straight year
- 10th round draft pick of Tampa Bay Bucs

90 VANCE HAMMOND, DT

· Goody's Hit-of-the-Game vs. Virginia

76 ERIC HARMON, OG

 Honorable Mention All-American by Football News

16 WAYNE HARPS, BAN

- · Goody's Hit-of-the-Game vs. Furman
- Army ROTC Take No Prisoners Award vs.
 North Carolina

55 JESSE HATCHER, BAN

- 2nd Team All-ACC by AP
- Honorable Mention All-American by the Associated Press
- Honorable Mention All-American by The Sporting News
- Army ROTC Take No Prisoners Award vs.
 Oklahoma
- Honorable Mention All-American by Football
 News
- Army ROTC Take No Prisoners Award vs.
 Virginia Tech
- Hardee's Lineman-of-the-Game vs. South Carolina
- · Goody's Hit-of-the-Game vs. South Carolina
- Defensive MVP of Citrus Bowl
- Chosen to All-Bowl team
- Signed free agent contract with Seattle Seahawks
- 1st Team All-State

33 JOE HENDERSON, TB

- CarQuest Player-of-the-Game vs. Virginia
 Tech
- CarQuest Player-of-the-Game vs. Georgia
 Tech

87 KEITH JENNINGS, WR

- Honorable Mention All-American by Football
 News
- Invited to play in Senior Bowl
- Fifth round pick of Dallas Cowboys

12 JOHN JOHNSON, OLB

- ACC Defensive Lineman-of-the-Week vs.
 Virginia Tech
- Goody's Hit-of-the-Game vs. Florida State

42 TRACY JOHNSON, FB

CBS-TV/Chevrolet Player-of-the-Game vs.
 Florida State

- CarQuest Player-of-the-Game vs. Florida
 State
- Army ROTC Take No Prisoners Award vs.
 Florida State
- Army ROTC Take No Prisoners Award vs.
 Virginia
- Army ROTC Take No Prisoners Award vs.
 Duke
- Army ROTC Take No Prisoners Award vs.
 Maryland
- Invited to play in Japan Bowl
- Played in East-West Shrine Game
- Honorable Mention All-American by Football
 News
- 10th round draft pick of Houston Oilers

44 LEVON KIRKLAND, OLB

- The Sporting News Freshman All-American Honor Roll
- CarQuest Player-of-the-Game vs. Maryland
- · Goody's Hit-of-the-Game vs. Duke

5 JAMES LOTT, FS

- 2nd Team All-ACC by AP
- Honorable mention All-American by AP
- Goody's Hit-of-the-Game vs. Georgia Tech
- Goody's Hit-of-the-Game vs. N.C. State
- Army ROTC Take No Prisoners Award vs.
 N.C. State
- · Goody's Hit-of-the-Game vs. Maryland

56 DORIAN MARIABLE, LB

- Army ROTC Take No Prisoners Award vs.
 Wake Forest
- · Goody's Hit-of-the-Game vs. Wake Forest

96 RICHARD McCULLOUGH, DT

- · 2nd Team All-ACC by AP
- Honorable Mention All-American by AP
- Fourth round draft pick of Denver Broncos

93 ED McDANIEL, LB

- 1st Team All-State
- Rated 4th Best Freshman Linebacker by The Sporting News
- · CarQuest Player-of-the-Game vs. Furman
- Honorable Mention All-American by Football
 News
- Set Clemson freshman record for tackles (104)

78 JEFF NUNAMACHER, OT

- 1st Team All-ACC by ACSWA—T 2nd leading votegetter
- 1st Team All-ACC by AP
- 1st Team All-State
- Honorable Mention All-American by the Associated Press
- Honorable Mention All-American by The Sporting News
- Honorable Mention All-American by Football
 News
- Signed free agent contract with Washington Redskins

OFFENSIVE LINE

CarQuest Player-of-the-Game vs. Duke

28 RICHARD SMITH, FS

Army ROTC Take No Prisoners Award vs.
 Furman

 Signed free agent contract with Dallas Cowboys

13 RODNEY WILLIAMS, QB

- Set ACC record for wins by a starting QB (32)
- Set Clemson career record for passing yardage
- Set Clemson career record for pass completions
- Set Clemson career record for pass attempts
- 1st in ACC in interception avoidance
- New York Times ACC Player-of-the-Week vs.
 Wake Forest
- ACC Co-Offensive Back-of-the-Week vs.
 Maryland
- CarQuest Co-Player-of-the-Week vs. Maryland
- State Offensive Player-of-the-Week vs. South Carolina
- State Fair Association MVP vs. South Carolina
- CarQuest Player-of-the-Game vs. South Carolina
- Honorable Mention All-American by Football News

20 DONNELL WOOLFORD, CB

- 1st Team All-American by Kodak/AFCA
- 1st Team All-American by Walter Camp
- 1st Team All-American by Football Writers
- 1st Team All-American by The Sporting News
- 1st Team Senior All-American by Independent Insurance Agents
- 1st Team All-American by UPI
- 1st Team All-ACC by ACSWA—leading votegetter on defense
- 1st Team All-ACC by AP
- 1st Team All-State (unanimous)
- 2nd Team All-American by The Football
 News
- 3rd Team All-American by the Associated
 Press
- Thorpe Award Final 16
- Played in East-West Shrine Game
- Invited to play in Hula Bowl
- Set Clemson career record for passes broken up
- Goody's Hit-of-the-Game vs. Virginia Tech
- Army ROTC Take No Prisoners Award vs.
 Georgia Tech
- First round pick (11th overall) of Chicago Bears



#46 Stacy Fields was an Academic All-ACC selection.