GEORGIA TECH.

131ST SEASON ● 4 NATIONAL CHAMPIONSHIPS ● 15 CONFERENCE CHAMPIONSHIPS ● 45 BOWL APPEARANCES ● 25 BOWL VICTORIES

GEORGIA TECH (5-4, 4-2 ACC) AT CLEMSON (5-4, 2-4 ACC)

SATURDAY, NOVEMBER 11, 2023 • NOON ET • CLEMSON, S.C. • MEMORIAL STADIUM

MATCHUP AT A GLANCE

G		
GEORGIA TECH	VS.	CLEMSON
5-4 (4-2 ACC)	Record	5-4 (2-4 ACC)
Atlanta, Ga	Location	Clemson, S.C.
	Founded	
45,295	Enrollment	
	Nickname	J * *
	Colors	° °
	Conference	
Bobby Dodd Stadium at Hyundai Fi	eld (55,000) Stadium (Capacity)	Memorial Stadium (81,500)
	Head Coach	
	Head Coach's Record at School	
Same	Head Coach's Overall Record	Same
None	National Ranking	rv (AP)
	Basic Offense	
	Points Per Game (Conference/National Rank)	
	Passing Yards Per Game (Conference/National Rank)	
465.3 (2nd/14th)		402.0 (7th/54th)
	Basic Defense	
30.1 (13th/102nd)	Points Allowed Per Game (Conference/National Rank)	21.2 (6th/35th)
220.0 (14th/129th)	Rushing Yards Allowed Per Game (Conference/National Rank)	108.4 (3rd/19th)
	Passing Yards Allowed Per Game (Conference/National Rank)	· · · · · ·
455.2 (14th/126th)	Total Yards Allowed Per Game (Conference/National Rank)	273.8 (1st/6th)
W, 45-17 at Virginia (Nov. 4, 2023)	Last Game W, 31-23 vs. No.	12 Notre Dame (Nov. 4, 2023)

TOP STORYLINES

• Riding the momentum of consecutive wins and standing alone in third place in the 15-team Atlantic Coast Conference, Georgia Tech faces a stiff challenge this weekend when it travels to defending ACC champion Clemson.

• Following wins over No. 17 North Carolina (46-42 on Oct. 28) and at Virginia (45-17 last Saturday), Georgia Tech (5-4, 4-2 ACC) is above .500 overall at a point later than one game into the season for the first time since 2018.

 Tech has also clinched a .500 record or better in ACC play for the second-straight season under head coach Brent Key and the 25th time in the last 29 seasons overall.

• Perhaps most impressively, the Yellow Jackets carry a five-game winning streak in ACC road games into Saturday's game at Clemson. The five-consecutive ACC road wins match a school record for the Yellow Jackets, who have accomplished the feat three times previously (1984-86, 1997-98 and 2009-10).

• To set a new school record for consecutive ACC road wins, Georgia Tech will have to snap an eight-game losing streak against Clemson and a seven-game skid at CU's Memorial Stadium. The Yellow Jackets have not defeated the Tigers since a 28-6 win in Atlanta in 2014 and haven't won at Clemson since a 21-17 victory at Memorial Stadium in 2008.

• Georgia Tech QB **Haynes King** continues to be one of the nation's top signalcallers, as he ranks among the nation's top 10 in total offense (7th - 319.4 ypg), points responsible for (7th - 18.2 ppg) and touchdown passes (8th - 22) and is one of only two players with at least 2,300 passing yards, 20 touchdown passes, 500 rushing yards and five touchdown runs this season, joining LSU's Jayden Daniels.

SERIES HISTORY	Georgia Tech leads 50-35-2 (Clem, W8) Georgia Tech leads 44-17-2 Clemson leads 16-6 Clemson leads 2-0 eorgia Tech 10 (Sept. 5, 2022 - Atlanta, Ga.)
Series Record (Streak):	Georgia Tech leads 50-35-2 (Clem, W8)
at Georgia Tech:	Georgia Tech leads 44-17-2
at Clemson:	Clemson leads 16-6
Neutral Sites:	Clemson leads 2-0
Last Meeting: Clemson 41, G	eorgia Tech 10 (Sept. 5, 2022 - Atlanta, Ga.)

.E OF THE TAPE

Average	heights	and	weights	of	players	listed	on	both	teams	ľ
			depth	۱C	harts:					

Georgia Tech	Clemson
6-5, 303 Offensive Line	6-5, 312
6-5, 235 Tight Ends	6-4, 235
6-0, 196 Offensive Backs (QB and RB)	6-1, 213
6-0, 189 Receivers	6-1, 203
6-4, 279 Defensive Line	6-3, 287
6-2, 222 Linebackers	6-1, 226
6-1, 187 Defensive Backs	6-0, 192

TOP PER PASSING Georgia Tech			att.		NCE Yds.	TD
Haynes King		179	283	10	2,330	22
Clemson						
Cade Klubnik	4	201	320	6	2,056	14
RUSHING	P	TT.	YDS	S.	AVG.	TD
Georgia Tech						
Jamal Haynes	1	15	664	1	5.8	6
Haynes King		76	545	5	7.2	5
<u>Clemson</u>						
Phil Mafah	1	09	625	ō	5.7	8
RECEIVING	NO).	YDS		AVG.	TD
Georgia Tech						
Eric Singleton, Jr.	33	-	552		16.7	6
Malik Rutherford	3	7	432		11.7	3
<u>Clemson</u>						
Jake Briningstool	33	3	357		10.8	3
TACKLES	UT	A	г	TT	TFL	SACK
Georgia Tech						
Clayton Powell-Lee	21	28	3	49		
Jaylon King	26	22	2	48	1.0	
Clemson						
Jeremiah Trotter Jr.	40	25	5	65	11.0	3.5

		IA TECH S			ULTS
 Overall: Home: 		ACC: 4-2 Away: 3-1	Place:	3rd d: 0-0 S	trook: W2
Date	Oppone	,	i Noulic	Time/Resu	
Sept. 1)UISVILLE*^	(Fri.)	L, 39-34	ESPN
Sept. 9		CAROLINA		W, 48-13	
Sept. 16		7/19 Ole Mi	-	L, 48-23	SECN
Sept. 23		Nake Forest*		W. 30-16	CW
Sept. 30		NG GREEN		L, 38-27	ACCN
Oct. 7		17 Miami (Fla)*	W. 23-20	ACCN
Oct. 21		N COLLEGE	,	L, 38-23	ACCN
Oct. 28		NORTH CAF		W, 46-42	ACCN
Nov. 4	at Virgir			W, 45-17	CW
Nov. 11	at Clem			Noon	ABC
Nov. 18	SYRAC			8 p.m.	ACCN
Nov. 25		EORGIA		TBA	TBA
		lome games i	n RAI D (IDA
* ACC gar		one games i	II DULU (MF J	
		ne (Mercedes			
	, 0	es = AP/Coal Iture games =			0
ON TH		itaro gamoo	ourrone	a / oodonoo	- Talino
TV: ABC	- Am				
	w_Diav				Mark Jones
-					
					Louis Riddick
	-				uint Kessenich
Mobile A					
Online:					
		Tech Sports			
-					Andy Demetra
-					Joe Hamiltor
				Chi	ris Mooneyham
		//93.7 FM Th			600 A 10 A
	0	isit RamblinW	reck.com	for station	affiliate list
Satellite			600 Th	- Eon Siriua	VM Tupolo
		/ellow Jackets /reck.com, 68			AIVI, TUHEIH
		H'S LAST			
					W, 45-17
					Nov. 4
					cott Stadium)
	-				
					119
Ta Passing					3
Ha	ynes Kin	g	2	3-30-0, 20	08 yds., 1 TD
Receivir				F	
					80 yds., 1 TD rec., 35 yds.
Rushing					100., 00 yus.
Jar	mal Hayn	nes			19 yds., 1 TD
					83 yds., 2 TD
Do Defensiv			1	o carries,	78 yds., 2 TD
					10 TKL
					1 INT. 4 PBU

Jaylon King7 TKL, 1 FR, 1 INT, 4 PBU Kenan Johnson......5 TKL, 1 FF, 1 PBU

MON 6	A AVAILABILITY TUE 7 Selected early periods of practice open to media (Rose bowl Field/Brock Indoor Practice Facility) Approx. 11:45 a.m. – Head coach Brent Key weekly press conference (Bobby Dodd Stadium – Edge/Rice Center museum lobby)	WED & & & & & & & & & & & & & & & & & & &	THU 9 Noon – Head coach Brent Key media availability (Bobby Dodd Stadium) 6-7 p.m. – Brent Key Coach's Show (Georgia Tech Sports Network – 680 AM/93.7 FM The Fan in Atlanta)	FRI No availability	10	SAT 11 Non ET - Georgia Tech vs. Clemson (Clemson, S.C. — Memorial Stadium) TV: ABC Radio: Georgia Tech Sports Network (680 AM/93.7 FM The Fan in Atlanta) Postgame press conference - Head ocach Brent Key and selected student-athletes (location TBA)	SUN 12 NO AVAILABILITY
Assistant A.D./Commun Office: (404) 894-5445 • N Email: mflynn@athletics.gat Assistant Director/Comm Office: (404) 894-5445 • N	ech.edu nunications & P.R. (Secondary lobile: (678) 764-0867	ball Contact): Mike Flynn		GEORGIA TEC WEBSITE: www.f @GTAthletics @GeorgiaTechFB			
 Email: aclausen@athletics.c Associate Director/Com Office: 404-894-5445 • Mo Email: mstamus@athletics.c 	munications & P.R. (Football obile: (404) 218-9723	Credentials): Mike Stamus	f	/GTAthletics /GTFootball	You Tu	RamblinWreckTube	
a fumble recovery in a sir 2 r-So. QB Haynes King is 20 touchdown passes and since 2000 to accomplish and Louisville Heisman Tr 3 Georgia Tech has the third in 2023 (465.3 ypg) than	ngle game, a feat that he acc s one of only two NCAA Divis d five touchdown runs this s n the feat in his team's first n ophy winner Lamar Jackson	complished in last Saturday' sion I FBS players with at lea eason (joining LSU's Jayder nine games of the season (jo in 2016).	cord four pass breakups, an i s 45-17 win at Virginia. ast 2,300 passing yards, 500 n Daniels) and is only the thir pining North Carolina's Sam I ason, averaging 140.1 yards	rushing yards, d ACC player Howell in 2021	 secure give th streak sin 17, 2018 extend would se be its f eight-gar be its f game los 	B; its winning streak in AC t a new school record; irst win over Clemson sin ne losing streak in the s irst win at Clemson sinc ing streak at CU's Memo	rst time since 2018; st three-game winning a row from Oct. 25-Nov. C road games to six, which nce 2014, snapping an eries; e 2008, snapping a seven-
school history (the Yellow	0		gest winning streak in ACC r I-86, 1997-98 and 2009-10	U U	• be only A GEOI		ames all-time at Clemson.
William Alexander (1920- 18 Eighteen Georgia Tech stu lock , LS Henry Freer , O Braelen Oliver , DL Etin PK Gavin Stewart , DB I 222 r-So. QB Haynes King's games of a season, behim 7550	44), Bill Fulcher (1972-73), udent-athletes have already B Haynes King, DB Jaylo tosa Reuben, OL Connor K.J. Wallace, LB Andre W 22 touchdown passes are f id only Heisman Trophy runn	Pepper Rodgers (1974-79) earned bachelor's degrees: on King, WR Chase Lane, Scaglione, TE Brett Seith hite and DL Sylvain Yond the second-most ever by a (er-up Joe Hamilton's 24 TD	TE Luke Benson, WR Dom TE Dylan Leonard, LB Pau ier, DB Myles Sims, RB Do	inick Blay- Il Moala, LB ontae Smith, the first nine in 1999.	 snap it ACC road be its r straight li drop it 	s school-record-tying fiv d games;	e-game winning streak in mson overall and its eighth- Ison;



Brent Key, a Georgia Tech alumnus and football letterwinner, was officially named the 21st head coach in Tech football history by Institute President Dr. Ángel Cabreraand director of athletics J Batt on Nov. 29, 2022.

Key takes the reins of the program after leading the Yellow Jackets to a 4-4 record over the final eight games of the 2022 season as interim head coach. The four wins included two road victories over nationally ranked opponents - a 26-21 win at No. 24 Pitt in his first game at the helm on Oct. 1 and a 21-17 triumph at No. 11 North Carolina on Nov. 19. The Jackets overcame a plethora of injuries including to its top two quarterbacks - to finish 5-7 overall and 4-4 in Atlantic Coast Conference play after a 1-3 (0-1 ACC) start. The overall and conference win totals were Tech's highest since 2018, as was its fourth-place finish in the ACC Coastal Division standings (the Jackets defeated all three teams that finished ahead of them in the division standings - North Carolina, Pitt and Duke)

A 2001 Georgia Tech graduate (management), Key is the fifth Tech alumnus to serve as the Yellow Jackets' head coach, joining William Alexander (1912 graduate; head coach from 1920-44), Bill Fulcher (1956; 1972-73), Pepper Rodgers (1955; 1974-79) and Bill Curry (1965; 1980-86). Key played offensive line for the Jackets from 1997-2000.

Prior to being named Georgia Tech's interim head coach on Sept. 26 of last season, Key was in his fourth season as the Yellow Jackets' assistant head coach, run game coordinator and offensive line coach. In his four seasons at his alma mater, Georgia Tech's run game produced an all-American, three all-Atlantic Coast Conference honorees and finished in the top half of the ACC in rushing offense twice. Key has also mentored a pair of all-ACC offensive linemen.

Despite battling a rash of injuries across the offensive front throughout the season, 2021 marked the second-straight season that Tech's rushing offense ranked in the top half of the ACC under Key's watch, with tackle Devin Cochran earning honorable-mention all-ACC recognition before going on to sign with the National Football League's Cincinnati Bengals.

In 2020, the Jackets ranked fourth in the ACC in fewest sacks allowed (2.3 per game) and fifth in the league in rushing (190.8 yards per game), all with a true freshman (Jordan Williams) starting 9-of-10 games at right tackle.

Despite a multitude of injuries, the Jackets' offensive line improved throughout the 2019 season, as it went through the monumental transition from an option-based scheme to a pro-style, spread attack. During a one late-season three-game stretch, Tech faced teams that ranked first (Pitt), fourth (Miami) and eighth (Virginia) nationally in sacks. Tech's offensive front allowed just five total sacks in those three games, including none against eventual ACC Coastal Division champion Virginia. In all, the Jackets didn't surrender a sack in two of its final four contests.

Key came back to his alma mater after three seasons as offensive line coach at Alabama (2016-18), where he helped lead the Crimson Tide to two Southeastern Conference championships, three College Football Playoff championship games and the 2017 national title.

In each of his three seasons at Alabama, Key's offensive lines were finalists for the Joe Moore Award, which is presented annually to the nation's top offensive front, and was the only group in the nation to receive the honor all three seasons. He also coached four All-Americans (including two unanimous picks - tackle Cam Robinson in 2016 and tackle Jonah Williams in 2018) and nine all-SEC selections (including seven first-teamers) during his time with the Tide. In addition to being unanimous All-Americans, Robinson won the 2016 Outland Trophy as the nation's best interior lineman and Williams was a finalist for the award in '18. They also won the Jacobs Blocking Trophy (SEC's top offensive lineman) in '16 and '18, respectively.

Seven linemen that Key coached in his three seasons at Alabama went on to be selected in the National Football League Draft — Jedrick Wills (No. 10 overall, Cleveland Browns, 2020), Williams (No. 11 overall, Cincinnati Bengals, 2019), Alex Leatherwood (No. 17 overall, Las Vegas Raiders, 2021), Robinson (No. 34 overall, Jacksonville Jaguars, 2017), Ross Pierschbacher (fifth round, Washington Redskins, 2019), Bradley Bozeman (sixth round, Baltimore Ravens, 2018) and Deonte Brown (sixth round, Carolina Panthers, 2021).

Key was also lauded for his work on the recruiting trail at Alabama. He was tabbed as the nation's No. 2 recruiter by 247Sports for his work in landing the Crimson Tide's 2019 class and the No. 1 recruiter in the nation for his efforts with the 2020 class.

Prior to his three-year stint at Alabama, Key spent 11 seasons at UCF (2005-15). He started at UCF as a graduate assistant and worked his way up to assistant head coach (2012-15) and offensive coordinator (2014-15). He also coached tight ends for three seasons (2006-08), offensive line for six seasons (2009-14), running backs for one season (2015), was special teams coordinator for one season (2008) and recruiting coordinator for six seasons (2007, 2010-14) with the Knights. In 2012, 2013 and 2014, Key was nominated for the Broyles Award, given to the top assistant coach in college football.

During Key's 11 seasons at UCF, the Knights won four conference championships (2007, 2010, 2013 and 2014), highlighted by a 12-1 campaign in 2013, which culminated with a 52-42 win over No. 6 Baylor. The Knights beat two top-10 teams in '13 (Baylor and No. 8 Louisville) and Key's offensive front, which did not allow a sack against Penn State, Louisville, UConn or Baylor, helped pave the way for UCF to average 441.5 yards and 34.6 points per game, both among the highest marks in program history. His offensive line also provided protection for American Athletic Conference Offensive Player of the Year Blake Bortles.

In his six seasons as UCF's offensive line coach, eight different linemen earned all-conference recognition a total of 16 times and four went on to play in the NFL, including 2011 third-round draft pick Jah Reid. He also coached an NFL draft pick at tight end in Mike Merritt (2008).

During his time at UCF, Key coached under his head coach as a student-athlete at Georgia Tech, George O'Leary.

Key got his start in coaching as a graduate assistant at Georgia Tech in 2001-02 and served as tight ends and running backs coach at Western Carolina in 2004.

Key was a four-year starter in his four seasons as a studentathlete at Georgia Tech (1997-2000). While making 44-straight starts at right guard, Key was a part of a senior class that led Georgia Tech to four-straight bowl appearances for the first time since 1953-56. As a sophomore in 1998, he helped lead Tech to a 10-2 record and a share of the ACC championship. During his junior campaign in 1999, the Jackets ranked No. 1 nationally in total offense (509.0 ypg). He was voted a team captain and all-ACC as a senior in 2000. In all, he was a key cog in an offensive front that helped the Yellow Jackets lead the ACC in rushing three times.

A Clay, Ala. native, Key, 45, was an all-state performer at Hewitt-Trussville H.S. He and his wife, Danielle, have a daughter, Harper.

THE BRENT KEY FILE	GEORGIA TECH ALUMNI TO
Personal	TECH FOOTBALL'S HEAD CO
Hometown: Clay, Ala.	William Alexander
Education: Georgia Tech, 2001	Graduated from Georgia Tech: 1912
Family: Wife: Danielle; Child: Harper	Seasons as head coach: 1920-44 Record as head coach: 134-95-15
Coaching Experience	Bill Fulcher
2001-02 – Georgia Tech (Graduate Assistant)	Graduated from Georgia Tech: 195
2004 – Western Carolina (Tight Ends/Running Backs)	Seasons as head coach: 1972-73
2005 – UCF (Graduate Assistant)	Record as head coach: 12-10-1 (.5
2006 – UCF (Tight Ends)	Pepper Rodgers
2007 – UCF (Tight Ends/Recruiting Coordinator)	Graduated from Georgia Tech: 195
2008 – UCF (Tight Ends/Special Teams Coordinator)	Seasons as head coach: 1974-79
2009 – UCF (Offensive Line)	Record as head coach: 34-31-2 (.5
2010-11 – UCF (Offensive Line/Recruiting Coordinator)	Bill Curry
2012-13 – UCF – (Asst. Head Coach/OL/Recruiting Coord.)	Graduated from Georgia Tech: 196
2014 – UCF (Asst. Head Coach/OC/OL/Recruiting Coord.)	Seasons as head coach: 1980-86
2015 – UCF (Asst. Head Coach/OL/Running Backs	Record as head coach: 31-43-4 (.4
2016-18 – Alabama (Offensive Line)	Brent Key
2019-22 – Georgia Tech (Asst. HC/Run Game Coord./OL)	Graduated from Georgia Tech: 200
2022 – Georgia Tech (Interim Head Coach)	Seasons as head coach: 2022 (inte
2023- – Georgia Tech (Head Coach)	Record as head coach: 9-8 (.529)

SERVE AS OACH

12 (25 seasons) 5 (.580)

56 (Two seasons) 543)

55 (Six seasons) .522)

65 (Seven seasons) 423)

01 terim); 2023 (permanent)



NOTING LAST WEEK'S WIN OVER VIRGINIA

• For the second-straight week, Georgia Tech totaled more than 500 yards of offense, including 300-plus on the ground, as the Yellow Jackets cruised to a 45-17 win at Virginia last Saturday.

• After Virginia took an early 7-0 lead, Georgia Tech scored the game's next 24 points and took a commanding 24-10 advantage into the locker room at halftime. The Yellow Jackets kept their foot on the pedal after the break, scoring the first 14 points of the second half to extend their lead to 38-10 before the teams exchanged touchdowns midway through the fourth quarter to close out the scoring.

 A week after amassing 635 total yards and 348 yards on the ground in a 46-42 win over No. 17 North Carolina, the Jackets finished with 514 total yards, including 305 on the ground, against Virginia. It marked the first time since Sept.
 29 and Oct. 5, 2018 that Tech recorded 500-plus yards of total offense in consecutivee games (532 vs. Bowling Green and 554 at Louisville) the first time since Oct. 25 and Nov. 3, 2018 that Tech racked up 300-plus rushing yards in backto-back contests (465 at Virginia Tech and 461 at Virginia).

• Tech's 46- and 45-point outputs against UNC and UVA marked the first time that the Yellow Jackets scored at least 45 points in consecutive games since 2018 vs. BG (63) and Louisville (66) and the first time the Jackets accomplished the feat in back-to-back ACC games since Oct. 14 and 21, 2000 vs. Wake Forest (52) and Duke (45).

• QB **Haynes King** once again led the way for Georgia Tech offensively, finishing with 291 yards of total offense (208 on 23-of-30 passing and 83 on just seven rushes) and three touchdowns (two rushing, one passing).

• King completed 23-of-30 passes for the second-straight game, which matches the second-highest completion percentage in Georgia Tech history for a passer with at least 30 attempts, behind only George Godsey's .784 (29-for-37) peformance versus Virginia on Nov. 9, 2000. King is the first passer in Georgia Tech history to complete more than 75% of his passes in a game (min. 30 attempts) twice in a career, a feat he has accomplished in the last two games versus UNC and UVA.

• RB **Jamal Haynes** led three Yellow Jackets with 75 or more rushing yards, racking up a career-high 119 yards on 17 carries (7.0 avg.). RB **Dontae Smith** added 78 yards on the ground and a pair of scores.

• True freshman WR **Eric Singleton Jr.** led with five receptions and 80 receiving yards. His 58-yard touchdown catch early in the second half was his sixth of the season, which pulled him within one touchdown reception of the Georgia Tech freshman record of seven, currently held by Ahmarean Brown (2019) and Calvin Johnson (2004).

 Defensively, DB Jaylon King stuffed the stat sheet with seven tackles, an interception, a fumble recovery and four pass breakups. King is the only player in the nation this season with as many as four pass breakups, an interception and a fumble recovery in the same game.

• Tech's defense forced three turnovers on King's two takeaways and an interception by DB **Myles Sims**. The Yellow Jackets moved to 4-0 this season when forcing multiple turnovers in a game.

• Georgia Tech did not have a turnover offensively and moved to 3-0 this season when winning the turnover battle.

• Georgia Tech snapped a three-game overall losing streak versus Virginia with its first win over the Cavaliers since 2018 and ended and a four-game skid at UVA's Scott Stadium with its first win in Charlottesville since 2013.

GEORGIA TECH-CLEMSON SERIES HISTORY

• Georgia Tech and Clemson are meeting for the 89th time in a series that dates back to 1898.

• The Yellow Jackets officially hold a commanding 50-35-2 advantage in the all-time series*.

• Despite Tech's stranglehold on the all-time series, the Yellow Jackets have lost eight in a row overall against the Tigers (dating back to a 28-6 win in Atlanta in 2014) and a seven-straight at Clemson's Memorial Stadium (dating back to a 21-17 win at CU in 2008).

• The Jackets are just 6-16 all-time at Clemson.

Clemson is Georgia Tech's fourth-most common all-time opponent.

GEORGIA TECH'S MOST COMMON OPPONENTS

	Games	First Meeting	Series Record
Georgia	116	1893	UGA leads 70-41-5
Auburn	92	1892	AU leads 47-41-4
Duke	90	1933	GT leads 54-35-1
Clemson	88	1898	GT leads 50-35-2*
North Carolina	58	1915	GT leads 33-22-3

GEORGIA TECH-CLEMSON SERIES RESULTS (GEORGIA TECH ACC ERA — 1983-PRESENT)

		NK			ESULT
DATE	GT	CU	H/A	W/L/T	SCORE
9/24/1983	-	-	а	L	14-41
9/29/1984	18	13	h	W	28-21
9/28/1985	-	-	а	W	14-3
9/27/1986	-	-	h	L	3-27
9/26/1987	-	9	а	L	12-33
9/24/1988	-	12	h	L	13-30
10/14/1989	-	14	а	W	30-14
10/13/1990	18/15	15/14	h	W	21-19
9/28/1991	19/18	7/5	а	L	7-9
9/26/1992	-	16/14	h	W	20-16
9/25/1993	-	-	а	L	13-16
11/12/1994	-	-	а	L	10-20
10/28/1995	-	-	h	L	3-24
10/19/1996	22/24	-	а	L	25-28
9/27/1997	-	17/21	h	W	23-20
11/12/1998 (TH)	22/23	-	а	W	24-21
11/13/1999	13/14	-	h	W	45-42
0/28/2000	-	5/4	а	W	31-28
3/29/2001	9/11	-/25	h	LOT	44-47
3/14/2002	-	-	а	L	19-24
3/20/2003	-	-	h	L	3-39
3/11/2004	-	20/18	а	W	28-24
10/29/2005	-	-	h	W	10-9
10/21/2006	13/13	12/12	а	L	7-31
3/29/2007	-	13/13	h	W	13-3
0/18/2008	-	-	а	W	21-17
3/10/2009 (TH)	15/13	-	h	W	30-27
12/5/2009 #	12/12	25/RV	n	W	39-34*
10/23/2010	-	-	а	L	13-27
10/29/2011	-	6/6	h	W	31-17
10/6/2012	-	16/20	а	L	31-47
11/14/2013 (TH)	-	8/6	а	L	31-55
11/15/2014	24/23	18/17	h	W	28-6
0/10/2015	-	6/6	а	L	24-43
9/22/2016 (TH)	RV/RV	5/3	h	L	7-26
10/28/2017	-	7/7	а	L	10-24
9/22/2018	-	3/2	h	L	21-49
3/29/2019	-	1/1	a	L	14-52
0/17/2020	-	1/1	h	L	7-73
9/18/2021	-	4/4	a	L	8-14
9/5/2022	_	4/4	h^		10-41

2009 ACC Championship (Charlotte, N.C.) ^ Mercedes-Benz Stadiium

• After playing their first two games at neutral sites (Augusta, Ga. in 1898, Greenville, S.C. in 1899), the schools' next 41 gridiron matchups between 1902-1973 were all held at Georgia Tech. After playing at Clemson's Memorial Stadium for the first time in 1974, the next three matchups were all played at Georgia Tech (1975-77) before the teams started alternating home and away games when Georgia Tech began ACC play in 1983.

• Saturday's matchup is Georgia Tech and Clemson's 42nd since the Yellow Jackets joined the Tigers in the ACC in 1983. Clemson holds a 25-16 advantage in ACC matchups between the longtime rivals.

* Tech vacated its win in the 2009 ACC Championship Game due to NCAA sanctions

GEORGIA TECH ALL-TIME vs. AP TOP 25

uronui	A TECH / All	<u>ALL-1110</u> H	A	N N	BOWL
Top 25	96-184-6	51-83-4	A 28-92-2	17-13	16-8
vs. ACC	32-47	19-21	12-25	1-2	0-0
vs. No. 1	2-12-1	1-4-1	1-8	0-0	0-0
vs. No. 2	0-10-1	0-5-1	0-4	0-1	0-0
vs. No. 3	1-11	0-6	1-5	0-0	0-0
vs. No. 4	3-12	2-8	1-4	0-0	0-0
vs. No. 5	3-13	1-8	2-6	0-0	0-0
vs. No. 6	5-7	3-4	1-4	1-0	1-0
vs. No. 7	3-13	2-5	0-6	1-2	1-1
vs. No. 8	5-10	3-4	1-6	1-0	1-0
vs. No. 9	7-11	4-3	1-6	1-1	1-1
vs. No. 10	4-10	0-4	1-5	3-1	3-1
vs. No. 11	4-7	1-2	1-4	2-1	2-1
vs. No. 12	5-6	2-2	2-4	1-0	1-0
vs. No. 13	7-8	2-2	3-3	1-2	1-1
vs. No. 14	2-12	1-7	1-5	0-0	0-0
vs. No. 15	4-6-2	3-5-1	0-1-1	1-0	1-0
vs. No. 16	5-5-2	4-0-1	1-4-1	0-1	0-0
vs. No. 17	11-6	7-2	2-2	2-2	2-2
vs. No. 18	7-7	4-3	3-4	0-0	0-0
vs. No. 19	7-3	2-1	3-2	2-0	2-0
vs. No. 20	4-8	3-5	1-3	0-0	0-0
vs. No. 21	2-1	2-1	0-0	0-0	0-0
vs. No. 22	2-4	2-2	0-2	0-0	0-0
vs. No. 23	3-1	1-0	2-0	0-1	0-1
vs. No. 24	1-0	0-0	1-0	0-0	0-0
vs. No. 25	2-4* cated due to N	1-2	0-1	1-1	0-0

One win vacated due to NCAA sanctions

TECH NOTES vs. RANKED OPPONENTS

• Georgia Tech is 4-2 against ranked opponents under head coach **Brent Key**, including an ultra-impressive 4-0 record against ranked Atlantic Coast Conference competition, with three of the four wins coming on the road (26-21 at No. 24 Pitt - Oct. 1, 2022; 21-17 at No. 13/11 North Carolina - Nov. 19, 2022; 23-20 at No. 17 Miami (Fla.) - Oct. 7, 2023; 46-42 vs. No. 17 North Carolina - Oct. 28, 2023).

• Tech is 2-1 against ranked teams this season after going 2-3 against ranked opponents in 2022, which marks the first time since 2008 and 2009 that the Yellow Jackets have beaten multiple ranked teams in consecutive seasons.

Key became the second coach in Georgia Tech history to ever defeat a ranked opponent in his first game as the Yellow Jackets' head coach when the Yellow Jackets knocked off No. 24 Pitt, 26-21, on Oct. 1 of last season. Tech head coaches were previously 1-4 when facing nationally ranked teams in their GT debuts (Bill Fulcher – L, 34-3 vs. No. 15 Tennessee – 1972; Pepper Rodgers – L, 31-7 vs. No. 2 Notre Dame – 1974; Bill Curry – L, 26-3 vs. No. 2 Alabama – 1980; Mac McWhorter – W, 24-14 vs. No. 11 Stanford – 2001 Seattle Bowl; Geoff Collins – L, 52-14 vs. No. 1

• Tech has played the No. 17-ranked team in the Associated *Press* poll three times this season (Sept. 16 at No. 17 Ole Miss, Oct. 7 at No. 17 Miami (Fla.) and Oct. 28 vs. No. 17 North Carolina), which marks only the second time in program history that the Yellow Jackets have played three teams in a season with the same AP ranking. In 1959, the Jackets played three teams that were ranked No. 6 in the AP poll — SMU (W, 16-12 on Sept. 26), Clemson (W, 16-6 on Oct. 3) and Georgia (L, 21-14 on Nov. 28).

GAME 10 AT CLEMSON • SATURDAY, NOVEMBER 11

AS	SOCIATED PRESS	TOP 25	POLL (W	EEK 11)
Tear	m (1st-place votes)	Record	Points	Trend
1.	Georgia (49)	9-0	1558	-
2.	Michigan (9)	9-0	1485	-
3.	Ohio State (3)	9-0	1453	-
4.	Florida State (2)	9-0	1411	-
5.	Washington	9-0	1333	-
6.	Oregon	8-1	1240	-
7.	Texas	8-1	1190	-
8.	Alabama	8-1	1143	-
9.	Penn State	8-1	1075	-
10.	Ole Miss	8-1	1027	+1
11.	Louisville	8-1	926	+4
12.	Oregon State	7-2	772	+4
13.	Utah	7-2	734	+5
14.	Tennessee	7-2	703	+5
15.	Oklahoma State	7-2	660	NR
16.	Missouri	7-2	644	-2
17.	Oklahoma	7-2	547	-7
18.	LSU	6-3	532	-5
19.	Kansas	7-2	496	+3
20.	Tulane	8-1	351	+1
21.	James Madison	9-0	294	+2
22.	Notre Dame	7-3	270	-10
23.	Arizona	6-3	176	NR
24.	North Carolina	7-2	95	NR
25.	Liberty	9-0	85	NR

Others receiving votes: Kansas State 73, Fresno State 73, USC 46, Air Force 26, Toledo 25, UCLA 11, Iowa 6, SMU 5, Duke 4, West Virginia 3, Texas A&M 1, *Clemson 1*, NC State 1

AFCA COACHES TOP 25 POLL (WEEK 11)

Tear	n (1st-place votes)	Record	Points	Trend
1.	Georgia (55)	9-0	1587	-
2.	Michigan (4)	9-0	1479	-
3.	Ohio State (5)	9-0	1468	-
4.	Florida State	9-0	1433	-
5.	Washington	9-0	1357	-
6.	Oregon	8-1	1235	+1
7.	Texas	8-1	1209	-1
8.	Alabama	8-1	1187	-
9.	Penn State	8-1	1093	-
10.	Ole Miss	8-1	1052	-
11.	Louisville	8-1	938	+4
12.	Tennessee	7-2	785	+4
13.	Oregon State	7-2	756	+6
14.	Utah	7-2	747	+4
15.	Missouri	7-2	658	-1
16.	Oklahoma	7-2	552	-5
17.	Oklahoma State	7-2	543	NR
18.	Kansas	7-2	481	_5
19.	LSU	6-3	468	-6
20.	Tulane	8-1	377	+1
21.	James Madison	9-0	279	+3
22.	Notre Dame	7-3	264	-10
23.	North Carolina	7-2	233	+2
24.	Arizona	6-3	118	NR
25.	Fresno State	8-1	113	NR
State	rs receiving votes: Air For 52, Liberty 50, Duke 24 C State 4, Kentucky 4, Tro	I, UCLA 22, S	MU 20, UNL	

Georgia Tech opponents in italics

	A	CC	Ov	erall
Florida State	7-0	1.000	9-0	1.000
Louisville	5-1	.833	8-1	.889
Georgia Tech	4-2	.667	5-4	.556
North Carolina	3-2	.600	7-2	.778
Boston College	3-2	.600	6-3	.667
Duke	3-2	.600	6-3	.667
NC State	3-2	.600	6-3	.667
Virginia Tech	3-2	.600	4-5	.444
Miami (Fla.)	2-3	.400	6-3	.667
Clemson	2-4	.333	4-5	.556
Pitt	1-4	.200	2-7	.221
Virginia	1-4	.200	2-7	.222
Wake Forest	1-5	.167	4-5	.444
Syracuse	0-5	.000	4-5	.444

2023 HONORS AND AWARDS IN-SEASON

Jason Witten Collegiate Man of the Year Semifinalist (Leadership — one of 20 semifinalists nationwide) Sr. TE Dylan Leonard

Walter Camp National Offensive Player of the Week r-So. QB Haynes King (Oct. 28 vs. North Carolina)

Davey O'Brien National Quarterback of the Week r-So. QB Haynes King (Oct. 28 vs. North Carolina)

Davey O'Brien Award Great 8 (Top eight QBs of the Week) r-So. QB Haynes King (Oct. 28 vs. North Carolina)

Manning Award Star (Top eight QBs of the Week) r-So. QB Haynes King (Oct. 28 vs. North Carolina)

Earl Campbell Tyler Rose Award Player of the Week

(Player of the Week that plays in, or is from, the state of Texas) r-So. QB Haynes King (Oct. 28 vs. North Carolina)

ACC Quarterback of the Week r-So. QB Haynes King (Oct. 28 vs. North Carolina)

ACC Offensive Lineman of the Week

Jr. C Weston Franklin (Oct. 28 vs. North Carolina) ACC Defensive Lineman of the Week Jr. DL Kyle Kennard (Sept. 9 vs. South Carolina State)

ACC co-Defensive Back of the Week r-Sr. DB Jaylon King (Sept. 23 at Wake Forest)

PRESEASON Chuck Bednarik Award (Defensive Player) Jr. DB LaMiles Brooks

Doak Walker Award Watch List (Running Back) r-Sr. RB Dontae Smith

Comeback Player of the Year Watch List r-Sr. DB Jaylon King

Wuerffel Trophy Watch List (Community Service) Jr. DB LaMiles Brooks

AFCA Good Works Team Nominee (Community Service) Jr. DB LaMiles Brooks

Campbell Trophy Nominee (Academics) Jr. PK Gavin Stewart

Senior Bowl Watch List

Jr. DB LaMiles Brooks Sr. TE Dylan Leonard r-Jr. DB Kenyatta Watson II Jr. OL Jordan Williams Sr. DL Sylvain Yondjouen Gr

• Through nine games this season, Georgia Tech's offense is ranked in the top 45 in NCAA Division I FBS in eight statistical categories.

OFFENSIVE STATISTICAL RANKINGS - 2023

Category	No.	National	ACC
Sacks Allowed	0.89/gm	6th	1st
Rushing Offense	204.1	13th	2nd
Total Offense	465.3 ypg	14th	2nd
3rd-Down Conversion Pct.	.475	19th	2nd
First Downs	211	20th	2nd
Passing Yards/Completion	12.85	39th	5th
Passing Offense	261.2 ypg	42nd	4th
Passing Efficiency	147.13	42nd	4th

• Georgia Tech has the third-most improved offense in NCAA Division I FBS this season, averaging 140.1 yards/ game more than it did in 2022.

MOST IMPROVED OFFENSES, FBS 2022 2023

Team	Total Offense	Total Offense	Difference
1. New Mexico	228.1	393.0	+164.9
2. Texas State	325.2	483.4	+158.2
3. Georgia Tech	325.2	465.3	+140.1
4. Liberty	389.2	501.0	+111.8
5. Colorado	281.3	389.7	+108.4
6. Colorado State	285.8	390.9	+105.1
7. Boston College	310.3	412.3	+102.0
8. UMass	265.8	359.5	+93.7
9. New Mexico State	330.9	424.4	+93.5
10. LSU	453.0	544.6	+91.6

Research courtesty of the University New Mexico

• Georgia Tech has scored at least 23 points in every game this season, marking the first time that it has scored at least 23 points in any ninee-game stretch since it scored 23 or more in all 14 games of the 2014 season.

• Georgia Tech has scored 30 or more points five times this season after only scoring 30 or more a total of nine times in the previous four seasons (2019-22).

• Tech has scored at least 45 points in each of its last two games (46 vs. No. 17 North Carolina on Oct. 28 and 45 last Saturday at Virginia), marking the first time that the Yellow Jackets scored at least 45 points in consecutive games since Sept. 29 and Oct. 5, 2018 vs. Bowling Green (63) and Louisville (66) and the first time the Jackets accomplished the feat in back-to-back ACC games since Oct. 14 and 21, 2000 vs. Wake Forest (52) and Duke (45).

• The Yellow Jackets have amassed at least 380 yards of total offense in eight of its first nine games this season (488 vs. Louisville, 578 vs. South Carolina State, 474 at Ole Miss, 380 at Wake Forest, 417 vs. Bowling Green, 452 vs. Boston College, 635 vs. North Carolina, 514 at Virginia), marking the first time since 1999 that they have had at least 380 yards of offense in eight of their nine games of a campaign (the 1999 Jackets, led by Heisman Trophy runner-up Joe Hamilton at QB, had 380-plus yards in each of their first nine games of the campaign).

• The Yellow Jackets have amassed at least 470 yards of total offense five times this season. In four seasons from 2019-22, Tech had a total of just two games with at least 470 yards of offense — Nov. 28, 2020 vs. Duke (523) and Oct. 27, 2021 at Virginia (570).

• Georgia Tech has totaled at least 500 yards of offense in each of its last two games (635 vs. No. 17 North Carolina on Oct. 28 and 515 last Saturday at Virginia), marking the first time that Tech has recorded 500-plus yards of total offense in consecutive games since Sept. 29 and Oct. 5, 2018 vs. Bowling Green (532) and Louisville (554) and the first time the Jackets accomplished the feat in back-to-back ACC games since Oct. 29 and Nov. 5, 2016 vs. Duke (605) and North Carolina (518).

 Georgia Tech's 635 yards of total offense in its 46-42 win over No. 17 North Carolina (Oct. 28) were its most ever in an ACC game, the third-most against an NCAA Division I FBS opponent and the fifth-most overall in program history.

MOST YARDS OF TOTAL OFFENSE IN A GAME (GT HISTORY)

	Total Yds.	Opponent	Year	Result
1.	768	Kansas	2011	W, 66-24
2.	712	Presbyterian	2012	W, 59-3
3.	662	Western Carolina	2011	W, 63-21
4.	655	Tennessee	2017	L, 42-41 (20T)
5.	635	North Carolina	2023	W, 46-42
6.	627	Virginia	2000	W, 35-0
7.	623	The Citadel	1984	W, 48-3
8.	612	Pittsburgh	2014	W, 56-28
9.	611	North Carolina	2014	L, 48-43
10.	610	Maryland	1993	W, 38-0
11.	605	Duke	2016	W, 38-35
12.	600	VMI	1975	W, 38-10

 Georgia Tech's 46 points against 17th-ranked UNC were the fifth-most that the Yellow Jackets have ever scored against a nationally ranked opponent and their most against a ranked team since since their 49-34 win over No. 7 Mississippi State in the 2014 Orange Bowl.

• Tech's 48 points against S.C. State (Sept. 9) were its most in a game since a 56-33 win over Duke on Nov. 28, 2020.

• The Yellow Jackets scored 28 of their 34 points against Louisville during an 11:08 span of the second quarter.

• The Jackets' 28 second-quarter points against Louisville were:

- the most Georgia Tech has scored in any quarter since it scored a school-record 34 in the first quarter of its 69-6 win over Alcorn State on Sept. 2, 2015;
- the most they have scored in any quarter against an FBS opponent since they scored 28 in the first quarter of a 56-28 win over Pitt on Oct. 25, 2014.
- tied for the fifth-most in a single quarter in program history;
- tied for the third-most in a single quarter against an FBS opponent in program history.

• Tech's four touchdowns in the second quarter against Louisville:

- are tied for the second-most in a single quarter in program history (5 vs. Alcorn State 2015);
- are tied for the most in a single quarter against an FBS opponent;
- marked only the 15th time in program history that the Jackets scored as many as four touchdowns in a quarter.

• Georgia Tech scored 14 points in its first six offensive plays against Bowling Green (Sept. 30), which marked the fewest plays that the Yellow Jackets needed to score its first 14 points of a game since it scored 14 points in its first five offensive plays against Georgia Southern in a 35-24 win on Oct. 15, 2016. • Georgia Tech also scored on its first play from scrimmage against Bowling Green (a 53-yard touchdown pass from **Haynes King** to **Eric Singleton Jr.**), which marked the first time that the Yellow Jackets scored on their first offensive play of a game since an 81-yard pass from Justin Thomas to Marcus Marshall in a 38-7 win over Vanderbilt on Sept. 17, 2016.

• The opening touchdown against BG also marked Tech's first one-play touchdown drive since an 86-yard touchdown pass from Tobias Oliver to Qua Searcy in the second quarter of a 38-28 win at North Carolina on Nov. 3, 2018

• This season, Georgia Tech has put up three of its four highest rushing totals since the departure of head coach Paul Johnson and his patented spread option offense following the 2018 campaign.

 Georgia Tech has rushed for at least 300 yards in each of its last two games (348 vs. No. 17 North Carolina on Oct. 28 and 305 last Saturday at Virginia), marking the first time that the Yellow Jackets have had at least 300 rushing yards in consecutive games since Oct. 25 and Nov. 3, 2018 at Virginia Tech (465) and North Carolina (461).

• Georgia Tech's 348 rushing yards against No. 17 North Carolina (Oct. 28) were its most since it had 377 yards on the ground against Duke on Nov. 28, 2020.

MOST RUSHING YARDS IN A GAME (SINCE 2019)

	Rushing Yds.	Opponent	Year	Result
1.	377	Duke	2020	W, 56-33
2.	348	North Carolina	2023	W, 46-42
3.	310	S.C. State	2023	W, 48-13
4.	305	Virginia	2023	W, 45-17
5.	275	at Syracuse	2020	L, 37-20
6.	271	Northern Illinois	2021	L, 22-21

• Tech had a whopping 246 rushing yards in the fourth quarter of its win over No. 17 UNC (Oct. 28). The 246 rushing yards in the final period alone were more than the Yellow Jackets have recorded in five of their first seven full games this season (they only had more total rushing yards against South Carolina State (268 - Sept. 9) and Boston College (248 - Oct. 21)).

• A dominant ground game has been a predictor of Georgia Tech's success in recent seasons, as Tech has run for at least 200 yards in 10 of its last 19 wins.

• Georgia Tech has compiled its fourth-, seventh- and eighth- and ninth-highest single-game passing totals since 2002 this season.

MOST PASSING YARDS IN A GAME (SINCE 2002)

	Passing Yds.	Opponent	Year	Result
1.	365	Western Carolina	2011	W, 63-21
2.	359	Pitt	2021	L, 52-21
3.	353	North Carolina	2005	W, 27-21
4.	348	Bowling Green	2023	L, 38-27
5.	326	vs. West Virginia	2006	L, 38-35
6.	314	at UCF	2022	L, 27-10
7.	313	Louisville	2023	L, 39-34
8.	310	S.C. State	2023	W, 48-13
9.	307	at Ole Miss	2023	L, 48-23

• With three-straight 300-yard passing games to open the season, Tech threw for at least 300 yards for the first time in any three-game stretch since Oct. 28-Nov. 18, 2000 (454 at Clemson, 323 vs. Virginia, 354 at Maryland).

• Georgia Tech completed 19, 23, 24, 24, 28 and 23 passes in a game this season, which all rank among its 20-highest completion totals since 2002.

MOST	COMPLETIONS	IN A	GAME	(SINCE 2002)

	Completions	Opponent	Year	Result
1.	28	at Ole Miss	2023	L, 48-23
2.	27	at Virginia	2021	L, 48-40
	27	at Duke	2003	L, 41-17
4. 5.	25	North Carolina	2005	W, 27-21
5.	24	Virginia	2023	W, 45-17
	24	S.C. State	2022	W, 48-13
	24	Miami (Fla.)	2022	L, 35-14
	24	Pitt	2020	L, 52-21
	24	NC State	2003	W, 29-21
10.	23	North Carolina	2023	W, 46-42
	23	Bowling Green	2023	L, 38-27
	23	Duke	2022	W, 23-20
	23	Clemson	2022	L, 41-10
	23	at Florida State	2020	W, 16-13
15.	21	at UCF	2022	L, 27-10
	21	at Miami (Fla.)	2021	L, 33-30
17.	20	at Georgia	2022	L, 37-14
	20	at Clemson	2021	L, 14-8
19.	19	Louisville	2023	L, 39-34
	19	at Virginia Tech	2022	W, 28-27
	19	Pitt	2020	L, 34-20

 The Yellow Jackets' 28 pass completions at N. 17 Ole Miss (Sept. 16) were tied for the fifth-most in a game in school histroy and were the most since it completed 30 passes agains Maryland on Oct. 17, 2002.

. The Jackets' 28 completions at Ole Miss were the fourthmost in school history in a game that they did not throw an interception (also the most since 2002 at Maryland).

• Twice this season, Georgia Tech has completed passes to 10 different receivers in a game (Sept. 16 at Ole Miss and last Saturday at Virginia).

• Twenty-five of Georgia Tech's 39 touchdowns this season have been scored by players in their first season as Yellow Jackets — WR Eric Singleton Jr. (6 - true freshman), QB Haynes King (5 - transfer from Texas A&M), RB Trey Cooley (4 - transfer from Louisville), TE Brett Seither (4 - transfer from Georgia), WR Abdul Janneh (2 - transfer from Duquesne), WR Christian Leary (2 - transfer from Alabama). WR Dominick Blavlock (1 - transfer from Georgia) and WR Chase Lane (1 - transfer from Texas A&M).

 After ranking 121st nationally in third-down conversion percentage last season (.306), Tech ranks 19th nationally with a .475 third-down conversion percentage this season (56-for-118).

· Georgia Tech's 11 third-down conversions (11-of-20) at Ole Miss (Sept. 16) are tied for the 16th-most in school history and were the Yellow Jackets' most in a game since they had 13 (13-of-18) against Tennessee on Sept. 4, 2017.

· Buoyed by two of its 11 third-down conversions, Georgia Tech put together a 17-play 90-yard drive in the second guarter against Ole Miss, which resulted in a 22-yard field goal. The possession was Tech's longest scoring drive in terms of plays since a 17-play, 74-yard drive that resulted in a 21-yard field goal in a 33-7 win over North Carolina on Sept. 30, 2017.

• Despite being charged with a disputed sack last Saturday at Virginia, Georgia Tech has only allowed one sack over its last three games.

• The Yellow Jackets have held opponents without a sack four times overall this season (Sept. 9 vs. S.C. State, Sept. 23 at Wake Forest and Oct. 21 vs. Boston College and Oct. 28 against No. 17 North Carolina) and six times in its last 20 games (including last season vs. Western Carolina on Sept. 10 and at No. 13 North Carolina on Nov. 19). Prior to holding six of its last 20 opponents without a sack, the Jackets had surrended at least one sack in 19-straight games, dating back to 2020.

 Making the feat of holding Wake Forest without a sack on Sept. 23 even more impressive is the fact that the Demon Deacons entered the game leading the nation in sacks with 16 through three games.

 The most consistent mark of Georgia Tech's success on offense has been its ability to take care of the football. Since the beginning of 2020, Georgia Tech has had an average of just 1.0 turnovers per game in wins but has averaged 1.9 turnovers per game in losses.

 Georgia Tech's offense is guided by first-year offensive coordinator Buster Faulker, who came to Tech after winning two national championships in three seasons as a quality control assistant at Georgia.

· Faulker boasts 18 years of experience on college football staffs, including 11 seasons as an offensive coordinator at Valdosta State (2008), Murray State (2010), Middle Tennessee (2011-15), Arkansas State (2016-18) and Southern Miss (2019).

OUARTERBACKS

• r-So. Haynes King, a graduate transfer from Texas A&M, is putting together an all-ACC- and all-America-worth season in his first campaign as a Yellow Jacket.

• Through nine games at Georgia Tech, King has completed 179-of-283 passes for 2,330 yards (258.9 ypg) and 22 touchdowns.

Total

HAYNES KING — GAME-BY-GAME

							ισται
2023	Rush	Yds.	TD	C-A-I.	Yds.	TD	Off.
Louisville	10	53	0	19-32-1	313	3	366
S.C. State	1	0	0	21-29-0	290	4	290
Ole Miss	13	51	1	28-41-0	307	2	358
Wake Forest	6	53	0	16-27-1	222	2	275
Bowling Green	10	28	0	23-37-2	348	4	376
Miami (Fla.)	10	46	1	12-25-2	151	1	197
Boston College	10	150	1	14-32-3	204	1	354
North Carolina	8	90	0	23-30-1	287	4	377
Virginia	7	83	2	23-30-0	208	1	291
Total	76	545	5	179-283-10	2,330	22	2,875
GT Career	76	545	5	179-283-10	2,330	22	2,875
NCAA Career	117	695	6	307-509-19	3,909	32	4,604

 King ranks among the top 40 nationally in 10 different statistical categories.

HAYNES KING STATISTICAL RANKINGS - 2023

Category No. National ACC						
No.	National	ACC				
164	7th	1st				
18.2	7th	1st				
319.4	7th	2nd				
22	8th	1st				
2,330	30th	3rd				
13.02	33rd	4th				
151.0	34th	4th				
258.9	35th	3rd				
8.23	36th	4th				
19.89	37th	5th				
	18.2 319.4 22 2,330 13.02 151.0 258.9 8.23	164 7th 18.2 7th 319.4 7th 22 8th 2,330 30th 13.02 33rd 151.0 34th 258.9 35th 8.23 36th				

• King is one of only two NCAA Division I FBS players with at least 2,300 passing yards, 500 rushing yards, 20 touchdown passes and five touchdown runs this season.

2,100 PASS YDS, 500 RUSH YDS, 20 TD PASSES, 5 TD RUNS — NCAA DIVISION I FBS, 2023 Team Pass Yds. Rush Yds. Pass TD Rush TD Plaver Jayden Daniels LSU 2,792 684 Haynes King GT 2,330 545 22

5

. King is also just the third ACC player since 2000 with 2,300 passing yards, 500 rushing yards, 20 touchdown passes and five touchdown runs through his team's first eight games of a season, joining Louisville Heisman Trophy winner Lamar Jackson in 2016 and North Carolina's Sam Howell in 2021.

2,100 PASS YDS, 500 RUSH YDS, 20 TD PASSES, 5 TD RUNS IN FIRST NINE GAMES OF SEASON -ACC, SINCE 2000

Player	Team	Year	
Haynes King	Georgia Tech	2023	
Sam Howell	North Carolina	2021	
Lamar Jackson	Louisville	2016	

. King's 22 touchdown passes are the second-most ever by a Yellow Jacket through the first nine games of a season. behind only the 24 thrown through nine games by Joe Hamilton in 1999, when he went on to finish second in voting for the Heisman Trophy.

• King's 22 touchdown passes over the last nine games are the most by a Yellow Jacket in any nine-game span since Hamilton combined to throw 22 TDs over the final nine games of the '99 regular season.

• With at least four games still to play, King's 22 touchdown passes already rank third in Georgia Tech single-season history and are the most by a Yellow Jacket since George Godsey in 2000 (23).

SINGLE-SEASON TOUCHDOWN PASSES — GT HISTORY					
	TD Passes	Player	Year		
1.	29	Joe Hamilton	1999		
2.	23	George Godsey	2000		
3.	22	Haynes King	2023		
4. 5.	20	Reggie Ball	2006		
5.	18	Justin Thomas	2014		
	18	George Godsey	2001		
7.	17	Joe Hamilton	1998		
8.	16	Reggie Ball	2004		
	16	Eddie McAshan	1972		
10.	15	Shawn Jones	1992		
	15	Frank Broyles	1944		

• With 287 passing yards against No. 17 North Carolina last Saturday, King moved into fifth in Georgia Tech singleseason history with 2,330 passing yards.

SINGLE-SEASON PASSING YARDS — GT HISTORY

	Passing Yards	Player	Year
1.	3,085	George Godsey	2001
2.	3,060	Joe Hamilton	1999
3.	2,906	George Godsey	2000
4.	2,397	Shawn Jones	1992
5.	2,330	Haynes King	2023
2. 3. 4. 5. 5. 6.	2,314	Joe Hamilton	1997
6.	2,288	Shawn Jones	1991
7.	2,424	A.J. Suggs	2002
8.	2,166	Joe Hamilton	1998
9.	2,165	Reggie Ball	2005
10.	2,147	Reggie Ball	2004
11.	2,136	Taylor Bennett	2007
12.	2,128	Tommy Luginbill	1994
14.	2,051	Mike Kelley	1979
15.	2,008	Shawn Jones	1990
16.	1,996	Reggie Ball	2003
17.	1,881	Jeff Sims	2020
18.	1,846	John Dewberry	1984
19.	1,839	Jim Bob Taylor	1982
20.	1,820	Reggie Ball	2006

• King's 2,330 passing yards are tied for the third-most ever for a player through the first nine games of a season in Georgia Tech history, behind only Hamilton's 2,488 yards through nine games in '99 and George Godsey's 2,364 through nine contests in 2001, and tied with Godsey's 2,330 through nine games in '00.

• With nearly 700 yards of total offense over the past two games (377 vs. No. 17 UNC, 291 at UVA), King has moved into the fourth in Georgia Tech single-season history with 2,875 yards of total offense.

SING	LE-SEASON TO Total Yards	TAL OFFENSE — GT Player	HISTORY Year
1.	3,794 (734 rush, 3,06	Joe Hamilton	1999
2.	3,094 (11 rush, 3,083	George Godsey	2000
3.	3,040 (-45 rush, 3,08	George Godsey	2001
4.	2,875 (545 rush, 2,3		2023
5.	2,805 (1,086 rush, 1,7	Justin Thomas 719 pass)	2014
6.	2,792 (478 rush, 2,31	Joe Hamilton	1997
7.		Joshua Nesbitt	2009
8.	2,649 (361 rush, 2,28	Shawn Jones 8 pass)	1991
9.	2,638 (987 rush, 1,65	Tevin Washington	2011
10.	2,546 (381 rush, 2,16	Reggie Ball	2005

• King's 179 pass completions this season rank ninth in Georgia Tech single-season history.

SINGLE-SEASON PASS COMPETIONS — GT HISTORY

	Completions	Player	Year
1.	249	George Godsey	2001
2.	222	George Godsey	2000
3.	208	A.J. Suggs	2002
4.	203	Joe Hamilton	1999
5.	190	Shawn Jones	1992
6.	182	Tommy Luginbill	1994
	182	Reggie Ball	2005
8.	181	Reggie Ball	2003
9.	179	Haynes King	2023
10.	178	Shawn Jones	1991
11.	173	Joe Hamilton	1997

• King also looms just outside the top 10 in Georgia Tech single-season history pass attempts (needs 44 for top-10 status).

• Just nine games into his Tech career, King has already cracked into Georgia Tech's top 10 for career TD passes (22) and the program's top 20 for career passing yards (2,330).

CAREER TOUCHDOWN PASSES — GT HISTORY

	TD Passes	Player	Years	
1.	65	Joe Hamilton	1996-99	
2.	57	Reggie Ball	2003-06	
3.	51	Shawn Jones	1989-92	
4.	41	George Godsey	1998-01	
5.	40	Justin Thomas	2013-16	
6.	32	Eddie McAshan	1970-72	
7.	30	Jeff Sims	2020-22	
8.	27	John Dewberry	1983-85	
9.	23	Mike Kelley	1978-81	
10.	22	Haynes King	2023-pres.	
	22	Donnie Davis	1992-95	

	Yards	Player	Years
1.	8,882	Joe Hamilton	1996-99
2.	8,441	Shawn Jones	1989-92
2. 3.	8,128	Reggie Ball	2003-06
4.	6,137	George Godsey	1998-01
4. 5.	5,249	Mike Kelley	1978-81
6. 7.	4,754	Justin Thomas	2013-16
7.	4,464	Jeff Sims	2020-22
8. 9.	4,193	John Dewberry	1983-85
9.	4,080	Eddie McAshan	1970-72
10.	3,312	Tevin Washington	2009-12
11.	3,276	Josh Nesbitt	2007-10
12.	3,261	Donnie Davis	1992-95
13.	2,804	Taylor Bennett	2005-07
14.	2,763	Kim King	1965-67
15.	2,422	A.J. Suggs	2002-03
16.	2,394	Billy Lothridge	1961-63
17.	2,330	Haynes King	2023-pres
18.	2,199	Rick Strom	1983-87

• Three times this season (Sept. 9 vs. South Carolina State, Sept. 30 vs. Bowling Green, Oct. 28 vs. North Carolina), King has thrown four touchdown passes in a game, which is tied for the third-most in Georgia Tech single-game history.

• King is tied for the most games with at least four touchdown passes in a season in Georgia Tech history (Joe Hamilton also had three games with at least four TD passes in 1999).

MOST SINGLE-GAME TOUCHDOWN PASSES — GT HISTORY

TD Passes	Player	Opponent	Date
5	Eddie McAshan	Rice	9/30/72
5 5 4	Joe Hamilton	Clemson	11/13/99
	Eddie Prokop	Tulane	11/13/43
4	Frank Broyles	Tulane	11/11/44
4	Darrell Crawford	Auburn	10/20/51
4	Shawn Jones	Maryland	10/7/89
4	Shawn Jones	Georgia	12/1/90
4	Tom Luginbill	Western Carolina	9/10/94
4	Joe Hamilton	Florida State	9/11/99
4 4	Joe Hamilton	Georgia	11/27/99
4	George Godsey	Wake Forest	10/14/09
4	Reggie Ball	Clemson	9/11/04
4 4	Reggie Ball	NC State	11/4/06
	Vad Lee	Duke	9/14/13
4	Justin Thomas	Georgia Southern	9/13/14
4	Jordan Yates	Kennesaw State	9/11/21
4	Haynes King	S. Carolina St.	9/9/23
4	Haynes King	Bowling Green	9/30/23
4	Haynes King	North Carolina	10/28/23
3	38 times, most	recently:	
	Haynes King	Louisville	9/1/23

• King's 348 passing yards vs. Bowling Green (Sept. 30) were the 10th-most in Georgia Tech single-game history.

	0		
MOST SINGI F-GAM	E PASSING	VARIIS –	- GT HISTORY

Pass Yards	Player	Opponent	Date
486	George Godsey	Virginia	11/10/01
454	George Godsey	Clemson	10/28/00
416	Darrell Gast	Duke	10/31/87
387	Joe Hamilton	Florida State	9/11/99
387	Joe Hamilton	Maryland	9/30/99
371	Eddie McAshan	Rice	9/30/72
361	Michael Kelley	Navy	11/17/79
359	Jeff Sims	Pitt	10/2/21
354	George Godsey	Maryland	11/18/00
348	Haynes King	Bowling Green	9/30/23

• King has thrown for at least 300 yards three times this season (313 vs Louisville - Sept. 1; 307 at Ole Miss - Sept 16; 348 vs. Bowling Green - Sept. 30). His three 300-yard passing games are already the third-most in Georgia Tech single-season and career history.

MOST SINGLE-SEASON 300-YARD PASSING GAMES — GT HISTORY

	300-yd Games	Player	Year
1.	6	Joe Hamilton	1999
2.	4	George Godsey	2000
3.	3	Haynes King	2023
4.	2	Jeff Sims	2021
	2	George Godsey	2001

MOST CAREER 300-YARD PASSING GAMES — GT HISTORY

	300-yd Games	Player	Years
1.	7	Joe Hamilton	1996-99
2.	6	George Godsey	1998-01
3.	3	Haynes King	2023
	3	Jeff Sims	2020-22
5.	2	Taylor Bennett	2005-07
	2	Tom Luginbill	1994
	2	Michael Kelley	1978-81

• In all, King owns three of the 31 300-yard passing performances in Georgia Tech history.

• King has completed 23-of-30 passes in each of the last two games (Oct. 28 vs. No. 17 North Carolina, last Saturday at Virginia), which matches the second-highest completion percentage in Georgia Tech history for a passer with at least 30 attempts, behind only George Godsey's .784 (29-for-37) peformance versus Virginia on Nov. 9, 2000.

• King is the first passer in Georgia Tech history to complete more than 75% of his passes in a game (min. 30 attempts) twice in a career, a feat he has accomplished in the last two games.

COMPLETION PERCENTAGE - GT HISTORY (MIN. 30 ATT.)

Comp.%	Player	Opponent	Date
.784 (29-37)	George Godsey	Virginia	11/9/00
.767 (23-30)	Haynes King	North Carolina	10/28/23
.767 (23-30)	Haynes King	Virginia	11/4/23
.733 (22-30)	Joe Hamilton	Clemson	11/13/99
.733 (22-30)	Joe Hamilton	Duke	11/15/97

• On Sept. 16 at No. 17/19 Ole Miss, King completed 28of-42 passes for 307 yards and two touchdowns, while also running 14 times for 42 yards and a score (good for 349 yards of total offense and three total touchdowns).

• King's 28 completions at Ole Miss are tied for the fourthmost in Georgia Tech single-game history and tied for the third-most without an interception in the school's all-time annals. Both are the most since A.J. Suggs also completed 28 passes without an INT vs. Maryland on Oct. 27, 2002).

MOST SINGLE-GAME COMPLETIONS — GT HISTORY							
Completions	Player	Opponent	Date				
39	George Godsey	Virginia	11/10/01				
35*	George Godsey	Clemson	10/28/00				
29*	George Godsey	Virginia	11/9/00				
28*	Haynes King	Ole Miss	9/16/23				
28*	A.J. Suggs	Maryland	10/17/02				
* Without an INT							

• King made a record-breaking debut in the White and Gold, throwing for 313 yards and three touchdowns on 19-of-32 passing in the season opener against Louisville (Sept. 1).

• King's 313 passing yards against Louisville marked the first time that a Georgia Tech player ever threw for 300 yards in his GT debut.

• King also ran for a team-high 53 yards on 10 carries against Louisville, giving him 366 yards of total offense.

• In his Bobby Dodd Stadium at Hyundai Field debut against South Carolina State (Sept. 9), King completed 21-of-29 passes for 290 yards and four touchdowns.

• King ran for career-high 150 yards vs. Boston College (Oct. 21). His 150 rushing yards were the most by a Tech quarterback since Tobias Oliver ran for 215 yards at Virginia Tech on Oct. 25, 2018.

 King's 71-yard touchdown run against BC is Georgia Tech's longest play of the season, the longest run a Yellow Jacket since current Detroit Lions RB Jahmyr Gibbs' 71-yard TD run at Virginia on Oct. 23, 2021 and the longest run by a Tech QB since TaQuon Marshall's 78-yard TD run vs. Virginia on Nov. 4, 2017.

• King threw for 1,579 yards and 10 touchdowns over 10 games (seven starts) at Texas A&M from 2020-22, including 1,220 yards and seven touchdowns in six games (five starts) last season.

 King's top performances as an Aggie included throwing for 253 yards and two touchdowns in a narrow 24-20 loss at No. 1 Alabama and for 279 yards and against Florida last season.

• Georgia Tech has the luxury of having three quarterbacks that have started and won college football games, as King is backed up by r-Fr. **Zach Pyron** and r-Jr. **Zach Gibson**.

• Pyron and Gibson were among the four quarterbacks that saw playing time for the Yellow Jackets during an injury-ravaged 2022 campaign in Tech's QB room.

• Pyron amassed an impressive 692 yards of total offense (565 passing, 127 rushing) and five touchdowns (three passing, two rushing) in just three games as a true freshman last season. He completed 49-of-82 passes, good for a team-best .598 completion percentage.

• In his collegiate debut at Florida State (Oct. 29), Pyron came off the bench to complete 18-of-28 passes for 198 yards without an interception and account for two touch-downs (one passing, one rushing).

• Pyron made his first-career start in his second-career game at Virginia Tech (Nov. 5) and accounted for 319 yards of offense (253 passing, 66 rushing) and two fourth-quarter touchdowns (one passing, one rushing) to lead the Yellow Jackets back from a 27-16 fourth-quarter deficit to a 28-27 win.

 Trailing 27-16 with less than 10 minutes to go at VT, Pyron engineered two-consecutive touchdown drives of 90 and 73 yards to give Georgia Tech a 28-27 lead. He capped the fourth-quarter scoring drives with a 56-yard touchdown pass with 9:02 to go and what proved to be the game-winning 9-yard touchdown run with 3:30 left on the clock.

• Pyron led Georgia Tech's offense to a season-high 463 yards in the win at VT.

• In recognition of his performance at Virginia Tech, Pyron was named the ACC co-Rookie of the Week, becoming the first Yellow Jacket since 2020 to earn the distinction.

 In his first three full halves of action last season, Pyron led Tech to three of its four-highest single-half yardage totals of the year against FBS competition — 240 in second half vs. Florida State (Oct. 29), 234 in first half vs. Virginia Tech (Nov. 5) and 229 in second half vs. VT (the only other half that cracked Tech's top four against FBS opponents last season was its 231-yard output in the second half at UCF on Sept. 24). • Gibson appeared in six games and made three starts for the Yellow Jackets last season, throwing for 589 yards and a touchdown.

• Gibson put together his best performance as a Yellow Jacket in Tech's 21-17 win at No. 13/11 North Carolina last season (Nov. 19), when he completed 13-of-18 passes for 174 yards.

• Gibson's .722 completion percentage at UNC was a team high in 2022. He is one of only seven Georgia Tech QBs since 2000 to complete at least 72% of his passes in a game (min. 15 attempts).

TOP SINGLE-GAME COMPLETION PERCENTAGES — GT HISTORY (MIN. 15 ATT. — SINCE 2000)

Comp.%	Player	Opponent	Date
.875 (14-16)	George Godsey	The Citadel	9/1/01
.784 (29-37)	George Godsey	Virginia	11/9/00
.767 (23-30)	Haynes King	North Carolina	10/28/23
.767 (23-30)	Haynes King	Virginia	11/4/23
.762 (16-21)	George Godsey	Wake Forest	10/14/00
.741 (20-27)	George Godsey	at Wake Forest	11/17/01
.739 (17-23)	Jordan Yates	Kennesaw State	9/11/21
.733 (11-15)	Justin Thomas	Wofford	8/30/14
.733 (11-15)	Tevin Washington	vs. Utah (Sun Bowl)	12/31/11
.731 (19-26)	George Godsey	at Maryland	11/18/00
.727 (24-33)	Jeff Sims	Pitt	10/2/21
.724 (21-29)	Haynes King	S.C. State	9/9/23
.722 (13-18)	Zach Gibson	at North Carolina	11/19/22

RUNNING BACKS

 Georgia Tech has rolled out a platoon of heavy-hitting running backs this season, with as many as four backs getting touches over the first nine games of the campaign.

• Last Saturday at Virginia, three Tech running backs — r. So. Jamal Haynes (119 rushing yds.), r-Sr. Dontae Smith (83) and Fr. Evan Dickens (15) — combined to rush for 212 yards (6.1 yards per rush) and amass 254 yards from scrimmage (6.2 yards per touch).

 In the Yellow Jackets' previous game against No. 17 North Carolina (Oct. 28), Tech also utilized three RBs — Smith (178 rushing yds.), Haynes (80) and Jr. **Trey Cooley** (8) to the tune of 266 rushing yards (7.0 yards per rush) and 275 yards from scrimmage (6.9 yards per touch).

RUNNING BACK CORPS. PRODUCTION - 2023							
Opponent	Date	# of RBs	Touches	Yards	YPT		
Louisville	9/1	4	33	178	5.4		
S.C. State	9/9	4	30	267	8.9		
Ole Miss	9/16	3	33	125	3.8		
Wake Forest	9/23	2	29	128	4.4		
Bowling Green	9/30	3	23	71	3.1		
Miami (Fla.)	10/7	2	16	57	3.6		
Boston College	10/21	3	27	145	5.4		
North Carolina	10/28	3	40	275	6.9		
Virginia	11/4	3	41	254	6.2		

 Haynes, who made the switch to running back from wide receiver during the offseason, continues to show his versatility as a runner and a pass-catcher, racking up 796 yards from scrimmage through nine games.

• Haynes in the top 10 in the ACC in four statistical categories.

JAMAL HAYNES STATISTICAL RANKINGS - 2023

Category	No.	National	ACC
Rushing Yards Per Carry	5.77	37th	4th
Rushing Yards	664	53rd	5th
Rushing Yards /Game	73.8	59th	5th
All-Purpose Yards/Game	93.67	83rd	7th

• With a career-high 119 rushing yards last Saturday at Virginia, Haynes became the first Yellow Jacket with multiple 100-yard rushing games in a season since current Detroit Lion running back Jahmyr Gibbs had a pair of 100-yard rushing games in 2021.

• Haynes has a touchdown run in each of the last four games (4 yards at Miami (Fla.) on Oct. 7, 16 yards vs. Boston College on Oct. 21, 4 yards vs. North Carolina on Oct. 28, 43 yards last Saturday at Virginia). He is the first Yellow Jacket with a rushing touchdown in four-consecutive games since Jerry Howard ran for touchdowns in four-straight contests from Sept. 29-Oct. 25, 2018 (vs. Bowling Green, at Louisville, vs. Duke, at Virginia Tech).

JAMAL HAYNES — GAME-BY-GAME

								All-
2023	Rush	Yds.	TD	YPC	Rec.	Yds.	TD	Purp.
Louisville	11	51	0	4.6	4	56	0	107
S.C. State	9	113	1	12.5	2	2	0	146
Ole Miss	19	72	0	3.8	3	28	0	116
Wake Forest	18	95	1	5.3	2	13	0	108
Bowling Green	8	45	0	5.6	1	13	0	58
Miami (Fla.)	7	33	1	4.7	0	0	0	33
Boston College	: 12	56	1	4.7	1	10	0	66
North Carolina	14	80	1	5.7	1	3	0	83
Virginia	17	119	1	7.0	3	7	0	126
Total	115	664	6	5.8	17	132	0	843
Career	115	664	6	5.8	17	132	0	843

• After a injury-riddled slow start to his final collegiate campaign, Smith exploded has exploded for 256 rushing yards and three touchdowns over the last two games, including a career-high 178 rushing yards and a TD in Georgia Tech's win over No. 17 North Carolina (Oct. 28) and 78 yards and two TD in last Saturday's win at Virginia.

• 140 of Smith's 178 rushing yards against UNC came in the fourth quarter, highlighted by a 70-yard touchdown run, which was the longest run of his career (prev.: 51 vs. Western Carolina - Sept. 10, 2022).

• Prior to his 178-yard breakout vs. UNC, Smith had run for 61 yards on 13 carries through the first seven games of the season and had just one carry over the previous five contests.

• Smith's 178 rushing yards against the Tar Heels were the most by a Yellow Jacket since QB Tobias Oliver's 215 rushing yards at Virginia Tech on Oct. 25, 2018 and the most by a Tech running back since Kirvonte Benson's 196 at Pitt on Sept. 23, 2017.

• Smith's 1,476 career rushing yards rank 30th in Georgia Tech history. Last season, he became the 51st player in program history to reach 1,000 yards in his career. He needs just 102 yards to become the 30th Yellow Jacket with 1,500 career rushing yards.

• Smith is averaging 5.7 yards per rush for his career (1,476 yards on 258 carries).

• Smith has scored 15 career touchdowns on just 258 carries (one TD every 17.2 carries).

• As part of a two-headed monster at running back for the Yellow Jackets last season with current Cleveland Brown Hassan Hall, Smith set career highs with 420 yards on 87 carries in 2022.

DONTAE SMITH — GAME-BY-GAME

								All-
2023	Rush	Yds.	TD	YPC	Rec.	Yds.	TD	Purp.
Louisville	7	18	0	2.6	0	0	0	18
S.C. State	5	32	0	6.4	1	1	0	33
Ole Miss				DNP				
Wake Forest	0	0	0	0.0	0	0	0	0
Bowling Green	0	0	0	0.0	1	15	0	15
Miami (Fla.)				DNP				
Boston College	1	11	0	0	0	0	0	11
North Carolina	22	178	1	8.1	0	0	0	178
Virginia	15	78	2	5.2	3	35	0	113
Total	50	317	3	6.3	5	51	0	368
Career	258	1,476	15	5.7	39	274	0	2,064

• Cooley, a transfer from Louisville, has also made an instant impact this season, amassing 386 yards from scrimmage (274 rushing, 112 receiving) and four touchdowns (three rushing, one receiving) in eight games as a Yellow Jacket.

• With a total of four touchdowns in his first two games of the season (two on Sept. 1 vs. Louisville, two on Sept. 9 vs. South Carolina State), Cooley became the first Yellow Jacket to score four touchdowns in a two-game span since quarterbacks TaQuon Marshall and Tobias Oliver scored four touchdowns apiece over a two-game span in 2018 against Bowling Green (Sept. 29) and Louisville (Oct. 5).

• Cooley is the first Tech running back to score four touchdowns in a two-game span since 2016, when Dedrick Mills scored one against Clemson (Sept. 22) and three against Miami (Oct. 1).

• With his two touchdown runs against Louisville, Cooley became the first Georgia Tech running back with multiple TD runs in a single game against NCAA Division I FBS competiton since current Detroit Lion Jahmyr Gibbs and current Yellow Jacket Dontae Smith ran for two apiece in a 56-33 win over Duke on Nov. 28, 2020.

• Cooley needs just 17 rushing yards to reach the 1,000yard rushing plateau for his collegiate career, which includes two seasons at Louisville (2021-22).

ΛII_

TREY COOLEY — GAME-BY-GAME

								All-
2023	Rush	Yds.	TD	YPC	Rec.	Yds.	TD	Purp.
Louisville	9	52	2	5.8	0	0	0	52
S.C. State	10	93	1	9.3	2	61	1	146
Ole Miss	13	51	0	3.9	4	5	0	56
Wake Forest	7	12	0	1.7	2	8	0	20
Bowling Green	2	3	0	1.5	1	-5	0	-2
Miami (Fla.)	9	24	0	2.7	0	0	0	24
Boston College	12	31	0	2.6	1	37	0	68
North Carolina	2	8	0	4.0	1	6	0	14
Virginia				DNP				
Total	64	274	3	4.3	11	112	1	396
GT Career	64	274	3	4.3	11	112	1	396
NCAA Career	209	983	6	5.0	32	351	4	1,334

• Dickens has carried the ball 11 times for 47 yards over the first nine games of his career.

WIDE RECEIVERS

• Through nine games this season, seven Georgia Tech wide receivers have combined to make 127 catches for 1,816 yards and 17 touchdowns.

GEORGIA TECH WIDE RECEIVERS - 2023

	Rec.	Yards	TD	Long
Fr. Eric Singleton, Jr.	33	552	6	58
r-So. Malik Rutherford	37	432	3	55
r-Jr. Dominick Blaylock	19	269	1	34
Jr. Christian Leary	20	263	2	44
r-Jr. Chase Lane	7	105	1	48
r-Jr. Abdul Janneh	6	122	2	33
Jr. Avery Boyd	5	73	2	31
TOTALS	127	1.816	17	55

 Georgia Tech entered the season with five wide receivers on its roster that had seen action as Yellow Jackets. The young but talented corps had combined for 33 receptions and 368 receiving yards over 45 career games (two starts) coming into this season.

• The Yellow Jackets also welcomed four transfers at wideout who combined for 137 receptions for 1,846 over 96 career games and 32 starts prior to their arrival on The Flats this season.

GEORGIA TECH WIDE RECEIVERS EXPERIENCE

	Career	Career	Career	Career
	Games	Starts	Rec.	Rec. Yds
r-Jr. Dominick Blaylock%	39	9	54	817
r-Jr. Chase Lane^	31	18	55	722
r-Jr. Abdul Janneh@	28	12	57	793
Jr. Christian Leary*	27	1	23	273
r-So. Malik Rutherford	24	8	65	719
Jr. Avery Boyd	24	2	5	73
Fr. Eric Singleton, Jr.	8	6	33	552
r-So. Leo Blackburn	7	1	5	81
r-So. James BlackStrain	6	0	0	0
r-Fr. D.J. Moore	2	0	0	0
TOTALS AT GT	88	22	160	1,983
CAREER TOTALS	190	54	297	4,030

*includes 18 games, three catches and 10 yards at Alabama (2021-22) ^ includes 27 games, 48 catches and 617 yards at Texas A&M (2019-22) % includes 31 games, 35 catches and 548 yards at Georgia (2019-22) @ includes 20 games, 51 catches and 671 yards at Duquesne (2020-22) Italics denote players that have not seen action this season due to injury

• A true freshman, **Eric Singleton Jr.** is a freshman all-America and ACC Freshman of the Year candidate, as he leads all Georgia Tech players with 552 receinving yards and six touchdown catches over the first eight games of his career.

• Singleton's 69.0 receiving yards per game lead all true freshmen nationally and his six touchdown receptions are tied for the national lead among true freshmen.

RECEIVING YARDS PER GAME — FBS TRUE FRESHMEN, 2023						
	Player	Team	Rec. Yds./Gm.			
1)	Eric Singleton Jr.	Georgia Tech	69.0			

•,	Lite ongicton on	acorgia icon	03.0	
2)	Kevin Concepcion	NC State	61.6	
3)	Eugene Wilson III	Florida	59.4	

TOUCHDOWN RECEPTIONS — FBS TRUE FRESHMEN, 2023

	Player	Team	Rec. TD	
1)	Eric Singleton Jr.	Georgia Tech	6	
	Kevin Concepcion	NC State	6	
3)	London Humphreys	Vanderbilt	4	
	Eugene Wilson III	Florida	4	
				_

• Singleton's six touchdown receptions are tied for second among all players in the ACC and 33rd overall nationally.

 Singleton's six touchdown receptions are also just one shy of the Georgia Tech freshman record.

TOUCHDOWN RECEPTIONS BY A FRESHMAN — GT HISTORY Player Year Rec. TD 1) Calvin Johnson 2004 7

3)	Eric Singleton Jr.	2023	6	
	Ahmarean Brown	2019	7	
1)	Calvin Johnson	2004	7	

• With touchdown catches in each of Georgia Tech's first five games this season — 5 yds. vs. Louisville (Sept. 1), 40 yds. vs. S.C. State (Sept. 9), 15 yds. at Ole Miss (Sept. 16), 31 yds. at Wake Forest (Sept. 23) and 53 yds. vs. Bowling Green (Sept. 30) — Singleton became the first Yellow Jacket ever with a touchdown reception in each of the first five games of his career.

 Singleton also became the first Yellow Jacket with a touchdown reception in five-consecutive games since Kelly Campbell caught touchdown passes in six-straight games in 2000 (Sept. 30 vs. North Carolina-Nov. 18 vs. Maryland).

• *Pro Football Focus* grades Singleton as the No. 4-ranked receiver in the ACC (min. 20 targets) with a 78.2 receiving grade through eight games played. (*Grades from 70-79 are considered above average in PFF's grading scale*)

• Singleton set new career highs with eight receptions for 117 yards against No. 17 North Carolina (Oct. 28). All eight catches came in the Yellow Jackets' 24-point second quarter.

• Singleton led Georgia Tech with five receptions for 80 yards, including his sixth touchdown of the season on a career-long 58-yard reception, in last Saturday's win at Virginia.

• r-So. **Malik Rutherford** leads Georgia Tech with 37 receptions and ranks second on the squad with 432 receiving yards this season.

• Rutherford matched a career high with six receptions, fell just 2 yards shy of a career high with 83 receiving yards and set a new career high with two touchdown catches in Tech's win over No. 17 North Carolina (Oct. 28).

 Rutherford joined r-Jr. TE Brett Seither, who also had two TD catches against UNC, as the first Yellow Jackets with multiple touchdown receptions in a game since current Washington Commander WR Kyric McGowan had two TD catches at Virginia on Oct. 23, 2021.

• Jr. **Christian Leary** joins Rutherford as the only two Yellow Jackets that have caught at least one pass in all nine games this season. Leary ranks fourth on the squad with 263 receiving yards and is third on the team with 20 receptions this season.

• After not catching a pass over the first 17 games of his collegiate career, Jr. **Avery Boyd** broke out over his 18th and 19th games with the first two receptions of his career — a 14-yard touchdown at Ole Miss (Sept. 16) and a career-long 31-yard catch at Wake Forest (Sept. 23).

• Boyd hauled in his second touchdown of the season and his career with a 19-yard TD catch versus Boston College (Oct. 21).

• In all, Boyd has a reception in five of the last seven games after not hauling in a pass over the first 17 games of his career.

2023 GEORGIA TECH FOOTBALL GAME NOTES GAME 10 AT CLEMSON • SATURDAY, NOVEMBER 11

OFFENSE

• After hauling in 10 touchdown receptions over the past three seasons at Duquesne (including nine last season), r-Jr. **Abdul Janneh** has caught a touchdown pass in two of the last five games for Georgia Tech — a 33-yarder at Wake Forest (Sept. 23) and a 16-yarder against Bowling Green (Sept. 30).

TIGHT ENDS

• Georgia Tech's tight ends room is led by Sr. **Dylan Leon**ard, who is in his fifth season with the Yellow Jackets.

• Leonard, a former walk-on, has caught 37 passes for 333 yards over 37 games and 27 starts as a Yellow Jacket, including 10 catches for 100 yards in nine starts this season (both tops among Georgia Tech TEs in 2023).

• While he has been praised by coaches throughout the season for his play, particularly as a blocker, Leonard has also gotten hot as a pass-catcher in recent weeks with receptions in seven of the last nine games.

• Last month, Leonard was named one of 20 semifinalists for the 2023 Jason Witten Collegiate Man of the Year award, which recognizes college football's best leader.

• Leonard missed three games due to injury last season (the first two games of last season, plus a late-season game at Virginia Tech), but made eight starts and caught 11 passes for 90 yards (8.2 avg.) in his nine games of action.

• Leonard caught at least one pass in 5-of-7 games to close the 2022 season.

• r-Jr. **Brett Seither**, who saw action in 27 games at Georgia over the past four seasons (2019-22), has caught four touchdown passes in nine games as a Yellow Jacket.

• Four of Seither's six total receptions this season have been touchdowns. His four TD receptions are tied for sixth nationally among tight ends.

• Seither had his best game as a Yellow Jacket against No. 17 North Carolina (Oct. 28), hauling in two receptions both touchdowns — for 40 yards.

• Seither's 35-yard touchdown catch on a fourth-and-two play in the second quarter against UNC was the second-longest reception of the season by a Georgia Tech TE (behind only Sr. **Luke Benson's** 38-yard reception at Wake Forest on Sept. 23).

• Seither's 5-yard touchdown catch on third-and-goal with 4:28 to go in the game proved to be the game-winner in the Yellow Jackets' 46-42 win over the 17th-ranked Tar Heels.

• In his Georgia Tech debut versus Louisville (Sept. 1), Seither caught a 2-yard touchdown pass. His touchdown reception was the first by a Tech tight end since Dylan Deveney caught an 18-yard touchdown pass against Pitt on Dec. 10, 2020.

• Seither hauled in his second touchdown in as many receptions as a Yellow Jacket with an 8-yard TD catch against S.C. State (Sept. 9).

• Seither's only non-touchdown catches of the season have on a 16-yard reception at No. 17 Ole Miss (Sept. 16) and a 7-yard catch last Saturday at Virginia.

• Following the Ole Miss game, Seither went four games without a reception before the two-touchdown day versus UNC.

• Seither is the first Georgia Tech tight end with multiple touchdowns in a season since Jonh Paul Foschi caught two touchdown passes in 2003 and the first Tech TE with multiple TD catches in a game since at least 2000.

 In all, Seither's 73 receiving yards rank second among Georgia Tech tight ends this season, while his six receptions are tied with Sr. Luke Benson for second among Tech's TEs.

OFFENSIVE LINE

• Through nine games, Georgia Tech's offensive line has surrendered just eight sacks.

• The Yellow Jackets lead in the ACC and rank sixth nationally in fewest sacks allowed (0.89/gm).

• Despite being charged with a disputed sack last Saturday at Virginia, Georgia Tech has only allowed one sack over its last three games.

• The Yellow Jackets have held opponents without a sack four times overall this season (Sept. 9 vs. S.C. State, Sept. 23 at Wake Forest and Oct. 21 vs. Boston College and Oct. 28 against No. 17 North Carolina) and six times in its last 20 games (including last season vs. Western Carolina on Sept. 10 and at No. 13 North Carolina on Nov. 19).

• Prior to holding six of its last 20 opponents without a sack, the Jackets had surrended at least one sack in 19-straight games, dating back to 2020.

• The Yellow Jackets' defensive front has stood up to some of the ACC's top pass rushes this season.

- On Sept. 23, Tech held Wake Forest without a sack after the Demon Deacons entered the game leading the nation in sacks with 16 through four games.
- Tech was also stout in the trenches against No. 17 Miami (Fla.) on Oct. 7, allowing just one sack against a Hurricanes defense that ranks second in the ACC with 3.2 sacks per game this season.

 In addition to not allowing a sack vs. No. 17 North Carolina (Oct. 28), Georgia Tech's offensive front paved the way for the Yellow Jackets to rush for 348 yards, its highest singlegame rushing total since they had 377 yards on the ground against Duke on Nov. 28, 2020.

A whopping 246 of Tech's 348 rushing yards against UNC came in the fourth quarter. The 246 rushing yards in the final period alone were more than the Yellow Jackets recorded in five of their previous seven full games this season (they only had more total rushing yards against South Carolina State (268 - Sept. 9) and Boston College (248 - Oct. 21)).

• Georgia Tech's offensive front followed up the 348-yard rushing performance against UNC by paving the way for the Yellow Jackets to rush for 305 yards and five touchdowns last Saturday at Virginia.

• Tech's back-to-back 300-yard rushing games the past two weeks mark the first time that the Yellow Jackets have had at least 300 rushing yards in consecutive games since Oct. 25 and Nov. 3, 2018 at Virginia Tech (465) and North Carolina (461). Tech scored five or more rushing touchdowns for only the second time since 2019 (prev. 5 vs. Western Carolina, 2022).

• One of the most experienced overall positions on Georgia Tech's roster, the offensive linemen on the Yellow Jackets' 2023 roster have combined for 215 collegiate games played and 134 starts.

GEORGIA TECH OFFENSIVE LINE START CHART

	Career	Career	2023	Consec.
	Games	Starts	Starts	Starts
RT/RG Jordan Williams	39	36	6	2
RT/RG Connor Scaglione#	41	29	8	8
C Weston Franklin	26	21	9	20
LT Corey Robinson II	20	13	1	_
RG Joe Fusile	19	17	9	9
LT/RT Jakiah Leftwich	18	8	4	_
LT Ethan Mackenny	9	8	8	8
RG Paul Tchio^	18	2	_	_
OL Jordan Brown@	7	_	_	_
C Brandon Best	12	_	_	_
LT Tyler Gibson	4	_	_	_
OL Will Scissum	1	_	_	_
OL Gabe Fortson	1	_	_	_
TOTALS AT GT	151	112		
CAREER TOTALS	215	134		

includes 32 games and 21 starts at Princeton (2018-22) ^ includes 14 games and one start at Clemson (2020-21) @ includes seven games at UNC Charlotte (2021-22)

• Through nine games, r-So. LG **Joe Fusile** is graded as the eighth-best run-blocker (66.1) and the 11th-best passblocker (76.3) in the ACC (min. 600 snaps), according to *Pro Football Focus*. (*Grades from 70-79 are considered above average in PFF's grading scale*)

• Among ACC guards, Fusile is rated as the fourth-best runblocker and fifth-best pass blocker (min. 600 snaps).

• Against Louisville (Sept. 1), Fusile earned the best runblocking grade (86.1) in the ACC and ranked 16th nationally among all run-blockers nationally according to PFF.

• Joining Fusile in the PFF rankings is Jr. C **Weston Franklin**, who ranks as the 12th-best run blocker (66.1) and 18th-best pass blocker (76.3) and in the ACC (min. 500 snaps).

• Among ACC centers, Franklin is the sixth-best pass blocker (min. 500 snaps).

• Franklin was named ACC Offensive Lineman of the Week following his performance in the 46-42 win over No. 17 North Carolina (Oct. 28).

• Two of Georgia Tech's biggest runs in the dominant 246-yard final period against UNC — 70-yard touchdown by RB **Dontae Smith** and a 52-yard gallop by QB **Haynes King** that set up his 5-yard game-winning touchdown pass to tight end **Brett Seither** with 4:28 to go in the game featured key blocks up the middle by Franklin.

• Franklin also joined Fusile at the top of PFF's Week 1 grade sheet, earning the third-best run-blocking grade in the ACC (77.9 - good for eighth nationally) for his performance against Louisville.

• Georgia Tech entered the 2023 campaign boasting the 26th-most experienced offensive line corps in the country and the fifth-most experienced unit in the ACC (144 games played).

DEFENSE

TEAM

• Georgia Tech's defense ranks in the top 20 nationally in all three turnover categories — fumble recoveries, interceptions and total takeaways.

Category	No.	Nat'l	ACC
Fumbles Recovered	8	10th	1st
Takeaways	18	10th	2nd
Interceptions	10	19th	3th

• The Yellow Jackets forced a whopping 10 turnovers during a three-game stretch earlier this season, thanks to five takeaways apiece at Wake Forest (Sept. 23) and Miami (Fla.) (Oct. 7).

• Tech's 10 takeaways in that three-game stretch marked the second time in the past two seasons that it has forced 10 turnovers over a three-game span. The Jackets also forced a total of 10 turnovers last season vs. Virginia (4 -Oct. 20), at Florida State (2 - Oct. 29) and at Virginia Tech (4 - Nov. 5).

• Prior to accomplishing the feat twice in the past two seasons, Georgia Tech had not forced 10 turnovers in a three-game stretch since 2014, when it totaled 11 take-aways at Pitt (6 - Oct. 25), vs. Virginia (2 - Nov. 1) and at NC State (3 - Nov. 8).

• The Yellow Jackets have forced 10 turnovers in three games just eight times since 2000 (2023, 2022, 2014, 2009, 2008 - twice, 2005 and 2002).

• Georgia Tech's five takeaways against Wake Forest and Miami mark only the eighth and ninth times since 2000 that the Yellow Jackets have forced as many as five turnovers in a single game.

• Prior to this season, Tech had not forced as many as five turnovers in a game since it also forced five turnovers in a 56-33 win over Duke in 2020 (Nov. 28) and hadn't done it in a road game since it forced six in a 56-28 win at Pitt in 2014 (Oct. 25).

• The Yellow Jackets have forced as many as five turnovers in a game twice in one season for the first time since 1996 (5 vs. Virginia - Oct. 5 and 5 vs. UCF - Oct. 26).

• Georgia Tech is 4-0 this season when it forces multiple turnovers in a game (2 vs. S.C. State - Sept. 9, 5 at Wake Forest - Sept. 23, 5 at Miami (Fla.) - Oct. 7, 3 at Virginia - Nov. 4).

• As one of the nations leaders in takeaways (t-10th - 18), Georgia Tech is picking up right where it left off last season, when it finished tied for seventh nationally with 24 forced turnovers.

• Becoming one of the nation's best teams in forcing turnovers over the past season-and-a-half is particularly noteworthy for Georgia Tech, which finished 102nd nationally with just 13 takeaways in 12 games just three seasons ago (2020).

• Since the beginning of the 2020 season, Georgia Tech has forced an average of 3.1 turnovers per game in wins but has averaged just 1.0 takeaways per game in losses.

• Tech has finished among the top 25 nationally in fumble recoveries each of the past three seasons — No. 2 nationally with 12 in 2020, tied for 16th with 10 in 2021 and tied for seventh with 13 in 2022.

• Since 2019, no team in the country has had more fumble recoveries than the Yellow Jackets' 51.

MOST FUMBLE RECOVERIES SINCE 2019 (FBS)

1.	Georgia Tech	51
2.	Notre Dame	50
3.	Wake Forest	46
	Illinois	45
	11111013	

• In its first game under new defensive coordinator **Kevin Sherrer**, Georgia Tech not only forced five turnovers, but held No. 17 Miami to its lowest point total (20) and second-lowest yardage total (453) in its 23-20 win over the Hurricanes on Oct. 7.

• Georgia Tech turned in its best all-around defensive performance of the season against NCAA Division I FBS competiton in its 30-16 win at Wake Forest (Sept. 23).

• The 16 points, 386 total yards, 224 rushing yards and 162 passing yards allowed at Wake were all season lows for Georgia Tech's defense against FBS opponents.

• The 16 points, 386 total yards and 162 passing yards were also season lows for Wake Forest's offense.

• Wake's 16 points were the fewest that it has scored in a game since a 37-13 loss to Clemson in the 2020 season opener.

• Georgia Tech had eight sacks at Wake Forest, which is tied for the fifth-most in school history.

MOST SACKS IN A GAME — GT HISTORY

	Sacks	Opponent	Year	Result
1.	11	Maryland	1993	W, 38-0
	11	Maryland	1990	W, 31-3
3.	9	Notre Dame	2007	W, 33-3
	9	NC State	1985	W, 28-18
5.	8	Wake Forest	2023	W, 30-16
	8	North Carolina	2021	W, 45-22
	8	Duke	2007	W, 41-24
	8	Duke	2000	W, 45-10
	8	NC State	1992	W, 16-13
				,

• The Yellow Jackets' eight sacks are tied for the third-most by an FBS team this season.

MOST SACKS IN A GAME - 2023 (FBS)

		2020 (1 20)		
	Sacks	Team	Opp.	Date
1.	10	Wake Forest	Old Dominion	Sept. 16
2.	9	North Carolina	South Carolina	Sept. 2
3.	8	Nebraska	Northwestern	Oct. 21
	8	UTEP	FIU	Oct. 11
	8	Navy	North Texas	Oct. 7
	8	Georgia Tech	Wake Forest	Sept. 23
	8	Southern Cal	Arizona State	Sept. 23
	8	Nebraska	Colorado	Sept. 9

INDIVIDUAL

• For the second time this season, r-Sr. DB **Jaylon King** recovered a fumble and intercepted a pass in the same game when he did both last Saturday at Virginia.

 King stuffed the stat sheet last Saturday at UVA, recording seven tackles and four pass breakups to go along with his fumble recovery and interception in the Yellow Jackets' 45-17 win.

• King is the only NCAA Division I FBS player this season to record as many as four pass breakups, an interception and a fumble recovery in the same game.

• King's five passes defended at UVA are tied for the second-most nationally in a single game this season, behind only Pitt's M.J. Devonshire's six vs. Louisville on Oct. 14.

 King was named ACC co-Defensive Back of the Week after also intercepting a pass and recovering a fumble in Tech's 30-16 road win at Wake Forest (Sept. 23). • King was originally credited with two interceptions in the win at Wake, but one of the INTs was officially changed to a fumble recovery nearly two weeks after the game.

• King officially got his second interception of the season with a pickoff that he returned 66 yards to set up a fourthquarter field goal in Georgia Tech's 23-20 win at No. 17 Miami (Oct. 7).

• King's three interceptions (.3/gm) are tied for third in the ACC.

• King is tied for fourth in the ACC this season with 10 passes defended (1.11/game).

• King ranks second on the team with 48 tackles.

• Through nine games this season, *Pro Football Focus* ranks So. DB **Clayton Powell-Lee** as the No. 11 overall defender (79.5) in the ACC and the third-best safety in the conference (min. 400 snaps). (*Grades from 70-79 are considered above average in PFF's grading scale*)

• With 18 stops in his last three games, Powell-Lee has moved to the top of the team leaderboard with 49 tackles on the season.

• A freshman all-American last season, Powell-Lee picked up right where he left off in 2022 with five tackles, an interception and a pass breakup in the season opener versus Louisville (Sept. 1).

• Powell-Lee recovered a fumble and intercepted a pass in the same game when he did both in the fourth quarter of Georgia Tech's 28-27 come-from-behind win at Virginia Tech last season (Nov. 5).

• PFF ranks r-Jr. DB **K.J. Wallace** as the No. 21 overall defender (71.4) in the ACC and King 25th (68.7) (min. 500 snaps).

• Amongs cornerbacks, Wallace is No. 10 in the ACC according to PFF, while King ranks sixth among ACC safeties.

• Like his current teammates Powell-Lee and Jr. DL **Kyle Kennard**, Jr. DB **LaMiles Brooks** has also recorded an interception and fumble recovery in the same game, with Brooks having done so last season against Virginia (Oct. 20). Brooks notched his first-career fumble recovery, then returned the second interception of his career 37 yards for a touchdown, all in the first quarter against UVA.

 At the time, Brooks was the only NCAA Division I FBS player with as many as nine tackles, a fumble recovery and an interception return for a touchdown in a single game in 2022, although the feat was matched two days later by Duke's Brandon Johnson and again later in the season by Memphis' Xavier Cullens. However, Brooks remains one of only five ACC players and 15 FBS players since 2000 to accompish the feat.

• According to *Pro Football Focus*, Brooks was the No. 18-ranked safety nationally and third-ranked safety in the ACC in 2022 with an overall defensive grade of 83.9 (*Grades from 80-89 are considered all-conference level in PFF's grading scale*).

 PFF particularly lauded Brooks for his pass coverage skill, which was graded at 88.5 in 2022, good for 14th nationally and second in the ACC among safeties.

2023 GEORGIA TECH FOOTBALL GAME NOTES GAME 10 AT CLEMSON • SATURDAY. NOVEMBER 11

DEFENSE

• Brooks has matched a career high with nine tackles three times in the last seven games — Sept. 16 at No. 17/19 Ole Miss, Sept. 30 vs. Bowling Green and Oct. 28 vs. No. 17 North Carolina (prev.: vs. Virginia – Oct. 20, 2022).

• Brooks ranks second on the team and tied for 11th in the ACC with seven passes defended (.78/gm).

• Wallace ranks third on the team and is tied for 19th in the ACC with six passes defended (.67/gm).

• For the season, Tech's three primary safeties — Powell-Lee (49), King (48) and Brooks (45) — rank first, second and fourth on the team in tackles.

• r-Sr. DB **Myles Sims** also had a career night at Wake Forest (Sept. 23) with a game- and career-high 10 tackles (prev. six vs. Ole Miss - Sept. 17, 2022).

• Sims hauled in his first interception of the season on the fifth play from scrimmage last Saturday at Virginia.

• Kennard added to his ledger of standout performances this season with his game-changing fumble recovery in the final minute of Georgia Tech's 23-20 win at No. 17 Miami (Fla.) on Oct. 7.

• Kennard's recovery of r-Sr. LB **Paul Moala's** forced fumble with 26 seconds remaining set up Georgia Tech's game-winning 74-yard touchdown drive.

• Kennard and King are tied for first in the ACC and eighth nationally with two fumble recoveries apiece this season.

• Twice in the first four games of this season, Kennard pulled off a rare feats in Georgia Tech, with an interception, forced fumble and fumble recovery against South Carolina State (Sept. 9) and 4.0 sacks at Wake Forest (Sept. 23).

• Kennard's 4.0 sacks in the Yellow Jackets' 30-16 win at Wake Forest are tied for the third-most in Georgia Tech single-game history and were the most by a Yellow Jacket since Jeremiah Attaochu had four against Georgia on Nov. 30, 2013.

• Kennard's 4.0 sacks versus Wake Forest were just one shy of the Georgia Tech single-game record that is shared by his position coach, current GT defensive line coach **Marco Coleman**.

MOST SINGLE-GAME SACKS — GT HISTORY

	Sacks	Player	Opponent	Date
1)	5.0	Marco Coleman	Maryland	10/9/90
	5.0	Pat Swilling	NC State	9/14/85
3)	4.0	Kyle Kennard	Wake Forest	9/23/23
	4.0	Jeremiah Attaochu	Georgia	11/30/13
5)	3.0	15 tied		
		mr: Keion White	North Carolina	11/19/22

In addition to the 4.0 sacks, Kennard also matched a career high with eight total tackles (prev.: vs. Louisville - Sept.
 1) and forced a fumble in the win over Wake Forest.

• Kennard pulled off a rare trifecta with his interception, forced fumble and fumble recovery in the Yellow Jackets' 48-13 win over S.C. State.

• Both Kennard's interception in the first quarter and his forced/fumble in the third quarter against S.C. State led directly to Georgia Tech touchdowns.

• The interception, forced fumble and fumble recovery were all career firsts for Kennard, who was playing in his 32nd career game.

• Kennard is only the second Yellow Jacket since 2000 with an interception, forced fumble and fumble recovery in a game, joining Bruce Jordan-Swilling, who pulled off the trifecta at Virginia on Nov. 4, 2017.

• Kennard is one of five Yellow Jackets in the last 17 games with an interception and a fumble recovery in the same game (joining Charlie Thomas – Oct. 1, 2022 vs. Pitt, LaMiles Brooks – Oct. 20, 2022 vs. Virginia, Clayton Powell-Lee vs. Virginia Tech – Nov. 5, 2022 and Jaylon King vs. Wake Forest - Sept. 23, 2023 and Virginia - last Saturday).

• However, prior to five Tech players recording an interception and a fumble recovery in the last 17 games, only two other Yellow Jackets had accomplished the feat since 2000 (Quayshawn Nealy – Oct. 19, 2013 vs. Syracuse and Nov. 8, 2014 vs. NC State and Jordan-Swilling – Nov. 4, 2017 vs. Virginia).

• In recognition of his impressive achievement against S.C. State, Kennard was named ACC Defensive Lineman of the Week for the first time in his career.

• Through nine games, Kennard is tied for sixth in the ACC and 32nd nationally with with 6.0 sacks (.67 per game).

• Kennard ranks fifth on the team in tackles (41), leads the team in tackles for loss (7.5) and sacks (6.0) and co-leads the squad in forced fumbles (2), fumble recoveries (2).

 Moala, who tore both of his Achilles tendons in the span of 11 months while playing at Notre Dame in 2020 and 2021, and transferred to Tech this year after one season at Idaho, is quietly putting together a big season for the Yellow Jackets.

• Moala ranks second on the team in tackles for loss (6.5), sacks (2) and is sixth on the squad in total tackles (38 - second-most among GT's linebackers). He also leads the Yellow Jackets in QB hurries (3) and has a pair of pass breakups and to go along with the game-changing forced fumble at Miami.

 r-Fr. LB Kyle Efford, who only made his first career start threee games ago versus Boston College (Oct. 21), has racked up 46 tackles this season, which ranks third on the team (most among GT linebackers) despite coming off the bench for the first six games of the campaign.

• In his third-straight start (and of his career), Efford shattered his previous career high with 10 tackles (prev.: 7 vs. South Carolina State - Sept. 9).

• *Pro Football Focus* rated Jr. LB **Trenilyas Tatum** as the fourth-best linebacker in the ACC and No. 14 overall defender in the conference for Week 1 with a 79.0 defensive grade after tallying a game-high-tying eight tackles in the season opener versus Louisville (Sept. 1).

• Sr. LB **Andre White**, a transfer from Texas A&M, stuffed the stat sheet with four tackles, including 1.5 sacks, and a forced fumble at Wake Forest (Sept. 23).

• Three different Georgia Tech defensive linemen matched or set career highs for tackles at Wake Forest (Sept. 23) — Jr. **Zeek Biggers** (9 - prev.: 6 vs. Ole Miss – Sept. 17, 2022), Kennard (8 - prev.: 8 vs. Louisville - Sept. 1) and Jr. Makius Scott (7 - prev.: 5 at Ole Miss - Sept. 16).

• R-Jr. DL **D'Quan Douse** turned in one of the best performances of his career at Ole Miss (Sept. 16), setting a career high with eight tackles from his defensive tackle position (prev.: seven at Virginia Tech – Nov. 5, 2022). • A fifth-year senior from Ruisbroek, Belgium, **Sylvain Yondjoeun** entered this season as one of the oldest players in college football at 25 years of age.

• Born on June 21, 1998, Yondjouen is the fourth-oldest player in the ACC, the third-oldest defensive lineman in the nation (behind USC's Tyrone Taleni - 27 and Baylor's David Marshall - 25) and the 28th-oldest player in NCAA Division I FBS.

OLDEST STUDENT-ATHLETES, ACC FOOTBALL (2023)

	Player, Pos., School	Age	Birthdate
1.	Matt Ganyard, PK, Virginia	34	4/18/89
2.	Cam McCormick, TE, Miami (Fla.)	25	4/2/98
3.	Bradley Rozner, WR, NC State	25	4/14/98
4.	Sylvain Yondjouen, DL, Georgia Tech	25	6/21/98

• Yondjouen sustained a season-ending knee injury in Georgia Tech's season opener against Louisville (Sept. 1). He plans to medically redshirt and return to Georgia Tech for a sixth season in 2024.

GEORGIA TECH COACHES ON GAMEDAY ON THE FIELD

Head Coach

Brent Key — First full season as head coach (Georgia Tech, 2001)

Defensive Coordinator/Linebackers: Kevin Sherrer — First season (Alabama, 1996)

Special Teams Coordinator: Ricky Brumfield — First season (Utah State, 1999)

Co-Offensive Coordinator/Quarterbacks: Chris Weinke — Second season (Florida State, 2000)

Running Backs/Run Game Coordinator: Norv McKenzie — First season (Vanderbilt, 2005)

Wide Receivers: Josh Crawford — First season (Morehouse, 2007)

Defensive Line: Marco Coleman — Fourth season (Flagler, 2015)

Defensive Backs: Travares Tillman — Second season (Georgia Tech, 2010)

Offensive Line: Geep Wade — Second season (Chattanooga, 2002)

IN THE BOOTH

Offensive Coordinator/Tight Ends: Buster Faulkner — First season (Valdosta State, 2005)

Safeties: Andrew Thacker — Fifth season (Furman, 2007)

SPECIAL TEAMS

• A place where Georgia Tech has found a significant advantage this season is in the punt game.

• The Yellow Jackets are averaging 13.38 yards per punt return this season, good for 18th nationally.

• Tech's national punt return ranking continues to rise after the Jackets finished last in the ACC and 121st nationally in punt returns in 2021. Last season, the Yellow Jackets ranked 39th nationally in punt return average (9.33 avg.).

• When punting, the Jackets are limiting opponents to an average of 6.29 yards per return.

• Overall, the Jackets are averaging 39.8 net yards per punt, while their opponents are averaging 35.7 net yards per punt. With Tech and its opponents both averaging 3.4 punts per game, that equals an average advantage of plus-13.9 yards per contest for Georgia Tech in the punt game.

• Individually, r-Jr. **Dominick Blaylock** averages 12.7 yards per punt return, which would rank third in the ACC and 12th nationally, but he falls just shy of the NCAA requirement of 1.2 returns per game.

• Jr. **Christian Leary** ranks third in the ACC and 29th nationally in combined kick-return yards with 348 (all on kickoff returns - 21.8-yard average).

• Jr. P **David Shanahan** is averaging 44.0 yards per punt, with 11 of his 30 kicks being downed inside the 20 yard line.

• With only 30 punts, Shanahan does not qualify for the official NCAA or ACC statistical rankings, but would rank fourth in the ACC and 29th nationally in punting if his 44.0-yard average qualified.

• Shanahan boomed his best kick of the year against No. 17 North Carolina (Oct. 28) with a season-long 61-yarder. Kicking from Georgia Tech's own 35-yard line his 61-yard bomb was downed at Tar Heels' 4.

• The 61-yard punt against UNC was the fourth-longest of Shanahan's career, behind only a 71-yarder at Duke and a 65-yarder versus Northern Illinois (in his first-ever American football game) in 2021 and a 65-yarder at Georgia in 2022.

• Georgia Tech did not punt in its 48-13 win over South Carolina State (Sept. 9), which marked the first time that the Yellow Jackets have not punted in a game since a 66-31 win at Louisville on Oct. 5, 2018.

• On kickoffs, Georgia Tech has also forced its opponents into undesirable field position thanks to Jr. PK **Gavin Stew-art**, who has put 37 of his 49 kickoffs into the end zone for touchbacks this season.

• Since becoming Georgia Tech's primary kickoff specialist in 2021, Stewart has forced touchbacks 95 of his 141 kickoffs (.674). Of his other 46 kickoffs, nine have been fair-caught, meaning that just 37 of his 141 kickoffs (.262) have been returned.

• r-Fr. PK Aidan Birr made his collegiate debut in the second half of the Yellow Jackets' Sept. 9 game vs. South Carolina State and has remained as the Jackets' primary place kicker.

• Over the first eight games of his career, Birr is 10-for-11 on field-goal attempts (his only miss coming on a block). He is also 19-for-20 on PAT attempts (his only miss coming on an errant snap).

• Birr was a perfect 3-for-3 on field goal attempts in Georgia Tech's 30-16 win at Wake Forest (Sept. 30), connecting from 25, 27 and 48.

• Birr's 48-yard field goal in the second quarter against Wake Forest was the longest by a Yellow Jacket since Wesley Wells' 48-yarder vs. Virginia on Nov. 17, 2018.

• Much like his 48-yarder at Wake Forest, Birr made a crucial 40-yard field goal as time expired in the first half against No. 17 North Carolina (Oct. 28) to pull Tech within four points at halftime (28-24) of its eventual 46-42 victory.

• Birr also took over kickoff duties for the first time in his career versus UNC, launching two for a touchback and a fair catch

• Georgia Tech has lived up to its reputation as one of the most effective kick-blocking units in the nation this season with three blocks (a PAT block by **Jaylon King** vs. South Carolina State on Sept. 9, a field goal block by **Zeek Biggers** at Ole Miss on Sept. 16 and a punt block by **Abdul Janneh** vs. North Carolina on Oct. 28).

• The Yellow Jackets are tied for No. 3 nationally and atop the ACC and with three blocked kicks this season. They are one of only 10 NCAA Division I FBS teams that have blocked as many as three kicks in 2023.

MOST BLOCKED KICKS (FBS - 2023)

1.	Buffalo	4
	Illinois	4
	Oklahoma State	4
3.	Georgia Tech	3
	Tennessee	3
	West Virginia	3
	Wyoming	3
-	Bowling Green	3
	Duke	3
	South Carolina	3

• Tech has blocked 11 kicks in the last 50 games.

• Prior to blocking 11 kicks in the past 50 games, Georgia Tech had gone 21 games between block kicks.

 Since the beginning of the 2013 season, Georgia Tech has blocked 30 kicks, which is good for third-most by an NCAA Division I FBS team during that span.

MOST BLOCKED KICKS SINCE 2013 (FBS)

Temple	34
Oklahoma State	32
Georgia Tech	30
Indiana	29
Texas A&M	29
North Texas	28
Rutgers	28
USC	28
Air Force	27
BYU	26
Northern Illinois	24

HALL OF FAME SALUTE TO PAUL JOHNSON

Georgia Tech's National Football Foundation On-Campus Hall of Fame Salute to **Paul Johnson** was held in conjunction with the Yellow Jackets' home game versus North Carolina on Oct. 28.

The NFF Hall of Fame On-Campus Salute is one of the College Football Hall of Fame's most time-honored traditions, dating back to the Hall of Fame's inaugural class in 1951. As part of the festivities, Johnson – who has been selected for induction to the College Football Hall of Fame in December – was honored during an in-game, on-field ceremony last Saturday at Bobby Dodd Stadium at Hyundai Field. As part of the ceremony, he was presented with his Hall of Fame plaque.

In his first year of eligibility for enshrinement, Johnson will become Georgia Tech's 20th College Football Hall of Fame inductee and its third in the last 10 years, joining quarterback Joe Hamilton (2014) and wide receiver Calvin Johnson (2018). He is the fourth Georgia Tech head coach to be enshrined (joining John Heisman, William Alexander and Bobby Dodd), but the first since Dodd in 1993.

Utilizing his patented spread option offense, Johnson compiled a career record of 189-99 (.656) in 22 seasons as a head coach, including an 82-60 record in 11 seasons at Georgia Tech (2008-18). His 82 wins are the fourth-most in Tech history, behind only Dodd (165), Alexander (134) and Heisman (102), while only Dodd won more games in his first 11 seasons on The Flats (91). Johnson's .577 winning percentage with the Yellow Jackets ranks fifth in program history, behind only Heisman (.764), Dodd (.713), George O'Leary (.612) and Alexander (.580). Under Johnson, the Yellow Jackets compiled two of the nine 10-win seasons and one of the five 11-win campaigns in Georgia Tech's 130-year football history.

He led the Jackets to nine bowl appearances and three Atlantic Coast Conference Championship Games and was named ACC Coach of the Year three times (2008, 2009 and 2014) during his 11 seasons at Tech. He was selected as National Coach of the Year by CBS Sportsline in 2008, marking the second time in his career that he received National Coach of the Year honors (Bobby Dodd National Coach of the Year – 2004, Navy).

Johnson's 22-year career as a head coach also included ultra-successful stints at Georgia Southern (1997-2001) and the U.S. Naval Academy (2002-07). In five seasons at Georgia Southern, he led the Eagles to a gaudy 62-10 overall record, two NCAA Division I-AA national championships (1999 and 2000) and five-straight Southern Conference titles. In six years at Navy, he led the Midshipmen to five eight-win seasons, five Commander-in-Chief's trophies and five bowl appearances, turning around a program that had won just one game in the two seasons prior to his arrival (1-20).

When he stepped down at Georgia Tech at the end of the 2018 season, his 189 career victories ranked fourth among NCAA Division I FBS head coaches.



• With at least three games still left to play, Georgia Tech has already matched its best win total in the last five seasons (Tech finished 5-7 last season).

• The Yellow Jackets are over .500 later than one game into a season for the first time since they finished 7-6 in 2018.

• With three regular-season games left to play, Tech is guaranteed to finish .500 or better in ACC play for the secondstraight season and 25th time in the last 29 seasons.

• Georgia Tech has won five-consecutive ACC road games, which is tied for the longest winning streak in ACC road games in school history (the Yellow Jackets also won five-straight ACC road games from Nov. 17, 1984-Sept. 20, 1986, Nov. 15, 1997-Nov. 12, 1998 and Oct. 10, 2009-Oct. 2, 2010).

GEORGIA TECH'S CURRENT ACC ROAD WIN STREAK

anomaint inter		
Date	Opponent	Result
Nov. 5, 2022	at Virginia Tech	W, 28-27
Nov. 19, 2022	at No. 13/11 North Carolina	W, 21-17
Sept. 23, 2023	at Wake Forest	W, 30-16
Oct. 7, 2023	at No. 17 Miami (Fla.)	W, 23-20
Nov. 4, 2023	at Virginia	W, 45-17

• As has become commonplace at Georgia Tech, the Yellow Jackets are once again navigating one of the nation's toughest schedules in 2023.

• Georgia Tech's 11 FBS opponents have a combined record of 64-35 this season. Tech's opponents' .646 winning percentage is tied for the sixth-highest in the nation and second-highest in the ACC.

• Facing a daunting schedule is nothing new for Georgia Tech, as its 2021 schedule was the nation's toughest and last season's ranked sixth, based on opponents' final winning percentage.

• As is often the case, turnover margin has been a strong indicator of whether Georgia Tech wins or loses over the last three-plus seasons. In their 16 wins since the beginning of the 2020 campaign, the Yellow Jackets have won the turnover battle in 12-of-16 games and are plus-30 overall in turnover margin. On the flip side, Tech has lost the turnover battle in 17 of its 27 defeats since the beginning of 2020 and is minus-26 overall in turnover margin in those 27 losses.

• This season, the Yellow Jackets are plus-10 in turnover margin in their five wins and minus-six in their four defeats.

• On Oct. 28, Georgia Tech and No. 17 North Carolina combined for 1,212 yards of total offense in the Yellow Jackets' 46-42 win over the Tar Heels. The teams' 1,212 combined yards of total offense were the most ever combined yards of offense in a Georgia Tech game (prev.: 1,206 at Virginia – Oct. 23, 2021).

• On Sept. 9, Georgia Tech outgained S.C. State, 578-291, marking the first time that Tech outgained an opponent by 200 yards since a 41-0 win over Alcorn State on Sept. 1, 2018 (543-146).

• Georgia Tech and Ole Miss combined for zero turnovers in their game on Sept. 16, which marked the first time since the Yellow Jackets played Georgia Southern on Oct. 15, 2016 that neither team commited a turnover in a Tech game.

• Georgia Tech is one of the ACC's least-penalized teams this season, ranking fifth third in the conference in fewest penalties per game (5.78) and fifth in fewest penalty yards per game (51.00).

• On Sept. 16 at Ole Miss, Georgia Tech did not commit a penalty for only the eighth time in school history and the first time since Sept. 3, 2015 vs. Alcorn State.

ZERO PENALTIES IN A GAME (GT HISTORY)

Opponent	Date	
at Ole Miss	Sept. 16, 2023	
Alcorn State	Sept. 3, 2015	
Syracuse	Oct. 19, 2013	
Navy	Nov. 9, 1968	
TCU	Sept. 21, 1968	
at Tulane	Oct. 26, 1963	
at Duke	Oct. 29, 1960	
at LSU	Oct. 12, 1957	

• After committing just five penalties through three games (which ranked No. 1 nationally), Georgia Tech was flagged for 14 penalties for 142 yards at Wake Forest, which was the third-most penalties and the most penalty yards in school history (prev.: 140 vs. Florida State - 2000).

• Georgia Tech's win over South Carolina State on Sept. 9 was the 750th win in program history.

• Tech was the 21st program in NCAA Division I FBS history to reach 750 all-time victories and the fourth from the ACC.

ALL-TIME WINS - NCAA DIVISION I FBS

	Wins	Team
1.	998	Michigan
2.	962	Ohio State
3.	961	Alabama
4.	945	Notre Dame
5.	944	Texas
6.	941	Oklahoma
7.	928	Penn State
8.	917	Nebraska
9.	877	Georgia
10.	874	Tennessee
10.	873	USC
12.	840	LSU
13.	797	Auburn
14.	793	Clemson
15.	778	West Virginia
16.	776	Texas A&M
17.	770	Virginia Tech
18.	769	Washington
19.	760	Pittsburgh
20.	755	Florida
21.	754	Georgia Tech

• Head coach **Brent Key** is the fifth Georgia Tech alumnus to ever serve as the Yellow Jackets' football head coach, joining William Alexander (1920-44), Bill Fulcher (1972-73), Pepper Rodgers (1974-79) and Bill Curry (1980-86).

• Of the 12 men that have served as Georgia Tech's head coach for more than one game since Bobby Dodd took the reins in 1945, Key is one of only four that won his first two games at the helm of the Jackets, joining Bud Carson (1967), Chan Gailey (2002) and Paul Johnson (2009).

• Key became the second coach in Georgia Tech history to ever defeat a ranked opponent in his first game as the Yellow Jackets' head coach when Tech knocked off No. 24 Pitt, 26-21, on Oct. 1 of last season.

• Tech head coaches were previously 1-4 when facing nationally ranked teams in their GT debuts (Bill Fulcher – L, 34-3 vs. No. 15 Tennessee – 1972; Pepper Rodgers – L, 31-7 vs. No. 2 Notre Dame – 1974; Bill Curry – L, 26-3 vs. No. 2 Alabama – 1980; Mac McWhorter – W, 24-14 vs. No. 11 Stanford – 2001 Seattle Bowl; Geoff Collins – L, 52-14 vs. No. 1 Clemson – 2019).

• Georgia Tech's 2023 full-time coaches and analysts have combined to win 105 championships at high school (state), college (division/conference/national) and NFL (division/conference/Super Bowl) levels as players and coaches.

CHAMPIONSHIPS WON BY GEORGIA TECH STAFF

onami fonshir 5 won bi deondia reon stari
HC Brent Key17
(9 division, 7 conference, 1 national)
OC/TE Buster Faulkner14
(1 HS state, 4 division, 6 conference, 3 national)
DC/LB Kevin Sherrer
(3 HS state, 5 division, 3 conference, 2 national)
Co-OC/QB Chris Weinke
(1 division, 4 conference, 2 national, 1 NFL division, 1 NFL conf.)
STC Ricky Brumfield
(2 division, 3 conference)
RB/Run-Game Coord. Norv McKenzie
(2 division, 2 conference) DL Marco Coleman
(1 conference, 1 national, 5 NFL division)
WR Josh Crawford4
(3 HS state, 1 division)
SAF Andrew Thacker4
(2 division, 2 conference)
DB Travares Tillman
(2 division, 2 conference, 1 NFL division, 1 NFL conference)
OL Geep Wade
(1 division, 1 conference)
Sr. Def. Analyst Brian Baker5
(4 conference, 1 national)
Def. Analyst Bill Stewart0
U (N/A)
Sr. ST Analyst Carter Blount6
(3 division, 1 conference, 2 national)
Off. Analyst Dylan Dockery2
(2 conference) Off. Analyst A.J. Erdely
Off. Analyst A.J. Erdely3
(1 division, 2 conference)
Off. Analyst Edmund Kugbila4
(1 conference, 1 national, 2 NFL division)
TOTAL

 Since the beginning of the 2016 season, Georgia Tech has played games in seven different National Football League stadiums (Mercedes-Benz Stadium - Atlanta, Ford Field -Detroit, TIAA Bank Field - Jacksonville, Hard Rock Stadium - Miami, Lincoln Financial Field - Philadelphia, Heinz Field - Pittsburgh and Raymond James Stadium - Tampa Bay), which is tiged for the fifth-moet NEL stadiums that any college

which is tied for the fifth-most NFL stadiums that any college football team has played in during that span.

MOST NFL STADIUMS PLAYED IN BY COLLEGE FOOTBALL TEAMS (SINCE 2016)

11 – Notre Dame – Arizona, Baltimore, Carolina, Chicago, Dallas, Jacksonville, Las Vegas, Los Angeles (Coliseum), Miami, New York, Pittsburgh

9 – Clemson – Arizona, Atlanta, Carolina, Dallas,
 New Orleans, Pittsburgh, San Francisco, Tampa Bay, Miami
 8 – Wisconsin – Carolina, Chicago, Dallas, Green Bay,

Indianapolis, Las Vegas, Miami, Tampa Bay

 8 – BYU – Arizona, New England, Las Vegas, New Orleans, San Diego, Tampa Bay, Washington, Los Angeles (Coliseum)
 7 – GEORGIA TECH – Atlanta, Detroit, Jacksonville, Miami, Philadelphia, Pittsburgh, Tampa Bay

7 – Alabama – Atlanta, Dallas, Indianapolis, Miami, New Orleans, San Francisco, Tampa Bay

7 – Georgia – Atlanta, Carolina, Indianapolis, Jacksonville, New Orleans, Miami, Los Angeles (SoFi)

6 – Texas A&M – Carolina, Dallas, Denver, Houston, Jacksonville, Miami

• Eighteen Georgia Tech student-athletes have already earned bachelor's degrees: TE Luke Benson, WR Dominick Blaylock, LS Henry Freer, QB Haynes King, DB Jaylon King, WR Chase Lane, TE Dylan Leonard, LB Paul Moala, LB Braelen Oliver, DL Etinosa Reuben, OL Connor Scaglione, TE Brett Seither, DB Myles Sims, RB Dontae Smith, PK Gavin Stewart, DB K.J. Wallace, LB Andre White and DL Sylvain Yondjouen.

GAME 10 AT CLEMSON • SATURDAY NOVEMBER 11

DEPTH CHART

OFFENSE (Multiple)

LEFT TACKLE

	78	ETHAN MACKENNY 6-4292 Fr.			
	55	Corey Robinson II6-5305r-So.			
EFI	FT GUARD				

LEI

67	JUE FUSILE
57	Paul Tchior-So.
71	Jordan Brown6-5325 r-So.

CENTER

72	WESTON FRANKLIN 6-4311 Jr.
58	Brandon Best6-4295r-Fr.

60	Gabe Fortson	6-3299 Fr.
----	--------------	------------

RIGHT GUARD

65	CONNOR SCAGLIONE 6-4315 r-Sr.
66	Benjamin Galloway6-4300 Fr.

RIGHT TACKLE

54	JORDAN WILLIAMS	6-6304 Jr.
75	Jakiah Leftwich	6-6311 r-So.
74	Tyler Gibson	6-5294 r-Fr.

TIGHT END

2	DYLAN LEONARD	6-5	240	Sr.
81	Luke Benson	6-4	233	Sr.
80	Brett Seither	6-5	233	r-Jr.
85	Billy Ward	6-5	241	Jr.
82	Jackson Long	6-4	226	r-Fr.

WIDE RECEIVER (F)

8	MALIK RUTHERFORD 5-9165 r-So.
6	Christian Leary5-10173 Jr.
87	Bailey Stockton 5-9 174 Fr.

WIDE RECEIVER (X)

	18	ABDUL JANNEH	6-3.	192	.r-Jr.
or	12	DOMINICK BLAYLOCK	6-1.	203	.r-Jr.
	83	Zion Taylor	6-0	197	. Fr.

WIDE RECEIVER (Z)

	13	ERIC SINGLETON JR	5-11.	173	. Fr.
<u>or</u>	7	CHASE LANE	6-0	193	. r-Jr.
	9	Avery Boyd	.6-2	232	. Jr.

RUNNING BACK

	4	DONTAE SMITH 5-11 198 r-Sr	r.
or	11	JAMAL HAYNES 5-9 180 r-So	O.
or	0	TREY COOLEY 5-10 197 Jr.	
	26	Evan Dickens5-11184 Fr.	

QUARTERBACK

10	HAYNES KING	6-3	204	r-So .
5	Zach Pyron	6-3	208	r-Fr.
15	Zach Gibson	6-3	197	r-Jr.
16	Brody Rhodes	6-1	194	r-So.

DEFENSE (4-2-5)

END

8	MAKIUS SCOTT	6-4	291	Jr.
97	Eddie Kelly	6-4	278	So.
27	Josh Robinson	6-6	253	Jr.

NOSE

88	ZEEK BIGGERS	6-6	333	Jr.
55	Horace Lockett	6-6	341	r-Fr.
95	Jason Moore	6-2	288	r-So.

TACKLE

99 D'QUAN DOUSE 6-2 290.... r-Jr.

RUSH

or

or

	9	KYLE KENNARD	6-5	238 J	lr.
<u>or</u>	11	KEVIN HARRIS	6-4	245 J	lr.
	43	Noah Collins	6-5	241 J	lr.

LINEBACKER (MAC)

LDAO				
13	PAUL MOALA	6-0	229	r-Sr .
44	Kyle Efford	6-2	219	r-Fr.
45	Ashton Heflin	6-0	230	Fr.
3	Andre White	6-3	228	Sr.
35	Jacob Cruz	6-4	232	Fr.

LINEBACKER (MONEY)

7	TRENILYAS TATUM.	6-2	214	Jr.
4	Braelen Oliver	6-0	217	r-Sr
00		0.0	017	

33	Tyson Meiguez	6-2	217	r-So.
51	Nacari Ashley	6-3	210	Fr.

NICKEL

or

or

16 K.J. WALLACE 5-11 ... 186.... r-Jr. 21 Omar Daniels......6-0.....176....r-So.

STRONG SAFETY

1 LAMILES BROOKS 6-2 188.... Jr.

FREE SAFETY

- 14 JAYLON KING...... 6-1 193.... r-Sr.
- 5 CLAYTON POWELL-LEE... 6-2185.... So. 15 Sirad Bryant6-2.......6-2......215 r-So.

CORNERBACK

- 0 MYLES SIMS...... 6-3 190.... r-Sr.
- 2 Kenyatta Watson II6-1195 r-Jr.

CORNERBACK

- 18 AHMARI HARVEY 6-0 180.... r-So.
- 17 Rodney Shelley5-11 168 So.

SPECIALISTS

PLACE KICKER						
93	AIDAN BIRR	6-1	198	r-Fr.		
88	Gavin Stewart	5-11	178	Jr.		
KICKOFFS						

88 GAVIN STEWART 5-11 ... 178.... Jr. 93 Aidan Birr 6-1 198 r-Fr.

PUNTER

43	DAVID SHANAHAN	6-2	204	. Jr.
40	Joshua Taylor	6-3	227	. Fr.

LONG SNAPPER

46	HENRY FREER 6-0 205 r-Jr.	
45	Ryan Mannellyr-Jr.	

KICKOFF RETURNER

- 6 CHRISTIAN LEARY 5-10 ... 173 Jr.
- 11 JAMAL HAYNES 5-9 180 r-So.
- 26 Evan Dickens......5-11....184 Fr.
- 21 Daylon Gordon......5-9.....188 r-So.

PUNT RETURNER

- 12 DOMINICK BLAYLOCK .. 6-1 203.... r-Jr.

PRONUNCIATION GUIDE

<u>Stude</u>	ent-Athletes	
2	KENYATTA Watson II	ken-YOT-tuh
4	BRAELEN Oliver	BRAY-lin
4	DONTAE Smith	DON-tay
5	Zach PYRON	PYE-rin
6	ETINOSA Reuben	eh-tee-OH-sah (silent N)
7	TRENILYAS Tatum	trin-NIL-yus
8	MALIK Rutherford	muh-LEEK
8	MAKIUS Scott	muh-KYE-yus
9	Kyle KENNARD	ken-NARD
10	KENAN Johnson	KEN-nin
13	Paul MOALA	moe-AWL-ah
15	SIRAD Bryant	sih-ROD

17	Aidan SEMO	SEE-moe
18	AHMARI Harvey	ah-MAR-ee
18	ABDUL JANNEH	ab-DOOL juh-NUH
23	KHARI Gee	KAH-ree JEE (soft G)
25	TAYE SEYMORE	TAY SEE-more
32	Sylvain YONDJOUEN	yun-JEW-in
33	Tyson MEIGUEZ	MEE-gezz (hard G)
43	Logan WEIGHALL	WAY-hall
44	Kyle EFFORD	EE-ferd
48	Ezra ODINJOR	OH-din-jor_
49	CHUMA OKYOE	CHEW-muh oh-KOY-yay
51	NACARI Ashley	nuh-CAR-ee
57	Paul TCHIO	TEE-oh

65	Connor SCAGLIONE	scag-LEE-own
67	Joe FUSILE	FEW-sill
75	JAKIAH Leftwich	juh-KYE-yuh
80	Brett SEITHER	SYE-ther
93	JAAYMEN ROCHELL	JAY-min roh-SHELL
96	SHYMEIK Jones	SHY-meek
99	D'Quan DOUSE	dowse
Coact	hes	

0000100	
TRAVARES Tillman	truh-VAR-iss
Chris WEINKE	WENG-kee

65	Connor SCAGLIONE	scag-LEE
67	Joe FUSILE	FE
75	JAKIAH Leftwich	juh-KY
80	Brett SEITHER	SY
93	JAAYMEN ROCHELL	JAY-min roh-S
96	SHYMEIK Jones	SHY-

2023 ROSTERS

	PHABETICAL		NU	MERICAL					
NO.	NAME	POS.	NO.	NAME	POS.	HT.	WT.	ELIG.	HOMETOWN/HIGH SCHOOL (PREVIOUS COLLEGE)
57	Cade Adams	DL	0	Trey Cooley	RB	5-10	197	Jr.	Raleigh, N.C./Knightdale H.S. (Louisville)
36	Kace Adams	DB/LS	0	Myles Sims	DB	6-3	190	r-Sr.	Atlanta, Ga./Westlake H.S. (Michigan)
27	Chad Alexander	RB	1	Leo Blackburn	WR	6-5	220	r-So.	Atlanta, Ga./Westlake H.S.
51	Nacari Ashley	LB	1	LaMiles Brooks	DB	6-2	188	Jr.	Jacksonville, Fla./Trinity Christian Academy
81	Luke Benson	TE	2	Dylan Leonard	TE	6-5	240	Sr.	Milton, Ga./Milton H.S.
58	Brandon Best	OL	2	Kenyatta Watson II	DB	6-1	195	r-Jr.	Loganville, Ga./Grayson H.S. (Texas)
88	Zeek Biggers	DL PK	3	Andre White	LB	6-3	228	Sr.	Harrisburg, Pa./Harrisburg H.S. (Texas A&M)
93 1	Aidan Birr Leo Blackburn	WR	4	Braelen Oliver	LB	6-0	217	r-Sr.	Douglasville, Ga./Douglas County H.S. (Minnesota)
25	James BlackStrain	WR	4	Dontae Smith	RB	5-11	198	r-Sr.	Spring Hill, Tenn./Spring Hill H.S.
12	Dominick Blaylock	WR	5	Clayton Powell-Lee	DB	6-2	185	So.	Atlanta, Ga./Westlake H.S.
9	Avery Boyd	WR	5	Zach Pyron	QB	6-3	208	r-Fr.	Pinson, Ala./Pinson Valley H.S.
1	LaMiles Brooks	DB	6	Christian Leary	WR	5-10	173	Jr.	Orlando, Fla./Edgewater H.S. (Alabama)
22	Colson Brown	QB	6	Etinosa Reuben	DL	6-3	295	r-Jr.	Kansas City, Mo./Park Hill South H.S. (Clemson)
71	Jordan Brown	OL		Chase Lane	WR	6-0	193	r-Jr.	Houston, Texas/St. Pius X H.S. (Texas A&M)
28	Justin Brown	DB	7	Trenilyas Tatum	LB	6-2	214	Jr.	Riverdale, Ga./Mount Zion H.S.
15	Sirad Bryant	DB	*7	Bryce Gowdy	WR	6-3	210	_	Deerfield Beach, Fla./Deerfield Beach H.S.
47	A.J. Cheeks	DB	8	Malik Rutherford	WR	5-9	165	r-So.	Miami, Fla./Champagnat Catholic School
77	Elias Cloy	OL	8	Makius Scott	DL	6-4	291	Jr.	Gainesville, Ga./Gainesville H.S. (South Carolina)
54	Jack Collins	LB	9	Avery Boyd	WR	6-2	232	Jr.	Tallahassee, Fla./Godby H.S.
43	Noah Collins	DL	9	Kyle Kennard	DL	6-5	238	Jr.	Atlanta, Ga./Riverwood H.S.
0	Trey Cooley	RB	10	Kenan Johnson	DB	6-1	183	r-Jr.	Minneola, Fla./Lake Minneola H.S.
35	Jacob Cruz	LB	10	Haynes King	QB	6-3	204	r-So.	Longview, Texas/Longview H.S. (Texas A&M)
21	Omar Daniels	DB	11	Kevin Harris	DL RB	6-4 5-9	245	Jr. r-So.	Loganville, Ga./Grayson H.S. (Alabama)
24	Trent Davis	WR	11	Jamal Haynes	WR	6-1	180		Loganville, Ga./Grayson H.S.
52	Austin Dean	LB	<u>12</u> 13	Dominick Blaylock Paul Moala	LB	6-0	203 229	r-Jr. r-Sr.	Marietta, Ga./Walton H.S. (Georgia) Mishawaka, Ind./Penn H.S. (Idaho)
26	Evan Dickens	RB	13	Eric Singleton, Jr.	WR	5-11	173	Fr.	Douglasville, Ga./Alexander H.S.
98	Bryston Dixon	DL	14	Jaylon King	DB	6-1	193	r-Sr.	La Vergne, Tenn./Ensworth H.S.
99	D'Quan Douse	DL	14	Juju Lewis	WR	6-2	216	r-Fr.	Davie, Fla./Western H.S.
29	Nico Dowdell	DB	15	Sirad Bryant	DB	6-2	215	r-So.	Cordele, Ga./Crisp County H.S.
44	Kyle Efford	LB	15	Zach Gibson	QB	6-3	197	r-Jr.	Alpharetta, Ga./Johns Creek H.S. (Akron)
89	Chris Elko	WR	16	Brody Rhodes	QB	6-1	194	r-So.	Canton, Ga./Creekview H.S.
56	Cosby Ellis	LB	16	K.J. Wallace	DB	5-11	186	r-Jr.	Atlanta, Ga./Lovett School (Notre Dame)
23	Jamie Felix	RB	17	Aidan Semo	QB	6-3	205	r-Fr.	New Windsor, N.Y./Rabun Gap-Nacoochee (Ga.) School
31	Jonorian Foots	LB	17	Rodney Shelley	DB	5-11	168	So.	Fairburn, Ga./Langston Hughes H.S.
34	Myles Forristall	LB	18	Ahmari Harvey	DB	6-0	180	r-So.	Tallahassee, Fla./Florida State Univ. School (Auburn)
60	Gabe Fortson	OL	18	Abdul Janneh	WR	6-3	192	r-Jr.	Hanover, Pa./New Oxford H.S. (Duquesne)
72	Weston Franklin	OL	20	Ben Guthrie	QB	5-10	165	Fr.	Alpharetta, Ga./Alpharetta H.S.
46	Henry Freer	LS	20	Ben Hollerbach	DB	5-10	174	r-Fr.	Savannah, Ga./Benedictine Military Academy
67	Joe Fusile Benjamin Galloway	OL OL	21	Omar Daniels	DB	6-0	176	r-So.	Moultrie, Ga./Colquitt County H.S. (Kansas State)
66 23	Khari Gee	DB	21	Daylon Gordon	RB	5-9	188	r-So.	Eastman, Ga./Dodge County H.S.
74	Tyler Gibson	OL	22	Colson Brown	QB	6-4	206	Fr.	North Augusta, S.C./North Augusta H.S.
15	Zach Gibson	QB	22	D.J. Moore	DB	6-1	188	r-Fr.	Loganville, Ga./Archer H.S.
21	Daylon Gordon	RB	23	Jamie Felix	RB	5-10	198	So.	Kingland, Ga./Camden County H.S.
7	Bryce Gowdy		23	Khari Gee	DB	6-2	191	r-So.	Atlanta, Ga./Woodward Academy (Notre Dame)
20	Ben Guthrie	QB		Trent Davis	WR	5-11	175	r-So.	Douglas, Ga./Coffee H.S.
11	Kevin Harris	DL		Steven Jones, Jr.	DB	6-1	192	Fr.	Gadsden, Ala./Gadsden City H.S.
18	Ahmari Harvey	DB	25	James BlackStrain	WR	6-2	186	r-So.	Cocoa, Fla./Holy Trinity Episcopal Academy
11	Jamal Haynes	RB	25	Taye Seymore	DB	5-11	203	Fr.	Atlanta, Ga./South Atlanta H.S.
45	Ashton Heflin	LB	26	Evan Dickens	RB	5-11	184	Fr.	Roswell, Ga./IMG (Fla.) Academy
20	Ben Hollerbach	DB	27	Chad Alexander	RB	5-9	177	Fr.	Lawrenceville, Ga./Archer H.S.
18	Abdul Janneh	WR	27	Josh Robinson	DL	6-6	253	Jr.	Douglasville, Ga./Douglas County H.S.
10	Kenan Johnson	DB	28	Justin Brown	DB	6-0	186	Fr.	Murfreesboro, Tenn./Blackman H.S.
96	Shymeik Jones	DL	29	Nico Dowdell	DB	6-0	191	Fr.	Loganville, Ga./Loganville H.S.
24	Steven Jones, Jr.	DB	31	Jonorian Foots	LB	5-10	225	Fr.	Swainsboro, Ga./Swainsboro H.S.
97	Eddie Kelly	DL	32	Sylvain Yondjouen	DL	6-4	248	Sr.	Ruisbroek, Belgium/Don Bosco School
9	Kyle Kennard	DL	33	Tyson Meiguez	LB	6-2	217	r-So.	Fairburn, Ga./Creekside H.S.
39	Will Kiker	DB	<u>34</u> 35	Myles Forristall Jacob Cruz	LB LB	<u>6-0</u> 6-4	221 232	Fr. Fr.	Cartersville, Ga./Cartersville H.S. Kennesaw, Ga./North Cobb Christian School
10	Haynes King	QB	35	Kace Adams	DB/LS	5-11	<u>232</u> 194	Fr.	Cartersville, Ga./Cartersville H.S.
				Naut AUdillo	ND/L9	J-11	194	14.	טמו נהו איוווד, עם./ טמו נדו איוווד ח.ט.

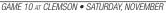


2023 ROSTERS

Gr -

<u>NO.</u>	NAME	POS.	HT.	WT.	CLASS	HOMETOWN/HIGH SCHOOL (PREVIOUS COLLEGE)	NO.	NAME	POS.
39	Will Kiker	DB	6-1	184	Fr.	Elijay, Ga./Gilmer County H.S.		Jaylon King	DB
39	Englan Williams	RB	5-9	192	r-So.	Roswell, Ga./Blessed Trinity Catholic H.S.	7	Chase Lane	WR
40	Joshua Taylor	P	6-3	227	Fr.	Sharpsburg, Ga./Trinity Christian School		Christian Leary	WR
41	Malcolm Pugh	DL	6-4	217	Fr.	Leroy, Ala./Leroy H.S.		Jakiah Leftwich	OL
42	Logan Weighall	P/PK	6-0	185	Fr.	Wetumpka, Ala./Wetumpka H.S.	2	Dylan Leonard	TE
43	Noah Collins	DL	6-5	241	Jr.	Loganville, Ga./Grayson H.S.		Juju Lewis	WR
43	David Shanahan	Р	6-2	204	Jr.	Castleisland, Co. Kerry, Ireland/St. Patrick's Sec. School		Horace Lockett	DL
44	Kyle Efford	LB	6-2	219	r-Fr.	Dacula, Ga./Dacula H.S.	82	Jackson Long	TE
44	Anthony Minella	TE	6-2	235	r-So.	Milton, Ga./Milton H.S.	78	Ethan Mackenny	OL
45	Ashton Heflin	LB	6-0	230	Fr.	Newnan, Ga./Newnan H.S.	45	Ryan Mannelly	LS
45	Ryan Mannelly	LS	6-3	222	r-Jr.	Atlanta, Ga./Marist School (Penn)	33	Tyson Meiguez	LB
46	Henry Freer	LS	6-0	205	r-Jr.	College Park, Ga./Woodward Academy		Anthony Minella	TE
47	A.J. Cheeks	DB	5-10	170	Fr.	Lawrenceville, Ga./Mountain View H.S.	13	Paul Moala	LB
47	Joshua Ruder	TE	6-5	251	Fr.	Loganville, Ga./Loganville H.S.	22	D.J. Moore	DB
48	Ezra Odinjor	DL	6-3	233	Fr.	Kennesaw, Ga./Allatoona H.S.		Jason Moore	DL
48	Joseph Stoever	LS	6-2	205	Fr.	Savannah, Ga./Benedictine Military Academy		Ezra Odinjor	DL
49	Chuma Okoye	LB	6-0	219	Fr.	Dacula, Ga./Dacula H.S.	49	Chuma Okoye	LB
51	Nacari Ashley	LB	6-3	210	Fr.	Marietta, Ga./Marietta H.S.		Braelen Oliver	LB
52	Austin Dean	LB	6-2	229	Jr.	Tampa, Fla./Berkeley Prep (Rutgers)	5	Clayton Powell-Lee	DB
54	Jack Collins	LB	6-1	212	Fr.	Weddington, N.C./Weddington H.S.		Malcolm Pugh	DL
54	Jordan Williams	OL	6-6	304	Jr.	Gainesville, Ga./Gainesville H.S.		Ryan Purves	OL
55	Corey Robinson II	OL	6-5	305	r-So.	Roswell, Ga./Roswell H.S. (Kansas)	5	Zach Pyron	QB
55	Horace Lockett	DL	6-6	341	r-Fr.	Atlanta, Ga./Westlake H.S.	6	Etinosa Reuben	DL
56	Cosby Ellis	LB	6-2	234	Fr.	Sharpsburg, Ga./East Coweta H.S.		Brody Rhodes	QB
57	Cade Adams	DL	6-0	275	Fr.	Dawsonville, Ga./Dawson County H.S.		Corey Robinson II	OL
57	Paul Tchio	OL	6-5	290	r-So.	Milton, Ga./Milton H.S. (Clemson)	27	Josh Robinson	DL
58	Brandon Best	OL	6-4	295	r-Fr.	Tucker, Ga./Milton H.S.		Jaaymen Rochell	DL
59	Will Scissum	OL	6-2	291	r-Jr.	Marietta, Ga./The Walker School		Joshua Ruder	TE
60	Gabe Fortson	OL	6-3	299	Fr.	Kennesaw, Ga./North Cobb Christian School		Malik Rutherford	WR
64	Ryan Purves	OL	6-3	301	r-Fr.	Marietta, Ga./Walton H.S.			OL
65	Connor Scaglione	OL	6-4	315	r-Sr.	Closter, N.J./North Valley Regional H.S. (Princeton)		Connor Scaglione	
66	Benjamin Galloway	OL	6-4	300	Fr.	Powder Springs, Ga./Hillgrove H.S.	<u> </u>	Will Scissum	OL DL
67	Joe Fusile	OL	6-6	302	r-So.	Richmond Hill, Ga./Richmond Hill H.S.		Makius Scott	
71	Jordan Brown	OL	6-5	325	r-So.	Long Beach, Calif./Jireh (N.C.) Prep Acad. (UNC Charlotte)	<u></u> <u>73</u>	Patrick Screws, Jr.	OL
72	Weston Franklin	OL	6-4	311	Jr.	Jesup, Ga./Wayne County H.S.	80	Brett Seither	TE
73	Patrick Screws, Jr.	OL	6-5	319	Fr.	Eufaula, Ala./Eufaula H.S.	<u> </u>	Aidan Semo	QB
74	Tyler Gibson	OL	6-5	294	r-Fr.	Alpharetta, Ga./Johns Creek H.S.	84	Josh Sexton	WR
75	Jakiah Leftwich	OL	6-6	311	r-So.	Atlanta, Ga./Westlake H.S.	25	Taye Seymore	DB
77	Elias Cloy	OL	6-3	278	Fr.	Alpharetta, Ga./Alpharetta H.S.	43	David Shanahan	Р
78	Ethan Mackenny	OL	6-4	292	Fr.	Marietta, Ga./Lassiter H.S.	<u> </u>	Rodney Shelley	DB
80	Brett Seither	TE	6-5	233	r-Jr.	Clearwater, Fla./Clearwater Cent. Catholic H.S. (Georgia)	0	Myles Sims	DB
81	Luke Benson	TE	6-4	233	Sr.	Chalfont, Pa./Central Bucks West H.S. (Syracuse)	<u> </u>	Eric Singleton, Jr.	WR
82	Jackson Long	TE	6-4	226	r-Fr.	Hendersonville, Tenn./Beech H.S. (South Florida)		Chase Sippola	DL
83	Zion Taylor	WR	6-0	197	Fr.	Norcross, Ga./Norcross H.S.	4	Dontae Smith	RB
84	Josh Sexton	WR	5-10	171	r-So.	Cumming, Ga./North Forsyth H.S.	88	Gavin Stewart	PK
85	Billy Ward	TE	6-5	241	Jr.	Locust Grove, Ga./Locust Grove H.S.	87	Bailey Stockton	WR
87	Bailey Stockton	WR	5-9	174	Fr.	Bogart, Ga./Prince Avenue Christian School		Joseph Stoever	LS
88		DL	6-6	333	Jr.	Salisbury, N.C./West Rowan H.S.	7	Trenilyas Tatum	LB
88	Zeek Biggers Gavin Stewart	PK	5-11	178	Jr.	Saisbury, N.C./West howard H.S. Savannah, Ga./Benedictine Military Academy		Joshua Taylor	Р
	Chris Elko	WR					83	Zion Taylor	WR
89			6-1	185	Fr.	Roswell, Ga./Roswell H.S.	57	Paul Tchio	OL
92	Ty Thompson	DL	6-0	237	r-Fr.	Acworth, Ga./Allatoona H.S.	92	Ty Thompson	DL
93	Aidan Birr	PK	6-1	198	r-Fr.	Kennedale, Texas/Kennedale H.S.		K.J. Wallace	DB
93	Jaaymen Rochell	DL	6-4	278	r-Fr.	Duluth, Ga./North Gwinnett H.S.		Billy Ward	TE
94	Chase Sippola	DL	5-10	250	r-So.	Carrollton, Ga./Carrollton H.S. (U.S. Coast Guard Acad.)	2	Kenyatta Watson II	DB
95	Jason Moore	DL	6-2	291	r-So.	Hampton, Ga./Dutchtown H.S.		Logan Weighall	P/PK
96	Shymeik Jones	DL	6-5	283	Fr.	Camden, S.C./Camden H.S.	3	Andre White	LB
97	Eddie Kelly	DL	6-4	278	So.	Orlando, Fla./West Orange H.S. (South Florida)		Englan Williams	RB
98	Bryston Dixon	DL	6-3	329	Fr.	Leroy, Ala./Leroy H.S.	54	Jordan Williams	OL
99	D'Quan Douse	DL	6-2	290	r-Jr.	Savannah, Ga./Calvary Day School		Sylvain Yondjouen	DL
	moriam; died Dec. 31, 2								

2023 GEORGIA TECH FOOTBALL GAME NOTES GAME 10 AT CLEMSON • SATURDAY, NOVEMBER 11



GAME TO AT CLEMSON • SATURDAY, NO	VEIVIDEN I I
RECORD BREAKDOWN	
Current Streak. Current Home Streak. Current Neutral Streak. Last Win	Won 1 Won 3 Lost 2 s. North Carolina (10/28/23) s. North Carolina (10/28/23) d5-17 at Virginia (11/4/23) 45-17 at Virginia (11/4/23) 0. 17/19 Ole Miss (9/16/23) 0. 17/19 Ole Miss (9/16/23)
Under	
Overall	3-5 2-3 6-3 3-1 0-0 0-0 0-0 0-0 1-0 0-0 1-0 0-0
In August	N/A N/A
In September In October In November In December In January	2-3
Outrushing opponent	7-0
When rushing for 300 yards	$\begin{array}{cccccccccccccccccccccccccccccccccccc$
More total offense than opponent When having 400+ total offense When having 500+ total offense When having 600+ total offense Less total offense than opponent When allowing 400+ total offense When allowing 500+ total offense	4-3 2-3 2-0 2-0 1-0 1-0 3-6 2-3 2-6 1-3
Committing fewer turnovers Committing more turnovers Turnovers are even	0-4 0-3
< 30:00 of time of possession > 30:00 of time of possession	4-1 3-0 5-7 2-4
Scoring first Opponent scores first	
Leading after the 1st quarter Trailing after the 1st quarter Tied after the 1st quarter Leading at halftime Trailing at halftime Leading after the 3rd quarter Trailing after the 3rd quarter Tied after the 3rd quarter	$\begin{array}{cccccccccccccccccccccccccccccccccccc$
Scoring 0-10 points Scoring 11-20 points Scoring 21-30 points Scoring 31-40 points Scoring 41-plus points	0-3 0-0 6-3 2-3 0-1 0-1
Opponent scores 0-10 points Opponent scores 11-20 points Opponent scores 21-30 points Opponent scores 31-40 points Opponent scores 41-plus points	6-1 4-0 2-0 0-0 0-5 0-3

GAMES								
IAME	'18	'19	'20	'21	'22	'23	TOT.	CONS.
1. Sims	-	10	8	11	12	9	50	32
Ion. Smith	-	8	10	12	12	7	49	3
. King	3	12	9	11	5	9	49	9
. Leonard	-	12	7	11	9	9	48	12
. Johnson	-	4	9	10	11	8	42	-
. Williams	-	-	10	11	12	7	40	3
. Douse	-	-	9	10	12	9	40	29
. Ward	-	-	7	12	12	9	40	33
. Kennard	-	-	6	12	12	9	40	38
i. Stewart	-	-	8	12	10	9	39	18
. Yondjouen	-	11	3	12	12	1	39	-
. Brooks	-	-	4	12	12	9	37	33
. Shanahan	-	-	-	12	12	9	33	33
1. Scott	-	-	-	11	12	9	32	21
. Robinson	-	-	-	10	12	9	31	22
. Tatum	-	-		10	12	9	31	21
. Biggers	-	-	-	9	12	9	30	21
. Biggers Harris	-	-	-	12	9	9	30	11
I. Collins	-	-		7	11	8	26	4
I. Collins V. Franklin	-	-	-	5	12	9	26	22
			- 7		12	9	20	19
. Meiguez	-	-		-		9		
. Boyd	-	-	2	6	7		24	12
I. Freer	-	-	-	4	11	9	24	15
1. Rutherford	-	-	-	3	12	9	24	21
Watson	-	-	-	6	10	7	23	3
. Powell-Lee	-	-	-	-	12	9	21	21
. Robinson II	-	-	-	-	12	9	21	21
.J. Wallace	-	-	-	-	12	9	20	20
. Benson	-	-	-	-	11	9	20	20
. Haynes	-	-	-	2	9	9	20	11
. Fusile	-	-	-	-	10	9	19	11
. Shelley	-	-	-	-	10	9	19	15
. Moore	-	-	-	-	10	9	19	14
. Gordon	-	-	-	-	10	9	19	17
. Bryant	-	-	-	1	8	8	17	4
. Harvey	-	-	-	-	9	8	17	5
. Leftwich	-	-	-	-	10	7	17	1
Best	-	-	-	-	4	9	13	11
. Efford	-	-		-	4	8	13	10
Gee	-	-		-	12	-	12	-
I. Lockett	-	-	-	-	3	7	10	6
). Daniels	-	-	-		-	9	9	9
	-						9	9
. Kelly	-	-	-	-	-	9		
I. King						9	9	9
Leary	-	-	-	-	-	9	9	9
. Mackenny	-	-	-	-	-	9	9	9
Moala	-	-	-	-	-	9	9	9
Scaglione	-	-	-	-	-	9	9	9
. Seither	-	-	-	-	-	9	9	9
. Cooley	-	-	-	-	-	8	8	-
Birr	-	-	-	-	-	8	8	8
. Blaylock	-	-	-	-	-	8	8	5
. Janneh	-	-	-	-	-	8	8	6
Seymore	-	-	-	-	-	8	8	8
. Singleton, Jr.	-	-	-	-	-	8	8	2
Alexander	-	-	-	-	-	7	7	7
. Cruz	-	-	-	-		7	7	5
. Oliver	-	-	-	-	-	7	7	7
. Reuben	-	-	-	-		7	7	-
. White, Jr.	-	-	-	-	-	7	7	6
. Writte, Jr. . Blackburn					6	-	6	-
	-	-	-	-	-			2
Dickens				-		6	6	
. Gibson	-	-	-	-	6	-	6	-
Felix	-	-	-	-	5	-	5	-
. Pyron	-	-	-	-	3	2	5	
. Lane	-	-	-	-	-	4	4	-
. Gibson	-	-	-	-	2	2	4	1
Tchio	-	-	-	-	2	1	3	-
I. Ashley	-	-	-	-		2	2	
Stockton	-	-	-	-	-	2	2	-
. Minella	-	-	-	-	-	2	2	1
. Brown	-	-	-	-	-	1	1	-
. Scissum	-	-	-	- 1	-	-	1	-
. Williams	-	-						
	-	-	-	-	-	1	1	-

NAME	'18	'19	'20	'21	'22	'23	TOT.	CONS
	-						-	
J. Williams	-	-	9	9 10	12	6	36	2
D. Leonard	-	-	2		8	8	28	
M. Sims	-	-	2	3	12	8	25	8
D. Douse	-	-	2	-	12	8	22	8
W. Franklin	-	-	-	-	12	9	21	21
M. Scott	-	-	-	- 2	12	8	20	6
K. Kennard	-	-	3	_	9	4	18	-
L. Brooks	-	-	-	-	10	8	18	5
K.J. Wallace	-	-	-	-	9	8	17	1
J. Fusile	-	-	-	-	8	9	17	9
J. King	-	-	-	3	5	9	17	9
C. Robinson II	-	-	-	-	12	1	13	-
T. Tatum	-	-	-	1	4	6	11	-
Z. Biggers	-	-	-	-	-	9	9	9
H. King	-	-	-	-	-	9	9	9
P. Moala	-	-	-	-	-	9	9	9
J. Leftwich	-	-	-	-	4	4	8	-
M. Rutherford	-	-	-	-	1	7	8	1
K. Johnson	-	-	3	-	-	5	8	-
J. Haynes	-	-	-	-	-	8	8	8
C. Scaglione	-	-	-	-	-	8	8	8
E. Mackenny	-	-	-	-	-	8	8	8
C. Powell-Lee	-	-	-	-	6	1	7	-
D. Smith	-	-	-	2	4	1	7	-
L. Benson	-	-	-	-	4	3	7	-
S. Yondjouen	-	2	2	-	1	1	6	-
D. Blaylock	-	-	-	-	-	6	6	1
K. Harris	-	-	-	-	1	5	6	4
E. Singleton, Jr.	-	-	-	-	-	6	6	2
A. Harvey	-	-	-	-	-	5	5	2
Z. Gibson	-	-	-	-	3	-	3	-
K. Efford	-	-	-	-	-	3	3	3
A. Boyd	-	-	-	-	-	2	2	-
K. Gee	-	-	-	-	2	-	2	-
E. Kelly	-	-	-	-	-	2	2	-
Z. Pyron	-	-	-	-	2	-	2	-
J. Robinson	-	-	-	2	-	-	2	-
L. Blackburn	-	-	-	-	1	-	1	-
J. BlackStrain	-	-	-	-	1	-	1	-
N. Collins	-	-	-	-	1	-	1	-
B. Ward	-	-	1	-	-	-	1	-
B. Seither	-	-	-	-	-	1	1	-
C. Lane	-	-	-	-	-	1	1	-
C. Leary	-	-	-	-		1	1	-
D. Daniels		-	-	-	-	1	1	-

Gr



CAREER HIGHS AT GEORGIA TECH

CHAD ALEXANDER

Tackles: 1, twice - last at No. 17 Miami (Oct. 7, 2023) Solo Tackles: 1 at No. 17 Miami (Oct. 7, 2023) Fumbles Recovered: 1 at Wake Forest (Sept. 23, 2023)

LUKE BENSON

Receptions: 3 at No. 17 Miami (Oct. 7, 2023) Receiving Yards: 38 at Wake Forest (Sept. 23, 2023)2022) Longest Reception: 38 at Wake Forest (Sept. 23, 2023)

ZEKE BIGGERS

Tackles: 9 at Wake Forest (Sept. 23, 2023) Solo Tackles: 2, twice - last vs. No. 20/17 Ole Miss (Sept. 17, 2022) Tackles for Loss: 1.0 vs. No. 20/17 Ole Miss (Sept. 17, 2022) Sacks: 0.5 at Wake Forest (Sept. 23, 2023) Fumbles Recovered: 1 at Wake Forest (Sept. 23, 2023) Blocked Kicks: 1 vs. Virginia (Oct. 20, 2022) Pass Breakups: 2 at Wake Forest (Sept. 23, 2023)

AIDAN BIRR

Field Goals Made: 3 at Wake Forest (Sept. 23, 2023) Field Goal Attempts: 3 at Wake Forest (Sept. 23, 2023) Longest Field Goal Made: 48 at Wake Forest (Sept. 23, 2023)

LEO BLACKBURN

Receptions: 3 vs. Duke (Oct. 8, 2022) Receiving Yards: 49 vs. Duke (Oct. 8, 2022) Longest Reception: 37 vs. Duke (Oct. 8, 2022) Receiving TDs: 1 vs. Duke (Oct. 8, 2022)

DOMINICK BLAYLOCK

Receptions: 7 vs. Bowling Green (Sept. 30, 2023) Receiving Yards: 131 vs. Bowling Green (Sept. 30, 2023) Receiving TDs: 1, twice - last vs. Bowling Green (Sept. 30, 2023) Longest Reception: 34 at No. 17 Miami (Oct. 7, 2023)

AVERY BOYD

Receptions: 1, 4x - last vs. Boston College (Oct. 21, 2023) Receiving Yards: 31 at Wake Forest (Sept. 23, 2023) Receiving TDs: 1, twice - last vs. Boston College (Oct. 21, 2023) Longest Reception: 31 at Wake Forest (Sept. 23, 2023)

LAMILES BROOKS

 $\label{eq:second} \begin{array}{l} \textbf{Tackles: 9, 3x - last vs. Bowling Green (Sept. 30, 2023)} \\ \textbf{Solo Tackles: 7 vs. Bowling Green (Sept. 30, 2023)} \\ \textbf{Interceptions: 1, 3x - last at No. 13 North Carolina (Nov. 19, 2022)} \\ \textbf{Long. Inteception Return: 37 vs. Virginia (Oct. 20, 2022)} \\ \textbf{Touchdowns: 1 vs. Virginia (Oct. 20, 2022)} \\ \textbf{Pass Breakups: 2, 3x - last at No. 13 North Carolina (Nov. 19, 2022)} \\ \textbf{Fumbles Recovered: vs. Virginia (Oct. 20, 2022)} \\ \end{array}$

SIRAD BRYANT

Tackles: 3 at Virginia (Nov. 4, 2023) Solo Tackles: 1, 4x - last at Virginia (Nov. 4, 2023)

NOAH COLLINS

 Tackles: 4, 3x - last vs. South Carolina State (Sept. 9, 2023)

 Solo Tackles: 3 vs. No. 4 Clemson (Sept. 5, 2022)

 Tackles for Loss: 2.0 vs. No. 20/17 Ole Miss (Sept. 17, 2022)

 Blocked Kicks: 1 vs. No. 20/17 Ole Miss (Sept. 17, 2022)

 Fumbles Recovered: 1, twice - last at Virginia Tech (Nov. 5, 2022)

TREY COOLEY

Rush Attempts: 13 at No. 17/19 Ole Miss (Sept. 16, 2023) Rushing Yards: 93 vs. South Carolina State (Sept. 9, 2023) Rushing TDs: 2 vs. Louisville (Sept. 1, 2023) Longest Rush: 23 vs. Louisville (Sept. 1, 2023) Receiving Yards: 61 vs. South Carolina State (Sept. 9, 2023) Receiving TDs: 1 vs. South Carolina State (Sept. 9, 2023) Longest Reception: 55 vs. South Carolina State (Sept. 9, 2023)

OMAR DANIELS

Tackles: 2 vs. Bowling Green (Sept. 30, 2023) Solo Tackles: 2 vs. Bowling Green (Sept. 30, 2023) Pass Breakups: 1 at No. 17/19 Ole Miss (Sept. 16, 2023)

EVAN DICKENS

Rush Attempts: 6 vs. South Carolina State (Sept. 9, 2023) Rushing Yards: 29 vs. South Carolina State (Sept. 9, 2023) Longest Rush: 19 vs. South Carolina State (Sept. 9, 2023) Receiving Yards: 5 at No. 17/19 Ole Miss (Sept. 16, 2023) Longest Reception: 5 at No. 17/19 Ole Miss (Sept. 16, 2023)

D'QUAN DOUSE

 Tackles:
 8 at No. 17/19 Ole Miss (Sept. 16, 2023)

 Tackles for Loss:
 2.5 at Virginia Tech (Nov. 5, 2022)

 Sacks:
 2.5 at Virginia Tech (Nov. 5, 2022)

 Fumbles Forced:
 1, twice - last at No. 13 North Carolina (Nov. 19, 2022)

 Blocked Kicks:
 1, twice - last at Virginia Tech (Nov. 5, 2022)

KYLE EFFORD

Tackles: 10 at Virginia (Nov. 4, 2023) Solo Tackles: 3, twice - last at Virginia (Nov. 4, 2023)

KHARI GEE

Tackles: 2 vs. Duke (Oct. 8, 2022) Solo Tackles: 1 vs. Duke (Oct. 8, 2022) Tackles for Loss: 0.5, twice - last vs. Duke (Oct. 8, 2022) Sacks: 0.5 vs. Duke (Oct. 8, 2022)

ZACH GIBSON

Pass Attempts: 35 at No. 1 Georgia (Nov. 26, 2022) Pass Completions: 19 at No. 1 Georgia (Nov. 26, 2022) Passing Yards: 191 at No. 1 Georgia (Nov. 26, 2022) Longest Pass: 41 at No. 1 Georgia (Nov. 26, 2022) Rushing Attempts: 12 vs. Virginia (Oct. 20, 2022) Rushing Yards: 9 at No. 13 North Carolina (Nov. 19, 2022) Longest Rush: 13 at No. 1 Georgia (Nov. 26, 2022)

DAYLON GORDON

Blocked Kicks: 1 vs. Virginia (Oct. 20, 2022)

KEVIN HARRIS

Tackles: 4, twice - last vs. Bowling Green (Sept. 30, 2023) Solo Tackles: 3 vs. Bowling Green (Sept. 30, 2023)

AHMARI HARVEY

Tackles: 4, twice - last vs. No. 17 North Carolina (Oct. 28, 2023) Solo Tackles: 4, twice - last vs. No. 17 North Carolina (Oct. 28, 2023) Fumbles Forced: 1 vs. No. 17 North Carolina (Oct. 28, 2023) Fumbles Recovered: 1 vs. Virginia (Oct. 20, 2022) Interceptions: 1, twice - last vs. Boston College (Oct. 21, 2023)

JAMAL HAYNES

Rush Attempts: 19 at No. 17/19 Ole Miss (Sept. 16, 2023) Rushing Yards: 119 at Virginia (Nov. 4, 2023) Rushing TDs: 1, 6x - last at at Virginia (Nov. 4, 2023) Longest Rush: 67 vs. South Carolina State (Sept. 9, 2023) Receptions: 4 vs. Louisville (Sept. 1, 2023) Longest Reception: 46 vs. Louisville (Sept. 1, 2023)

ABDUL JANNEH

Receptions: 2 at Wake Forest (Sept. 23, 2023) Receiving Yards: 47 at Wake Forest (Sept. 23, 2023) Receiving TDs: 1, twice - last vs. Bowling Green (Sept. 30, 2023) Longest Reception: 33, twice - last at Wake Forest (Sept. 23, 2023)

KENAN JOHNSON

 Tackles: 6 at Wake Forest (Sept. 23, 2023)

 Solo Tackles: 4, twice - last at Wake Forest (Sept. 23, 2023)

 Tackles for Loss: 1.0 at No. 1 Clemson (Aug. 29, 2019)

 Fumbles Forced: 1, 3x - last at Virginia (Nov. 4, 2023)

 Interceptions: 1 at Wake Forest (Sept. 23, 2023)

 Pass Breakups: 1, 3x - last vs. Kennesaw State (Sept. 11, 2021)

EDDIE KELLY

Tackles: 9 vs. South Carolina State (Sept. 9, 2023) Solo Tackles: 2 vs. South Carolina State (Sept. 9, 2023)

KYLE KENNARD

Tackles: 8, twice - last at Wake Forest (Sept. 23, 2023) Solo Tackles: 5 vs. Louisville (Sept. 1, 2023) Tackles for Loss: 4.0 at Wake Forest (Sept. 23, 2023) Sacks: 4.0 at Wake Forest (Sept. 23, 2023) Fumbles Forced: 1, twice - last at Wake Forest (Sept. 23, 2023) Fumbles Recovered: 1 vs. South Carolina State (Sept. 9, 2023) Interceptions: 1 vs. South Carolina State (Sept. 9, 2023)

HAYNES KING

Rushing Attempts: 14 at No. 17/19 Ole Miss (Sept. 16, 2023) Rushing Yards: 150 vs. Boston College (Oct. 21, 2023) Rushing TDs: 2 at Virginia (Nov. 4, 2023) Longest Rush: 71 vs. Boston College (Oct. 21, 2023) Pass Attempts: 41 at No. 17/19 Ole Miss (Sept. 16, 2023) Passing Yards: 348 vs. Bowling Green (Sept. 30, 2023) Passing TDs: 4, 3x - last vs. No. 17 North Carolina (Oct. 28, 2023) Longest Pass: 58 at Virginia (Nov. 4, 2023)

2023 GEORGIA TECH FOOTBALL GAME NOTES

GAME 10 AT CLEMSON • SATURDAY, NOVEMBER 11

JAYLON KING

Tackles: 8, 3x - last at No. 17 Miami (Oct. 7, 2023) Solo Tackles: 6 vs. No. 4 Georgia (Nov. 30, 2019) Tackles for Loss: 1.0, 3x - last at No. 6 Clemson (Sept. 18, 2021) Fumbles Forced: 1 at No. 24 Pitt (Oct. 1, 2022) Fumbles Recovered: 1 at Miami (Nov. 6, 2021) Pass Breakups: 4 at Virginia (Nov. 4, 2023) Interceptions: 2 at Wake Forest (Sept. 23, 2023)

CHASE LANE

Receptions: 3, twice - last vs. South Carolina State (Sept. 9, 2023) Receiving Yards: 69 vs. Louisville (Sept. 1, 2023) Receiving TDs: 1 vs. Louisville (Sept. 1, 2023) Longest Reception: 48 vs. Louisville (Sept. 1, 2023)

CHRISTIAN LEARY

Receptions: 5 at No. 17/19 Ole Miss (Sept. 16, 2023) Receiving Yards: 64 at No. 17/19 Ole Miss (Sept. 16, 2023) Receiving TDs: 1, twice - last at No. 17 Miami (Oct. 7, 2023) Longest Reception: 44 at No. 17 Miami (Oct. 7, 2023)

DYLAN LEONARD

Receptions: 3, 4x - last at Virginia (Nov. 4, 2023) Receiving Yards: 43 vs. No. 1 Georgia (Nov. 27, 2021) Longest Reception: 40 vs. No. 1 Georgia (Nov. 27, 2021)

HORACE LOCKETT

Tackles: 6 at Wake Forest (Sept. 23, 2023) Tackles for Loss: 0.5 at Wake Forest (Sept. 23, 2023)

PAUL MOALA

Tackles: 7, twice - last vs. Boston College (Oct. 21, 2023) Solo Tackles: 6 vs. Boston College (Oct. 21, 2023) Sacks: 1.0 at Wake Forest (Sept. 23, 2023) Tackles for Loss: 1.0 at Wake Forest (Sept. 23, 2023) Fumbles Forced: 1 at No. 17 Miami (Oct. 7, 2023)

D.J. MOORE

Tackles: 1 at Virginia (Nov. 4, 2023) Solo Tackles: 1 at Virginia (Nov. 4, 2023)

JASON MOORE

 Tackles:
 2, 3x - last at No. 1 Georgia (Nov. 26, 2022)

 Solo Tackles:
 1, 3x - last vs. Miami (Nov. 12, 2022)

 Tackles for Loss:
 1.0, twice - last at No. 13 North Carolina (Nov. 19, 2022)

 Sacks:
 1.0, twice - last at No. 13 North Carolina (Nov. 19, 2022)

 Fumbles Forced:
 1 at Florida State (Oct. 29, 2022)

BRAELEN OLIVER

Tackles: 5 vs. South Carolina State (Sept. 9, 2023) Solo Tackles: 3 vs. South Carolina State (Sept. 9, 2023)

CLAYTON POWELL-LEE

Tackles: 14 at Florida State (Oct. 29, 2022) Solo Tackles: 7 at Florida State (Oct. 29, 2022) Tackles for Loss: 1.0 at No. 1 Georgia (Nov. 26, 2022) Fumbles Recovered: 1, 3x - last at No. 1 Georgia (Nov. 26, 2022) Interceptions: 1, twice - last vs. Louisville (Sept. 1, 2023)

ZACH PYRON

Rushing Attempts: 17 at Virginia Tech (Nov. 5, 2022) Rushing Yards: 66, twice - last vs. Miami (Nov. 12, 2022) Longest Rush: 19 vs. Miami (Nov. 12, 2022) Rushing TDs: 1, 3x - last vs. Miami (Nov. 12, 2022) Passing Attempts: 32 at Virginia Tech (Nov. 5, 2022) Passing Yards: 253 at Virginia Tech (Nov. 5, 2022) Longest Pass: 66 at Virginia Tech (Nov. 5, 2022) Passing TDs: 1, 3x - last vs. Miami (Nov. 12, 2022)

ETINOSA REUBEN

Tackles: 1 vs. South Carolina State (Sept. 9, 2023)

JOSH ROBINSON

Tackles: 2, twice - last vs. Louisville (Sept. 1, 2023) Solo Tackles: 2 at Virginia Tech (Nov. 5, 2022) Tackles for Loss: 1.0, twice - vs. No. 20/17 Ole Miss (Sept. 17, 2022)

MALIK RUTHERFORD

Receptions: 6, twice - last vs. Bowling Green (Sept. 30, 2023) Receiving Yards: 85 vs. Louisville (Sept. 1, 2023) Longest Reception: 55 vs. Louisville (Sept. 1, 2023) Receiving TDs: 2 vs. No. 17 North Carolina (Oct. 28, 2023) Rushing Attempt: 1 vs. Virginia (Oct. 20, 2022) Rushing Yards: 4 vs. Virginia (Oct. 20, 2022)

2023 GEORGIA TECH FOOTBALL GAME NOTES GAME 10 AT CLEMSON • SATURDAY. NOVEMBER 11

CAREER HIGHS AT GEORGIA TECH

MAKIUS SCOTT

 Tackles: 7 at Wake Forest (Sept. 23, 2023)

 Solo Tackles: 3, twice - last at Wake Forest (Sept. 23, 2023)

 Tackles for Loss: 1.0 at No. 13 North Carolina (Nov. 19, 2022)

 Fumbles Forced: 1 vs. Boston College (Oct. 21, 2023)

 Fumbles Recovered: 1 at Virginia Tech (Nov. 5, 2022)

 Pass Breakups: 1 at Wake Forest (Sept. 23, 2023)

BRETT SEITHER

 Receptions:
 2 vs. No. 17 North Carolina (Oct. 28, 2023)

 Receiving Yards:
 40 vs. No. 17 North Carolina (Oct. 28, 2023)

 Receiving TDs:
 2 vs. No. 17 North Carolina (Oct. 28, 2023)

 Longest Reception:
 35 vs. No. 17 North Carolina (Oct. 28, 2023)

TAYE SEYMORE

Tackles: 1, 3x - last at No. 17 Miami (Oct. 7, 2023) **Solo Tackles:** 1, twice - last at No. 17 Miami (Oct. 7, 2023)

DAVID SHANAHAN

Punts: 10, twice - last vs. Virginia (Oct. 20, 2022) Punting Yards: 430 vs. Virginia (Oct. 20, 2022) Punting Avg.: 52.7 vs. Northern Illinois (Sept. 4, 2021) Longest Punt: 71 at Duke (Oct. 9, 2021)

RODNEY SHELLEY

Tackles: 2 at Virginia Tech (Nov. 5, 2022) Solo Tackles: 2 at Virginia Tech (Nov. 5, 2022)

MYLES SIMS

 Tackles: 10 at Wake Forest (Sept. 23, 2023)

 Solo Tackles: 6 at Wake Forest (Sept. 23, 2023)

 Tackles for Loss: 1.0, 3x - last vs. No: 20/17 Ole Miss (Sept. 17, 2022)

 Pass Breakups: 2, twice - last vs. Virginia Tech (Oct. 30, 2021)

 Fumbles Recovered: 1, twice - last at Miami (Nov. 6, 2021)

 Interceptions: 1, twice - last at Virginia (Nov. 4, 2023)

ERIC SINGLETON, JR.

Receptions: 8 vs. No. 17 North Carolina (Oct. 28, 2023) Receiving Yards: 117 vs. No. 17 North Carolina (Oct. 28, 2023) Receiving TDs: 1, 6x - last at Virginia (Nov. 4, 2023) Longest Reception: 58 at Virginia (Nov. 4, 2023)

DONTAE SMITH

Rush Attempts: 22 vs. No. 17 North Carolina (Oct. 28, 2023) Rushing Yards: 178 vs. No. 17 North Carolina (Oct. 28, 2023) Longest Rush: 70 vs. No. 17 North Carolina (Oct. 28, 2023) Rushing TDs: 3 vs. Western Carolina (Sept. 10, 2022) Receptions: 4 at No. 1 Georgia (Nov. 26, 2022) Receiving Yards: 35 at Virginia (Nov. 4, 2023) Longest Reception: 24 at No. 13 North Carolina (Nov. 19, 2022) Kick Returns: 3 vs. North Carolina (Oct. 5, 2019) Kick Return Yards: 77 vs. North Carolina (Oct. 5, 2019) Longest Kick Return: 31 vs. North Carolina (Nov. 26, 2022) Passing Attempts: 1 at No. 1 Georgia (Nov. 26, 2022) Passing TDs: 1 at No. 1 Georgia (Nov. 26, 2022) Longest Pass: 24 at No. 1 Georgia (Nov. 26, 2022)

GAVIN STEWART

Field Goals Made: 4 at No. 24 Pitt (Oct. 1, 2022) Field Goals Attempted: 4 at No. 24 Pitt (Oct. 1, 2022) Longest Field Goal Made: 40 at No. 24 Pitt (Oct. 1, 2022) Longest Field Goal Attempted: 60 vs. Northern Illinois (Sept. 4, 2021)

TRENILYUS TATUM

Tackles: 8 vs. Louisville (Sept. 1, 2023) Solo Tackles: 5 vs. Boston College (Nov. 13, 2021) Sacks: 1.0 at Florida State (Oct. 29, 2022) Tackles for Loss: 1.0, twice - last at Florida State (Oct. 29, 2022) Fumbles Forced: 1 vs. Virginia (Oct. 20, 2022)

JOSHUA TAYLOR

Punt Attempts: 1 at No. 17/19 Ole Miss (Sept. 16, 2023) Punt Yards: 40 at No. 17/19 Ole Miss (Sept. 16, 2023) Longest Punt: 40 at No. 17/19 Ole Miss (Sept. 16, 2023)

K.J. WALLACE

 Tackles: 9 at Florida State (Oct. 29, 2022)

 Solo Tackles: 6 at Florida State (Oct. 29, 2022)

 Tackles for Loss: 1.0, 4x - last at Wake Forest (Sept. 23, 2023)

 Sacks: 1., twice - last at Wake Forest (Sept. 23, 2023)

 Fumbles Forced: 1, twice - last at No. 17 Miami (Oct. 7, 2023)

 Interceptions: 1 vs. Duke (Oct. 8, 2022)

BILLY WARD Tackles: 2 at No. 6 Notre Dame (Nov. 20, 2021)

Solo Tackles: 1 at No. 6 Notre Dame (Nov. 20, 2021)

KENYATTA WATSON II

Tackles: 5 at Florida State (Oct. 29, 2022) Solo Tackles: 2 at Florida State (Oct. 29, 2022)

ANDRE WHITE, JR.

Tackles: 4 at Wake Forest (Sept. 23, 2023) Sacks: 1.5 at Wake Forest (Sept. 23, 2023) Tackles for Loss: 1.5 at Wake Forest (Sept. 23, 2023) Fumbles Forced: 1 at Wake Forest (Sept. 23, 2023)

SYLVAIN YONDJOUEN

 Tackles:
 4, twice - last at UCF (Sept. 24, 2022)

 Solo Tackles:
 4 at UCF (Sept. 24, 2022)

 Tackles for Loss:
 1.5 at No. 13 North Carolina (Nov. 19, 2022)

 Sacks:
 1.0 at No. 6 Notre Dame (Nov. 20, 2021)

 Forced Fumbles:
 1 at No. 6 Notre Dame (Nov. 20, 2021)

 Pass Breakups:
 1 vs. Duke (Oct. 8, 2022)



GAME 10 AT CLEMSON • SATURDAY, NOVEMBER 11

STARTING LINEUPS, ETC.											
OFFENSIVE STARTERS	QB	RB	WR	WR	WR	TE	LT	LG	C	RG	RT
Louisville	King	Smith	Blaylock	Rutherford	Benson^	Leonard	Robinson II	Fusile	Franklin	Williams	Leftwich
South Carolina State	King	Haynes	Lane	Rutherford	Benson^	Seither	Mackenny	Fusile	Franklin	Scaglione	Williams
Ole Miss	King	Haynes	Blaylock	Rutherford	Singleton Jr.	Leonard	Mackenny	Fusile	Franklin	Scaglione	Williams
Wake Forest	King	Haynes	Boyd	Rutherford	Singleton Jr.	Leonard	Mackenny	Fusile	Franklin	Scaglione	Williams
Bowling Green	King	Haynes	Blaylock	Singleton Jr.	Benson^	Leonard	Mackenny	Fusile	Franklin	Scaglione	Leftwich
Miami (Fla.)	King	Haynes	Blaylock	Rutherford	Singleton, Jr.	Leonard	Mackenny	Fusile	Franklin	Scaglione	Leftwich
Boston College	King	Haynes	Blaylock	Rutherford	Leary	Leonard	Mackenny	Fusile	Franklin	Scaglione	Leftwich
North Carolina	King	Haynes	Boyd	Singleton Jr.	Benson^	Leonard	Mackenny	Fusile	Franklin	Scaglione	Williams
Virginia	King	Haynes	Blaylock	Rutherford	Singleton, Jr.	Leonard	Mackenny	Fusile	Franklin	Scaglione	Williams
Clemson											
Syracuse											
Georgia											
^ tight end											

DEFENSIVE STARTERS	DE	DT	DT	DE	LB (MAC)	LB (MONEY)	SS	FS	NIC	CB	CB
Louisville	Yondjouen	Scott	Biggers	Harris	Moala	Tatum	Brooks	King	Wallace	Harvey	Johnson
South Carolina State	Kelly	Douse	Biggers	Kennard	Moala	Tatum	Brooks	King	Wallace	Harvey	Sims
Ole Miss	Kelly	Douse	Biggers	Kennard	Moala	Tatum	Brooks	King	Wallace	Harvey	Sims
Wake Forest	Scott	Douse	Biggers	Kennard	Moala	Tatum	Powell-Lee	King	Wallace	Johnson	Sims
Bowling Green	Scott	Douse	Biggers	Kennard	Moala	Tatum	Brooks	King	Wallace	Johnson	SIms
Miami (Fla.)	Scott	Douse	Biggers	Kennard	Moala	Tatum	Brooks	King	Wallace	Johnson	Sims
Boston College	Scott	Douse	Biggers	Harris	Moala	Efford	Brooks	King	Wallace	Johnson	Sims
North Carolina	Scott	Douse	Biggers	Harris	Moala	Efford	Brooks	King	Daniels	Harvey	Sims
Virginia	Scott	Douse	Biggers	Harris	Moala	Efford	Brooks	King	Wallace	Harvey	Sims
Clemson											
Syracuse											
Georgia											

GAME INFORMATION

	TECH	COIN	GT	GT 1ST	GT 1ST	OPP. 1ST	KICKOFF	GAME	GT	GT	GT
	CAPTAINS	TOSS	KO/REC.	OFF. PLAY	POSSESSION	POSSESSION	TIME	LENGTH	HELMET	JERSEY	PANTS
Louisville	Leonard, Brooks	UL	Rec.	King pass 4 Rutherford	Intercepted	Field Goal	7:37	3:42	Gold	Gold	White
South Carolina State	Fusile, J. King	GT	KO	King pass -1 Leary	Touchdown	Interception	3:23	3:10	Gold	White	Gold
Ole Miss	Kennard, H. King	OM	KO	Haynes rush 6	Blocked FG	Field Goal	6:39	3:31	White	White	White
	Tatum, Franklin										
Wake Forest	Haynes, Wallace	WF	Rec.	King pass -2 Rutherford	Punt	Field Goal	6:36	3:25	White	White	Gold
	Boyd										
Bowling Green	Biggers, Benson	GT	Rec.	King pass 53 Singleton	TD	Punt	3:33	3:22	Gold	Black	Black
	Rutherford										
Miami (Fla.)	Scott, Harris,	MIA	Rec.	King pass INC	Punt	Downs	8:05	3:44	White	White	Gold
	Franklin, Fusile										
Boston College	Brooks, H. King,	BC	Rec.	King pass 13 Rutherford	Punt	Punt	12:04	3:20	White	White	White
	J. King, Leonard										
North Carolina	Scott, Franklin	UNC	Rec.	King pass 9 Leonard	Punt	TD	8:06	3:26	White	Gold	White
	Rutherford, J. King										
Virginia	Wallace, Smith	GT	KO	King pass 7 Singleton	Punt	INT	2:07	3:12	White	White	Gold
	Efford, Williams										
Clemson											

1.

Syracuse Georgia

TURNOVERS

GEORGIA TECH TAKEAWAYS

						PTS.
NO.	OPP.	QTR	TURNOVER	DEFENDER(S)	LED TO	OFF
1.	UL	2	Interception	Clayton Powell-Lee	Missed FG	0
2.	SCST	1	Interception	Kyle Kennard	Interception	7
3.	SCST	3	Fumble	Kyle Kennard (F, R)	TD	7
4. 5.	WF	2	Fumble	Chad Alexander (R)	FG	3
5.	WF	2	Interception	Jaylon King	Punt	0
6.	WF	4	Fumble	Andre White (F): Zeek Biggers (R)	FG	3
7.	WF	4	Interception	Kenan Johnson	FG	3
8.	WF	4	Interception	Jaylon King	Downs	0
9.	MIA	2	Interception	LaMiles Brooks	Punt	0
10.	MIA	3	Interception	Ahmari Harvey	FG	7
11.	MIA	4	Interception	Jaylon King	FG	3
12.	MIA	4	Fumble	Paul Moala (F); Kyle Kennard (R)	TD	7
13.	MIA	4	Fumble	KJ Wallace (F); Myles Sims (R)	Game	0
14.	BC	3	Interception	Ahmari Harvey	TD	7
15.	UNC	4	Fumble	Ahmari Harvey (F); K.J. Wallace (R)	Game	0
16.	UVA	1	Interception	Myles Sims	Punt	0
17.	UVA	2	Fumble	Kenan Johnson (F); Jaylon King (R)	Punt	0
18.	UVA	4	Interception	Jaylon King	Punt	0
* Defe	ensive tou	chdown			Points	47

OPP. QTR TURNOVER **OFFENSIVE PLAYER** LED TO NO. UL Interception Haynes King FG 1 UL TD 4 Fumble Haynes King SCST SCST 2 Fumble Trey Cooley Punt 4 Zach Pyron Downs Interception WF 2 Interception Haynes King Punt

GEORGIA TECH GIVEAWAYS

* Def	ensive tou	chdow	n		Points	41
14.	UNC	3	Interception	Haynes King	TD	7
13.	BC	4	Interception	Haynes King	Game	0
12.	BC	4	Interception	Haynes King	TD	7
11.	BC	1	Interception	Haynes King	TD	7*
10.	MIA	4	Interception	Haynes King	FG	3
9.	MIA	2	Interception	Haynes King	INT	0
8.	BG	4	Interception	Haynes King	TD	7
7.	BG	3	Interception	Haynes King	TD	7*
6.	BG	2	Fumble	Team	TD	7
5.	WF	2	Interception	Haynes King	Punt	0
4.	SCST	4	Interception	Zach Pyron	Downs	0
3.	SCST	2	Fumble	Trey Cooley	Punt	0
2.	UL	4	Fumble	Haynes King	TD	7
	0L		intorooption	ridynoo rang	10	0

PTS.

OFF

3

22

2023 GEORGIA TECH FOOTBALL GAME NOTES GAME 10 AT CLEMSON • SATURDAY, NOVEMBER 11

DRIVE CHART											DISPLAYE	D GEORGIA TEC	
			FGs	FGs								80+yard	3 and
	Possessions	TDs	Made	Missed	Fum.	Int.	Safety	Punt	Downs	Half	Game	Drives	Out
Louisville	14/13	5/4	0/4	2/0	1/0	1/1	0/0	4/4	1/0	0/0	0/0	0/1	4/5
South Carolina State	12/12	6/2	2/0	1/0	1/1	1/1	0/0	0/6	0/1	1/0	1/0	0/0	1/3
Ole Miss	11/11	3/6	1/2	1/1	0/0	0/0	0/0	2/1	3/1	1/0	1/0	1/1	1/1
Wake Forest	13/12	3/2	3/1	0/0	0/1	1/3	0/0	4/2	2/2	1/1	1/0	1/0	3/2
Bowling Green	11/11	4/4	0/1	0/0	1/0	2/0	0/0	3/3	1/1	0/2	0/1	1/1	3/1
Miami (Fla.)	12/13	3/2	1/2	0/0	0/2	2/3	0/0	6/3	0/1	0/0	0/0	0/0	5/1
Boston College	13/12	3/4	1/1	0/1	0/0	3/0	0/0	5/4	0/0	1/1	0/1	2/1	4/2
North Carolina	13/12	6/6	1/0	0/1	0/1	1/0	0/0	2/4	2/0	1/0	1/0	2/1	1/3
Virginia	12/13	6/2	1/1	0/1	0/1	0/2	0/0	5/4	0/1	0/1	0/1	0/0	1/5
Clemson													-
Svracuse													

Syracuse

TOTALS		111/109 39/32	10/12 4/4		3/6	11	1/10	0/0	31/31	9/6	5/5	4/3	7/5	23	3/23
			10/12 4/4		0/0						0/0	-1/0	110		// 20
GEORG		ORING DRIVES					OPP			NG DRIVES					
	QTR TD FG	PLAYERS	PLAY	PL		TIME		QTR	TD FG	PLAYERS		PLAY	PL		
1. UL	2 X	Seither from King	2-yd pass	9	75	3:31	1. UL	1	Х	B. Travelstead		33-yd FG	5	12	1:30
	2 X	Trey Cooley	1-yd rush	4	72	1:43		1	Х	B. Travelstead		30-yd FG	10	79	4:26
	2 X 2 X	Trey Cooley Lane from King	23-yd rush 48-yd pass	5 3	75 65	2:25 1:12		2	Х	Coleman from Plumme	er	9-yd pass	6	75	3:21
	2 X 4 X	Singleton from King	48-yd pass 5-yd pass	3	65 75	1:12		3	Х	B. Travelstead		22-yd FG	13	68	6:34
2. SCST						1:30		3	Х	Thrash from Plummer		6-yd pass	6	65	2:49
2. 3631	1 X 1 X	Jamal Haynes Blaylock from King	4-yd rush 3-yd pass	4	15 60	2:28		4	Х	Thrash from Plummer		20-yd pass	7	80	2:58
	2 X	Singleton from King	40-yd pass	5	62	2:20		4	X	J. Jordan		74-yd rush	1	74	0:12
	2 X	Seither from King	8-yd pass	2	75	0:18		4	X	B. Travelstead		38-yd FG	4	8	0:12
	2 ^ 3 X	Cooley from King	55-yd pass	1	55	0:18						,			
	3 X	Aidan Birr	30-yd FG	7	55	2:11	2. SCST	2	Х	K. Fields		1-yd rush	8	70	2:04
	3 X	Trey Cooley	15-yd rush	9	74	2:56		3	Х	A. Washington		1-yd rush	6	75	3:03
	4 X	Aidan Birr	42-yd FG	8	35	3:42	3. OM	1	Х	C. Davis		47-yd FG	8	50	2:17
3. OM	2 X	Aidan Birr	22-yd FG	17	90	8:26		1	Х	J. Dart		1-yd rush	8	34	3:15
0. 011	3 X	Haynes King	1-yd rush	9	78	3:47		3	Х	U. Bentley IV		21-yd rush	5	71	2:19
	4 X	Singleton from King	15-yd pass	10	68	4:23		3	Х	J. Dart		6-yd rush	5	28	1:38
	4 X	Boyd from King	14-yd pass	9	75	2:06		4	Х	C. Davis		45-yd FG	7	48	2:46
4. WF	1 X	Singleton from King	31-yd pass	6	75	2:35		4	Х	Watkins from Dart		68-yd pass	2	68	0:41
	2 X	Janneh from King	33-yd pass	7	83	3:09		4	Х	Q. Judkins		1-yd rush	2	34	0:41
	2 X	Aidan Birr	25-vd EG	4	2	0:54	4.14/5	4	X	M. Jones		36-yd rush	2	50	0:44
	2 X	Aidan Birr	48-yd FG	5	2 7	2:21	4. WF	1	Х	M. Dennis		25-yd FG	14	72	6:29
	4 X	Aidan Birr	27-yd FG	7	16	3:54		3 4	X X	D. Claiborne		7-yd rush	12	74 75	4:34
	4 X	Jamal Haynes	26-yd rush	4	68	0:53	F . DO			Grimes from Griffis		16-yd pass	11		5:21
5. BG	1 X	Singleton from King	53-yd pass	1	53	0:08	5. BG	1 2	Х	C. Orth		1-yd rush 40-yd FG	10	75 42	5:24 5:29
	1 X	Leary from King	11-yd pass	5	71	1:55			Х	A. Anaya Hogan from Bazelak		40-yd FG 14-yd pass	11 10	42 40	5:29 4:42
	3 X	Rutherford from King	15-yd pass	8	81	1:58		2 3	X	C. Bazelak		14-yd pass 1-yd rush	7	40 75	4:42
	4 X	Janneh from King	16-yd pass	10	65	2:26		3	x	T. Stewart		6-yd rush	10	86	5:06
6. MIA	3 X	Haynes King	6-yd rush	8	75	3:18		3	x	D. Jones		45-vd INT Ret		00	5.00
	3 X	Jamal Haynes	4-yd rush	4	26	1:26	6. MIA	2	X	A. Borregales		30-yd FG	12	65	1:22
	4 X	Aidan Birr	27-yd FG	4	6	2:03	0.10174	3	X	Williams from Van Dyk	0	22-yd pass	8	50	3:59
	4 X	Leary from King	44-yd pass	4	74	0:25		4	X	H. Parrish. Jr.	6	3-yd rush	5	75	2:16
7. BC	1 X	Jamal Haynes	16-yd rush	10	69	4:56		4	Âχ	A. Borregales		39-yd FG	4	-7	1:59
	2 X	Aidan Birr	46-yd FG	10	61	4:22	7. BC	1	X	L. Connor		24-yd FG	7	82	2:11
	3 X	Haynes King	71-yrd rush	3	80	1:18	1.00	1	Х	A. Jackson		30-yd INT Ret		02	2.11
	3 X	Boyd from King	19-yd pass	8	89	3:26		2	X	T. Castellanos		12-yd rush	13	74	5:10
8. UNC	2 X	Rutherford from King	42-yd pass	5	69	1:25		4	Х	K. Robichaux		2-yd rush	6	72	2:38
	2 X	Seither from King	35-yd pass	6	75	2:08		4	Х	T. Castellanos		43-yd rush	7	72	3:09
	2 X	Rutherford from King	14-yd pass	8	86	3:05		4	Х	K. Robichaux		3-yd rush	2	60	0:30
	2 X	Aidan Birr	40-yd FG	8	52	0:45	8. UNC	1	Х	Nesbit from Maye		14-yd pass	9	75	3:02
	4 X 4 X	Jamal Haynes	4-yd rush	9 2	88 75	2:50		1	Х	O. Hampton		17-yd rush	6	46	2:10
	1 / 1	Dontae Smith	70-yd rush			0:33		2	Х	B. Brooks		7-yd rush	6	75	2:08
0.111/4	4 X	Seither from King	5-yd pass	6	79	2:32		2	Х	O. Hampton		3-yd rush	8	75	2:01
9. UVA	1 X	Aidan Birr	41-yd FG	9 16	33 69	3:04		3	Х	D. Maye		14-yd rush	13	85	6:49
	2 X	Haynes King	2-yd rush			6:18		4	Х	Chapman from Maye		35-yd pass	2	38	0:39
	2 X 2 X	Haynes King Dontae Smith	34-yd rush 33-yd rush	5 5	48 70	2:06 1:04	9. UVA	1	Х	Rawlings from Colandr	ea	9-yd pass	8	70	2:51
	2 X 3 X	Singleton from King	33-yd rush 58-yd pass	5 5	70 75	1:04 2:19		2	Х	W. Bettridge		39-yd FG	3 7	53	0:28
	3 A 4 X	Dontae Smith	10-yd rush	5	61	2:19		4	Х	Pace from Colandrea		8-yd pass	7	75	2:10
	4 A 4 X	Jamal Haynes	43-yd rush	2	44	0:51									

TOUCHDOWN DRIVES SUMMARY	GT	OPP
Touchdown plays of 20-plus yards	16	7
Touchdown plays of 50-plus yards	4	1
Touchdown drives of 80-plus yards	6	3
Touchdown drives of 90-plus yards	-	-
Touchdown drives of 20 yards or less	1	-
Touchdown drives of 5:00 or more	1	6
Touchdown drives of 7:00 or more	-	-
Touchdown drives of 3:00 or less	26	18
Touchdown drives of 2:00 or less	17	7
Touchdown drives of 1:00 or less	6	6
Touchdown drives of 5 plays or less	18	7
Touchdown drives of 10 plays or more	3	7
Touchdown drives of 1 play	2	1
	does not include special teams or	defensive touchd

	~	~		ooloman nom nammo	o ja paoo	0	10	0.21
	3		Х	B. Travelstead	22-yd FG	13	68	6:34
	3	Х		Thrash from Plummer	6-yd pass	6	65	2:49
	4	Х		Thrash from Plummer	20-vd pass	7	80	2:58
	4	Х		J. Jordan	74-yd rush	1	74	0:12
	4		Х	B. Travelstead	38-yd FG	4	8	0:22
2. SCST	2	Х		K. Fields	1-vd rush	8	70	2:04
	3	Х		A. Washington	1-yd rush	6	75	3:03
3. OM	1		Х	C. Davis	47-vd FG	8	50	2:17
	1	Х		J. Dart	1-yd rush	8	34	3:15
	3	Х		U. Bentley IV	21-yd rush	5	71	2:19
	3	Х		J. Dart	6-yd rush	5	28	1:38
	4		Х	C. Davis	45-yd FG	7	48	2:46
	4	Х		Watkins from Dart	68-yd pass	2	68	0:41
	4	Х		Q. Judkins	1-yd rush	2	34	0:41
	4	Х		M. Jones	36-yd rush	2	50	0:44
4. WF	1		Х	M. Dennis	25-yd FG	14	72	6:29
	3	Х		D. Claiborne	7-yd rush	12	74	4:34
	4	Х		Grimes from Griffis	16-yd pass	11	75	5:21
5. BG	1	Х		C. Orth	1-yd rush	10	75	5:24
	2		Х	A. Anaya	40-yd FG	11	42	5:29
	2	Х		Hogan from Bazelak	14-yd pass	10	40	4:42
	3	Х		C. Bazelak	1-yd rush	7	75	3:27
	3	Х		T. Stewart	6-yd rush	10	86	5:06
	3	Х		D. Jones	45-yd INT Return			
6. MIA	2		Х	A. Borregales	30-yd FG	12	65	1:22
	3	Х		Williams from Van Dyke	22-yd pass	8	50	3:59
	4	Х		H. Parrish, Jr.	3-yd rush	5	75	2:16
	4		Х	A. Borregales	39-yd FG	4	-7	1:59
7. BC	1		Х	L. Connor	24-yd FG	7	82	2:11
	1	Х		A. Jackson	30-yd INT Return			
	2	Х		T. Castellanos	12-yd rush	13	74	5:10
	4	Х		K. Robichaux	2-yd rush	6	72	2:38
	4	Х		T. Castellanos	43-yd rush	7	72	3:09
	4	Х		K. Robichaux	3-yd rush	2	60	0:30
B. UNC	1	Х		Nesbit from Maye	14-yd pass	9	75	3:02
	1	Х		O. Hampton	17-yd rush	6	46	2:10
	2	Х		B. Brooks	7-yd rush	6	75	2:08
	2	Х		O. Hampton	3-yd rush	8	75	2:01
	3	Х		D. Maye	14-yd rush	13	85	6:49
	4	Х		Chapman from Maye	35-yd pass	2	38	0:39
9. UVA	1	Х		Rawlings from Colandrea	9-yd pass	8	70	2:51
	2		Х	W. Bettridge	39-yd FG	3	53	0:28
	4	Х		Pace from Colandrea	8-yd pass	7	75	2:10

Gr

		BIG PLAYS (20+ YARDS			uchdown
0.	OPPONENT	PLAYER(S)	PLAY	DOWN-DI	ST. YDS.
	Louisville	Malik Rutherford from Haynes King	Pass	2-5	55
		Chase Lane from Haynes King	Pass	2-6	48*
		Jamal Haynes from Haynes King	Pass	1-10	46
		Abdul Janneh from Haynes King	Pass	2-9	33
		Eric Singleton, Jr. from Haynes King	Pass	2-10	25
		Trey Cooley	Rush	1-10	23*
	S.C. State	Jamal Haynes	Rush	1-10	67
	0.0. 01010	Trey Cooley from Haynes King	Pass	1-10	55*
		Eric Singleton, Jr. from Haynes King	Pass	2-13	40*
		Jamal Haynes	KO Return	2-10	31
			Pass	0.5	
		Christian Leary from Haynes King		3-5	25
		Christian Leary	KO Return	1 10	24
		Chase Lane from Haynes King	Pass	1-10	23
		Dominick Blaylock from Haynes King	Pass	1-10	23
		Trey Cooley	Rush	1-10	21
		Eric Singleton, Jr. from Haynes King	Pass	2-9	20
_		Dominick Blaylock	Punt Return		20
	Ole Miss	Eric Singleton, Jr. from Haynes King	Pass	3-2	51
		Dylan Leonard from Haynes King	Pass	2-8	23
		Christian Leary from Haynes King	Pass	1-10	23
	Wake Forest	Luke Benson from Haynes King	Pass	3-8	38
		Havnes King	Rush	2-3	35
		Abdul Janneh from Haynes King	Pass	3-5	33*
		Avery Boyd from Haynes King	Pass	2-8	31
		Eric Singleton, Jr. from Haynes King	Pass	3-6	31*
		Jamal Haynes	Rush	2-10	26*
			Rush	1-10	20
		Jamal Haynes Christian Leary		1-10	
			KO Return		22
		Kenan Johnson	INT Return		21
	Bowling Green	Eric Singleton Jr. from Haynes King	Pass	1-10	53*
		Chrisitan Leary	KO Return		43
		Malik Rutherford from Haynes King	Pass	1-10	31
		Christian Leary	KO Return		25
		Malik Rutherford from Haynes King	Pass	1-10	24
		Christian Leary	KO Return		23
		Dominick Blaylock from Haynes King	Pass	1-10	20
	Miami (Fla.)	Jaylon King	INT Return		66
		Christian Leary from Haynes King	Pass	2-10	44*
		Dominick Blaylock from Haynes King	Pass	3-6	34
		Malik Rutherford from Haynes King	Pass	2-10	30
		LaMiles Brooks	INT Return	2 10	25
	Desten College	Havnes King	Rush	1-15	71*
	Boston College				
		Trey Cooley from Haynes King	Pass	3-9	37
		Christian Leary from Haynes King	Pass	1-10	29
		Christian Leary	KO Return		28
		Christian Leary	KO Return		23
		Christian Leary	KO Return		20
		Haynes King	Rush	2-4	20
	North Carolina	Dontae Smith	Rush	2-5	70*
		Haynes King	Rush	1-10	52
		Eric Singleton Jr from Haynes King	Pass	3-5	43
		Malik Rutherford from Haynes King	Pass	3-2	42*
		Brett Seither from Haynes King	Pass	4-2	35*
		Jamal Havnes	Rush	1-10	29
		Eric Singleton Jr from Haynes King	Pass	1-10	20
	Virginio				
	Virginia	Eric Singleton Jr from Haynes King	Pass	1-20	58*
		Jamal Haynes	Rush	2-9	43*
		Haynes King	Rush	3-6	34*
		Dontae Smith	Rush	3-14	33*
		Haynes King	Rush	1-10	29
		Dominick Blaylock	Punt Return		23
		Christian Leary	KO Return		22
		Dontae Smith from Haynes King	Pass	2-12	22
		Christian Leary	KO Return	-	22

BIG PLAYS	<u>s fron</u>	<u> / SCR</u>	IMM/	AGE S	UMM/	ARY			
RUSH/CATCH	20-29	30-39	40-49	50-59	60-69	70-79	80-89	90-99	TOT
Eric Singleton, Jr.	3 (0/3)	1 (0/1)	2 (0/2)	3 (0/3)	-	-	-	-	9
Jamal Haynes	3 (3/0)	-	2 (1/1)	-	1 (1/0)	-	-	-	6
Haynes King	2 (2/0)	2 (2/0)	-	1 (1/0)	-	1 (1/0)	-	-	6
Malik Rutherford	1 (0/1)	2 (0/2)	1 (0/1)	1 (0/1)	-	-	-	-	5
Trey Cooley	2 (1/1)	1 (0/1)	-	1 (0/1)	-	-	-	-	4
Christian Leary	3 (0/3)	-	1 (0/1)	-	-	-	-	-	4
Dominick Blaylock	2 (0/2)	1 (0/1)	-	-	-	-	-	-	3
Dontae Smith	1 (0/1)	1 (1/0)	-	-	-	1 (1/0)	-	-	3
Abdul Janneh	-	2 (0/2)	-	-	-	-	-	-	2
Chase Lane	1 (0/1)	-	1 (0/1)	-	-	-	-	-	2
Luke Benson	-	1 (0/1)	-	-	-	-	-	-	1
Avery Boyd	-	1 (0/1)	-	-	-	-	-	-	1
Dylan Leonard	1 (0/1)	-	-	-	-	-	-	-	1
Brett Seither	-	1 (0/1)	-	-	-	-	-	-	1
Totals	19 (6/13)	13 (3/10)	7 (1/6)	6 (1/5)	1 (1/0)	2 (2/0)	-	-	52
Opponents	27 (3/24)	9 (4/5)	8 (2/6)	3 (1/2)	2 (1/1)	1 (1/0)	-	-	50
PASSING	20-29	30-39	40-49	50-59	60-69	70-79	80-89	90-99	TOT
Haynes King	13	10	6	5	-	-	-	-	34
Totals	13	10	6	5	-	-	-	-	34
Opponents	24	5	6	2	1	-	-	-	34

0P	PONENT BI	G PLAYS (20+ YARDS)		*	Touchdown
NO.	OPPONENT	PLAYER(S)	PLAY	DOWN-DI	ST. YDS.
1.	Louisville	J. Jordan	Rush	1-10	74*
2.		K. Coleman, Jr. from J. Plummer	Pass	2-7	40
3.		C. Bell from J. Plummer	Pass	2-9	33
4.		J. Thrash from J. Plummer	Pass	3-3	23
5.		J. Jordan	KO Return		23
6.		J. Thrash from J. Plummer	Pass	4-4	21
7.		J. Thrash from J. Plummer	Pass	1-10	20*
8.	S.C. State	J. Howell	Rush	1-10	47
9.		R. Bailey from C. Field, Jr.	Pass	3-5	25
10.	Ole Miss	Watkins from Dart	Pass	2-10	68*
11.		J. Dart	Rush	1-10	68
12.		Wade from Dart	Pass	1-20	43
13.		Wade from Dart	Pass	2-9	40
14.		M. Jones	Rush	1-10	36*
15.		U. Bentley IV	KO Return		26
16.		Judkins from Dart	Pass	1-10	25
17.		Watkins from Dart	Pass	2-8	23
18.		U. Bentley IV	Rush	2-7	21*
<u>19.</u>	Wales French	U. Bentley IV	KO Return	0.10	21
20.	Wake Forest	J. Ellison	Rush	2-10	29
21.		M. Griffis	Rush	2-14	27
22. 23.		M. Griffis D. Claiborne	Rush KO Return	3-10	24 23
23.		K. Williams	KO Return		23
24.		Morin from Griffis	Pass	2-7	20
26.		J. Ellison	Rush	2-5	20
27.	Bowling Green	Hogan from Bazelak	Pass	1-10	50
28.	Downing droon	D. Jones. Jr.	INT Return	1 10	45*
29.		T. Stewart	Rush	1-10	32
30.		Keith from Bazelak	Pass	1-10	28
31.		Strwart from Bazelak	Pass	3-1	27
32.		Hogan from Bazelak	Pass	1-10	23
33.	Miami (Fla.)	Young from Van Dyke	Pass	1-10	57
34.		Restrepo from Van Dyke	Pass	2-7	47
35.		J. Williams	INT Return		44
36.		George from Van Dyke	Pass	1-10	25
37.		B. Smith	KO Return		24
38.		Williams from Van Dyke	Pass	3-3	22*
39.		B. Smith	K0 Return		22
40.		Restrepo from Van Dyke	Pass	2-12	20
41.	Boston College	K. Robichaux	Rush	1-10	57
42.		K. Robichaux from Castellanos	Pass	1-10	45
43.		T. Castellanos	Rush	4-1	43*
44.		Bond from Castellanos	Pass	2-7	31
45.		Castellanos	Rush	1-10	30
46.		Franklin from Castellanos A. Jackson	Pass INT Deturn	2-22	30
47. 48.		Takacs from Castellanos	INT Return Pass	3-1	30* 27
40. 49.		K. Robichaux	Rush	3-1 2-4	27
49. 50.		Bond from Castellanos	Pass	2-4 1-10	24
<u>50.</u> 51.	North Carolina	T. Chapman	KO Return	1-10	52
52.	Notifi Galolina	Nesbit from Maye	Pass	2-6	46
53.		Walker from Maye	Pass	3-17	36
54.		Chapman from Maye	Pass	2-7	35*
55.		Walker from Maye	Pass	1-10	32
56.		Nesbit from Maye	Pass	3-18	29
57.		Hampton from Maye	Pass	1-10	29
58.		Copenhaver from Maye	Pass	1-10	22
59.		C. Hood	KO Return		21
60.	Virginia	M. Washington	K0 Return		40
61.	5	Fields from Colandrea	Pass	2-10	28
62.		Washington from Colandrea	Pass	1-10	25
63.		P. Jones	KO Return		21
64.		Washington from Brosterhous	Pass	2-9	21
65.		M. Washington	KO Return		21



Gr -

THE LAST TIME IT HAPPENED ...

TEAM

Scored S Points Noz. 22, 2020 nr. back p(b) Noz. 2021 by No. 5 (Annu Damo (b)) Scored S Points, AcC Came Noz. 22, 2020 nr. back p(b) Oct. 22, 2021 by No. 15 (Annu Damo (b)) Scored S Points, Cuartor Sprt. 1, 2023 nr. Louiselle (S2/2nd) Noz. 20, 2021 by No. 15 (End) Scored J Points, Sunt Sprt. 1, 2023 nr. Louiselle (S2/2nd) Oct. 7, 2023 by No. 15 (End) Scored J Points, Half Oct. 7, 2023 nr. No. 17 Min (Has) Sprt. 1, 2013 by Louiselle (S2-3) Scored J Points, Half Oct. 7, 2023 nr. No. 17 Min (Has) Sprt. 1, 2013 by Louiselle (S2-3) Scored J Points, Half Nor. 19, 2022 nr. No. 17 Min (Harch Camine) (T-7) Sprt. 1, 2023 by Louiselle (S2-3) Sprt. 10, 1022 by No. 12 Min (Has) Sprt. 2, 2023 hr. No. 2014 Dr. No. 12 No. 12 No. 2014 Dr. No. 12 No. 2014 Dr. 100, 1022 by No. 4 Camoo (H-1-10) Scored So Points or more, Loss Nor. 13, 2021 to Box (D) Det. 2, 2018 by Louiselle (D) Scored So Points or More, Loss Nor. 23, 2020 to Box (T) Nor. 20, 2021 by No. 6 Hore Done (T) Touchdowns Nor. 20, 2022 by No. 6 Hore Done (T) Nor. 20, 2022 by No. 6 Hore Done (T) Touchdowns Nor. 5, 2023 of Nor. 6 Hore Done (T) Nor. 20, 2021 by Nor. 6 Hore Done (N) Touchdowns Nor. 6, 2022 and Nor. 4 More Box (A)		GEORGIA TECH	OPPONENT
Scord 3 Points, AGC Game Nov. 28, 2020 m. Dive (R0) Dt. 2, 2021 by Pet (BC) Scord 3 Points, Nart Sept 1, 2023 w. No. 27/07 to Mike Sept 1, 2023 w. No. 27/07 to Mike Sept 1, 2021 w. No. 27/07 to Mike Scord 4 Points, Mart Dr. 1, 2020 w. No. 27/07 to Mike Sept 1, 2021 w. No. 27/07 to Mike Sept 1, 2021 w. No. 27/07 to Mike Scord 0 Points, Mart Dr. 1, 2020 w. No. 17/11 Winth Cauling (7.2) Sept 1, 2021 w. No. 27/11 W. Score (1.2) Overcams 0 Points Martin of Victory Sept 1, 2022 w. No. 17/11 Winth Cauling (7.2) Sept 1, 2022 W. No. 17/11 Winth Cauling (7.2) Ob-34 Margin of Victory Sept 2, 2020 w. Dia 1/11 Winth Cauling (7.2) Dez 2, 2021 hg Mix (7.1) Ob-34 Margin of Victory Sept 3, 2020 w. Dia 1/11 Winth Cauling (7.2) Dez 2, 2021 hg Mix (7.1) Ob-34 Margin of Victory Sept 1, 2022 w. No. 17/11 Winth Cauling (7.2) Dez 2, 2021 hg Mix (7.1) Tackdown Mixe 1, 2016 # Mixeth Cauling (7.2) Dez 2, 2021 hg Mixeth Cauling (7.2) Dez 2, 2021 hg Mixeth Cauling (7.2) Tackdown Mixet 1, 2016 # Mixeth Cauling (7.2) Dez 2, 2021 hg Mixeth Cauling (7.2) Dez 2, 2021 hg Mixeth Cauling (7.2) Tackdown Mixet 1, 2016 # Mixeth Cauling (7.2) Dez 2, 2021 hg Mixeth Cauling (7.2) Dez 2, 2021 hg Mixeth Cauling (7.2) <th>Scored 50 Points</th> <th></th> <th></th>	Scored 50 Points		
Scored 3 Points, Natl Out, 5, 2018 at Laurelle (SP/ref) Nov. 20, 2021 by the Schware (GP/ref) Scored 4 Points, Guarter Sept. 1, 2023 vs. 10.001149 (SP/ref) Sept. 1, 2018 by Horn State Scored 4 Points, Mall Cd. 7, 2020 vs. 10.17 Mark State Sept. 1, 2018 by Horn State Deverame 10 Point Infilme Deficit, Win Nov. 13, 2022 vs. No. 1311 Natri Caving (17-7) Sept. 1, 2023 by Laurelle (28-13) Deverame 10 Point Infilme Deficit, Win Nov. 13, 2022 vs. No. 1311 Natri Caving (17-7) Sept. 1, 2023 by Laurelle (28-13) De-Point Margin of Victory Spt. 2, 2023 vs. Soult Caving (17-7) Sept. 1, 2023 by Laurelle (28-13) De-Point Margin of Victory Spt. 2, 2023 vs. Soult Caving (17-7) Spt. 1, 2023 by No. 1371 Nov. 1400 Scored 5 Points, and Points, Win Nov. 13, 2021 vs. Eacher Caling, 601 Ont. 2, 2002 by No. 1371 Nov. 1400 Scored 5 Points, Margin of Victory Spt. 2, 2022 vs. No. 1717 Nov. 1400 Nov. 2, 2021 by No. 1718 Nov. 1400 Scored 5 Points, Margin of Victory Spt. 2, 2022 vs. 2022 vs. No. 1717 Nov. 1400 Nov. 2, 2021 by No. 1718 Nov. 1400 Scored 5 Points, Margin of Victory Spt. 2, 2022 vs. No. 1717 Nov. 1400 Nov. 2, 2022 by No. 1719 Nov. 1400 Scored 5 Points, Margin of Victory Spt. 2, 2022 vs. No. 1717 Nov. 1400 Nov. 2, 2022	Scored 50 Points, ACC Game		
Sored & Points, Guarter Spil 1, 2023 PL Loublei (22/2n) Oct. 1 Oct. 2023 PL Spil 1, 2023 PL <t< th=""><th>Scored 35 Points, Half</th><th></th><th></th></t<>	Scored 35 Points, Half		
Scored 0 Points, Half Oct. 7, 2022 vs. No. 171 Moni (Fig.) Sect. 1, 2018 by Xoom Big (2nd) Vercame 10 -Point Rafitine Deficit, Win No. 19, 2022 vs. No. 1711 Noch Caoline (17.7) Sect. 1, 2023 by LossNip (2nd -3). Deriont Rargin of Victory Spt. 2, 2018 vs. Skown (4nd -1) Sect. 1, 2022 by No. 2017 De Mos (92.0) B-39 -Point Margin of Victory Spt. 2, 2018 vs. Skown (4nd -1) Sect. 1, 2022 by No. 2017 De Mos (92.0) B-39 -Point Margin of Victory Spt. 2, 2018 vs. Skown (4nd -1) Sect. 1, 2022 by No. 2017 De Mos (92.0) B-39 -Point Margin of Victory Spt. 1, 2021 vs. Skown (4nd -1) De Mos (92.0) Scored 30 Points or more, Less Nov. 1, 2021 vs. Nov. 2017 Do Mos (8.202 vs. Nov. 2017 Do Mos (8.201 vs. 201	Scored 28 Points, Quarter		
Descreame 10-Point Deficit, Win No. 19, 2022 w. No. 13/11 Noth Cardina (17.7) Sept. 1, 2023 by LogaND (28.4) 16-Point Margin of Victory Sept. 3, 2027 w. No. 13/11 Noth Cardina (17.7) Sept. 10, 2022 by No. 2017 De Mois R42.0) 16-Point Margin of Victory Sept. 3, 2023 w. South Cardina Statk (45.1) Sept. 10, 2022 by No. 2022 by	Scored O Points	Sept. 10, 2022 vs. No. 20/17 Ole Miss	Sept. 1, 2018 by Alcorn State
Derection Description Description <thdescription< th=""> <thdescription< th=""> <</thdescription<></thdescription<>	Scored 0 Points, Half	Oct. 7, 2023 vs. No. 17 Miami (Fla.)	Sept. 1, 2018 by Alcorn State (2nd)
Openit Margin of Victory Spat: 20, 2018 vs. Dowling Green 63 17, Spat: 10, 2022 by No. 40 clement 41-10, Scored 3D Points or more, Loss Nor. 13, 2021 tw. Rev Dowling 100, Oct. 5, 2018 by Loadwide (31). Scored 10 Points Min Nor. 11, 2006 at North Conteng 400, Oct. 5, 2018 by Loadwide (31). Scored Sover than 10 Points, Win Nor. 12, 2021 tw. No. 40 clement (11). Nor. 20, 2017 by Nos. 40 clement (11). Touchdowns Nor. 28, 2000 to Load (7) Nor. 20, 2017 by Nos. 40 cleme 20 min (7). Touchdowns Nor. 5, 2022 at Wrignis (10). Oct. 21, 2022 by North Other Dame (7). Touchdowns Oct. 20, 2022 by Wrignis (14). Oct. 21, 2022 by North Other Dame (7). Touchdowns Oct. 20, 2022 by Wrignis (14). Oct. 21, 2022 by North Other Dame (North Other Dame (North Dame (North Other Dame (North Dame (Overcame 10-Point Deficit, Win	Nov. 19, 2022 vs. No. 13/11 North Carolina (17-7)	Sept. 1, 2023 by Louisville (28-13)
90-99-Point Margin of Vicinery Spit. 9, 2022 w. No. 2007. Spit. 9, 2022 w. No. 4 Common 441-10, Scored J Points or more, Loss Nov. 11, 2006 et North Cardinal (7-0) Date, 2, 2008 by Loadville (3) Scored J Points or more, Loss Nov. 11, 2002 et No. 2004 (7) Nov. 20, 2021 by No. 5 Note Dane (7) Touchdowns Sept. 10, 2022 vs. No. 2017 Of Mars Sept. 1, 2018 by Monros State F Bunking Touchdowns Det. 2, 2023 by No. 17 North Cardinal (7-0) Det. 20, 2021 by No. 1771 90 de Mars (9) F Bunking Touchdowns Det. 2, 2023 by No. 1771 90 de Mars (9) Det. 2, 2023 by No. 1771 90 de Mars (9) Herception Return for TD Det. 2, 2012 by No. 1771 90 de Mars (9) Det. 2, 2023 by No. 1771 90 de Mars (9) Stocked Furth Return for TD More, 2, 221 by No. 1771 90 de Mars (9) More, 5, 2022 by No. 1771 90 de Mars (9) Stocked Furth Return for TD Sept. 10, 2009 by. Clemens (11, Laylow Ring (40) vds) More, 5, 2022 by No. 1771 90 de Mars (9) Stocked Furth Return for TD Sept. 11, 22003 by Robin Collage, Anal. Jeans (8) sept. 10, 2003 by Lement (8) sept. 10, 2004 by Lement (9) Stocked Furth Return for TD Sept. 1, 2023 by Lement (8) sept. 10, 2004 by Lement (9) Stocked	Overcame 10-Point Halftime Deficit, Win	Nov. 19, 2022 vs. No. 13/11 North Carolina (17-7)	Sept. 1, 2023 by Louisville (28-13)
Score 30 Points or more, Loss Nov. 13, 2021 vs. Baston College (0), Oct. 5, 2018 by Uwder Forst (1-4), 7 Touchdowns Nov. 29, 2021 vs. Date (7), Date, 2, 2005 by Weder Forst (1-4), 7 Touchdowns Stept (1, 1), 2023 at Novin Canaling (-4), Date, 2, 2005 by Weder Forst (1-4), 15 Functionary Date, 2, 2007 by Weder Forst (1-4), Nov. 20, 2021 by Net Novin (1, 2023 s. Novin (1, 2023 s. Novin (1, 2014 s. Novin (1, 201	40-Point Margin of Victory	Sept. 29, 2018 vs. Bowling Green (63-17)	Sept. 10, 2022 by No. 20/17 Ole Miss (42-0)
Scored Fourt than 10 Points, Win No. 11.2026 at North Carcina (7-0) Date. 2.2006 by Weak Fourts (7) Touchdowns Nov. 20.2021 by No. E Note Some State Sept. 1.2028 by Nov. 77.10 Oe Miss (5) Stashing Touchdowns Oct. 28, 2022 as, No. 2017 (9 Miss (5) Sept. 1.2018 by Nov. State Stashing Touchdowns Oct. 28, 2023 as, No. 17 Narth Carcina (4) Oct. 28, 2023 as, No. 17 Narth Carcina (4) Stashing Touchdowns Oct. 28, 2023 as, No. 17 Narth Carcina (4) Oct. 28, 2021 by North (7) Standard Fort D Oct. 28, 2023 as, No. 17 Narth Carcina (4) Oct. 28, 2021 by North (7) Standard Fort D Oct. 2021 at Minn (7) Nov. 6, 2022 by North (7) Stacked Purit Return for TD Sept. 10, 2009 sv. Clemeson Sept. 4, 2022 by 100 Bincked Purit Return for TD Sept. 10, 2009 sv. Clemeson Sept. 4, 2022 by 100 Bincked Purit Return for TD Nov. 6, 2014 at Micro Sing (7) sept. 10 Sept. 4, 2014 by 10, Sing (7) sept. 10 Pand Return for TD Nov. 6, 2014 at Micro Sing (7) sept. 10 Sept. 4, 2012 by 100 Bincked Purit Return for TD Nov. 6, 2014 at Micro Sing (7) sept. 10 Sept. 4, 2014 by 10, Sing (7) sept. 10 Pand Return for TD Nov. 6, 2014 at Micro Sing (7) sept. 10 Sept. 1, 2019 by 10 <th>30-39-Point Margin of Victory</th> <th>Sept. 9, 2023 vs. South Carolina State (48-13)</th> <th>Sept. 5, 2022 by No. 4 Clemson (41-10)</th>	30-39-Point Margin of Victory	Sept. 9, 2023 vs. South Carolina State (48-13)	Sept. 5, 2022 by No. 4 Clemson (41-10)
Touchdowns Nov. 28, 2020 yr. Dule (7) Nov. 20, 2021 yr. Nov. Nov. Part Commercity 15 Bushing Touchdowns Sept. 10, 2022 w. Nov. 20, 2021 yr. Nov. 71, 2018 hy. Acom. Safe 15 Bushing Touchdowns Ovt. 7, 2023 ar. Mov. 20, 2021 yr. Nov. 71, 2018 hy. Acom. Safe 16 Bushing Touchdowns Ovt. 7, 2023 ar. Mov. 71, 2018 hy. Acom. Safe 17 Bushing Touchdowns Ovt. 70, 2022 ar. Moving: (abilities Rosks, 627 yords) Harman Amstering pask General Amstering pask Sender To TD Sept. 10, 2020 hy. Nov. 20, 2021 hy. Nov. 20, 2021 hy. Nov. 20, 2021 hy. Nov. 20, 2021 hy. Nov. 10, 2020 hy. Nov. 20, 2021 hy. Nov. 10, 2021 hy. 2021 h	Scored 30 Points or more, Loss	Nov. 13, 2021 vs. Boston College (30)	Oct. 5, 2018 by Louisville (31)
Touchdowns Sept. 1. 2022 w. No. 2017 (bit Miss Sept. 1. 5, 2023 w. No. 2017 (bit Miss) Sept. 1. 5, 2023 w. No. 17 Merit Carding, 49 bit Passing Touchdowns Oct. 28, 2022 w. No. 17 Merit Carding, 49 Oct. 28, 2022 b. Wrights (a Julias Broks, GY yards) Oct. 28, 2022 b. Wrights (a Julias Broks, GY yards) Oct. 28, 2022 b. Wrights (a Julias Broks, GY yards) Oct. 28, 2022 b. Wrights (a Julias Broks, GY yards) Oct. 28, 2022 b. Wrights (a Julias Broks, GY yards) Oct. 28, 2022 b. Wrights (a Julias Broks, GY yards) Oct. 28, 2022 b. Wrights (a Julias Broks, GY yards) Oct. 28, 2022 b. Wrights (a Julias Broks, GY yards) Oct. 28, 2022 b. Wrights (a Julias Broks, GY yards) Oct. 28, 2022 b. Wrights (a Julias Broks, GY yards) Oct. 28, 2022 b. Wrights (a Julias Broks, GY yards) Oct. 28, 2022 b. Wrights (a Julias Broks, GY yards) Oct. 28, 2022 b. Wrights (a Julias Broks, GY yards) Oct. 28, 2022 b. Wrights (a Julias Broks, GY yards) Oct. 28, 2023 b. Wrights (a Julias Broks, GY yards) Oct. 28, 2021 b. Wrights (a Julias Broks, GY yards) Oct. 28, 2021 b. Wrights (a Julias Broks, GY yards) Oct. 28, 2021 b. Wrights (a Julias Broks, GY yards) Oct. 28, 2021 b. Wrights (a Julias Broks, GY yards) Oct. 28, 2021 b. Wrights (a Julias Broks, GY yards) Oct. 28, 2021 b. Wrights (a Julias Broks, GY yards) Oct. 28, 2021 b. Wrights (a Julias Broks, GY yards) Oct. 28, 2021 b. Wrights (a Julias Broks, GY yards) Oct. 28, 2021 b. Wrights (a Julias Broks, GY yards) Oct. 28, 2021 b. Wrights (a Julias Broks, GY yard	Scored fewer than 10 Points, Win	Nov. 11, 2006 at North Carolina (7-0)	Dec. 2, 2006 by Wake Forest (9-6)
5: Bushing Touchdowns Nor. 5: 2023 at Wighling (b) Sept. 16, 2023 by Nor.1719 Ole Miss (c) 1: Passing Touchdowns Oct. 20, 2022 vs. Nrginking Liables Brooks (C7 yards) Oct. 21, 2022 vs. Wighling Liables Brooks (C7 yards) Oct. 21, 2022 vs. Wighling Liables Brooks (C7 yards) Oct. 21, 2022 vs. Wighling Liables Brooks (C7 yards) Oct. 21, 2022 vs. Wighling Liables Brooks (C7 yards) Oct. 21, 2022 vs. Wighling Liables Brooks (C7 yards) Oct. 21, 2022 vs. Wighling Liables Brooks (C7 yards) Oct. 21, 2022 vs. Wighling Liables Brooks (C7 yards) Oct. 21, 2022 vs. Wighling Liables Brooks (C7 yards) Oct. 21, 2022 vs. Wighling Liables Brooks (C7 yards) Oct. 21, 2022 vs. Wighling Liables Brooks (C7 yards) Oct. 21, 2022 vs. Wighling Liables Brooks (C7 yards) Oct. 21, 2022 vs. Wighling Liables Brooks (C7 yards) Oct. 21, 2022 vs. Wighling Liables Brooks (C7 yards) Oct. 21, 2022 vs. Wighling Liables Brooks (C7 yards) Oct. 21, 2022 vs. Vighling Liables Brooks (C7 yards) Oct. 21, 2022 vs. Vighling Liables Brooks (C7 yards) Oct. 21, 2022 vs. Vighling Liables Brooks (C7 yards) Oct. 21, 2022 vs. Vighling Liables Brooks (C7 yards) Oct. 22, 2022 vs. Vighling Liables Brooks (C7 yards) Oct. 21, 2022 vs. Vighling Liables Brooks (C7 yards) Oct. 22, 2022 vs. Vighling Liables Brooks (C7 yards) Oct. 22, 2022 vs. Vighling Liables Brooks (C7 yards) Oct. 22, 2022 vs. Vighling Liables Brooks (C7 yards) Oct. 22, 2022 vs. Vighling Liables Brooks (C7 yards) Oct. 22, 2022 vs. Vighling Liables Brooks (C7 yards) Oc	7 Touchdowns	Nov. 28, 2020 vs. Duke (7)	Nov. 20, 2021 by No. 6 Notre Dame (7)
Exercise Touchdowns Oct. 22, 2022 vs. No. 17 Netri Cardina (4) Oct. 23, 2022 vs. No. 17 Netri Cardina (4) Interception Return for TD Oct. 29, 2022 vs. No. 17 Netri Cardina (4) Oct. 23, 2022 by Netri Oct. Oblige, Amal Jackson (6) yords) Pamble Return for TD Sept. 10, 2009 vs. Clemasor, Jacrael Tarranti (85 yards) Heynes King pass) Pamble Return for TD Sept. 10, 2009 vs. Clemasor, Jacrael Tarranti (85 yards) Sept. 24, 2022 by Vierpiain Tech, Tucker Holloway (80 yards) Sincked Punt Return for TD Sept. 27, 1997 vs. Clemasor Sept. 26, 42, 2022 by Vierpiain Tech, Tucker Holloway (80 yards) Sincked Punt Return for TD Nov. 13, 2021 vs. Bostim Collegit. Sept. 26, 2018 by UGF. Tomorie Home (89 yards) Nov. 13, 2021 vs. Nothern Illinois (3) Oct. 13, 2019 by Wanit (30) Sept. 42, 2022 by Vierpiain Tech (4) Nov. 8, 2014 at NC State (MT return, further tech, 130) Nov. 5, 2022 by Vierpiain Tech (4) Oct. 130, 2019 by Wanit (30) Field Gala Made Oct. 1, 2022 th No. 24 Pitt (4) Oct. 13, 2019 by Wanit (30) Sept. 23, 2021 by Wanit (30) Side AT Oct. 21, 2022 by Konstro Collegit Sept. 23, 2021 by Wanit (30) Sept. 13, 2017 by Wanit (30) Novel & 2014 at NC State (MT return, further tech mit (30) Oct. 13, 2019 by Wanit (30) Sept. 16, 2003 by Wanit (30) <	0 Touchdowns	Sept. 10, 2022 vs. No. 20/17 Ole Miss	Sept. 1, 2018 by Alcorn State
Interception Return for TD Oct. 20, 202 vs. Virpling. LaMies Brooks (37 yards) Oct. 20, 203 bs (baston College, Amail Jackson (30 yards) Fundbe Return for TD Nov. 6, 2021 at Material fails. Julyon King (40 yds) Nov. 5, 2022 by Virglinia Each Kines (70 yards) Socked Punt Return for TD Sept. 10, 2009 vs. Clemaon, Jerrard Jarrari (89 yards) Nov. 5, 2022 by Virglinia Each, Tucker Hollowye (80 yards) Socked Punt Return for TD Sept. 27, 1997 vs. Clemaon Sept. 24, 2022 by UCF Biock Aprint Return for TD Nov. 5, 2022 by Virglinia Each, Tucker Hollowye (80 yards) Jahrmy Clabs (89 yard return) Sept. 8, 2018 by USF. Terrence Home (89 yards) Jahrmy Clabs (89 yard return) Sept. 8, 2018 by USF. Terrence Home (89 yards) Jahrmy Clabs (80 yard return) Sept. 8, 2018 by USF. Terrence Home (89 yards) Jahrmy Clabs (80 yard return) Sept. 8, 2017 by Minel Seh. (40 yards) Synard Field Goals Made Oct. 1, 2022 at Naohtern Illinois (3) Oct. 19, 2019 by Minel Seh. (40 yards) Synard Field Goals Made Dec. 31, 2016 vs. Konthern (Hinois (3) Nov. 1, 3021 ys. Konthern (Hinois (3) Wiesed more than 1 PAT Oct. 28, 2023 by Nake Forast Nov. 6, 2021 at Markan/return Wiesed more than 1 PAT Oct. 28, 2023 by Konthern (Hinois (5) Nov. 7, 2021 at Markan/return	5+ Rushing Touchdowns		
difference Americong pass) diffyres King pass) numble Return for TD Nov. 6, 2021 at Mainn [fab.1] submit (pd 0) vgis) Nov. 7, 2021 by Nov. Silocked Fuul Return for TD Sept. 27, 1997 vs. Clematon Sept. 24, 2022 by UCP Silocked Fuul Return for TD Sept. 27, 1997 vs. Clematon Sept. 24, 2022 by UCP Silocked Fuul Return for TD Nov. 13, 2021 vs. Baston Sept. 24, 2022 by UCP Silocked Fuul Return for TD Nov. 13, 2021 vs. Baston Sept. 24, 2013 by UCP. Terrence Home (B) yands) Silocked Fuul Return for TD Nov. 13, 2021 vs. Baston Sept. 8, 2018 by UCP. Terrence Home (B) yands) Return for TD Nov. 13, 2021 vs. Baston Sept. 42, 2018 by UCP. Terrence Home (B) yands) Silocked Fuul Return for TD Nov. 14, 2022 at Nov. 24 Pitt (4) Oct. 30, 2021 by Winni [3, 1001 by URF] Field Goals Missed Sept. 42, 2021 vs. Northerm Illinois (3) Oct. 30, 2021 by Monin [3] Siged PAT Nov. 3, 2012 at Mergiana (2) Nov. 5, 1027 by Phone Carnea (2) Nissed PAT Nov. 3, 2012 at Mergiana (2) Nov. 5, 1027 by Nore Carnea (2) Nissed PAT Nov. 3, 2012 at Mergiana (2) Nov. 5, 1027 by Nore Carnea (2) Nissed PAT Nov. 5, 2022 at Nov. 7101 (1)	4+ Passing Touchdowns		
Financial Returns for TD Nov. 6, 2021 at Maim (Fig.), Jupont King (40 yet) Nov. 5, 2022 by Vignia Teach, Tacker Holloway (90 yands) Biock af hum Return for TD Sept. 127, 1099 vs. Clemison, Jarraid Tarrant (85 yands) Sept. 24, 2022 by UGF Biock Apenal Extended; Rev. Day Jones Glooff Return for TD Nov. 13, 2021 vs. Boston College; Sept. 8, 2018 by USF; Terrence Home (89 yands) Jahruy Elibs (86 yand return) Sept. 8, 2018 by USF; Terrence Home (89 yands) Jahruy Elibs (86 yand return) Nov. 5, 2022 by Vignia Tech (MT colum) Field Gash Made Oct. 1, 2022 at No. 24 PHL (4) Oct. 30, 2011 by Main (2) Goad Made Dec. 31, 2011 vs. Ush (5) Nov. 17, 2007 by Month Carolina (5) Grad Part Internation Oct. 21, 2023 by Boston College Sept. 23, 2012 by Vignia Hex (4) Weised Part Oct. 22, 2022 by Nove Part (4) Nov. 5, 2021 by Nove Part (4) Weised Part Oct. 24, 2023 by No. 17 Will CM hum (4) Nov. 5, 2021 by Nove Part (4) Weised Part Oct. 24, 2023 by No. 17 Mill CM hum (4) Nov. 5, 2021 by Nove Part (4) Weised Part Oct. 7, 2023 by No. 17 Mill CM hum (4) Nov. 11,	Interception Return for TD		
Purt Return for TD Sept. 12. 020 vs. Clemson. Jenard Tarant (85 yards) Nov. 5, 222 by Virgina Tech. Tuoler Holloway (80 yards) Block dPurt Return for TD Sept. 27. 1937 vs. Clemson Block Agrows Extender, Block Januar & Sept. 24. 2022 by UGF Block Agrows Extender, Block Januar & State (Diry, Jones) Block Agrows Extender, Block Januar & State (Diry, Jones) Block Agrows Harms Clause (Diry, Jones) Row TD New 13, 2021 vs. Boston College; Sept. 8, 2018 by USF, Terrence Home (39 grads) Non-Offensive TDs New 8, 2014 at NS State (MI return, Junite) enturn Nov. 5, 2022 by Virgina Tech. (MI return, Putr return) Field Coash Missed Sept. 4, 2021 vs. Northern Illinois (S) Oct. 19, 2021 thr. North Carolina (S) State Agrows Extender Dec. 31, 2011 vs. Wanth Carolina (S) Nov. 7, 2007 by Mohm Carolina (S) Stade APT Oct. 12, 2023 by Denston College Sept. 23, 2023 by Nate Frast Block Adversion Oct. 7, 2023 vs. No. 17 (MIC (M. Rutherford from H. King) Sept. 12, 2021 by No. 5, 2022 at Nove, 5, 20		01 /	
Sincked Punt Return for TD Sept. 22, 1997 vs. Clemann Sept. 24, 2022 by UCF Glock Alenaw Leiwenson Block Alenaw Leiwenson Sept. 24, 2022 by UCF Stock Alenaw Leiwenson Sept. 24, 2022 by UCF Block Alenaw Kater Res: Ouadric Bullard Kickoff Return for TD Junny Libbs: 68-yard eterminy Sept. 8, 2018 by USF; Iterance Home (87 yards) Nov. 8, 2014 at WSIste (MT return, Lumble return) Nov. 5, 2022 by Wighina Tech (MT return, Funt return) Field Goals Made Oct. 1, 2022 at No. 24 PHT (4) Oct. 30, 2017 by Wighina Tech (MT return, Funt return) Spyard Field Goal Made Dec. 31, 2011 vs. Utah (5) Nov. 5, 2022 at Wighina Tech (MT return) Spyard Field Goal Made Dec. 31, 2011 vs. Utah (5) Nov. 2, 2017 by Hothorgh Alex Kessman (55 yards) Missed more than 1 PAT Nov. 3, 2012 at Marylard (2) Nov. 5, 2022 at Wighina Tech (7, 2023 vs. Nov. 71 Murrii (FL), Sept. 1, 2023 by Louisville (Jack Plummer pass failed) Ware 2-Point Conversion Oct. 7, 2023 vs. No. 17 Murrii (FL), Sept. 1, 2023 by Louisville (Jack Plummer pass failed) Ware 2-Point Conversion Oct. 7, 2023 vs. No. 17 Murrii (FL), Nov. 8, 2024 at Manif FL) Ware 4-Point Scored Nov. 6, 2022 at Wighing Tech (7, 2 failed) Nov. 18, 2021 by Morii Tech (7, 2 failed)	Fumble Return for TD		
Block-Agenavi Extender, Ben: Digy Jones Block. Jamix Ref. Bandric Bullard Global To Dovis 13, 2021 vs. Bostan College; Sept. 8, 2018 by USF; Terrance Home (67 yards) Non-Offensive TDs Nov. 8, 2014 at NC State (NT return, fumble return) Nov. 5, 2022 ty Virginia Tech (47 Pield Goals Missed Oct. 1, 2022 at NK 0, 24 Pitt (4) Oct. 30, 2021 ty Virginia Tech (47 Field Goals Missed Sept. 4, 2021 vs. Northern Illinois (3) Oct. 1, 2022 at Wirginia Tech (40 Sperid Field Goal Made Dec. 31, 2016 vs. Kentucky (Harrison Bulker, 52) Sept. 23, 2017 by Pittshurgh Alex Kessman (55 yards) Systed Field Goal Made Dec. 31, 2016 vs. Kentucky (Harrison Bulker, 52) Sept. 23, 2023 by Wake Forest Wissed PAT Oct. 21, 2023 ty Boston College Sept. 23, 2023 by Wake Forest Wissed PAT Oct. 22, 2023 vs. No. 17 Ulling (H, Butherford from H, King Sept. 1, 2023 by Louisville (Jack Pummer pass failed) Hore 2-Point Conversion Oct. 7, 2023 vs. No. 17 Ulling (H, Butherford from H, King Sept. 12, 2023 by Louisville (Jack Pummer pass failed) Hore 3-Point Conversion Oct. 7, 2023 vs. No. 17 Mismin (Fa.) Sept. 12, 2023 by Louisville (Jack Pummer pass failed) Hore 4-Point Conversion Nov. 6, 2022 at Wirginia Tech (2, 2 failed) Nov. 12, 2027 by No. 177 Ulling (H C C L Back Pass) <th></th> <th></th> <th></th>			
Global Fleturn for TD Nov. 13, 2021 vs. Boston College, Jahruny Globa Se yadr return) Sept. 8. 2018 by USF: Termone Home (98 yards) Non-Offensive TDs Nov. 8, 2014 at NC State (INT return, fumble return) Nov. 5, 2022 vy Virginia Tech (VI return, Funt return) Field Gasis Made Oct. 1, 2022 at No. 24 Ptt 14 () Oct. 30, 2021 by Virginia Tech (VI return, Funt return) Field Gasis Missed Sept. 4, 2021 vs. No Otter millios (3) Oct. 19, 2019 by Miam (3) SP-grad Field Gasi Made Dec. 31, 2011 vs. Utah (5) Nov. 17, 2007 by North Carolina (5) SD-grad Field Gasi Made Dec. 31, 2011 vs. Utah (2) Nov. 17, 2007 by North Carolina (5) SD-grad Field Gasi Made Dec. 31, 2011 vs. Utah (2) Nov. 17, 2007 by North Carolina (5) SD-grad Field Gasi Made Dec. 31, 2011 vs. Utah (2) Nov. 17, 2007 by North Carolina (5) SD-grad Field Gasi Made Dec. 31, 2013 vs. Soston Callege Sept. 12, 2023 by Usake Forest Wilesed PAT Nov. 5, 2022 vs. No. 17 Miami (Fia.) Sept. 12, 2023 by Usake Forest Faild Carolin Made Device Marking Madee Sept. 14, 2023 by Louisville (Jack Plummer pass failed) Haynes King Innee) Nov. 6, 2022 at Maginia Therking (Fia.) Sept. 16, 2023 by Louisville (Jack Plummer pass failed) View 4 -	Blocked Punt Return for TD		
Idamyr Gibis (98-yard return) Sept. 3, 2018 by USF; Terrence Home (67) yards) Field Goals Made Oct. 1, 2022 at No. 24 Pitt (4) Oct. 30, 2021 by Virginia Tech (M. Teturn; Punt return) Field Goals Missed Sept. 4, 2021 vs. Northern Illinois (3) Oct. 19, 2019 by Matmi (3) Field Goals Missed Dec. 31, 2016 vs. Kentholy (Harrison Budler, 52) Sept. 23, 2027 by North Carolina (5) Goals Missed PAT Oct. 21, 2023 vs. No. 17 Winch Nov. 5, 1977 by Notre Dame (2) Wissed PAT Oct. 21, 2023 vs. No. 17 Winch Nov. 5, 1977 by Notre Dame (2) Wissed PAT Oct. 21, 2023 vs. No. 17 Winch Nov. 5, 1977 by Notre Dame (2) Wade 2-Point Conversion Oct. 22, 2023 vs. No. 17 Winch Nov. 5, 1977 by Notre Dame (2) Wade 2-Point Conversion Oct. 22, 2023 vs. No. 17 Winch Nov. 5, 1977 by Notre Dame (2) Wore 2-Point Conversion Nor. 6, 2021 at Mismi (Fa) Nov. 11, 2017 by No.17 Virginia Tech (2, 2 tailed) Wore 2-Point Conversion Nor. 6, 2021 at Mismi (Fa) Nor. 16, 2023 by No.177 North Sect. Defensive Extra Point Scored Nor. 6, 2021 at Mismi (Fa) Nor. 12, 2017 by No.17 Virginia Tech (2, 2 tailed) Nor. 22, 2023 at No. 1719 Defension Nor. 12, 2017 by No.17 Virginia Tech (2, 2 tailed)			,
Phon-Offensive TDs Nov. 8, 2014 at NC State (NT return, fumble return) Nov. 5, 2022 by Virginia Tech (4) I Field Gals Made Oct. 1, 2022 at No. 24 Pitt (4) Oct. 30, 2021 by Virginia Tech (4) S Field Gals Missed Sept. 4, 2021 vs. Northern illinois (3) Oct. 13, 2019 by Miami (3) S Field Gals Attempted Dec. 31, 2011 vs. Utah (5) Nov. 17, 2007 by Morth Carolina (5) Solg and Field Gals Made Dec. 31, 2011 vs. Utah (5) Nov. 5, 1977 by Nother Carolina (5) Synapp Carolina Conversion Oct. 21, 2023 vs. No. 17 UNC (M. Rutherford from H. King) Sept. 23, 2012 by No. 20 UNC (C. Baker pass from S. Howell) Avide 2-Point Conversion Oct. 7, 2023 vs. No. 17 UNC (M. Rutherford from H. King) Sept. 1, 2023 by Louivalle (Jack Plummer pass failed) Prote-Step Extra Point Conversion Oct. 7, 2023 vs. No. 17 UNC (M. Rutherford from H. King) Sept. 1, 2023 by Louivalle (Jack Plummer pass failed) Prote-Step Extra Point Scored Nov. 6, 2021 at Mianit (Fa) Nov. 11, 2017 by No. 17 Virginia Tech (2, 2 failed) Nov. 6, 2021 at Mianit (Fa) Sept. 16, 2023 by Louivalle Sept. 16, 2023 by Louivalle Stecored Safety Sept. 16, 2022 at Virginia Tech ('Outon Douse) Sept. 16, 2023 by Louivalle Stecored Safety Sept. 16, 2022 at Virginia Tech ('Outon Douse)	KICKOTT KETURN FOR TD		
1 Field Goals Made Oct. 1, 2022 at No. 24 Pitt (4) Oct. 30, 2021 by Virginia Tech (4) 9 Field Goals Missed Sept. 4, 2021 vs. Northern Illinois (3) Oct. 19, 2019 by Mitami (3) 5D-yard Field Goal Made Dec. 31, 2016 vs. Kentucky (Harrison Butker, 52) Sept. 23, 2017 by Notre Corlina (5) Wissed PAT Oct. 21, 2023 by Boston College Sept. 23, 2023 by Wake Forest Wissed PAT Oct. 21, 2023 by Boston College Sept. 23, 2023 by Wake Forest Wissed PAT Oct. 21, 2023 vs. No. 17 Mitmir (Fia.) Sept. 1, 2023 by Uake Forest Wissed PAT Oct. 28, 2023 vs. No. 17 Mitmir (Fia.) Sept. 1, 2023 by Uake Forest Wissed PAT Oct. 7, 2023 vs. No. 17 Mitmir (Fia.) Sept. 1, 2023 by Louisville (Jack Plummer pass falled) Wate 2-Point Conversion Oct. 7, 2023 vs. No. 17 Mitmir (Fia.) Nov. 11, 2017 by No. 17 Virginia Tech (2, 2 falled) Nov. 41, 2017 by No. 17 Virginia Tech (2, 2 falled) Nov. 11, 2017 by No. 17 Virginia Tech (2, 2 falled) Jacked Field Goal Sept. 16, 2023 at No. 1719 O e Mits Sept. 16, 2023 by No. 1719 O le Mits Secorded Safety Sept. 16, 2023 at No. 1719 O e Mits Sept. 16, 2022 by Divke GT fumbled a punt return into the endzone Slocked PAT Nov. 5, 2022 zt Virginia Tech (2) Sept. 16, 2022 by Divke GT fumbled Al	O Non Offensive TD-		
3 Field Goals Missed Sept. 4, 2021 vs. Nuthern Illinois (3) Oct. 19, 2019 by Mami (3) 5 Field Goals Attempted Dec. 31, 2011 vs. Lith (5) Nov. 17, 2007 by North Carolina (5) Obyard Field Goal Made Dec. 31, 2016 vs. Kentucky (Harison Bulker, 52) Sept. 23, 2017 by Pitsburgh Alex Kessman (55 yards) Wissed PAT Oct. 21, 2023 by Boaton College Sept. 23, 2023 by Wake Forest Wissed PAT Nov. 5, 2012 at Maryland (2) Nov. 5, 177 by Notro Boare (2) Wade 2-Point Conversion Oct. 7, 2023 vs. No. 17 UNC (M. Rutherford from H. King) Sept. 25, 2021 by No. 20 UNC (C. Baker pass from S. Howell) Failed 2-Point Conversion Oct. 7, 2023 vs. No. 17 Micri (Fia.) Sept. 12, 2023 by Louisville (Jack Plummer pass failed) (Haynes King kneel) Nov. 11, 2017 by No. 17 Virginia Tech (2, 2 failed) Nov. 11, 2017 by No. 17 Virginia Tech (2, 2 failed) Wov 4-Point Conversions Att. Nov. 5, 2022 at Virginia Tech (2, 2 failed) Nov. 11, 2017 by No. 17 Virginia Tech (2, 2 failed) Wove 4-Point Scored Juneyeh Thomas 100-yard INT return (fyler Van Dyke pass) Nov. 28, 2020 by Duke Biocked Field Goal Sept. 16, 2023 at No. 17/19 Ole Miss Sept. 16, 2023 by No. 17/19 Ole Miss Stocked Part Nov. 5, 2022 at Virginia Tech (D Quon Douse) Oct. 23, 2021 at Virginia (N. Taylor) Biocked Pa			
5 Field Goals Attempted Dec. 31, 2011 vs. Utah (5) Nov. 17, 2007 by North Carolina (5) 50-yard Field Goal Made Dec. 31, 2016 vs. Kertucky (Harrison Bulker, 52) Sept. 23, 2017 by Pittsburgh Alex Kessman (55 yards) Wissed MT Oct. 21, 2023 by Baston College Sept. 23, 2021 by Water Correst Wissed more than 1 PAT Nov. 3, 2012 at Manyland (2) Nov. 5, 1977 by Notre Dame (2) Wade 2-Point Conversion Oct. 28, 2023 vs. No. 17 HMC (M. Rutherford from H. King) Sept. 25, 2021 by No. 20 UNC (C. Baker pass from S. Howell) Wove 2-Point Conversions Att. Nov. 6, 2021 at Maim (Fla.) Sept. 11, 2023 by Lossin (Uack Planmer pass failed) Wove 2-Point Conversions Att. Nov. 6, 2021 at Maim (Fla.) Nov. 11, 2017 by No. 17 Virginia Tech (2, 2 failed) Nove 4.2 Foint Conversions Att. Nov. 6, 2021 at Maim (Fla.) Nov. 11, 2017 by No. 17 Virginia Tech (2, 2 failed) Nove 4.2 Foint Conversions Att. Nov. 6, 2021 at Maim (Fla.) Nove. 71, 2023 by No. 1719 OP Miss Sept. 16, 2023 at No. 17 Morth Carolina Sopt. 42, 2023 by No. 1719 OP Miss Sept. 16, 2023 by No. 1719 OP Miss Sect 6 Field Goal Sept. 16, 2023 at No. 177 North Carolina Sept. 16, 2023 by No. 1779 OP Miss Slocked PAT Nov. 5, 2022 at Virginia Tech (D) Douse) Oct. 23, 2021 at Virginia Miss Slocked PAT Nov. 20,			
50-yard Field Goal Made Dec. 31, 2016 vs. Kentucky (Harrison Butker, 52) Sept. 23, 2017 by Pittsburgh Alex Kassman (55 yards) Wissed PAT Oct. 21, 2023 by Bostion College Sept. 23, 2023 by Wake Forest Wissed more than 1 PAT Nov. 3, 2012 at MaryIndl (2) Nov. 5, 1977 by Notto Dame (2) Wade 2-Point Conversion Oct. 7, 2023 vs. No. 17 UNC (M. Rutherford from H. King) Sept. 25, 2021 by No. 20 UNC (C. Baker pass from S. Howell) Failed 2-Point Conversion Oct. 7, 2023 vs. No. 17 UNC (M. Rutherford from H. King) Sept. 1, 2023 by Louisville (Ack Plummer pass failed) Wore 2-Point Conversions Att. Nov. 5, 2022 at Winginia Tech (2, 2 failed) Nov. 11, 2017 by No. 17 Virginia Tech (2, 2 failed) Nove 6, 2021 at Miami (Fla.) Nore Ecorded Nov. 6, 2021 at Miami (Fla.) Nore 28, 2020 by Duke Georded Safety Sept. 16, 2023 at No. 17/19 Ole Miss Sept. 16, 2023 by No. 17/19 Ole Miss Sept. 16, 2023 by No. 17/19 Ole Miss Slocked Field Goal Sept. 24, 2022 by Unice Adam Harris biocked Adam Bir's attempt Zawian Harris biocked Adam Bir's attempt Slocked Funt Oct. 28, 2023 vs. No. 17 North Carolina Sept. 24, 2022 by Uof Jamis Mare blocked punt of David Shanahan Slocked Field Goal Sept. 42, 2022 by Florida State (24) Sept. 42, 2022 by Florida State (24)			
Wissed PAT Oct. 21, 2023 IV Boston College Sept. 23, 2023 by Wake Forest Wissed more than 1 PAT Nov. 3, 2012 at Maryland (2) Nov. 5, 1977 by Note Dame (2) Wade 2-Point Conversion Oct. 7, 2023 vs. No. 17 Miami (Fla.) Sept. 25, 2021 by No. 20 UNC (C. Baker pass from S. Howell) Failed 2-Point Conversion Oct. 7, 2023 vs. No. 17 Miami (Fla.) Sept. 1, 2023 by Louisville (Jack Plummer pass failed) We+ 2-Point Conversions Att. Nov. 6, 2022 at Winginia Tech (2, 2 failed) Nov. 11, 2017 by No. 17 Virginia Tech (2, 2 failed) Nov. 6, 2022 at Winginia Tech (2, 2 failed) Nov. 11, 2017 by No. 17 Virginia Tech (2, 2 failed) Nor ecorded Jamayeth Thomas 100-2014 MIT return (Tyler Van Dyke pass) Nove 28, 2020 by Duke GT fumbled a punt return into the endzone Blocked Field Goal Sept. 16, 2023 tw No. 17/19 0 le Miss Sept. 16, 2023 tw No. 17/19 0 le Miss Stocked Field Goal Zeek Biggers blocked Caden Davis' attempt Zavian Harris blocked Adata Bir's attempt Blocked PAT Nov. 5, 2022 at Virginia Tech (0/Quon Douse) Oct. 29, 2022 by Louid Stanahan Blocked PAT Nov. 26, 2023 vs. No. 17 North Carolina Sept. 24, 2022 by UCF Addul Janneh blocked punt of Tom Maginness Jaris' Ware Blocked punt of David Shanahan DioC			
Wissed more than 1 PAT Nov. 3, 2012 at Maryland (2) Nov. 5, 1977 by Notre Dame (2) Made 2-Point Conversion Oct. 28, 2023 vs. No. 17 UNC (M. Rutherford from H. King) Sept. 25, 2021 by No.20 UNC (C. Baker pass from S. Howell) Railed 2-Point Conversion Oct. 7, 2023 vs. No. 17 UNC (M. Rutherford from H. King) Sept. 1, 2023 by Louisville (Jack Plummer pass failed) Move 4-Point Conversions Att. Nov. 5, 2022 at Virginia Tech (2, 2 failed) Nov. 11, 2017 by No. 17 Virginia Tech (2, 2 failed) Nove 4-Point Conversion Nov. 6, 2021 at Miami (Fla.) None recorded Juanyeh Thomas 100-yard INT return (Yler Van Dyke pass) Now 28, 2020 by Duke One recorded Stecorded Safety Sept. 16, 2023 at No. 17/19 O le Miss Sept. 16, 2023 at No. 17/19 O le Miss Sept. 16, 2023 at No. 17/19 O le Miss Blocked PatT Nov. 6, 2022 at Virginia Tech (P Cuon Douse) Oct. 29, 2021 at Virginia (N. Taylor) Sept. 24, 2022 by UCF Blocked Punt Oct. 29, 2022 vs. No. 17 North Carolina Sept. 4, 2022 by No. 4 Clemson (2 punts) Blocked Punt Oct. 29, 2022 vs. No. 17 North Carolina Sept. 4, 2022 by No. 4 Clemson (2 punts) Blocked Patt Oct. 29, 2022 vs. No. 17 North Carolina Sept. 4, 2013 by Alcorn State (9) Blocked Patt Oct. 29, 2022 vs. No			
Nade 2-Point Conversion Oct. 28, 2023 vs. No. 17 UNC (M. Rutherford from H. King) Sept. 25, 2021 by No. 20 UNC (C. Baker pass from S. Howell) Pailed 2-Point Conversion Oct. 7, 2023 vs. No. 17 Marri (Fla.) Sept. 12, 2023 by Louisville (Jack Plummer pass failed) Nov. 4 2-Point Conversions Att. Nov. 5, 2022 at Virginia Tech (2, 2 failed) Nov. 11, 2017 by No. 17 Virginia Tech (2, 2 failed) Nov. 5, 2021 at Marri (Fla.) Nov. 6, 2021 at Marri (Fla.) Nove recorded Juaryeyh Thomas Torced Clemson Nov. 28, 2020 by Duke Nove recorded Juaryeyh Thomas Torced Clemson fumble, fell on in own end zone Gf fumbled a punt return into the endzone Slocked Field Goal Sept. 16, 2023 at No. 17/19 Ole Miss Sept. 16, 2023 by No. 17/19 Ole Miss Zeek Biggers blocked Caden Davis' attempt Zxavian Harris blocked Aldan Birr's attempt Slocked PAT Nov. 5, 2022 at Virginia Tech (?0.20 nn Douse) Oct. 23, 2021 at Virginia (N. Taylor) Slocked Punt Oct. 29, 2022 vs. Virginia Tech (?5) Oct. 29, 2022 by UF Abdul Janneh blocked punt of Tom Maginness Jarvis Ware blocked punt of David Shanahan Slocked PMT Nov. 27, 2021 vs. No. 1 Georgia (9) Sept. 1, 2018 by Alcorn State (9) Slocked PMT Nov. 27, 2021 vs. No. 1 Georgia (9) Sept.		, , ,	
Failed 2-Point Conversion Oct. 7, 2023 vs. No. 17 Miami (Fia.) (Haynes King knee) Sept. 1, 2023 by Louisville (Jack Plummer pass failed) Wo+ 2-Point Conversions Att. Nov. 5, 2022 at Wignina Tech (2, 2 failed) Nov. 11, 2017 by No. 17 Wignina Tech (2, 2 failed) Defensive Extra Point Scored Nov. 6, 2021 at Miami (Fia.) None recorded Juanyeh Thomas 100-yard INT return (Tyler Van Dyke pass) Sept. 16, 2021 at N. 6 C Olemson Nov. 28, 2020 by Duke Recorded Safety Sept. 16, 2021 at N. 6 C Olemson Nov. 28, 2020 by Duke GT mubled a punt return into the endzone Blocked Field Goal Sept. 16, 2021 at N. 6 C Olemson Nov. 28, 2020 by Duke GT mubled a punt return into the endzone Blocked PAT Nov. 5, 2022 at Wignina Tech (D'Ouon Douse) Oct. 28, 2023 vs. No. 17 North Carolina Sept. 16, 2021 at Mignina (N. Taylor) Blocked PMT Nov. 5, 2022 vs. Wignina Tech (35) Oct. 29, 2022 by Hord State (32) Oct. 20, 2022 vs. Vignina (Field goal/punt) Sept. 1, 2018 vs. North Carolina Blocked PMT Oct. 28, 2023 vs. No. 17 North Carolina State (53) Oct. 28, 2023 vs. No. 17 North Carolina Sept. 1, 2018 vs. North Carolina Blocked PMT Oct. 29, 2022 vs. Vignina Tech (35) Oct. 28, 2023 by No. 17 North Carolina (563) Oct. 28, 2023 by No. 17 North Carolina (563) Oct. 28, 2023 by No. 17 North Carolina (563)			
(Haynes King kneel) Nov. 12, 2017 by No. 17 Virginia Tech (2, 2 failed) Nov. 11, 2017 by No. 17 Virginia Tech (2, 2 failed) Defensive Extra Point Scored Nov. 6, 2021 at Winginia Tech (2, 2 failed) None recorded Juanyeh Thomas 100-yard INT return (Tyler Van Dyke pass) Nore recorded Becorded Safety Sept. 18, 2021 at No. 6 Clemson Nov. 28, 2020 by Duke J. Thomas forced Clemson fumble, fell on in own end zone GT fumbled a punt return into the endzone Blocked PAT Nov. 5, 2022 at Virginia Tech (D'Quon Douse) Oct. 23, 2021 at Virginia (N. Taylor) Blocked PAT Nov. 5, 2022 at Virginia Tech (D'Quon Douse) Oct. 23, 2021 at Virginia (N. Taylor) Blocked Punt Oct. 28, 2023 vs. No. 17 North Carolina Sept. 5, 2022 by Vio. 17 Pointd State (32) Joh First Downs Oct. 29, 2022 vs. Virginia (field goal/punt) Sept. 5, 2022 by No. 4 Clemson (2 punts) 30o-S99 Yards Total Offense Oct. 28, 2023 vs. No. 17 North Carolina (35) Oct. 28, 2023 by No. 17 North Carolina (35) 000 - Yards Total Offense Nov. 12, 2021 vs. No. 1 Georgia (9) Sept. 1, 2018 by Alcorn State (9) 30o-S99 Yards Total Offense Nov. 16, 2019 vs. Virginia Tech (134) Sept. 1, 2023 by No. 17 North Carolina (35) 00 - Yards Total Offense, Half Oct. 28, 2023 vs. No. 17 North Carolina (360/ Stot) Se			
Nov. 5, 2022 at Virginia Tech (2, 2 failed) Nov. 11, 2017 by No. 17 Virginia Tech (2, 2 failed) Defensive Extra Point Scored Nov. 6, 2021 at Miami (Fla.) None recorded Juaryeh Thomas 100-yard INT return (Tyler Van Dyke pas) Nov. 28, 2020 by Duke Nov. 28, 2020 by Duke Gacorded Safety Sept. 18, 2021 at No. 6 Clemson Nov. 28, 2020 by Duke Sept. 16, 2023 at No. 17/19 Ole Miss Sept. 16, 2023 at No. 17/19 Ole Miss Sept. 16, 2023 by No. 17/19 Ole Miss Sept. 16, 2023 by No. 17/19 Ole Miss Slocked Pat Nov. 5, 2022 at Virginia Tech (0'Quon Douse) Oct. 23, 2021 at Virginia (N. Taylor) Slocked Punt Oct. 28, 2023 vs. No. 17 North Carolina Sept. 24, 2022 by UCF Abdul Janneh blocked punt of Tom Maginness Jarvis Ware blocked punt of David Shanahan Slocked Punt Oct. 29, 2022 vs. Virginia (field goa/punt) Sept. 5, 2022 by No. 4 Clemson (2 punts) Slo-First Downs Oct. 28, 2023 vs. No. 17 North Carolina State (37) Solo-599 Yards Total Offense Sopt. 1, 2018 by Alcorn State (9) Sloo-599 Vards Total Offense Opt. 28, 2023 vs. No. 17 North Carolina (635) Oct. 28, 2023 by No. 17/19 Ole Miss (24/1) Sloo-599 Vards Total Offense Nov. 10, 2019 vs. No: 17 North Carolina (360/1) st) Sept. 1, 2018 by Alcorn State (44)			
Defensive Extra Point Scored Nov. 6, 2021 at Miami (Fla.) None recorded Juaryeh Thomas 100-yard INT return (Tyler Van Dyke pass) Sept. 18, 2021 at Miami (Fla.) Nov. 28, 2020 by Duke Automation State (Steff) Sept. 18, 2021 at No. 6 Clemson Nov. 28, 2020 by Duke Stocked Field Goal Sept. 16, 2023 at No. 17/19 Ole Miss Sept. 16, 2023 by No. 17/19 Ole Miss Stocked PAT Nov. 5, 2022 at Virginia Tech (O'Duon Douse) Oct. 23, 2021 at Virginia (N. Taylor) Stocked PAT Nov. 5, 2022 at Virginia Tech (O'Duon Douse) Oct. 23, 2021 at Virginia (N. Taylor) Stocked PAT Nov. 5, 2022 at Virginia Tech (O'Duon Douse) Oct. 23, 2021 at Virginia (N. Taylor) Stocked PAT Nov. 5, 2022 by No. 4 Clemson (2 punts) Oct. 20, 2022 v. Virginia (Tech (O'guan/Dunt) Stocked 2 Kicks/Punts Oct. 20, 2022 v. Virginia (Tech (Gyad/Dunt) Sept. 5, 2022 by No. 4 Clemson (2 punts) Stocked 2 Xicks/Punts Oct. 28, 2023 vs. No. 17 North Carolina (55) Oct. 29, 2022 by Florida State (32) Stocked 2 Xicks/Punts Oct. 28, 2023 vs. No. 17 North Carolina (635) Oct. 29, 2022 by Florida State (32) Stocked 2 Xicks/Punts Oct. 28, 2023 vs. No. 17 North Carolina (635) Oct. 29, 2022 by Florida State (46) Stocked 2 Xicks/Punts	Two+ 2-Point Conversions Att.		Nov 11 2017 by No 17 Virginia Tech (2, 2 failed)
Juanyeh Thomas 100-yard INT return (Tyler Van Dyke pass) Recorded Safety Sept. 18, 2021 at No. 6 Clemson Nov. 28, 2020 by Duke Slocked Field Goal Sept. 16, 2023 at No. 17/19 Ole Miss Sept. 16, 2023 by No. 17/19 Ole Miss Slocked Field Goal Sept. 16, 2023 at No. 17/19 Ole Miss Sept. 16, 2023 at No. 17/19 Ole Miss Slocked PAT Nov. 5, 2022 at Virginia Tech (D'Ouon Douse) Oct. 23, 2021 at Virginia (N. Taylor) Slocked Punt Oct. 28, 2023 vs. No. 17 North Carolina Sept. 24, 2022 by UCF Abdul Janneh blocked punt of Tom Maginness Jarvis Ware blocked punt of David Shanahan Slocked 2 Kicks/Punts Oct. 25, 2018 at Virginia Tech (35) Oct. 29, 2022 by Florida State (32) Ol (or fewer) First Downs Nov. 7, 2021 vs. No. 16 Georgia (9) Sept. 1, 2018 by Alcom State (9) Stotal Offense Sept. 9, 2023 vs. South Carolina State (578) Oct. 28, 2023 by No. 17 North Carolina (635) Stotal Offense Nov. 16, 2019 vs. Virginia Tech (134) Sept. 16, 2023 by No. 17/19 Ole Miss (341/2nd) Stotal Offense Nov. 18, 1961 at Alabama (66) Oct. 9, 2004 by Maryland (82) Stotal Offense, Half Oct. 28, 2023 vs. No. 17 North Carolina (360/1st) Sept. 16, 2023 by No. 17/19 Ole Miss (341/2nd) Sept. 12			
Recorded SafetySept. 18, 2021 at No. 6 Clemson J. Thomas forced Clemson fumble, fell on in own end zoneNov. 28, 2020 by Duke GT fumbled a punt return into the endzoneBlocked Field GoalSept. 16, 2023 at No. 17/19 Ole Miss Zeek Biggers blocked Caden Davis' attemptSept. 16, 2023 by No. 17/19 Ole Miss Zeek Biggers blocked Caden Davis' attemptSept. 16, 2023 by No. 17/19 Ole Miss Zeek Biggers blocked Caden Davis' attemptBlocked PATNov. 5, 2022 at Virginia Tech (D'Quon Douse)Oct. 23, 2021 at Virginia (N. Taylor)Blocked PuntOct. 28, 2023 vs. No. 17 North Carolina Abdul Janneh blocked punt of Tom Maginness 			
J. Thomas forced Clemson fumble, fell on in own end zoneGT fumbled a punt return into the endzoneBlocked Field GoalSept. 16, 2023 at No. 17/19 Ole MissSept. 16, 2023 by No. 17/19 Ole MissZeek Biggers blocked Caden Davis' attemptZavaian Harris blocked Addan Birr's attemptBlocked PATNov. 5, 2022 at Virginia Tech (D'Ouon Douse)Oct. 23, 2021 at Virginia (N. Taylor)Blocked PuntOct. 28, 2023 vs. No. 17 North CarolinaSept. 24, 2022 by UCFAddul Janneh blocked punt of Tom MaginnessJarvis Ware blocked punt of David ShanahanBlocked 2 Kicks/PuntsOct. 20, 2022 vs. Virginia (field goal/punt)Sept. 5, 2022 by No. 4 Clemson (2 punts)Blocked 2 Kicks/PuntsOct. 20, 2022 vs. South Carolina State (35)Oct. 29, 2022 by Florida State (32)Blocked 2 Kicks/PuntsNov. 27, 2021 vs. No. 1 Georgia (9)Sept. 1, 2018 by Alcorn State (9)Blocked 3 CrisersNov. 27, 2023 vs. South Carolina (565)Oct. 29, 2022 by Florida State (642)200 Yards Total OffenseNov. 16, 2019 vs. Virginia Tech (134)Sept. 1, 2018 by Alcorn State (146)< 100 Yards Total OffenseNov. 18, 1961 at Alabama (96)Oct. 9, 2004 by Maryland (82)300-Yards Total Offense, HalfOct. 29, 2022 at Florida State (24/1st)Sept. 9, 2017 by Jacksonville State (45/2nd)300 Greiser PlaysSept. 4, 2017 vs. No. 25/24 Tennessee (20T) (96)Oct. 29, 2021 by Virginia (Ech (47)300 -Yards Total Offense, HalfOct. 29, 2023 at Kirginia (305)Oct. 29, 2012 by Jacksonville State (45/2nd)300 -Frast State InferseNov. 2, 2019 vs. Pitt (50)Oct. 29, 2013 by No. 17/19 Ole Miss (341/2nd)<	Recorded Safety		Nov. 28, 2020 by Duke
Zeek Biggers blocked Caden Davis' attemptZxavian Harris blocked Aldan Birr's attemptBlocked PATNov. 5, 2022 at Virginia Tech (D'Quon Douse)Oct. 23, 2021 at Virginia (N. Taylor)Blocked PuntOct. 28, 2023 vs. No. 17 North CarolinaSept. 24, 2022 by UCFAbdul Janneh blocked punt of Tom MaginnessJarvis Ware blocked punt of David ShanahanBlocked 2 Kicks/PuntsOct. 20, 2022 vs. Virginia (field goal/punt)Sept. 5, 2022 by N. 6. Clemson (2 punts)30+ First DownsOct. 20, 2022 vs. No. 1 Georgia (9)Sept. 1, 2018 by Alcorn State (32)10 (or fewer) First DownsNov. 27, 2021 vs. No. 1 Georgia (9)Sept. 1, 2018 by Alcorn State (9)500-599 Yards Total OffenseOct. 28, 2023 vs. No. 17 North Carolina (55)Oct. 28, 2023 by No. 17 North Carolina (577)600+ Yards Total OffenseNov. 16, 2019 vs. Virginia Tech (134)Sept. 1, 2018 by Alcorn State (42)< 100 Yards Total OffenseNov. 16, 2019 vs. Virginia Tech (134)Sept. 1, 2018 by Alcorn State (452)< 300+ Yards Total Offense, HalfOct. 28, 2023 vs. No. 17 North Carolina (360/1st)Sept. 16, 2023 by No. 17/19 Ole Miss (341/2nd)< 50 Yards Total Offense, HalfOct. 29, 2022 at Florida State (24/1st)Sept. 9, 2017 by Jacksonville State (45/2nd)300-By Yards RushingNov. 2, 2019 vs. Pitt (50)Oct. 21, 2023 by No. 17/19 Ole Miss (341/2nd)< 50 Yards Total Offensive PlaysSept. 4, 2017 vs. No. 25/24 Tennessee (201) (96)Oct. 21, 2023 by Boston College (308)Nov. 2, 2019 vs. Pitt (50)Oct. 21, 2023 by Boston College (308)Nov. 3, 2018 at North Carolina (461)Aug. 29, 2019 by No. 1 Clemson (411) <th>-</th> <th></th> <th>GT fumbled a punt return into the endzone</th>	-		GT fumbled a punt return into the endzone
Zeek Biggers blocked Caden Davis' attemptZxavian Harris blocked Aldan Birr's attemptBlocked PATNov. 5, 2022 at Virginia Tech (D'Quon Douse)Oct. 23, 2021 at Virginia (N. Taylor)Blocked PuntOct. 28, 2023 vs. No. 17 North CarolinaSept. 24, 2022 by UCFAbdul Janneh blocked punt of Tom MaginnessJarvis Ware blocked punt of David ShanahanBlocked 2 Kicks/PuntsOct. 20, 2022 vs. Virginia (field goal/punt)Sept. 5, 2022 by N. 6. Clemson (2 punts)30+ First DownsOct. 20, 2022 vs. No. 1 Georgia (9)Sept. 1, 2018 by Alcorn State (32)10 (or fewer) First DownsNov. 27, 2021 vs. No. 1 Georgia (9)Sept. 1, 2018 by Alcorn State (9)500-599 Yards Total OffenseOct. 28, 2023 vs. No. 17 North Carolina (55)Oct. 28, 2023 by No. 17 North Carolina (577)600+ Yards Total OffenseNov. 16, 2019 vs. Virginia Tech (134)Sept. 1, 2018 by Alcorn State (42)< 100 Yards Total OffenseNov. 16, 2019 vs. Virginia Tech (134)Sept. 1, 2018 by Alcorn State (452)< 300+ Yards Total Offense, HalfOct. 28, 2023 vs. No. 17 North Carolina (360/1st)Sept. 16, 2023 by No. 17/19 Ole Miss (341/2nd)< 50 Yards Total Offense, HalfOct. 29, 2022 at Florida State (24/1st)Sept. 9, 2017 by Jacksonville State (45/2nd)300-By Yards RushingNov. 2, 2019 vs. Pitt (50)Oct. 21, 2023 by No. 17/19 Ole Miss (341/2nd)< 50 Yards Total Offensive PlaysSept. 4, 2017 vs. No. 25/24 Tennessee (201) (96)Oct. 21, 2023 by Boston College (308)Nov. 2, 2019 vs. Pitt (50)Oct. 21, 2023 by Boston College (308)Nov. 3, 2018 at North Carolina (461)Aug. 29, 2019 by No. 1 Clemson (411) <th>Blocked Field Goal</th> <th>Sept. 16, 2023 at No. 17/19 Ole Miss</th> <th>Sept. 16, 2023 by No. 17/19 Ole Miss</th>	Blocked Field Goal	Sept. 16, 2023 at No. 17/19 Ole Miss	Sept. 16, 2023 by No. 17/19 Ole Miss
Blocked Punt Oct. 28, 2023 vs. No. 17 North Carolina Abdul Janneh blocked punt of Tom Maginness Sept. 24, 2022 by UCF Jarvis Ware blocked punt of David Shanahan Jarvis Ware blocked punt of David Shanahan Blocked 2 Kicks/Punts Oct. 20, 2022 vs. Virginia [field goal/punt] Sept. 5, 2022 by No. 4 Clemson (2 punts) 30+ First Downs Oct. 29, 2018 at Virginia Tech (35) Oct. 29, 2022 by Florida State (32) 10 (or fewer) First Downs Nov. 27, 2021 vs. No. 1 Georgia (9) Sept. 1, 2018 by Alcorn State (9) 500-599 Yards Total Offense Sept. 9, 2023 vs. No. 17 North Carolina (576) Oct. 28, 2023 by No. 17 North Carolina (577) 500+ Yards Total Offense Oct. 28, 2023 vs. No. 17 North Carolina (635) Oct. 29, 2022 by Florida State (642) < 200 Yards Total Offense Nov. 16, 2019 vs. Virginia Tech (134) Sept. 1, 2018 by Alcorn State (146) < 100 Yards Total Offense, Half Oct. 28, 2023 vs. No. 17 North Carolina (360/1st) Sept. 16, 2023 by No. 17/19 Ole Miss (341/2nd) < 50 Yards Total Offense, Half Oct. 29, 2022 at Florida State (24/1st) Sept. 9, 2017 by Jacksonville State (45/2nd) 50 Orfensive Plays Sept. 4, 2017 vs. No. 25/24 Tennessee (201) (96) Oct. 9, 2021 by Duke (91) 50 Yards Total Offense, Half Ovc. 2, 2023 at Virginia (305) Oct. 27, 2019			Zxavian Harris blocked Aidan Birr's attempt
Abdul Janneh blocked punt of Tom MaginnessJarvis Ware blocked punt of David ShanahanBlocked 2 Kicks/PuntsOct. 20, 2022 vs. Virginia (field goal/punt)Sept. 5, 2022 by No. 4 Clemson (2 punts)30+ First DownsOct. 25, 2018 at Virginia Tech (35)Oct. 29, 2022 by Florida State (32)10 (or fewer) First DownsNov. 27, 2021 vs. No. 1 Georgia (9)Sept. 1, 2018 by Alcorn State (9)500-599 Yards Total OffenseSept. 9, 2023 vs. South Carolina State (578)Oct. 28, 2023 by No. 17 North Carolina (577)500-Yards Total OffenseOct. 28, 2023 vs. No. 17 North Carolina (635)Oct. 29, 2022 by Florida State (642)< 200 Yards Total OffenseNov. 16, 2019 vs. Virginia Tech (134)Sept. 1, 2018 by Alcorn State (146)< 100 Yards Total Offense, HalfOct. 28, 2023 vs. No. 17 North Carolina (360/1st)Sept. 16, 2023 by No. 17/19 Ole Miss (341/2nd)< 50 Yards Total Offense, HalfOct. 29, 2022 at Florida State (45/2nd)Sept. 16, 2023 by No. 17/19 Ole Miss (341/2nd)< 50 Yards Total Offense, HalfOct. 29, 2022 at Florida State (24/1st)Sept. 16, 2023 by No. 17/19 Ole Miss (341/2nd)< 50 Yards Total Offense, HalfOct. 29, 2022 at Florida State (24/1st)Sept. 9, 2017 by Jacksonville State (45/2nd)50 Offensive PlaysSept. 4, 2017 vs. No. 25/24 Tennessee (201) (96)Oct. 9, 2018 by Virginia Tech (47)50 Orf fewer) Offensive PlaysNov. 2, 2019 vs. Pitt (50)Oct. 21, 2023 by Boston College (308)400+ Yards RushingNov. 3, 2018 at North Carolina (461)Aug. 29, 2019 by No. 1 Clemson (411)50 Yards (or less) RushingNov. 27, 2004 at Georgia (24)Sept. 10, 2022 by No. 20/17	Blocked PAT	Nov. 5, 2022 at Virginia Tech (D'Quon Douse)	Oct. 23, 2021 at Virginia (N. Taylor)
Blocked 2 Kicks/Punts Oct. 20, 2022 vs. Virginia (field goal/punt) Sept. 5, 2022 by No. 4 Clemson (2 punts) 30+ First Downs Oct. 25, 2018 at Virginia Tech (35) Oct. 29, 2022 by Florida State (32) 10 (or fewer) First Downs Nov. 27, 2021 vs. No. 1 Georgia (9) Sept. 1, 2018 by Alcorn State (9) 500-599 Yards Total Offense Sept. 9, 2023 vs. South Carolina State (578) Oct. 28, 2023 by No. 17 North Carolina (577) 500+ Yards Total Offense Oct. 28, 2023 vs. No. 17 North Carolina (635) Oct. 29, 2022 by Florida State (642) < 200 Yards Total Offense Nov. 16, 2019 vs. Virginia Tech (134) Sept. 1, 2018 by Alcorn State (146) < 100 Yards Total Offense, Half Oct. 28, 2023 vs. No. 17 North Carolina (360/1st) Sept. 16, 2023 by No. 17/19 Ole Miss (341/2nd) < 50 Yards Total Offense, Half Oct. 29, 2022 at Florida State (24/1st) Sept. 9, 2017 by Jacksonville State (45/2nd) 50 Orfensive Plays Sept. 4, 2017 vs. No. 25/24 Tennessee (20T) (96) Oct. 21, 2023 by Boston College (308) 600 Yards Greiss Rushing Nov. 3, 2018 at North Carolina (461) Aug. 29, 2019 by No. 1 Clemson (411) 50 Yards (or less) Rushing Nov. 27, 2004 at Georgia (24) Sept. 23, 2017 by Pittsburgh (37) 50 Yards (or less) Rushing Nov. 3, 2018 at North Carolina (461)	Blocked Punt	Oct. 28, 2023 vs. No. 17 North Carolina	Sept. 24, 2022 by UCF
B0+ First Downs Oct. 25, 2018 at Virginia Tech (35) Oct. 29, 2022 by Florida State (32) 10 (or fewer) First Downs Nov. 27, 2021 vs. No. 1 Georgia (9) Sept. 1, 2018 by Alcorn State (9) 500-599 Yards Total Offense Sept. 9, 2023 vs. South Carolina State (578) Oct. 28, 2023 by No. 17 North Carolina (577) 500-Yards Total Offense Oct. 28, 2023 vs. No. 17 North Carolina (635) Oct. 29, 2022 by Florida State (642) < 200 Yards Total Offense Nov. 16, 2019 vs. Virginia Tech (134) Sept. 1, 2018 by Alcorn State (146) < 100 Yards Total Offense, Half Oct. 28, 2023 vs. No. 17 North Carolina (360/1st) Sept. 1, 2028 by No. 17/19 Ole Miss (341/2nd) < 50 Yards Total Offense, Half Oct. 29, 2022 at Florida State (24/1st) Sept. 9, 2017 by Jacksonville State (45/2nd) < 50 Yards Total Offense, Half Oct. 29, 2022 at Virginia (305) Oct. 29, 2021 by Duke (91) < 50 Yards Total Offense, Half Oct. 29, 2022 at Virginia (305) Oct. 21, 2023 by Boston College (308) < 50 Yards Total Offense Nov. 2, 2019 vs. Pitt (50) Oct. 21, 2023 by Poston College (308) < 50 Yards Gor Less) Rushing Nov. 3, 2018 at North Carolina (461) Aug. 29, 2019 by No. 17 Ole Miss (62) Nov. 27, 2004 at Georgia (24) Sept. 23, 2017 by Pittsburgh (37) <td< th=""><th></th><th>Abdul Janneh blocked punt of Tom Maginness</th><th></th></td<>		Abdul Janneh blocked punt of Tom Maginness	
IO (or fewer) First Downs Nov. 27, 2021 vs. No. 1 Georgia (9) Sept. 1, 2018 by Alcorn State (9) 500-599 Yards Total Offense Sept. 9, 2023 vs. South Carolina State (578) Oct. 28, 2023 by No. 17 North Carolina (577) 600+ Yards Total Offense Oct. 28, 2023 vs. No. 17 North Carolina (635) Oct. 29, 2022 by Florida State (642) < 200 Yards Total Offense Nov. 16, 2019 vs. Virginia Tech (134) Sept. 1, 2018 by Alcorn State (146) < 100 Yards Total Offense Nov. 18, 1961 at Alabama (96) Oct. 9, 2004 by Maryland (82) 300+ Yards Total Offense, Half Oct. 29, 2022 at vs. No. 17 North Carolina (360/1st) Sept. 16, 2023 by No. 17/19 Ole Miss (341/2nd) < 50 Yards Total Offense, Half Oct. 29, 2022 at Florida State (24/1st) Sept. 9, 2017 by Jacksonville State (45/2nd) >00 Offensive Plays Sept. 4, 2017 vs. No. 25/24 Tennessee (20T) (96) Oct. 9, 2021 by Duke (91) >00 offensive Plays Nov. 5, 2023 at Virginia (305) Oct. 21, 2023 by Boston College (308) >00 at State (ress) Rushing Nov. 3, 2018 at North Carolina (461) Aug. 29, 2019 by No. 1 Clemson (411) >00 Yards (or less) Rushing Nov. 27, 2004 at Georgia (24) Sept. 10, 2022 by No. 20/17 Ole Miss (62) >0 Yards (or less) Rushing Attempts Oct. 25, 2018 at Virginia Tech (78) Sept.	Blocked 2 Kicks/Punts	Oct. 20, 2022 vs. Virginia (field goal/punt)	
500-599 Yards Total Offense Sept. 9, 2023 vs. South Carolina State (578) Oct. 28, 2023 by No. 17 North Carolina (577) 600+ Yards Total Offense Oct. 28, 2023 vs. No. 17 North Carolina (635) Oct. 29, 2022 by Florida State (642) < 200 Yards Total Offense Nov. 16, 2019 vs. Virginia Tech (134) Sept. 1, 2018 by Alcorn State (146) < 100 Yards Total Offense Nov. 18, 1961 at Alabama (96) Oct. 9, 2004 by Maryland (82) 300+ Yards Total Offense, Half Oct. 28, 2023 vs. No. 17 North Carolina (360/1st) Sept. 16, 2023 by No. 17/19 Ole Miss (341/2nd) < 50 Yards Total Offense, Half Oct. 29, 2022 at Florida State (24/1st) Sept. 9, 2017 by Jacksonville State (45/2nd) 300 offensive Plays Sept. 4, 2017 vs. No. 25/24 Tennessee (20T) (96) Oct. 29, 2021 by Duke (91) 50 (or fewer) Offensive Plays Nov. 5, 2023 at Virginia (305) Oct. 21, 2023 by Boston College (308) 400+ Yards Rushing Nov. 3, 2018 at North Carolina (461) Aug. 29, 2019 by No. 1 Clemson (411) 50 Yards (or less) Rushing Nov. 27, 2004 at Georgia (24) Sept. 23, 2017 by Pittsburgh (37) 50 Yards (or less) Rushing Oct. 25, 2018 at Virginia Tech (78) Sept. 10, 2022 by No. 20/17 Ole Miss (62) 60+ Rushing Attempts Oct. 7, 2023 vs. No. 17 Miami (Fla.) (27) Nov. 5, 2023 by	30+ First Downs	Oct. 25, 2018 at Virginia Tech (35)	Oct. 29, 2022 by Florida State (32)
500+ Yards Total Offense Oct. 28, 2023 vs. No. 17 North Carolina (635) Oct. 29, 2022 by Florida State (642) < 200 Yards Total Offense Nov. 16, 2019 vs. Virginia Tech (134) Sept. 1, 2018 by Alcorn State (146) < 100 Yards Total Offense Nov. 18, 1961 at Alabama (96) Oct. 9, 2004 by Maryland (82) 300+ Yards Total Offense, Half Oct. 29, 2022 at Florida State (24/1st) Sept. 16, 2023 by No. 17/19 Ole Miss (341/2nd) < 50 Yards Total Offense, Half Oct. 29, 2022 at Florida State (24/1st) Sept. 9, 2017 by Jacksonville State (45/2nd) 300 offensive Plays Sept. 4, 2017 vs. No. 25/24 Tennessee (20T) (96) Oct. 29, 2021 by Duke (91) 300 offensive Plays Nov. 2, 2019 vs. Pitt (50) Oct. 21, 2023 by Boston College (308) 300-Yards Rushing Nov. 3, 2018 at North Carolina (461) Aug. 29, 2019 by No. 1 Clemson (411) 300 Yards (or less) Rushing Nov. 27, 2004 at Georgia (24) Sept. 23, 2017 by Pittsburgh (37) OYards (or less) Rushing 1968 (two times – vs. Notre Dame and Navy) Nov. 2, 2013 by Pittsburgh (-5) 300 (ar fewer) Rushing Attempts Oct. 25, 2018 at Virginia Tech (78) Sept. 10, 2022 by No. 20/17 Ole Miss (62) 300 (ar fewer) Rushing Attempts Oct. 7, 2023 vs. No. 17 Miami (Fla.) (27) Nov. 5, 2023 by Virginia (29) <th>10 (or fewer) First Downs</th> <th></th> <th>Sept. 1, 2018 by Alcorn State (9)</th>	10 (or fewer) First Downs		Sept. 1, 2018 by Alcorn State (9)
< 200 Yards Total Offense Nov. 16, 2019 vs. Virginia Tech (134) Sept. 1, 2018 by Alcorn State (146) < 100 Yards Total Offense Nov. 18, 1961 at Alabama (96) Oct. 9, 2004 by Maryland (82) 300+ Yards Total Offense, Half Oct. 28, 2023 vs. No. 17 North Carolina (360/1st) Sept. 16, 2023 by No. 17/19 Ole Miss (341/2nd) < 50 Yards Total Offense, Half Oct. 29, 2022 at Florida State (24/1st) Sept. 9, 2017 by Jacksonville State (45/2nd) >00 Offensive Plays Sept. 4, 2017 vs. No. 25/24 Tennessee (20T) (96) Oct. 29, 2021 by Duke (91) >00 offensive Plays Nov. 5, 2023 at Virginia (305) Oct. 21, 2023 by Boston College (308) \$00-Yards Rushing Nov. 3, 2018 at North Carolina (461) Aug. 29, 2019 by No. 1 Clemson (411) \$00 Yards (or less) Rushing Nov. 27, 2004 at Georgia (24) Sept. 23, 2017 by Pittsburgh (37) >0 Yards (or less) Rushing Oct. 25, 2018 at Virginia Tech (78) Sept. 10, 2022 by No. 20/17 Ole Miss (62) >0 Yards (or less) Rushing Oct. 27, 2023 at No. 17 Miami (Fla.) (27) Nov. 2, 2013 by Pittsburgh (-5) \$00 (refewer) Rushing Attempts Oct. 7, 2023 vs. No. 17 Miami (Fla.) (27) Nov. 5, 2023 by No. 20/17 Ole Miss (62) \$00 Yards (or less) Rushing Attempts Oct. 7, 2023 at No. 17/19 Ole Miss (28) Oct. 1, 2022 by No. 24 Pitt (26)	500-599 Yards Total Offense		
< 100 Yards Total Offense	600+ Yards Total Offense		
300+ Yards Total Offense, Half Oct. 28, 2023 vs. No. 17 North Carolina (360/1st) Sept. 16, 2023 by No. 17/19 Ole Miss (341/2nd) < 50 Yards Total Offense, Half Oct. 29, 2022 at Florida State (24/1st) Sept. 9, 2017 by Jacksonville State (45/2nd) 300 Offensive Plays Sept. 4, 2017 vs. No. 25/24 Tennessee (20T) (96) Oct. 9, 2021 by Duke (91) 50 (or fewer) Offensive Plays Nov. 2, 2019 vs. Pitt (50) Oct. 21, 2023 by Boston College (308) 300-4 Yards Rushing Nov. 5, 2023 at Virginia (305) Oct. 21, 2023 by Boston College (308) 400+ Yards Rushing Nov. 27, 2004 at Georgia (24) Sept. 23, 2017 by Pittsburgh (37) 50 Yards (or less) Rushing Nov. 27, 2004 at Georgia (24) Sept. 23, 2017 by Pittsburgh (-5) 50+ Rushing Attempts Oct. 25, 2018 at Virginia Tech (78) Sept. 10, 2022 by No. 20/17 Ole Miss (62) 300 (or fewer) Rushing Attempts Oct. 7, 2023 vs. No. 17 Miami (Fla.) (27) Nov. 5, 2023 by Virginia (29) 50+ Pass Completions Sept. 16, 2023 at No. 17/19 Ole Miss (28) Oct. 1, 2022 by No. 24 Pitt (26)	< 200 Yards Total Offense		
< 50 Yards Total Offense, Half	< 100 Yards Total Offense		
Build offensive Plays Sept. 4, 2017 vs. No. 25/24 Tennessee (20T) (96) Oct. 9, 2021 by Duke (91) 50 (or fewer) Offensive Plays Nov. 2, 2019 vs. Pitt (50) Oct. 25, 2018 by Virginia Tech (47) 300-399 Yards Rushing Nov. 5, 2023 at Virginia (305) Oct. 21, 2023 by Boston College (308) 400+ Yards Rushing Nov. 3, 2018 at North Carolina (461) Aug. 29, 2019 by No. 1 Clemson (411) 50 Yards (or less) Rushing Nov. 27, 2004 at Georgia (24) Sept. 23, 2017 by Pittsburgh (37) 0 Yards (or less) Rushing 1968 (two times – vs. Notre Dame and Navy) Nov. 2, 2013 by Pittsburgh (-5) 50+ Rushing Attempts Oct. 25, 2018 at Virginia Tech (78) Sept. 10, 2022 by No. 20/17 Ole Miss (62) 30 (or fewer) Rushing Attempts Oct. 7, 2023 vs. No. 17 Miami (Fla.) (27) Nov. 5, 2023 by Virginia (29) 25+ Pass Completions Sept. 16, 2023 at No. 17/19 Ole Miss (28) Oct. 1, 2022 by No. 24 Pitt (26)			
50 (or fewer) Offensive Plays Nov. 2, 2019 vs. Pitt (50) Oct. 25, 2018 by Virginia Tech (47) 300-399 Yards Rushing Nov. 5, 2023 at Virginia (305) Oct. 21, 2023 by Boston College (308) 400+ Yards Rushing Nov. 3, 2018 at North Carolina (461) Aug. 29, 2019 by No. 1 Clemson (411) 50 Yards (or less) Rushing Nov. 27, 2004 at Georgia (24) Sept. 23, 2017 by Pittsburgh (37) 0 Yards (or less) Rushing 1968 (two times – vs. Notre Dame and Navy) Nov. 2, 2013 by Pittsburgh (-5) 50+ Rushing Attempts Oct. 25, 2018 at Virginia Tech (78) Sept. 10, 2022 by No. 20/17 Ole Miss (62) 30 (or fewer) Rushing Attempts Oct. 7, 2023 vs. No. 17 Miami (Fla.) (27) Nov. 5, 2023 by Virginia (29) 25+ Pass Completions Sept. 16, 2023 at No. 17/19 Ole Miss (28) Oct. 1, 2022 by No. 24 Pitt (26)	< 50 Yards Total Offense, Half		
300-399 Yards Rushing Nov. 5, 2023 at Virginia (305) Oct. 21, 2023 by Boston College (308) 400+ Yards Rushing Nov. 3, 2018 at North Carolina (461) Aug. 29, 2019 by No. 1 Clemson (411) 50 Yards (or less) Rushing Nov. 27, 2004 at Georgia (24) Sept. 23, 2017 by Pittsburgh (37) 0 Yards (or less) Rushing 1968 (two times – vs. Notre Dame and Navy) Nov. 2, 2013 by Pittsburgh (-5) 50+ Rushing Attempts Oct. 25, 2018 at Virginia Tech (78) Sept. 10, 2022 by No. 20/17 Ole Miss (62) 30 (or fewer) Rushing Attempts Oct. 7, 2023 vs. No. 17 Miami (Fla.) (27) Nov. 5, 2023 by Virginia (29) 25+ Pass Completions Sept. 16, 2023 at No. 17/19 Ole Miss (28) Oct. 1, 2022 by No. 24 Pitt (26)			
400+ Yards Rushing Nov. 3, 2018 at North Carolina (461) Aug. 29, 2019 by No. 1 Clemson (411) 50 Yards (or less) Rushing Nov. 27, 2004 at Georgia (24) Sept. 23, 2017 by Pittsburgh (37) 50 Yards (or less) Rushing 1968 (two times – vs. Notre Dame and Navy) Nov. 2, 2013 by Pittsburgh (-5) 50+ Rushing Attempts Oct. 25, 2018 at Virginia Tech (78) Sept. 10, 2022 by No. 20/17 Ole Miss (62) 30 (or fewer) Rushing Attempts Oct. 7, 2023 vs. No. 17 Miami (Fla.) (27) Nov. 5, 2023 by Virginia (29) 25+ Pass Completions Sept. 16, 2023 at No. 17/19 Ole Miss (28) Oct. 1, 2022 by No. 24 Pitt (26)			
50 Yards (or less) Rushing Nov. 27, 2004 at Georgia (24) Sept. 23, 2017 by Pittsburgh (37) D Yards (or less) Rushing 1968 (two times – vs. Notre Dame and Navy) Nov. 2, 2013 by Pittsburgh (-5) 60+ Rushing Attempts Oct. 25, 2018 at Virginia Tech (78) Sept. 10, 2022 by No. 20/17 Ole Miss (62) 80 (or fewer) Rushing Attempts Oct. 7, 2023 vs. No. 17 Miami (Fla.) (27) Nov. 5, 2023 by Virginia (29) 25+ Pass Completions Sept. 16, 2023 at No. 17/19 Ole Miss (28) Oct. 1, 2022 by No. 24 Pitt (26)			
D Yards (or less) Rushing 1968 (two times – vs. Notre Dame and Navy) Nov. 2, 2013 by Pittsburgh (-5) 60+ Rushing Attempts Oct. 25, 2018 at Virginia Tech (78) Sept. 10, 2022 by No. 20/17 Ole Miss (62) 30 (or fewer) Rushing Attempts Oct. 7, 2023 vs. No. 17 Miami (Fla.) (27) Nov. 5, 2023 by Virginia (29) 25+ Pass Completions Sept. 16, 2023 at No. 17/19 Ole Miss (28) Oct. 1, 2022 by No. 24 Pitt (26)	400+ Yards Rushing		
60+ Rushing Attempts Oct. 25, 2018 at Virginia Tech (78) Sept. 10, 2022 by No. 20/17 Ole Miss (62) 30 (or fewer) Rushing Attempts Oct. 7, 2023 vs. No. 17 Miami (Fla.) (27) Nov. 5, 2023 by Virginia (29) 25+ Pass Completions Sept. 16, 2023 at No. 17/19 Ole Miss (28) Oct. 1, 2022 by No. 24 Pitt (26)			
30 (or fewer) Rushing Attempts Oct. 7, 2023 vs. No. 17 Miami (Fla.) (27) Nov. 5, 2023 by Virginia (29) 25+ Pass Completions Sept. 16, 2023 at No. 17/19 Ole Miss (28) Oct. 1, 2022 by No. 24 Pitt (26)			
25+ Pass Completions Sept. 16, 2023 at No. 17/19 Ole Miss (28) Oct. 1, 2022 by No. 24 Pitt (26)		· · · · · · · · · · · · · · · · · · ·	
b (or rewer) mass completions Nov. 24, 2018 at No. 5 Georgia (5) Sept. 14, 2019 by The Citadel (1)			
	o (ur rewer) Pass Completions	1100V. 24, 2018 at 110. 5 Georgia (5)	Sept. 14, 2019 by The UItadel (1)

THE LAST TIME IT HAPPENED ...

TEAM		
	GEORGIA TECH	OPPONENT
40+ Pass Attempts	Sept. 16, 2023 at No. 17/19 Ole Miss (42)	Nov. 5, 2023 by Virginia (40)
10 (or fewer) Pass Attempts	Nov. 17, 2018 vs. Virginia (OT) (8)	Sept. 14, 2019 by The Citadel (4)
Threw 3 Interceptions	Oct. 21, 2023 vs. Boston College (3)	Oct. 7, 2023 by No. 17 Miami (Fla.) (3)
300-399 Yards Passing	Sept. 30, 2023 vs. Bowling Green (348)	Oct. 28, 2023 by No. 17 North Carolina (310)
400+ Yards Passing	Nov. 10, 2001 at Virginia (486)	Oct. 17, 2020 by No. 1 Clemson (500)
100 (or less) Yards Passing	Nov. 20, 2021 at No. 6 Notre Dame (96)	Sept. 9, 2023 by South Carolina State (95)
Completed 70 Percent of Passes	Nov. 5, 2023 at Virginia (.727, 24-of-33)	Oct. 9, 2021 by Duke (.759, 22-of-29)
5+ Fumbles	Oct. 13, 2018 vs. Duke (6)	Oct. 25, 2014 by Pittsburgh (7)
4+ Fumbles Lost	Sept. 23, 2017 vs. Pittsburgh (4)	Nov. 28, 2020 by Duke (4)
5 Turnovers	Sept. 26, 2020 vs. Syracuse (5)	Sept. 23, 2023 by Wake Forest (5)
0 Turnovers	Nov. 5, 2023 at Virginia	Sept. 16, 2023 by No. 17/19 Ole Miss
10 Penalties	Sept. 23, 2023 at Wake Forest (14)	Sept. 30, 2023 by Bowling Green (10)
2 (or fewer) Penalties	Sept. 16, 2023 at No. 17/19 Ole Miss (0)	Nov. 30, 2019 by No. 4 Georgia (0)
100+ Penalty Yards	Sept. 23, 2023 at Wake Forest (142)	Sept. 30, 2023 (113)
10 (or fewer) Penalty Yards	Oct. 14, 2017 vs. No. 11/10 Miami (6)	Nov. 30, 2019 by No. 4 Georgia (0)
10 Punts	Oct. 20, 2022 vs. Virginia (10)	Oct. 11, 2008 by Gardner-Webb (10)
0 Punts	Sept. 9, 2023 vs. South Carolina State	Oct. 29, 2022 by Florida State
10 Third-Down Conversions	Sept. 16, 2023 at No. 17/19 Ole Miss (11)	Sept. 30, 2023 by Bowling Green (10)
2+ Fourth-Down Conversions	Sept. 16, 2023 at No. 17/19 Ole Miss (2)	Nov. 19, 2022 by No. 13/11 North Carolina (2-of-4)
4 Fourth-Down Attempts	Oct. 2, 2021 vs. Pitt (2-of-4)	Sept. 12, 2020 by Florida State (3-of-5)
37:00 or higher TOP	Sept. 16, 2023 at No. 17/19 Ole Miss (39:17)	Sept. 30, 2023 by Bowling Green (42:45)
15 Tackles for Loss	Sept. 1, 2007 at Notre Dame (19)	None Recorded
10 Sacks	Oct. 9, 1993 vs. Maryland (11)	None Recorded
5 Players to Score TD	Sept. 9, 2023 vs. South Carolina State (6)	Sept. 16, 2023 by No. 17/19 Ole Miss (5)
4 Players to Rush for TD	Oct. 9, 2020 vs. Louisville (4)	Sept. 16, 2023 by No. 17/19 Ole Miss (4)
3 Players to Catch TD Pass	Sept. 30, 2023 vs. Bowling Green (4)	Nov. 12, 2022 by Miami (3)
2 Players to Throw TD Pass	Nov. 12, 2022 vs. Miami	Sept. 5, 2022 by No. 4 Clemson
	(1 - Zach Pyron; 1 - Zach Gibson)	(1 - DJ Uiagalelei; 1 - Cade Klubnik)
15-Play+ Touchdown Drive	Nov. 5, 2023 at Virginia (16)	Oct. 31, 2020 by No. 4 Notre Dame (15)
8-Minute+ Touchdown Drive	Sept. 30, 2017 vs. North Carolina (8:54)	Oct. 31, 2020 by No. 4 Notre Dame (8:38)
90-Yard+ Touchdown Drive	Nov. 12, 2022 vs. Miami (99)	Nov. 12, 2022 by Miami (93)
1-Play Touchdown Drive	Nov. 3, 2018 at North Carolina	Sept. 1, 2023 by Louisville (39-34)
	(Q. Searcy 86-yd pass from T. Oliver)	(J. Jordan 74-yard rush)
TD on First Offensive Play of Game	Sept. 30, 2023 vs. Bowling Green	Nov. 19, 2022 by No. 11/13 North Carolina
	(E. SIngleton 53-yd pass from H. King)	(E. Green 80-yd rush)
Won an Overtime Game	Oct. 8, 2022 vs. Duke (OT) (23-20)	Sept. 14, 2019 by The Citadel (OT) (27-24)
Game Won on Final Play	Oct. 24, 2015 vs. Florida State	Sept. 14, 2019 by The Citadel
	(Lance Austin 78-yard missed FG return)	(37-yard FG in overtime)

BOTH TEAMS COMBINED

90 Points	Oct. 5, 2018 at Louisville (97) (66-31)	6 Field Goals	Nov. 17, 2018 vs. Virginia (OT) (6)
100+ Rushing Attempts	Oct. 9, 2021 at Duke (101)	5 Fumbles Lost	Sept. 23, 2017 vs. Pittsburgh (5)
20 (or fewer) Points	Nov. 28, 2015 vs. Georgia (20) (13-7)	4 Field Goals Missed	Oct. 20, 2012 vs. Boston College (4)
60 (or fewer) Rushing Att.	Sept. 9, 2006 vs. Samford (51)	10 Turnovers	Nov. 17, 1990 at Wake Forest (10)
10 (or fewer) Points	Nov. 11, 2006 at North Carolina (7) (7-0)	8 Field Goals Att.	Nov. 17, 2007 vs. North Carolina (8)
700+ Yards Passing	Oct. 2, 2021 by Pitt (758)	0 Turnovers	Sept. 16, 2023 at Ole Miss
50 Points in a Half	Oct. 2, 2021 by Pitt (56)	50 First Downs	Oct. 28, 2023 vs. No. 17 North Carolina (54)
150 (or fewer) Passing Yds.	Nov. 3, 2012 at Maryland (146)	20 Penalties	Oct. 29, 2022 at Florida State (22)
0 Points in a Half	Nov. 11, 2006 at North Carolina (2nd)	25 (or fewer) First Downs	Oct. 18, 2008 at Clemson (24) (12-12)
50 Pass Completions	Oct. 23, 2021 at Virginia (56)	5 (or fewer) Penalties	Sept. 16, 2023 at No. 17/19 Ole Miss (5)
30 Points in a Quarter	Oct. 28, 2023 vs. No. 17 North Carolina (38/2nd)	1,000+ Yards Total Offense	Oct. 28, 2023 vs. No. 17 North Carolina (1,212)
20 (or fewer) Completions	Sept. 14, 2019 vs. The Citadel (8)	200 Penalty Yards	Oct. 29, 2022 at Florida State (211)
10+ Touchdowns	Oct. 28, 2023 vs. No. 17 North Carolina (12)	500 Yds (or fewer) Total Off.	Oct. 22, 2011 at Miami (473)
90 Pass Attempts	Oct. 26, 2002 vs. Virginia (101)	25 (or fewer) Penalty Yards	Oct. 22, 2011 at Miami (15)
0 Touchdowns	Dec. 2, 2006 vs. Wake Forest	160+ Offensive Plays	Sept. 19, 2020 vs. No. 14 UCF (173)
30 (or fewer) Pass Att.	Sept. 14, 2019 vs. The Citadel (17)	15+ Punts	Oct. 20, 2020 vs. Virginia (16)
5 Touchdowns in a Quarter	Oct. 28, 2023 vs. No. 17 North Carolina (5/2nd)	120 (or fewer) Off. Plays	Nov. 16, 2019 vs. Virginia Tech (117)
5 Passes Intercepted	Nov. 1, 2007 vs. Virginia Tech (5)	0 Punts	Dec. 5, 2009 vs. Clemson
8 Touchdowns in a Half	Oct. 2, 2021 by Pitt (8/1st)	600+ Yards Rushing	Oct. 28, 2023 vs. No. 17 North Carolina (615)
10 Fumbles	Oct. 13, 2018 vs. Duke (10)	10 Sacks	Nov. 10, 2007 at Duke (10)
		150 (or fewer) Rushing Yds.	Nov. 19, 2005 at Miami (150)



UND General a Yearing Isen, Data Wangi Isen, Data Olerr (20) Noc. 6, 2021 by Marri Fiels, Julyan Keighton (52) 100-199 Varis Rushing Cel. 25, 2013 at Vigning Tech, Tables Olerr (20) Aug. 29, 2019 by Not. Takina Garine, Dravine Herene (26) 200-Yaris Rushing Cel. 25, 2013 at Vigning Tech, Tables Olerr (21) Aug. 29, 2019 by Not. Takina, Shore (25) 20-Pass Attempts Cel. 25, 2012 as Not. 17/14 (0h. Mask, Heynes Keng (3) Cel. 21, 2022 by Not. 2418, Kator Soule (46) 20-Pass Attempts Cel. 21, 2022 as Baston Colligo, Heynes Keng (3) Cel. 21, 2022 by Not. 2418, Kator Soule (46) 20-Pass Attempts Cel. 21, 2022 as Baston Colligo, Heynes Keng (3) Cel. 7, 2022 by Not. 2418, Kator Soule (46) 20-9 York Fassing Cel. 21, 2022 as Baston Colligo, Heynes Keng (3) Cel. 7, 2022 by Not. 2418, Kator Soule (46) 20-9 York Fassing Cel. 21, 2022 as Baston Colligo, Heynes Keng (15), Cel. 21, 2022 by Not. 17 Notth Cilculus, Heynes Keng (12), Cel. 21, 2022 by Not. 17 Notth Cilculus, Baston Colligo, Heynes Keng (12), Cel. 21, 2022 by Not. 17 Notth Cilculus, Baston Colligo, Heynes Keng (17), Cel. 21, 2022 by Not. 17 Notth Cilculus, Baston Baston Colligo, Heynes Keng (17), Cel. 21, 2023 by Not. 17 Notth Cilculus, Baston Baston Colligo, Heynes Keng (17), Cel. 21, 2023 by Not. 17 Notth Cilculus, Baston Baston Colligo, Heynes Keng (17), Cel. 22, 223 by Not. 17 Notth Cilculus, Baston Baston Colligo, Heynes Keng (17), Cel. 22, 223 by Not. 17 Notth Cilculus, Cel. 23, 2023 by Not. 17 Notth Cilculus, Cel. 23, 2023 by Not. 17 Notth Cil	THE LAST TIME IT HAPPENED		
30+ Rushing Attempts Cit. 25 (2) Bl at Virginia Tech. Tobacs Simin (17): A (2), 20(2): 8(A): A (2), 20(2):	INDIVIDUAL		
150-199 Yards Rushing Od. 28, 2023 vs. No. 17 North Carolina, Dontes Smith (178) Oz. 28, 2023 vs. No. 17 North Carolina, Dontes Smith (178) Oz. 28, 2023 vs. No. 17 North Carolina, Dontes Smith (178) Oz. 28, 2023 vs. No. 17 North Carolina, Dontes Smith (178) Oz. 28, 2023 vs. North (178) Sol + Pass Attempts Spt. 16, 2023 vs. No. 17 North Carolina, Three Smith (178) Oz. 1, 2022 vs. North Carolina, Sam Howell (51) Od + Pass Attempts Spt. 16, 2023 vs. North Calege, Hymes King (13) Oz. 1, 2022 vs. North Calege, Hymes King (14) Oz. 1, 2022 vs. North Carolina, Drake Maye (16) Odo + Yards Passing Spt. 30, 2023 vs. Boxing Gene, Hymes King (120) Oz. 1, 2022 vs. No. 17 North Carolina, Drake Maye (13) Odo + Yards Passing Spt. 30, 2023 vs. Boxing Gene, Hymes King (120) Oz. 1, 2022 vs. No. 17 North Carolina, Drake Maye (13) Rushed & Passetter for 100 + Yds. Oz. 12, 2023 vs. Boxin Calege, Hymes King (120) Oz. 12, 1223 vs. Boxin Calege, Hymes King (120) Oz. 12, 1223 vs. Boxin Calege, Hymes King (120) 300-399 Yards Total Offense Oz. 28, 2023 vs. No. 17 North Carolina, Hymes King (127) Oz. 12, 1223 vs. Boxin Calege, Hymes King (120) Juli Hum (14), Nare Restroan (12) 300-399 Yards Total Offense Oz. 28, 2023 vs. No. 17 North Carolina, Hymes King (120) Juli Hum (14), Nare Restroan (12) 300-399 Yards Total Offense Oz. 28, 2024 vs. North Nare Att		GEORGIA TECH	
200+ Yards Rushing Oct. 23, 2018 at Winghis Eent, Jobins Oliver (21) Aug. 29, 2019 by No.1 Clemon, Travis Elemine (200) 200+ Pass Attempts Oct. 6, 2005 vs. No. 17710 On Mills, Haynes King (41) Oct. 5, 2019 by No.1 Clemon, Travis, Elemine (200) 28+ Pass Completions Oct. 23, 2021 at Winghina, Jeff Sime (27) Oct. 1, 2022 by No. 24 PIII, Koton Slovis (45) 28+ Pass Completions Oct. 23, 2021 at Winghina, Jeff Sime (27) Oct. 1, 2022 by No. 24 PIII, Koton Slovis (26) 300-399 Yards Passing Set. 03, 2023 vs. Booth College, Haynes King (30) Oct. 7, 2023 by No. 17 Melm (Fel.), May Van Dyle (3) 300-399 Yards Total Offense Oct. 21, 2023 vs. Booth College, Haynes King (16) Oct. 7, 1700 th Carolina, Delwa May (12) 300-399 Yards Total Offense Oct. 28, 2013 vs. No. 17 Konth Carolina, Haynes King (157) Oct. 21, 2023 vs. Booth College, Haynes King (12) 00-49 Yards Total Offense Oct. 28, 2016 vs. No. 17 Konth Carolina, Haynes King (17) Oct. 21, 2023 vs. 10, 17 Melm (Fe), Javaer Haynes King (12) 00-49 Yards Receiving Oct. 48, 2003 vs. No. 17 Konth Carolina, Fis Singeton Li, Li, Total Yards Receiving Oct. 7, 2005 vs. Natylens, Galah Admosn (10) 00-49 Yards Receiving Oct. 48, 2003 vs. No. 17 Konth Carolina, Fis Singeton Li, Li, 2017 vs. Naternation, Jaine Divis, Javaer Passing Total Offense 0ct. 47, 2003 vs. Nath Takent Carol	30+ Rushing Attempts		
630 + Bass Attempts Oct. 6, 2005 vs. NC State, Rengin Ball (5.2) Oct. 7, 2022 by No. 24 PIR, Katon Storks (65) 254 - Bass Attempts Sept 16, 2022 vs. No. 24 PIR, Katon Storks (65) Oct. 7, 2022 by No. 24 PIR, Katon Storks (65) 254 - Bass Completions Oct. 21, 2023 vs. No. 2014 vs. Mingina, Garge Gorney, Haynes King (10) Oct. 7, 2023 by No. 17 Monit (Fau), Sylve molyer (3) 200-999 Yards Passing Sept. 30, 2023 vs. Boxing (Gen, Haynes King (16) Oct. 7, 2023 by No. 17 Monit (Fau), Sylve molyer (3) Rushed & Fassed for 100-Y Vfs. Oct. 17, 2023 vs. No. 10, 2001 at Wingina, Garge Gordey (48) Oct. 7, 2020 by No. 10 Central Attempts (49) 00-999 Yards Total Offense Oct. 23, 2023 vs. No. 17 North Camina, Haynes King (138/Y37) Oct. 23, 2023 vs. No. 17 North Camina, Haynes King (138/Y37) 10-169 Pards Total Offense Oct. 23, 2023 vs. No. 17 North Camina, Haynes King (17) Oct. 7, 2023 by No. 17 Mani (Fa), Xawier Bestrapo (12) 10-199 Yards Receiving Oct. 24, 2028 vs. No. 17 North Camina, Haynes King (17) Oct. 7, 2023 by No. 17 Mani (Fa), Xawier Bestrapo (12) 200-Yards Receiving Oct. 2, 2023 vs. No. 17 North Camina, Haynes King (17) Oct. 7, 2023 by No. 17 Mani (Fa), Xawier Bestrapo (12) 200-Yards Receiving Oct. 2, 2023 vs. No. 17 North Camina, Haynes King (17) Oct. 7, 2023 by No. 17 Mani (Fa), Xawier Bestrapo (12) 200-Yards			
40+ Pass Altempts Sept. 16, 2023 vs. No. 17/10 On Miss, Haynes King (41) Oct. 1, 2022 hy No. 24 Pitt, Kados Disols (45) 52+ Pass Completions Oct. 2, 2021 at Winghina, Jeff Sing (27) Oct. 1, 2022 hy No. 24 Pitt, Kados Disols (45) 000- 399 Yards Passing Sept. 10, 2023 vs. Boaton College, Haynes King (30) Oct. 28, 2023 hy No. 17 Mont Grainin, Dave Maye King (30) 400+ Yards Passing Nov. 10, 2001 at Winghina, Genopa Godsay (48) Oct. 12, 2023 vs. Boaton College, Haynes King (17) Rushed & Fasses for 100- Yds. Nov. 14, 2013 at Clemison Oct. 28, 2023 hy No. 17 Mont Carolina, Javenes (40) 300-399 Yards Total Offense Oct. 28, 2023 vs. No. 17 Mont Carolina, Javenes (46) Oct. 28, 2023 vs. No. 17 Mont Carolina, Javenes (46) 104- Passes Total Offense Oct. 28, 2023 vs. No. 17 Mont Carolina, Javenes (46) Oct. 28, 2023 vs. No. 17 Mont Carolina, Javenes (46) 104- Pass Total Offense Oct. 28, 2023 vs. No. 17 Mont Carolina, Javenes (46) Oct. 28, 2023 vs. No. 17 Mont Carolina, Javenes (46) 104- Pass Total Offense Oct. 28, 2023 vs. No. 17 Mont Carolina, Javenes (46) Oct. 78, 2023 hy No. 17 Mismi (Ha), Xavene Restrop (12) 104- Pass Total Offense Oct. 28, 2023 vs. No. 17 Mont Carolina, Javenes (46) Oct. 78, 2023 hy No. 17 Mismi (Ha), Xavene Restrop (12) 104- Passtre Reserving Oct. 48, 2023 vs. No. 17 Mont Carol			
25+ Pass Completions Oct. 2, 2023 vs. 2021 at Virginia, 2075 Oct. 1, 2023 vs. 2014 Wirginia, 2075 300-939 Yards Passing Sept. 30, 2023 vs. Bowling Green, Haynes King (3) Oct. 7, 2023 by No. 17 North Camina, Drake Maye (310) Odo-Yards Passing Nov. 10, 2001 at Wirginia, George George Wey, 49(8) Oct. 7, 2023 by No. 17 North Camina, Drake Maye (310) Rushed & Fassed for 100+ Yds. Oct. 1, 2023 vs. Boston College, Haynes King (150/204) Oct. 3, 2023 vs. Boston College, Haynes King (128/255) Oot. 20, 300-399 Yards Total Offense Oct. 2, 2023 vs. No. 17 North Camina, Haynes King (17) Oct. 2, 2023 vs. Dotaton College, Haynes King (128/255) Ota House Store College, Haynes King (128/256) Oct. 2, 2023 vs. No. 17 North Camina, Haynes King (128/257) Oct. 2, 2023 vs. No. 17 North Camina, Haynes King (17) Oct. 2, 2023 vs. No. 17 North Camina, Haynes King (17) Oct. 2, 2023 vs. No. 17 North Camina, Haynes King (17) Oct. 2, 2023 vs. No. 17 North Camina, Haynes King (17) Oct. 2, 2023 vs. No. 17 North Camina, Eis Singleto J. (117) Oct. 2, 2023 vs. No. 17 North Camina, Eis Singleto J. (117) Oct. 2, 2023 vs. No. 17 North Camina, Eis Singleto J. (117) Oct. 2, 2023 vs. No. 17 North Camina, Eis Singleto J. (117) Oct. 2, 2023 vs. No. 17 North Camina, Eis Singleto J. (117) Oct. 2, 2023 vs. No. 17 North Camina, Eis Singleto J. (117) Oct. 2, 2023 vs. No. 17 North Camina, Eis Singleto J. (117) Oct. 2, 2023 vs. Doston Oallege, Thamanestage (128)<			
Threw 3 Interceptions Oct. 21, 2023 se. Boston Collega, Haynes King (3) Oct. 7, 2023 by No. 17 Memi (Fia), Tyler Van Dyke (3) 300-399 Yorks Fassing Nov. 10, 2001 at Wignia, George Godsey (46) Oct. 28, 2023 by No. 17 Mems (Hing Charles Ages (20)) Rushed & Passasing Nov. 10, 2001 at Wignia, George Godsey (46) Oct. 21, 2023 vb. No. 17 Mems (Hing Charles Ages (20)) Rushed & Passasing Nov. 14, 2013 at Clemson Oct. 21, 2023 vb. Seaton College, Haynes King (150/24) 300-399 Yarks Total Offense Oct. 29, 2013 vb. No. 17 Moht Cantons (469) Oct. 6, 2012 Vb. Nonas Castellanes (RS) 400+ Yarks Total Offense Oct. 29, 2013 vb. No. 17 Moht Cantons (469) Oct. 6, 2012 Vb. Nonas Castellanes (RS) 100-199 Yarks Receiving Oct. 29, 2014 vb. No. 17 Moht Cantons, Fils Biogeton, 10, 10 Moht Castellanes (RS) Oct. 6, 2012 Vb. Mem (Fa), Charles Market Pastergo (12) 200-Yarks Receiving Oct. 49, 2012 vb. No. 17 Moht Cantons (10) Oct. 7, 2023 by No. 17 Memi Fa), Vawer Bettergo (12) 200-Yarks Receiving Oct. 8, 2023 vb. No. 17 Moht Cantons (10) Nor. 13, 2021 Vb. Nawer Bettergo (12) 201-Yarks Receiving Oct. 8, 2023 vb. No. 17 Moht Cantons (10) Nor. 13, 2021 Vb. Nawer Bettergo (12) 202-Yarks Receiving Sept. 12, 2023 vb. No. 17 Moht Cantons (14) Nov. 13, 2021 Vb. Nov. 2524 Tensose (20) <t< th=""><th></th><th></th><th></th></t<>			
300-399 Yards Passing Sept. 30, 2022 vs. Bowling Grein, Hames King (244) Oct. 23, 2023 fp. No. 12. North Cacolina, Drake Maye (210) Rushed & Passen for 100+ Yds. Oct. 12, 2023 vs. Boston College, Haynes King (150/204) Oct. 17, 2020 tp. Nor. 12 Avanter 4(4) Rushed & Passen for 100+ Yds. Nor. 14, 2013 tp. King (128/255) Oct. 30, 1997 tp. North Cacolina, Haynes King (128/255) Rushed & Received for 100+ Yds. Nor. 14, 2013 tp. King (128/250) J. Linchen Lawrence 4(4) 900-399 Yards Potel Offense Oct. 28, 2023 vs. No. 17 North Cacolina, Haynes King (377) Oct. 21, 2023 vs. Boston College, Haynes King (370) 900-399 Yards Fotel Offense Oct. 28, 2023 vs. No. 17 North Cacolina, Fet Singleth north (139/137) Oct. 6, 2012 by Clemson, Tight Borgt (460) 904 Fards Roceiving Oct. 7, 2006 vs. No. 17 North Cacolina, Fet Singleth north (139, 130) Oct. 6, 2012 by Clemson, Tight Borgt (460) 910-199 Yards Roceiving Oct. 4, 2007 vs. No. 17 North Cacolina, Fet Singleth north (139, 130) Oct. 7, 2025 by Nor. 17 Namir (Fas.), North Singleth (129, 100) 910-199 Yards Roceiving Oct. 4, 2007 vs. No. 17 North Cacolina, Fet Singleth north (10) Oct. 6, 2021 by Marin (Fas.), Carlierisch Ramer (120) 914 Total Yards Roceiving Oct. 4, 2003 vs. No. 17 North Cacolina, Haynes King (14) Nov. 13, 2021 by Moston College 914 Total Yards Roceiving <th></th> <th></th> <th></th>			
400- Yards Passing Nov. 10, 2001 at Winghia, Garage Gotaley, (48): Oct. 21, 2023 vs. Boath College, Harnes King (126/26): Rushed & Passes for 100+ Yds. Nov. 14, 2013 at Clemson Oct. 21, 2023 vs. Boath College, Harnes King (126/26): 300-399 Yards Total Offense Oct. 29, 2023 vs. Boath College, Harnes King (127): Oct. 21, 2023 vs. Boath College, Harnes King (37): 300-399 Yards Total Offense Oct. 29, 2016 vs. Units, Garage Gotaley, Harnes King (37): Oct. 6, 2012 vs. Theamse, Tagih Boqt (46): 400- Yards Total Offense Oct. 29, 2016 vs. Units, Garage Gotaley, Harnes (45): Oct. 7, 2025 tp. No. 17 Mamil (Fa), Charles Total Offense 200- Yards Receiving Oct. 4, 2004 vs. Dule, Demringhan Total Offense (23): Nov. 6, 2021 tp. Mamil (Fa), Charles Total Offense 200- Yards Receiving Oct. 4, 2004 vs. Dule, Demringhan Total Offense (23): Nov. 6, 2021 tp. Mamil (Fa), Charles (46): 200- Yards Receiving Sept. 4, 2017 vs. No. 2524 Termessee (201) Jahn Kally (4) Jahn Kally (4) 3- Touchdowns Rushing Sept. 10, 2022 vs. Western Carolina Nov. 72, 2021 by. No. 160/20, States (4) 3- Touchdowns Passing Sept. 10, 2022 vs. Western Carolina Nov. 72, 2021 by. No. 160/20, States (4) 3- Touchdowns Receiving Sept. 11, 2004 vs. Clenson, Calvin Juhrson (3) Nov. 72, 2021 by. No. 160/20, State			
Rushed & Passed for 100+ Yds. Oct. 21, 2023 vs. Bestin Callege, Haynes King (150/204) Oct. 21, 2023 vs. Boston Callege, Haynes King (126/204) Rushed & Received for 100+ Yds. Nor. 14, 2013 at Clemson Oct. 30, 1927 N photh Carolina Bool-399 Yards Total Offense Oct. 28, 2023 vs. Bo. 17 Nucht Carolina, Haynes King (126/204) Oct. 21, 2023 vs. Boston Callege, Thomas Castellanos (38) 400- Yards Total Offense Oct. 28, 2023 vs. Bo. 17 Nucht Carolina, Haynes King (150/2044) Oct. 21, 2023 vs. Boston Callege, Thomas Castellanos (38) 400- Yards Total Offense Oct. 29, 2016 vs. Divke, Justin Thomas (459) Oct. 4, 2023 Vs. Boston Callege, Thomas Castellanos (38) 100-199 Yards Receiving Oct. 4, 2028 vs. Buster, Demanjus Thomas (220) Sept. 4, 2017 vs. Noc. 25/24 Ternessee (201) Sept. 4, 2017 vp. Noc. 25/24 Ternessee (201) 3+ Touchdowns Scored Sept. 4, 2017 vs. Noc. 25/24 Ternessee (201) Sept. 4, 2021 vp. Noc. 25/24 Ternessee (201) 3+ Touchdowns Receiving Get. 12, 2022 vs. Western Carolina Nor. 12, 2012 vp. Noc. 25/24 Ternessee (201) 3+ Touchdowns Passing Oct. 24, 2023 vs. No. 17 North Carolina, Haynes King (14) Nor. 28, 2024 vs. Noent Callege Mashing & Receiving Get. 1, 12023 vs. Boston Callege, Haynes King (17) Nort. 18, 2017 vp. North Carolina, Haynes King (17) 3+ Touchdowns Passing Oc			
Rushed & Received for 100+ Yds. No. 14, 2013 at Cleman Oct. 30, 1997 by North Carolina 300-399 Yards Total Offense Oct. 28, 2023 vs. No. 17 North Carolina, Haymes King (377) Oct. 21, 2023 by Boath Callege, Thomas C533. 000-Yards Total Offense Oct. 29, 2023 vs. No. 17 North Carolina, Haymes King (377) Oct. 21, 2023 by No. 17 Miami (Fla.), Xavier Restrepo (12) 100-199 Yards Receiving Oct. 4, 2008 vs. Marginan, Cakin Johnsen (10) Oct. 7, 2023 by No. 17 Miami (Fla.), Xavier Restrepo (12) 100-199 Yards Receiving Oct. 4, 2008 vs. Duele, Demanyius Thomas (250) Nor. 6, 2027 by No. 17 Miami (Fla.), Xavier Restrepo (12) 200-Yards Receiving Oct. 4, 2007 vs. No. 25/24 Termessee (201) Sqit. 4, 2017 by No. 25/24 Termessee (201) 3- Touchdowns Rushing Sept. 10, 2022 vs. Western Carolina Nor. 13, 2027 by No. 17 Miami (Fla.), Xavier Restrepo (12) 3- Touchdowns Receiving Sept. 11, 2004 vs. Cleman, Cakin Johnson (3) Nor. 42, 2020 by No. 17 Worth Carolina, Haynes King (14) Nor. 27, 2023 by No. 17 Worth Carolina, Haynes King (14) Nor. 12, 2021 by No. 15 concip. 3- Touchdowns Receiving Sept. 11, 2004 vs. Cleman, Cakin Johnson (17) Nor. 12, 2021 by No. 15 concip. Nor. 12, 2021 by No. 15 concip. 3- Touchdowns Receiving Sept. 11, 2004 vs. Cleman, Cakin Johnson (17) Nor. 12, 2021 by Nor. 16 concin. <t< th=""><th></th><th></th><th></th></t<>			
Bober Gorbing (126/2023) J. Linon (138/137) 00-399 Yarks Total Offense Oct. 28, 2023 vs. No. 17 North Carolina, Hynes King (77) Oct. 27, 2026 by Boston College, Thomas Castillanos (33) 00- Yarks Total Offense Oct. 29, 2016 vs. Dike, Justin Thomas (459) Oct. 6, 2012 by Censon, Tajh Edogl (460) 10- 199 Yarks Receiving Oct. 24, 2026 vs. No. 17 Konth Carolina, Eric Singleton JL (117) Oct. 7, 2023 by No. 17 Martin (Fia.), Xaver Restrepo (12) 200- Yards Receiving Oct. 4, 2008 vs. Dick, Demarylus Thomas (230) Noc. 6, 2021 by Martin (Fia.), Carateston Rearbon (210) 4- Touchdowns Scored Sept. 4, 2017 vs. No. 25/24 Tamessee (201) Sept. 4, 2017 vs. No. 25/24 Tamessee (201) 4- Touchdowns Receiving Sept. 1, 3020 Vs. No. 26, 2021 by No. 17 Martin (Fia.), Xaver Restrepo (12) 3- Touchdowns Receiving Sept. 1, 3020 Vs. Sept. Carateston Restrepo (12) 4- Touchdowns Passing Oct.28, 2023 vs. No. 17 North Carolina, Hynes King (4) Noc. 27, 2021 by No. 17 Martin (4) Rushing & Receiving Tbs Oct. 24, 2023 vs. No. 17 North Carolina, Hynes King (4) Noc. 16, 2011 by Nirginia Tech. Hendon Hooker (17) Rushing & Receiving Tbs Oct. 21, 2023 vs. North Carolina Nov. 17, 2007 vs. North Carolina Nov. 18, 2017 by No. 17 Martin Martin (4) Rotel Goals Sept. 23, 2023 vs. No. 17 North Carolin			
300-399 Yards Total Offense Oct. 28, 2023 vs. No. 17 North Carolina, Haynes King (377) Oct. 21, 2023 vs. Boston College, Thomas Castellans (383) 000- Yards Total Offense Oct. 7, 2006 vs. Maryland, Calvin Johnson (10) Oct. 7, 2023 by No. 17 Minni (Fla.), Xavier Restrepo (12) 100-Tips Yards Receiving Oct. 28, 2023 vs. No. 17 Morth Carolina, Eric Singleton Jr. (117) Oct. 7, 2023 by No. 17 Minni (Fla.), Xavier Restrepo (12) 100-Tips Yards Receiving Oct. 42, 2023 vs. No. 17 Morth Carolina, Eric Singleton Jr. (117) Oct. 7, 2023 by No. 17 Minni (Fla.), Xavier Restrepo (12) 100-Tips Yards Receiving Oct. 42, 2023 vs. No. 17 Morth Carolina, Eric Singleton Jr. (12) Nov. 18, 2021 by Minni (Fla.), Xavier Restrepo (12) 4- Touchdowns Rushing Sept. 10, 2022 vs. Western Carolina Nov. 13, 2021 by No. 25/24 Tennessee (201) 3- Touchdowns Receiving Sept. 11, 2004 vs. Clemson, Calvin Johnson (3) Nov. 13, 2021 by No. 15/204 Tennessee (201) 3- Touchdowns Passing Oct. 24, 2020 as Boston College, Resne King (1/) Nov. 18, 2019 by Virginia Tech, Hendon Hooker (1/2) Rushing & Passing TDs Oct. 21, 2022 vs. No. 17 Morth Carolina, Haynes King (1/1) Nov. 16, 2017 by Uriginia Tech, Hendon Hooker (1/2) Rushing & Passing TDs Oct. 21, 2023 vs. Uoit Phanes King (1/1) Nov. 16, 2017 by Uriginia Tech, Hendon Hooker (1/2) Rushing & Passing TDs	Rushed & Received for 100+ Yds.		-
400- Yards Total Offense Oct. 29, 2016 vs. Duke, Justin Thomas (456) Oct. 6, 2012 by Clemson, Tajh Bogt (460) 104 - Receptions Oct. 7, 2005 ws. Maryland, Cakhan Johnson (10) Oct. 7, 2023 by No. 17 Maint (Fa), Xavier Restrop (12) 200+ Yards Receiving Oct. 4, 2008 vs. Duke, Justin Thomas (230) Nov. 6, 2021 by Maint (Fa), Xavier Restrop (12) 200+ Yards Receiving Oct. 4, 2008 vs. Duke, Justin Thomas (230) Nov. 6, 2021 by Maint (Fa), Xavier Restrop (12) 200+ Yards Receiving Sept. 4, 2017 vs. No. 2524 remessee (201) Sept. 4, 2017 by No. 2524 remessee (201) 34 Touchdowns Stored Sept. 1, 2004 vs. Clemson, Calvin Johnson (3) Nov. 3, 2021 by Basion College 34 Touchdowns Receiving Sept. 1, 2004 vs. Clemson, Calvin Johnson (3) Nov. 27, 2021 by No. 16 eorgia, Maraned Massaquol (3) 44 Touchdowns Passing Oct. 28, 2023 vs. No. 17 North Carolina, Haynes King (1) Nov. 18, 2017 by No. 11 / Vo. 11 (Nov. 11/V) Rushing & Receiving TDS Oct. 21, 2023 us. Boston College, Hayneas King (1/1) Nov. 18, 2017 by Duke Receiving TDS Oct. 21, 2023 us. Note Notth Carolina Nov. 18, 2017 by Duke Are Edida S Oct. 1, 2023 us. Note Notth Carolina Nov. 18, 2017 by Duke 3 Field Goals Oct. 1, 2023 at Wake Forest Sept. 1, 2021 by Usoiville <th></th> <th></th> <th></th>			
10+ Receptions Oct. 7, 2006 vs. Maryland, Calvin Johnson (10) Oct. 7, 2023 by No. 17 Mamir [Ha], Xavier Restrepo (12) 200+ Yards Receiving Oct. 4, 2008 vs. Duke, Demarylus Thomas (230) Nov. 6, 2021 by Mamir [Ha], Xavier Restrepo (12) 200+ Yards Receiving Oct. 4, 2007 vs. No. 25/24 Termessee (201) Sept. 4, 2017 by No. 25/24 Termessee (201) 4+ Touchdowns Scored Sept. 4, 2017 vs. No. 25/24 Termessee (201) Sept. 4, 2017 by No. 25/24 Termessee (201) 3- Touchdowns Rushing Sept. 10, 2022 vs. Western Carolina Nov. 13, 2021 by Baston College A touchdowns Passing Oct. 24, 2023 vs. No. 17 North Carolina, Larjenes King (4) Nov. 29, 2008 by Georgia, Mohamed Massaquai (3) 4- Touchdowns Passing TDs Oct. 24, 2022 vs. No. 17 North Carolina, Larjenes King (4) Nov. 29, 2008 by Georgia, Mohamed Massaquai (3) Passing & Receiving TDs Oct. 24, 2023 vs. No. 17 North Carolina, Larjenes King (1/1) Nor. 16, 2015 by Virginia Tech. Hendon Hooker (1/2) Passing & Receiving TDs Nov. 7, 2007 vs. North Carolina, Larjenes King (4) Nov. 17, 2007 vs. North Carolina, Larjenes King (1/1) Steld Goals Sept. 2, 2023 ut No. 27, 2023 ut No. 27, 2021 by No. 11/10 Mami, Trave Homer (1/1) Passing & Receiving TDs Field Goals Sept. 1, 2023 by Louisville Sept. 1, 2023 by Louisville			
100-199 Yards Receiving Oct. 28, 2023 vs. No. 17 North Carolina, Eric Singleton JL (117) Oct. 7, 2023 by No. 17 Marri (Fal.), Xavier Restrops (123) 200-Yards Receiving Oct. 4, 2008 vs. Duke, Domanylus Thomas (230) Nov. 6, 2021 by Marri (Fal.), Charleton Rentho (210) 4- Touchdowns Scored Sept. 4, 2017 vs. No. 25/24 Tennessee (201) Sept. 4, 2017 by No. 25/24 Tennessee (201) 4- Touchdowns Rushing Sept. 10, 2022 vs. Western Carolina Nov. 13, 2021 by Boston College 2- Touchdowns Receiving Sept. 11, 2004 vs. Clemson, Calvin Johnson (3) Nov. 29, 2008 by Georgia, Mohamed Massaquoi (3) 4- Touchdowns Passing Oct. 28, 2023 vs. No. 17 North Carolina, Haynes King (M) Nov. 27, 2021 by No. 1 Georgia, Stetson Bennett (4) Rushing & Receiving TDS Oct. 24, 2020 at Boston College, Haynes King (M) Nov. 12, 2017 by No. 11/10 Marni, Travis Homer (1/1) Rushing & Receiving TDS Nov. 17, 2007 vs. North Carolina Nov. 16, 2018 by Virginia Tech. Hendon Hoker (1/2) 7 Bield Goals Sept. 23, 2023 at Wake Forest Sept. 1, 2023 by Louisville 4/data Birl; A-d. 2017 by No. 11/10 Marni, Travis Bell Sept. 1, 2023 by Louisville 4/data Birl; A-d. 2017 by No. 11/10 Marni, Travis Bell Sept. 1, 2023 by Louisville 3 Field Goals Sept. 2, 2023 at Make Forest Sept. 1, 2023 by Louisv			
200- Yards Receiving Oct. 4, 2009 vs. Duke, Demarylus Thomas (230) Nov. 6, 2021 by Mami (Fla.), Charleston Rambo (210) 4+ Touchdowns Scored Spt. 4, 2017 vs. No. 25/24 Tennessee (201) Spt. 4, 2017 by No. 25/24 Tennessee (201) 3+ Touchdowns Rushing Sept. 10, 2022 w. Western Carolina Nov. 13, 2021 by Boston College 3+ Touchdowns Receiving Sept. 11, 2004 w. Clemson, Calvin Johnson (3) Nov. 29, 2008 by Georgia, Mohamed Massaquoi (3) 4+ Touchdowns Passing Oct. 24, 2023 vs. Nos.17 North Carolina, Haynes King (4) Nov. 27, 2021 by No. 11/10 Miam, Trave Homer (1/1) Rushing & Passing TDs Oct. 24, 2020 at Boston College, Haynes King (1/1) Nov. 16, 2017 by Yulpina Tech, Hendon Hooker (1/2) Passing X Receiving TDs Oct. 24, 2020 at Boston College, Haynes King (1/1) Nov. 16, 2017 by Yulpina Tech, Hendon Hooker (1/2) Passing X Receiving TDs Nov. 17, 2007 vs. Noth Carolina Nov. 18, 2017 by Ouke 3 Field Goals Sept. 1, 2022 at No.2021 M Waike Forest Sept. 1, 2023 by Louisville 4+ Field Goals Getrin Taylor Bonne Butker (52) Nov. 26, 2022 by No. 120 Nini Tech Gatin Stewart (4-0-4) Sept. 1, 2023 by Louisville Sept. 4, 2027 vs. Nothe Dame Gatin Stewart (40/miss) Nov. 17, 2007 by. Noth Carolina, Betwart (40/miss)			
4+ Touchdowns Scored Sept. 4, 2017 vs. No. 25/24 Tennessee (201) Sept. 4, 2017 vs. No. 25/24 Tennessee (201) 3+ Touchdowns Rushing Sept. 10, 2022 vs. Western Carolina Nov. 13, 2021 vs. Stoth Kelly (4) 3+ Touchdowns Reselving Sept. 11, 2004 vs. Western Carolina Nov. 13, 2021 vs. Stoth Kelly (4) 3+ Touchdowns Passing Oct. 28, 2023 vs. No. 17 North Carolina, Haynes King (4) Nov. 29, 2008 by Georgia, Mohamed Massaquoi (3) 4+ Touchdowns Passing Oct. 28, 2023 vs. No. 17 North Carolina, Haynes King (4) Nov. 29, 2008 by Georgia, Stetson Bennett (4) Rushing & Receiving TDs Oct. 21, 2023 vs. Boston College, Haynes King (1/1) Nov. 16, 2019 by Virginia Tech, Hendon Hooker (1/2) Passing J Receiving TDs Nov. 17, 2007 vs. North Carolina Nov. 16, 2019 by Virginia Tech, Hendon Hooker (1/2) 7 Steld Goals Sept. 1, 2023 vs. No. 17 North Carolina Nov. 16, 2019 by Urginia Tech, Hendon Hooker (1/2) 7 Steld Goals Sept. 1, 2023 vs. North Carolina Nov. 17, 2007 vs. North Carolina Nov. 17, 2007 vs. North Carolina 4+ Field Goals Sept. 1, 2020 vs. North Carolina Nov. 17, 2007 vs. North Carolina Nov. 17, 2023 by Louisville 4dam Bir (3-6-3) Brock Travelstead (-6-6-4) Brock Travelstead (-6-6-4) Brock Travelstead (-6-6-4) 5 Field Goal <td< th=""><th></th><th></th><th></th></td<>			
Tabuon Marshall (6) John Kelly (4) 3+ Touchdowns Rushing Sept. 10, 2022 vs. Western Carolina Dontes Smith (3) Nov. 13, 2021 by Boston College Philu Jurkovec (3) 3- Touchdowns Receiving Sept. 11, 2004 vs. Clemson, Calvin Johnson (3) Nov. 27, 2021 by No. 16oroja, Stateon Bennett (4) 4- Touchdowns Passing Oct. 24, 2020 at Boston College, Ahmarean Brown (1/1) Oct. 14, 2017 by No. 16oroja, Stateon Bennett (4) Rushing & Receiving TDs Oct. 24, 2020 at Boston College, Haynes King (4) Nov. 16, 2019 by Uriginia Tech, Hendon Hooker (1/2) Passing & Receiving TDs Oct. 24, 2020 at Boston College, Haynes King (1/1) Nov. 16, 2019 by Uriginia Tech, Hendon Hooker (1/2) Passing & Receiving TDs Nov. 17, 2007 vs. North Carolina Nov. 18, 2017 by Duke 3 Field Goals Sept. 23, 2023 at Walee Forest Sept. 1, 2023 by Louisville Gain Stewart (4-of-4) Brock Travelstead (4-of-4) 4 Field Goals Oct. 1, 2022 at No. 24 Pitt Sept. 1, 2023 by Louisville Gain Stewart (4-of-4) Brock Travelstead (4-of-4) Brock Travelstead (4-of-4) 5 Field Goal Dec. 31, 2016 vs. Kentucky, Harrison Butker (52) Nov. 26, 2022 by No. 1 Georgia, Jack Podlesny (50) Attempted a 60-yard Field Goal Sept. 4, 2021 vs. Virginia Tech			
3+ Touchdowns Rushing Sept. 10, 2022 vs. Western Carolina Nov. 13, 2021 by Boston College 3+ Touchdowns Receiving Sept. 11, 2004 vs. Clemson, Calvin Johnson (3) Nov. 29, 2006 by Georgia, Mohamed Massaquoi (3) 4+ Touchdowns Passing Oct. 28, 2023 vs. No. 17 North Carolina, Haynes King (4) Nov. 29, 2006 by Georgia, Stetson Bennett (4) Rushing & Receiving TDs Oct. 24, 2020 at Boston College, Haynes King (1/1) Nov. 16, 2019 by Virginia Tech, Hendon Hooker (1/2) Rushing & Receiving TDs Oct. 21, 2023 vs. Boston College, Haynes King (1/1) Nov. 16, 2019 by Virginia Tech, Hendon Hooker (1/2) Passing & Receiving TDs Nov. 17, 2007 vs. North Carolina Nov. 18, 2017 by No. 11/10 Minmi, Travis Homer (1/1) Steld Goals Sept. 12, 2022 at Wake Forest Sept. 1, 2023 by Louisville 4 Field Goals Oct. 1, 2022 at No. 24 Pitt Sept. 1, 2023 by Louisville Gavin Slewart (4-0 ⁻⁴) Brock Travelstead (4-0 ⁻⁴) Sept. 1, 2007 vs. North Dame 5 Field Goal Dec. 31, 2016 vs. Kentucky, Harrison Butker (52) Nov. 78, 2007 by North Carolina, Gavin Slewart (60/miss) Comore Barth (62/miss) Oct. 28, 2023 vs. No. 17 North Carolina, David Shanahan (10) None recorded 64- Punts Oct. 28, 2023 vs. No. 17 North Carolina, Sept. 23, 2017 by North Carolina, Ben Kierman (6	4+ Touchdowns Scored		
Dontae Smith (3) Phil Jurkrowe (3) 3 + Touchdowns Receiving Sept. 11, 2004 vs. Clemson, Calvin Johnson (3) Nov. 29, 2008 by Georgia, Mohamed Massaquoi (3) 4 + Touchdowns Passing Oct. 28, 2023 vs. No. 17 North Carolina, Haynes King (4) Nov. 27, 2021 ty No. 1 Georgia, Stetson Bennett (4) Rushing & Receiving TDs Oct. 24, 2020 at Boston College, Ahmarean Brown (1/1) Oct. 14, 2017 by No. 11/10 Marni, Travis Homer (1/1) Passing & Receiving TDs Oct. 24, 2023 vs. Stoon College, Ahmarean Brown (1/1) Oct. 14, 2017 by No. 16, 2019 by Virginia Tech, Hendon Hooker (1/2) Passing & Receiving TDs Nor. 17, 2007 vs. North Carolina Nov. 18, 2017 by Oute 3 Field Goals Sept. 23, 2023 at Wake Forest Sept. 1, 2023 by Louisville 4 A Field Goals Oct. 1, 2022 at No. 24 Pltt Sept. 1, 2023 by Louisville Gavin Stewart (4-of-4) Brock Travelstead (4-of-4) Brock Travelstead (4-of-4) 5 Field Goal Opt. 1, 2007 vs. Notre Dame Oct. 30, 2021 by North Rodinas Attempted a 60-yard Field Goal Sept. 4, 2021 vs. Northern Illinois Nov. 17, 2007 by North Carolina Attempted a 60-yard Field Goal Sept. 4, 2021 vs. Northern Illinois Nov. 17, 2007 by North Carolina, Ber Kierran (60) Ot. 28, 2022 by No. 111 North Carolina, David Sh			
3+ Touchdowns Receiving Sept. 11, 2004 vs. Clemson, Calvin Johnson (3) Nov. 29, 2008 by Georgia, Mohamed Massaquol (3) 4+ Touchdowns Passing Oct. 24, 2023 vs. No. 17 North Carolina, Haynes King (4) Nov. 27, 2021 by No. 1 Georgia, Stetson Bennett (4) Rushing & Receiving TDs Oct. 24, 2020 at Boston College, Ahmarean Brown (1/1) Nov. 18, 2017 by No. 11/10 Mami, Travis Homer (1/1) Rashing & Receiving TDs Oct. 24, 2020 at Boston College, Haynes King (1/1) Nov. 18, 2017 by Uvig'inia Tech, Hendon Hooker (1/2) Passing & Receiving TDs Not. 17, 2007 vs. North Carolina Nov. 18, 2017 by Duis' 3 Field Goals Sept. 23, 2023 at Wake Prosts Sept. 1, 2023 by Louisville 4 + Field Goals Oct. 1, 2022 at No. 24 Pitt Sept. 1, 2023 by Louisville 6 Gavin Stewart (4-of-4) Brock Travelstead (4-of-4) Brock Travelstead (4-of-4) 5 Field Goal Dect. 31, 2016 vs. Kentucky, Harrison Butker (52) Nov. 2022 by No. 1 Georgia, Jack Podiesny (50) Attempted a 60-yard Field Goal Dect. 29, 2022 vs. Virginia, David Shanahan (10) None recorded 10+ Punts Oct. 20, 2022 vs. Virginia, David Shanahan (10) None recorded 10- Punt Return Yards Aug. 31, 2002 vs. Vientravia Shanahan (10) None recorded 10- Punt Return Y	3+ Touchdowns Rushing		
4+ Touchdowns Passing Oct. 28, 2023 vs. No. 17 North Carolina, Haynes King (4) Nov. 27, 2021 by No. 1 Georgia, Stetson Bernett (4) Rushing & Receiving TDs Oct. 24, 2020 at Boston College, Ammarean Brown (1/1) Nov. 12, 2017 by No. 11/10 Mami, Travis Homer (1/1) Passing & Receiving TDs Oct. 21, 2023 vs. Boston College, Haynes King (1/1) Nov. 18, 2017 by Duke Taylor Bennett (1/1) Shaun Wilson (1/2) Shaun Wilson (1/2) 3 Field Goals Sept. 23, 2023 at Wake Forest Sept. 1, 2023 by Louisville At+ Field Goals Oct. 1, 2022 at No. 24 Pitt Sept. 1, 2023 by Louisville Gavin Stewart (4-of-4) Brock Travelstead (4-of-4) Sept. 1, 2023 by Louisville 5 Field Goal Oct. 1, 2022 at No. 24 Pitt Sept. 1, 2023 by Louisville Gavin Stewart (4- of-4) Brock Travelstead (4-of-4) Sept. 1, 2023 by Louisville 5 Field Goal Oct. 20, 2021 by Virginia Tech Tarks Bell (5) Made a 50-yard Field Goal Dec. 31, 2016 vs. Kentucky, Harrison Butker (52) Nov. 72, 2022 by No. 1 Georgia, Jack Podlesny (50) Mate a 50-yard Field Goal Sept. 4, 2021 vs. North Carolina, Bavid Shanahan (10) None recorded Go-69 yard Punt Oct. 20, 2022 vs. Virginia, David Shanahan (10) None recorded			
Rushing & Receiving TDs Oct. 24, 2020 at Boston College, Ahmarean Brown (1/1) Oct. 14, 2017 by No. 11/10 Miami, Travis Homer (1/1) Rushing & Passing MDS Oct. 21, 2023 vs. Boston College, Haynes King (1/1) Nov. 16, 2019 by Virginia Tech, Hendon Hooker (1/2) Passing & Receiving TDS Nov. 17, 2007 vs. North Carolina Nov. 18, 2017 by Duke Taylor Bennett (1/1) Shaun Wilson (1/2) 3 Field Goals Sept. 23, 2023 at Wake Forest Sept. 1, 2023 by Louisville Adata Birr (3-6-3) Brock Travelstead (4-of-4) Brock Travelstead (4-of-4) 4 + Field Goals Oct. 1, 2022 at No. 24 Pitt Sept. 1, 2023 by Louisville Gavin Stewart (4-0f-4) Brock Travelstead (4-of-4) Brock Travelstead (4-of-4) 5 Field Goal Dec. 31, 2016 vs. Kentucky, Harrison Butker (52) Nov. 26, 2022 by No. 1 Georgia, Jack Podlesny (50) Made a 50-yard Field Goal Sept. 4, 2021 vs. Northem Illinois Nov. 77, 2007 by North Carolina Gavin Stewart (60/miss) Connor Barth (63/miss) Connor Barth (63/miss) 10+ Punts Oct. 20, 2022 vs. Wirginia, David Shanahan (10) None recorded 60-69 yard Punt Oct. 29, 2021 vs. Chemosn Sept. 4, 2017 by No. 27/21 Puntshurgh 0-49 vard Heurn Yards Aug. 31, 2002 vs. Vanderbilt, Kelley Rhino (110) <td< th=""><th><u> </u></th><th>Sept. 11, 2004 vs. Clemson, Calvin Johnson (3)</th><th></th></td<>	<u> </u>	Sept. 11, 2004 vs. Clemson, Calvin Johnson (3)	
Rushing & Passing TDs Oct. 21, 2023 vs. Boston College, Haynes King (1/1) Nov. 16, 2017 by Virginia Tech, Hendon Hocker (1/2) Passing & Receiving TDs Nov. 17, 2007 vs. North Carolina Nov. 18, 2017 by Duke Taylor Bennett (1/1) Shaun Wilson (1/2) 3 Field Goals Sept. 23, 2023 at Wake Forest Sept. 1, 2023 by Louisville 4 + Field Goals Oct. 1, 2022 at No. 24 Plt Sept. 1, 2023 by Louisville Gavin Stewart (4-of-4) Brock Travelstead (4-of-4) 5 Field Goal Attempts Sept. 1, 2007 vs. Notre Dame Oct. 30, 2021 by Virginia Tech Made a 50-yard Field Goal Dec. 31, 2016 vs. Kentucky, Harrison Butker (52) Nov. 76, 2022 by No. 1 Georgia, Jack Podlesny (50) Attempted a 60-yard Field Goal Sept. 4, 2021 vs. Northern Illinois Nov. 77, 2007 by Morth Carolina, Ben Kiernan (60) Go-69 yard Field Goal Cet. 28, 2023 vs. No. 17 North Carolina, David Shanahan (10) None recorded 60-69 yard Field Goal Oct. 28, 2022 vs. Virginia, David Shanahan (10) None recorded Go-69 yard Field Goal Aug. 31, 2002 vs. Vanderbitk, Kelley Rhino (110) None recorded 70-yard + Punt Oct. 29, 2022 vs. Virginia, David Shanahan (10) None recorded 70-yard + Punt Oct. 9, 2021 at Duke Sept. 10, 2009 vs. Clemson <td< th=""><th></th><th></th><th></th></td<>			
Passing & Receiving TDs Nov. 17, 2007 vs. North Carolina Nov. 18, 2017 by Duke Taylor Bennett (1/1) Shaun Wilson (1/2) Shaun Wilson (1/2) 3 Field Goals Sept. 23, 2023 at Wake Forest Sept. 1, 2023 by Louisville Adam Birr (3-of-3) Brock Travelstead (4-of-4) 4+ Field Goals Oct. 1, 2022 at No. 24 Pltt Sept. 1, 2023 by Louisville Gavin Stewart (4-of-4) Brock Travelstead (4-of-4) Brock Travelstead (4-of-4) 5 Field Goal Attempts Sept. 1, 2007 vs. Notre Dame Oct. 30, 2021 by Virginia Tech Taxis Bell (5) Nov. 17, 2007 vs. Notre Dame Oct. 30, 2021 by No. 1 Georgia, Jack Podlesny (50) Attempted a 60-yard Field Goal Sept. 4, 2021 vs. Northern Illinois Nov. 17, 2007 by North Carolina Gavin Stewart (60/miss) Connor Barth (63/miss) Connor Barth (63/miss) 10- Punts Oct. 28, 2023 vs. No. 17 North Carolina, David Shanahan (61) Nov. 19, 2022 by No. 13/11 North Carolina, Ben Kiernan (60) 60-69 yard Punt Oct. 28, 2022 vs. Virginia, David Shanahan (61) Nov. 19, 2022 by No. 13/211 North Carolina, Ben Kiernan (60) 70-yard+ Punt Oct. 28, 2023 vs. No. 17 North Carolina, David Shanahan (61) Nov. 19, 2022 by No. 13/211 North Carolina, Ben Kiernan (60)			Oct. 14, 2017 by No. 11/10 Miami, Travis Homer (1/1)
Taylor Bennett (1/1)Shaun Wilson (1/2)3 Field GoalsSept. 23, 2023 at Wake ForestSept. 1, 2023 by LouisvilleAidan Birr (3-6-3)Brock Travelstead (4-0-4)4 + Field GoalsOct. 1, 2022 at No. 24 PittSept. 1, 2023 by Louisville5 Field Goal AttemptsSept. 1, 2007 vs. Note DameOct. 30, 2021 by Virginia Tech5 Field Goal AttemptsSept. 1, 2007 vs. Note DameOct. 30, 2021 by Virginia TechTaylor Bennett (1/1)Nov. 26, 2022 by No. 1 Georgia, Jack Podlesny (50)Made a 50-yard Field GoalDec. 31, 2016 vs. Kentuck, Harrison Butker (52)Nov. 26, 2022 by No. 1 Georgia, Jack Podlesny (50)Attempted a 60-yard Field GoalSept. 4, 2021 vs. Northem IllinoisNov. 17, 2007 by North CarolinaGavin Stewart (60/miss)Connor Barth (63/miss)Connor Barth (63/miss)10+ PuntsOct. 20, 2022 vs. Virginia, David Shanahan (10)Nore recorded60-69 yard PuntOct. 28, 2023 vs. No. 17 North Carolina, Ben Kiernan (60)70-yard+ PuntOct. 28, 2023 vs. No. 17 North Carolina, Ben Kiernan (60)100+ Punt Return YardsAug. 31, 2002 vs. Vanderbilt, Kelley Rhino (110)None recorded70-69 yard Punt ReturnSept. 10, 2009 vs. ClemsonSept. 23, 2017 by PittsburghJerrad Tarrant (85 TD)Quadree Henderson (80 TD)Punt Return for a TouchdownSept. 10, 2009 vs. Clemson, Jerrard TarrantNov. 5, 2022 by Virginia Tech, Tucker Holloway90-yard+ Kickoff ReturnNov. 13, 2021 vs. Boston CollegeSept. 8, 2018 by USFJannych Thomas (100 TD)Terrence Horne (98 TD, 97 TD)Kickoff Return<			
3 Field Goals Sept. 23, 2023 at Wake Forest Sept. 1, 2023 by Louisville At a Field Goals Oct. 1, 2022 at No. 24 Pitt Brock Travelstead (4-of-4) Gavin Stewart (4-of-4) Brock Travelstead (4-of-4) 5 Field Goal Attempts Sept. 1, 2007 vs. Notre Dame Oct. 30, 2021 by Virginia Tech Travis Bell (6) John Parker Nomo (5) Made a 50-yard Field Goal Dec. 31, 2016 vs. Kentucky, Harrison Butker (52) Nov. 26, 2022 by No. 1 Georgia, Jack Podlesny (50) Attempted a 60-yard Field Goal Sept. 4, 2021 vs. Northern Illinois Nov. 17, 2007 by North Carolina Gavin Stewart (60/miss) Connor Barth (63/miss) Connor Barth (63/miss) 10+ Punts Oct. 20, 2022 vs. Virginia, David Shanahan (10) None recorded 60-69 yard Punt Oct. 9, 2021 at Duke Sept. 4, 2017 by No. 25/24 Tennessee (20T) David Shanahan (71) Trevor Daniel (70) None recorded 70-yard+ Punt Oct. 9, 2021 at Duke Sept. 23, 2017 by Pittsburgh Jaerrad Tarrant (85 TD) Ouadree Henderson (80 TD) Ouadree Henderson (80 TD) Punt Return Yards Aug. 31, 2002 vs. Clemson Sept. 3, 2017 by Pittsburgh Jaerrad Tarrant (85 TD) Ouadree Henderson (80 TD) Ouadree Henderson (80 TD) Pua	Passing & Receiving TDs	,	
Aidan Birr (3-of-3) Brock Travelstead (4-of-4) 4+ Field Goals Oct. 1, 2022 at No. 24 Pitt Sept. 1, 2023 by Louisville Gavin Stewart (4-of-4) Brock Travelstead (4-of-4) 5 Field Goal Attempts Sept. 1, 2007 vs. Notre Dame Oct. 30, 2021 by Virginia Tech Travis Bell (5) John Parker Romo (5) Mon. 26, 2022 by No. 1 Georgia, Jack Podlesny (50) Attempted a 60-yard Field Goal Dect. 31, 2016 vs. Kentucky, Harrison Butker (52) Nov. 26, 2022 by No. 1 Georgia, Jack Podlesny (50) Attempted a 60-yard Field Goal Sept. 4, 2021 vs. Nothern Illinois Nov. 17, 2007 by North Carolina Gavin Stewart (60/miss) Connor Barth (63/miss) Connor Barth (63/miss) 10+ Punts Oct. 20, 2022 vs. Virginia, David Shanahan (10) None recorded 60-69 yard Punt Oct. 28, 2023 vs. No. 17 North Carolina, David Shanahan (61) Nov. 19, 2022 by No. 13/11 North Carolina, Ben Kiernan (60) 70-yard+ Punt Oct. 9, 2021 vs. Nothernon Sept. 4, 2017 by No. 25/24 Tennessee (201) Trevor Daniel (70) None recorded Color 70-89 yard Punt Return Yards Aug. 31, 2002 vs. Clemson Sept. 23, 2017 by Pittsburgh Jerrard Tarrant (85 TD) Quadree Henderson (80 TD) Punt Return for a Touchdown Sept. 10, 2009 vs. Clemson, Jerrard			
4+ Field Goals Oct. 1, 2022 at No. 24 Pitt Sept. 1, 2023 by Louisville Gavin Stewart (4-of-4) Brock Travelstead (4-of-4) Brock Travelstead (4-of-4) 5 Field Goal Attempts Sept. 1, 2007 vs. Notre Dame Oct. 30, 2021 by Wrigina Tech Travis Bell (5) John Parker Romo (5) Made a 50-yard Field Goal Dec. 31, 2016 vs. Kentucky, Harrison Butker (52) Nov. 26, 2022 by No. 1 Georgia, Jack Podlesny (50) Attempted a 60-yard Field Goal Sept. 1, 2021 vs. Northern Illinois Nov. 17, 2007 by North Carolina Gavin Stewart (60/miss) Connor Barth (63/miss) Connor Barth (63/miss) 10- Punts Oct. 20, 2022 vs. Virginia, David Shanahan (10) None recorded 60-69 yard Punt Oct. 28, 2023 vs. No. 17 North Carolina, David Shanahan (61) Nov. 19, 2022 by No. 13/11 North Carolina, Ben Kiernan (60) 70-yard+ Punt Oct. 29, 2021 at Duke Sept. 4, 2017 by No. 25/24 Tennessee (20T) David Shanahan (71) Trevor Daniel (70) 100+ Punt Return Yards Aug. 31, 2002 vs. Vanderbilt, Kelley Rhino (110) None recorded 70-89 yard Punt Return Sept. 10, 2009 vs. Clemson, Jerrard Tarrant Nov. 5, 2022 by Virginia Tech, Tucker Holloway 90-yard+ Kickoff Return Nov. 24, 2018 at No. 5 Georgia Sept. 8, 2018 by USF Jann	3 Field Goals		
Gavin Stewart (4-of-4)Brock Travelstead (4-of-4)5 Field Goal AttemptsSept. 1, 2007 vs. Notre Dame Travis Bell (5)Oct. 30, 2021 by Virginia Tech John Parker Romo (5)Made a 50-yard Field GoalDec. 31, 2016 vs. Kentucky, Harison Butker (52)Nov. 26, 2022 by No. 1 Georgia, Jack Podlesny (50)Attempted a 60-yard Field GoalSept. 4, 2021 vs. Northern IllinoisNov. 17, 2007 by North Carolina Gavin Stewart (60/miss)10- PuntsOct. 20, 2022 vs. Virginia, David Shanahan (10)None recorded60-69 yard PuntOct. 28, 2023 vs. No. 17 North Carolina, David Shanahan (61)Nov. 19, 2022 by No. 13/11 North Carolina, Ben Kiernan (60)70-yard+ PuntOct. 9, 2021 at DukeSept. 4, 2017 by No. 25/24 Tennessee (20T) David Shanahan (71)Trevor Daniel (70)100+ Punt Return YardsAug. 31, 2002 vs. Virginia, David Shanahan (10)None recorded70-89 yard Punt ReturnSept. 10, 2009 vs. Clemson Jerrard Tarrant (85 TD)Sept. 23, 2017 by Pittsburgh Quadree Henderson (80 TD)Punt Return for a TouchdownSept. 10, 2009 vs. Clemson, Jerrard TarrantNov. 5, 2022 by Virginia Tech, Tucker Holloway90-yard+ Kickoff ReturnNov. 13, 2021 vs. Boston CollegeSept. 8, 2018 by USF 			
5 Field Goal Attempts Sept. 1, 2007 vs. Notre Dame Travis Bell (5) Oct. 30, 2021 by Virginia Tech John Parker Romo (5) Made a 50-yard Field Goal Dec. 31, 2016 vs. Kentucky, Harrison Butker (52) Nov. 26, 2022 by No. 1 Georgia, Jack Podlesny (50) Attempted a 60-yard Field Goal Sept. 4, 2021 vs. Northern Illinois Nov. 17, 2007 by North Carolina Gavin Stewart (60/miss) 10- Punts Oct. 20, 2022 vs. Virginia, David Shanahan (10) None recorded 60-69 yard Punt Oct. 20, 2023 vs. No. 17 North Carolina, Ben Kiernan (60) 70-yard+ Punt Oct. 9, 2021 at Duke Sept. 4, 2017 by No. 25/24 Tennessee (20T) David Shanahan (71) Trevor Daniel (70) None recorded 100+ Punt Return Yards Aug. 31, 2002 vs. Vanderbilt, Kelley Rhino (110) None recorded 70-89 yard Punt Return Sept. 10, 2009 vs. Clemson Sept. 2, 2017 by Pittsburgh Jerrard Tarrant (85 TD) Punt Return for a Touchdown Sept. 10, 2009 vs. Clemson, Jerrard Tarrant Nov. 5, 2022 by Virginia Tech, Tucker Holloway 90-yard+ Kickoff Return Nov. 24, 2018 at No. 5 Georgia Sept. 8, 2018 by USF Juanyeh Thomas (100 TD) Terrence Home (98 TD, 97 TD) Kickoff Return for a Touchdown Sept. 0, 2014 vs. Boston College Sept. 8, 2018 by USF Juanyeh Thomas (100 TD) Terrence	4+ Field Goals		
Travis Bell (5)John Parker Romo (5)Made a 50-yard Field GoalDec. 31, 2016 vs. Kentucky, Harrison Butker (52)Nov. 26, 2022 by No. 1 Georgia, Jack Podlesny (50)Attempted a 60-yard Field GoalSept. 4, 2021 vs. Northern IllinoisNov. 17, 2007 by North Carolina Gavin Stewart (60/miss)10+ PuntsOct. 20, 2022 vs. Virginia, David Shanahan (10)None recorded60-69 yard PuntOct. 28, 2023 vs. No. 17 North Carolina, David Shanahan (61)Nov. 19, 2022 by No. 13/11 North Carolina, Ben Kieman (60)70-yard+ PuntOct. 9, 2021 at DukeSept. 4, 2017 by No. 25/24 Tennessee (20T) Trevor Daniel (70)100+ Punt Return YardsAug. 31, 2002 vs. Vanderbilt, Kelley Rhino (110)None recorded70-say yard Punt ReturnSept. 10, 2009 vs. ClemsonSept. 23, 2017 by Pitsburgh Jerrard Tarrant (85 TD)Punt Return for a TouchdownSept. 10, 2009 vs. ClemsonSept. 3, 2022 by Virginia Tech, Tucker Holloway90-yard+ Kickoff ReturnNov. 24, 2018 at No. 5 GeorgiaSept. 8, 2018 by USF Juanyeh Thomas (100 TD)Terrence Horne (98 TD, 97 TD)Kickoff Return for a TouchdownNov. 13, 2021 vs. Boston CollegeSept. 8, 2018 by USF Sept. 8, 2018 by USFSept. 93, 2023 at Wake Forest, Kyle Kennard (6)70-yard+ Interception ReturnAug. 31, 2013 vs. Elon, Tyler Marcordes (95)Nov. 12, 2022 by Miami, Kamren Kinchens (99)7170-yard+ Interception ReturnAug. 31, 2013 vs. Elon, Tyler Marcordes (95)Nov. 12, 2019 by Duke, Victor Dimukeje (3.0)7171Terrence Horne (98 TD, 97 TD)Terrence Horne (98 TD, 97 TD)7272-yard+ Interception ReturnAu			
Made a 50-yard Field Goal Dec. 31, 2016 vs. Kentucky, Harrison Butker (52) Nov. 26, 2022 by No. 1 Georgia, Jack Podlesny (50) Attempted a 60-yard Field Goal Sept. 4, 2021 vs. Northern Illinois Nov. 17, 2007 by North Carolina Gavin Stewart (60/miss) Connor Barth (63/miss) Connor Barth (63/miss) 60-69 yard Punt Oct. 20, 2022 vs. Virginia, David Shanahan (10) None recorded 60-69 yard Punt Oct. 28, 2023 vs. No. 17 North Carolina, David Shanahan (61) Nov. 19, 2022 by No. 13/11 North Carolina, Ben Kiernan (60) 70-yard+ Punt Oct. 9, 2021 at Duke Sept. 4, 2017 by No. 25/24 Tennessee (20T) David Shanahan (71) Trevor Daniel (70) 100+ Punt Return Yards Aug. 31, 2002 vs. Vanderbilt, Kelley Rhino (110) None recorded 70-89 yard Punt Return Sept. 10, 2009 vs. Clemson Sept. 23, 2017 by Pittsburgh Jerrard Tarrant (85 TD) Quadree Henderson (80 TD) Punt Return for a Touchdown Sept. 10, 2009 vs. Clemson, Jerrard Tarrant Nov. 5, 2022 by Virginia Tech, Tucker Holloway 90-yard+ Kickoff Return Nov. 24, 2018 at No. 5 Georgia Sept. 8, 2018 by USF Juanyeh Thomas (100 TD) Terrence Horne (98 TD, 97 TD) Kickoff Return for a Touchdown Nov. 13, 2021 vs. Elon, T	5 Field Goal Attempts		
Attempted a 60-yard Field Goal Sept. 4, 2021 vs. Northern Illinois Nov. 17, 2007 by North Carolina Gavin Stewart (60/miss) Connor Barth (63/miss) Connor Barth (63/miss) 10+ Punts Oct. 20, 2022 vs. Virginia, David Shanahan (10) None recorded 60-69 yard Punt Oct. 28, 2023 vs. No. 17 North Carolina, David Shanahan (61) Nov. 19, 2022 by No. 13/11 North Carolina, Ben Kieman (60) 70-yard+ Punt Oct. 9, 2021 at Duke Sept. 4, 2017 by No. 25/24 Tennessee (20T) David Shanahan (71) Trevor Daniel (70) 100+ Punt Return Yards Aug. 31, 2002 vs. Vanderbilt, Kelley Rhino (110) None recorded 70-89 yard Punt Return Sept. 10, 2009 vs. Clemson Sept. 23, 2017 by Pittsburgh Jerrard Tarrant (85 TD) Quadree Henderson (80 TD) Punt Return for a Touchdown Sept. 10, 2009 vs. Clemson, Jerrard Tarrant Nov. 5, 2022 by Virginia Tech, Tucker Holloway 90-yard+ Kickoff Return Nov. 24, 2018 at No. 5 Georgia Sept. 8, 2018 by USF Jahmyr Gibbs (98 TD) Terrence Home (98 TD, 97 TD) Kickoff Return for a Touchdown Nov. 5, 2022 at Virginia Tech, Tucker Holloway 90-yard+ Interception Return Aug. 31, 2013 vs. Elon, Tyler Marcordes (95) Nov. 12, 2022 by Miami, Kamren Kinchens (99) 15+ Tackles N			
Gavin Stewart (60/miss)Connor Barth (63/miss)10+ PuntsOct. 20, 2022 vs. Virginia, David Shanahan (10)None recorded60-69 yard PuntOct. 28, 2023 vs. No. 17 North Carolina, David Shanahan (61)Nov. 19, 2022 by No. 13/11 North Carolina, Ben Kiernan (60)70-yard+ PuntOct. 9, 2021 at DukeSept. 4, 2017 by No. 25/24 Tennessee (20T)David Shanahan (71)Trevor Daniel (70)100+ Punt Return YardsAug. 31, 2002 vs. Vanderbilt, Kelley Rhino (110)None recorded70-89 yard Punt ReturnSept. 10, 2009 vs. ClemsonSept. 23, 2017 by PittsburghJerrard Tarrant (85 TD)Quadree Henderson (80 TD)Punt Return for a TouchdownSept. 10, 2009 vs. Clemson, Jerrard TarrantNov. 5, 2022 by Virginia Tech, Tucker Holloway90-yard+ Kickoff ReturnNov. 24, 2018 at No. 5 GeorgiaSept. 8, 2018 by USFJuanyeh Thomas (100 TD)Terrence Horne (98 TD, 97 TD)Kickoff Return for a TouchdownNov. 13, 2021 vs. Boston CollegeSept. 8, 2018 by USFJahmyr Gibbs (98 TD)Terrence Horne (98 TD, 97 TD)70-yard+ Interception ReturnAug. 31, 2013 vs. Elon, Tyler Marcordes (95)Nov. 12, 2022 by Miami, Kamren Kinchens (99)15+ TacklesNov. 5, 2022 at Virginia Tech, Charlie Thomas (16)Oct. 12, 2019 by Duke, Joe Giles-Harris (15)3.0+ SacksSept. 23, 2023 at Wake Forest, Kyle Kennard (4.0)Oct. 12, 2019 by Duke, Victor Dimukeje (3.0)2+ InterceptionsSept. 11, 2021 vs. Kennesaw State, Charlie Thomas (2)Oct. 21, 2023 by Boston College, Eljah Jones (2)2+ Fumble RecoveriesOct. 5, 2018 at Louisville, Charlie Thomas (2) <td< th=""><th></th><th></th><th></th></td<>			
10+ PuntsOct. 20, 2022 vs. Virginia, David Shanahan (10)None recorded60-69 yard PuntOct. 28, 2023 vs. No. 17 North Carolina, David Shanahan (61)Nov. 19, 2022 by No. 13/11 North Carolina, Ben Kiernan (60)70-yard+ PuntOct. 9, 2021 at Duke David Shanahan (71)Sept. 4, 2017 by No. 25/24 Tennessee (20T) Trevo Daniel (70)100+ Punt Return YardsAug. 31, 2002 vs. Vanderbilt, Kelley Rhino (110)None recorded70-89 yard Punt ReturnSept. 10, 2009 vs. Vanderbilt, Kelley Rhino (110)None recorded90-yard+ Kickoff ReturnSept. 10, 2009 vs. Clemson, Jerrard TarrantNov. 5, 2022 by Virginia Tech, Tucker Holloway90-yard+ Kickoff ReturnNov. 24, 2018 at No. 5 Georgia Juanyeh Thomas (100 TD)Sept. 8, 2018 by USF Terrence Horne (98 TD, 97 TD)Kickoff Return for a TouchdownNov. 13, 2021 vs. Boston College Jahmyr Gibbs (98 TD)Sept. 8, 2018 by USF Terrence Horne (98 TD, 97 TD)70-yard+ Interception ReturnAug. 31, 2013 vs. Elon, Tyler Marcordes (95)Nov. 12, 2022 by Miami, Kamren Kinchens (99)70-yard+ Interception ReturnAug. 31, 2013 vs. Elon, Tyler Marcordes (95)Nov. 12, 2022 by Miami, Kamren Kinchens (99)70-yard+ Interception ReturnAug. 31, 2013 vs. Elon, Tyler Marcordes (95)Nov. 12, 2022 by Miami, Kamren Kinchens (99)70-yard+ Interception ReturnAug. 31, 2013 vs. Elon, Tyler Marcordes (95)Nov. 12, 2022 by Miami, Kamren Kinchens (99)71-yard+ Interception ReturnAug. 31, 2013 vs. Elon, Tyler Marcordes (95)Nov. 12, 2022 by Miami, Kamren Kinchens (99)71-yard+ Interception ReturnAug. 31, 2013 vs. Elon, Tyler Marcordes (95)Nov. 12, 2019	Attempted a 60-yard Field Goal		
60-69 yard PuntOct. 28, 2023 vs. No. 17 North Carolina, David Shanahan (61)Nov. 19, 2022 by No. 13/11 North Carolina, Ben Kiernan (60)70-yard+ PuntOct. 9, 2021 at Duke David Shanahan (71)Sept. 4, 2017 by No. 25/24 Tennessee (20T) Trevor Daniel (70)100+ Punt Return YardsAug. 31, 2002 vs. Vanderbilt, Kelley Rhino (110)None recorded70-89 yard Punt ReturnSept. 10, 2009 vs. ClemsonSept. 23, 2017 by Pittsburgh Quadree Henderson (80 TD)Punt Return for a TouchdownSept. 10, 2009 vs. Clemson, Jerrard TarrantNov. 5, 2022 by Virginia Tech, Tucker Holloway90-yard+ Kickoff ReturnNov. 24, 2018 at No. 5 Georgia Juanyeh Thomas (100 TD)Sept. 8, 2018 by USF Terrence Horne (98 TD, 97 TD)Kickoff Return for a TouchdownNov. 13, 2021 vs. Boston College Jahnnyr Gibbs (98 TD)Sept. 8, 2018 by USF Terrence Horne (98 TD, 97 TD)70-yard+ Interception ReturnAug. 31, 2013 vs. Elon, Tyler Marcordes (95)Nov. 12, 2022 by Miami, Kamren Kinchens (99)15+ TacklesNov. 5, 2022 at Virginia Tech, Charlie Thomas (16)Oct. 12, 2019 by Duke, Joe Giles-Harris (15)3.0+ SacksSept. 23, 2023 at Wake Forest, Kyle Kennard (4.0)Oct. 12, 2019 by Duke, Joe Giles-Harris (15)2.+ InterceptionsSept. 11, 2021 vs. Kennesaw State, Charlie Thomas (2)Oct. 21, 2023 by Boston College, Elijah Jones (2)2.+ Fumble RecoveriesOct. 5, 2018 at Louisville, Charlie Thomas (2)Nov. 21, 2019 by NC State, Larrell Murchison (2)			
70-yard+ PuntOct. 9, 2021 at Duke David Shanahan (71)Sept. 4, 2017 by No. 25/24 Tennessee (20T) Trevor Daniel (70)100+ Punt Return YardsAug. 31, 2002 vs. Vanderbilt, Kelley Rhino (110)None recorded70-89 yard Punt ReturnSept. 10, 2009 vs. Clemson Jerrard Tarrant (85 TD)Sept. 23, 2017 by Pittsburgh Quadree Henderson (80 TD)Punt Return for a TouchdownSept. 10, 2009 vs. Clemson, Jerrard TarrantNov. 5, 2022 by Virginia Tech, Tucker Holloway90-yard+ Kickoff ReturnNov. 24, 2018 at No. 5 Georgia Juanyeh Thomas (100 TD)Sept. 8, 2018 by USFVirginia TouchdownNov. 13, 2021 vs. Boston College Jahmyr Gibbs (98 TD)Sept. 8, 2018 by USF70-yard+ Interception ReturnAug. 31, 2013 vs. Elon, Tyler Marcordes (95)Nov. 12, 2022 by Miami, Kamren Kinchens (99)15+ TacklesNov. 5, 2022 at Virginia Tech, Charlie Thomas (16)Oct. 13, 2018 by Duke, Joe Giles-Harris (15)3.0+ SacksSept. 23, 2023 at Wake Forest, Kyle Kennard (4.0)Oct. 12, 2019 by Duke, Victor Dimukeje (3.0)2+ InterceptionsSept. 11, 2021 vs. Kennesaw State, Charlie Thomas (2)Nov. 21, 2019 by NC State, Larrell Murchison (2)			
David Shanahan (71)Trevor Daniel (70)100+ Punt Return YardsAug. 31, 2002 vs. Vanderbilt, Kelley Rhino (110)None recorded70-89 yard Punt ReturnSept. 10, 2009 vs. Clemson Jerrard Tarrant (85 TD)Sept. 23, 2017 by Pittsburgh Quadree Henderson (80 TD)Punt Return for a TouchdownSept. 10, 2009 vs. Clemson, Jerrard TarrantNov. 5, 2022 by Virginia Tech, Tucker Holloway90-yard+ Kickoff ReturnNov. 24, 2018 at No. 5 Georgia Juanyeh homas (100 TD)Sept. 8, 2018 by USF Terrence Horne (98 TD, 97 TD)Kickoff Return for a TouchdownNov. 13, 2021 vs. Boston College Jahmyr Gibbs (98 TD)Sept. 8, 2018 by USF Terrence Horne (98 TD, 97 TD)70-yard+ Interception ReturnAug. 31, 2013 vs. Elon, Tyler Marcordes (95)Nov. 12, 2022 by Miami, Kamren Kinchens (99)15+ TacklesNov. 5, 2022 at Virginia Tech, Charlie Thomas (16)Oct. 12, 2019 by Duke, Victor Dimukeje (3.0)2+ InterceptionsSept. 11, 2021 vs. Kennesaw State, Charlie Thomas (2)Oct. 21, 2023 by Boston College, Elijah Jones (2)2+ Fumble RecoveriesOct. 5, 2018 at Louisville, Charlie Thomas (2)Nov. 21, 2019 by NC State, Larrell Murchison (2)			
100+ Punt Return YardsAug. 31, 2002 vs. Vanderbilt, Kelley Rhino (110)None recorded70-89 yard Punt ReturnSept. 10, 2009 vs. ClemsonSept. 23, 2017 by PittsburghJerrard Tarrant (85 TD)Quadree Henderson (80 TD)Punt Return for a TouchdownSept. 10, 2009 vs. Clemson, Jerrard TarrantNov. 5, 2022 by Virginia Tech, Tucker Holloway90-yard+ Kickoff ReturnNov. 24, 2018 at No. 5 GeorgiaSept. 8, 2018 by USFJuanyeh Thomas (100 TD)Terrence Horne (98 TD, 97 TD)Kickoff Return for a TouchdownNov. 13, 2021 vs. Boston CollegeSept. 8, 2018 by USFJahmyr Gibbs (98 TD)Terrence Horne (98 TD, 97 TD)70-yard+ Interception ReturnAug. 31, 2013 vs. Elon, Tyler Marcordes (95)Nov. 12, 2022 by Miami, Kamren Kinchens (99)15+ TacklesNov. 5, 2022 at Virginia Tech, Charlie Thomas (16)Oct. 13, 2018 by Duke, Joe Giles-Harris (15)3.0+ SacksSept. 23, 2023 at Wake Forest, Kyle Kennard (4.0)Oct. 12, 2019 by Duke, Victor Dimukeje (3.0)2+ InterceptionsSept. 11, 2021 vs. Kennesaw State, Charlie Thomas (2)Nov. 21, 2019 by NC State, Larrell Murchison (2)	/U-yard+ Punt		
70-89 yard Punt ReturnSept. 10, 2009 vs. Clemson Jerrard Tarrant (85 TD)Sept. 23, 2017 by Pittsburgh Quadree Henderson (80 TD)Punt Return for a TouchdownSept. 10, 2009 vs. Clemson, Jerrard TarrantNov. 5, 2022 by Virginia Tech, Tucker Holloway90-yard+ Kickoff ReturnNov. 24, 2018 at No. 5 Georgia Juanyeh Thomas (100 TD)Sept. 8, 2018 by USF Terrence Horne (98 TD, 97 TD)Kickoff Return for a TouchdownNov. 13, 2021 vs. Boston College Jahmyr Gibbs (98 TD)Sept. 8, 2018 by USF Terrence Horne (98 TD, 97 TD)To-yard+ Interception ReturnAug. 31, 2013 vs. Elon, Tyler Marcordes (95)Nov. 12, 2022 by Miami, Kamren Kinchens (99)15+ TacklesNov. 5, 2022 at Virginia Tech, Charlie Thomas (16)Oct. 13, 2018 by Duke, Joe Giles-Harris (15)3.0+ SacksSept. 23, 2023 at Wake Forest, Kyle Kennard (4.0)Oct. 12, 2019 by Duke, Victor Dimukeje (3.0)2+ InterceptionsSept. 11, 2021 vs. Kennesaw State, Charlie Thomas (2)Nov. 21, 2019 by NC State, Larrell Murchison (2)	100 Devel Delever Vende		
Jerrard Tarrant (85 TD)Quadree Henderson (80 TD)Punt Return for a TouchdownSept. 10, 2009 vs. Clemson, Jerrard TarrantNov. 5, 2022 by Virginia Tech, Tucker Holloway90-yard+ Kickoff ReturnNov. 24, 2018 at No. 5 GeorgiaSept. 8, 2018 by USFJuanyeh Thomas (100 TD)Terrence Horne (98 TD, 97 TD)Kickoff Return for a TouchdownNov. 13, 2021 vs. Boston CollegeSept. 8, 2018 by USFJahmyr Gibbs (98 TD)Terrence Horne (98 TD, 97 TD)70-yard+ Interception ReturnAug. 31, 2013 vs. Elon, Tyler Marcordes (95)Nov. 12, 2022 by Miami, Kamren Kinchens (99)15+ TacklesNov. 5, 2022 at Virginia Tech, Charlie Thomas (16)Oct. 13, 2018 by Duke, Joe Giles-Harris (15)3.0+ SacksSept. 23, 2023 at Wake Forest, Kyle Kennard (4.0)Oct. 12, 2019 by Duke, Victor Dimukeje (3.0)2+ InterceptionsSept. 11, 2021 vs. Kennesaw State, Charlie Thomas (2)Oct. 21, 2023 by Boston College, Elijah Jones (2)2+ Fumble RecoveriesOct. 5, 2018 at Louisville, Charlie Thomas (2)Nov. 21, 2019 by NC State, Larrell Murchison (2)			
Punt Return for a TouchdownSept. 10, 2009 vs. Clemson, Jerrard TarrantNov. 5, 2022 by Virginia Tech, Tucker Holloway90-yard+ Kickoff ReturnNov. 24, 2018 at No. 5 GeorgiaSept. 8, 2018 by USFJuanyeh Thomas (100 TD)Terrence Horne (98 TD, 97 TD)Kickoff Return for a TouchdownNov. 13, 2021 vs. Boston CollegeSept. 8, 2018 by USFJahmyr Gibbs (98 TD)Terrence Horne (98 TD, 97 TD)70-yard+ Interception ReturnAug. 31, 2013 vs. Elon, Tyler Marcordes (95)Nov. 12, 2022 by Miami, Kamren Kinchens (99)15+ TacklesNov. 5, 2022 at Virginia Tech, Charlie Thomas (16)Oct. 13, 2018 by Duke, Joe Giles-Harris (15)3.0+ SacksSept. 23, 2023 at Wake Forest, Kyle Kennard (4.0)Oct. 12, 2019 by Duke, Victor Dimukeje (3.0)2+ InterceptionsSept. 11, 2021 vs. Kennesaw State, Charlie Thomas (2)Oct. 21, 2023 by Boston College, Elijah Jones (2)2+ Fumble RecoveriesOct. 5, 2018 at Louisville, Charlie Thomas (2)Nov. 21, 2019 by NC State, Larrell Murchison (2)	/U-89 yard Punt Keturn		
90-yard+ Kickoff ReturnNov. 24, 2018 at No. 5 Georgia Juanyeh Thomas (100 TD)Sept. 8, 2018 by USF Terrence Horne (98 TD, 97 TD)Kickoff Return for a TouchdownNov. 13, 2021 vs. Boston College Jahmyr Gibbs (98 TD)Sept. 8, 2018 by USF Terrence Horne (98 TD, 97 TD)70-yard+ Interception ReturnAug. 31, 2013 vs. Elon, Tyler Marcordes (95)Nov. 12, 2022 by Miami, Kamren Kinchens (99)15+ TacklesNov. 5, 2022 at Virginia Tech, Charlie Thomas (16)Oct. 13, 2018 by Duke, Joe Giles-Harris (15)3.0+ SacksSept. 23, 2023 at Wake Forest, Kyle Kennard (4.0)Oct. 12, 2019 by Duke, Victor Dimukeje (3.0)2+ InterceptionsSept. 11, 2021 vs. Kennesaw State, Charlie Thomas (2)Oct. 21, 2023 by Boston College, Elijah Jones (2)2+ Fumble RecoveriesOct. 5, 2018 at Louisville, Charlie Thomas (2)Nov. 21, 2019 by NC State, Larrell Murchison (2)	Durch Dataria fair a Tarabat		
Juanyeh Thomas (100 TD)Terrence Horne (98 TD, 97 TD)Kickoff Return for a TouchdownNov. 13, 2021 vs. Boston College Jahmyr Gibbs (98 TD)Sept. 8, 2018 by USF Terrence Horne (98 TD, 97 TD)70-yard+ Interception ReturnAug. 31, 2013 vs. Elon, Tyler Marcordes (95)Nov. 12, 2022 by Miami, Kamren Kinchens (99)15+ TacklesNov. 5, 2022 at Virginia Tech, Charlie Thomas (16)Oct. 13, 2018 by Duke, Joe Giles-Harris (15)3.0+ SacksSept. 23, 2023 at Wake Forest, Kyle Kennard (4.0)Oct. 12, 2019 by Duke, Victor Dimukeje (3.0)2+ InterceptionsSept. 11, 2021 vs. Kennesaw State, Charlie Thomas (2)Oct. 21, 2023 by Boston College, Elijah Jones (2)2+ Fumble RecoveriesOct. 5, 2018 at Louisville, Charlie Thomas (2)Nov. 21, 2019 by NC State, Larrell Murchison (2)			
Kickoff Return for a TouchdownNov. 13, 2021 vs. Boston College Jahmyr Gibbs (98 TD)Sept. 8, 2018 by USF Terrence Horne (98 TD, 97 TD)70-yard+ Interception ReturnAug. 31, 2013 vs. Elon, Tyler Marcordes (95)Nov. 12, 2022 by Miami, Kamren Kinchens (99)15+ TacklesNov. 5, 2022 at Virginia Tech, Charlie Thomas (16)Oct. 13, 2018 by Duke, Joe Giles-Harris (15)3.0+ SacksSept. 23, 2023 at Wake Forest, Kyle Kennard (4.0)Oct. 12, 2019 by Duke, Victor Dimukeje (3.0)2+ InterceptionsSept. 11, 2021 vs. Kennesaw State, Charlie Thomas (2)Oct. 21, 2023 by Boston College, Elijah Jones (2)2+ Fumble RecoveriesOct. 5, 2018 at Louisville, Charlie Thomas (2)Nov. 21, 2019 by NC State, Larrell Murchison (2)	90-yaru+ kickott keturn		
Jahmyr Gibbs (98 TD)Terrence Horne (98 TD, 97 TD) 70-yard+ Interception Return Aug. 31, 2013 vs. Elon, Tyler Marcordes (95)Nov. 12, 2022 by Miami, Kamren Kinchens (99) 15+ Tackles Nov. 5, 2022 at Virginia Tech, Charlie Thomas (16)Oct. 13, 2018 by Duke, Joe Giles-Harris (15) 3.0+ Sacks Sept. 23, 2023 at Wake Forest, Kyle Kennard (4.0)Oct. 12, 2019 by Duke, Victor Dimukeje (3.0) 2+ Interceptions Sept. 11, 2021 vs. Kennesaw State, Charlie Thomas (2)Oct. 21, 2023 by Boston College, Elijah Jones (2) 2+ Fumble Recoveries Oct. 5, 2018 at Louisville, Charlie Thomas (2)Nov. 21, 2019 by NC State, Larrell Murchison (2)	Kieleff Debum fan e Teuststerm		
70-yard+ Interception ReturnAug. 31, 2013 vs. Elon, Tyler Marcordes (95)Nov. 12, 2022 by Miami, Kamren Kinchens (99)15+ TacklesNov. 5, 2022 at Virginia Tech, Charlie Thomas (16)Oct. 13, 2018 by Duke, Joe Giles-Harris (15)3.0+ SacksSept. 23, 2023 at Wake Forest, Kyle Kennard (4.0)Oct. 12, 2019 by Duke, Victor Dimukeje (3.0)2+ InterceptionsSept. 11, 2021 vs. Kennesaw State, Charlie Thomas (2)Oct. 21, 2023 by Boston College, Elijah Jones (2)2+ Fumble RecoveriesOct. 5, 2018 at Louisville, Charlie Thomas (2)Nov. 21, 2019 by NC State, Larrell Murchison (2)	KICKOTT KETURN TOR A TOUCHOOWN	5	
15+ TacklesNov. 5, 2022 at Virginia Tech, Charlie Thomas (16)Oct. 13, 2018 by Duke, Joe Giles-Harris (15)3.0+ SacksSept. 23, 2023 at Wake Forest, Kyle Kennard (4.0)Oct. 12, 2019 by Duke, Victor Dimukeje (3.0)2+ InterceptionsSept. 11, 2021 vs. Kennesaw State, Charlie Thomas (2)Oct. 21, 2023 by Boston College, Elijah Jones (2)2+ Fumble RecoveriesOct. 5, 2018 at Louisville, Charlie Thomas (2)Nov. 21, 2019 by NC State, Larrell Murchison (2)	70 youd, Interception Datum		
3.0+ SacksSept. 23, 2023 at Wake Forest, Kyle Kennard (4.0)Oct. 12, 2019 by Duke, Victor Dimukeje (3.0)2+ InterceptionsSept. 11, 2021 vs. Kennesaw State, Charlie Thomas (2)Oct. 21, 2023 by Boston College, Elijah Jones (2)2+ Fumble RecoveriesOct. 5, 2018 at Louisville, Charlie Thomas (2)Nov. 21, 2019 by NC State, Larrell Murchison (2)			
2+ InterceptionsSept. 11, 2021 vs. Kennesaw State, Charlie Thomas (2)Oct. 21, 2023 by Boston College, Elijah Jones (2)2+ Fumble RecoveriesOct. 5, 2018 at Louisville, Charlie Thomas (2)Nov. 21, 2019 by NC State, Larrell Murchison (2)			
2+ Fumble Recoveries Oct. 5, 2018 at Louisville, Charlie Thomas (2) Nov. 21, 2019 by NC State, Larrell Murchison (2)		· · · · · ·	
			,
2+ Forced Fumbles Sept. 11, 2021 vs. Kennesaw State, Jordan Domineck (2) Nov. 20, 2021 by No. 6 Notre Dame, Isaiah Foskey (2)			
	2+ Forcea Fumbles	Sept. 11, 2021 vs. Kennesaw State, Jordan Domineck (2)	Nov. 20, 2021 by No. 6 Notre Dame, Isaiah Foskey (2)

TWO PLAYERS

IWU FLAIENS		
	GEORGIA TECH	OPPONENT
2 100-yard Rushers	Nov. 28, 2020 vs. Duke	Oct. 21, 2023 by Boston College
	Jeff Sims (108) and Jordan Mason (105)	Kye Robichaux (165) and Thomas Castellanos (128)
2 100-yard Receivers	Sept. 10, 2005 vs. North Carolina	Oct. 2, 2021 by Pitt
	Damarius Bilbo (131) and Calvin Johnson (114)	Jordan Addison (117) and Taysir mack (121)
100-yard Rusher & Receiver	Sept. 8, 2018	Oct. 29, 2022 by Florida State
	TaQuon Marshall (113) and Clinton Lynch (111)	Trey Benson (111) and Johnny Wilson (111)
250 Comb. Yards Rushing	Oct. 28, 2023 vs. No. 17 North Carolina	Oct. 21, 2023 by Boston College
	Dontae Smith and Haynes King (268) / Jamal Haynes (258)	Kye Robichaux and Thomas Castellanos (290)
250 Comb. Yards Receiving	Jan. 1, 2007 vs. West Virginia	Oct. 23, 2021 by Virginia
	Calvin Johnson and James Johnson (254)	Dontayvion Wicks and Keytaon Thompson (257)
20 Comb. Receptions	Nov. 10, 2001 at Virginia	Oct. 26, 2013 by Virginia
	Will Glover and Kerry Watkins (21)	Darius Jennings and Tim Smith (23)

GAME 10 AT CLEMSON • SATURDAY, NOVEMBER 11



TEAM STATISTICS

	UL	GT
First Downs		
Rushes-Yards		
Passing Yards		313
Pass Comp-Att-Int	18-31-1	
Total Offense	474	
Fumbles-Lost	1-0	
Penalties-Yards		
Punts-Yards (Avg./Net)	4-185 (46.2/40.2)	4-172 (43.0/41.5)
Kickoffs-Yards (Avg./Net)		
Punt Returns (NoYdsTD)		
Kickoff Returns (NoYdsTD)		
Interceptions (NoYdsTD)	1-(-1)-0	
Fumble Returns (NoYdsTD)	0-0-0	
Time of Possession	29:54	
Third-Down Conversions	1-of-11	6-of-13
Fourth-Down Conversions	1-of-1	0-of-1
Red-Zone Scores-Chances	6-6	
Sacks By (NoYds.)	1-10	0-0
Field Goals		0-2
Points Off Turnovers	3	0

INDIVIDUAL STATISTICS

RUSHING: UL — Jordan, Jawhar 7-96; Plummer, Jack 9-51; Turner, Maurice 7-30; Guerendo, Isaac 6-27; Calloway, Jimmy 2-14; Huggins-Bruce, A 1-11; TEAM 2-(-2).

GT — Haynes King 10-53; Trey Cooley 9-52; Haynes, J. 11-51; Smith, Don. 7-18; Dickens, Evan 1-1. **PASSING:** UL — Plummer, Jack 18-31-1 247.

GT — Haynes King 19-32-1 313.

RECEIVING: UL — Thrash, Jamari 7-88; Coleman Jr., Kev 3-66; Huggins-Bruce, A 3-18; Bell, Chris 2-40; Calloway, Jimmy 1-16; Guerendo, Isaac 1-13; Jordan, Jawhar 1-6.

GT — Rutherford, M. 5-85; Haynes, J. 4-56; Chase Lane 3-69; Reed Jr., E. 2-34; Leary, Christian 2-27; Abdul Janneh 1-33; Benson, L. 1-7; Brett Seither 1-2.

INTERCEPTIONS: UL — King. GT — None. FUMBLE RECOVERIES: UL — Puryear. GT — Powell-Lee.

FORCED FUMBLES: UL — Tell. GT — K. Johnson. TACKLES FOR LOSS: UL — Tell 1.0-10; Watts 1.0-1.

GT — None.

SACKS: UL — Tell 1.0-10. GT — None..

GI — None.



30	URING	201	IVIARI							
			1	2	3	4	F			
Sout	h Carolina	ı St.	0	6	7	0	13			
Geor	gia Tech		14	14	17	3	48			
1st	12:28	GT	Haynes, J.	4 yd ru	n (Stewa	art, G. k	ick), 4-1	5 1:38		SCST 0 - GT 7
	8:22	GT	Dominick	Blaylock	k 3 yd pa	ass fron	n (Stewar	t, G. kick), 7·	60 2:28	SCST 0 - GT 14
2nd	8:30	GT	Eric Single	ton, Jr.	40 yd p	ass fror	n (Stewar	t, G. kick), 5	-62 2:16	SCST 0 - GT 21
	0:34	SCST	Fields, Kac	y 1 yd r	un (Zimr	nermar	i,Gavyn k	ick failed), 8	-70 2:04	SCST 6 - GT 21
	0:16	GT	Brett Seith	er 8 yd	pass fro	m (Stev	wart, G. k	ick), 2-75 0	:18	SCST 6 - GT 28
3rd	14:42	GT	Trey Coole	ey 55 yc	l pass fr	om (Biri	r,Aidan ki	ck), 1-55 0:	11	SCST 6 - GT 35
	11:39	SCST	Washingto	n,Andr	1 yd run	(Zimm	erman,Ga	avyn kick), 6	-75 3:03	SCST 13 - GT 35
	9:22	GT	Birr, Aidan	30 yd fi	eld goal	, 7-55	2:11			SCST 13 - GT 38
	0:05	GT	Trey Coole	ey 15 yc	l run (Bi	r, Aidan	kick), 9-	74 2:56		SCST 13 - GT 45
4th	9:33	GT	Birr, Aidan	42 yd fi	eld goal	8-35	3:42			SCST 13 - GT 48

TEAM STATISTICS

	SCST	GT
First Downs	14	
Rushes-Yards	42-196	
Passing Yards	95	
Pass Comp-Att-Int	10-19-1	
Total Offense		
Fumbles-Lost	2-1	
Penalties-Yards	6-29	3-45
Punts-Yards (Avg./Net)	6-215 (35.8/25.8)	
Kickoffs-Yards (Avg./Net)	3-158 (52.7/26.0)	
Punt Returns (NoYdsTD)	0-0-0	
Kickoff Returns (NoYdsTD)		
Interceptions (NoYdsTD)	1-0-0	1-12-0
Fumble Returns (NoYdsTD)	0-0-0	
Time of Possession	31:33	
Third-Down Conversions	7-of-15	6-of-10
Fourth-Down Conversions	0-of-1	1-of-1
Red-Zone Scores-Chances	2-2	
Sacks By (NoYds.)	1-2	
Field Goals	0-0	
Points Off Turnovers	0	14

INDIVIDUAL STATISTICS

RUSHING: SCST — Howell, Jawarn 6-64; Washington, Andr 12-54; Shaw, Josh 7-32; Fields, Kacy 9-23; Smith, Tyler J. 4-18; Fields, Jr., Cor 3-6; TEAM 1-(-1).

GT — Haynes, J. 9-113; Trey Cooley 10-93; Smith, Don. 5-32; Dickens, Evan 6-29; Pyron, Zach 1-4; Haynes King 1-0; Christian Leary 1-(-3)

PASSING: SCST — Fields, Jr., Cor 9-15-1-91; Washington, Andr 0-2-0-0; Franklin II, Pro 1-2-0-4. GT — Haynes King 21-29-0-290; Pyron, Zach 3-5-1-20.

RECEIVING: SCST — Toney, Keshawn 4-29; Bailey, Richard 3-40; Smith, Jordan 2-22; Burgess, Shamont 1-4. GT — Rutherford, M. 5-60; Dominick Blaylock 4-46; Eric Singleton, Jr. 3-69; Chase Lane 3-36; Christian Leary 3-27; Trey Cooley 2-61; Haynes, J. 2-2; Brett Seither 1-8; Smith, Don. 1-1. INTERCEPTIONS: SCST— Green, Jr.

GT — Kennard

FUMBLE RECOVERIES: SCST — Evans.

GT — Kennard.

FORCED FUMBLES: SCST — None.

GT — Kennard.

TACKLES FOR LOSS: SCST — Austin 1.0-3; Burroughs 1.0-3; Kirskey 1.0-3; Doe 1.0-1; Godbolt 1.0-1; Brunson 1.0-1; Barber 0.5-1; Smith 0.5-0.

GT — Harris 1.0-4; Moala 1.0-2; Lockett 0.5-1; Kennard 0.5-0.

SACKS: SCST - None.

GT — None..

GAME 10 AT CLEMSON • SATURDAY, NOVEMBER 11



TEAM STATISTICS

	GT	OM
First Downs	. 26	19
Rushes-Yards	. 47-167	37-299
Passing Yards		
Pass Comp-Att-Int	. 28-42-0	10-19-0
Total Offense		
Fumbles-Lost	. 1-0	0-0
Penalties-Yards	. 0-0	5-40
Punts-Yards (Avg./Net)	. 2-78 (39.0/39.0)	1-41 (41.0/41.0)
Kickoffs-Yards (Avg./Net)	4-254 (63.5/39.2)	9-563 (62.6/39.2)
Punt Returns (NoYdsTD)	. 0-0-0	0-0-0
Kickoff Returns (NoYdsTD)	. 1-16-0	2-47-0
Interceptions (NoYdsTD)	. 0-0-0	0-0-0
Fumble Returns (NoYdsTD)	. 0-0-0	0-0-0
Time of Possession	. 39:17	20:43
Third-Down Conversions	11-of-20	5-of-10
Fourth-Down Conversions	2-of-5	1-of-2
Red-Zone Scores-Chances	. 4-5	3-4
Sacks By (NoYds.)	. 1-1	2-5
Field Goals	. 1-2	2-3
Points Off Turnovers	0	0

INDIVIDUAL STATISTICS

RUSHING: GT — Haynes, J. 19-72; Trey Cooley 13-51; Haynes King 14-42; Dickens, Evan 1-2. OM — Dart, Jaxson 14-136; Judkins, Quinsho 13-78; Bentley IV, Ulys 6-61; Jones, Matt 1-36; Wade, Dayton 2-15; Sanders, Spencer 1-14.

PASSING: GT - Haynes King 28-41-0 307; Boyd, A. 0-1-0 0.

OM — Dart, Jaxson 10-18-0-251; Team 0-1-0 0.

RECEIVING: GT — Eric Singleton, Jr. 5-97; Christian Leary 5-64; Dominick Blaylock 4-31; Trey Cooley 4-8; Haynes, J. 3-28; Dylan Leonard 2-27; Rutherford, M. 2-17; Brett Seither 1-16; Boyd, A. 1-14; Dickens, Evan 1-5.

OM — Watkins, Jordan 4-119; Wade, Dayton 3-86; Judkins, Quinsho 2-27; Williams, Ayden 1-19. INTERCEPTIONS: GT — None.

OM — None.

FUMBLE RECOVERIES: GT --- None.

OM — None. FORCED FUMBLES: GT — None.

OM - None.

TACKLES FOR LOSS: GT - Moala 1.0-2; Kelly 1.0-1; Douse 1.0-1.

OM — Washington 2.0-11; Saunders Jr. 1.0-4; Prince 1.0-2; Ukwu 1.0-2; Young 1.0-2; Coleman 0.5-2; Jean-Baptiste 0.5-1.

SACKS: GT — Kelly 1.0-1.

OM - Ukwu 1.0-2; Coleman 0.5-2; Jean Baptiste 0.5-1.



Game 4 • Sept. 23, 2023 • Winston-Salem, N.C. • Allegacy Stadium (32,528)

2 3 4 F

SCORING SUMMARY

Georgia Tech Wake Forest	7 13 0 10 30 3 0 6 7 16	
1st 7:24 WF	Dennis,Matthew 25 yd field goal, 14-72 6:29	GT 0 - WF 3
4:49 GT	Eric Singleton, Jr. 31 yd pass from Haynes King (Birr, Aidan kick) 6-75 2:3	5, GT 7 - WF 3
2nd 8:04 GT	Abdul Janneh 33 yd pass from Haynes King (Birr, Aidan kick), 7-83 3:09	GT 14 - WF 3
3:07 GT	Birr,Aidan 25 yd field goal, 4-2 0:54	GT 17 - WF 3
0:10 GT	Birr,Aidan 48 vd field goal, 5-7 2:21	GT 20 - WF 3
3rd 10:26 WF	Claiborne, Demon 7 yd run (Dennis, Matthew kick failed), 12-75 4:34	GT 20 - WF 9
4th 10:47 GT	Birr,Aidan 27 yd field goal, 7-22 3:54	GT 23 - WF 9
5:26 WF	Grimes, Wesley 16 yd pass from Griffis, Mitch (Dennis, Matthew kick), 11-75 5:21	GT 23 - WF 16
1:25 GT		GT 30 - WF 16
1		

TEAM STATISTICS

	GT	WF
First Downs	13	
Rushes-Yards		
Passing Yards		
Pass Comp-Att-Int	16-27-1	
Total Offense		
Fumbles-Lost	0-0	
Penalties-Yards		
Punts-Yards (Avg./Net)	4-185 (46.2/42.0)	
Kickoffs-Yards (Avg./Net)		
Punt Returns (NoYdsTD)	0-0-0	
Kickoff Returns (NoYdsTD)		
Interceptions (NoYdsTD)		
Fumble Returns (NoYdsTD)	1-6-0	
Time of Possession		
Third-Down Conversions	7-of-15	7-of-14
Fourth-Down Conversions		
Red-Zone Scores-Chances	2-2	
Sacks By (NoYds.)	8-36	0-0
Field Goals		1-3
Points Off Turnovers	10	0

INDIVIDUAL STATISTICS

RUSHING: GT — Haynes, J. 18-95; Haynes King 6-53; Trey Cooley 7-12; TEAM 1-(-2). WF — Ellison,Justice 18-137; Griffis,Mitch 20-44; Claiborne,Demon 13-42; Carney,Tate 1-2.

PASSING: GT — Haynes King 16-27-1 222

WF — Griffis,Mitch 16-30-3 162

RECEIVING: GT — Eric Singleton, Jr. 4-50; Abdul Janneh 2-47; Haynes, J. 2-13; Dominick Blaylock 2-11; Trey Cooley 2-8; Benson, L. 1-38; Boyd, A. 1-31; Christian Leary 1-14; Dylan Leonard 1-10. WF — Morin, Taylor 6-63; Banks, Jahmal 6-53; Grimes, Wesley 2-27; Williams, Ke'Sha 1-11; Ellison, Justice 1-8.

INTERCEPTIONS: GT - J. King (2); K. Johnson.

WF — D. Jones. **FUMBLE RECOVERIES:** GT — Biggers; Alexander.

WF - None

FORCED FUMBLES: GT — Kennard; White, Jr.; Wallace.

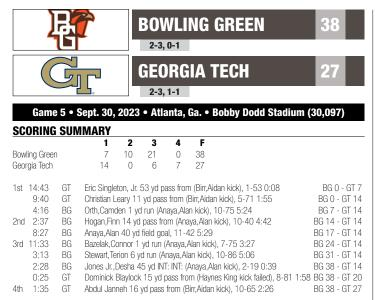
WF — None.

TACKLES FOR LOSS: GT — Kennard 4.0-17; White, Jr. 1.5-5; Moala 1.0-8; Wallace 1.0-5; Biggers 1.0-3; Scott 0.5-2; Moore 0.5-1; Lockett 0.5-1.

WF — Pointer 1.5-3; Ganious 1.0-2; Slocum 1.0-2; Davis 0.5-1; Hazen 0.5-1; Garnes 0.5-1.
SACKS: GT — Kennard 4.0-17; White, Jr. 1.5-5; Moala 1.0-8; Wallace 1.0-5; Biggers 0.5-1.

WF — None.

GAME 10 AT CLEMSON • SATURDAY, NOVEMBER 11



TEAM STATISTICS

	BG	GT
First Downs		
Rushes-Yards		
Passing Yards		
Pass Comp-Att-Int	21-33-0	
Total Offense	438	417
Fumbles-Lost		
Penalties-Yards	10-113	
Punts-Yards (Avg./Net)	3-126 (42.0/35.3)	
Kickoffs-Yards (Avg./Net)		
Punt Returns (NoYdsTD)	1-15-0	
Kickoff Returns (NoYdsTD)		
Interceptions (NoYdsTD)		0-0-0
Fumble Returns (NoYdsTD)		
Time of Possession		17:15
Third-Down Conversions	10-of-17	
Fourth-Down Conversions	1-of-2	1-of-3
Red-Zone Scores-Chances	5-5	
Sacks By (NoYds.)	3-25	
Field Goals		
Points Off Turnovers		0

INDIVIDUAL STATISTICS

RUSHING: BG — Stewart, Terion 26-138; Keith, Ta'ron 4-20; Orth, Camden 4-14; Patterson, Jaiso 2-7; Ibrahim, Abdul-F 1-1; Bazelak, Connor 4-minus 1; TEAM 4-(-4).

GT — Haynes, J. 8-45; Haynes King 10-28; Trey Cooley 2-3; TEAM 1-(-7).

PASSING: BG — Bazelak, Connor 21-32-0 263; Orth, Camden 0-1-0 0.

GT — Haynes King 23-37-2 348

RECEIVING: BG — Hogan, Finn 6-102; Keith, Ta'ron 4-45; Osborne, Austin 4-34; Ibrahim, Abdul-F 2-25; Hillare, Odieu 2-20; Bench, Andrew 2-10; Stewart, Terion 1-27.

GT — Rutherford, M. 7-131; Dominick Blaylock 6-67; Eric Singleton, Jr. 4-85; Abdul Janneh 1-16; Smith, Don. 1-15; Dylan Leonard 1-15; Haynes, J. 1-13; Christian Leary 1-11; Trey Cooley 1-minus 5.

INTERCEPTIONS: BG — Jones, Jr.; Oladokun. GT — None

GI — NON

FUMBLE RECOVERIES: BG---- Hogan.

GT — None

FORCED FUMBLES: BG - None.


TACKLES FOR LOSS: BG — Anders 2.0-4; Davis 1.0-18; Oladokun 1.0-5; Wilson 1.0-3.

GT — Kelly 1.5-7; Biggers 1.5-6; Harris 1.0-8; Kennard 1.0-4; Moala 1.0-2; Daniels 1.0-2; Lockett 0.5-1;

Robinson 0.5-1.

SACKS: BG - Davis 1.0-18; Roberts 1.0-4; Wilson 1.0-3.

GT --- NoneHarris 1.0-8; Kelly 0.5-5; Biggers 0.5-5.



Cicoli	giù ioon		0	0		0	LO		
Miam	ni (Fla.)		0	3	7	10	20		
2nd	0:00	MIA	Borregales,	Andr 3	0 yd fie	ld goal,	12-65 1:22		GT 0 - UM 3
3rd	6:37	MIA	Williams, Rile	/ 22 yd	pass fro	m Čamp	bell, Jason (Borre	gales,Andr kick), 8-	50 3:59 GT 0 - UM 10
	3:19	GT	Haynes Kin	g 6 yd	run, 8-	75 3:18	3		GT 6 - UM 10
	1:09	GT	Haynes, J. 4	1 yd ru	n (Birr,A	idan kic	x), 4-26 1:26		GT 13 - UM 10
4th	12:11	GT	Birr,Aidan 2	7 yd fi	eld goal	, 4-6 2	:03		GT 16 - UM 10
	9:55	MIA	Parrish Jr.,F	len 3	yd run, S	5-75 2:	16		GT 16 - UM 16
	6:23	MIA	Borregales,	Andr 3	9 yd fie	ld goal,	47 1:59		GT 16 - UM 19
	0:01	GT	Christian Le	ary 44	l yd pas	s from,	4-74 0:25		GT 22 - UM 19

TEAM STATISTICS

	GT	MIA
First Downs	13	. 23
Rushes-Yards		
Passing Yards	151	. 288
Pass Comp-Att-Int		
Total Offense	250	. 453
Fumbles-Lost	1-0	. 2-2
Penalties-Yards	11-67	. 6-80
Punts-Yards (Avg./Net)	6-271 (45.2/41.8)	. 3-116 (38.7/38.7)
Kickoffs-Yards (Avg./Net)	5-287 (57.4/37.2)	. 4-260 (65.0/40.0)
Punt Returns (NoYdsTD)		
Kickoff Returns (NoYdsTD)	0-0-0	. 2-46-0
Interceptions (NoYdsTD)	3-107-0	. 2-46-0
Fumble Returns (NoYdsTD)	0-0-0	. 0-0-0
Time of Possession	24:34	. 35:26
Third-Down Conversions	5-of-13	. 8-of-16
Fourth-Down Conversions	0-of-0	. 0-of-1
Red-Zone Scores-Chances		
Sacks By (NoYds.)	1-9	. 1-5
Field Goals	1-1	. 2-2
Points Off Turnovers	16	. 3

INDIVIDUAL STATISTICS

RUSHING: GT — Haynes King 10-46; Haynes, J. 7-33; Trey Cooley 9-24; Pyron, Zach 1-(-4). MIA — Chaney, Jr., Don 24-106; Parrish Jr., Hen 17-48; Allen, Ajay 3-11; Smith, Brashard 1-4; Van Dyke, Tyler 2-(4).

PASSING: GT — Haynes King 12-25-2 151. TEAM 0-1-0 0.

MIA — Van Dyke, Tyler 24-36-3 288.

RECEIVING: GT — Rutherford, M. 3-33; Benson, L. 3-11; Eric Singleton, Jr. 2-20; Christian Leary 1-44; Dominick Blaylock 1-34; Abdul Janneh 1-8; Boyd, A. 1-1.

MilA — Restrepo,Xavier 12-123; Young,Colbie 4-66; George,Jacolby 2-45; Parrish Jr, Hen 2-6; Williams,Riley 1-22; Harrell,Tyler 1-10; Smith,Brashard 1-9; Johnson Jr, Chr 1-2; Van Dyke,Tyler 0-15.

INTERCEPTIONS: GT — J. King; Brooks; Harvey.

MIA — Williams: Mauigoa

FUMBLE RECOVERIES: GT — Sims; Kennard.

MIA — None.

FORCED FUMBLES: GT — Moala; Wallace.

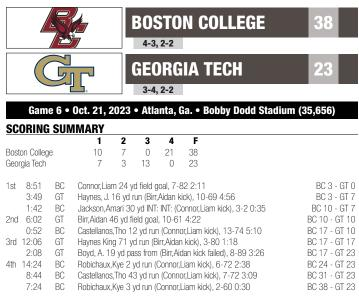
MIA — Mauigoa.

TACKLES FOR LOSS: GT — Moala 1.5-10; King 1.0-3; Lockett 1.0-2; Scott 0.5-1; Sims 0.5-1.

MIA — Mauigoa 1.5-4; Deen 1.5-3; Harrison-Hunte 1.0-4; Bain 0.5-3; Cloyd 0.5-1. SACKS: GT — Moala 1.0-9.

MIA — Deen 0.5-2; Bain 0.5-3.

GAME 10 AT CLEMSON • SATURDAY, NOVEMBER 11



TEAM STATISTICS

	BC	GT
First Downs		
Rushes-Yards	43-308	
Passing Yards	255	
Pass Comp-Att-Int	17-29-1	
Total Offense		
Fumbles-Lost	2-0	
Penalties-Yards	5-50	5-35
Punts-Yards (Avg./Net)	4-153 (38.2/38.2)	
Kickoffs-Yards (Avg./Net)		
Punt Returns (NoYdsTD)	1-14-0	
Kickoff Returns (NoYdsTD)	1-19-0	
Interceptions (NoYdsTD)	3-36-1	
Fumble Returns (NoYdsTD)	0-0-0	0-0-0
Time of Possession	33:48	
Third-Down Conversions	5-of-13	3-of-11
Fourth-Down Conversions	2-of-2	1-of-1
Red-Zone Scores-Chances		
Sacks By (NoYds.)	0-0	0-0
Field Goals	1-2	
Points Off Turnovers		7

INDIVIDUAL STATISTICS

RUSHING: BC — Robichaux, Kye 21-165; Castellanos, Tho 13-128; Broome, Alex 7-14; Johnson, Nate 1-3; TEAM 1-(-2).

GT — Haynes King 10-150; Haynes, J. 12-56; Trey Cooley 12-31; Smith, Don. 1-11.

PASSING: BC — Castellanos, Tho 17-29-1 255.

GT - Haynes King 14-32-3 204.

RECEIVING: BC - Bond, Lewis 5-72; Robichaux, Kye 3-54; Tomlin, Dino 3-35; Franklin, Jeremi 2-35; Takacs, George 1-27; Johnson, Taji 1-19; Williams, Jaden 1-10; Griffin, Joe 1-3.

GT — Christian Leary 4-54; Rutherford, M. 3-43; Dylan Leonard 2-22; Dominick Blaylock 2-19; Trey Cooley 1-37; Boyd, A. 1-19; Haynes, J. 1-10.

INTERCEPTIONS: BC - Jones (2); Jackson

GT - Harvey

FUMBLE RECOVERIES: BC - Hogan.

GT --- None

FORCED FUMBLES: BC — Ezeiruaku.

— Scott GT -

TACKLES FOR LOSS: BC — Okpala 1.0-3; Ezeiruaku 1.0-2; Pupel 1.0-1; Horsley 0.5-1; Rooks 0.5-0. GT - Moala 1.0-1; Brooks 0.5-1; Wallace 0.5-1.

SACKS: BC - None.

GT --- None.

#17 NORTH CAROLINA 6-2.3-2 **GEORGIA TECH** 4-4.3-2

Game 8 • Oct. 28, 2023 • Atlanta, Ga. • Bobby Dodd Stadium (35,945)

SCORING SUMMARY

		1	2	3	4	F			
North Carolina	1	14	14	7	7	42			
Georgia Tech		0	24	0	22	46			
1st 9:31	UNC	Nachit Dru	oop 14.	d poor	from (l	Durnotto I	Vlaab kield 0.7E	0.00	UNC 7 - GT 0
							Noah kick), 9-75		
4:30	UNC	Hampton,	Omarion	17 yd	run (Bu	rnette,No	ah kick), 6-46 2:	10	UNC 14 - GT 0
2nd 11:32	GT	Rutherford	, M. 42	yd pas	s from (Birr, Aidar	h kick), 5-69 1:2	5	UNC 14 - GT 7
9:24	UNC	Brooks, Bri	tish 7 yd	l run (B	Burnette,	Noah kic	k), 6-75 2:08		UNC 21 - GT 7
6:53	GT	Brett Seith	er 35 yc	l pass t	from (Bi	rr,Aidan k	kick), 6-75 2:31		UNC 21 - GT 14
2:46	GT	Rutherford	, M. 14	yd pas	s from (Birr, Aidar	n kick), 8-86 3:0	ō	UNC 21 - GT 21
0:45	UNC	Hampton,(Omarion	3 yd ri	un (Burr	nette, Noa	h kick), 8-75 2:0	1	UNC 28 - GT 21
0:00	GT	Birr,Aidan	40 yd fie	eld goa	l, 8-52	0:45			UNC 28 - GT 24
3rd 6:03	UNC			. (· · · · · · /		<), 13-85 6:49		UNC 35 - GT 24
4th 12:02	GT	Haynes, J.	4 yd rur	n (Hayn	ies King	to Malik	Rutherford), 9-88	3 2:50	UNC 35 - GT 32
11:13	UNC						ette,Noah kick), 2	-38 0:39	UNC 42 - GT 32
10:40	GT	Smith, Doi		. (/	-),			UNC 42 - GT 39
4:28	GT	Brett Seith	er 5 yd j	bass fro	om (Birr	Aidan kio	ck), 6-79 2:32		UNC 42 - GT 46

TEAM STATISTICS

	UNC	GT
First Downs	25	
Rushes-Yards		
Passing Yards	310	
Pass Comp-Att-Int		
Total Offense	577	
Fumbles-Lost	1-1	0-0
Penalties-Yards	8-65	
Punts-Yards (Avg./Net)	4-150 (65.0/40.0)	
Kickoffs-Yards (Avg./Net)	7-455 (65.0/40.0)	
Punt Returns (NoYdsTD)	0-0-0	0-0-0
Kickoff Returns (NoYdsTD)	2-73-0	0-0-0
Interceptions (NoYdsTD)	1-0-0	
Fumble Returns (NoYdsTD)	0-0-0	00
Time of Possession	32:04	
Third-Down Conversions	9-of-15	8-of-13
Fourth-Down Conversions	0-of-0	1-of-3
Red-Zone Scores-Chances	5-5	
Sacks By (NoYds.)	0-0	
Field Goals	0-1	1-1
Points Off Turnovers	7	0

INDIVIDUAL STATISTICS

RUSHING: UNC — Hampton, Omarion 29-153; Maye, Drake 10-58; Brooks, British 8-56. GT - Smith, Don. 22-178; Haynes King 8-90; Haynes, J. 14-80; Trey Cooley 2-8; TEAM 2-(-8). PASSING: UNC - Maye, Drake 17-25-0 310.

GT — Haynes King 23-30-1 287.

RECEIVING: UNC — North Carolina-Hampton, Omarion 4-41; Nesbit, Bryson 3-89; Walker, Devontez 3-76; Jones, J.J. 3-39; Chapman, Tychaun 1-35; Copenhaver, John 1-22; Morales, Kamari 1-6; McCollum, Nate 1-2. GT — Eric Singleton, Jr. 8-117; Rutherford, M. 6-83; Brett Seither 2-40; Christian Leary 2-21; Dylan Leonard 1-9; Boyd, A. 1-8; Trey Cooley 1-6; Haynes, J. 1-3; Chase Lane 1-0. INTERCEPTIONS: UNC - Jones (2); Jackson

GT ---- Harvey

FUMBLE RECOVERIES: UNC — Chapman. GT ---- Wallace

FORCED FUMBLES: UNC --- None.

GT ---- Harvey


TACKLES FOR LOSS: UNC - Evans 1.0-4; Echols 1.0-1.

- Tatum 1.0-2; Kennard 1.0-1; Douse 1.0-1. GT -

SACKS: UNC - None.

GT - Douse 1.0-1; Kennard 1.0-1.

GAME 10 AT CLEMSON • SATURDAY, NOVEMBER 11



TEAM STATISTICS

Gr

	GT	UVA
First Downs	29	
Rushes-Yards	44-305	
Passing Yards	209	
Pass Comp-Att-Int	24-33-0	
Total Offense		
Fumbles-Lost	0-0	
Penalties-Yards	8-85	
Punts-Yards (Avg./Net)	5-221 (44.2/37.8)	
Kickoffs-Yards (Avg./Net)	8-482 (60.2/35.6)	
Punt Returns (NoYdsTD)	1-23-0	
Kickoff Returns (NoYdsTD)		
Interceptions (NoYdsTD)	2-11-0	0-0-0
Fumble Returns (NoYdsTD)		
Time of Possession	34:09	
Third-Down Conversions	8-of-15	
Fourth-Down Conversions	1-of-1	1-of-2
Red-Zone Scores-Chances	2-2	
Sacks By (NoYds.)	2-11	
Field Goals	1-1	
Points Off Turnovers	0	0

INDIVIDUAL STATISTICS

RUSHING: GT — Haynes, J. 17-119; Haynes King 7-83; Smith, Don. 15-78; Dickens, Evan 3-15; Pyron, Zach 2-10.

UVA — Colandrea, Antho 7-33; Jones, Perris 9-26; Pace, Kobe 6-26; Hollins, Mike 5-25; Muskett, Tony 1-6; Foston, Amaad 1-3.

PASSING: GT — Haynes King 23-30-0 208; Pyron, Zach 1-3-0 1.

UVA --- Colandrea, Antho 21-37-1 200; Muskett, Tony 1-2-1 11; Brosterhous, Gra 1-1-0 21.

RECEIVING: GT — Eric Singleton, Jr. 5-80; Smith, Don. 3-35; Dominick Blaylock 3-22; Dylan Leonard 3-17; Rutherford, M. 3-16; Haynes, J. 3-7; Abdul Janneh 1-18; Brett Seither 1-7; Benson, L. 1-6; Christian Leary 1-1. UVA — Washington, Mali 11-109; Fields, Malachi 5-65; Pace, Kobe 3-16; Wilson, JR 2-19; Harrison, Suderi 1-14; Rawlings, Joshua 1-9.

INTERCEPTIONS: GT-Sims; J. King.

UVA — None. FUMBLE RECOVERIES: GT— J. King.

UVA — None.

FORCED FUMBLES: GT — Johnson.

UVA — None.

TACKLES FOR LOSS: GT — Kennard 1.0-7; Sims 1.0-5; Douse 1.0-4; Biggers 1.0-2; Tatum 1.0-2; Kelly 1.0-1.

UVA — Faumui 2.5-5; Bennett 1.5-2; Akere 1.0-2; King 1.0-1; Smiley 1.0-1; Buchanan 0.5-1; Carter 0.5-0. SACKS: GT — Kennard 1.0-8; Douse 1.0-4.

UVA — Smiley 1.0-1.



2023-24 Georgia Tech Football Game Results All games

Team Results

	Date	Opponent		Score	Overall	Conf	Time	Attend
*	09/01/2023	Louisville	L	34-39	0-1	0-1	3:43	36101
	09/09/2023	South Carolina St.	W	48-13	1-1	0-1	3:11	31452
	09/16/2023	at Ole Miss	L	23-48	1-2	0-1	3:32	64150
*	09/23/2023	at Wake Forest	W	30-16	2-2	1-1	3:25	31865
	09/30/2023	Bowling Green	L	27-38	2-3	1-1	3:22	30097
*	10/07/2023	at Miami (FL)	W	23-20	3-3	2-1	3:45	58045
*	10/21/2023	Boston College	L	23-38	3-4	2-2	3:21	35656
*	10/28/2023	North Carolina	W	46-42	4-4	3-2	3:27	35945
*	11/04/2023	at Virginia	W	45-17	5-4	4-2	3:13	42606





Team Statistics

	GATECH	OPP
Scoring	299	271
Points per game	33.2	30.1
Points Off Turnovers	47	41
First Downs	211	204
Rushing	95	103
Passing	102	85
Penalty	14	16
Rushing Yardage	1837	1980
Yards gained rushing	1957	2115
Yards lost rushing	120	135
Rushing attempts	325	376
Average per rush	5.7	5.3
Average per game	204.1	220.0
TDs Rushing	17	21
Passing Yardage	2351	2117
Comp-Att-Int	183-293-11	157-262-10
Average per pass	8.0	8.1
Average per catch	12.8	13.5
Average per game	261.2	235.2
TDs Passing	22	11
Total offense	4188	4097
Total plays	618	638
Average per play	6.8	6.4
Average per game	465.3	455.2
Kick returns: #-Yards	18-395	14-349
Punt returns: #-Yards	8-107	7-44
Int returns: #-Yards	10-156	11-139
Kick return average	21.9	24.9
Punt return average	13.4	6.3
Int return average	15.6	12.6
Fumbles-Lost	7-3	14-8
Penalties-Yards	52-459	54-489
Average per game	51.0	54.3
Punts-Yards	31-1359	31-1235
Average per punt	43.8	39.8
Net punt average	39.8	35.7
Kickoffs-Yards	54-3394	52-3255
Average per kick	62.9	62.6
Net kick average	38.4	38.7
Time of possession / game	28:26	31:34
3rd-down conversion	56/118	55/123
3rd-down pct	47%	45%
4rd-down conversion	7/16	7/14





2023-24 Georgia Tech Football Overall Team Statistics All games

	GATECH	OPP
4rd-down pct	44%	50%
Sacks by-Yards	16-77	8-46
Misc Yards	0	0
Touchdowns scored	39	34
Field goals - attempts	10-14	12-16
On-Side kicks	0-3	0-1
Red-zone scores	(28-34) 82%	(33-36) 92%
Red-zone touchdowns	(22-34) 65%	(25-36) 69%
PAT-attempts	(33-34) 97%	(31-33) 94%
2-point conversion-attempts	(1-5) 20%	(0-1) 0%
Attendance	169251	196666
Games / Avg per game	5/33850	4/49167
Neutral site games	-	0/0

Score by Periods

Team	1st	2nd	3rd	4th	ОТ	тот
Georgia Tech	45	106	64	84	0	299
Opponents	57	50	72	92	0	271





Rushing

Player	gp	att	gain	loss	net	avg	td	lg	avg/g
Jamal Haynes	9	115	686	22	664	5.8	6	67	73.8
Haynes King	9	76	596	51	545	7.2	5	71	60.6
Dontae Smith	7	50	328	11	317	6.3	3	70	45.3
Trey Cooley	8	64	283	9	274	4.3	3	23	34.3
Evan Dickens	8	11	50	3	47	4.3	0	19	5.9
Zach Pyron	3	4	14	4	10	2.5	0	5	3.3
Christian Leary	9	1	0	3	-3	-3.0	0	0	-0.3
Team	9	4	0	17	-17	-4.3	0	0	-1.9
Total	9	325	1957	120	1837	5.7	17	71	204.1
Opponents	9	376	2115	135	1980	5.3	21	74	220.0

Punt Returns

Player	no.	yds	avg	td	lg
Dominick Blaylock	7	89	12.7	0	23
Rodney Shelley	1	18	18.0	0	18
Total	8	107	13.4	0	23
Opponents	7	44	6.3	0	15

Interceptions

Player	no.	yds	avg	td	lg
Jaylon King	3	82	27.3	0	66
Ahmari Harvey	2	16	8.0	0	16
Myles Sims	1	0	0.0	0	0
Kenan Johnson	1	21	21.0	0	21
Kyle Kennard	1	12	12.0	0	12
LaMiles Brooks	1	25	25.0	0	25
Clayton Powell-Lee	1	0	0.0	0	0
Total	10	156	15.6	0	66
Opponents	11	139	12.6	2	45

Kick Returns

Player	no.	yds	avg	td	lg
Christian Leary	16	348	21.8	0	43
Jamal Haynes	2	47	23.5	0	31
Total	18	395	21.9	0	43
Opponents	14	349	24.9	0	52

Fumble Returns

Player	no.	yds	avg	td	lg
Jaylon King	2	10	5.0	0	10
Zeek Biggers	1	6	6.0	0	6
Kyle Kennard	2	0	0.0	0	0
Myles Sims	1	0	0.0	0	0
KJ Wallace	1	0	0.0	0	0
Chad Alexander	1	0	0.0	0	0
Total	8	16	2.0	0	10
Opponents	3	0	0.0	0	0

Passing Player

Player	gp	effic	comp-att-int	pct	yds	td	lg	avg/g
Haynes King	9	151.0	179-283-10	63.3	2330	22	58	258.9
Zach Pyron	3	47.1	4-8-1	50.0	21	0	20	7.0
Avery Boyd	9	0.0	0-1-0	0.0	0	0	0	0.0
Team	9	0.0	0-1-0	0.0	0	0	0	0.0
Total	9	147.1	183-293-11	62.5	2351	22	58	261.2
Opponents	9	134.0	157-262-10	59.9	2117	11	68	235.2

Receiving

Player	gp	no.	yds	avg	td	lg	avg/g
Malik Rutherford	9	37	432	11.7	3	55	48.0
Eric Singleton, Jr.	8	33	552	16.7	6	58	69.0
Christian Leary	9	20	263	13.2	2	44	29.2
Dominick Blaylock	8	19	269	14.2	1	34	33.6
Jamal Haynes	9	17	132	7.8	0	46	14.7
Trey Cooley	8	11	112	10.2	1	55	14.0
Dylan Leonard	9	10	100	10.0	0	23	11.1
Chase Lane	4	7	105	15.0	1	48	26.3
Luke Benson	9	6	62	10.3	0	38	6.9
Brett Seither	9	6	73	12.2	4	35	8.1
Abdul Janneh	8	6	122	20.3	2	33	15.3
Dontae Smith	7	5	51	10.2	0	22	7.3
Avery Boyd	9	5	73	14.6	2	31	8.1
Evan Dickens	8	1	5	5.0	0	5	0.6
Total	9	183	2351	12.8	22	58	261.2
Opponents	9	157	2117	13.5	11	68	235.2





2023-24 Georgia Tech Football **Individual Statistics** All games

38.4 26

38.7 26

Scoring				DAT						Distan		mlaura							. 1.0
				PAT						Player	g	plays	rusn	p	ass	το	tal	avg)/g
Player	td	fg	kick	rush	rcv	pass	dxp	saf	pts	Haynes King	9	359	545	23	30	28	75	319.	.4
Aidan Birr	-	10-11	25-26	-	-	-	-	-	55	Jamal Haynes	9	115	664	0		66	4	73.8	}
Jamal Haynes	6	-	-	-	-	-	-	-	36	Dontae Smith	7	50	317	0		31	7	45.3	}
Eric Singleton, Jr.	6	-	-	-	-	-	-	-	36	Trey Cooley	8	64	274	0		27	4	34.3	}
Haynes King	5	-	-	-	-	1	-	-	30	Evan Dickens	8	11	47	0		47		5.9	
Brett Seither	4	-	-	-	-	-	-	-	24	Zach Pyron	3	12	10	21		31		10.3	}
Trey Cooley	4	-	-	-	-	-	-	-	24	Christian Leary	9	1	-3	0		-3		-0.3	
Malik Rutherford	3	-	-	-	1	-	-	-	20	Team	9	0	-17	0		-17	7	-1.9	
Dontae Smith	3	-	-	-	-	-	-	-	18	Total	9	618	1837	23	851	41	.88	465	.3
Avery Boyd	2	-	-	-	-	-	-	-	12	Opponents	9	638	1980	21	.17	40	97	455	.2
Abdul Janneh	2	-	-	-	-	-	-	-	12										_
Christian Leary	2	-	-	-	-	-	-	-	12	Punting		,			·;-				
Gavin Stewart	-	0-3	8-8	-	-	-	-	-	8	Player	no.	yds	avg	lg	tb	fc	i20	50+	blł
Chase Lane	1	-	-	-	-	-	-	-	6	David Shanahan	30	1319	44.0	61	4	11	11	9	0
Dominick Blaylock	1	-	-	-	-	-	-	-	6	Joshua Taylor	1	40	40.0	40	0	0	0	0	0
Total	39	10-14	33-34	0	1	1	0	0	299	Total	31	1359	43.8	61	4	11	11	9	0
Opponents	34	12-16	31-33	0	0	0	0	0	271	Opponents	31	1235	39.8	62	1	17	9	3	1

-		-						:	
David Shanahar	n 30	1319	44.0	61	4	11	11	9	0
Joshua Taylor	1	40	40.0	40	0	0	0	0	0
Total	31	L 1359	43.8	61	4	11	11	9	0
Opponents	31	L 1235	39.8	62	1	17	9	3	1
Kickoffs									
-									
Player	no.	yds	avg	tb	ob	retr	າ n	et	ydln

59.0 1

52 3255 62.6 29 1 18

0

38 1 14

295

54 3394 62.9

5

Aidan Birr

Opponents

Total

Field Goals

Player	fg	pct.	01-19	20-29	30-39	40-49	50-99	lg	blk
Aidan Birr	10-11	90.9	0-0	4-4	1-1	5-6	0-0	48	1
Gavin Stewart	0-3	0.0	0-0	0-0	0-1	0-1	0-1	0	0
Opponents	12-16	75.0	0-0	3-3	6-7	3-5	0-1	47	1

FG Sequence

Team Name	Georgia Tech	Opponents
Louisville	54,33	(33),(30),(22),(38)
South Carolina St.	47,(30),(42)	
Ole Miss	43,(22)	(47),(45),55
Wake Forest	(25),(48),(27)	(25)
Miami (FL)	(27)	(30),(39)
Boston College	(46)	(24),47
North Carolina	(40)	39
Virginia	(41)	48,(39)
Bowling Green		(40)

Numbers in (parentheses) indicate field goal was made





2023-24 Georgia Tech Football Individual Statistics All games

All Purpose

Player	g	rush	rcv	pr	kr	ir	total	avg/g
Jamal Haynes	9	664	132	0	47	0	843	93.7
Christian Leary	9	-3	263	0	348	0	608	67.6
Eric Singleton, Jr.	8	0	552	0	0	0	552	69.0
Haynes King	9	545	0	0	0	0	545	60.6
Malik Rutherford	9	0	432	0	0	0	432	48.0
Trey Cooley	8	274	112	0	0	0	386	48.3
Dontae Smith	7	317	51	0	0	0	368	52.6
Dominick Blaylock	8	0	269	89	0	0	358	44.8
Abdul Janneh	8	0	122	0	0	0	122	15.3
Chase Lane	4	0	105	0	0	0	105	26.3
Dylan Leonard	9	0	100	0	0	0	100	11.1
Jaylon King	9	0	0	0	0	82	82	9.1
Brett Seither	9	0	73	0	0	0	73	8.1
Avery Boyd	9	0	73	0	0	0	73	8.1
Luke Benson	9	0	62	0	0	0	62	6.9
Evan Dickens	8	47	5	0	0	0	52	6.5
LaMiles Brooks	9	0	0	0	0	25	25	2.8
Kenan Johnson	8	0	0	0	0	21	21	2.6
Rodney Shelley	9	0	0	18	0	0	18	2.0
Ahmari Harvey	8	0	0	0	0	16	16	2.0
Kyle Kennard	9	0	0	0	0	12	12	1.3
Zach Pyron	3	10	0	0	0	0	10	3.3
Team	9	-17	0	0	0	0	-17	-1.9
Total	9	1837	2351	107	395	156	4846	538.4
Opponents	9	1980	2117	44	349	139	4629	514.3





Team Defense

				Та	ckles		Sacks			se	Fumb	les	blk	d
##	Player	gp	ua	а	tot	tfl/yds	no-yds	int-yds	brup	qbh	fr-yds	ff	kick	saf
5	Clayton Powell-Lee	9	21	28	49			1-0	2	•		•		•
14	Jaylon King	9	26	22	48	1-3		3-82	7	•	2-10	•	1	
44	Kyle Efford	9	18	28	46					1		•		
1	LaMiles Brooks	9	26	19	45	0.5-1		1-25	6	•				
9	Kyle Kennard	9	23	18	41	7.5-29	6-25	1-12		1	2-0	2		
13	Paul Moala	9	21	17	38	6.5-25	2-17		2	3		1		
16	KJ Wallace	9	22	14	36	1.5-6	1-5		6	•	1-0	2		
8	Makius Scott	9	13	19	32	1-3			1	1		1		
0	Myles Sims	9	17	14	31	1.5-6		1-0	3	•	1-0	•		
7	Trenilyas Tatum	9	12	19	31	2-4			1	1				
10	Kenan Johnson	8	18	8	26			1-21	3	1		2		
97	Eddie Kelly	9	9	17	26	3.5-9	1.5-6		1	•		•		
99	D'Quan Douse	9	12	13	25	3-6	2-5			•		•		
88	Zeek Biggers	9	9	15	24	3.5-11	1-6		2		1-6		1	•
4	Braelen Oliver	8	6	16	22	1.5-2			1	•				
55	Horace Lockett	7	6	14	20	2.5-5				•				
18	Ahmari Harvey	8	17	3	20			2-16	1			1		
11	Kevin Harris	9	10	8	18	2-12	1-8			1				
3	Andre White Jr.	7	6	10	16	1.5-5	1.5-5			•		1		
27	Josh Robinson	9	3	6	9	0.5-1			1					
43	Noah Collins	7	3	4	7					•				
15	Sirad Bryant	8	2	4	6				1	•				•
95	Jason Moore	9	2	2	4	0.5-1				1				
25	Taye Seymore	7	2	1	3					•		•		
21	Omar Daniels	9	3		3	1-2			1	•				
27	Chad Alexander	7	1	1	2					•	1-0			
9	Avery Boyd	9	1	1	2					•				
45	Ashton Heflin	1	1		1					•		•		
2	Kenyatta Watson	7	1		1					•				
3	D.J. Moore	1	1		1					•				
75	Jakiah Leftwich	7	1		1					•		•		•
0	Trey Cooley	8	1		1									
6	Etinosa Reuben	7	•	1	1									
17	Rodney Shelley	9	1		1									
35	Jacob Cruz	7	1		1									
26	Evan Dickens	8	1		1					•				
18	Abdul Janneh	8	•										1	
	Totals	9	317	322	639	41-131	16-77	10-156	39	10	8-16	10	3	0
	Opponents	9	344	242	586	46-131	8-46	11-139	25	17	3-0	4	1	0





2023-24 Georgia Tech Football Passing Game-by-Game All games

#5 Zach Pyron	Comp	Att	Int	Pct	Yards	TD	Long	Sacked	Effic.
South Carolina St.	3	5	1	60.0	20	0	20	0-0	53.6
Virginia	1	3	0	33.3	1	0	1	0-0	36.1
Totals	4	8	1	50.0	21	0	20	0-0	47.1
		:	:			:		;	
#9 Avery Boyd	Comp	Att	Int	Pct	Yards	TD	Long	Sacked	Effic.
Ole Miss	0	1	0	0.0	0	0	0	0-0	0.0
Totals	0	1	0	0.0	0	0	0	0-0	0.0
· · · · ·									
#10 Haynes King	Comp	Att	Int	Pct	Yards	TD	Long	Sacked	Effic.
Louisville	19	32	1	59.4	313	3	55	1-10	166.2
South Carolina St.	21	29	0	72.4	290	4	55	0-0	201.9
Ole Miss	28	41	0	68.3	307	2	51	2-5	147.3
Wake Forest	16	27	1	59.3	222	2	38	0-0	145.4
Bowling Green	23	37	2	62.2	348	4	53	3-25	166.0
Miami (FL)	12	25	2	48.0	151	1	44	1-5	95.9
Boston College	14	32	3	43.8	204	1	37	0-0	88.9
North Carolina	23	30	1	76.7	287	4	43	0-0	194.4
Virginia	23	30	0	76.7	208	1	58	1-1	145.9
Totals	179	283	10	63.3	2330	22	58	8-46	151.0





Rushing

Player	No-Yds/TD	LOU	SCSt	ОМ	WF	BGSU	UM	BC	UNC	UVa
Jamal Haynes	115-664/6	11-51/0	9-113/1	19-72/0	18-95/1	8-45/0	7-33/1	12-56/1	14-80/1	17-119/1
Haynes King	76-545/5	10-53/0	1-0/0	14-42/1	6-53/0	10-28/0	10-46/1	10-150/1	8-90/0	7-83/2
Trey Cooley	64-274/3	9-52/2	10-93/1	13-51/0	7-12/0	2-3/0	9-24/0	12-31/0	2-8/0	DNP
Dontae Smith	50-317/3	7-18/0	5-32/0	DNP	-	-	DNP	1-11/0	22-178/1	15-78/2
Evan Dickens	11-47/0	1-1/0	6-29/0	1-2/0	DNP	-	-	-	-	3-15/0
Zach Pyron	4-10/0	DNP	1-4/0	DNP	DNP	DNP	14/0	DNP	DNP	2-10/0
Christian Leary	13/0	-	13/0	-	-	-	-	-	-	-

Receiving

Player	No-Yds/TD	LOU	SCSt	ОМ	WF	BGSU	UM	BC	UNC	UVa
Malik Rutherford	37-432/3	5-85/0	5-60/0	4-34/0	2-11/0	6-67/1	3-33/0	3-43/0	6-83/2	3-16/0
Eric Singleton, Jr.	33-552/6	2-34/1	3-69/1	5-97/1	4-50/1	4-85/1	2-20/0	DNP	8-117/0	5-80/1
Christian Leary	20-263/2	2-27/0	3-27/0	5-64/0	1-14/0	1-11/1	1-44/1	4-54/0	2-21/0	1-1/0
Dominick Blaylock	19-269/1	-	4-46/1	2-17/0	DNP	7-131/0	1-34/0	2-19/0	-	3-22/0
Jamal Haynes	17-132/0	4-56/0	2-2/0	3-28/0	2-13/0	1-13/0	-	1-10/0	1-3/0	3-7/0
Trey Cooley	11-112/1	-	2-61/1	4-5/0	2-8/0	15/0	-	1-37/0	1-6/0	DNP
Dylan Leonard	10-100/0	-	-	2-27/0	1-10/0	1-15/0	-	2-22/0	1-9/0	3-17/0
Chase Lane	7-105/1	3-69/1	3-36/0	DNP	DNP	DNP	DNP	-	1-0/0	DNP
Abdul Janneh	6-122/2	1-33/0	-	DNP	2-47/1	1-16/1	1-8/0	-	-	1-18/0
Brett Seither	6-73/4	1-2/1	1-8/1	1-16/0	-	-	-	-	2-40/2	1-7/0
Luke Benson	6-62/0	1-7/0	-	-	1-38/0	-	3-11/0	-	-	1-6/0
Avery Boyd	5-73/2	-	-	1-14/1	1-31/0	-	1-1/0	1-19/1	1-8/0	-
Dontae Smith	5-51/0	-	1-1/0	DNP	-	1-15/0	DNP	-	-	3-35/0
Evan Dickens	1-5/0	-	-	1-5/0	DNP	-	-	-	-	-





Total Tackles

Player	S-A	Total	LOU	SCSt	ОМ	WF	BGSU	UM	BC	UNC	UVa
Clayton Powell-Lee	21-28	49	3-2	0-1	1-3	4-4	2-3	4-4	2-4	3-6	2-1
Jaylon King	26-22	48	7-1	1-2	0-3	4-1	1-2	4-4	3-1	3-4	3-4
Kyle Efford	18-28	46	1-0	3-4	2-3	0-1	1-4	3-2	2-4	3-3	3-7
LaMiles Brooks	26-19	45	0-1	0-3	4-5	1-0	7-2	2-0	4-3	4-5	4-0
Kyle Kennard	23-18	41	5-3	3-2	1-2	4-4	2-3	3-1	2-2	2-0	1-1
Paul Moala	21-17	38	2-1	2-1	1-3	1-0	3-3	4-3	6-1	2-1	0-4
KJ Wallace	22-14	36	3-1	1-0	2-4	4-1	2-1	3-0	3-3	1-2	3-2
Makius Scott	13-19	32	3-0	0-1	2-3	3-4	0-3	1-3	1-1	2-0	1-4
Myles Sims	17-14	31	-	0-1	0-2	6-4	1-0	3-5	2-2	4-0	1-0
Trenilyas Tatum	12-19	31	2-6	1-1	1-2	1-3	1-3	2-1	1-3	2-0	1-0
Kenan Johnson	18-8	26	3-0	1-0	1-2	4-2	3-0	4-1	-	DNP	2-3
Eddie Kelly	9-17	26	1-0	2-7	1-0	0-3	2-3	0-1	-	1-1	2-2
D'Quan Douse	12-13	25	-	0-3	1-7	-	1-0	2-1	1-0	5-1	2-1
Zeek Biggers	9-15	24	1-0	1-2	-	0-9	2-1	1-1	1-0	1-1	2-1
Braelen Oliver	6-16	22	DNP	3-2	0-2	0-3	0-3	1-2	0-2	1-1	1-1
Ahmari Harvey	17-3	20	2-1	1-0	2-0	DNP	2-1	1-1	4-0	4-0	1-0
Horace Lockett	6-14	20	DNP	0-2	DNP	0-6	0-2	1-1	3-1	2-2	-
Kevin Harris	10-8	18	2-2	1-0	0-1	0-2	3-1	2-1	1-1	-	1-0
Andre White Jr.	6-10	16	DNP	0-2	DNP	1-3	1-2	3-0	1-0	0-1	0-2
Josh Robinson	3-6	9	1-1	1-1	-	0-1	0-1	-	-	0-1	1-1
Noah Collins	3-4	7	0-1	1-3	DNP	-	DNP	-	-	-	2-0
Sirad Bryant	2-4	6	-	1-1	-	-	DNP	-	-	0-1	1-2
Jason Moore	2-2	4	1-0	0-1	-	1-1	-	-	-	-	-
Omar Daniels	3-0	3	1-0	-	-	-	2-0	-	-	-	-
Taye Seymore	2-1	3	DNP	0-1	DNP	1-0	-	1-0	-	-	-
Avery Boyd	1-1	2	-	-	-	1-0	0-1	-	-	-	-
Chad Alexander	1-1	2	DNP	DNP	-	-	0-1	1-0	-	-	-
Trey Cooley	1-0	1	-	-	-	-	-	1-0	-	-	DNP
Kenyatta Watson	1-0	1	1-0	-	DNP	-	-	DNP	-	-	-
D.J. Moore	1-0	1	DNP	DNP	DNP	DNP	DNP	DNP	DNP	DNP	1-0
Rodney Shelley	1-0	1	-	-	-	-	-	-	-	-	1-0
Evan Dickens	1-0	1	-	-	-	DNP	-	-	1-0	-	-
Jacob Cruz	1-0	1	DNP	-	-	DNP	-	-	-	-	1-0
Ashton Heflin	1-0	1	DNP	DNP	1-0	DNP	DNP	DNP	DNP	DNP	DNP
Jakiah Leftwich	1-0	1	1-0	-	-	-	-	-	-	DNP	DNP
Etinosa Reuben	0-1	1	-	0-1	-	-	-	-	-	DNP	DNP





2023-24 Georgia Tech Football Team Game-by-Game All games

	Rushing					Receiv	ing		Pas	sing			Kio	k Re	tur	ns					tot	
Date	Opponent	no.	yds	td	lg	no.	yds	td	lg	cmp-att-int	yds	td	lg	no.	yds	td	lg	no.	yds	td	lg	off
09/01/2023	Louisville	38	175	2	23	19	313	3	55	19-32-1	313	3	55	2	35	0	18	3	24	0	11	488
09/09/2023	South Carolina St.	33	268	2	67	24	310	4	55	24-34-1	310	4	55	2	55	0	31	4	60	0	20	578
09/16/2023	at Ole Miss	47	167	1	15	28	307	2	51	28-42-0	307	2	51	1	16	0	16	0	0	0	0	474
09/23/2023	at Wake Forest	32	158	1	35	16	222	2	38	16-27-1	222	2	38	2	38	0	22	0	0	0	0	380
09/30/2023	Bowling Green	21	69	0	19	23	348	4	53	23-37-2	348	4	53	6	142	0	43	0	0	0	0	417
10/07/2023	at Miami (FL)	27	99	2	16	12	151	1	44	12-26-2	151	1	44	0	0	0	0	0	0	0	0	250
10/21/2023	Boston College	35	248	2	71	14	204	1	37	14-32-3	204	1	37	4	87	0	28	0	0	0	0	452
10/28/2023	North Carolina	48	348	2	70	23	287	4	43	23-30-1	287	4	43	0	0	0	0	0	0	0	0	635
11/04/2023	at Virginia	44	305	5	43	24	209	1	58	24-33-0	209	1	58	1	22	0	22	1	23	0	23	514
Georgia Te	ch	325	1837	17	71	183	2351	22	58	183-293-11	2351	22	58	18	395	0	43	8	107	0	23	4188
Opponents		376	1980	21	74	157	2117	11	68	157-262-10	2117	11	68	14	349	0	52	7	44	0	15	4097

Georgia Tech Averages

Games	Avg/ rush	Avg/ catch	Pass effic	KR avg	PR avg	All purpose avg/game	Total offense avg/game
9	5.7	12.8	147.1	21.9	13.4	538.4	465.3

			Т	ackle	S	Sacks	Fu	mble	Pass D	Defen	se	blkd	PAT a	ttemp	ots		off	
Date	Opponent	ua	а	total	tfl-yds	no-yds	ff	fr-yds	int-yds	qbh l	brup	kick	kick	rush	rcv	saf	t/o	pts
09/01/2023	Louisville	40	20	60	0.0-0	0-0	1	0-0	1-0	2	4	0	4-4	0	0	0	0	34
09/09/2023	South Carolina St.	23	42	65	4.0-8	0-0	1	1-0	1-12	0	2	1	6-6	0	0	0	14	48
09/16/2023	at Ole Miss	20	42	62	3.0-4	1-1	0	0-0	0-0	2	5	1	2-2	0	0	0	0	23
09/23/2023	at Wake Forest	36	52	88	10.0-42	8-36	3	3-16	2-26	1	5	0	3-3	0	0	0	10	30
09/30/2023	Bowling Green	36	40	76	8.0-31	2-18	0	0-0	0-0	2	4	0	3-3	0	0	0	0	27
10/07/2023	at Miami (FL)	47	32	79	5.0-18	1-9	2	2-0	3-107	0	5	0	2-2	0	0	0	16	23
10/21/2023	Boston College	38	28	66	2.0-3	0-0	1	0-0	1-0	0	2	0	2-3	0	0	0	7	23
10/28/2023	North Carolina	40	30	70	3.0-4	2-2	1	1-0	0-0	2	2	1	5-5	0	1	0	0	46
11/04/2023	at Virginia	37	36	73	6.0-21	2-11	1	1-0	2-11	1	10	0	6-6	0	0	0	0	45
Georgia Te	ch	317	322	639	41.0-131	16-77	10	8-16	10-156	10	39	3	33-34	0	1	0	47	299
Opponents		344	242	586	46.0-131	8-46	4	3-0	11-139	17	25	1	31-33	0	0	0	41	271

		Punting no. yds avg long blkd tb fc 50+ i2							Field	l Goa	ls		Kic	koffs				
Date	Opponent	no.	yds	avg	long	blkd	tb	fc	50+	i20	md-att	long	blkd	no.	yds	avg	tb	ob
09/01/2023	Louisville	4	172	43.0	50	0	0	2	1	3	0-2	0	0	5	321	64.2	4	0
09/09/2023	South Carolina St.	0	0	0.0	0	0	0	0	0	0	2-3	42	0	9	585	65.0	9	0
09/16/2023	at Ole Miss	2	78	39.0	40	0	0	0	0	0	1-2	22	1	4	254	63.5	2	0
09/23/2023	at Wake Forest	4	185	46.3	54	0	1	2	2	1	3-3	48	0	7	451	64.4	5	0
09/30/2023	Bowling Green	3	118	39.3	60	0	0	1	1	1	0-0	0	0	4	260	65.0	4	0
10/07/2023	at Miami (FL)	6	271	45.2	58	0	1	2	1	0	1-1	27	0	5	287	57.4	2	1
10/21/2023	Boston College	5	217	43.4	56	0	1	2	2	2	1-1	46	0	5	316	63.2	4	0
10/28/2023	North Carolina	2	97	48.5	61	0	0	1	1	1	1-1	40	0	7	438	62.6	4	0
11/04/2023	at Virginia	5	221	44.2	58	0	1	1	1	3	1-1	41	0	8	482	60.3	4	0
Georgia Te	ch	31	1359	43.8	61	0	4	11	9	11	10-14	48	1	54	3394	62.9	38	1
Opponents		31	1235	39.8	62	1	1	17	3	9	12-16	47	1	52	3255	62.6	29	1





2023-24 Georgia Tech Football Opponents Game-by-Game All games

			Rushi	ng		F	Receiv	ing		Pas	sing			Kio	k Re	tur	ns	Pur	nt Re	tur	ns	tot
Date	Opponent	no.	yds	td	lg	no.	yds	td	lg	cmp-att-int	yds	td	lg	no.	yds	td	lg	no.	yds	td	lg	off
09/01/2023	Louisville	34	227	1	74	18	247	3	40	18-31-1	247	3	40	1	23	0	23	2	6	0	8	474
09/09/2023	South Carolina St.	42	196	2	47	10	95	0	25	10-19-1	95	0	25	0	0	0	0	0	0	0	0	291
09/16/2023	at Ole Miss	37	299	5	68	10	251	1	68	10-19-0	251	1	68	2	47	0	26	0	0	0	0	550
09/23/2023	at Wake Forest	52	224	1	29	17	176	1	20	17-30-2	176	1	20	2	44	0	23	1	-3	0	0	400
09/30/2023	Bowling Green	45	175	3	32	21	263	1	50	21-33-0	263	1	50	0	0	0	0	1	15	0	15	438
10/07/2023	at Miami (FL)	47	165	1	12	24	288	1	57	24-36-3	288	1	57	2	46	0	24	0	0	0	0	453
10/21/2023	Boston College	43	308	4	57	17	255	0	45	17-29-1	255	0	45	1	19	0	19	1	14	0	14	563
10/28/2023	North Carolina	47	267	4	17	17	310	2	46	17-25-0	310	2	46	2	73	0	52	0	0	0	0	577
11/04/2023	at Virginia	29	119	0	15	23	232	2	28	23-40-2	232	2	28	4	97	0	40	2	12	0	6	351
Opponents		376	1980	21	74	157	2117	11	68	157-262-10	2117	11	68	14	349	0	52	7	44	0	15	4097
Georgia Te	ch	325	1837	17	71	183	2351	22	58	183-293-11	2351	22	58	18	395	0	43	8	107	0	23	4188

Opponents Averages

Games	Avg/ rush	Avg/ catch	Pass effic	KR avg	PR avg	All purpose avg/game	Total offense avg/game
9	5.3	13.5	134.0	24.9	6.3	514.3	455.2

			Т	ackle	S	Sacks	Fu	mble	Pass D)efen	se	blkd	PAT a	ttemp	ots		off	
Date	Opponent	ua	а	total	tfl-yds	no-yds	ff	fr-yds	int-yds	qbh	brup	kick	kick	rush	rcv	saf	t/o	pts
09/01/2023	Louisville	53	6	59	2.0-11	1-10	1	1-0	11	3	2	0	3-3	0	0	0	3	39
09/09/2023	South Carolina St.	39	26	65	7.0-13	0-0	0	1-0	1-0	0	4	0	1-2	0	0	0	0	13
09/16/2023	at Ole Miss	41	56	97	7.0-24	2-5	1	0-0	0-0	7	4	1	6-6	0	0	0	0	48
09/23/2023	at Wake Forest	30	36	66	5.0-10	0-0	0	0-0	1-13	2	2	0	1-2	0	0	0	0	16
09/30/2023	Bowling Green	32	20	52	6.0-34	3-25	0	1-0	2-45	1	2	0	5-5	0	0	0	14	38
10/07/2023	at Miami (FL)	28	14	42	5.0-15	1-5	1	0-0	2-46	3	2	0	2-2	0	0	0	3	20
10/21/2023	Boston College	31	26	57	4.0-7	0-0	1	0-0	3-36	0	7	0	5-5	0	0	0	14	38
10/28/2023	North Carolina	48	20	68	2.0-5	0-0	0	0-0	1-0	0	1	0	6-6	0	0	0	7	42
11/04/2023	at Virginia	42	38	80	8.0-12	1-1	0	0-0	0-0	1	1	0	2-2	0	0	0	0	17
Opponents		344	242	586	46.0-131	8-46	4	3-0	11-139	17	25	1	31-33	0	0	0	41	271
Georgia Te	ch	317	322	639	41.0-131	16-77	10	8-16	10-156	10	39	3	33-34	0	1	0	47	299

		Punting no. yds avglong blkd tb fc 50+ i20						Field	d Goa	ls		Kic	koffs					
Date	Opponent	no.	yds	avg	long	blkd	tb	fc	50+	i20	md-att	long	blkd	no.	yds	avg	tb	ob
09/01/2023	Louisville	4	185	46.3	48	0	0	1	0	0	4-4	38	0	9	573	63.7	4	0
09/09/2023	South Carolina St.	6	215	35.8	44	0	0	1	0	0	0-0	0	0	3	158	52.7	1	0
09/16/2023	at Ole Miss	1	41	41.0	41	0	0	1	0	0	2-3	47	1	9	563	62.6	6	1
09/23/2023	at Wake Forest	2	64	32.0	48	0	0	1	0	1	1-1	25	0	4	259	64.8	2	0
09/30/2023	Bowling Green	3	126	42.0	49	0	1	2	0	1	1-1	40	0	7	429	61.3	1	0
10/07/2023	at Miami (FL)	3	116	38.7	41	0	0	3	0	3	2-2	39	0	4	260	65.0	4	0
10/21/2023	Boston College	4	153	38.3	45	0	0	4	0	2	1-2	24	0	7	434	62.0	3	0
10/28/2023	North Carolina	4	150	37.5	57	1	0	2	2	2	0-1	0	0	7	455	65.0	7	0
11/04/2023	at Virginia	4	185	46.3	62	0	0	2	1	0	1-2	39	0	2	124	62.0	1	0
Opponents		31	1235	39.8	62	1	1	17	3	9	12-16	47	1	52	3255	62.6	29	1
Georgia Te	ch	31	1359	43.8	61	0	4	11	9	11	10-14	48	1	54	3394	62.9	38	1





2023-24 Georgia Tech Football Team Game-by-Game Comparison All games

			First D	owns		Rushing	Passing		Total Offense	Return	Turn-
Opponent	Score	Total	Rush	Pass	Pen	Number-Yards	Comp-AttInt	Yards	Plays-Yards	Yards	Overs
Louisville	34-39	23 / 21	11/11	10/9	2/1	38-175 / 34-227	19-32-1 / 18-31-1	313 / 247	70-488 / 65-474	59 / 28	2/1
South Carolina St.	48-13	28/14	14/7	12/6	2/1	33-268 / 42-196	24-34-1 / 10-19-1	310 / 95	67-578 / 61-291	127/0	2/2
Ole Miss	23-48	26 / 19	10/11	16/8	0/0	47-167 / 37-299	28-42-0 / 10-19-0	307 / 251	89-474 / 56-550	16 / 47	0/0
Wake Forest	30-16	13/29	4 / 17	9/8	0/4	32-158 / 52-224	16-27-1 / 17-30-2	222 / 176	59-380 / 82-400	80 / 54	1/5
Bowling Green	27-38	27 / 26	6/11	18/11	3/4	21-69 / 45-175	23-37-2 / 21-33-0	348 / 263	58-417 / 78-438	142 / 60	3/0
Miami (FL)	23-20	13/23	6/10	4/12	3/1	27-99 / 47-165	12-26-2 / 24-36-3	151 / 288	53-250 / 83-453	107 / 92	2/5
Boston College	23-38	23 / 24	10/13	12/10	1/1	35-248 / 43-308	14-32-3 / 17-29-1	204 / 255	67-452 / 72-563	87 / 69	3/1
North Carolina	46-42	29 / 25	17 / 15	11/10	1/0	48-348 / 47-267	23-30-1 / 17-25-0	287 / 310	78-635 / 72-577	0/73	1/1
Virginia	45-17	29 / 23	17/8	10/11	2/4	44-305 / 29-119	24-33-0 / 23-40-2	209 / 232	77-514 / 69-351	56 / 109	0/3
Totals	299-271	211 / 204	95 / 103	102 / 85	14 / 16	325-1837 / 376-1980	183-293-11 / 157-262-10	2351 / 2117	618-4188 / 638-4097	674 / 532	14 / 18

	3rd Down	4th Down	Time of	ТОР	Avg	Avg	Avg	Punting	Penalties	
Opponents	Conversion	Conversion	Possession	Margin	Yds/Rush	Yds/Pass	Yds/Play	Number-Avg	Number-Yards	Sacks
Louisville	6-13 / 1-11	0-1/1-1	30:06 / 29:54	00:12	4.6 / 6.7	9.8 / 8.0	7.0 / 7.3	4-43.0 / 4-46.3	2-20.0 / 7-59.0	0/1
South Carolina St.	6-10 / 7-15	1-1/0-1	28:27 / 31:33	-03:06	8.1/4.7	9.1/5.0	8.6 / 4.8	0-0.0 / 6-35.8	3-45.0 / 7-29.0	0/0
Ole Miss	11-20 / 5-10	2-5 / 1-2	39:17 / 20:43	18:34	3.6 / 8.1	7.3 / 13.2	5.3 / 9.8	2-39.0 / 1-41.0	0-0.0 / 5-40.0	1/2
Wake Forest	7-15 / 7-14	0-1/1-3	28:01 / 31:59	-03:58	4.9/4.3	8.2 / 5.9	6.4 / 4.9	4-46.3 / 2-32.0	14-142.0 / 2-15.0	8/0
Bowling Green	2-8 / 10-17	1-3 / 1-2	17:15 / 42:45	-25:30	3.3 / 3.9	9.4 / 8.0	7.2 / 5.6	3-39.3 / 3-42.0	6-46.0 / 10-113.0	2/3
Miami (FL)	5-13 / 8-16	0-0/0-1	24:34 / 35:26	-10:52	3.7 / 3.5	5.8 / 8.0	4.7 / 5.5	6-45.2 / 3-38.7	11-67.0 / 6-80.0	1/1
Boston College	3-11 / 5-13	1-1/2-2	26:12 / 33:48	-07:36	7.1/7.2	6.4 / 8.8	6.7 / 7.8	5-43.4 / 4-38.3	5-35.0 / 5-50.0	0/0
North Carolina	8-13 / 9-15	1-3 / 0-0	27:56 / 32:04	-04:08	7.3 / 5.7	9.6 / 12.4	8.1/8.0	2-48.5 / 4-37.5	3-19.0 / 8-65.0	2/0
Virginia	8-15 / 3-12	1-1/1-2	34:09 / 25:51	08:18	6.9/4.1	6.3 / 5.8	6.7 / 5.1	5-44.2 / 4-46.3	8-85.0 / 4-38.0	2/1
Totals	56-118 / 55-123	7-16 / 7-14	255:57 / 284:03	-28:06	5.7 / 5.3	8.0/8.1	6.8 / 6.4	31-43.8 / 31-39.8	52-459.0 / 54-489.0	16 / 8

Note: Game totals are displayed in the format TEAM/OPPONENT for each category





3rd-Down Conversions

Date	Opponent		Score	Over	all	1st	Qtr	2nd	Qtr	3rd	Qtr	4th	Qtr	Over	time
09/01/2023	Louisville	L	34-39	6-13	46.2	1-4	25.0	2-2	100.0	0-2	0.0	3-5	60.0	0-0	0.0
09/09/2023	South Carolina St.	W	48-13	6-10	60.0	3-3	100.0	2-3	66.7	0-2	0.0	1-2	50.0	0-0	0.0
09/16/2023	at Ole Miss	L	23-48	11-20	55.0	4-5	80.0	2-4	50.0	4-6	66.7	1-5	20.0	0-0	0.0
09/23/2023	at Wake Forest	W	30-16	7-15	46.7	2-3	66.7	2-5	40.0	2-3	66.7	1-4	25.0	0-0	0.0
09/30/2023	Bowling Green	L	27-38	2-8	25.0	0-1	0.0	1-4	25.0	0-2	0.0	1-1	100.0	0-0	0.0
10/07/2023	at Miami (FL)	W	23-20	5-13	38.5	0-3	0.0	2-4	50.0	3-4	75.0	0-2	0.0	0-0	0.0
10/21/2023	Boston College	L	23-38	3-11	27.3	1-4	25.0	1-3	33.3	1-2	50.0	0-2	0.0	0-0	0.0
10/28/2023	North Carolina	W	46-42	8-13	61.5	2-5	40.0	3-4	75.0	0-1	0.0	3-3	100.0	0-0	0.0
11/04/2023	at Virginia	W	45-17	8-15	53.3	0-3	0.0	6-7	85.7	2-4	50.0	0-1	0.0	0-0	0.0
	Georgia Tech			56-118	47.5	13-31	41.9	21-36	58.3	12-26	46.2	10-25	40.0	0-0	0.0
	Opponents			55-123	44.7	11-29	37.9	14-36	38.9	15-27	55.6	15-31	48.4	0-0	0.0

4th-Down Conversions

Date	Opponent		Score	Ove	erall	1s	t Qtr	2n	d Qtr	3rc	d Qtr	4tl	h Qtr	Over	time
09/01/2023	Louisville	L	34-39	0-1	0.0	0-0	0.0	0-0	0.0	0-0	0.0	0-1	0.0	0-0	0.0
09/09/2023	South Carolina St.	W	48-13	1-1	100.0	0-0	0.0	0-0	0.0	1-1	100.0	0-0	0.0	0-0	0.0
09/16/2023	at Ole Miss	L	23-48	2-5	40.0	0-0	0.0	0-1	0.0	0-1	0.0	2-3	66.7	0-0	0.0
09/23/2023	at Wake Forest	W	30-16	0-1	0.0	0-0	0.0	0-0	0.0	0-0	0.0	0-1	0.0	0-0	0.0
09/30/2023	Bowling Green	L	27-38	1-3	33.3	0-0	0.0	0-1	0.0	1-2	50.0	0-0	0.0	0-0	0.0
10/07/2023	at Miami (FL)	W	23-20	0-0	0.0	0-0	0.0	0-0	0.0	0-0	0.0	0-0	0.0	0-0	0.0
10/21/2023	Boston College	L	23-38	1-1	100.0	0-0	0.0	0-0	0.0	0-0	0.0	1-1	100.0	0-0	0.0
10/28/2023	North Carolina	W	46-42	1-3	33.3	0-2	0.0	1-1	100.0	0-0	0.0	0-0	0.0	0-0	0.0
11/04/2023	at Virginia	W	45-17	1-1	100.0	1-1	100.0	0-0	0.0	0-0	0.0	0-0	0.0	0-0	0.0
	Georgia Tech			7-16	43.8	1-3	33.3	1-3	33.3	2-4	50.0	3-6	50.0	0-0	0.0
	Opponents			7-14	50.0	2-4	50.0	3-4	75.0	1-2	50.0	1-4	25.0	0-0	0.0

Time of Possession

Date	Opponent		Score	Overall	1st Qtr	2nd Qtr	3rd Qtr	4th Qtr	Overtime
09/01/2023	Louisville	L	34-39	30:06	06:36	08:56	03:31	11:03	00:00
09/09/2023	South Carolina St.	W	48-13	28:27	04:06	10:40	05:31	08:10	00:00
09/16/2023	at Ole Miss	L	23-48	39:17	06:21	13:59	08:56	10:01	00:00
09/23/2023	at Wake Forest	W	30-16	28:01	03:42	10:02	04:01	10:16	00:00
09/30/2023	Bowling Green	L	27-38	17:15	03:45	03:51	06:02	03:37	00:00
10/07/2023	at Miami (FL)	W	23-20	24:34	05:19	08:14	06:09	04:52	00:00
10/21/2023	Boston College	L	23-38	26:12	08:35	07:16	05:18	05:03	00:00
10/28/2023	North Carolina	W	46-42	27:56	09:37	07:46	01:44	08:49	00:00
11/04/2023	at Virginia	W	45-17	34:09	04:52	11:09	10:55	07:13	00:00
	Georgia Tech		Total	255:57	52:53	81:53	52:07	69:04	00:00
			Avg.	28:26	05:53	09:06	05:47	07:40	00:00
	Opponents		Total	284:03	69:35	65:39	66:22	82:27	00:00
			Avg.	31:34	07:44	07:18	07:22	09:10	00:00





Georgia Tech Inside Opponent Red-Zone

				Times	Times	Total		Rush	Pass	FGs	F	ailed t	0 S	core in	side	RZ
Date	Opponent		Score	In RZ	Scored	Pts	TDs	TDs	TDs	Made	FGA	Down	Int	Fumb	Half	Game
09/01/2023	Louisville	L	34-39	5	3	20	3	1	2	0	1	0	0	1	0	0
09/09/2023	South Carolina St.	W	48-13	6	5	31	4	2	2	1	1	0	0	1	0	0
09/16/2023	at Ole Miss	L	23-48	5	4	23	3	1	2	1	1	1	0	0	0	0
09/23/2023	at Wake Forest	W	30-16	2	2	6	0	0	0	2	2	0	0	0	0	0
09/30/2023	Bowling Green	L	27-38	5	3	20	3	0	3	0	0	1	1	0	0	0
10/07/2023	at Miami (FL)	W	23-20	3	3	17	2	2	0	1	1	0	0	0	0	0
10/21/2023	Boston College	L	23-38	2	2	13	2	1	1	0	0	0	0	0	0	0
10/28/2023	North Carolina	W	46-42	4	4	25	3	1	2	1	1	0	0	0	0	0
11/04/2023	at Virginia	W	45-17	2	2	14	2	2	0	0	0	0	0	0	0	0
	Totals 28 of 34 (82.	4%)	34	28	169	22	10	12	6	7	2	1	2	0	0

Opponents Inside Georgia Tech Red-Zone

				Times	Times	Total		Rush	Pass	FGs	F	ailed t	o s	core in	side	RZ
Date	Opponent		Score	In RZ	Scored	Pts	TDs	TDs	TDs	Made	FGA	Down	Int	Fumb	Half	Game
09/01/2023	Louisville	L	34-39	6	6	29	3	0	3	3	3	0	0	0	0	0
09/09/2023	South Carolina St.	W	48-13	2	2	13	2	2	0	0	0	0	0	0	0	0
09/16/2023	Ole Miss	L	23-48	4	3	21	3	3	0	0	0	1	0	0	0	0
09/23/2023	Wake Forest	W	30-16	3	3	16	2	1	1	1	1	0	0	0	0	0
09/30/2023	Bowling Green	L	27-38	5	5	31	4	3	1	1	1	0	0	0	0	0
10/07/2023	Miami (FL)	W	23-20	4	3	13	1	1	0	2	2	0	1	0	0	0
10/21/2023	Boston College	L	23-38	4	4	24	3	3	0	1	1	0	0	0	0	0
10/28/2023	North Carolina	W	46-42	5	5	35	5	4	1	0	0	0	0	0	0	0
11/04/2023	Virginia	W	45-17	3	2	14	2	0	2	0	0	0	1	0	0	0
	Totals 33 of 36 (91.7%)			36	33	196	25	17	8	8	8	1	2	0	0	0





Georgia Tech - Individual Game Highs

RUSHES22Dontae Smith vs North Carolina (10/28/2023)YARDS RUSHING178Dontae Smith vs North Carolina (10/28/2023)TD RUSHES2Dontae Smith at Virginia (11/04/2023)2Haynes King at Virginia (11/04/2023)2Trey Cooley vs Louisville (09/01/2023)2Trey Cooley vs Louisville (09/01/2023)PASS ATTEMPTS41PASS ATTEMPTS41PASS SOMPLETIONS28PASS SOMPLETIONS28Haynes King vs Boxing Green (09/30/2023)TD PASSES44Haynes King vs Bowling Green (09/30/2023)AMDS PASSING348Haynes King vs Bowling Green (09/30/2023)Conce PASS58RECEPTIONS8ECEPTIONS82Bominck Blaylock vs Bowling Green (09/30/2023)YARDS RECEIVING131DOMICK BLAYCORS2PUNTS2PUNTS6David Shanahan t Miami (FL) (10/07/2023)PUNTS6David Shanahan vs North Carolina (10/28/2023)PUNTS6David Shanahan vs North Carolina (10/28/2023)PUNTS INSIDE 203David Shanahan vs North Carolina (10/28/2023)LONG PUNT RETURN43Christian Leary vs Bowling Green (09/30/2023)LONG PUNT RETURN23Dominick Blaylock at Virginia (11/04/2023)Duvid Shanahan vs North Carolina (10/28/2023)PUNTS INSIDE 203David Shanahan vs North Carolina (10/28/2023)LONG PUNT RETURN23Dominick Blayl			
TD RUSHES2Dontae Smith at Virginia (11/04/2023) Haynes King at Virginia (11/04/2023) Trey Cooley vs Louisville (09/01/2023)LONG RUSH71Haynes King vs Boston College (10/21/2023)PASS ATTEMPTS41Haynes King at Ole Miss (09/16/2023)PASS COMPLETIONS28Haynes King at Ole Miss (09/16/2023)YARDS PASSING348Haynes King at Ole Miss (09/16/2023)TD PASSES4Haynes King vs Bowling Green (09/30/2023)TD PASSES4Haynes King vs South Carolina (10/28/2023)LONG PASS58Haynes King vs South Carolina 11/04/2023)RECEPTIONS58Haynes King vs South Carolina (10/28/2023)LONG PASS58Haynes King vs South Carolina (10/28/2023)ILONG PASS58Haynes King vs South Carolina (10/28/2023)RECEPTIONS8Eric Singleton, Jr. vs North Carolina (10/28/2023)YARDS RECEIVING131Dominick Blaylock vs Bowling Green (09/30/2023)TD RECEPTIONS2Malik Rutherford vs North Carolina (10/28/2023)LONG RECEPTION58Eric Singleton, Jr. vs North Carolina (10/28/2023)DINTS6David Shanahan at Miami (FL) (10/07/2023)PUNTS INSIDE 203David Shanahan vs North Carolina (10/28/2023)LONG PUNT RETURN23Dominick Blaylock at Virginia (11/04/2023)LONG KICKOFF RETURN43Christian Leary vs Bowling Green (09/30/2023)LONG KICKOFF RETURN43Christian Leary vs Bowling Green (09/30/2023)LONG KICKOFF RETURN44Kyle Efford at Virginia (11/04/2023)LONG KI	RUSHES	22	Dontae Smith vs North Carolina (10/28/2023)
2Haynes King at Virginia (11/04/2023) Trey Cooley vs Louisville (09/01/2023)LONG RUSH71Haynes King vs Boston College (10/21/2023)PASS ATTEMPTS41Haynes King at Ole Miss (09/16/2023)PASS COMPLETIONS28Haynes King at Ole Miss (09/16/2023)YARDS PASSING348Haynes King vs Bowling Green (09/30/2023)TD PASSES4Haynes King vs North Carolina (10/28/2023)LONG PASS58Haynes King vs North Carolina (10/28/2023)LONG PASS58Haynes King vs North Carolina (10/28/2023)LONG PASS58Haynes King vs South Carolina (10/28/2023)LONG PASS58Haynes King vs South Carolina (10/28/2023)LONG PASS58Haynes King vs South Carolina (10/28/2023)LONG PASS58Haynes King vs North Carolina (10/28/2023)PUNTS6Baylock vs Bowling Green (09/30/2023)LONG RECEPTIONS2Malik Rutherford vs North Carolina (10/28/2023)LONG RECEPTION58Eric Singleton, Jr. at Virginia (11/04/2023)PUNTS6David Shanahan at Miami (FL) (10/07/2023)PUNTS6David Shanahan vs North Carolina (10/28/2023)LONG PUNT61David Shanahan vs North Carolina (10/28/2023)PUNTS INSIDE 203David Shanahan vs North Carolina (10/28/2023)LONG PUNT RETURN23Dominick Blaylock at Virginia (11/04/2023)LONG KICKOFF RETURN63Christan Leary vs Bowling Green (09/30/2023)LONG KICKOFF RETURN63Christan Leary vs Bowling Green (09/30/2023)LONG KICKOF	YARDS RUSHING	178	Dontae Smith vs North Carolina (10/28/2023)
2Trey Cooley vs Louisville (09/01/2023)LONG RUSH71Haynes King vs Boston College (10/21/2023)PASS ATTEMPTS41Haynes King at Ole Miss (09/16/2023)PASS COMPLETIONS28Haynes King at Ole Miss (09/16/2023)YARDS PASSING348Haynes King vs Bowling Green (09/30/2023)TD PASSES4Haynes King vs North Carolina (10/28/2023)LONG PASS4Haynes King vs South Carolina St. (09/09/2023)LONG PASS8Haynes King at Virginia (11/04/2023)RECEPTIONS8Haynes King at Virginia (11/04/2023)YARDS RECEIVING131Dominick Blaylock vs Bowling Green (09/30/2023)TD RECEPTIONS2Malik Rutherford vs North Carolina (10/28/2023)TD RECEPTIONS2Malik Rutherford vs North Carolina (10/28/2023)TD RECEPTIONS2Malik Rutherford vs North Carolina (10/28/2023)DUNTS0David Shanahan t Miami (FL) (10/07/2023)PUNTS0David Shanahan vs North Carolina (10/28/2023)DONG PUNT61David Shanahan t Virginia (11/04/2023)PUNTS INSIDE 203David Shanahan t Virginia (11/04/2023)LONG PUNT RETURN23Dominick Blaylock at Virginia (11/04/2023)LONG KICKOFF RETURN43Christian Leary vs Bowling Green (09/30/2023)TACKLES10Kyle Effort at Virginia (11/04/2023)LONG KICKOFF RETURN44Kyle Effort at Virginia (11/04/2023)SACKS44Kyle Kennard at Wake Forest (09/23/2023)	TD RUSHES	2	Dontae Smith at Virginia (11/04/2023)
LONG RUSH71Haynes King vs Boston College (10/21/2023)PASS ATTEMPTS41Haynes King at Ole Miss (09/16/2023)PASS COMPLETIONS28Haynes King vs Dowling Green (09/30/2023)YARDS PASSING348Haynes King vs Bowling Green (09/30/2023)TD PASSES4Haynes King vs Bowling Green (09/30/2023)LONG PASS4Haynes King vs Bowling Green (09/30/2023)LONG PASS58Haynes King vs South Carolina (10/28/2023)YARDS RECEIVING8Eric Singleton, Jr. vs North Carolina (10/28/2023)YARDS RECEIVING8Eric Singleton, Jr. vs North Carolina (10/28/2023)TD RECEPTIONS2Malik Rutherford vs North Carolina (10/28/2023)YARDS RECEIVING131Dominick Blaylock vs Bowling Green (09/30/2023)TD RECEPTIONS2Malik Rutherford vs North Carolina (10/28/2023)PUNTS6David Shanahan at Miami (FL) (10/07/2023)PUNTS6David Shanahan vs North Carolina (10/28/2023)PUNTS INSIDE 203David Shanahan vs North Carolina (10/28/2023)LONG PUNT RETURN23Dominick Blaylock at Virginia (11/04/2023)LONG KICKOFF RETURN43Christian Leary vs Bowling Green (09/30/2023)TACKLES10Kyle Efford at Virginia (11/04/2023)LONG KICKOFF RETURN43Kyle Efford at Virginia (11/04/2023)SACKS4Kyle Kennard at Wake Forest (09/23/2023)		2	Haynes King at Virginia (11/04/2023)
PASS ATTEMPTS41Haynes King at Ole Miss (09/16/2023)PASS COMPLETIONS28Haynes King at Ole Miss (09/16/2023)YARDS PASSING348Haynes King vs Bowling Green (09/30/2023)TD PASSES4Haynes King vs Bowling Green (09/30/2023)LONG PASS58Haynes King vs South Carolina (10/28/2023)LONG PASS58Haynes King vs South Carolina (10/28/2023)RECEPTIONS8Eric Singleton, Jr. vs North Carolina (10/28/2023)YARDS RECEIVING131Dominick Blaylock vs Bowling Green (09/30/2023)TD RECEPTIONS2Malik Rutherford vs North Carolina (10/28/2023)TD RECEPTIONS2Malik Rutherford vs North Carolina (10/28/2023)DOMICK RECEPTIONS2Malik Rutherford vs North Carolina (10/28/2023)DUNTS6David Shanahan at Miami (FL) (10/07/2023)PUNTS6David Shanahan at North Carolina (10/28/2023)DUNTING AVG48.5David Shanahan vs North Carolina (10/28/2023)LONG PUNT61David Shanahan vs North Carolina (10/28/2023)DUNTS INSIDE 203David Shanahan vs North Carolina (10/28/2023)LONG PUNT RETURN23Dominick Blaylock at Virginia (11/04/2023)LONG FURT RETURN43Christian Leary vs Bowling Green (09/30/2023)LONG FURT RETURN43Christian Leary vs Bowling Green (09/30/2023)SACKS4Kyle Kennard at Wake Forest (09/23/2023)		2	Trey Cooley vs Louisville (09/01/2023)
PASS COMPLETIONS28Haynes King at Ole Miss (09/16/2023)YARDS PASSING348Haynes King vs Bowling Green (09/30/2023)TD PASSES4Haynes King vs North Carolina (10/28/2023)4Haynes King vs Bowling Green (09/30/2023)4Haynes King vs Bowling Green (09/30/2023)4Haynes King vs Bowling Green (09/30/2023)4Haynes King vs South Carolina 5t. (09/09/2023)4Haynes King vs South Carolina 10/28/2023)2Sector Singleton, Jr. vs North Carolina (10/28/2023)7PARS RECEIVING131Dominick Blaylock vs Bowling Green (09/30/2023)7TR RECEPTIONS2Malik Rutherford vs North Carolina (10/28/2023)7PUNTS9Bert Seither vs North Carolina (10/28/2023)2Brett Seither vs North Carolina (10/28/2023)2Boxid Shanahan vs North Carolina (10/28/2023)2David Shanahan vs North Carolina (10/28/2023)2Dominick Blaylock at Virginia (11/04/2023)2Dominick Blaylock at Virginia (11/0	LONG RUSH	71	Haynes King vs Boston College (10/21/2023)
YARDS PASSING348Haynes King vs Bowling Green (09/30/2023)TD PASSES4Haynes King vs North Carolina (10/28/2023)4Haynes King vs Bowling Green (09/30/2023)4Haynes King vs South Carolina St. (09/09/2023)4Haynes King vs South Carolina St. (09/09/2023)4Haynes King vs South Carolina St. (09/09/2023)4Haynes King at Virginia (11/04/2023)RECEPTIONS858Haynes King at Virginia (11/04/2023)YARDS RECEIVING131Dominick Blaylock vs Bowling Green (09/30/2023)TD RECEPTIONS22Malik Rutherford vs North Carolina (10/28/2023)LONG RECEPTION5858Eric Singleton, Jr. at Virginia (11/04/2023)PUNTS6David Shanahan at Miami (FL) (10/07/2023)PUNTS61David Shanahan vs North Carolina (10/28/2023)LONG PUNT61David Shanahan vs North Carolina (10/28/2023)LONG PUNT3David Shanahan vs North Carolina (10/28/2023)LONG PUNT RETURN23Dominick Blaylock at Virginia (11/04/2023)LONG KICKOFF RETURN43Christian Leary vs Bowling Green (09/30/2023)TACKLES10Kyle Efford at Virginia (11/04/2023)10Myles Sims at Wake Forest (09/23/2023)SACKS4Kyle Kennard at Wake Forest (09/23/2023)	PASS ATTEMPTS	41	Haynes King at Ole Miss (09/16/2023)
TD PASSES4Haynes King vs North Carolina (10/28/2023) 4 Haynes King vs Bowling Green (09/30/2023) 4 Haynes King vs South Carolina St. (09/09/2023)LONG PASS58Haynes King vs South Carolina St. (09/09/2023)RECEPTIONS58Haynes King at Virginia (11/04/2023)YARDS RECEIVING131Dominick Blaylock vs Bowling Green (09/30/2023)TD RECEPTIONS2Malik Rutherford vs North Carolina (10/28/2023)TD RECEPTIONS2Malik Rutherford vs North Carolina (10/28/2023)DOMINE RECEPTIONS2Malik Rutherford vs North Carolina (10/28/2023)DUNTS58Eric Singleton, Jr. at Virginia (11/04/2023)PUNTS6David Shanahan at Miami (FL) (10/07/2023)PUNTING AVG48.5David Shanahan vs North Carolina (10/28/2023)LONG PUNT61David Shanahan vs North Carolina (10/28/2023)PUNTS INSIDE 203David Shanahan vs North Carolina (11/04/2023)LONG PUNT RETURN23Dominick Blaylock at Virginia (11/04/2023)LONG KICKOFF RETURN43Christian Leary vs Bowling Green (09/30/2023)TACKLES10Kyle Efford at Virginia (11/04/2023)SACKS4Kyle Kennard at Wake Forest (09/23/2023)	PASS COMPLETIONS	28	Haynes King at Ole Miss (09/16/2023)
4Haynes King vs Bowling Green (09/30/2023)4Haynes King vs South Carolina St. (09/09/2023)LONG PASS58RECEPTIONS58YARDS RECEIVING131Dominick Blaylock vs Bowling Green (09/30/2023)TD RECEPTIONS2Malik Rutherford vs North Carolina (10/28/2023)TD RECEPTIONS2Bert Seither vs North Carolina (10/28/2023)LONG RECEPTION58Eric Singleton, Jr. at Virginia (11/04/2023)PUNTS6David Shanahan at Miami (FL) (10/07/2023)PUNTS INSIDE 203David Shanahan at Virginia (11/04/2023)LONG PUNT RETURN23LONG KICKOFF RETURN43Christian Leary vs Bowling Green (09/30/2023)TACKLES10KICKS44KICKS44KICKS44KICKS44KICKS44KICKS44KICKOFF RETURN44444546544748494949404041414243444444454647484949494949404040414142434444444546 <th>YARDS PASSING</th> <th>348</th> <th>Haynes King vs Bowling Green (09/30/2023)</th>	YARDS PASSING	348	Haynes King vs Bowling Green (09/30/2023)
4Haynes King vs South Carolina St. (09/09/2023)LONG PASS58Haynes King at Virginia (11/04/2023)RECEPTIONS8Eric Singleton, Jr. vs North Carolina (10/28/2023)YARDS RECEIVING131Dominick Blaylock vs Bowling Green (09/30/2023)TD RECEPTIONS2Malik Rutherford vs North Carolina (10/28/2023)LONG RECEPTION58Eric Singleton, Jr. at Virginia (11/04/2023)PUNTS6David Shanahan at Miami (FL) (10/07/2023)PUNTING AVG48.5David Shanahan vs North Carolina (10/28/2023)LONG PUNT61David Shanahan vs North Carolina (10/28/2023)PUNTS INSIDE 203David Shanahan at Virginia (11/04/2023)LONG PUNT RETURN23Dominick Blaylock at Virginia (11/04/2023)LONG KICKOFF RETURN43Christian Leary vs Bowling Green (09/30/2023)TACKLES10Kyle Efford at Virginia (11/04/2023)SACKS4Kyle Kennard at Wake Forest (09/23/2023)	TD PASSES	4	Haynes King vs North Carolina (10/28/2023)
LONG PASS58Haynes King at Virginia (11/04/2023)RECEPTIONS8Eric Singleton, Jr. vs North Carolina (10/28/2023)YARDS RECEIVING131Dominick Blaylock vs Bowling Green (09/30/2023)TD RECEPTIONS2Malik Rutherford vs North Carolina (10/28/2023)LONG RECEPTION58Eric Singleton, Jr. at Virginia (11/04/2023)PUNTS6David Shanahan at Miami (FL) (10/07/2023)PUNTING AVG48.5David Shanahan vs North Carolina (10/28/2023)LONG PUNT61David Shanahan vs North Carolina (10/28/2023)PUNTS INSIDE 203David Shanahan vs North Carolina (10/28/2023)LONG PUNT RETURN23Dominick Blaylock at Virginia (11/04/2023)LONG KICKOFF RETURN43Christian Leary vs Bowling Green (09/30/2023)TACKLES10Kyle Efford at Virginia (11/04/2023)SACKS4Kyle Kennard at Wake Forest (09/23/2023)		4	Haynes King vs Bowling Green (09/30/2023)
RECEPTIONS8Eric Singleton, Jr. vs North Carolina (10/28/2023)YARDS RECEIVING131Dominick Blaylock vs Bowling Green (09/30/2023)TD RECEPTIONS2Malik Rutherford vs North Carolina (10/28/2023)LONG RECEPTION58Eric Singleton, Jr. at Virginia (11/04/2023)PUNTS6David Shanahan at Miami (FL) (10/07/2023)PUNTING AVG48.5David Shanahan vs North Carolina (10/28/2023)LONG PUNT61David Shanahan vs North Carolina (10/28/2023)PUNTS INSIDE 203David Shanahan at Virginia (11/04/2023)LONG PUNT RETURN23Dominick Blaylock at Virginia (11/04/2023)LONG KICKOFF RETURN43Christian Leary vs Bowling Green (09/30/2023)TACKLES10Kyle Efford at Virginia (11/04/2023)SACKS4Kyle Kennard at Wake Forest (09/23/2023)		4	Haynes King vs South Carolina St. (09/09/2023)
YARDS RECEIVING131Dominick Blaylock vs Bowling Green (09/30/2023)TD RECEPTIONS2Malik Rutherford vs North Carolina (10/28/2023)LONG RECEPTION58Eric Singleton, Jr. at Virginia (11/04/2023)PUNTS6David Shanahan at Miami (FL) (10/07/2023)PUNTING AVG48.5David Shanahan vs North Carolina (10/28/2023)LONG PUNT61David Shanahan vs North Carolina (10/28/2023)PUNTS INSIDE 203David Shanahan at Virginia (11/04/2023)LONG PUNT RETURN23Dominick Blaylock at Virginia (11/04/2023)LONG KICKOFF RETURN43Christian Leary vs Bowling Green (09/30/2023)TACKLES10Kyle Efford at Virginia (11/04/2023)SACKS4Kyle Kennard at Wake Forest (09/23/2023)	LONG PASS	58	
TD RECEPTIONS2Malik Rutherford vs North Carolina (10/28/2023) Brett Seither vs North Carolina (10/28/2023)LONG RECEPTION58Eric Singleton, Jr. at Virginia (11/04/2023)PUNTS6David Shanahan at Miami (FL) (10/07/2023)PUNTING AVG48.5David Shanahan vs North Carolina (10/28/2023)LONG PUNT61David Shanahan vs North Carolina (10/28/2023)PUNTS INSIDE 203David Shanahan vs North Carolina (10/28/2023)LONG PUNT RETURN23Dominick Blaylock at Virginia (11/04/2023)LONG KICKOFF RETURN43Christian Leary vs Bowling Green (09/30/2023)TACKLES10Kyle Efford at Virginia (11/04/2023)SACKS4Kyle Kennard at Wake Forest (09/23/2023)	RECEPTIONS	8	Eric Singleton, Jr. vs North Carolina (10/28/2023)
LONG RECEPTION2Brett Seither vs North Carolina (10/28/2023)PUNTS58Eric Singleton, Jr. at Virginia (11/04/2023)PUNTING AVG66David Shanahan at Miami (FL) (10/07/2023)LONG PUNT61David Shanahan vs North Carolina (10/28/2023)PUNTS INSIDE 2061David Shanahan at Virginia (11/04/2023)LONG PUNT RETURN23David Shanahan vs Louisville (09/01/2023)LONG KICKOFF RETURN43Christian Leary vs Bowling Green (09/30/2023)TACKLES10Kyle Efford at Virginia (11/04/2023)SACKS44Kyle Kennard at Wake Forest (09/23/2023)	YARDS RECEIVING	131	Dominick Blaylock vs Bowling Green (09/30/2023)
LONG RECEPTION58Eric Singleton, Jr. at Virginia (11/04/2023)PUNTS6David Shanahan at Miami (FL) (10/07/2023)PUNTING AVG48.5David Shanahan vs North Carolina (10/28/2023)LONG PUNT61David Shanahan vs North Carolina (10/28/2023)PUNTS INSIDE 203David Shanahan at Virginia (11/04/2023)LONG PUNT RETURN23Dominick Blaylock at Virginia (11/04/2023)LONG KICKOFF RETURN43Christian Leary vs Bowling Green (09/30/2023)TACKLES10Kyle Efford at Virginia (11/04/2023)SACKS4Kyle Kennard at Wake Forest (09/23/2023)	TD RECEPTIONS	2	Malik Rutherford vs North Carolina (10/28/2023)
PUNTS6David Shanahan at Miami (FL) (10/07/2023)PUNTING AVG48.5David Shanahan vs North Carolina (10/28/2023)LONG PUNT61David Shanahan vs North Carolina (10/28/2023)PUNTS INSIDE 203David Shanahan at Virginia (11/04/2023)LONG PUNT RETURN23Dominick Blaylock at Virginia (11/04/2023)LONG KICKOFF RETURN43Christian Leary vs Bowling Green (09/30/2023)TACKLES10Kyle Efford at Virginia (11/04/2023)SACKS4Kyle Kennard at Wake Forest (09/23/2023)		2	Brett Seither vs North Carolina (10/28/2023)
PUNTING AVG48.5David Shanahan vs North Carolina (10/28/2023)LONG PUNT61David Shanahan vs North Carolina (10/28/2023)PUNTS INSIDE 203David Shanahan at Virginia (11/04/2023)BUNTS INSIDE 203David Shanahan vs Louisville (09/01/2023)LONG PUNT RETURN23Dominick Blaylock at Virginia (11/04/2023)LONG KICKOFF RETURN43Christian Leary vs Bowling Green (09/30/2023)TACKLES10Kyle Efford at Virginia (11/04/2023)SACKS44Kyle Kennard at Wake Forest (09/23/2023)	LONG RECEPTION	58	Eric Singleton, Jr. at Virginia (11/04/2023)
LONG PUNT61David Shanahan vs North Carolina (10/28/2023)PUNTS INSIDE 203David Shanahan at Virginia (11/04/2023)3David Shanahan vs Louisville (09/01/2023)LONG PUNT RETURN23Dominick Blaylock at Virginia (11/04/2023)LONG KICKOFF RETURN43Christian Leary vs Bowling Green (09/30/2023)TACKLES10Kyle Efford at Virginia (11/04/2023)SACKS4Kyle Kennard at Wake Forest (09/23/2023)	PUNTS	6	David Shanahan at Miami (FL) (10/07/2023)
PUNTS INSIDE 203David Shanahan at Virginia (11/04/2023) David Shanahan vs Louisville (09/01/2023)LONG PUNT RETURN23Dominick Blaylock at Virginia (11/04/2023)LONG KICKOFF RETURN43Christian Leary vs Bowling Green (09/30/2023)TACKLES10Kyle Efford at Virginia (11/04/2023)SACKS4Kyle Kennard at Wake Forest (09/23/2023)	PUNTING AVG	48.5	David Shanahan vs North Carolina (10/28/2023)
And SectionAnd SectionLONG PUNT RETURN23Dominick Blaylock at Virginia (11/04/2023)LONG KICKOFF RETURN43Christian Leary vs Bowling Green (09/30/2023)TACKLES10Kyle Efford at Virginia (11/04/2023)SACKS44Kyle Kennard at Wake Forest (09/23/2023)	LONG PUNT	61	David Shanahan vs North Carolina (10/28/2023)
LONG PUNT RETURN23Dominick Blaylock at Virginia (11/04/2023)LONG KICKOFF RETURN43Christian Leary vs Bowling Green (09/30/2023)TACKLES10Kyle Efford at Virginia (11/04/2023)0Myles Sims at Wake Forest (09/23/2023)SACKS4Kyle Kennard at Wake Forest (09/23/2023)	PUNTS INSIDE 20	3	David Shanahan at Virginia (11/04/2023)
LONG KICKOFF RETURN43Christian Leary vs Bowling Green (09/30/2023)TACKLES10Kyle Efford at Virginia (11/04/2023)10Myles Sims at Wake Forest (09/23/2023)SACKS4Kyle Kennard at Wake Forest (09/23/2023)		3	David Shanahan vs Louisville (09/01/2023)
TACKLES10Kyle Efford at Virginia (11/04/2023) Myles Sims at Wake Forest (09/23/2023)SACKS4Kyle Kennard at Wake Forest (09/23/2023)	LONG PUNT RETURN	23	Dominick Blaylock at Virginia (11/04/2023)
10 Myles Sims at Wake Forest (09/23/2023) SACKS 4 Kyle Kennard at Wake Forest (09/23/2023)	LONG KICKOFF RETURN	43	Christian Leary vs Bowling Green (09/30/2023)
SACKS 4 Kyle Kennard at Wake Forest (09/23/2023)	TACKLES	10	
		10	Myles Sims at Wake Forest (09/23/2023)
TACKLES FOR LOSS 4 Kyle Kennard at Wake Forest (09/23/2023)		4	Kyle Kennard at Wake Forest (09/23/2023)
	TACKLES FOR LOSS	4	Kyle Kennard at Wake Forest (09/23/2023)





Georgia Tech - Game Highs

RUSHES	48	North Carolina (10/28/2023)
YARDS RUSHING	348	North Carolina (10/28/2023)
YARDS PER RUSH	8.1	South Carolina St. (09/09/2023)
TD RUSHES	5	at Virginia (11/04/2023)
PASS ATTEMPTS	42	at Ole Miss (09/16/2023)
PASS COMPLETIONS	28	at Ole Miss (09/16/2023)
YARDS PASSING	348	Bowling Green (09/30/2023)
YARDS PER PASS	9.8	Louisville (09/01/2023)
TD PASSES	4	North Carolina (10/28/2023)
	4	Bowling Green (09/30/2023)
	4	South Carolina St. (09/09/2023)
TOTAL PLAYS	89	at Ole Miss (09/16/2023)
TOTAL OFFENSE	635	North Carolina (10/28/2023)
YARDS PER PLAY	8.6	South Carolina St. (09/09/2023)
POINTS	48	South Carolina St. (09/09/2023)
SACKS BY	8	at Wake Forest (09/23/2023)
FIRST DOWNS	29	at Virginia (11/04/2023)
	29	North Carolina (10/28/2023)
PENALTIES	14	at Wake Forest (09/23/2023)
PENALTY YARDS	142	at Wake Forest (09/23/2023)
TURNOVERS	3	Boston College (10/21/2023)
	3	Bowling Green (09/30/2023)
PUNTS	6	at Miami (FL) (10/07/2023)
PUNTING AVG	48.5	North Carolina (10/28/2023)
LONG PUNT	61	North Carolina (10/28/2023)
PUNTS INSIDE 20	3	at Virginia (11/04/2023)
	3	Louisville (09/01/2023)
LONG PUNT RETURN	23	at Virginia (11/04/2023)

