

## SCORE BY QUARTERS

| Team    | 1st | 2nd | 3rd | 4th | Total |
|---------|-----|-----|-----|-----|-------|
| Clemson | 0   | 7   | 0   | 0   | 7     |
| Duke    | 3   | 3   | 7   | 15  | 28    |

#### SCORING SUMMARY

| Qtr | Time  | Scoring Play   | V-H  |
|-----|-------|--|------|
| 1st | 09:19 | Duke - #29 T.Pelino 22 yd FG, 10-57, 03:26   | 0-3  |
| 2nd | 14:19 | Duke - #29 T.Pelino 42 yd FG, 7-40, 03:34  | 0-6  |
| 2nd | 10:09 | Clem - #1 W.Shipley 2 yd pass from #2 C.Klubnik (#38 R.Gunn III kick), 5-18, 02:12 | 7-6  |
| 3rd | 12:40 | Duke - #13 R.Leonard 44 yd rush (#29 T.Pelino kick), 5-75, 02:20                   | 7-13 |
| 4th | 10:33 | Duke - #9 J.Moore 9 yd rush (#5 J.Calhoun pass from #13 R.Leonard), 6-33, 03:53    | 7-21 |
| 4th | 03:15 | Duke - #7 J.Waters 36 yd rush (#29 T.Pelino kick), 4-49, 01:46                     | 7-28 |

## TIME DETAILS

Kickoff time: 08:05 PM End of Game: 11:31 PM Total elapsed: 03:26

## OFFICIALS

Referee: Marcus Woods Umpire: Danny Worrell Linesman: Troy Gray Line judge: Jim Casey Back judge: Jacques Hooper Field judge: Conor Clougherty Side judge: Rick Santilli Center judge: Josh Fath Replay Official: Keith Roden

#### WEATHER

Weather: Clear 83 F Wind: South East 5 mph





# FULL GAME

## CLEMSON

| RUSHING           |      |      | No.  | Ga  | ain | Loss       | Ne | et       | TD  | Lg       | Avg  |
|-------------------|------|------|------|-----|-----|------------|----|----------|-----|----------|------|
| Will Shipley      |      |      | 17   | 1   | 14  | 0          | 11 | 4        | 0   | 18       | 6.7  |
| Phil Mafah        |      |      | 11   | 7   | '6  | 11         | 65 | 5        | 0   | 49       | 5.9  |
| Cade Klubnik      |      |      | 12   | 5   | 52  | 18         | 34 | 4        | 0   | 10       | 2.8  |
|                   | Tota | ls:  | 40   | 24  | 42  | 29         | 21 | 3        | 0   | 49       | 5.3  |
| PASSING           |      |      | C    | -A- |     | Yds        | т  | <b>`</b> | Lor |          | Sack |
| Cade Klubnik      |      |      | 27-  |     | -   | 209        | 1  | -        | 21  | <u> </u> | 2    |
|                   | Tat  | als: | 27-  | -   |     | 209<br>209 | 1  |          | 21  |          | 2    |
|                   | 101  | ais: | 27-  | 43  | - 1 | 209        | '  | I        | 21  |          | 2    |
| RECEIVING         |      |      | TAF  | 2   | No. | Yard       | s  | YA       | с 1 | ٢D       | Long |
| Antonio Williams  |      |      | 11   |     | 7   | 56         |    | 20       | 1   | 0        | 18   |
| Will Shipley      |      |      | 9    |     | 6   | 29         |    | 40       |     | 1        | 11   |
| Beaux Collins     |      |      | 7    |     | 5   | 50         |    | 19       | 1   | 0        | 13   |
| Cole Turner       |      |      | 6    |     | 2   | 21         |    | 11       |     | 0        | 11   |
| Tyler Brown       |      |      | 3    |     | 2   | 21         |    | 8        |     | 0        | 21   |
| Phil Mafah        |      |      | 2    |     | 2   | 14         |    | 21       |     | 0        | 13   |
| Jake Briningstool |      |      | 2    |     | 1   | 10         |    | 0        |     | 0        | 10   |
| Adam Randall      |      |      | 2    |     | 1   | 8          |    | 10       |     | 0        | 8    |
| Brannon Spector   |      |      | 1    |     | 1   | 0          |    | 0        |     | 0        | 0    |
|                   | Tot  | als: | 43   |     | 27  | 209        |    | 129      | 9   | 1        | 21   |
| PUNTING           |      |      | No.  | `   | Yds | Avg        | L  | .on      | g I | In20     | ТВ   |
| Aidan Swanson     |      |      | 4    |     | 178 | 44.5       |    | 52       |     | 2        | 0    |
|                   | Tot  | als: | 4    |     | 178 | 44.5       |    | 52       |     | 2        | 0    |
| RETURNS P         |      | Pur  | nt   |     |     | Kicko      | ff |          | Ir  | nterc    | ept  |
|                   | No   | Yd   | s Lį | 3   | No  | Yds        | L  | g        | No  | Yd       | s Lg |
| Antonio Williams  | 2    | 3    | 2    |     | 0   | 0          | 0  |          | 0   | 0        | 0    |
| Will Shipley      | 0    | 0    | 0    |     | 1   | 22         | 22 | _        | 0   | 0        | 0    |
| Totals:           | 2    | 3    | 2    |     | 1   | 22         | 22 | 2        | 0   | 0        | 0    |

| Qtr  | Time  | D  | ist  | Res  | sult  |
|------|---|--|--|--|---|
| 1st  | 05:11   | 4  | 1  | BLOO   | CKED  |
| 3rd  | 09:01   | 2  | 23   | BLOO   | CKED  |
| No.  | Yard  | s .  | Avg  | ΤВ   | OB  |
| 2    | 129   |  | 64.5   | 1  | 0   |
| Rush | Rcv   | KR   | PR   | IR   | Total   |
| 114  | 29  | 22   | 0  | 0  | 165   |
| 65   | 14  | 0  | 0  | 0  | 79  |
| 0    | 56  | 0  | 3  | 0  | 59  |
| 0    | 50  | •  | 0  |  | 50  |
|      | 1st           3rd           No.           2           Rush           114           65           0 | 1st         05:11           3rd         09:01           No.         Yards           2         129           Rush         Rcv           114         29           65         14           0         56 | 1st     05:11     4       3rd     09:01     2       No.     Yards     7       2     129     7       Rush     Rcv     KR       114     29     2       65     14     0 | 1st         05:11         41           3rd         09:01         23           No.         Yards         Avg           2         129         64.5           Rush         Rcv         KR         PR           114         29         22         0           65         14         0         0           0         56         0         3 | 1st $05:11$ $41$ BLOC         3rd $09:01$ $23$ BLOC         No.       Yards $A_{Ver}$ The         2 $129$ $64.5$ 1         Rush       Rcv       KR       PR       IR         114 $29$ $22$ $0$ $0$ $65$ $14$ $0$ $0$ $0$ $0$ $56$ $0$ $3$ $0$ |

FUMBLES

Clemson - Cade Klubnik 2-1,Phil Mafah 1-1 Duke - Jalon Calhoun 1-1,Jaquez Moore 1-1

Duke - Jaion Camoun 1-1, Jaquez Moore 1-

## DUKE

| RUSHING            |         | No.  | Gain          | Los  | s    | Net  | TD | Lg | Avg  |
|--------------------|---------|------|---------------|------|------|------|----|----|------|
| Riley Leonard      |         | 8    | 98            | 0    |      | 98   | 1  | 44 | 12.2 |
| Jordan Waters      |         | 11   | 65            | 2    |      | 63   | 1  | 36 | 5.7  |
| Jaquez Moore       |         | 8    | 49            | 6    |      | 43   | 1  | 21 | 5.4  |
| TEAM               |         | 3    | 0             | 5    |      | -5   | 0  | 0  | -1.7 |
|                    | Totals: | 30   | 212           | 13   | ;    | 199  | 3  | 44 | 6.6  |
| PASSING            |         | C    | -A-I          | Yd   | s    | TD   | Lo | ng | Sack |
| Riley Leonard      |         | 17   | '-33-0        | 17   | 5    | 0    | 2  | 8  | 0    |
| TEAM               |         | C    | -1-0          | 0    |      | 0    | (  | )  | 0    |
|                    | Totals  | : 17 | <b>'-34-0</b> | 17   | 5    | 0    | 2  | 8  | 0    |
| RECEIVING          |         | TA   | R No          | . Ya | ards | s Y/ | AC | TD | Long |
| Jalon Calhoun      |         | 1.   | 1 5           |      | 32   | 1    | 6  | 0  | 10   |
| Jordan Waters      |         | 4    | 3             |      | 46   | 4    | 6  | 0  | 25   |
| Sahmir Hagans      |         | 5    | 3             |      | 25   | 1    | 1  | 0  | 19   |
| Jordan Moore       |         | 5    | 3             |      | 20   | 1    | 4  | 0  | 19   |
| Jaquez Moore       |         | 3    | 1             |      | 28   | 2    | 8  | 0  | 28   |
| Nicky Dalmolin     |         | 3    | 1             |      | 16   | 1    | 5  | 0  | 16   |
| Jontavis Robertson |         | 1    | 1             |      | 8    |      | 4  | 0  | 8    |
|                    | Totals  | : 32 | 2 17          | 1 1  | 75   | 1:   | 34 | 0  | 28   |

| PUNTING       |     |      | No.  | Yds | Avg            | Lo    | ng | In20   | тв    |
|---------------|-----|------|------|-----|----------------|-------|----|--------|-------|
| Porter Wilson |     |      | 5    | 268 | 53.6           | 7     | 0  | 1      | 1     |
|               | Tot | als: | 5    | 268 | 53.6           | 7     | 0  | 1      | 1     |
| RETURNS       |     | Pun  | t    | 1   | <b>Kicko</b> f | f     |    | Interc | ept   |
|               | No  | Yds  | s Lg | No  | Yds            | Lg    | No | ) Yd   | s Lg  |
| Jalon Calhoun | 2   | 27   | 27   | 0   | 0              | 0     | 0  | 0      | 0     |
| Terry Moore   | 0   | 0    | 0    | 1   | 22             | 22    | 0  | 0      | 0     |
| Dorian Mausi  | 0   | 0    | 0    | 0   | 0              | 0     | 1  | 0      | 0     |
| Totals:       | 2   | 27   | 27   | 1   | 22             | 22    | 1  | 0      | 0     |
| FIELD GOALS   |     |      | Qtr  | Т   | ime            | Di    | st | Re     | sult  |
| Todd Pelino   |     |      | 1st  | 0   | 9:19           | 2     | 2  | G      | DOD   |
| Todd Pelino   |     |      | 2nd  | 1   | 4:19           | :19 4 |    | G      | DOD   |
| KICKOFFS      |     |      | No.  | Ya  | rds            | Avg   | J  | тв     | OB    |
| Charlie Ham   |     |      | 6    | 3   | 35             | 64.2  | 2  | 5      | 0     |
| ALL-PURPOSE   |     |      | Rush | Rc  | v KF           | R P   | R  | IR     | Total |
| Jordan Waters |     |      | 63   | 46  | i 0            | (     | )  | 0      | 109   |
| Riley Leonard |     |      | 98   | 0   | 0              | 0     | )  | 0      | 98    |
| Jaquez Moore  |     |      | 43   | 28  | 0              | (     | )  | 0      | 71    |
| Jalon Calhoun |     |      | 0    | 32  | 2 0            | 2     | 7  | 0      | 59    |





| FULL GAME                      | Clem    | Duke    |
|--------------------------------|---------|---------|
| FIRST DOWNS                    | 29      | 17      |
| Rushing                        | 15      | 8       |
| Passing                        | 14      | 9       |
| Penalty                        | 0       | 0       |
| NET YARDS RUSHING              | 213     | 199     |
| Rushing Attempts               | 40      | 30      |
| Average Per Rush               | 5.3     | 6.6     |
| Rushing Touchdowns             | 0       | 3       |
| Yards Gained Rushing           | 242     | 212     |
| Yards Lost Rushing             | 29      | 13      |
| NET YARDS PASSING              | 209     | 175     |
| Completions-Attempts-Int       | 27-43-1 | 17-34-0 |
| Average Per Attempt            | 4.9     | 5.1     |
| Average Per Completion         | 7.7     | 10.3    |
| Passing Touchdowns             | 1       | 0       |
| TOTAL OFFENSE YARDS            | 422     | 374     |
| Total offense plays            | 83      | 64      |
| Average Gain Per Play          | 5.1     | 5.8     |
| Fumbles: Number-Lost           | 3-2     | 2-2     |
| Penalties: Number-Yards        | 1-5     | 7-45    |
| PUNTS-YARDS                    | 4-178   | 5-268   |
| Average Yards Per Punt         | 44.5    | 53.6    |
| Net Yards Per Punt             | 37.8    | 49      |
| Inside 20                      | 2       | 1       |
| 50+ Yards                      | 1       | 3       |
| Touchbacks                     | 0       | 1       |
| Fair catch                     | 2       | 1       |
| KICKOFF-YARDS                  | 2-129   | 6-385   |
| Average Yards Per Kickoff      | 64.5    | 64.2    |
| Net Yards Per Kickoff          | 41      | 39.7    |
| Touchbacks                     | 1       | 5       |
| Fair Catch Yards               | 0       | 0       |
| Punt returns: Number-Yards-TD  | 2-3-0   | 2-27-0  |
| Average Per Return             | 1.5     | 13.5    |
| Kickoff returns: Number-Yds-TD | 1-22-0  | 1-22-0  |
| Average Per Return             | 22.0    | 22.0    |
| nterceptions: Number-Yds-TD    | 0-0-0   | 1-0-0   |
| Fumble Returns: Number-Yds-TD  | 0-0-0   | 1-55-0  |
| Aiscellaneous Yards            | 0       | 0       |
| Possession Time                | 33:33   | 26:27   |
| 1st Quarter                    | 07:45   | 07:15   |
| 2nd Quarter                    | 09:46   | 05:14   |
| 3rd Quarter                    | 11:00   | 04:00   |
| 4th Quarter                    | 05:02   | 09:58   |
| Third-Down Conversions         | 7-15    | 5-15    |
| Fourth-Down Conversions        | 0-2     | 1-1     |
| Red-Zone Scores-Chances        | 1-4     | 2-2     |
| Touchdowns                     | 1-4     | 1-2     |
| Field goals                    | 0-4     | 1-2     |
|                                | 0-0     | 2-13    |
| Sacks By: Number-Yards         |         |         |
| PAT Kicks                      | 1-1     | 2-2     |
| 2Pts Conversions               | 0-0     | 1-1     |
| Field Goals                    | 0-2     | 2-2     |
| Points off Turnover            | 7       | 15      |
|                                |         |         |





# FULL GAME

| #  | Name                 |        | Solo | Ast | Total | Sacks-Yds | TFL-Yds | FF | FR-Yds | Int-Yds | BrUp | Blks | QBH |
|----|----------------------|--------|------|-----|-------|-----------|---------|----|--------|---------|------|------|-----|
| 54 | Jeremiah Trotter Jr. |        | 5    | 4   | 9     | 0.0-0     | 1.5-6   | 1  | 0-0    | 0-0     | 0    | 0    | 2   |
| 1  | Andrew Mukuba        |        | 3    | 4   | 7     | 0.0-0     | 0.5-1   | 0  | 1-0    | 0-0     | 1    | 0    | 0   |
| 0  | Barrett Carter       |        | 5    | 1   | 6     | 0.0-0     | 1.0-2   | 0  | 0-0    | 0-0     | 0    | 0    | 1   |
| 7  | Justin Mascoll       |        | 3    | 3   | 6     | 0.0-0     | 0.0-0   | 0  | 0-0    | 0-0     | 0    | 0    | 0   |
| 25 | Jalyn Phillips       |        | 4    | 0   | 4     | 0.0-0     | 0.0-0   | 0  | 0-0    | 0-0     | 1    | 0    | 0   |
| 13 | Tyler Davis          |        | 1    | 3   | 4     | 0.0-0     | 0.0-0   | 0  | 0-0    | 0-0     | 0    | 0    | 0   |
| 9  | R.J. Mickens         |        | 3    | 0   | 3     | 0.0-0     | 0.0-0   | 0  | 0-0    | 0-0     | 1    | 0    | 1   |
| 6  | Sheridan Jones       |        | 3    | 0   | 3     | 0.0-0     | 1.0-3   | 0  | 0-0    | 0-0     | 0    | 0    | 0   |
| 5  | Sherrod Covil Jr.    |        | 2    | 0   | 2     | 0.0-0     | 0.0-0   | 0  | 0-0    | 0-0     | 0    | 0    | 0   |
| 17 | Wade Woodaz          |        | 1    | 1   | 2     | 0.0-0     | 0.0-0   | 0  | 1-0    | 0-0     | 0    | 0    | 0   |
| 33 | Ruke Orhorhoro       |        | 0    | 2   | 2     | 0.0-0     | 0.0-0   | 0  | 0-0    | 0-0     | 0    | 0    | 0   |
| 12 | T.J. Parker          |        | 1    | 0   | 1     | 0.0-0     | 0.0-0   | 0  | 0-0    | 0-0     | 0    | 0    | 2   |
| 2  | Cade Klubnik         |        | 1    | 0   | 1     | 0.0-0     | 0.0-0   | 0  | 0-0    | 0-0     | 0    | 0    | 0   |
| 3  | Xavier Thomas        |        | 0    | 1   | 1     | 0.0-0     | 0.0-0   | 0  | 0-0    | 0-0     | 0    | 0    | 2   |
| 2  | Nate Wiggins         |        | 0    | 1   | 1     | 0.0-0     | 0.0-0   | 0  | 0-0    | 0-0     | 0    | 0    | 0   |
|    |                      | Totals | 32   | 20  | 52    | 0.0-0     | 4.0-12  | 1  | 2-0    | 0-0     | 3    | 0    | 8   |

# DUKE

| #  | Name                |        | Solo | Ast | Total | Sacks-Yds | TFL-Yds | FF | FR-Yds | Int-Yds | BrUp | Blks | QBH |
|----|---------------------|--------|------|-----|-------|-----------|---------|----|--------|---------|------|------|-----|
| 0  | Chandler Rivers     |        | 7    | 4   | 11    | 0.0-0     | 0.0-0   | 0  | 0-0    | 0-0     | 0    | 0    | 0   |
| 39 | Jeremiah Lewis      |        | 5    | 6   | 11    | 0.0-0     | 0.0-0   | 0  | 1-0    | 0-0     | 1    | 0    | 0   |
| 12 | Tre Freeman         |        | 3    | 8   | 11    | 0.0-0     | 0.0-0   | 0  | 0-0    | 0-0     | 1    | 0    | 0   |
| 2  | Jaylen Stinson      |        | 1    | 8   | 9     | 0.0-0     | 0.0-0   | 0  | 1-55   | 0-0     | 1    | 0    | 0   |
| 3  | Brandon Johnson     |        | 3    | 4   | 7     | 0.0-0     | 1.0-3   | 0  | 0-0    | 0-0     | 2    | 0    | 0   |
| 90 | DeWayne Carter      |        | 1    | 6   | 7     | 0.0-0     | 0.0-0   | 0  | 0-0    | 0-0     | 1    | 0    | 0   |
| 8  | Dorian Mausi        |        | 0    | 5   | 5     | 0.0-0     | 0.0-0   | 0  | 0-0    | 1-0     | 0    | 0    | 0   |
| 93 | Anthony Nelson, Jr. |        | 3    | 1   | 4     | 0.0-0     | 2.0-15  | 1  | 0-0    | 0-0     | 0    | 0    | 0   |
| 7  | Al Blades, Jr.      |        | 2    | 2   | 4     | 0.0-0     | 0.0-0   | 0  | 0-0    | 0-0     | 1    | 0    | 1   |
| 94 | R.J. Oben           |        | 2    | 1   | 3     | 1.0-9     | 1.0-9   | 0  | 0-0    | 0-0     | 0    | 0    | 0   |
| 16 | Aeneas Peebles      |        | 1    | 2   | 3     | 0.0-0     | 1.0-2   | 0  | 0-0    | 0-0     | 1    | 0    | 2   |
| 1  | Myles Jones         |        | 1    | 2   | 3     | 0.0-0     | 0.0-0   | 0  | 0-0    | 0-0     | 1    | 0    | 0   |
| 36 | Nick Morris Jr.     |        | 0    | 3   | 3     | 0.0-0     | 0.0-0   | 0  | 0-0    | 0-0     | 0    | 0    | 0   |
| 97 | Wesley Williams     |        | 1    | 1   | 2     | 0.0-0     | 0.0-0   | 0  | 0-0    | 0-0     | 0    | 2    | 1   |
| 5  | Ja'Mion Franklin    |        | 1    | 1   | 2     | 0.0-0     | 0.0-0   | 0  | 0-0    | 0-0     | 0    | 0    | 0   |
| 40 | Ryan Smith          |        | 1    | 1   | 2     | 0.0-0     | 0.0-0   | 0  | 0-0    | 0-0     | 0    | 0    | 1   |
| 96 | Aaron Hall          |        | 1    | 1   | 2     | 1.0-4     | 1.0-4   | 1  | 0-0    | 0-0     | 0    | 0    | 0   |
| 35 | Cam Dillon          |        | 0    | 2   | 2     | 0.0-0     | 0.0-0   | 0  | 0-0    | 0-0     | 0    | 0    | 0   |
| 19 | Vincent Anthony Jr. |        | 1    | 0   | 1     | 0.0-0     | 0.0-0   | 0  | 0-0    | 0-0     | 0    | 0    | 0   |
| 85 | Jeremiah Hasley     |        | 1    | 0   | 1     | 0.0-0     | 0.0-0   | 0  | 0-0    | 0-0     | 0    | 0    | 0   |
| 23 | Terry Moore         |        | 1    | 0   | 1     | 0.0-0     | 0.0-0   | 0  | 0-0    | 0-0     | 0    | 0    | 0   |
|    |                     | Totals | 36   | 58  | 94    | 2.0-13    | 6.0-33  | 2  | 2-55   | 1-0     | 9    | 2    | 5   |





## CI EMSON

| CLEMS | SON |                       | DUKE |    |                      |
|-------|-----|-----------------------|------|----|----------------------|
| Pos   | ##  | OFFENSE               | Pos  | ## | OFFENSE              |
| WR    | 0   | Williams, Antonio     | QB   | 13 | Leonard, Riley       |
| RB    | 1   | Shipley, Will         | WR   | 2  | Hagans, Sahmir       |
| QB    | 2   | Klubnik, Cade         | WR   | 5  | Calhoun, Jalon       |
| WR    | 22  | Turner, Cole          | OC   | 62 | Barton, Graham       |
| OL    | 56  | Putnam, Will          | OL   | 63 | Monk, Jacob          |
| OL    | 64  | Parks, Walker         | RB   | 7  | Waters, Jordan       |
| OL    | 71  | Leigh, Tristan        | OL   | 70 | Elliott, Scott       |
| OL    | 74  | Tate, Marcus          | OL   | 71 | McIntyre, Maurice    |
| OL    | 78  | Miller, Blake         | OG   | 73 | Hornibrook, Jake     |
| WR    | 80  | Collins, Beaux        | QB   | 8  | Moore, Jordan        |
| TE    | 9   | Briningstool, Jake    | TE   | 81 | Dalmolin, Nicky      |
| Pos   | ##  | DEFENSE               | Pos  | ## | DEFENSE              |
| LB    | 0   | Carter, Barrett       | DB   | 0  | Rivers, Chandler     |
| S     | 1   | Mukuba, Andrew        | LB   | 12 | Freeman, Tre         |
| CB    | 10  | Lukus, Jeadyn         | DE   | 19 | Anthony Jr., Vincent |
| DT    | 13  | Davis, Tyler          | S    | 2  | Stinson, Jaylen      |
| S     | 25  | Phillips, Jalyn       | S    | 3  | Johnson, Brandon     |
| DE    | 3   | Thomas, Xavier        | S    | 39 | Lewis, Jeremiah      |
| DT    | 33  | Orhorhoro, Ruke       | DT   | 5  | Franklin, Ja'Mion    |
| LB    | 54  | Trotter Jr., Jeremiah | CB   | 7  | Blades, Jr., Al      |
| CB    | 6   | Jones, Sheridan       | LB   | 8  | Mausi, Dorian        |
| DE    | 7   | Mascoll, Justin       | DL   | 90 | Carter, DeWayne      |
| S     | 9   | Mickens, R.J.         | DL   | 94 | Oben, R.J.           |

#### Clemson

11-Woods, Peter, 11-Ennis, Sage, 12-Parker, T.J., 13-Spector, Brannon, 14-Lewis, Shelton, 17-Woodaz, Wade, 2-Wiggins, Nate, 20-Thomas, Domonique, 20-Terrell, Avieon, 23-Pride Jr., Toriano, 32-Anderson, Jamal, 36-Barnes, Khalil, 38-Gunn III, Robert, 39-Swanson, Aidan, 44-Denhoff, Cade, 45-Florenzo, Philip, 5-Sapp, Josh, 5-Covil Jr., Sherrod, 50-Sadler, Collin, 55-Page, Payton, 58-Caspersen, Holden, 6-Brown, Tyler, 7-Mafah, Phil, 77-Mayes, Mitchell, 8-Randall, Adam, 83-Earle, Hampton, 88-Swinney, Clay

#### Duke

1-Robertson, Jontavis, 1-Jones, Myles, 10-Hopson II, James, 11-Wall, Mehki, 11-Fisher-Smith, Isaiah, 16-Peebles, Aeneas, 19-Bates, Travis, 21-Jones, Peyton, 23-Moore, Terry, 26-Pickett, Joshua, 29-Pelino, Todd, 35-Dillon, Cam, 36-Morris Jr., Nick, 4-Bergeron, Cameron, 40-Smith, Ryan, 44-Ham, Charlie, 45-Kelly, Sean, 57-Cooper, Curtis, 59-Reese, Michael, 72-Craycraft, Matt, 77-Pickett, Justin, 82-Finney, Cole, 85-Hasley, Jeremiah, 9-Moore, Jaquez, 93-Nelson, Jr., Anthony, 96-Hall, Aaron, 97-Williams, Wesley, 98-Wilson, Porter





# CLEMSON

|            |              |        | Drive Started |          |        | Drive Ende | ed           | Cons     | umed   |
|------------|--------------|--------|---------------|----------|--------|------------|--------------|----------|--------|
| Team       | Qtr          | Spot   | Time          | Obtained | Spot   | Time       | How lost     | PI - Yds | TOP    |
| Clem       | 1st          | Clem25 | 15:00         | Kickoff  | Clem36 | 12:45      | Punt         | 5 - 11   | 02:15  |
| Clem       |              | Clem27 | 09:13         | Kickoff  | Duke24 | 05:11      | Missed FG    | 11 - 49  | 04:02  |
| Clem       |              | Clem20 | 04:15         | Punt     | Clem27 | 02:53      | Punt         | 3 - 7    | 01:22  |
| Clem       | 2nd          | Clem25 | 14:19         | Kickoff  | Clem36 | 12:21      | Punt         | 5 - 11   | 01:58  |
| Clem       |              | Duke18 | 12:21         | Punt     | Duke00 | 10:09      | *TOUCHDOWN   | 5 - 18   | 02:12  |
| Clem       |              | Clem08 | 07:13         | Punt     | Clem43 | 01:47      | Punt         | 9 - 35   | 05:26  |
| Clem       |              | Clem32 | 00:10         | Fumble   | Duke32 | 00:00      | End of half  | 2 - 36   | 00:10  |
| Clem       | 3rd          | Clem25 | 12:40         | Kickoff  | Duke04 | 09:01      | Missed FG    | 8 - 71   | 03:39  |
| Clem       |              | Clem28 | 08:14         | Punt     | Duke10 | 05:17      | Fumble       | 7 - 62   | 02:57  |
| Clem       |              | Clem40 | 04:24         | Punt     | Duke12 | 14:26      | Fumble       | 11 - 48  | 04:58  |
| Clem       | 4th          | Clem25 | 10:33         | Kickoff  | Duke46 | 08:15      | Downs        | 8 - 29   | 02:18  |
| Clem       |              | Clem20 | 05:47         | Punt     | Clem34 | 05:01      | Interception | 4 - 14   | 00:46  |
| Clem       |              | Clem25 | 03:15         | Kickoff  | Duke39 | 01:51      | Downs        | 7 - 36   | 01:24  |
| Clemson    |              |        | Q1            | Q2       | Q3     | Q4         | H1           | H2       | Total  |
| Time of po | ssession     |        | 07:45         | 09:46    | 11:00  | 05:02      | 17:31        | 16:02    | 33:33  |
| 3rd down d | conversions  |        | 1-4           | 2-4      | 2-3    | 2-4        | 3-8          | 4-7      | 7-15   |
| Average fi | eld position |        | Clem24        | Clem37   | Clem31 | Clem23     | Clem31       | Clem27   | Clem29 |
| 4th down o | conversions  |        | 0-0           | 0-0      | 0-0    | 0-2        | 0-0          | 0-2      | 0-2    |

# DUKE

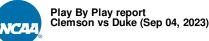
|           |               |        | Drive | Started |            |        | Drive En | ded         | Cons     | umed   |
|-----------|---------------|--------|-------|---------|------------|--------|----------|-------------|----------|--------|
| Team      | Qtr           | Spot   | Time  | 0       | btained    | Spot   | Time     | How lost    | PI - Yds | TOP    |
| Duke      | 1st           | Duke39 | 12:45 |         | Punt       | Clem04 | 09:19    | *FIELD GOAL | 10 - 57  | 03:26  |
| Duke      |               | Duke24 | 05:11 | Field   | GoalMissed | Duke28 | 04:15    | Punt        | 3 - 4    | 00:56  |
| Duke      |               | Duke35 | 02:53 |         | Punt       | Clem25 | 14:19    | *FIELD GOAL | 7 - 40   | 03:34  |
| Duke      | 2nd           | Duke23 | 10:05 | Kickoff |            | Duke39 | 07:13    | Punt        | 6 - 16   | 02:52  |
| Duke      |               | Duke15 | 01:47 |         | Punt       | Clem32 | 00:10    | Fumble      | 12 - 53  | 01:37  |
| Duke      | 3rd           | Duke25 | 15:00 | ł       | Kickoff    | Clem00 | 12:40    | *TOUCHDOWN  | 5 - 75   | 02:20  |
| Duke      |               | Duke20 | 09:01 | Field   | GoalMissed | Duke24 | 08:14    | Punt        | 3 - 4    | 00:47  |
| Duke      |               | Duke10 | 05:17 | Fumble  |            | Duke18 | 04:24    | Punt        | 3 - 8    | 00:53  |
| Duke      | 4th           | Clem33 | 14:26 | F       | umble      | Clem00 | 10:33    | *TOUCHDOWN  | 6 - 33   | 03:53  |
| Duke      |               | Duke46 | 08:15 | [       | Downs      | Duke30 | 05:47    | Punt        | 316      | 02:28  |
| Duke      |               | Clem49 | 05:01 | Inte    | erception  | Clem00 | 03:15    | *TOUCHDOWN  | 4 - 49   | 01:46  |
| Duke      |               | Duke39 | 01:51 | [       | Downs      | Clem45 | 00:00    | End of half | 4 - 16   | 01:51  |
| Duke      |               |        |       | Q1      | Q2         | Q3     | Q4       | H1          | H2       | Total  |
| Time of p | ossession     |        |       | 07:15   | 05:14      | 04:00  | 09:58    | 12:29       | 13:58    | 26:27  |
| 3rd down  | conversion    | S      |       | 0-3     | 2-5        | 1-3    | 2-4      | 2-8         | 3-7      | 5-15   |
| Average f | field positio | n      | I     | Duke33  | Duke19     | Duke18 | Clem49   | Duke27      | Duke37   | Duke33 |
| 4th down  | conversion    | IS     |       | 0-0     | 1-1        | 0-0    | 0-0      | 1-1         | 0-0      | 1-1    |





|      |     |        | Drive | Started         |        | Drive E | Ended             | Consu    | med   |
|------|-----|--------|-------|-----------------|--------|---------|-------------------|----------|-------|
| Team | Qtr | Spot   | Time  | Obtained        | Spot   | Time    | How lost          | PI - Yds | TOP   |
| Clem | 1st | Clem25 | 15:00 | Kickoff         | Clem36 | 12:45   | Punt              | 5 - 11   | 02:15 |
| Duke |     | Duke39 | 12:45 | Punt            | Clem04 | 09:19   | *FIELD GOAL       | 10 - 57  | 03:26 |
| Clem |     | Clem27 | 09:13 | Kickoff         | Duke24 | 05:11   | Missed FG         | 11 - 49  | 04:02 |
| Duke |     | Duke24 | 05:11 | FieldGoalMissed | Duke28 | 04:15   | Punt              | 3 - 4    | 00:56 |
| Clem |     | Clem20 | 04:15 | Punt            | Clem27 | 02:53   | Punt              | 3 - 7    | 01:22 |
| Duke |     | Duke35 | 02:53 | Punt            | Clem25 | 14:19   | *FIELD GOAL       | 7 - 40   | 03:34 |
| Clem | 2nd | Clem25 | 14:19 | Kickoff         | Clem36 | 12:21   | Punt              | 5 - 11   | 01:58 |
| Clem |     | Duke18 | 12:21 | Punt            | Duke00 | 10:09   | <b>*TOUCHDOWN</b> | 5 - 18   | 02:12 |
| Duke |     | Duke23 | 10:05 | Kickoff         | Duke39 | 07:13   | Punt              | 6 - 16   | 02:52 |
| Clem |     | Clem08 | 07:13 | Punt            | Clem43 | 01:47   | Punt              | 9 - 35   | 05:26 |
| Duke |     | Duke15 | 01:47 | Punt            | Clem32 | 00:10   | Fumble            | 12 - 53  | 01:37 |
| Clem |     | Clem32 | 00:10 | Fumble          | Duke32 | 00:00   | End of half       | 2 - 36   | 00:10 |
| Duke | 3rd | Duke25 | 15:00 | Kickoff         | Clem00 | 12:40   | <b>*TOUCHDOWN</b> | 5 - 75   | 02:20 |
| Clem |     | Clem25 | 12:40 | Kickoff         | Duke04 | 09:01   | Missed FG         | 8 - 71   | 03:39 |
| Duke |     | Duke20 | 09:01 | FieldGoalMissed | Duke24 | 08:14   | Punt              | 3 - 4    | 00:47 |
| Clem |     | Clem28 | 08:14 | Punt            | Duke10 | 05:17   | Fumble            | 7 - 62   | 02:57 |
| Duke |     | Duke10 | 05:17 | Fumble          | Duke18 | 04:24   | Punt              | 3 - 8    | 00:53 |
| Clem |     | Clem40 | 04:24 | Punt            | Duke12 | 14:26   | Fumble            | 11 - 48  | 04:58 |
| Duke | 4th | Clem33 | 14:26 | Fumble          | Clem00 | 10:33   | <b>*TOUCHDOWN</b> | 6 - 33   | 03:53 |
| Clem |     | Clem25 | 10:33 | Kickoff         | Duke46 | 08:15   | Downs             | 8 - 29   | 02:18 |
| Duke |     | Duke46 | 08:15 | Downs           | Duke30 | 05:47   | Punt              | 316      | 02:28 |
| Clem |     | Clem20 | 05:47 | Punt            | Clem34 | 05:01   | Interception      | 4 - 14   | 00:46 |
| Duke |     | Clem49 | 05:01 | Interception    | Clem00 | 03:15   | <b>*TOUCHDOWN</b> | 4 - 49   | 01:46 |
| Clem |     | Clem25 | 03:15 | Kickoff         | Duke39 | 01:51   | Downs             | 7 - 36   | 01:24 |
| Duke |     | Duke39 | 01:51 | Downs           | Clem45 | 00:00   | End of half       | 4 - 16   | 01:51 |
|      |     |        |       |                 |        |         |                   |          |       |





R1

P2

R2

R3

# 1st Quarter

Duke wins toss and defers; CLE will receive; DU will defend South end-zone. #44 C.Ham kickoff 65 yards to the Clem00, Touchback.

#### Clemson drive starts at 15:00

1-10 Clem25 No Huddle-Shotgun #1 W.Shipley rush left for 4 yards gain to the Clem29 (#90 D.Carter; #3 B.Johnson).
2-6 Clem29 No Huddle-Shotgun #1 W.Shipley rush middle for 7 yards gain to the Clem36 (#8 D.Mausi; #3 B.Johnson), 1ST DOWN.
1-10 Clem36 No Huddle-Shotgun #1 W.Shipley rush right for 0 yards to the Clem36 (#19 V.Anthony Jr.).
2-10 Clem36 No Huddle-Shotgun #2 C.Klubnik pass complete short right to #1 W.Shipley for 0 yards to the Clem36 (#12 T.Freeman; #8 D.Mausi).
3-10 Clem36 No Huddle-Shotgun #2 C.Klubnik pass incomplete deep left to #9 J.Briningstool broken up by #39 J.Lewis.
4-10 Clem36 #39 A.Swanson punt 52 yards to the Duke12 #5 J.Calhoun return 27 yards to the Duke39 (#17 W.Woodaz), out of bounds. 5 plays, 11 yards, 02:15

#### Duke drive starts at 12:45

- 1-10 Duke39 PENALTY Duke False Start (#73 J.Hornibrook) 5 yards from Duke39 to Duke34. NO PLAY.
- 1-15 Duke34 No Huddle-Shotgun #13 R.Leonard pass incomplete deep right to #8 J.Moore.
- 2-15 Duke34 No Huddle-Shotgun #13 R.Leonard pass complete short left to #81 N.Dalmolin for 16 yards to the Duke50 (#1 A.Mukuba), P1 1ST DOWN.
- 1-10 Clem50 No Huddle-Shotgun #13 R.Leonard rush middle for 7 yards gain to the Clem43 (#7 J.Mascoll).
   2-3 Clem43 No Huddle-Shotgun #13 R.Leonard pass complete short left to #2 S.Hagans for 19 yards to the Clem24 (#9 R.Mickens), 1ST DOWN. The previous play is under review. The ruling on the field has been overturned. The runner was down prior to losing the ball (OVERTURNED PLAY: No Huddle-Shotgun #13 R.Leonard pass complete short left to #2 S.Hagans for 22 yards to the Clem21 fumbled by #2 S.Hagans at Clem25 forced by #9 R.Mickens recovered by Clem #1 A.Mukuba at
  - Clem21, End Of Play).
- 1-10 Clem24 No Huddle-Shotgun #7 J.Waters rush right for 1 yard gain to the Clem23 (#0 B.Carter).
- 2-9 Clem23 No Huddle-Shotgun #13 R.Leonard pass complete short left to #8 J.Moore for 19 yards to the Clem04 (#25 J.Phillips), 1ST P3 DOWN.
- 1-G Clem04 No Huddle-Shotgun #7 J.Waters rush right for 0 yards to the Clem04 (#33 R.Orhorhoro; #13 T.Davis).
- 2-G Clem04 No Huddle-Shotgun #13 R.Leonard pass incomplete short right to #5 J.Calhoun.
- 3-G Clem04 No Huddle-Shotgun #13 R.Leonard pass incomplete short right to #5 J.Calhoun.
- 4-G Clem04 #29 T.Pelino field goal attempt from 22 yards GOOD (H: #98 P.Wilson, LS: #57 C.Cooper), clock 09:19.

# Clemson 0, Duke 3.

10 plays, 57 yards, 03:26 #44 C.Ham kickoff 60 yards to the Clem05 #1 W.Shipley return 22 yards to the Clem27 (#36 N.Morris Jr.; #8 D.Mausi). Clemson drive starts at 09:13

- 1-10 Clem27 No Huddle-Shotgun #2 C.Klubnik pass incomplete short left to #22 C.Turner.
- 2-10 Clem27 No Huddle-Shotgun #2 C.Klubnik pass complete short middle to #0 A.Williams for 9 yards to the Clem36 (#0 C.Rivers).
- 3-1 Clem36 No Huddle-Shotgun #1 W.Shipley rush middle for 3 yards gain to the Clem39 (#16 A.Peebles; #90 D.Carter), 1ST DOWN.
- 1-10 Clem39 No Huddle-Shotgun #1 W.Shipley rush left for 11 yards gain to the Clem50, out of bounds at Clem50, 1ST DOWN.
- 1-10 Clem50 No Huddle-Shotgun #2 C.Klubnik pass incomplete deep middle to #22 C.Turner broken up by #1 M.Jones.
- 2-10 Clem50 No Huddle-Shotgun #2 C.Klubnik rush middle for 10 yards gain to the Duke40 (#3 B.Johnson; #39 J.Lewis), 1ST DOWN. R4 1-10 Duke40 No Huddle-Shotgun #2 C.Klubnik pass complete short right to #0 A.Williams for 18 yards to the Duke22 (#0 C.Rivers; #39 P5
- J.Lewis), 1ST DOWN. 1-10 Duke22 No Huddle-Shotoun #2 C.Klubnik pass complete short left to #0 A Williams for 3 yards loss to the Duke25 (#3 B. Johnson)
- 1-10 Duke22 No Huddle-Shotgun #2 C.Klubnik pass complete short left to #0 A.Williams for 3 yards loss to the Duke25 (#3 B.Johnson).
- 2-13 Duke25 No Huddle-Shotgun #7 P.Mafah rush left for 0 yards to the Duke25 (#97 W.Williams; #39 J.Lewis).
- 3-13 Duke25 No Huddle-Shotgun #2 C.Klubnik pass complete short right to #7 P.Mafah for 1 yard to the Duke24 (#0 C.Rivers).
- 4-12 Duke24 #38 R.Gunn III field goal attempt from 41 yards NO GOOD blocked by #97 W.Williams (H: #88 C.Swinney, LS: #58
  - H.Caspersen), clock 05:11 recovered by Clem #58 H.Caspersen at Duke24, End Of Play. 11 plays, 49 yards, 04:02

## Duke drive starts at 05:11

- 1-10 Duke24 No Huddle-Shotgun #13 R.Leonard pass incomplete short right to #8 J.Moore QB hurried by #12 T.Parker.
- 2-10 Duke24 No Huddle-Shotgun #13 R.Leonard pass incomplete short right to #2 S.Hagans QB hurried by #0 B.Carter.
- 3-10 Duke24 No Huddle-Shotgun #9 J.Moore rush middle for 4 yards gain to the Duke28 (#9 R.Mickens).
- 4-6 Duke28 #98 P.Wilson punt 54 yards to the Clem18 #0 A.Williams return 2 yards to the Clem20 (#39 J.Lewis).

## 3 plays, 4 yards, 00:56

# Clemson drive starts at 04:15

- 1-10 Clem20 No Huddle-Shotgun #2 C.Klubnik pass incomplete short left to #22 C.Turner broken up by #90 D.Carter.
- 2-10 Clem20 No Huddle-Shotgun #1 W.Shipley rush middle for 4 yards gain to the Clem24 (#90 D.Carter; #5 J.Franklin).
- 3-6 Clem24 No Huddle-Shotgun #2 C.Klubnik pass complete short right to #0 A.Williams for 3 yards to the Clem27 (#40 R.Smith; #90 D.Carter).
- 4-3 Clem27 #39 A.Swanson punt 38 yards to the Duke35 fair catch by #5 J.Calhoun at Duke35.

## 3 plays, 7 yards, 01:22

# Duke drive starts at 02:53

- 1-10 Duke35 No Huddle-Shotgun #9 J.Moore rush right for 2 yards gain to the Duke37 (#7 J.Mascoll; #13 T.Davis).
- 2-8 Duke37 No Huddle-Shotgun #13 R.Leonard pass complete short left to #5 J.Calhoun for 9 yards to the Duke46 (#54 J.Trotter Jr.), P4 1ST DOWN.
- 1-10 Duke46 No Huddle-Shotgun #13 R.Leonard pass complete short left to #9 J.Moore for 28 yards to the Clem26 (#25 J.Phillips), out P5 of bounds, 1ST DOWN.
- 1-10 Clem26 No Huddle-Shotgun #13 R.Leonard rush right for 1 yard gain to the Clem25 (#7 J.Mascoll; #54 J.Trotter Jr.).
- 2-9 Clem25 No Huddle-Shotgun #7 J.Waters rush left for 3 yards gain to the Clem22 (#0 B.Carter).

|         |       | Time  |   | 1st D | owns |   | Conve | ersions |         |           |           |
|---------|-------|-------|---|-------|------|---|-------|---------|---------|-----------|-----------|
| Summary | Score | Poss  | R | Р     | Х    | Т | 3rd   | 4td     | Rushing | Passing   | Penalties |
| Clemson | 0     | 07:45 | 4 | 1     | 0    | 5 | 1-4   | 0-0     | 8-39    | 6-10-0-28 | 0-0       |
| Duke    | 3     | 07:15 | 0 | 5     | 0    | 5 | 0-2   | 0-0     | 7-18    | 5-10-0-91 | 1-5       |









V-H

0-3

| FIRST QUARTER          |            |      |       |      |       |      |      |   |                 | Clem   |      |       |      | Duke   | e    |      |
|------------------------|------------|------|-------|------|-------|------|------|---|-----------------|--------|------|-------|------|--------|------|------|
| Score                  |            |      |       |      |       |      |      |   |                 | 0      |      |       |      | 3      |      |      |
| FIRST DOWNS            |            |      |       |      |       |      |      |   |                 | 5      |      |       |      | 5      |      |      |
| RUSHES-YARDS (NE       | T)         |      |       |      |       |      |      |   |                 | 8-39   |      |       |      | 7-18   |      |      |
| PASSING YDS (NET)      | )          |      |       |      |       |      |      |   |                 | 28     |      |       |      | 91     |      |      |
| Passes Cmp-Att-Int     |            |      |       |      |       |      |      |   |                 | 6-10-0 |      |       |      | 5-10-  | 0    |      |
| TOTAL OFFENSE PL       | AYS-YA     | RDS  |       |      |       |      |      |   |                 | 18-67  |      |       |      | 17-10  | 9    |      |
| Fumble Returns-Yards   | 6          |      |       |      |       |      |      |   |                 | 0-0    |      |       |      | 0-0    |      |      |
| Punt Returns-Yards     |            |      |       |      |       |      |      |   |                 | 1-2    |      |       |      | 1-27   |      |      |
| Kickoff Returns-Yards  | i          |      |       |      |       |      |      |   |                 | 1-22   |      |       |      | 0-0    |      |      |
| Interception Returns-Y | 'ards      |      |       |      |       |      |      |   |                 | 0-0    |      |       |      | 0-0    |      |      |
| Punts (Number-Avg)     |            |      |       |      |       |      |      |   |                 | 2-45.0 |      |       |      | 1-54.  | 0    |      |
| Fumbles-Lost           |            |      |       |      |       |      |      |   |                 | 0-0    |      |       |      | 0-0    |      |      |
| Penalties-Yards        |            |      |       |      |       |      |      |   |                 | 0-0    |      |       |      | 1-5    |      |      |
| Possession Time        |            |      |       |      |       |      |      |   |                 | 07:45  |      |       |      | 07:15  | 5    |      |
| Third-Down Conversio   | ns         |      |       |      |       |      |      |   |                 | 1 of 4 |      |       |      | 0 of 2 | 2    |      |
| Fourth-Down Conversi   | ions       |      |       |      |       |      |      |   |                 | 0 of 0 |      |       |      | 0 of ( | )    |      |
| Red-Zone Scores-Cha    | inces      |      |       |      |       |      |      |   |                 | 0-0    |      |       |      | 1-1    |      |      |
|                        | (          | CLEN | ISON  |      |       |      |      |   |                 |        | DU   | KE    |      |        |      |      |
| Rushing                | No.        | Gain | Loss  | Net  | TD    | Lg   | Avg  |   | Rushing         | No.    | Gain | Loss  | Net  | TD     | Lg   | Avg  |
| Will Shipley           | 6          | 29   | 0     | 29   | 0     | 11   | 4.8  | - | Riley Leonard   | 2      | 8    | 0     | 8    | 0      | 7    | 4.0  |
| Cade Klubnik           | 1          | 10   | 0     | 10   | 0     | 10   | 10.0 |   | Jaquez Moore    | 2      | 6    | 0     | 6    | 0      | 4    | 3.0  |
| Phil Mafah             | 1          | 0    | 0     | 0    | 0     | 0    | 0.0  |   | Jordan Waters   | 3      | 4    | 0     | 4    | 0      | 3    | 1.3  |
| Passing                | C-A-       | I    | Yds   | TD   | Long  | g    | Sack |   | Passing         | C-A    | -1   | Yds   | TD   | Lon    | g    | Sack |
| Cade Klubnik           | 6-10-      | 0    | 28    | 0    | 18    |      | 0    | - | Riley Leonard   | 5-10   | -0   | 91    | 0    | 28     |      | 0    |
| Receiving              | TAR        | No.  | Yard  | s YA | AC 1  | TD   | Long |   | Receiving       | TAR    | No.  | Yards | s YA | AC     | TD   | Long |
| Antonio Williams       | 4          | 4    | 27    | 1    | 9     | 0    | 18   | - | Jaquez Moore    | 1      | 1    | 28    | 2    | 8      | 0    | 28   |
| Phil Mafah             | 1          | 1    | 1     | 1    |       | 0    | 1    |   | Jordan Moore    | 3      | 1    | 19    | 1    | 6      | 0    | 19   |
| Will Shipley           | 1          | 1    | 0     | 3    | 3     | 0    | 0    |   | Sahmir Hagans   | 2      | 1    | 19    | 1    | 1      | 0    | 19   |
| Jake Briningstool      | 1          | 0    | 0     | C    | )     | 0    | 0    |   | Nicky Dalmolin  | 1      | 1    | 16    | 1    | 5      | 0    | 16   |
| Punting                | No.        | Yds  | Avg   | Lor  | ng    | In20 | тв   |   | Punting         | No.    | Yds  | Avg   | Loi  | ng     | In20 | тв   |
| Aidan Swanson          | 2          | 90   | 45.0  | 52   | 2     | 0    | 0    | • | Porter Wilson   | 1      | 54   | 54.0  | 54   | 1      | 0    | 0    |
| Punt Returns           | No.        |      | Yards | •    | TD    | L    | .ong |   | Punt Returns    | No.    |      | Yards |      | TD     | L    | ong  |
| Antonio Williams       | 1          |      | 2     |      | 0     |      | 2    | - | Jalon Calhoun   | 1      |      | 27    |      | 0      |      | 27   |
| Kick Returns           | No.        |      | Yards | •    | TD    | L    | .ong |   | Kick Returns    | No.    |      | Yards |      | TD     | L    | ong  |
| Will Shipley           | 1          |      | 22    |      | 0     |      | 22   |   |                 |        |      |       |      |        |      |      |
| Tackles                | UA-/       | 4    | Total | :    | Sacks |      | TFL  |   | Tackles         | UA-    | Α    | Total | ;    | Sacks  |      | TFL  |
| Justin Mascoll         | 1-2        |      | 3     |      | 0.0   |      | 0.0  |   | Brandon Johnson | 1-3    | 3    | 4     |      | 0.0    |      | 1.0  |
| Barrett Carter         | 2-0        |      | 2     |      | 0.0   |      | 0.0  |   | DeWayne Carter  | 0-4    |      | 4     |      | 0.0    |      | 0.0  |
| Jalyn Phillips         | 2-0        |      | 2     |      | 0.0   |      | 0.0  |   | Jeremiah Lewis  | 1-3    | 3    | 4     |      | 0.0    |      | 0.0  |
| Jeremiah Trotter Jr.   | 1-1        |      | 2     |      | 0.0   |      | 0.0  |   | Chandler Rivers | 2-1    |      | 3     |      | 0.0    |      | 0.0  |
|                        | <b>D</b> I |      |       |      |       |      |      |   |                 |        |      |       |      |        |      |      |

Qtr Time Scoring Play

1st 09:19 Duke - #29 T.Pelino 22 yd FG, 10-57, 03:26

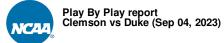




# 2nd Quarter

|              |                  | 2nd Quarter  |     |
|--------------|------------------|--|-----|
| 3-6          | Clem22           | (15:00) No Huddle-Shotgun #13 R.Leonard pass complete short left to #8 J.Moore for 3 yards loss to the Clem25 (#6 S.Jones).  |     |
| 4-9          | Clem25           | #29 T.Pelino field goal attempt from 42 yards GOOD (H: #98 P.Wilson, LS: #57 C.Cooper), clock 14:19.   |     |
|              |                  | Clemson 0, Duke 6.   |     |
|              |                  | <i>7 plays, 40 yards, 03:34</i><br>#44 C.Ham kickoff 65 yards to the Clem00, Touchback.  |     |
| Clem         | son driv         | e starts at 14:19  |     |
| 1-10         | Clem25           | No Huddle-Shotgun #1 W.Shipley rush middle for 8 yards gain to the Clem33 (#2 J.Stinson; #39 J.Lewis).   | _   |
| 2-2<br>1-10  | Clem33<br>Clem36 | No Huddle-Shotgun #1 W.Shipley rush middle for 3 yards gain to the Clem36 (#39 J.Lewis), 1ST DOWN.<br>No Huddle-Shotgun #2 C.Klubnik pass complete short right to #13 B.Spector for 0 yards to the Clem36, out of bounds at<br>Clem36.                       | R6  |
| 2-10         | Clem36           | No Huddle-Shotgun #2 C.Klubnik pass incomplete deep right to #0 A.Williams broken up by #2 J.Stinson QB hurried by #40 R.Smith and #16 A.Peebles.  |     |
| 3-10<br>4-10 | Clem36<br>Clem36 | No Huddle-Shotgun #2 C.Klubnik pass incomplete short left to #22 C.Turner.<br>#39 A.Swanson punt 46 yards to the Duke18 muffed by #5 J.Calhoun at Duke18 recovered by Clem #17 W.Woodaz at<br>Duke18, End Of Play.   |     |
|              |                  | 5 plays, 11 yards, 01:58   |     |
|              |                  | e starts at 12:21  |     |
|              |                  | No Huddle-Shotgun #2 C.Klubnik pass complete short right to #80 B.Collins for 9 yards to the Duke09 (#3 B.Johnson; #12 T.Freeman).<br>No Huddle-Shotgun #2 C.Klubnik rush right for 6 yards gain to the Duke03 (#39 J.Lewis), 1ST DOWN.                      | R7  |
| 2-1<br>1-G   |                  | No Huddle-Shotgun #2 C.Rubnik rush night for 6 yards gain to the Duke03 (#39 J.Lewis), 1ST DOWN.<br>No Huddle-Shotgun #1 W.Shipley rush middle for 0 yards to the Duke03 (#93 A.Nelson, Jr.).  | n/  |
| 2-G          | Duke03           | No Huddle-Shotgun #7 P.Mafah rush right for 1 yard gain to the Duke02 (#97 W.Williams).<br>No Huddle-Shotgun #2 C.Klubnik pass complete short left to #1 W.Shipley for 2 yards to the Duke00 TOUCHDOWN, clock  |     |
| ·            | Duke03           | 10:09.<br>#38 R.Gunn III kick attempt good (H: #88 C.Swinney, LS: #58 H.Caspersen).  | i   |
|              |                  | Clemson 7, Duke 6.<br>5 plays, 18 yards, 02:12   |     |
| Duke         | e drive st       | #38 R.Gunn III kickoff 64 yards to the Duke01 #23 T.Moore return 22 yards to the Duke23 (#5 S.Covil Jr.).<br>arts at 10:05   |     |
| 1-10         | Duke23           | No Huddle-Shotgun #13 R.Leonard pass incomplete short right to #9 J.Moore.   |     |
|              |                  | No Huddle-Shotgun #13 R.Leonard pass incomplete deep left to #9 J.Moore.   |     |
|              |                  | No Huddle-Shotgun #13 R.Leonard rush middle for 12 yards gain to the Duke35 (#0 B.Carter), 1ST DOWN.<br>(09:17) Timeout by CLE.  | R6  |
|              |                  | No Huddle-Shotgun #13 R.Leonard pass incomplete short right broken up by #25 J.Phillips.<br>No Huddle-Shotgun #13 R.Leonard rush middle for 8 yards gain to the Duke43 (#3 X.Thomas; #54 J.Trotter Jr.).   |     |
| 3-2          | Duke43           | PENALTY Duke False Start (#5 J.Calhoun) 5 yards from Duke43 to Duke38. NO PLAY.  |     |
| 3-7<br>4-6   | Duke38<br>Duke39 | No Huddle-Shotgun #13 R.Leonard pass complete short middle to #2 S.Hagans for 1 yard to the Duke39 (#1 A.Mukuba).<br>#98 P.Wilson punt 54 yards to the Clem07 #0 A.Williams return 1 yard to the Clem08 (#85 J.Hasley).<br>6 plays, 16 yards, 02:52          |     |
|              |                  | e starts at 07:13<br>No Huddle Shataun #7 D Match ruch middle far 2 yarda gain to the Clem10 (#16 A Dechlos) #10 T Freeman)  |     |
|              |                  | No Huddle-Shotgun #7 P.Mafah rush middle for 2 yards gain to the Clem10 (#16 A.Peebles; #12 T.Freeman).<br>No Huddle-Shotgun #2 C.Klubnik pass complete short left to #9 J.Briningstool for 10 yards to the Clem20 (#7 A.Blades, Jr.),<br>1ST DOWN.          | P8  |
|              |                  | No Huddle-Shotgun #2 C.Klubnik pass complete short right to #7 P.Mafah for 13 yards to the Clem33 (#12 T.Freeman), out of bounds, 1ST DOWN.  | P9  |
|              |                  | No Huddle-Shotgun #7 P.Mafah rush middle for 5 yards gain to the Clem38 (#40 R.Smith).   |     |
| 2-5<br>3-3   | Clem38<br>Clem40 | No Huddle-Shotgun #7 P.Mafah rush middle for 2 yards gain to the Clem40 (#12 T.Freeman; #7 A.Blades, Jr.).<br>No Huddle-Shotgun #2 C.Klubnik pass complete short left to #0 A.Williams for 5 yards to the Clem45 (#0 C.Rivers), 1ST<br>DOWN.                 | P10 |
| 1-10         | Clem45           | No Huddle-Shotgun #2 C.Klubnik pass complete short right to #6 T.Brown for 0 yards to the Clem45 (#0 C.Rivers; #2 J.Stinson).  |     |
|              |                  | No Huddle-Shotgun #2 C.Klubnik sacked for loss of 9 yards to the Clem36 (#94 R.Oben).<br>(03:13) Timeout by DU.  |     |
|              |                  | No Huddle-Shotgun #2 C.Klubnik pass intercepted by #7 A.Blades, Jr. at Duke35 #7 A.Blades, Jr. return 10 yards to the Duke45 (#7 P.Mafah) PENALTY Duke Offside offsetting Clem Personal Foul offsetting. NO PLAY.  |     |
| 4-12         | Clem43           | No Huddle-Shotgun #1 W.Shipley rush middle for 7 yards gain to the Clem43 (#35 C.Dillon; #12 T.Freeman).<br>#39 A.Swanson punt 42 yards to the Duke15 fair catch by #5 J.Calhoun at Duke15.<br>9 plays, 35 yards, 05:26                                      |     |
|              |                  | a <b>rts at 01:47</b><br>No Huddle-Shotgun #7 J.Waters rush left for 7 yards gain to the Duke22 (#0 B.Carter; #1 A.Mukuba).  |     |
| 2-3          |                  | No Huddle-Shotgun #7 J. Waters rush left for 7 yards gain to the Duke22 (#0 B.Carter, #1 A.Mukuba).<br>No Huddle-Shotgun #13 R.Leonard pass complete short left to #7 J.Waters for 25 yards to the Duke47 (#25 J.Phillips), out<br>of bounds, 1ST DOWN.      | P7  |
|              |                  | No Huddle-Shotgun #13 R.Leonard pass incomplete short left to #81 N.Dalmolin QB hurried by #3 X.Thomas.  |     |
| 3-1          | Clem44           | No Huddle-Shotgun #13 R.Leonard pass complete short right to #7 J.Waters for 9 yards to the Clem44 (#54 J.Trotter Jr.).<br>No Huddle-Shotgun #13 R.Leonard pass complete short right to #2 S.Hagans for 5 yards to the Clem39 (#25 J.Phillips),<br>1ST DOWN. | P8  |
|              |                  | No Huddle-Shotgun #13 R.Leonard pass incomplete short right to #7 J.Waters QB hurried by #3 X.Thomas.<br>No Huddle-Shotgun #13 R.Leonard pass complete short left to #1 J.Robertson for 8 yards to the Clem31 (#6 S.Jones).<br>(00:37) Timeout by DU.        |     |
| 3-2<br>3-7   |                  | PENALTY Duke False Start (#81 N.Dalmolin) 5 yards from Clem31 to Clem36. NO PLAY.<br>No Huddle-Shotgun #13 R.Leonard pass incomplete short middle to #5 J.Calhoun broken up by #1 A.Mukuba QB hurried  |     |
| 4-7          | Clem36           | by #12 T.Parker and #54 J.Trotter Jr<br>No Huddle-Shotgun #13 R.Leonard pass complete short right to #5 J.Calhoun for 10 yards to the Clem26 (#1 A.Mukuba;   | P9  |
|              |                  |  |     |

POWERED BY **Sequences** 



#2 N.Wiggins), 1ST DOWN.

- 1-10 Clem26 No Huddle #13 R.Leonard pass incomplete, Spike.
- 2-10 Clem26 (00:24) No Huddle-Shotgun #13 R.Leonard pass incomplete short right to #5 J.Calhoun QB hurried by #54 J.Trotter Jr. and #9 R.Mickens.
- 3-10 Clem26 No Huddle-Shotgun #9 J.Moore rush middle for 6 yards loss to the Clem32 fumbled by #9 J.Moore at Clem28 forced by #54 J.Trotter Jr. recovered by Clem #1 A.Mukuba at Clem32, End Of Play. 12 plays, 53 yards, 01:37

Clemson drive starts at 00:10

- 1-10 Clem32 No Huddle-Shotgun #1 W.Shipley rush middle for 18 yards gain to the Clem50 (#0 C.Rivers; #12 T.Freeman), 1ST DOWN. R11 (00:04) Timeout by CLE.
- 1-10 Clem50 (00:04) No Huddle-Shotgun #2 C.Klubnik pass complete short right to #0 A.Williams for 18 yards to the Duke32 (#0 P12 C.Rivers), 1ST DOWN.

#### 2 plays, 36 yards, 00:10

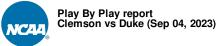
|         |       | Time  |   | 1st D | owns |   | Conve | ersions |         |           |           |
|---------|-------|-------|---|-------|------|---|-------|---------|---------|-----------|-----------|
| Summary | Score | Poss  | R | Р     | Х    | Т | 3rd   | 4td     | Rushing | Passing   | Penalties |
| Clemson | 7     | 09:46 | 3 | 4     | 0    | 7 | 2-4   | 0-0     | 11-43   | 8-10-0-57 | 0-0       |
| Duke    | 3     | 05:14 | 1 | 3     | 0    | 4 | 2-6   | 1-1     | 4-21    | 7-15-0-55 | 2-10      |





| SECOND QUARTER         |        |      |       |       |      |      | (                  | Clem  |      |       |     | Duke   | •    |                   |
|------------------------|--------|------|-------|-------|------|------|--------------------|-------|------|-------|-----|--------|------|-------------------|
| Score                  |        |      |       |       |      |      |                    | 7     |      |       |     | 3      |      |                   |
| FIRST DOWNS            |        |      |       |       |      |      |                    | 7     |      |       |     | 4      |      |                   |
| RUSHES-YARDS (NE       | T)     |      |       |       |      |      | 1                  | 1-43  |      |       |     | 4-21   |      |                   |
| PASSING YDS (NET)      |        |      |       |       |      |      |                    | 57    |      |       |     | 55     |      |                   |
| Passes Cmp-Att-Int     |        |      |       |       |      |      | 8                  | -10-0 |      |       |     | 7-15-  | 0    |                   |
| TOTAL OFFENSE PL       | AYS-YA | RDS  |       |       |      |      | 2                  | 1-100 |      |       |     | 19-76  | 3    |                   |
| Fumble Returns-Yards   |        |      |       |       |      |      |                    | 0-0   |      |       |     | 0-0    |      |                   |
| Punt Returns-Yards     |        |      |       |       |      |      |                    | 1-1   |      |       |     | 1-0    |      |                   |
| Kickoff Returns-Yards  |        |      |       |       |      |      |                    | 0-0   |      |       |     | 1-22   |      |                   |
| Interception Returns-Y | ards   |      |       |       |      |      |                    | 0-0   |      |       |     | 0-0    |      |                   |
| Punts (Number-Avg)     |        |      |       |       |      |      | 2                  | -44.0 |      |       |     | 1-54.  | 0    |                   |
| Fumbles-Lost           |        |      |       |       |      |      |                    | 0-0   |      |       |     | 2-2    |      |                   |
| Penalties-Yards        |        |      |       |       |      |      |                    | 0-0   |      |       |     | 2-10   |      |                   |
| Possession Time        |        |      |       |       |      |      | C                  | 9:46  |      |       |     | 05:14  | 1    |                   |
| Third-Down Conversion  | าร     |      |       |       |      |      | 2                  | of 4  |      |       |     | 2 of 6 | 6    |                   |
| Fourth-Down Conversi   | ons    |      |       |       |      |      | 0                  | of 0  |      |       |     | 1 of   | 1    |                   |
| Red-Zone Scores-Cha    | nces   |      |       |       |      |      |                    | 1-1   |      |       |     | 0-0    |      |                   |
|                        | (      | CLEM | SON   |       |      |      |                    |       | DU   | KE    |     |        |      |                   |
| Rushing                | No.    | Gain | Loss  | Net T | D Lg | Avg  | Rushing            | No.   | Gain | Loss  | Net | TD     | Lg   | Avç               |
| Will Shipley           | 5      | 36   | 0     | 36 (  | 0 18 | 7.2  | Riley Leonard      | 2     | 20   | 0     | 20  | 0      | 12   | 10.0              |
| Phil Mafah             | 4      | 10   | 0     | 10 (  | 0 5  | 2.5  | Jordan Waters      | 1     | 7    | 0     | 7   | 0      | 7    | 7.0               |
| Cade Klubnik           | 2      | 6    | 9     | -3 (  | 0 6  | -1.5 | Jaquez Moore       | 1     | 0    | 6     | -6  | 0      | 0    | -6.0              |
| Passing                | C-A-   | l    | Yds   | TD L  | ong  | Sack | Passing            | C-A-  | -1   | Yds   | TD  | Lon    | g    | Sack              |
| Cade Klubnik           | 8-10-  | 0    | 57    | 1     | 18   | 1    | Riley Leonard      | 7-14  | -0   | 55    | 0   | 25     |      | 0                 |
|                        |        |      |       |       |      |      | TEAM               | 0-1-  | 0    | 0     | 0   | 0      |      | 0                 |
| Receiving              | TAR    | No.  | Yards | YAC   | TD   | Long | Receiving          | TAR   | No.  | Yards | YA  | C      | TD   | Long              |
| Antonio Williams       | 3      | 2    | 23    | 0     | 0    | 18   | Jordan Waters      | 3     | 2    | 34    | 2   | Э      | 0    | 25                |
| Phil Mafah             | 1      | 1    | 13    | 20    | 0    | 13   | Sahmir Hagans      | 2     | 2    | 6     | C   | 1      | 0    | 5                 |
| Jake Briningstool      | 1      | 1    | 10    | 0     | 0    | 10   | Jalon Calhoun      | 3     | 1    | 10    | C   | 1      | 0    | 10                |
| Beaux Collins          | 1      | 1    | 9     | 11    | 0    | 9    | Jontavis Robertson | 1     | 1    | 8     | 4   |        | 0    | 8                 |
| Punting                | No.    | Yds  | Avg   | Long  | In20 | тв   | Punting            | No.   | Yds  | Avg   | Lor | g      | In20 | тв                |
| Aidan Swanson          | 2      | 88   | 44.0  | 46    | 2    | 0    | Porter Wilson      | 1     | 54   | 54.0  | 54  |        | 1    | 0                 |
| Punt Returns           | No.    |      | Yards | TD    | L    | .ong | Punt Returns       | No.   |      | Yards | -   | ГD     | L    | ong               |
| Antonio Williams       | 1      |      | 1     | 0     |      | 1    | Jalon Calhoun      | 1     |      | 0     |     | 0      |      | 0                 |
| Kick Returns           | No.    |      | Yards | TD    | L    | .ong | Kick Returns       | No.   |      | Yards | -   | ГD     | L    | ong               |
|                        |        |      |       |       |      |      | Terry Moore        | 1     |      | 22    |     | 0      |      | 22                |
| Tackles                | UA-    | Α    | Total | Sac   | ks   | TFL  | Tackles            | UA-   | Α    | Total | 9   | Sacks  |      | TFL               |
| Andrew Mukuba          | 1-2    |      | 3     | 0.    | 0    | 0.0  | Tre Freeman        | 1-5   | 5    | 6     |     | 0.0    |      | 0.0               |
| Jeremiah Trotter Jr.   | 2-1    |      | 3     | 0.    | 0    | 1.0  | Chandler Rivers    | 2-2   | 2    | 4     |     | 0.0    |      | 0.0               |
| derennan motter of.    | 1-1    |      | 2     | 0.    | 0    | 0.0  | Jeremiah Lewis     | 2-1   |      | 3     |     | 0.0    |      | 0.0               |
| Barrett Carter         |        |      |       |       |      |      |                    |       |      | -     |     |        |      |                   |
| Barrett Carter         | 2-0    |      | 2     | 0.    | 0    | 0.0  | Al Blades, Jr.     | 1-1   |      | 2     |     | 0.0    |      | 0.0               |
|                        | 2-0    |      | 2     | 0.    | 0    | 0.0  | Al Blades, Jr.     | 1-1   |      | 2     |     | 0.0    |      | 0.0<br><b>V-H</b> |





**3rd Quarter** #38 R.Gunn III kickoff 65 yards to the Duke00, Touchback. Duke drive starts at 15:00 1-10 Duke25 No Huddle-Shotgun #13 R.Leonard rush left for 14 yards gain to the Duke39, out of bounds at Duke39, 1ST DOWN. R10 No Huddle-Shotgun #7 J.Waters rush right for 10 yards gain to the Duke49 (#1 A.Mukuba; #13 T.Davis), 1ST DOWN. 1-10 Duke39 R11 1-10 Duke49 No Huddle-Shotgun #13 R.Leonard pass complete short middle to #5 J.Calhoun for 7 yards to the Clem44 (#9 R.Mickens). Clem44 No Huddle-Shotgun #7 J.Waters rush right for 0 yards to the Clem44 (#7 J.Mascoll; #33 R.Orhorhoro). 2-3 3-3 Clem44 No Huddle-Shotgun #13 R.Leonard rush right for 44 yards gain to the Clem00 TOUCHDOWN, clock 12:40, 1ST DOWN. R12 Clem03 #29 T.Pelino kick attempt good (H: #98 P.Wilson, LS: #57 C.Cooper). Clemson 7, Duke 13. 5 plays, 75 yards, 02:20 #44 C.Ham kickoff 65 yards to the Clem00, Touchback. Clemson drive starts at 12:40 1-10 Clem25 No Huddle-Shotgun #1 W.Shipley rush right for 10 yards gain to the Clem35 (#12 T.Freeman), 1ST DOWN. R13 Clem35 No Huddle-Shotgun #7 P.Mafah rush middle for 49 yards gain to the Duke16 (#39 J.Lewis), 1ST DOWN. 1-10 R14 Duke16 No Huddle-Shotgun #7 P.Mafah rush middle for 6 yards gain to the Duke10 (#5 J.Franklin) 1-10 Duke10 No Huddle-Shotgun #2 C.Klubnik rush right for 9 yards gain to the Duke01 (#2 J.Stinson; #39 J.Lewis), 1ST DOWN. 2-4 R15 Duke01 PENALTY Clem False Start (#78 B.Miller) 5 yards from Duke01 to Duke06. NO PLAY. 1-G 1-G Duke06 No Huddle-Shotgun #2 C.Klubnik rush right for 4 yards loss to the Duke10 (#93 A.Nelson, Jr.) Duke10 No Huddle-Shotgun #2 C.Klubnik pass incomplete short right to #0 A.Williams broken up by #3 B.Johnson. 2-G Duke10 No Huddle-Shotgun #2 C.Klubnik rush middle for 6 yards gain to the Duke04 (#12 T.Freeman; #2 J.Stinson). 3-G #38 R.Gunn III field goal attempt from 23 yards NO GOOD blocked by #97 W.Williams (H: #88 C.Swinney, LS: #58 4-G Duke04 H.Caspersen), clock 09:01, out of bounds at Duke00. 8 plays, 71 yards, 03:39 Duke drive starts at 09:01 1-10 Duke20 No Huddle-Shotgun #13 R.Leonard pass incomplete short right to #5 J.Calhoun. 2-10 Duke20 No Huddle-Shotgun #13 R.Leonard pass complete short right to #8 J.Moore for 4 yards to the Duke24 (#12 T.Parker). Duke24 No Huddle-Shotgun #13 R.Leonard pass incomplete short left to #5 J.Calhoun. 3-6 Duke24 #98 P.Wilson punt 48 yards to the Clem28 fair catch by #0 A.Williams at Clem28. 4-6 3 plays, 4 yards, 00:47 Clemson drive starts at 08:14 1-10 Clem28 No Huddle-Shotgun #2 C.Klubnik pass complete short right to #80 B.Collins for 7 yards to the Clem35 (#3 B.Johnson), out of bounds. 2-3 Clem35 No Huddle-Shotgun #2 C.Klubnik rush middle for 4 yards gain to the Clem39, End Of Play, 1ST DOWN. **R16** 1-10 Clem39 No Huddle-Shotgun #1 W.Shipley rush middle for 9 yards gain to the Clem48 (#2 J.Stinson; #93 A.Nelson, Jr.). Clem48 No Huddle-Shotgun #2 C.Klubnik pass complete short left to #8 A.Randall for 8 yards to the Duke44 (#1 M.Jones; #90 P17 2-1 D.Carter), 1ST DOWN. 1-10 Duke44 No Huddle-Shotgun #1 W.Shipley rush right for 16 yards gain to the Duke28 (#2 J.Stinson), 1ST DOWN. R18 No Huddle-Shotgun #2 C.Klubnik pass complete short right to #6 T.Brown for 21 yards to the Duke07 (#23 T.Moore), 1ST 1-10 Duke28 P19 DOWN No Huddle-Shotgun #2 O.Nuona Control of Play. by Duke #39 J.Lewis at Duke10, End Of Play. 7 plays, 62 yards, 02:57 1-G Duke07 No Huddle-Shotgun #2 C.Klubnik rush middle for 3 yards loss to the Duke10 fumbled by #2 C.Klubnik at Duke10 recovered Duke drive starts at 05:17 1-10 Duke10 No Huddle-Shotgun #13 R.Leonard pass incomplete short right to #2 S.Hagans. Duke10 No Huddle-Shotgun #9 J.Moore rush right for 8 yards gain to the Duke18 (#7 J.Mascoll). 2-10 Duke18 No Huddle-Shotgun #13 R.Leonard pass incomplete short middle to #81 N.Dalmolin broken up by #9 R.Mickens. 3-2 4-2 Duke18 #98 P.Wilson punt 42 yards to the Clem40. 3 plays, 8 yards, 00:53 Clemson drive starts at 04:24 1-10 Clem40 Shotgun #2 C.Klubnik pass complete short right to #1 W.Shipley for 2 yards loss to the Clem38, End Of Play PENALTY Duke Offside (#19 V.Anthony Jr.) 5 yards from Clem40 to Clem45. NO PLAY. 1-5 Clem45 No Huddle-Shotgun #1 W.Shipley rush left for 4 yards gain to the Clem49 (#94 R.Oben). Clem49 No Huddle-Shotgun #2 C.Klubnik pass complete short right to #80 B.Collins for 9 yards to the Duke42 (#1 M.Jones), 1ST P20 2-1 DOWN. 1-10 Duke42 No Huddle-Shotgun #2 C.Klubnik pass incomplete short right to #80 B.Collins QB hurried by #16 A.Peebles. 2-10 Duke42 No Huddle-Shotgun #2 C.Klubnik pass complete short left to #1 W.Shipley for 9 yards to the Duke33 (#7 A.Blades, Jr.; #2 J.Stinson), out of bounds. Duke33 No Huddle-Shotgun #7 P.Mafah rush right for 2 yards gain to the Duke31 (#0 C.Rivers; #36 N.Morris Jr.), 1ST DOWN. R21 3-1 No Huddle-Shotgun #7 P.Mafah rush middle for 4 yards gain to the Duke27 (#36 N.Morris Jr.; #90 D.Carter). 1-10 Duke31 Duke27 No Huddle-Shotgun #2 C.Klubnik pass incomplete short right to #80 B.Collins. 2-6 Duke27 No Huddle-Shotgun #2 C.Klubnik pass complete short right to #80 B.Collins for 12 yards to the Duke15 (#0 C.Rivers), out of P22 3-6 bounds, 1ST DOWN. 1-10 Duke15 No Huddle-Shotgun #7 P.Mafah rush right for 6 yards gain to the Duke09 (#97 W.Williams; #12 T.Freeman) PENALTY Duke Offside (#7 A.Blades, Jr.) 5 yards from Duke15 to Duke10. NO PLAY. 1 - 5Duke10 No Huddle-Shotgun #2 C.Klubnik rush left for 4 yards gain to the Duke06 (#90 D.Carter), out of bounds.

|         |       | lime  |   | 1st D | owns |    | Conve | ersions |         |          |           |
|---------|-------|-------|---|-------|------|----|-------|---------|---------|----------|-----------|
| Summary | Score | Poss  | R | Р     | Х    | Т  | 3rd   | 4td     | Rushing | Passing  | Penalties |
| Clemson | 0     | 11:00 | 6 | 4     | 0    | 10 | 2-3   | 0-0     | 14-116  | 6-9-0-66 | 1-5       |
| Duke    | 7     | 04:00 | 3 | 0     | 0    | 3  | 1-3   | 0-0     | 5-76    | 2-6-0-11 | 2-10      |





| THIRD QUARTER         |         |       |                 |      |       |      |      |                     | Clem   |      |       |     | Duk    | e    |      |
|-----------------------|---------|-------|-----------------|------|-------|------|------|---------------------|--------|------|-------|-----|--------|------|------|
| Score                 |         |       |                 |      |       |      |      |                     | 0      |      |       |     | 7      |      |      |
| FIRST DOWNS           |         |       |                 |      |       |      |      |                     | 10     |      |       |     | 3      |      |      |
| RUSHES-YARDS (NI      | ET)     |       |                 |      |       |      |      |                     | 4-116  |      |       |     | 5-76   | 5    |      |
| PASSING YDS (NET      | )       |       |                 |      |       |      |      |                     | 66     |      |       |     | 11     |      |      |
| Passes Cmp-Att-Int    |         |       |                 |      |       |      |      |                     | 6-9-0  |      |       |     | 2-6-0  | )    |      |
| TOTAL OFFENSE P       | LAYS-YA | RDS   |                 |      |       |      |      |                     | 23-182 |      |       |     | 11-8   | 7    |      |
| Fumble Returns-Yard   | s       |       |                 |      |       |      |      |                     | 0-0    |      |       |     | 0-0    |      |      |
| Punt Returns-Yards    |         |       |                 |      |       |      |      |                     | 0-0    |      |       |     | 0-0    |      |      |
| Kickoff Returns-Yard  | S       |       |                 |      |       |      |      |                     | 0-0    |      |       |     | 0-0    |      |      |
| Interception Returns- | Yards   |       |                 |      |       |      |      |                     | 0-0    |      |       |     | 0-0    |      |      |
| Punts (Number-Avg)    |         |       |                 |      |       |      |      |                     | 0-0.0  |      |       |     | 2-45.  | 0    |      |
| Fumbles-Lost          |         |       |                 |      |       |      |      |                     | 1-1    |      |       |     | 0-0    |      |      |
| Penalties-Yards       |         |       |                 |      |       |      |      |                     | 1-5    |      |       |     | 2-10   | )    |      |
| Possession Time       |         |       |                 |      |       |      |      |                     | 11:00  |      |       |     | 04:0   | 0    |      |
| Third-Down Conversion | ons     |       |                 |      |       |      |      |                     | 2 of 3 |      |       |     | 1 of a | 3    |      |
| Fourth-Down Convers   | sions   |       |                 |      |       |      |      |                     | 0 of 0 |      |       |     | 0 of   | 0    |      |
| Red-Zone Scores-Cha   | ances   |       |                 |      |       |      |      |                     | 0-3    |      |       |     | 0-0    |      |      |
|                       | (       | CLEMS | SON             |      |       |      |      |                     |        | DUł  | Έ     |     |        |      |      |
| Rushing               | No.     | Gain  | Loss            | Net  | TD    | Lg   | Avg  | Rushing             | No.    | Gain | Loss  | Net | TD     | Lg   | ł    |
| Phil Mafah            | 4       | 61    | 0               | 61   | 0     | 49   | 15.2 | Riley Leonard       | 2      | 58   | 0     | 58  | 1      | 44   | 2    |
| Will Shipley          | 4       | 39    | 0               | 39   | 0     | 16   | 9.8  | Jordan Waters       | 2      | 10   | 0     | 10  | 0      | 10   |      |
| Cade Klubnik          | 6       | 23    | 7               | 16   | 0     | 9    | 2.7  | Jaquez Moore        | 1      | 8    | 0     | 8   | 0      | 8    |      |
| Passing               | C-A-I   | Y     | ds <sup>·</sup> | TD   | Long  | I    | Sack | Passing             | C-A-I  | Y    | ds T  | ГD  | Long   | g    | Sa   |
| Cade Klubnik          | 6-9-0   | 6     | 6               | 0    | 21    |      | 0    | Riley Leonard       | 2-6-0  |      | 11    | 0   | 7      |      | 0    |
| Receiving             | TAR     | No.   | Yards           | 5 Y/ | AC    | TD   | Long | Receiving           | TAR    | No.  | Yards | Y/  | AC     | TD   | Lo   |
| Beaux Collins         | 5       | 3     | 28              | -    | 7     | 0    | 12   | Jalon Calhoun       | 3      | 1    | 7     |     | 1      | 0    |      |
| Tyler Brown           | 1       | 1     | 21              | (    | 3     | 0    | 21   | Jordan Moore        | 1      | 1    | 4     | -   | 1      | 0    |      |
| Will Shipley          | 1       | 1     | 9               | 1    | 1     | 0    | 9    | Sahmir Hagans       | 1      | 0    | 0     | (   | C      | 0    |      |
| Adam Randall          | 1       | 1     | 8               | 1    | 0     | 0    | 8    | Nicky Dalmolin      | 1      | 0    | 0     | (   | C      | 0    | (    |
| Punting               | No.     | Yds   | Avg             | Loi  | ng    | In20 | тв   | Punting             | No.    | Yds  | Avg   | Loi | ng     | In20 |      |
|                       |         |       |                 |      |       |      |      | Porter Wilson       | 2      | 90   | 45.0  | 48  | 3      | 0    |      |
| Punt Returns          | No.     |       | Yards           |      | TD    | L    | ong  | Punt Returns        | No.    |      | Yards |     | TD     | L    | Long |
| Kick Returns          | No.     |       | Yards           |      | TD    | L    | ong  | Kick Returns        | No.    |      | Yards |     | TD     | L    | Long |
| Tackles               | UA-/    | 4     | Total           |      | Sacks |      | TFL  | Tackles             | UA-    | 4    | Total |     | Sacks  |      | TF   |
| Justin Mascoll        | 1-1     |       | 2               |      | 0.0   |      | 0.0  | Jaylen Stinson      | 1-4    |      | 5     |     | 0.0    |      | 0.   |
| Andrew Mukuba         | 0-1     |       | 1               |      | 0.0   |      | 0.0  | DeWayne Carter      | 1-2    |      | 3     |     | 0.0    |      | 0.   |
| R.J. Mickens          | 1-0     |       | 1               |      | 0.0   |      | 0.0  | Anthony Nelson, Jr. | 1-1    |      | 2     |     | 0.0    |      | 1    |
|                       | 0-1     |       | 1               |      | 0.0   |      | 0.0  | Chandler Rivers     | 1-1    |      | 2     |     | 0.0    |      | 0.   |
| Ruke Orhorhoro        | U-1     |       |                 |      | 0.0   |      | 0.0  | onunaior ravoro     |        |      |       |     | 0.0    |      |      |





R14

# 4th Quarter

- Duke06 No Huddle-Shotgun #7 P.Mafah rush left for 5 yards gain to the Duke01 (#39 J.Lewis; #35 C.Dillon), 1ST DOWN. R23 2-1
- No Huddle-Shotgun #7 P.Mafah rush middle for 11 yards loss to the Duke12 fumbled by #7 P.Mafah at Duke03 forced by 1-G Duke01 #93 A.Nelson, Jr. recovered by Duke #2 J.Stinson at Duke12 #2 J.Stinson return 55 yards to the Clem33 (#2 C.Klubnik).

11 plays, 48 yards, 04:58

#### Duke drive starts at 14:26

- 1-10 Clem33 No Huddle-Shotgun #7 J.Waters rush middle for 4 yards gain to the Clem29 (#54 J.Trotter Jr.; #17 W.Woodaz).
- Clem29 PENALTY Duke False Start (#8 J.Moore) 5 yards from Clem29 to Clem34. NO PLAY. 2-6
- 2-11 Clem34 No Huddle-Shotgun #13 R.Leonard pass complete short left to #7 J.Waters for 12 yards to the Clem22 (#1 A.Mukuba), 1ST P13 DOWN
- 1-10 Clem22 No Huddle-Shotgun #7 J.Waters rush left for 2 yards gain to the Clem20 (#13 T.Davis).
- Clem20 No Huddle-Shotgun #13 R.Leonard pass complete short left to #5 J.Calhoun for 7 yards to the Clem13 (#54 J.Trotter Jr.). 2-8
- 3-1 Clem13 No Huddle-Shotgun #9 J.Moore rush left for 4 yards gain to the Clem09 (#7 J.Mascoll), 1ST DOWN.
- 1-G Clem09 No Huddle-Shotgun #9 J.Moore rush right for 9 yards gain to the Clem00 TOUCHDOWN, clock 10:33.
- Clem03 #5 J.Calhoun pass attempt Successful.

## Clemson 7, Duke 21.

6 plays, 33 yards, 03:53

#44 C.Ham kickoff 65 yards to the Clem00, Touchback. Clemson drive starts at 10:33 1-10 Clem25 No Huddle-Shotgun #2 C.Klubnik pass complete short left to #1 W.Shipley for 11 yards to the Clem36 (#39 J.Lewis), out of P24 bounds, 1ST DOWN. 1-10 Clem36 No Huddle-Shotgun #2 C.Klubnik pass incomplete short left to #8 A.Randall broken up by #16 A.Peebles. 2-10 Clem36 No Huddle-Shotgun #1 W.Shipley rush left for 9 yards gain to the Clem45 (#1 M.Jones; #8 D.Mausi). Clem45 No Huddle-Shotgun #1 W.Shipley rush middle for 1 yard gain to the Clem46 (#94 R.Oben; #8 D.Mausi), 1ST DOWN. R25 3-1 1-10 Clem46 No Huddle-Shotgun #2 C.Klubnik pass incomplete short middle to #0 A.Williams broken up by #12 T.Freeman. 2-10 Clem46 No Huddle-Shotgun #2 C.Klubnik pass complete short right to #1 W.Shipley for 3 yards to the Clem49 (#2 J.Stinson; #96 A.Hall). Clem49 No Huddle-Shotgun #2 C.Klubnik pass incomplete short left to #0 A.Williams broken up by #3 B.Johnson QB hurried by #7 3-7 A.Blades, Jr.. Clem49 No Huddle-Shotgun #2 C.Klubnik rush left for 5 yards gain to the Duke46, End Of Play. 4-7 8 plays, 29 yards, 02:18 Duke drive starts at 08:15 1-10 Duke46 PENALTY Duke Targeting (#35 C.Dillon) 15 yards from Duke46 to Duke31. NO PLAY. 1-10 Duke31 No Huddle-Shotgun #7 J.Waters rush left for 2 yards loss to the Duke29 (#0 B.Carter). 2-12 Duke29 No Huddle-Shotgun #7 J.Waters rush left for 2 yards gain to the Duke31 (#54 J.Trotter Jr.). 3-10 Duke31 No Huddle-Shotgun #13 R.Leonard pass complete short right to #5 J.Calhoun for 1 yard loss to the Duke30 (#1 A.Mukuba; #54 J. Trotter Jr.) 4-11 Duke30 #98 P.Wilson punt 70 yards to the Clem00, Touchback. 3 plays, -16 yards, 02:28 Clemson drive starts at 05:47 1-10 Clem20 No Huddle-Shotgun #2 C.Klubnik pass incomplete short right to #1 W.Shipley. 2-10 Clem20 No Huddle-Shotgun #2 C.Klubnik rush middle for 8 yards gain to the Clem28 (#12 T.Freeman). No Huddle-Shotgun #2 C.Klubnik pass complete short left to #0 A.Williams for 6 yards to the Clem34 (#2 J.Stinson; #12 P26 3-2 Clem28 T.Freeman), 1ST DOWN 1-10 Clem34 No Huddle-Shotgun #2 C.Klubnik pass intercepted by #8 D.Mausi at Clem49, End Of Play. 4 plays, 14 yards, 00:46 Duke drive starts at 05:01 1-10 Clem49 No Huddle-Shotgun #13 R.Leonard rush left for 11 yards gain to the Clem38, End Of Play, 1ST DOWN. R15 1-10 Clem38 No Huddle-Shotgun #9 J.Moore rush right for 1 yard gain to the Clem37 (#0 B.Carter). (04:08) Timeout by CLE. (04:08) No Huddle-Shotgun #13 R.Leonard rush right for 1 yard gain to the Clem36 (#6 S.Jones). 2-9 Clem37 3-8 Clem36 No Huddle-Shotgun #7 J.Waters rush left for 36 yards gain to the Clem00 TOUCHDOWN, clock 03:15, 1ST DOWN. R16 Clem03 #29 T.Pelino kick attempt good (H: #98 P.Wilson, LS: #57 C.Cooper) Clemson 7, Duke 28. 4 plays, 49 yards, 01:46 #44 C.Ham kickoff 65 yards to the Clem00, Touchback. Clemson drive starts at 03:15 1-10 Clem25 No Huddle-Shotgun #2 C.Klubnik pass complete short right to #80 B.Collins for 13 yards to the Clem38 (#7 A.Blades, Jr.), P27 out of bounds, 1ST DOWN. 1-10 Clem38 No Huddle-Shotgun #2 C.Klubnik pass complete short left to #22 C.Turner for 11 yards to the Clem49 (#0 C.Rivers), 1ST P28 DOWN. 1-10 Clem49 No Huddle-Shotgun #2 C.Klubnik pass complete short left to #22 C.Turner for 10 yards to the Duke41 (#3 B.Johnson), 1ST P29 DOWN. No Huddle-Shotgun #2 C.Klubnik sacked for loss of 2 yards to the Duke43 (#96 A.Hall), fumble by #2 C.Klubnik recovered 1-10 Duke41 by Clem #64 W.Parks at Duke45 #64 W.Parks return 0 yards to the Duke43 (#16 A.Peebles). 2-12 Duke43 No Huddle-Shotgun #2 C.Klubnik pass incomplete short right to #6 T.Brown QB hurried by #97 W.Williams. 3-12 Duke43 No Huddle-Shotgun #2 C.Klubnik pass complete short right to #1 W.Shipley for 4 yards to the Duke39 (#0 C.Rivers), out of bounds 4-8 Duke39 No Huddle-Shotgun #2 C.Klubnik pass incomplete short right to #1 W.Shipley broken up by #7 A.Blades, Jr.. . 7 plays, 36 yards, 01:24 Duke drive starts at 01:51 1-10 Duke39 No Huddle-Shotgun #9 J.Moore rush left for 21 yards gain to the Clem40 (#5 S.Covil Jr.), 1ST DOWN. R17 (01:41) Timeout by CLE. 1-10 Clem40 Kneel down by #13 R.Leonard at Clem42 for loss of 2 yards. 2-12 Clem42 Kneel down by #13 R.Leonard at Clem44 for loss of 2 yards.

POWERED BY genius sports



#### 3-14 Clem44 Kneel down by #13 R.Leonard at Clem45 for loss of 1 yard. 4 plays, 16 yards, 01:51

|         |       | Time  |   | 1st D | owns |   | Conve | ersions |         |           |           |
|---------|-------|-------|---|-------|------|---|-------|---------|---------|-----------|-----------|
| Summary | Score | Poss  | R | Р     | Х    | т | 3rd   | 4td     | Rushing | Passing   | Penalties |
| Clemson | 0     | 05:02 | 2 | 5     | 0    | 7 | 2-4   | 0-2     | 7-15    | 7-14-1-58 | 0-0       |
| Duke    | 15    | 09:58 | 4 | 1     | 0    | 5 | 2-4   | 0-0     | 14-84   | 3-3-0-18  | 2-20      |





0-8

0-15

| FOURTH QUARTER         |        |      |       |      |       |      |      |                 | Clem   |      |       |     | Duk   | e    |      |
|------------------------|--------|------|-------|------|-------|------|------|-----------------|--------|------|-------|-----|-------|------|------|
| Score                  |        |      |       |      |       |      |      |                 | 0      |      |       |     | 15    |      |      |
| FIRST DOWNS            |        |      |       |      |       |      |      |                 | 7      |      |       |     | 5     |      |      |
| RUSHES-YARDS (NE       | T)     |      |       |      |       |      |      |                 | 7-15   |      |       |     | 14-8  | 4    |      |
| PASSING YDS (NET)      | )      |      |       |      |       |      |      |                 | 58     |      |       |     | 18    |      |      |
| Passes Cmp-Att-Int     |        |      |       |      |       |      |      |                 | 7-14-1 |      |       |     | 3-3-( | )    |      |
| TOTAL OFFENSE PL       | AYS-YA | RDS  |       |      |       |      |      |                 | 21-73  |      |       |     | 17-10 | )2   |      |
| Fumble Returns-Yards   | 6      |      |       |      |       |      |      |                 | 0-0    |      |       |     | 1-55  | 5    |      |
| Punt Returns-Yards     |        |      |       |      |       |      |      |                 | 0-0    |      |       |     | 0-0   |      |      |
| Kickoff Returns-Yards  |        |      |       |      |       |      |      |                 | 0-0    |      |       |     | 0-0   |      |      |
| Interception Returns-Y | 'ards  |      |       |      |       |      |      |                 | 0-0    |      |       |     | 1-0   |      |      |
| Punts (Number-Avg)     |        |      |       |      |       |      |      |                 | 0-0.0  |      |       |     | 1-70. | 0    |      |
| Fumbles-Lost           |        |      |       |      |       |      |      |                 | 2-1    |      |       |     | 0-0   |      |      |
| Penalties-Yards        |        |      |       |      |       |      |      |                 | 0-0    |      |       |     | 2-20  | )    |      |
| Possession Time        |        |      |       |      |       |      |      |                 | 05:02  |      |       |     | 09:5  | 8    |      |
| Third-Down Conversio   | ns     |      |       |      |       |      |      |                 | 2 of 4 |      |       |     | 2 of  | 4    |      |
| Fourth-Down Conversion | ions   |      |       |      |       |      |      |                 | 0 of 2 |      |       |     | 0 of  | 0    |      |
| Red-Zone Scores-Cha    | inces  |      |       |      |       |      |      |                 | 0-0    |      |       |     | 1-1   |      |      |
|                        |        | CLEN | ISON  |      |       |      |      |                 |        | DUI  | ΚE    |     |       |      |      |
| Rushing                | No.    | Gain | Loss  | Net  | TD    | Lg   | Avg  | Rushing         | No.    | Gain | Loss  | Net | TD    | Lg   | Avg  |
| Cade Klubnik           | 3      | 13   | 2     | 11   | 0     | 8    | 3.7  | Jordan Waters   | 5      | 44   | 2     | 42  | 1     | 36   | 8.4  |
| Will Shipley           | 2      | 10   | 0     | 10   | 0     | 9    | 5.0  | Jaquez Moore    | 4      | 35   | 0     | 35  | 1     | 21   | 8.8  |
| Walker Parks           | 0      | 0    | 0     | 0    | 0     | 0    | 0.0  | Riley Leonard   | 2      | 12   | 0     | 12  | 0     | 11   | 6.0  |
| Phil Mafah             | 2      | 5    | 11    | -6   | 0     | 5    | -3.0 | TEAM            | 3      | 0    | 5     | -5  | 0     | 0    | -1.7 |
| Passing                | C-A    | -1   | Yds   | TD   | Lor   | ng   | Sack | Passing         | C-A-I  | ۱    | ′ds   | TD  | Long  | 9    | Sack |
| Cade Klubnik           | 7-14   | -1   | 58    | 0    | 13    | }    | 1    | Riley Leonard   | 3-3-0  |      | 18    | 0   | 12    |      | 0    |
| Receiving              | TAR    | No.  | Yard  | s YA | AC    | TD   | Long | Receiving       | TAR    | No.  | Yards | s Y | AC    | TD   | Long |
| Will Shipley           | 6      | 3    | 18    | 2    | 1     | 0    | 11   | Jalon Calhoun   | 2      | 2    | 6     |     | 5     | 0    | 7    |
| Cole Turner            | 2      | 2    | 21    | 1    | 1     | 0    | 11   | Jordan Waters   | 1      | 1    | 12    | 1   | 7     | 0    | 12   |
| Beaux Collins          | 1      | 1    | 13    | 1    | 1     | 0    | 13   |                 |        |      |       |     |       |      |      |
| Antonio Williams       | 3      | 1    | 6     | 1    | 1     | 0    | 6    |                 |        |      |       |     |       |      |      |
| Punting                | No.    | Yds  | Avg   | Lor  | ng    | In20 | ТВ   | Punting         | No.    | Yds  | Avg   | Lo  | ng    | In20 | тв   |
|                        |        |      |       |      |       |      |      | Porter Wilson   | 1      | 70   | 70.0  | 7   | 0     | 0    | 1    |
| Punt Returns           | No.    |      | Yards |      | TD    | L    | .ong | Punt Returns    | No.    |      | Yards |     | TD    | L    | ong  |
| Kick Returns           | No.    |      | Yards |      | TD    | L    | .ong | Kick Returns    | No.    |      | Yards |     | TD    | L    | ong  |
| Tackles                | UA     | Α    | Total | :    | Sacks | 6    | TFL  | Tackles         | UA-/   | A    | Total |     | Sacks |      | TFL  |
| Jeremiah Trotter Jr.   | 2-2    | 2    | 4     |      | 0.0   |      | 0.5  | Aaron Hall      | 1-1    |      | 2     |     | 1.0   |      | 1.0  |
| Andrew Mukuba          | 1-     |      | 2     |      | 0.0   |      | 0.5  | Chandler Rivers | 2-0    |      | 2     |     | 0.0   |      | 0.0  |
| Barrett Carter         | 2-0    | )    | 2     |      | 0.0   |      | 1.0  | Dorian Mausi    | 0-2    |      | 2     |     | 0.0   |      | 0.0  |
| Cade Klubnik           | 1-(    | )    | 1     |      | 0.0   |      | 0.0  | Jaylen Stinson  | 0-2    |      | 2     |     | 0.0   |      | 0.0  |
|                        |        |      |       |      |       |      |      |                 |        |      |       |     |       |      | V-H  |

4th 10:33 Duke - #9 J.Moore 9 yd rush (#5 J.Calhoun pass from #13 R.Leonard), 6-33, 03:53

4th 03:15 Duke - #7 J.Waters 36 yd rush (#29 T.Pelino kick), 4-49, 01:46

