SCORE BY QUARTERS

| Team | 1st | 2nd | 3rd | 4th | Total |
|------------|-----|-----|-----|-----|-------|
| Miami (FL) | 0 | 0 | 3 | 7 | 10 |
| Clemson | 14 | 10 | 2 | 14 | 40 |

SCORING SUMMARY

| Qtr | Time | Scoring Play | V-H |
|-----|-------|---|-------|
| 1st | | CLE - #84 D.Allen 7 yd pass from #5 D.Uiagalelei (#29 B.Potter kick), 12-75, 05:34 | 0-7 |
| 1st | | CLE - #5 D.Uiagalelei 8 yd rush (#29 B.Potter kick), 9-57, 03:34 | 0-14 |
| 2nd | 10:22 | CLE - #40 L.Price 3 yd pass from #5 D.Uiagalelei (#29 B.Potter kick), 6-27, 02:45 | 0-21 |
| 2nd | 00:00 | CLE - #29 B.Potter 32 yd FG, 14-76, 04:46 | 0-24 |
| 3rd | 05:55 | MIA - #30 A.Borregales 44 yd FG, 6-32, 02:38 | 3-24 |
| 3rd | 01:34 | CLE - #23 T.Pride Jr. SAFETY, 00:27 | 3-26 |
| 4th | 13:45 | MIA - #18 K.Brantley 1 yd pass from #13 J.Garcia (#30 A.Borregales kick), 3-10, 01:03 | 10-26 |
| 4th | 04:40 | CLE - #1 W.Shipley 3 yd rush (#29 B.Potter kick), 8-86, 04:47 | 10-33 |
| 4th | 00:16 | CLE - #7 K.Pace 1 yd rush (#41 J.Weitz kick), 7-36, 03:40 | 10-40 |

TIME DETAILS

Kickoff time: 03:36 PM End of Game: 06:57 PM Total elapsed: 03:20

OFFICIALS

Referee: Marcus Woods Umpire: Danny Worrell Linesman: Troy Gray Line judge: Jim Casey Back judge: Keith Parham Field judge: Ryan Flynn Side judge: Rick Santilli Center judge: Ryan Wingers Replay Official: Rusty Acree

WEATHER

Weather: Sunny 56 F Wind: South West 10 mph



FULL GAME

MIAMI (FL)

| RUSHING | No. | Gain | Loss | Net | TD | Lg | Avg |
|-------------------|-----|------|------|-----|----|----|------|
| Jacurri Brown | 10 | 56 | 34 | 22 | 0 | 40 | 2.2 |
| Henry Parrish Jr. | 4 | 12 | 0 | 12 | 0 | 8 | 3.0 |
| Jaylan Knighton | 8 | 13 | 3 | 10 | 0 | 6 | 1.2 |
| Jake Garcia | 2 | 0 | 14 | -14 | 0 | 0 | -7.0 |
| Totals: | 24 | 81 | 51 | 30 | 0 | 40 | 1.2 |

| PASSING | | C-A | -1 | Yds | TI | D L | ong | Sack |
|------------------|---------|------|----|-------|----|-----|-----|------|
| Jacurri Brown | | 6-13 | -1 | 53 | 0 |) | 27 | 3 |
| Jake Garcia | | 3-5- | 0 | 15 | 1 | | 8 | 2 |
| | Totals: | 9-18 | -1 | 68 | 1 | | 27 | 5 |
| RECEIVING | | TAR | No | . Yaı | ds | YAC | TD | Long |
| Will Mallory | | 5 | 4 | 4 | 2 | 35 | 0 | 27 |
| Colbie Young | | 6 | 4 | 2 | 5 | 3 | 0 | 13 |
| Kahlil Brantley | | 1 | 1 | 1 | | 0 | 1 | 1 |
| Xavier Restrepo | | 2 | 0 | (|) | 0 | 0 | 0 |
| Jacolby George | | 1 | 0 | (|) | 0 | 0 | 0 |
| Jakai Clark | | 1 | 0 | (|) | 0 | 0 | 0 |
| Frank Ladson Jr. | | 1 | 0 | (|) | 0 | 0 | 0 |
| Jaleel Skinner | | 1 | 0 | (|) | 0 | 0 | 0 |
| | Totals: | 18 | 9 | 6 | 8 | 38 | 1 | 27 |

| PUNTING | | | No. | Yds | Avg | Lo | ng | In20 | ТВ |
|----------------|-----|------|-----|-----|--------|----|----|--------|----|
| Lou Hedley | | | 6 | 305 | 50.8 | 6 | 1 | 3 | 0 |
| | Tot | als: | 6 | 305 | 50.8 | 6 | 1 | 3 | 0 |
| RETURNS | | Punt | | H | Cickof | f | lı | nterce | pt |
| | No | Yds | Lg | No | Yds | Lg | No | Yds | Lg |
| Brashard Smith | 0 | 0 | 0 | 2 | 58 | 37 | 0 | 0 | 0 |
| DJ Ivey | 0 | 0 | 0 | 0 | 0 | 0 | 1 | 0 | 0 |
| Totals: | | | | | | 37 | | | |

| FIELD GOALS | Qtr | Time | Dist | Result |
|-------------------|-----|-------|------|--------|
| Andres Borregales | 3rd | 05:55 | 44 | GOOD |

| KICKOFFS | No. | Yard | s . | Avg | ТВ | ОВ |
|-------------------|------|------|-----|------|----|-------|
| Andres Borregales | 4 | 241 | | 60.2 | 2 | 0 |
| ALL-PURPOSE | Rush | Rcv | KR | PR | IR | Total |
| Brashard Smith | 0 | 0 | 58 | 0 | 0 | 58 |
| Will Mallory | 0 | 42 | 0 | 0 | 0 | 42 |
| Colbie Young | 0 | 25 | 0 | 0 | 0 | 25 |
| Jacurri Brown | 22 | 0 | 0 | 0 | 0 | 22 |
| ELIMDI EC | • | • | | | | |

FUMBLES

Miami (FL) - Jake Garcia 1-1

Clemson - Jake Briningstool 1-0, Will Shipley 1-0, Davis Allen 1-1, DJ Uiagalelei 1-1, Antonio Williams 1-0

CLEMSON

| RUSHING | | | No. | Ga | ain | Los | s | Net | TD |) L | g | Avg |
|-----------------------------------|-------|------|-----|-----------------|------------|------|------|------|----|------|----------|----------|
| DJ Uiagalelei | | | 17 | 1 | 10 | 21 | | 89 | 1 | 2 | 7 | 5.2 |
| Will Shipley | | | 17 | 6 | 3 | 2 | | 61 | 1 | 1- | 4 | 3.6 |
| Phil Mafah | | | 6 | 2 | 25 | 1 | | 24 | 0 | 8 | 3 | 4.0 |
| Cade Klubnik | | | 2 | 2 | 20 | 0 | | 20 | 0 | 1: | 2 | 10.0 |
| Kobe Pace | | | 5 | | 8 | 1 | | 7 | 1 | 4 | Ļ | 1.4 |
| | Total | s: | 47 | 2 | 26 | 25 | 1 | 201 | 3 | 2 | 7 | 4.3 |
| PASSING | | | (| C-A | -1 | Yds | S | TD | L | ong | 5 | Sack |
| DJ Uiagalelei | | | 23 | 3-35 | 5-1 | 233 | 3 | 2 | | 49 | | 3 |
| Cade Klubnik | | | 2 | 2-2- | 0 | 13 | | 0 | | 8 | | 0 |
| | Tot | als: | 2 | 5-37 | 7-1 | 246 | 3 | 2 | | 49 | | 3 |
| RECEIVING | | | TA | \R | No. | Ya | rds | Y | 4C | TD | L | ong |
| Antonio Williams | | | 6 | 6 | 5 | ; | 39 | 2 | 6 | 0 | | 14 |
| Davis Allen | | | 5 | 5 | 4 | (| 35 | 1 | 3 | 1 | | 17 |
| Jake Briningstool | | | 5 | 5 | 3 | , | 57 | 4 | 8 | 0 | | 49 |
| Will Shipley | | | 4 | 1 | 3 | | 14 | 1 | 4 | 0 | | 9 |
| Brannon Spector | | | 3 | 3 | 2 | | 18 | (|) | 0 | | 12 |
| Drew Swinney | | | 2 | 2 | 2 | | 13 | 1 | 2 | 0 | | 8 |
| Adam Randall | | | 3 | 3 | 1 | | 18 | (|) | 0 | | 18 |
| Phil Mafah | | | 1 | | 1 | | 17 | 1 | 7 | 0 | | 17 |
| Joseph Ngata | | | 2 | 2 | 1 | | 13 | , | 9 | 0 | | 13 |
| Kobe Pace | | | 1 | | 1 | | 10 | (| ŝ | 0 | | 10 |
| Cole Turner | | | 1 | | 1 | | 9 | (|) | 0 | | 9 |
| Luke Price | | | 1 | - | 1 | | 3 | (|) | 1 | | 3 |
| | Tot | als: | 3 | 4 | 25 | | 46 | | 45 | 2 | | 49 |
| PUNTING | | | No | | Yds | | vg | Lo | | ln2 | 0 | ТВ |
| Aidan Swanson | | | 3 | | 125 | - | 1.7 | 5 | | 1 | | 0 |
| | Tot | | | } | 125 | | 1.7 | 5 | 1 | 1 | | 0 |
| RETURNS | | Pu | | | | Kicl | | | | Inte | | - |
| | No | Yd | | -g | No | Yc | | Lg | No | | ds | Lg |
| Antonio Williams | 4 | 36 | | 18 | 0 | 0 | | 0 | 0 | | 0 | 0 |
| Will Shipley | 0 | 0 | | 0 | 1 | 2 | | 24 | 0 | | 0 | 0 |
| Jalyn Phillips | 0 | 0 | | 0 | 0 | (| _ | 0 | 1 | _ | 2 | 2 |
| Totals: | 4 | 36 | - 1 | 18 | 1 | 2 | 4 | 24 | 1 | | 2 | 2 |
| FIELD GOALS | | | т — |)tr | 1 | ime | | Dist | | | esi | |
| B.T. Potter | | | | nd | | 0:00 | | 32 | | | 00 | |
| B.T. Potter | | | | rd | | 8:33 | | 59 | | | SS | ED |
| KICKOFFS | | | N | | | ards | | Avg | | ТВ | _ | ОВ |
| B.T. Potter | | | | 3 . . | | 389 | | 64.8 | | 4 | | 0 |
| ALL-PURPOSE | | | _ | ısh | _ | | KR | | - | IR | <u> </u> | Total |
| Will Shipley | | | | 61 20 | 1. | | 24 | | | 0 | | 99 |
| DJ Uiagalelei Antonio Williams | | | | 39 | 0 | | 0 | (| | 0 | | 89 75 |
| | | | | 0 | 3 | | 0 | 3 | | 0 | | 75 57 |
| Jake Briningstool | | | | 0 | 5 | 1 | 0 | (| , | 0 | | 57 |



| 6 | 27 |
|--------|---|
| | 21 |
| 2 | 13 |
| 3 | 12 |
| 1 | 2 |
| 30 | 201 |
| 24 | 47 |
| 1.2 | 4.3 |
| 0 | 3 |
| 81 | 226 |
| 51 | 25 |
| 68 | 246 |
| 9-18-1 | 25-37-1 |
| | 6.6 |
| | 9.8 |
| 1 | 2 |
| | 447 |
| | 84 |
| | 5.3 |
| | 5-2 |
| | 2-19 |
| | 3-125 |
| | 41.7 |
| | 41.7 |
| | 1 |
| | 1 |
| | 0 |
| | 2 |
| • | 6-389 |
| | 64.8 |
| | 38.5 |
| | 4 |
| | 0 |
| | 4-36-0 |
| | 9.0 |
| | 1-24-0 |
| | 24.0 |
| | 1-2-0 |
| | 0-0-0 |
| | 0 |
| | 38:15 |
| | 11:01 |
| | 09:56 |
| | 07:18 |
| | |
| | 10:00 14-19 |
| | 0-0 |
| | 0-0 6-6 |
| | |
| | 5-6 |
| | 1-6 |
| | 5-48 |
| | 5-5 |
| | 0-0 |
| | 1-2 |
| | 14 |
| | 1 30 24 1.2 0 81 51 68 9-18-1 3.8 7.6 |



FULL GAME MIAMI (FL)

| # | Name | | Solo | Ast | Total | Sacks-Yds | TFL-Yds | FF | FR-Yds | Int-Yds | BrUp | Blks | QBH |
|----|-------------------|--------|------|-----|-------|-----------|---------|----|--------|---------|------|------|-----|
| 24 | Kamren Kinchens | | 9 | 4 | 13 | 0.0-0 | 1.0-1 | 1 | 0-0 | 0-0 | 2 | 0 | 0 |
| 0 | James Williams | | 7 | 2 | 9 | 0.0-0 | 0.0-0 | 0 | 0-0 | 0-0 | 0 | 0 | 0 |
| 40 | Caleb Johnson | | 5 | 4 | 9 | 0.0-0 | 0.0-0 | 1 | 0-0 | 0-0 | 0 | 0 | 0 |
| 31 | Wesley Bissainthe | | 7 | 1 | 8 | 0.0-0 | 0.0-0 | 0 | 0-0 | 0-0 | 0 | 0 | 0 |
| 90 | Akheem Mesidor | | 4 | 1 | 5 | 2.0-15 | 2.0-15 | 1 | 0-0 | 0-0 | 0 | 0 | 1 |
| 56 | Leonard Taylor | | 3 | 2 | 5 | 0.0-0 | 2.0-2 | 0 | 0-0 | 0-0 | 0 | 0 | 2 |
| 2 | Tyrique Stevenson | | 4 | 0 | 4 | 0.0-0 | 0.0-0 | 0 | 0-0 | 0-0 | 0 | 0 | 0 |
| 8 | DJ Ivey | | 3 | 1 | 4 | 0.0-0 | 0.0-0 | 0 | 1-1 | 1-0 | 1 | 0 | 0 |
| 23 | Te'Cory Couch | | 3 | 1 | 4 | 0.0-0 | 0.0-0 | 0 | 0-0 | 0-0 | 1 | 0 | 0 |
| 12 | Jahfari Harvey | | 3 | 1 | 4 | 1.0-6 | 1.0-6 | 0 | 0-0 | 0-0 | 0 | 0 | 0 |
| 91 | Jordan Miller | | 2 | 2 | 4 | 0.0-0 | 0.0-0 | 0 | 1-26 | 0-0 | 0 | 0 | 0 |
| 45 | Mitchell Agude | | 2 | 0 | 2 | 0.0-0 | 0.0-0 | 0 | 0-0 | 0-0 | 0 | 0 | 0 |
| 11 | Corey Flagg, Jr. | | 1 | 1 | 2 | 0.0-0 | 0.0-0 | 0 | 0-0 | 0-0 | 0 | 0 | 0 |
| 4 | Keontra Smith | | 1 | 1 | 2 | 0.0-0 | 0.0-0 | 0 | 0-0 | 0-0 | 0 | 0 | 0 |
| 6 | Darrell Jackson | | 0 | 2 | 2 | 0.0-0 | 0.0-0 | 0 | 0-0 | 0-0 | 1 | 0 | 0 |
| 5 | Daryl Porter Jr. | | 1 | 0 | 1 | 0.0-0 | 0.0-0 | 0 | 0-0 | 0-0 | 0 | 0 | 0 |
| 32 | Nyjalik Kelly | | 1 | 0 | 1 | 0.0-0 | 0.0-0 | 0 | 0-0 | 0-0 | 0 | 0 | 0 |
| 7 | Al Blades, Jr. | | 1 | 0 | 1 | 0.0-0 | 0.0-0 | 0 | 0-0 | 0-0 | 0 | 0 | 0 |
| 13 | Chantz Williams | | 0 | 1 | 1 | 0.0-0 | 0.0-0 | 0 | 0-0 | 0-0 | 0 | 0 | 0 |
| | 1 | Totals | 57 | 24 | 81 | 3.0-21 | 6.0-24 | 3 | 2-27 | 1-0 | 5 | 0 | 3 |

CLEMSON

| # Name 54 Jeremiah | Tuetter lu | Solo | Ast | | | | | | | | | |
|-----------------------|---------------|------|-----|-------|-----------|---------|----|--------|---------|------|------|-----|
| 54 Jeremiah | Trottor Ir | | ASI | Total | Sacks-Yds | TFL-Yds | FF | FR-Yds | Int-Yds | BrUp | Blks | QBH |
| 0 : 00:0::a. | i irotter Jr. | 7 | 2 | 9 | 1.0-15 | 1.0-15 | 0 | 0-0 | 0-0 | 1 | 0 | 0 |
| 1 Andrew I | Mukuba | 3 | 0 | 3 | 0.0-0 | 0.0-0 | 0 | 0-0 | 0-0 | 0 | 0 | 0 |
| 5 K.J. Hen | ry | 3 | 0 | 3 | 1.0-10 | 1.0-10 | 0 | 0-0 | 0-0 | 1 | 0 | 0 |
| 25 Jalyn Ph | illips | 2 | 1 | 3 | 0.0-0 | 0.0-0 | 0 | 0-0 | 1-2 | 0 | 0 | 0 |
| 6 Sheridan | Jones | 2 | 1 | 3 | 0.0-0 | 1.0-4 | 0 | 0-0 | 0-0 | 0 | 0 | 0 |
| 0 Barrett C | arter | 0 | 3 | 3 | 0.0-0 | 0.0-0 | 0 | 0-0 | 0-0 | 0 | 0 | 0 |
| 22 Trenton | Simpson | 2 | 0 | 2 | 2.0-14 | 2.0-14 | 1 | 0-0 | 0-0 | 0 | 0 | 1 |
| 98 Myles M | urphy | 1 | 1 | 2 | 0.0-0 | 1.0-3 | 0 | 0-0 | 0-0 | 0 | 0 | 0 |
| 33 Ruke Orl | norhoro | 1 | 1 | 2 | 0.0-0 | 0.0-0 | 0 | 0-0 | 0-0 | 0 | 0 | 0 |
| 9 R.J. Mic | kens | 1 | 1 | 2 | 0.0-0 | 0.0-0 | 0 | 0-0 | 0-0 | 1 | 0 | 0 |
| 55 Payton F | age | 1 | 0 | 1 | 0.0-0 | 0.0-0 | 0 | 0-0 | 0-0 | 0 | 0 | 0 |
| 20 Nate Wig | gins | 1 | 0 | 1 | 0.0-0 | 0.0-0 | 0 | 0-0 | 0-0 | 1 | 0 | 0 |
| 23 Toriano I | Pride Jr. | 1 | 0 | 1 | 1.0-9 | 1.0-9 | 0 | 0-0 | 0-0 | 0 | 0 | 0 |
| 5 DJ Uiaga | alelei | 1 | 0 | 1 | 0.0-0 | 0.0-0 | 0 | 0-0 | 0-0 | 0 | 0 | 0 |
| 10 Jeadyn L | ukus | 1 | 0 | 1 | 0.0-0 | 0.0-0 | 0 | 0-0 | 0-0 | 0 | 0 | 0 |
| 44 Cade De | nhoff | 1 | 0 | 1 | 0.0-0 | 0.0-0 | 0 | 0-0 | 0-0 | 0 | 0 | 0 |
| 30 Keith Ma | guire | 1 | 0 | 1 | 0.0-0 | 0.0-0 | 0 | 0-0 | 0-0 | 0 | 0 | 0 |
| 13 Tyler Da | vis | 0 | 1 | 1 | 0.0-0 | 0.0-0 | 0 | 0-0 | 0-0 | 0 | 0 | 2 |
| 7 Justin M | ascoll | 0 | 1 | 1 | 0.0-0 | 0.0-0 | 0 | 0-0 | 0-0 | 0 | 0 | 0 |
| 8 Tré Willia | ams | 0 | 0 | 0 | 0.0-0 | 0.0-0 | 0 | 1-0 | 0-0 | 0 | 0 | 0 |
| | Totals | 29 | 12 | 41 | 5.0-48 | 7.0-55 | 1 | 1-0 | 1-2 | 4 | 0 | 3 |



MIAMI (FL)

CLEMSON

| Pos | ## | OFFENSE | Pos | ## | OFFENSE |
|----------------------------------|--|---|--------------------------------|---|--|
| QB | 11 | Brown, Jacurri | WR | 0 | Williams, Antonio |
| TE | 23 | Skinner, Jaleel | RB | 1 | Shipley, Will |
| RB | 4 | Knighton, Jaylan | WR | 10 | Ngata, Joseph |
| OG | 50 | Seymore, Laurance | WR | 13 | Spector, Brannon |
| OL | 51 | Scaife, Jr., DJ | QB | 5 | Uiagalelei, DJ |
| OL | 53 | Clark, Jakai | OL | 56 | Putnam, Will |
| OL | 55 | Cooper, Anez | OL | 64 | Parks, Walker |
| OL | 74 | Campbell, Jr., John | OL | 71 | McFadden, Jordan |
| WR | 8 | Ladson Jr., Frank | OL | 74 | Tate, Marcus |
| TE | 85 | Mallory, Will | OL | 78 | Miller, Blake |
| WR | 88 | Young, Colbie | TE | 84 | Allen, Davis |
| | | | | | |
| Pos | ## | DEFENSE | Pos | ## | DEFENSE |
| Pos DB | ## 0 | DEFENSE Williams, James | Pos LB | ## 0 | DEFENSE Carter, Barrett |
| | | | | | |
| DB | 0 | Williams, James | LB | 0 | Carter, Barrett |
| DB LB | 0 11 | Williams, James Flagg, Jr., Corey | LB S | 0 | Carter, Barrett Mukuba, Andrew |
| DB LB DB | 0 11 2 | Williams, James Flagg, Jr., Corey Stevenson, Tyrique | LB S TK | 0 1 13 | Carter, Barrett Mukuba, Andrew Davis, Tyler |
| DB LB DB | 0 11 2 23 | Williams, James Flagg, Jr., Corey Stevenson, Tyrique Couch, Te'Cory | LB S TK CB | 0 1 13 20 | Carter, Barrett Mukuba, Andrew Davis, Tyler Wiggins, Nate |
| DB LB DB DB | 0 11 2 23 24 | Williams, James Flagg, Jr., Corey Stevenson, Tyrique Couch, Te'Cory Kinchens, Kamren | LB S TK CB LB | 0 1 13 20 22 | Carter, Barrett Mukuba, Andrew Davis, Tyler Wiggins, Nate Simpson, Trenton |
| DB LB DB DB DB LB | 0 11 2 23 24 31 | Williams, James Flagg, Jr., Corey Stevenson, Tyrique Couch, Te'Cory Kinchens, Kamren Bissainthe, Wesley | LB S TK CB LB S | 0 1 13 20 22 25 | Carter, Barrett Mukuba, Andrew Davis, Tyler Wiggins, Nate Simpson, Trenton Phillips, Jalyn |
| DB LB DB DB LB LB | 0 11 2 23 24 31 45 | Williams, James Flagg, Jr., Corey Stevenson, Tyrique Couch, Te'Cory Kinchens, Kamren Bissainthe, Wesley Agude, Mitchell | LB S TK CB LB S | 0 1 13 20 22 25 33 | Carter, Barrett Mukuba, Andrew Davis, Tyler Wiggins, Nate Simpson, Trenton Phillips, Jalyn Orhorhoro, Ruke |
| DB LB DB DB LB LB LB DL | 0 11 2 23 24 31 45 56 | Williams, James Flagg, Jr., Corey Stevenson, Tyrique Couch, Te'Cory Kinchens, Kamren Bissainthe, Wesley Agude, Mitchell Taylor, Leonard | LB S TK CB LB S TK DE | 0 1 13 20 22 25 33 5 | Carter, Barrett Mukuba, Andrew Davis, Tyler Wiggins, Nate Simpson, Trenton Phillips, Jalyn Orhorhoro, Ruke Henry, K.J. |

Miami (FL)

12-Smith, Brashard, 12-Harvey, Jahfari, 13-Williams, Chantz, 13-Garcia, Jake, 15-Williams, Avantae, 15-George, Jacolby, 16-Curtis, Malik, 18-Williams, Markeith, 18-Brantley, Kahlil, 21-Parrish Jr., Henry, 27-Balom, Brian, 29-Dunson, Isaiah, 30-Borregales, Andres, 32-Kelly, Nyjalik, 34-Ragone, Ryan, 4-Smith, Keontra, 40-Johnson, Caleb, 44-Moultrie, Antonio, 49-Napper, Mason, 5-Porter Jr., Daryl, 58-James, Clay, 7-Restrepo, Xavier, 7-Blades, Jr., Al, 86-Mammarelli, Dominic, 91-Miller, Jordan, 94-Hedley, Lou

Clemson

10-Lukus, Jeadyn, 11-Ennis, Sage, 12-Covil Jr., Sherrod, 14-Swint, Kevin, 17-Woodaz, Wade, 19-Capehart, DeMonte, 2-Klubnik, Cade, 22-Turner, Cole, 23-Pride Jr., Toriano, 26-Mafah, Phil, 27-Donnelly, Carson, 29-Potter, B.T., 30-Maguire, Keith, 34-Mason, Armon, 39-Swanson, Aidan, 39-McAtee, Bubba, 40-Price, Luke, 41-Weitz, Jonathan, 42-Bentley, LaVonta, 44-Denhoff, Cade, 45-Florenzo, Philip, 46-Carlton, Jesiah, 48-Cote, David, 53-Linthicum, Ryan, 55-Page, Payton, 58-Caspersen, Holden, 59-Pennington, Dietrick, 6-Williams, E.J., 7-Pace, Kobe, 7-Mascoll, Justin, 70-Leigh, Tristan, 73-Tucker, Bryn, 75-Howard, Trent, 76-Williams, John, 77-Mayes, Mitchell, 8-Williams, Tré, 8-Randall, Adam, 81-Swinney, Drew, 83-Earle, Hampton, 86-Herbstreit, Tye, 9-Mickens, R.J., 9-Briningstool, Jake, 90-Robinson, Jabriel, 97-Roberts, Andrew, 99-Williams, Greg



MIAMI (FL)

| | | | Drive | Started | | Drive | Ended | Consu | med |
|------|-----|-------|-------|-----------------|-------|-------|--------------|----------|-------|
| Team | Qtr | Spot | Time | Obtained | Spot | Time | How lost | PI - Yds | TOP |
| MIA | 1st | MIA25 | 09:26 | Kickoff | MIA18 | 07:39 | Punt | 37 | 01:47 |
| MIA | | MIA25 | 04:05 | Kickoff | MIA08 | 01:53 | Punt | 317 | 02:12 |
| MIA | 2nd | MIA13 | 14:54 | Punt | MIA24 | 13:07 | Interception | 4 - 11 | 01:47 |
| MIA | | MIA25 | 10:22 | Kickoff | MIA33 | 08:39 | Punt | 3 - 8 | 01:43 |
| MIA | | MIA38 | 06:20 | Punt | MIA38 | 04:46 | Punt | 3 - 0 | 01:34 |
| MIA | 3rd | MIA25 | 15:00 | Kickoff | CLE26 | 11:50 | Downs | 5 - 49 | 03:10 |
| MIA | | MIA42 | 08:33 | FieldGoalMissed | CLE26 | 05:55 | *FIELD GOAL | 6 - 32 | 02:38 |
| MIA | | MIA20 | 04:15 | Interception | MIA25 | 02:48 | Punt | 3 - 5 | 01:27 |
| MIA | | MIA09 | 02:01 | Fumble | MIA00 | 01:34 | *SAFETY | 19 | 00:27 |
| MIA | 4th | CLE10 | 14:48 | Fumble | CLE00 | 13:45 | *TOUCHDOWN | 3 - 10 | 01:03 |
| MIA | | MIA33 | 12:24 | Punt | MIA38 | 09:27 | Punt | 6 - 5 | 02:57 |
| MIA | | MIA38 | 04:32 | Kickoff | MIA36 | 03:56 | Fumble | 22 | 00:36 |
| MIA | | MIA21 | 00:10 | Kickoff | MIA21 | 00:00 | End of half | 1 - 0 | 00:10 |

| Miami (FL) | Q1 | Q2 | Q3 | Q4 | H1 | H2 | Total |
|------------------------|-------|-------|-------|-------|-------|-------|-------|
| Time of possession | 03:59 | 05:04 | 07:42 | 05:00 | 09:03 | 12:42 | 21:45 |
| 3rd down conversions | 0-2 | 1-3 | 0-3 | 2-3 | 1-5 | 2-6 | 3-11 |
| Average field position | MIA25 | MIA25 | MIA24 | MIA46 | MIA25 | MIA35 | MIA31 |
| 4th down conversions | 0-0 | 0-0 | 0-1 | 0-0 | 0-0 | 0-1 | 0-1 |

CLEMSON

| | | | Drive Sta | rted | | Drive | Ended | Consu | med |
|------|-----|-------|-----------|--------------|-------|-------|--------------|----------|-------|
| Team | Qtr | Spot | Time | Obtained | Spot | Time | How lost | PI - Yds | TOP |
| CLE | 1st | CLE25 | 15:00 | Kickoff | MIA00 | 09:26 | *TOUCHDOWN | 12 - 75 | 05:34 |
| CLE | | CLE43 | 07:39 | Punt | MIA00 | 04:05 | *TOUCHDOWN | 9 - 57 | 03:34 |
| CLE | | MIA49 | 01:53 | Punt | CLE50 | 14:54 | Punt | 31 | 01:59 |
| CLE | 2nd | MIA27 | 13:07 | Interception | MIA00 | 10:22 | *TOUCHDOWN | 6 - 27 | 02:45 |
| CLE | | CLE06 | 08:39 | Punt | CLE11 | 06:20 | Punt | 3 - 5 | 02:19 |
| CLE | | CLE09 | 04:46 | Punt | MIA15 | 00:00 | *FIELD GOAL | 14 - 76 | 04:46 |
| CLE | 3rd | CLE26 | 11:50 | Downs | MIA42 | 08:33 | Missed FG | 10 - 32 | 03:17 |
| CLE | | CLE25 | 05:55 | Kickoff | MIA47 | 04:15 | Interception | 4 - 28 | 01:40 |
| CLE | | CLE48 | 02:48 | Punt | MIA08 | 02:01 | Fumble | 2 - 44 | 00:47 |
| CLE | | CLE30 | 01:34 | Kickoff | CLE36 | 14:48 | Fumble | 5 - 6 | 01:46 |
| CLE | 4th | CLE28 | 13:38 | Kickoff | CLE30 | 12:24 | Punt | 3 - 2 | 01:14 |
| CLE | | CLE14 | 09:27 | Punt | MIA00 | 04:40 | *TOUCHDOWN | 8 - 86 | 04:47 |
| CLE | | MIA36 | 03:56 | Fumble | MIA00 | 00:16 | *TOUCHDOWN | 7 - 36 | 03:40 |

| Clemson | Q1 | Q2 | Q3 | Q4 | H1 | H2 | Total |
|------------------------|-------|-------|-------|-------|-------|-------|-------|
| Time of possession | 11:01 | 09:56 | 07:18 | 10:00 | 20:57 | 17:18 | 38:15 |
| 3rd down conversions | 4-5 | 3-5 | 4-5 | 3-4 | 7-10 | 7-9 | 14-19 |
| Average field position | CLE40 | CLE29 | CLE32 | CLE35 | CLE35 | CLE34 | CLE34 |
| 4th down conversions | 0-0 | 0-0 | 0-0 | 0-0 | 0-0 | 0-0 | 0-0 |



| | | | Drive | Started | | Drive | Ended | Consu | ned |
|------|-----|-------|-------|-----------------|-------|-------|--------------|----------|-------|
| Team | Qtr | Spot | Time | Obtained | Spot | Time | How lost | PI - Yds | TOP |
| CLE | 1st | CLE25 | 15:00 | Kickoff | MIA00 | 09:26 | *TOUCHDOWN | 12 - 75 | 05:34 |
| MIA | | MIA25 | 09:26 | Kickoff | MIA18 | 07:39 | Punt | 37 | 01:47 |
| CLE | | CLE43 | 07:39 | Punt | MIA00 | 04:05 | *TOUCHDOWN | 9 - 57 | 03:34 |
| MIA | | MIA25 | 04:05 | Kickoff | MIA08 | 01:53 | Punt | 317 | 02:12 |
| CLE | | MIA49 | 01:53 | Punt | CLE50 | 14:54 | Punt | 31 | 01:59 |
| MIA | 2nd | MIA13 | 14:54 | Punt | MIA24 | 13:07 | Interception | 4 - 11 | 01:47 |
| CLE | | MIA27 | 13:07 | Interception | MIA00 | 10:22 | *TOUCHDOWN | 6 - 27 | 02:45 |
| MIA | | MIA25 | 10:22 | Kickoff | MIA33 | 08:39 | Punt | 3 - 8 | 01:43 |
| CLE | | CLE06 | 08:39 | Punt | CLE11 | 06:20 | Punt | 3 - 5 | 02:19 |
| MIA | | MIA38 | 06:20 | Punt | MIA38 | 04:46 | Punt | 3 - 0 | 01:34 |
| CLE | | CLE09 | 04:46 | Punt | MIA15 | 00:00 | *FIELD GOAL | 14 - 76 | 04:46 |
| MIA | 3rd | MIA25 | 15:00 | Kickoff | CLE26 | 11:50 | Downs | 5 - 49 | 03:10 |
| CLE | | CLE26 | 11:50 | Downs | MIA42 | 08:33 | Missed FG | 10 - 32 | 03:17 |
| MIA | | MIA42 | 08:33 | FieldGoalMissed | CLE26 | 05:55 | *FIELD GOAL | 6 - 32 | 02:38 |
| CLE | | CLE25 | 05:55 | Kickoff | MIA47 | 04:15 | Interception | 4 - 28 | 01:40 |
| MIA | | MIA20 | 04:15 | Interception | MIA25 | 02:48 | Punt | 3 - 5 | 01:27 |
| CLE | | CLE48 | 02:48 | Punt | MIA08 | 02:01 | Fumble | 2 - 44 | 00:47 |
| MIA | | MIA09 | 02:01 | Fumble | MIA00 | 01:34 | *SAFETY | 19 | 00:27 |
| CLE | | CLE30 | 01:34 | Kickoff | CLE36 | 14:48 | Fumble | 5 - 6 | 01:46 |
| MIA | 4th | CLE10 | 14:48 | Fumble | CLE00 | 13:45 | *TOUCHDOWN | 3 - 10 | 01:03 |
| CLE | | CLE28 | 13:38 | Kickoff | CLE30 | 12:24 | Punt | 3 - 2 | 01:14 |
| MIA | | MIA33 | 12:24 | Punt | MIA38 | 09:27 | Punt | 6 - 5 | 02:57 |
| CLE | | CLE14 | 09:27 | Punt | MIA00 | 04:40 | *TOUCHDOWN | 8 - 86 | 04:47 |
| MIA | | MIA38 | 04:32 | Kickoff | MIA36 | 03:56 | Fumble | 22 | 00:36 |
| CLE | | MIA36 | 03:56 | Fumble | MIA00 | 00:16 | *TOUCHDOWN | 7 - 36 | 03:40 |
| MIA | | MIA21 | 00:10 | Kickoff | MIA21 | 00:00 | End of half | 1 - 0 | 00:10 |



P1

R2

R4

P5

1st Quarter

Miami (FL) wins toss and defers; CLE will receive; MIA will defend East end-zone. #30 A.Borregales kickoff 65 yards to the CLE00, Touchback.

Clemson drive starts at 15:00

- 1-10 CLE25 No Huddle-Shotgun #1 W.Shipley rush right for 1 yard gain to the CLE26 (#0 J.Williams).
- 2-9 CLE26 No Huddle-Shotgun #5 D.Uiagalelei pass complete short right to #84 D.Allen for 5 yards to the CLE31 (#31 W.Bissainthe).
- CLE31 No Huddle-Shotgun #5 D.Uiagalelei pass complete deep left to #10 J.Ngata for 13 yards to the CLE44 (#8 D.Ivey), 1ST 3-4 DOWN.
- 1-10 CLE44 No Huddle-Shotgun #1 W.Shipley rush left for 14 yards gain to the MIA42 (#23 T.Couch), out of bounds, 1ST DOWN.
- No Huddle-Shotgun #5 D. Uiagalelei pass incomplete short right. 1-10 MIA42
- 2-10 MIA42 No Huddle-Shotgun #5 D.Uiagalelei rush left for 7 yards gain to the MIA35 (#11 C.Flagg, Jr.; #31 W.Bissainthe).
- No Huddle-Shotgun #5 D.Uiagalelei pass complete deep middle to #0 A.Williams for 14 yards to the MIA21 (#2 P3 MIA35 3-3 T.Stevenson), 1ST DOWN.
- 1-10 MIA21 No Huddle-Shotgun #1 W.Shipley rush left for 8 yards gain to the MIA13 (#11 C.Flagg, Jr.).
- No Huddle-Shotgun #1 W.Shipley rush middle for 1 yard gain to the MIA12 (#12 J.Harvey). MIA13 2-2
- No Huddle-Shotgun #5 D.Uiagalelei rush middle for 2 yards gain to the MIA10 (#31 W.Bissainthe), 1ST DOWN. 3-1 MIA12
- MIA10 No Huddle-Shotgun #5 D.Uiagalelei rush middle for 3 yards gain to the MIA07 (#24 K.Kinchens; #56 L.Taylor). 1-G (09:31) Timeout by MIA.
- MIA07 No Huddle-Shotgun #5 D.Uiagalelei pass complete short middle to #84 D.Allen for 7 yards to the MIA00 TOUCHDOWN, clock 09:26, 1ST DOWN.
 - MIA03 #29 B.Potter kick attempt good (H: #81 D.Swinney, LS: #45 P.Florenzo)

Miami (FL) 0, Clemson 7.

12 plays, 75 yards, 05:34

#29 B.Potter kickoff 65 yards to the MIA00, Touchback.

Miami (FL) drive starts at 09:26

- 1-10 MIA25 No Huddle-Shotgun #4 J.Knighton rush middle for 2 yards gain to the MIA27 (#0 B.Carter; #98 M.Murphy).
- No Huddle-Shotgun #11 J.Brown pass incomplete short left to #7 X.Restrepo QB hurried by #22 T.Simpson. 2-8 MIA27
- MIA27 No Huddle-Shotgun #11 J.Brown rush right for 13 yards gain to the MIA40 (#25 J.Phillips), out of bounds PENALTY MIA 3-8 Personal Foul (#4 J.Knighton) 13 yards from MIA27 to MIA14. NO PLAY.
- 3-21 MIA14 No Huddle-Shotgun #4 J.Knighton rush middle for 4 yards gain to the MIA18 (#33 R.Orhorhoro).
- 4-17 MIA18 #94 L.Hedley punt 44 yards to the CLE38 #0 A.Williams return 5 yards to the CLE43 (#24 K.Kinchens).

Clemson drive starts at 07:39

- 1-10 CLE43 No Huddle-Shotgun #5 D.Uiagalelei pass incomplete short left to #84 D.Allen broken up by #24 K.Kinchens.
- 2-10 CLE43 No Huddle-Shotgun #5 D.Uiagalelei pass complete short right to #0 A.Williams for 7 yards to the CLE50 (#45 M.Agude).
- 3-3 CLE50 No Huddle-Shotgun #5 D. Uiagalelei pass complete short left to #1 W. Shipley for 5 yards to the MIA45 (#23 T. Couch), 1ST P6 DOWN.

3 plays, -7 yards, 01:47

- 1-10 MIA45 No Huddle-Shotgun #26 P.Mafah rush left for 7 yards gain to the MIA38 (#5 D.Porter Jr.), out of bounds.
- No Huddle-Shotgun #5 D.Uiagalelei pass complete deep right to #13 B.Spector for 12 yards to the MIA26 (#8 D.Ivey), 1ST 2-3 MIA38 P7 DOWN.
- 1-10 MIA26 No Huddle-Shotgun #5 D.Uiagalelei pass complete short left to #0 A.Williams for 2 yards to the MIA24 (#24 K.Kinchens).
- MIA24 No Huddle-Shotgun #5 D.Uiagalelei pass complete deep right to #26 P.Mafah for 17 yards to the MIAO7 (#24 K.Kinchens; P8 2-8 #40 C.Johnson), 1ST DOWN.
- No Huddle-Shotgun #26 P.Mafah rush left for 1 yard loss to the MIA08 (#24 K.Kinchens).
- MIA08 No Huddle-Shotgun #5 D.Uiagalelei rush middle for 8 yards gain to the MIA00 TOUCHDOWN, clock 04:05. MIA03 #29 B.Potter kick attempt good (H: #81 D.Swinney, LS: #45 P.Florenzo). 2-G

Miami (FL) 0, Clemson 14.

9 plays, 57 yards, 03:34

#29 B.Potter kickoff 65 yards to the MIA00, Touchback.

Miami (FL) drive starts at 04:05

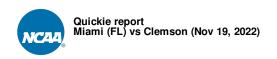
- 1-10 MIA25 No Huddle-Shotgun #4 J.Knighton rush middle for 3 yards loss to the MIA22 (#98 M.Murphy).
- 2-13 MIA22 No Huddle-Shotgun #4 J.Knighton rush middle for 1 yard gain to the MIA23 (#13 T.Davis; #33 R.Orhorhoro).
- No Huddle-Shotgun #11 J.Brown sacked for loss of 15 yards to the MIA08 (#54 J.Trotter Jr.). 3-12 MIA23
- 4-27 MIA08 #94 L.Hedley punt 54 yards to the CLE38 #0 A.Williams return 13 yards to the MIA49 (#24 K.Kinchens). 3 plays, -17 yards, 02:12

Clemson drive starts at 01:53

- 1-10 MIA49 No Huddle-Shotgun #1 W.Shipley rush left for 4 yards gain to the MIA45 (#24 K.Kinchens).
- No Huddle-Shotgun #1 W.Shipley rush middle for 1 yard gain to the MIA44 (#56 L.Taylor; #6 D.Jackson). 2-6 MIA45
- No Huddle-Shotgun #5 D.Uiagalelei sacked for loss of 6 yards to the MIA50 (#12 J.Harvey). 3-5 MIA44

| | | Time | | 1st D | owns | | Conve | ersions | | | |
|------------|-------|-------|---|-------|------|---|-------|---------|---------|-----------|------------------|
| Summary | Score | Poss | R | Р | X | Т | 3rd | 4td | Rushing | Passing | Penalties |
| Miami (FL) | 0 | 03:59 | 0 | 0 | 0 | 0 | 0-2 | 0-0 | 511 | 0-1-0-0 | 1-13 |
| Clemson | 14 | 11:01 | 2 | 6 | 0 | 8 | 4-5 | 0-0 | 13-49 | 9-11-0-82 | 0-0 |





Punting

No.

Yds

Avg

Long

In20

ТВ

| FIRST QUARTER | | | | | | | | | | MIA | | | | | CLE | | |
|-----------------------|----------|------|--------|-----|-----|----|-------|---|------------------|--------|------|------|------|------|--------|----|------|
| Score | | | | | | | | | | 0 | | | | | 14 | | |
| FIRST DOWNS | | | | | | | | | | 0 | | | | | 8 | | |
| RUSHES-YARDS (N | ET) | | | | | | | | | 511 | l | | | | 13-49 |) | |
| PASSING YDS (NET | Γ) | | | | | | | | | 0 | | | | | 82 | | |
| Passes Cmp-Att-Int | | | | | | | | | | 0-1-0 |) | | | | 9-11- |) | |
| TOTAL OFFENSE F | LAYS-YAI | RDS | | | | | | | | 611 | l | | | | 24-13 | 1 | |
| Fumble Returns-Yard | ds | | | | | | | | | 0-0 | | | | | 0-0 | | |
| Punt Returns-Yards | | | | | | | | | | 0-0 | | | | | 2-18 | | |
| Kickoff Returns-Yard | ls | | | | | | | | | 0-0 | | | | | 0-0 | | |
| Interception Returns- | -Yards | | | | | | | | | 0-0 | | | | | 0-0 | | |
| Punts (Number-Avg) | | | | | | | | | | 2-49. | 0 | | | | 0-0.0 |) | |
| Fumbles-Lost | | | | | | | | | | 0-0 | | | | | 0-0 | | |
| Penalties-Yards | | | | | | | | | | 1-13 | 3 | | | | 0-0 | | |
| Possession Time | | | | | | | | | | 03:59 | 9 | | | | 11:01 | | |
| Third-Down Conversi | ons | | | | | | | | | 0 of 2 | 2 | | | | 4 of 5 | 5 | |
| Fourth-Down Conver | sions | | | | | | | | | 0 of (| 0 | | | | 0 of 0 |) | |
| Red-Zone Scores-Ch | ances | | | | | | | | | 0-0 | | | | | 2-2 | | |
| | ı | MIAM | l (FL) | | | | | | | | | CLEN | ISON | | | | |
| Rushing | No. | Gain | Loss | Net | TD | Lg | Avg | | Rushing | 1 | No. | Gain | Loss | Net | TD | Lg | Avg |
| Jaylan Knighton | 4 | 7 | 3 | 4 | 0 | 4 | 1.0 | | Will Shipley | | 6 | 29 | 0 | 29 | 0 | 14 | 4.8 |
| Jacurri Brown | 1 | 0 | 15 | -15 | 0 | 0 | -15.0 | | DJ Uiagalelei | | 5 | 20 | 6 | 14 | 1 | 8 | 2.8 |
| | | | | | | | | | Phil Mafah | | 2 | 7 | 1 | 6 | 0 | 7 | 3.0 |
| Passing | C-A-I | Y | /ds | TD | Lon | g | Sack | | Passing | | C-A | -I | Yds | TD | Lon | g | Sack |
| Jacurri Brown | 0-1-0 | | 0 | 0 | 0 | | 1 | - | DJ Uiagalelei | | 9-11 | -0 | 82 | 1 | 17 | | 1 |
| Receiving | TAR | No. | Yard | s Y | AC | TD | Long | | Receiving | • | TAR | No. | Yard | s YA | C | TD | Long |
| Xavier Restrepo | 1 | 0 | 0 | | 0 | 0 | 0 | | Antonio Williams | | 3 | 3 | 23 | 1 | 5 | 0 | 14 |
| | | | | | | | | | Davis Allen | | 3 | 2 | 12 | (|) | 1 | 7 |
| | | | | | | | | | Phil Mafah | | 1 | 1 | 17 | 1 | 7 | 0 | 17 |

| | | | 9 | 9 | | | | | |
|----------------------|--------------|---------|-------------|---------------|---------------|----------------------|------|-------|-------|
| Lou Hedley | 2 | 98 | 49.0 | 54 | 0 0 | | | | |
| Punt Returns | No. | | Yards | TD | Long | Punt Returns | No. | Yards | TD |
| | | | | | | Antonio Williams | 2 | 18 | 0 |
| Kick Returns | No. | | Yards | TD | Long | Kick Returns | No. | Yards | TD |
| Tackles | UA-A | | Total | Sacks | TFL | Tackles | UA-A | Total | Sacks |
| Kamren Kinchens | 5-2 | | 7 | 0.0 | 1.0 | Myles Murphy | 1-1 | 2 | 0.0 |
| Wesley Bissainthe | 2-1 | | 3 | 0.0 | 0.0 | Ruke Orhorhoro | 1-1 | 2 | 0.0 |
| Corey Flagg, Jr. | 1-1 | | 2 | 0.0 | 0.0 | Barrett Carter | 0-1 | 1 | 0.0 |
| DJ Ivey | 2-0 | | 2 | 0.0 | 0.0 | Jeremiah Trotter Jr. | 1-0 | 1 | 1.0 |
| Qtr Time Scoring F | Play | | | | | | | | |
| 1st 09:26 CLE - #84 | D.Allen 7 | yd pa | ss from # | 5 D.Uiagalele | ei (#29 B.Pot | kick), 12-75, 05:34 | | | |
| 1st 04:05 CLE - #5 I | D. Uiagalele | ei 8 yc | l rush (#29 | B.Potter kid | ck), 9-57, 03 | | | | |
| | | | | | | | | | |

Joseph Ngata

Punting

1

Yds

1

No.

13

Avg

9

Long

0

In20

13

ТВ



R9

R11

P13

R14

R15

2nd Quarter

4-11 CLE50 #39 A.Swanson punt 37 yards to the MIA13 fair catch by #15 J.George at MIA13.

3 plays, -1 yards, 01:59

Miami (FL) drive starts at 14:54

- 1-10 MIA13 No Huddle-Shotgun #11 J.Brown rush right for 3 yards gain to the MIA16 (#54 J.Trotter Jr.).
- 2-7 MIA16 No Huddle-Shotgun #21 H.Parrish Jr. rush middle for 3 yards gain to the MIA19 (#55 P.Page).
- No Huddle-Shotgun #11 J.Brown pass complete short left to #85 W.Mallory for 5 yards to the MIA24 (#54 J.Trotter Jr.), 1ST MIA19 DOWN.
- 1-10 MIA24 No Huddle-Shotgun #11 J.Brown pass intercepted by #25 J.Phillips at MIA29 broken up by #9 R.Mickens #25 J.Phillips return 2 yards to the MIA27, End Of Play.

4 plays, 11 yards, 01:47

Clemson drive starts at 13:07

- 1-10 MIA27 No Huddle-Shotgun #5 D.Uiagalelei pass complete short middle to #0 A.Williams for 6 yards to the MIA21 (#0 J.Williams).
- 2-4 MIA21 No Huddle-Shotgun #26 P.Mafah rush left for 8 yards gain to the MIA13 (#0 J.Williams; #4 K.Smith), 1ST DOWN.
- No Huddle-Shotgun #5 D. Uiagalelei rush middle for 0 yards to the MIA13 (#12 J.Harvey; #6 D.Jackson) 1-10 MIA13
- No Huddle-Shotgun #5 D.Uiagalelei pass incomplete short right to #9 J.Briningstool QB hurried by #56 L.Taylor. 2-10 MIA13
- 3-10 MIA13 No Huddle-Shotgun #5 D.Uiagalelei pass complete short middle to #7 K.Pace for 10 yards to the MIA03 (#2 T.Stevenson), P10 1ST DOWN.
- 1-G MIA03 No Huddle #5 D.Uiagalelei pass complete short left to #40 L.Price for 3 yards to the MIA00 TOUCHDOWN, clock 10:22.

MIA03 #29 B.Potter kick attempt good (H: #81 D.Swinney, LS: #45 P.Florenzo).

Miami (FL) 0, Clemson 21.

6 plays, 27 yards, 02:45

#29 B.Potter kickoff 65 yards to the MIA00, Touchback. Miami (FL) drive starts at 10:22

- 1-10 MIA25 No Huddle-Shotgun #11 J.Brown pass incomplete short right to #15 J.George. 2-10 MIA25 No Huddle-Shotgun #21 H.Parrish Jr. rush right for 0 yards to the MIA25 (#54 J.Trotter Jr.).
- 3-10 MIA25 No Huddle-Shotgun #11 J.Brown pass complete short right to #88 C.Young for 8 yards to the MIA33 (#20 N.Wiggins).
- MIA33 #94 L.Hedley punt 61 yards to the CLE06. 4-2

3 plays, 8 yards, 01:43

Clemson drive starts at 08:39

- 1-10 CLE06 No Huddle-Shotgun #1 W.Shipley rush left for 4 yards gain to the CLE10 (#90 A.Mesidor).
- 2-6 CLE10 No Huddle #26 P.Mafah rush left for 4 yards gain to the CLE14 (#31 W.Bissainthe).
- CLE14 No Huddle-Shotgun #5 D.Uiagalelei rush middle for 1 yard gain to the CLE15 (#90 A.Mesidor). 3-2
- CLE15 PENALTY CLE Delay Of Game 4 yards from CLE15 to CLE11.
- CLE11 #39 A.Swanson punt 51 yards to the MIA38.

3 plays, 5 yards, 02:19

Miami (FL) drive starts at 06:20

- 1-10 MIA38 No Huddle-Shotgun #11 J.Brown pass complete short left to #85 W.Mallory for 4 yards to the MIA42 (#25 J.Phillips).
- No Huddle-Shotgun #11 J.Brown pass complete short left to #88 C.Young for 4 yards loss to the MIA38 (#6 S.Jones). 2-6 MIA42
- No Huddle-Shotgun #11 J.Brown pass incomplete short right to #7 X.Restrepo QB hurried by #13 T.Davis. 3-10 MIA38
- 4-10 MIA38 #94 L.Hedley punt 53 yards to the CLE09.

3 plays, 0 yards, 01:34

Clemson drive starts at 04:46

- 1-10 CLE09 No Huddle-Shotgun #5 D.Uiagalelei pass complete short right to #1 W.Shipley for 9 yards to the CLE18 (#2 T.Stevenson), out of bounds.
- 2-1 CLE18 No Huddle-Shotgun #1 W.Shipley rush left for 4 yards gain to the CLE22 (#24 K.Kinchens; #90 A.Mesidor), 1ST DOWN.
- 1-10 CLE22 No Huddle-Shotgun #5 D.Uiagalelei pass complete short left to #13 B.Spector for 6 yards to the CLE28 (#0 J.Williams), out X12
- of bounds PENALTY MIA Personal Foul (#0 J.Williams) 15 yards from CLE28 to CLE43, 1ST DOWN.
- 1-10 CLE43 No Huddle-Shotgun #5 D.Uiagalelei pass complete deep left to #8 A.Randall for 18 yards to the MIA39, out of bounds at MIA39, 1ST DOWN.
- 1-10 MIA39 No Huddle-Shotgun #26 P.Mafah rush middle for 4 yards gain to the MIA35 (#12 J.Harvey).
- 2-6 MIA35 No Huddle-Shotgun #5 D.Uiagalelei pass incomplete short left to #9 J.Briningstool broken up by #6 D.Jackson.
- 3-6 MIA35 No Huddle-Shotgun #5 D.Uiagalelei rush middle for 16 yards gain to the MIA19 (#2 T.Stevenson), out of bounds, 1ST DOWN.
- 1-10 MIA19 No Huddle-Shotgun #1 W.Shipley rush middle for 4 yards gain to the MIA15 (#0 J.Williams; #91 J.Miller).
- 2-6 MIA15 No Huddle-Shotgun #5 D. Uiagalelei rush middle for 4 yards gain to the MIA11 (#91 J.Miller).

(01:23) Timeout by CLE.

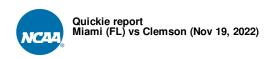
- 3-2 MIA11 No Huddle-Shotgun #7 K.Pace rush left for 4 yards gain to the MIA07 (#40 C.Johnson; #24 K.Kinchens), 1ST DOWN.
- No Huddle-Shotgun #7 K.Pace rush middle for 0 yards to the MIA07 (#45 M.Agude). 1-G MIA07
- 2-G MIA07 No Huddle-Shotgun #5 D.Uiagalelei pass incomplete short left to #0 A.Williams broken up by #23 T.Couch.
- No Huddle-Shotgun #5 D.Uiagalelei sacked for loss of 8 yards to the MIA15 (#90 A.Mesidor). 3-G MIA07
- (00:02) Timeout by CLE.
- MIA15 #29 B.Potter field goal attempt from 32 yards GOOD (H: #81 D.Swinney, LS: #45 P.Florenzo), clock 00:00.

Miami (FL) 0, Clemson 24.

14 plays, 76 yards, 04:46

| | | Time | | 1st D | owns | | Conve | ersions | | | |
|------------|-------|-------|---|-------|------|---|-------|---------|---------|----------|------------------|
| Summary | Score | Poss | R | Р | X | Т | 3rd | 4td | Rushing | Passing | Penalties |
| Miami (FL) | 0 | 05:04 | 0 | 1 | 0 | 1 | 1-3 | 0-0 | 3-6 | 4-7-1-13 | 1-15 |
| Clemson | 10 | 09:56 | 4 | 2 | 1 | 7 | 3-5 | 0-0 | 13-45 | 6-9-0-52 | 1-4 |





| SECOND QUARTER | } | | | | | | | | MIA | | | | CLE | | |
|-----------------------|---------|------|--------|-----|------|----|------|---------------|--------|------|------|-----|--------|----|------|
| Score | | | | | | | | | 0 | | | | 10 | | |
| FIRST DOWNS | | | | | | | | | 1 | | | | 7 | | |
| RUSHES-YARDS (N | ET) | | | | | | | | 3-6 | | | | 13-45 | | |
| PASSING YDS (NET | Γ) | | | | | | | | 13 | | | | 52 | | |
| Passes Cmp-Att-Int | | | | | | | | | 4-7-1 | | | | 6-9-0 | | |
| TOTAL OFFENSE P | LAYS-YA | RDS | | | | | | | 10-19 | | | | 22-97 | | |
| Fumble Returns-Yard | ds | | | | | | | | 0-0 | | | | 0-0 | | |
| Punt Returns-Yards | | | | | | | | | 0-0 | | | | 0-0 | | |
| Kickoff Returns-Yard | ls | | | | | | | | 0-0 | | | | 0-0 | | |
| Interception Returns- | Yards | | | | | | | | 0-0 | | | | 1-2 | | |
| Punts (Number-Avg) | | | | | | | | | 2-57.0 | | | | 2-44.0 | | |
| Fumbles-Lost | | | | | | | | | 0-0 | | | | 0-0 | | |
| Penalties-Yards | | | | | | | | | 1-15 | | | | 1-4 | | |
| Possession Time | | | | | | | | | 05:04 | | | | 09:56 | | |
| Third-Down Conversi | ons | | | | | | | | 1 of 3 | | | | 3 of 5 | | |
| Fourth-Down Convers | sions | | | | | | | | 0 of 0 | | | | 0 of 0 | | |
| Red-Zone Scores-Ch | ances | | | | | | | | 0-0 | | | | 2-2 | | |
| | | MIAM | l (FL) | | | | | | | CLEM | SON | | | | |
| Rushing | No. | Gain | Loss | Net | TD | Lg | Avg | Rushing | No. | Gain | Loss | Net | TD | Lg | Avg |
| Henry Parrish Jr. | 2 | 3 | 0 | 3 | 0 | 3 | 1.5 | Phil Mafah | 3 | 16 | 0 | 16 | 0 | 8 | 5.3 |
| Jacurri Brown | 1 | 3 | 0 | 3 | 0 | 3 | 3.0 | DJ Uiagalelei | 5 | 21 | 8 | 13 | 0 | 16 | 2.6 |
| | | | | | | | | Will Shipley | 3 | 12 | 0 | 12 | 0 | 4 | 4.0 |
| | | | | | | | | Kobe Pace | 2 | 4 | 0 | 4 | 0 | 4 | 2.0 |
| Passing | C-A- | ١ ١ | /ds | TD | Long | | Sack | Passing | C-A- | ı v | 'ds | TD | Long | | Sack |

| Jacuiii Biowii | ' | 3 | U | 3 (| 0 3 | 3.0 | Do Olagalelel | 5 | ۷١ | 0 | 13 0 | 10 | 2.0 |
|---------------------|-----------|-------|------------|---------|------------|---------|-----------------------|-------|-----|--------|------|------|------|
| | | | | | | | Will Shipley | 3 | 12 | 0 | 12 0 | 4 | 4.0 |
| | | | | | | | Kobe Pace | 2 | 4 | 0 | 4 0 | 4 | 2.0 |
| Passing | C-A-I | Y | ds TI |) Lo | ong | Sack | Passing | C-A-I | Υ | 'ds Ti | D Lo | ng | Sack |
| Jacurri Brown | 4-7-1 | | 13 0 | | 8 | 0 | DJ Uiagalelei | 6-9-0 | į | 52 1 | 1 | 8 | 1 |
| Receiving | TAR | No. | Yards | YAC | TD | Long | Receiving | TAR | No. | Yards | YAC | TD | Long |
| Will Mallory | 2 | 2 | 9 | 5 | 0 | 5 | Adam Randall | 1 | 1 | 18 | 0 | 0 | 18 |
| Colbie Young | 2 | 2 | 4 | 3 | 0 | 8 | Kobe Pace | 1 | 1 | 10 | 6 | 0 | 10 |
| Jacolby George | 1 | 0 | 0 | 0 | 0 | 0 | Will Shipley | 1 | 1 | 9 | 10 | 0 | 9 |
| Jakai Clark | 1 | 0 | 0 | 0 | 0 | 0 | Brannon Spector | 1 | 1 | 6 | 0 | 0 | 6 |
| Punting | No. | Yds | Avg | Long | In20 | ТВ | Punting | No. | Yds | Avg | Long | In20 | ТВ |
| Lou Hedley | 2 | 114 | 57.0 | 61 | 2 | 0 | Aidan Swanson | 2 | 88 | 44.0 | 51 | 1 | 0 |
| Punt Returns | No. | | Yards | TD | L | ong | Punt Returns | No. | | Yards | TD | L | _ong |
| Kick Returns | No. | | Yards | TD | L | ong | Kick Returns | No. | | Yards | TD | l | _ong |
| Tackles | UA-A | 4 | Total | Sac | ks | TFL | Tackles | UA-A | 1 | Total | Sacl | ks | TFL |
| Akheem Mesidor | 3-1 | | 4 | 1.0 | 0 | 1.0 | Jeremiah Trotter Jr. | 3-0 | | 3 | 0.0 |) | 0.0 |
| James Williams | 2-2 | | 4 | 0.0 | 0 | 0.0 | Jalyn Phillips | 1-0 | | 1 | 0.0 |) | 0.0 |
| Tyrique Stevenson | 3-0 | | 3 | 0.0 | 0 | 0.0 | Nate Wiggins | 1-0 | | 1 | 0.0 |) | 0.0 |
| Jahfari Harvey | 1-1 | | 2 | 0.0 | 0 | 0.0 | Payton Page | 1-0 | | 1 | 0.0 |) | 0.0 |
| Qtr Time Scoring P | lay | | | | | | | | | | | | V-H |
| 2nd 10:22 CLE - #40 | L.Price 3 | yd pa | ss from #5 | D.Uiaga | lelei (#29 | B.Potte | er kick), 6-27, 02:45 | | | | | | 0-7 |
| 2nd 00:00 CLE - #29 | B.Potter | 32 yd | FG, 14-76, | 04:46 | | | | | | | | | 0-10 |



R16

R17

R20

3rd Quarter

#29 B.Potter kickoff 65 yards to the MIA00, Touchback.

Miami (FL) drive starts at 15:00

- 1-10 MIA25 No Huddle-Shotgun #11 J.Brown rush right for 40 yards gain to the CLE35 (#1 A.Mukuba), out of bounds, 1ST DOWN. R2
- 1-10 CLE35 PENALTY MIA False Start (#74 J.Campbell, Jr.) 5 yards from CLE35 to CLE40. NO PLAY
- 1-15 CLE40 No Huddle-Shotgun #11 J.Brown pass complete deep middle to #88 C.Young for 13 yards to the CLE27 (#1 A.Mukuba).
- CLE27 No Huddle-Shotgun #11 J.Brown rush middle for 1 yard gain to the CLE26 (#54 J.Trotter Jr.). 2-2
- 3-1 CLE26 No Huddle-Shotgun #4 J.Knighton rush middle for 0 yards to the CLE26 (#54 J.Trotter Jr.). (11:54) Timeout by MIA.
- CLE26 No Huddle-Shotgun #4 J.Knighton rush right for 0 yards to the CLE26 (#54 J.Trotter Jr.; #0 B.Carter). 4-1 5 plays, 49 yards, 03:10

Clemson drive starts at 11:50

- 1-10 CLE26 No Huddle-Shotgun #5 D.Uiagalelei pass complete short right to #9 J.Briningstool for 9 yards to the CLE35 fumbled by #9 J.Briningstool at CLE32 forced by #40 C.Johnson recovered by CLE #0 A.Williams at CLE33 (#8 D.Ivey).
- No Huddle-Shotgun #5 D. Uiagalelei pass complete short left to #1 W. Shipley for 0 yards to the CLE35 (#31 W. Bissainthe).
- CLE35 No Huddle-Shotgun #5 D.Uiagalelei rush right for 9 yards gain to the CLE44 (#24 K.Kinchens), 1ST DOWN. 3-1
- 1-10 CLE44 No Huddle-Shotgun #5 D.Uiagalelei pass incomplete short left to #10 J.Ngata.
- 2-10 CLE44 No Huddle-Shotgun #26 P.Mafah rush right for 2 yards gain to the CLE46 (#31 W.Bissainthe).
- 3-8 CLE46 No Huddle-Shotgun #5 D.Uiagalelei rush middle for 12 yards gain to the MIA42 (#32 N.Kelly), 1ST DOWN.
- 1-10 MIA42 No Huddle-Shotgun #5 D.Uiagalelei pass incomplete short right.
- No Huddle-Shotgun #5 D. Uiagalelei pass incomplete short right QB hurried by #56 L. Taylor. 2-10 MIA42
- 3-10 MIA42 No Huddle-Shotgun #5 D Uiagalelei pass incomplete short middle to #13 B Spector broken up by #24 K Kinchens QB hurried by #90 A.Mesidor.
- 4-10 MIA42 #29 B.Potter field goal attempt from 59 yards NO GOOD (H: #81 D.Swinney, LS: #45 P.Florenzo), clock 08:33, End Of Play. 10 plays, 32 yards, 03:17

Miami (FL) drive starts at 08:33

- 1-10 MIA42 No Huddle-Shotgun #11 J.Brown pass incomplete short middle to #8 F.Ladson Jr. broken up by #20 N.Wiggins QB hurried by #13 T.Davis.
- 2-10 MIA42 No Huddle-Shotgun #11 J.Brown pass incomplete short left to #23 J.Skinner QB hurried by #54 J.Trotter Jr. PENALTY CLE X3 Personal Foul (#54 J.Trotter Jr.) 15 yards from MIA42 to CLE43, 1ST DOWN. NO PLAY. The previous play is under review. The ruling on the field is confirmed.
- 1-10 CLE43 No Huddle-Shotgun #11 J.Brown pass complete deep right to #85 W.Mallory for 27 yards to the CLE16 (#1 A.Mukuba), out P4 of bounds, 1ST DOWN.
- 1-10 CLE16 No Huddle-Shotgun #11 J.Brown sacked for loss of 10 yards to the CLE26 (#5 K.Henry).
- CLE26 No Huddle-Shotgun #11 J.Brown rush middle for 0 yards to the CLE26 (#5 K.Henry).
- 3-20 CLE26 No Huddle-Shotgun #11 J.Brown pass incomplete short right to #88 C.Young broken up by #5 K.Henry.
- 4-20 CLE26 #30 A.Borregales field goal attempt from 44 yards GOOD (H: #94 L.Hedley, LS: #49 M.Napper), clock 05:55.

Miami (FL) 3, Clemson 24.

6 plays, 32 yards, 02:38

#30 A.Borregales kickoff 65 yards to the CLE00, Touchback. Clemson drive starts at 05:55

- 1-10 CLE25 No Huddle-Shotgun #1 W.Shipley rush right for 1 yard loss to the CLE24 fumbled by #1 W.Shipley at CLE23 recovered by CLE #1 W.Shipley at CLE23, #1 W.Shipley for 1 yard to the CLE24, End Of Play.
- 2-11 CLE24 No Huddle-Shotgun #5 D.Uiagalelei pass complete short left to #84 D.Allen for 6 yards to the CLE30 (#40 C.Johnson).
- 3-5 CLE30 No Huddle-Shotgun #5 D.Uiagalelei pass complete short middle to #0 A.Williams for 8 yards to the CLE38 (#40 C.Johnson), P18 1ST DOWN.
- 1-10 CLE38 No Huddle-Shotgun #5 D.Uiagalelei pass incomplete short left to #1 W.Shipley PENALTY MIA Pass Interference (#31 X19 W.Bissainthe) 15 yards from CLE38 to MIA47, 1ST DOWN. NO PLAY.
- No Huddle-Shotgun #5 D.Uiagalelei pass intercepted by #8 D.Ivey at MIA20, End Of Play. The previous play is under review. 1-10 MIA47 The ruling on the field is confirmed.

4 plays, 28 yards, 01:40

Miami (FL) drive starts at 04:15

- 1-10 MIA20 No Huddle-Shotgun #11 J.Brown rush middle for 2 yards gain to the MIA22 (#6 S.Jones).
- 2-8 MIA22 No Huddle-Shotgun #11 J.Brown pass incomplete short left to #85 W.Mallory.
- MIA22 No Huddle-Shotgun #11 J.Brown rush middle for 3 yards gain to the MIA25 (#0 B.Carter; #7 J.Mascoll). 3-8
- 4-5 MIA25 #94 L.Hedley punt 45 yards to the CLE30 #0 A.Williams return 18 yards to the CLE48 (#24 K.Kinchens).

3 plays, 5 yards, 01:27

Clemson drive starts at 02:48

- 1-10 CLE48 No Huddle-Shotgun #5 D.Uiagalelei rush right for 27 yards gain to the MIA25 (#40 C.Johnson), 1ST DOWN.
- 1-10 MIA25 No Huddle-Shotgun #5 D.Uiagalelei pass complete deep middle to #84 D.Allen for 17 yards to the MIA08 fumbled by #84 D.Allen at MIA08 forced by #24 K.Kinchens recovered by MIA #8 D.Ivey at MIA08 #8 D.Ivey return 1 yard to the MIA09, End Of Play.

2 plays, 44 yards, 00:47

Miami (FL) drive starts at 02:01

1-10 MIA09 No Huddle-Shotgun #11 J.Brown sacked for loss of 9 yards to the MIA00 (#23 T.Pride Jr.). #23 T.Pride Jr. SAFETY, clock

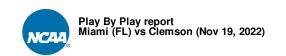
Miami (FL) 3, Clemson 26.

1 plays, -9 yards, 00:27 #30 A.Borregales kickoff 50 yards to the CLE30 #1 W.Shipley return 0 yards to the CLE30, End Of Play.

Clemson drive starts at 01:34


- 1-10 CLE30 No Huddle-Shotgun #1 W.Shipley rush right for 1 yard gain to the CLE31 (#24 K.Kinchens).
- 2-9 CLE31 No Huddle-Shotgun #5 D.Uiagalelei pass incomplete short right to #8 A.Randall broken up by #8 D.Ivey.
- 3-9 CLE31 No Huddle-Shotgun #5 D.Uiagalelei pass complete short left to #22 C.Turner for 9 yards to the CLE40, End Of Play, 1ST P21
- 1-10 CLE40 No Huddle-Shotgun #5 D.Uiagalelei rush right for 3 yards gain to the CLE43 (#31 W.Bissainthe).





| | | Time | | 1st D | owns | | Conve | rsions | | | |
|------------|-------|-------|---|-------|------|---|-------|--------|---------|-----------|-----------|
| Summary | Score | Poss | R | Р | Χ | Т | 3rd | 4td | Rushing | Passing | Penalties |
| Miami (FL) | 3 | 07:42 | 1 | 1 | 1 | 3 | 0-3 | 0-1 | 9-27 | 2-5-0-40 | 2-20 |
| Clemson | 2 | 07:18 | 3 | 2 | 1 | 6 | 4-5 | 0-0 | 7-53 | 6-12-1-49 | 1-15 |





Punting

Lou Hedley

No.

1

Yds

45

Avg

45.0

| THIRD QUARTER | | | | | | | | | MIA | | | | CLE | | |
|--------------------------|-------|-------|-------|-----|------|----|------|------------------|--------|------|-------|------|-------|----|------|
| Score | | | | | | | | | 3 | | | | 2 | | |
| FIRST DOWNS | | | | | | | | | 3 | | | | 6 | | |
| RUSHES-YARDS (NET |) | | | | | | | | 9-27 | | | | 7-53 | 3 | |
| PASSING YDS (NET) | | | | | | | | | 40 | | | | 49 | | |
| Passes Cmp-Att-Int | | | | | | | | | 2-5-0 | | | | 6-12- | 1 | |
| TOTAL OFFENSE PLA | YS-YA | RDS | | | | | | | 14-67 | | | | 19-10 |)2 | |
| Fumble Returns-Yards | | | | | | | | | 1-1 | | | | 0-0 | | |
| Punt Returns-Yards | | | | | | | | | 0-0 | | | | 1-18 | 3 | |
| Kickoff Returns-Yards | | | | | | | | | 0-0 | | | | 0-0 | | |
| Interception Returns-Ya | ırds | | | | | | | | 1-0 | | | | 0-0 | | |
| Punts (Number-Avg) | | | | | | | | | 1-45.0 | | | | 0-0.0 |) | |
| Fumbles-Lost | | | | | | | | | 0-0 | | | | 3-1 | | |
| Penalties-Yards | | | | | | | | | 2-20 | | | | 1-15 | 5 | |
| Possession Time | | | | | | | | | 07:42 | | | | 07:1 | 8 | |
| Third-Down Conversion | S | | | | | | | | 0 of 3 | | | | 4 of | 5 | |
| Fourth-Down Conversio | ns | | | | | | | | 0 of 1 | | | | 0 of | 0 | |
| Red-Zone Scores-Chan | ces | | | | | | | | 1-1 | | | | 0-0 | | |
| | | MIAMI | (FL) | | | | | | | CLEN | ISON | | | | |
| Rushing | No. | Gain | Loss | Net | TD | Lg | Avg | Rushing | No. | Gain | Loss | Net | TD | Lg | Avg |
| Jacurri Brown | 7 | 46 | 19 | 27 | 0 | 40 | 3.9 | DJ Uiagalelei | 4 | 51 | 0 | 51 | 0 | 27 | 12.8 |
| Jaylan Knighton | 2 | 0 | 0 | 0 | 0 | 0 | 0.0 | Phil Mafah | 1 | 2 | 0 | 2 | 0 | 2 | 2.0 |
| | | | | | | | | Will Shipley | 2 | 1 | 1 | 0 | 0 | 1 | 0.0 |
| Passing | C-A- | I Y | ds ' | ΓD | Long | j | Sack | Passing | C-A | -l | Yds | TD | Lon | g | Sack |
| Jacurri Brown | 2-5-0 |) 4 | 10 | 0 | 27 | | 2 | DJ Uiagalelei | 6-12 | -1 | 49 | 0 | 17 | | 0 |
| Receiving | TAR | No. | Yards | Y | AC . | TD | Long | Receiving | TAR | No. | Yards | s YA | AC | TD | Long |
| Will Mallory | 2 | 1 | 27 | 2 | 6 | 0 | 27 | Davis Allen | 2 | 2 | 23 | 1 | 3 | 0 | 17 |
| Colbie Young | 2 | 1 | 13 | (|) | 0 | 13 | Antonio Williams | 1 | 1 | 10 | (|) | 0 | 8 |
| Frank Ladson Jr. | 1 | 0 | 0 | (|) | 0 | 0 | Cole Turner | 1 | 1 | 9 | (|) | 0 | 9 |

| Loa Hoaley | | 3 40.0 | 40 | 0 | | | | | |
|---------------------|---------------|--------------|-----------|------|----------------------|------|-------|-------|------|
| Punt Returns | No. | Yards | TD | Long | Punt Returns | No. | Yards | TD | Long |
| | | | | | Antonio Williams | 1 | 18 | 0 | 18 |
| Kick Returns | No. | Yards | TD | Long | Kick Returns | No. | Yards | TD | Long |
| Tackles | UA-A | Total | Sacks | TFL | Tackles | UA-A | Total | Sacks | TF |
| Caleb Johnson | 4-0 | 4 | 0.0 | 0.0 | Andrew Mukuba | 3-0 | 3 | 0.0 | 0. |
| Kamren Kinchens | 4-0 | 4 | 0.0 | 0.0 | Jeremiah Trotter Jr. | 2-1 | 3 | 0.0 | 0. |
| Wesley Bissainthe | 3-0 | 3 | 0.0 | 0.0 | Barrett Carter | 0-2 | 2 | 0.0 | 0. |
| DJ Ivey | 1-0 | 1 | 0.0 | 0.0 | K.J. Henry | 2-0 | 2 | 1.0 | 1. |
| Qtr Time Scoring P | Play | | | | | | | | ١ |
| 3rd 05:55 MIA - #30 | A.Borregales | 44 yd FG, 6- | 32, 02:38 | | | | | | (|
| 3rd 01:34 CLE - #23 | T.Pride Jr. S | AFETY, 00:2 | 7 | | | | | | 3 |
| | | | | | | | | | |

In20

0

ТВ

0

Long

45

Jake Briningstool

Punting

1

No.

1

Yds

7

Avg

9

Long

0

In20

7

ТВ



R6

R23

R25

4th Quarter

2-7 CLE43 No Huddle-Shotgun #5 D.Uiagalelei sacked for loss of 7 yards to the CLE36 (#90 A.Mesidor), fumble by #5 D.Uiagalelei recovered by MIA #91 J.Miller at CLE36 #91 J.Miller return 26 yards to the CLE10 (#5 D.Uiagalelei). The previous play is under review. The ruling on the field is confirmed.

5 plays, 6 yards, 01:46

Miami (FL) drive starts at 14:48

- 1-G CLE10 No Huddle-Shotgun #21 H.Parrish Jr. rush left for 1 yard gain to the CLE09 (#5 K.Henry).
- 2-G CLE09 No Huddle-Shotgun #21 H.Parrish Jr. rush middle for 8 yards gain to the CLE01 (#25 J.Phillips; #9 R.Mickens).
- 3-G CLE01 No Huddle-Shotgun #13 J.Garcia pass complete short left to #18 K.Brantley for 1 yard to the CLE00 TOUCHDOWN, clock P5 13:45, 1ST DOWN.

CLE03 #30 A.Borregales kick attempt good (H: #94 L.Hedley, LS: #49 M.Napper)

Miami (FL) 10, Clemson 26.

3 plays, 10 yards, 01:03

#30 A.Borregales kickoff 61 yards to the CLE04 #1 W.Shipley return 24 yards to the CLE28 (#7 A.Blades, Jr.).

Clemson drive starts at 13:38

- 1-10 CLE28 No Huddle-Shotgun #1 W.Shipley rush middle for 1 yard loss to the CLE27 (#56 L.Taylor).
- 2-11 CLE27 No Huddle-Shotgun #1 W.Shipley rush left for 3 yards gain to the CLE30 (#0 J.Williams).
- 3-8 CLE30 No Huddle-Shotgun #5 D.Uiagalelei pass incomplete short left to #1 W.Shipley.
- 4-8 CLE30 #39 A.Swanson punt 37 yards to the MIA33 fair catch by #15 J.George at MIA33.

3 plays, 2 yards, 01:14

Miami (FL) drive starts at 12:24

- 1-10 MIA33 PENALTY MIA False Start (#74 J.Campbell, Jr.) 5 yards from MIA33 to MIA28. NO PLAY.
- 1-15 MIA28 No Huddle-Shotgun #13 J.Garcia pass complete short right to #88 C.Young for 8 yards to the MIA36 (#54 J.Trotter Jr.; #6 S.lones)
- 2-7 MIA36 No Huddle-Shotgun #4 J.Knighton rush middle for 6 yards gain to the MIA42 (#9 R.Mickens).

(11:08) Timeout by MIA.

- 3-1 MIA42 No Huddle-Shotgun #11 J.Brown rush right for 7 yards gain to the MIA49 (#25 J.Phillips), out of bounds, 1ST DOWN.
- 1-10 MIA49 No Huddle-Shotgun #13 J.Garcia pass incomplete short left to #23 J.Skinner broken up by #54 J.Trotter Jr..
- 2-10 MIA49 PENALTY MIA Delay Of Game 5 yards from MIA49 to MIA44. NO PLAY.
- 2-15 MIA44 No Huddle-Shotgun #13 J.Garcia pass incomplete short right to #88 C.Young
- 3-15 MIA44 No Huddle-Shotgun #13 J.Garcia sacked for loss of 6 yards to the MIA38 (#22 T.Simpson).
- 4-21 MIA38 #94 L.Hedley punt 48 yards to the CLE14 #0 A.Williams return 0 yards to the CLE13 fumbled by #0 A.Williams at CLE13 recovered by CLE #23 T.Pride Jr. at CLE14, End Of Play.

6 plays, 5 yards, 02:57

Clemson drive starts at 09:27

- 1-10 CLE14 No Huddle-Shotgun #1 W.Shipley rush right for 5 yards gain to the CLE19 (#40 C.Johnson).
- 2-5 CLE19 No Huddle-Shotgun #5 D.Uiagalelei rush right for 4 yards gain to the CLE23 (#56 L.Taylor).
- 3-1 CLE23 No Huddle-Shotgun #5 D.Uiagalelei rush right for 14 yards gain to the CLE37 (#0 J.Williams), 1ST DOWN. R22
- 1-10 CLE37 No Huddle-Shotgun #5 D.Uiagalelei pass complete short right to #9 J.Briningstool for 1 yard to the CLE38 (#0 J.Williams).
- 2-9 CLE38 No Huddle-Shotgun #1 W.Shipley rush left for 7 yards gain to the CLE45 (#40 C.Johnson; #8 D.Ivey). (06:01) Timeout by CLE.
- 3-2 CLE45 No Huddle-Shotgun #1 W.Shipley rush middle for 3 yards gain to the CLE48 (#31 W.Bissainthe), 1ST DOWN.
- 1-10 CLE48 No Huddle-Shotgun #5 D.Uiagalelei pass complete deep middle to #9 J.Briningstool for 49 yards to the MIA03 (#4 K.Smith), P24 1ST DOWN.
- 1-G MIA03 No Huddle-Shotgun #1 W.Shipley rush middle for 3 yards gain to the MIA00 TOUCHDOWN, clock 04:40.
 - MIA03 #29 B.Potter kick attempt good (H: #81 D.Swinney, LS: #45 P.Florenzo).

Miami (FL) 10, Clemson 33.

8 plays, 86 yards, 04:47

#29 B.Potter kickoff 64 yards to the MIA01 #12 B.Smith return 37 yards to the MIA38 (#54 J.Trotter Jr.).

Miami (FL) drive starts at 04:32

- 1-10 MIA38 No Huddle-Shotgun #13 J.Garcia pass complete short left to #85 W.Mallory for 6 yards to the MIA44 (#10 J.Lukus).
- 2-4 MIA44 No Huddle-Shotgun #13 J.Garcia sacked for loss of 8 yards to the MIA36 (#22 T.Śimpson), fumble by #13 J.Garcia recovered by CLE #8 T.Williams at MIA36, End Of Play.

Clemson drive starts at 03:56

2 plays, -2 yards, 00:36

- 1-10 MIA36 No Huddle-Shotgun #2 C.Klubnik rush right for 12 yards gain to the MIA24 (#23 T.Couch; #91 J.Miller), 1ST DOWN.
- 1-10 MIA24 No Huddle-Shotgun #2 C.Klubnik pass complete short middle to #81 D.Swinney for 8 yards to the MIA16 (#91 J.Miller).
- 2-2 MIA16 No Huddle-Shotgun #7 K.Pace rush middle for 3 yards gain to the MIA13 (#40 C.Johnson; #13 C.Williams), 1ST DOWN. R26
- 1-10 MIA13 No Huddle-Shotgun #2 C.Klubnik rush left for 8 yards gain to the MIA05 (#0 J.Williams).
- 2-2 MIA05 No Huddle-Shotgun #7 K.Pace rush middle for 1 yard loss to the MIA06 (#56 L.Taylor).
- 3-3 MIA06 No Huddle-Shotgun #2 C.Klubnik pass complete short right to #81 D.Swinney for 5 yards to the MIA01 (#23 T.Couch), 1ST P27 DOWN.
- 1-G MIA01 No Huddle-Shotgun #7 K.Pace rush middle for 1 yard gain to the MIA00 TOUCHDOWN, clock 00:16. (00:16) Timeout by CLE.
 - MIA03 #41 J.Weitz kick attempt good (H: #81 D.Swinney, LS: #58 H.Caspersen)

Miami (FL) 10, Clemson 40.

7 plays, 36 yards, 03:40

#29 B.Potter kickoff 65 yards to the MIA00 #12 B.Smith return 21 yards to the MIA21 (#44 C.Denhoff).

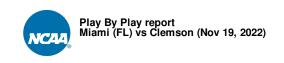
Miami (FL) drive starts at 00:10

1-10 MIA21 No Huddle-Shotgun #4 J.Knighton rush middle for 0 yards to the MIA21 (#30 K.Maguire).

1 plays, 0 yards, 00:10

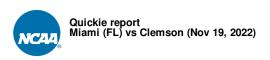
Time 1st Downs Conversions
Summary Score Poss R P X T 3rd 4td Rushing Passing Penalties





2 6 Miami (FL) Clemson 7 05:00 1 0 2-3 0-0 7-8 3-5-0-15 2-10 3-4 4-5-0-63 0-0 14 10:00 0-0 14-54





| FOURTH QUARTER | | | | | | | | | MIA | | | | CLE | | | |
|-----------------------|--------|-------|------|-----|----|----|-----|--------------|--------|--------|------|------|--------|--------|------|--|
| Score | | | | | | | | | 7 | | | | 14 | | | |
| FIRST DOWNS | | | | | | | | | 2 | | | | 6 | | | |
| RUSHES-YARDS (N | ET) | | | | | | | | 7-8 | | | | 14-54 | | | |
| PASSING YDS (NET | Γ) | | | | | | | | 15 | | | | 63 | | | |
| Passes Cmp-Att-Int | | | | | | | | | 3-5-0 | | | | 4-5-0 | | | |
| TOTAL OFFENSE P | LAYS-Y | ARDS | | | | | | | 12-23 | | | | 19-11 | 7 | | |
| Fumble Returns-Yard | ds | | | | | | | | 1-26 | | | | 0-0 | | | |
| Punt Returns-Yards | | | | | | | | | 0-0 | 1-0 | | | | | | |
| Kickoff Returns-Yard | s | | | | | | | | 2-58 | | | 1-24 | | | | |
| Interception Returns- | Yards | | | | | | | | 0-0 | | | 0-0 | | | | |
| Punts (Number-Avg) | | | | | | | | | 1-48.0 | | | | 1-37.0 |) | | |
| Fumbles-Lost | | | | | | | | | 1-1 | | | | 2-1 | | | |
| Penalties-Yards | | | | | | | | | 2-10 | | | | 0-0 | | | |
| Possession Time | | | | | | | | | 05:00 | | | | 10:00 |) | | |
| Third-Down Conversi | ons | | | | | | | | 2 of 3 | 2 of 3 | | | 3 of 4 | | | |
| Fourth-Down Convers | sions | | | | | | | | 0 of 0 | 0 of 0 | | | 0 of C | 0 of 0 | | |
| Red-Zone Scores-Ch | ances | | | | | | | | 1-1 | | | | 2-2 | | | |
| | | MIAMI | (FL) | | | | | | | CLEM | SON | | | | | |
| Rushing | No. | Gain | Loss | Net | TD | Lg | Avg | Rushing | No. | Gain | Loss | Net | TD | Lg | Avg | |
| Henry Parrish Jr. | 2 | 9 | 0 | 9 | 0 | 8 | 4.5 | Will Shipley | 6 | 21 | 1 | 20 | 1 | 7 | 3.3 | |
| Jacurri Brown | 1 | 7 | 0 | 7 | 0 | 7 | 7.0 | Cade Klubnik | 2 | 20 | 0 | 20 | 0 | 12 | 10.0 | |
| Jaylan Knighton | 2 | 6 | 0 | 6 | 0 | 6 | 3.0 | DJ Uiagalele | i 3 | 18 | 7 | 11 | 0 | 14 | 3.7 | |

| Henry Parrish Jr. 2 9 0 9 0 8 4 Jacurri Brown 1 7 0 7 0 7 7 |
|---|
| Jacurri Brown 1 7 0 7 0 7 7. |
| |
| Jaylan Knighton 2 6 0 6 0 6 3. |
| Jake Garcia 2 0 14 -14 0 0 -7 |
| Passing C-A-I Yds TD Long Sack |
| Jake Garcia 3-5-0 15 1 8 2 |
| Providen TAR No Vendo VAO TR. Lea |

| Receiving | TAR | No. | Yards | YAC | TD | Long |
|-----------------|-----|-----|-------|------|------|------|
| Colbie Young | 2 | 1 | 8 | 0 | 0 | 8 |
| Will Mallory | 1 | 1 | 6 | 4 | 0 | 6 |
| Kahlil Brantley | 1 | 1 | 1 | 0 | 1 | 1 |
| Jaleel Skinner | 1 | 0 | 0 | 0 | 0 | 0 |
| Punting | No. | Yds | Avg | Long | In20 | ТВ |
| Lou Hedley | 1 | 48 | 48.0 | 48 | 1 | 0 |
| Punt Returns | No. | | Yards | TD | L | .ong |

| Kick Returns | No. | Yards | TD | Long |
|--------------------|------|-------|-------|------|
| Brashard Smith | 2 | 58 | 0 | 37 |
| Tackles | UA-A | Total | Sacks | TFL |
| James Williams | 4-0 | 4 | 0.0 | 0.0 |
| Caleb Johnson | 1-2 | 3 | 0.0 | 0.0 |
| Leonard Taylor | 3-0 | 3 | 0.0 | 2.0 |
| Jordan Miller | 1-1 | 2 | 0.0 | 0.0 |
| Qtr Time Scoring F | Play | | | |

| | | OLLIV | 10011 | | | | |
|-------------------|-------|-------|-------|-----|------|------|------|
| Rushing | No. | Gain | Loss | Net | TD | Lg | Avg |
| Will Shipley | 6 | 21 | 1 | 20 | 1 | 7 | 3.3 |
| Cade Klubnik | 2 | 20 | 0 | 20 | 0 | 12 | 10.0 |
| DJ Uiagalelei | 3 | 18 | 7 | 11 | 0 | 14 | 3.7 |
| Kobe Pace | 3 | 4 | 1 | 3 | 1 | 3 | 1.0 |
| Passing | C-A-I | · • | Yds | TD | Long | ı | Sack |
| DJ Uiagalelei | 2-3-0 | 1 | 50 | 0 | 49 | | 1 |
| Cade Klubnik | 2-2-0 | 1 | 13 | 0 | 8 | | 0 |
| Receiving | TAR | No. | Yard | s Y | AC | TD | Long |
| Jake Briningstool | 2 | 2 | 50 | 3 | 19 | 0 | 49 |
| Drew Swinney | 2 | 2 | 13 | 1 | 2 | 0 | 8 |
| Will Shipley | 1 | 0 | 0 | | 0 | 0 | 0 |
| | | | | | | | |
| Punting | No. | Yds | Ava | Lo | na | In20 | TB |

| Punting | No. | Yds | Avg | Long | In20 | ТВ |
|----------------------|------|----------|-------|------|------|-----|
| Aidan Swanson | 1 | 37 | 37.0 | 37 | 0 | 0 |
| Punt Returns | No. | | Yards | TD | Lo | ng |
| Antonio Williams | 1 | | 0 | 0 | | 0 |
| Kick Returns | No. | | Yards | TD | Lo | ng |
| Will Shipley | 1 | | 24 | 0 | 2 | 24 |
| Tackles | UA-A | L | Total | Sack | s | TFL |
| Jalyn Phillips | 1-1 | | 2 | 0.0 | | 0.0 |
| Jeremiah Trotter Jr. | 1-1 | | 2 | 0.0 | | 0.0 |
| R.J. Mickens | 1-1 | | 2 | 0.0 | | 0.0 |
| Trenton Simpson | 2-0 | | 2 | 2.0 | | 2.0 |
| | | | | | | V-H |

7-0

7-7

7-14

| 4th | 13:45 | MIA - #18 K.I | Brantley 1 yd pass from #13 J.Garcia (#30 A.Borregales kick), 3-10, 01:03 |
|-----|-------|---------------|---|
| 4th | 04:40 | CLE - #1 W.S | Shipley 3 yd rush (#29 B.Potter kick), 8-86, 04:47 |

4th 00:16 CLE - #7 K.Pace 1 yd rush (#41 J.Weitz kick), 7-36, 03:40

