

# SCORE BY QUARTERS

Team	1st	2nd	3rd	4th	Total
Louisville	0	7	3	6	16
Clemson	10	7	7	7	31

# SCORING SUMMARY

Qtr	Time	Scoring Play	V-H
1st	10:17	CLE - #5 D.Uiagalelei 11 yd rush (#29 B.Potter kick), 12-75, 04:43	0-7
1st	02:25	CLE - #29 B.Potter 19 yd FG, 8-66, 03:10	0-10
2nd	14:17	LOU - #7 T.Evans 16 yd rush (#32 J.Turner kick), 7-80, 03:05	7-10
2nd	00:32	CLE - #0 A.Williams 4 yd pass from #5 D.Uiagalelei (#29 B.Potter kick), 10-80, 03:57	7-17
3rd	10:32	CLE - #1 W.Shipley 25 yd rush (#29 B.Potter kick), 8-85, 02:56	7-24
3rd	05:57	LOU - #32 J.Turner 22 yd FG, 8-70, 04:35	10-24
4th	02:13	CLE - #26 P.Mafah 39 yd rush (#29 B.Potter kick), 1-39, 00:10	10-31
4th	00:00	LOU - #4 B.Smith 31 yd pass from #19 B.Domann, 7-75, 02:13	16-31

#### TIME DETAILS

Kickoff time: 03:35 PM End of Game: 06:57 PM Total elapsed: 03:22

#### OFFICIALS

Referee: Jeff Heaser Umpire: Sean Geraghty Linesman: Arthur Hardin Line judge: Steve Matarante Back judge: Jacques Hooper Field judge: Kip Johnson Side judge: Michael McCarthy Center judge: Charles Lamertina Replay Official: Mike Shepherd

# WEATHER

Weather: Cloudy 66 F Wind: South West 10 mph





# FULL GAME

# LOUISVILLE

RUSHING		No.	Gain		Loss	Ne	t T	D	Lg	Avg
Jawhar Jordan		11	76		3	73	}	0	44	6.6
Maurice Turner		2	36		0	36	5	0	27	18.0
Tiyon Evans		7	29		1	28	3	1	16	4.0
Malik Cunningham		5	33		13	20	)	0	26	4.0
Brock Domann		5	18		25	-7		0	10	-1.4
То	tals:	30	192		42	15	0	1	44	5.0
PASSING		C	-A-I		Yds	Т	ו כ	Lor	ng	Sack
Brock Domann		13	-23-1		175	1		54	1	3
Malik Cunningham		10	-13-0		75	0		19	9	1
Braden Smith		0	-1-0		0	0		0		0
Т	otals	23	-37-1		250	1		54	ł	4
RECEIVING		TA	R No	<b>)</b> .	Yard	ls `	YAC	; 1	TD	Long
Tyler Hudson		16	5 1	1	163	3	49		0	54
Braden Smith		6	3	}	46		3		1	31
Marshon Ford		5	2	2	20		3		0	11
Jawhar Jordan		2	2	2	10		17		0	8
Tiyon Evans		3	2	2	2		5		0	4
Maurice Turner		2	2	2	1		5		0	1
Ahmari Huggins-Bruce		1	1		8		0		0	8
Chris Bell		1	C	)	0		0		0	0
Т	otals	36	5 2	3	250	)	82		1	54

PUNTING			No.	Yds	Av	g	Lo	ng	In20	)	тв
Mark Vassett			6	285	47	.5	6	В	2		1
	Tot	als:	6	285	47	.5	6	B	2		1
RETURNS		Pun	t	1	-		Inter	ce	pt		
	No	Yds	s Lg	No	Yd	s	Lg	No	Yd	ls	Lg
Braden Smith	3	35	13	0	0		0	0	0	•	0
Jawhar Jordan	0	0	0	1	18	3	18	0	0	)	0
Totals:	3	35	13	1	18	;	18	0	0		0
FIELD GOALS			Qtr	Т	ime	•	Dis	st	R	esi	ult
James Turner			3rd	0	5:57		22	2	G	00	DD
KICKOFFS			No.	Ya	rds		Avg		тв		ОВ
Brock Travelstead			3	2	00		66.7	'	3		0
ALL-PURPOSE			Rush	Rc	v I	KR	P	R	IR	Т	otal
Tyler Hudson			0	16	3	0	C	)	0	1	163
Jawhar Jordan			73	10	)	18	C	)	0	1	101
Braden Smith			0	46	5	0	3	5	0		81
Maurice Turner			36	1		0	C	)	0		37

FUMBLES

Louisville - Brock Domann 1-0, Tiyon Evans 1-1, Dorian Jones 1-0 Clemson - DJ Uiagalelei 1-1, Will Shipley 2-1, Antonio Williams 1-1

### CLEMSON

RUSHING			No.	G	ain	Loss	: N	Vet	TD	) Lg	J	Avg
Phil Mafah			10	1	06	0	1	06	1	39	)	10.6
Will Shipley			19	1	04	7	1	97	1	25	5	5.1
DJ Uiagalelei			15	Ę	57	25	1	32	1	11		2.1
Cade Klubnik			1	-	13	0		13	0	13	3	13.0
	Tota	s:	45	2	80	32	2	248	3	39	,	5.5
		1		1			I	1		1		
PASSING			-	C-A		Yds		TD	Lo	ong	S	ack
DJ Uiagalelei				9-27	-	185		1		36		2
Antonio Williams				1-1-	0	6		0		6		0
	Tot	als	2	0-28	3-0	191		1	:	36		2
RECEIVING			T	٩R	No.	Yar	ds	YA	٩C	TD	L	ong
Antonio Williams			1	1	10	8	3	4	9	1		36
Jake Briningstool			2	2	2	3	2	3	0	0		26
Joseph Ngata			:	3	2	3	0	(	)	0		24
Davis Allen				1	1	1	4	Ę	5	0		14
Brannon Spector			:	3	1	1	1	7	7	0		11
E.J. Williams			2	2	1	9	)	4	1	0		9
Drew Swinney			·	1	1	ε	3	ę	Э	0		8
DJ Uiagalelei				1	1	e	6	ę	9	0		6
Will Shipley			· ·	1	1	-2	2	4	1	0		0
Adam Randall			2	2	0	0	)	(	)	0		0
	Tot	als	: 2	7	20	19	)1	11	17	1		36
PUNTING			No	<b>b</b> .	Yds	Av	g	Lo	ng	In2	D	тв
Aidan Swanson			5	5	205	41	.0	5	4	1		0
	Tot	als	: 5	5	205	41	.0	54	4	1		0
RETURNS		Pu	nt			Kick	off			Inter	ce	pt
	No	Yc	ls l	Lg	No	Yd	S	Lg	No	y Yo	ls	Lg
Antonio Williams	2	2	3	13	0	0		0	0	0	)	0
Barrett Carter	0	C	1	0	0	0		0	1	1		1
Totals:	2	2	3	13	0	0		0	1	1	l	1
FIELD GOALS			0	Qtr	1	Гime		Dis	st	R	esi	ult
B.T. Potter			1	st	(	)2:25		19	Э	G	00	D
KICKOFFS			N	0.	Ya	ards		Avg		тв		ОВ
B.T. Potter				6	3	388		64.7	7	5		0
ALL-PURPOSE			R	ush	R	cv ł	٢R	P	R	IR	Т	otal
Phil Mafah			1	06	(	)	0	C	)	0		106
Antonio Williams				0	8	3	0	2	3	0		106
Will Shipley			1	97		2	0	C	)	0		95
DJ Uiagalelei			;	32	6	6	0	0	)	0		38





FULL GAME	LOU	CLE
FIRST DOWNS	15	26
Rushing	4	16
Passing	11	8
Penalty	0	2
NET YARDS RUSHING	150	248
Rushing Attempts	30	45
Average Per Rush	5.0	5.5
Rushing Touchdowns	1	3
Yards Gained Rushing	192	280
Yards Lost Rushing	42	32
NET YARDS PASSING	250	191
Completions-Attempts-Int	23-37-1	20-28-0
Average Per Attempt	6.8	6.8
Average Per Completion	10.9	9.6
Passing Touchdowns	1	1
TOTAL OFFENSE YARDS	400	439
Total offense plays	67	73
Average Gain Per Play	6.0	6.0
Fumbles: Number-Lost	3-1	4-3
Penalties: Number-Yards	6-65	4-25
PUNTS-YARDS	6-285	5-205
Average Yards Per Punt	47.5	41.0
Net Yards Per Punt	40.3	34
Inside 20	2	1
50+ Yards	- 2	1
Touchbacks	- 1	0
Fair catch	2	2
KICKOFF-YARDS	3-200	6-388
Average Yards Per Kickoff	66.7	64.7
Net Yards Per Kickoff	41.7	40.8
Touchbacks	3	5
Fair Catch Yards	0	0
Punt returns: Number-Yards-TD	3-35-0	2-23-0
Average Per Return	11.7	11.5
Kickoff returns: Number-Yds-TD	1-18-0	0-0-0
Average Per Return	18.0	0.0
nterceptions: Number-Yds-TD	0-0-0	1-1-0
Fumble Returns: Number-Yds-TD	1-13-0	0-0-0
Viscellaneous Yards	0	0
Possession Time	28:09	31:51
1st Quarter	05:56	09:04
2nd Quarter	05:57	09:03
3rd Quarter	08:07	06:59
4th Quarter	08:15	06:45
Third-Down Conversions	3-14	
		4-13
Fourth-Down Conversions Red-Zone Scores-Chances	2-4 3-3	0-0
		3-3
Touchdowns Field geele	2-3	2-3
Field goals	1-3	1-3
Sacks By: Number-Yards	2-16	4-33
PAT Kicks	1-1	4-4
2Pts Conversions	0-0	0-0
Field Goals	1-1	1-1
Points off Turnover	0	0





# FULL GAME

# Name		Solo	Ast	Total	Sacks-Yds	TFL-Yds	FF	FR-Yds	Int-Yds	BrUp	Blks	QBH
1 MoMo Sanogo		10	4	14	1.0-6	2.0-8	0	1-0	0-0	0	0	0
12 Jarvis Brownlee		7	1	8	0.0-0	1.0-2	0	0-0	0-0	1	0	0
5 Josh Minkins		6	0	6	0.0-0	0.0-0	0	0-0	0-0	0	0	0
22 Yasir Abdullah		4	2	6	1.0-10	1.0-10	2	0-0	0-0	0	0	0
11 Dorian Jones		5	0	5	0.0-0	0.0-0	1	1-13	0-0	0	0	0
26 M.J. Griffin		3	2	5	0.0-0	0.0-0	0	0-0	0-0	0	0	0
13 Kei'Trel Clark		2	3	5	0.0-0	1.0-4	0	0-0	0-0	1	0	0
7 Monty Montgom	ery	1	4	5	0.0-0	1.0-4	0	0-0	0-0	0	0	1
95 Mason Reiger		3	0	3	0.0-0	2.0-10	1	0-0	0-0	0	0	0
3 Quincy Riley		2	1	3	0.0-0	0.0-0	0	0-0	0-0	0	0	0
10 Ben Perry		2	0	2	0.0-0	0.0-0	0	0-0	0-0	0	0	0
6 YaYa Diaby		1	1	2	0.0-0	0.0-0	0	1-0	0-0	0	0	0
41 Ramon Puryear		0	2	2	0.0-0	0.0-0	0	0-0	0-0	0	0	0
15 Kam Wilson		1	0	1	0.0-0	0.0-0	0	0-0	0-0	0	0	0
9 Ashton Gillotte		1	0	1	0.0-0	0.0-0	0	0-0	0-0	0	0	0
2 Chandler Jones		1	0	1	0.0-0	0.0-0	0	0-0	0-0	0	0	0
91 Tawfiq Thomas		1	0	1	0.0-0	0.0-0	0	0-0	0-0	0	0	0
93 Jared Dawson		1	0	1	0.0-0	0.0-0	0	0-0	0-0	0	0	0
	Totals	51	20	71	2.0-16	8.0-38	4	3-13	0-0	2	0	1

# CLEMSON

#	Name		Solo	Ast	Total	Sacks-Yds	TFL-Yds	FF	FR-Yds	Int-Yds	BrUp	Blks	QBH
54	Jeremiah Trotter Jr.		7	5	12	0.0-0	0.5-0	1	0-0	0-0	0	0	2
0	Barrett Carter		6	2	8	2.0-15	3.5-18	0	0-0	1-1	1	0	0
20	Nate Wiggins		7	0	7	0.0-0	0.0-0	0	0-0	0-0	1	0	0
5	K.J. Henry		3	3	6	0.0-0	0.5-1	0	0-0	0-0	1	0	2
1	Andrew Mukuba		3	2	5	0.0-0	0.0-0	0	0-0	0-0	1	0	0
25	Jalyn Phillips		2	2	4	0.0-0	0.0-0	0	1-0	0-0	0	0	0
9	R.J. Mickens		3	0	3	0.0-0	1.0-5	0	0-0	0-0	0	0	0
23	Toriano Pride Jr.		2	1	3	0.0-0	0.0-0	0	0-0	0-0	0	0	0
17	Wade Woodaz		1	2	3	1.0-10	1.5-10	1	0-0	0-0	0	0	0
11	Bryan Bresee		1	1	2	1.0-8	1.5-9	0	0-0	0-0	1	0	0
13	Tyler Davis		0	2	2	0.0-0	0.0-0	0	0-0	0-0	0	0	1
33	Ruke Orhorhoro		0	2	2	0.0-0	0.5-1	0	0-0	0-0	0	0	0
24	Tyler Venables		1	0	1	0.0-0	0.0-0	0	0-0	0-0	0	0	0
13	Brannon Spector		1	0	1	0.0-0	0.0-0	0	0-0	0-0	0	0	0
30	Keith Maguire		1	0	1	0.0-0	0.0-0	0	0-0	0-0	0	0	0
6	Sheridan Jones		1	0	1	0.0-0	0.0-0	0	0-0	0-0	0	0	0
7	Justin Mascoll		1	0	1	0.0-0	0.0-0	0	0-0	0-0	0	0	0
78	Blake Miller		1	0	1	0.0-0	0.0-0	1	0-0	0-0	0	0	0
58	Holden Caspersen		0	1	1	0.0-0	0.0-0	0	0-0	0-0	0	0	0
98	Myles Murphy		0	1	1	0.0-0	0.0-0	0	0-0	0-0	0	0	2
		Totals	41	24	65	4.0-33	9.0-44	3	1-0	1-1	5	0	7





# LOUISVILLE

Pos	##	OFFENSE	Pos	##	OFFENSE
WR	0	Hudson, Tyler	WR	0	Williams, Antonio
QB	3	Cunningham, Malik	RB	1	Shipley, Will
WR	4	Smith, Braden	WR	10	Ngata, Joseph
TE	5	Ford, Marshon	WR	13	Spector, Brannon
OL	55	Chandler, Caleb	QB	5	Uiagalelei, DJ
OL	56	Brown, Renato	OL	56	Putnam, Will
OL	61	Hudson, Bryan	OL	71	McFadden, Jordan
OL	68	Gonzalez, Michael	OL	74	Tate, Marcus
RB	7	Evans, Tiyon	OL	77	Mayes, Mitchell
OL	70	Reid, Trevor	OL	78	Miller, Blake
WR	9	Huggins-Bruce, Ahmari	TE	84	Allen, Davis
Pos	##	DEFENSE	Pos	##	DEFENSE
LB	1	Sanogo, MoMo	LB	0	Carter, Barrett
CB	12	Brownlee, Jarvis	S	1	Mukuba, Andrew
DB	13	Clark, Kei'Trel	ΤK	11	Bresee, Bryan
LB	22	Abdullah, Yasir	тк	13	Davis, Tyler
S	26	Griffin, M.J.	CB	20	Wiggins, Nate
CB	3	Riley, Quincy	S	25	Phillips, Jalyn
DB	5	Minkins, Josh	DE	5	Henry, K.J.
DL	6	Diaby, YaYa	LB	54	Trotter Jr., Jeremiah
LB	7	Montgomery, Monty	CB	6	Jones, Sheridan
DL	9	Gillotte, Ashton	DE	7	Mascoll, Justin
DL	99	Tell, Dezmond	S	9	Mickens, R.J.

**CLEMSON** 

#### Louisville

10-Perry, Ben, 11-Jones, Dorian, 14-Dallas, Marvin, 15-Wilson, Kam, 17-Hamilton, Jackson, 19-Domann, Brock, 2-Jones, Chandler, 20-Turner, Maurice, 23-Cloyd, K.J., 25-Jordan, Jawhar, 25-Hutchinson, D'Angelo, 28-Franklin, Trey, 32-Turner, James, 34-Quinn, T.J., 40-Travelstead, Brock, 41-Puryear, Ramon, 41-Martin, Isaac, 42-Smith, Allen, 42-Lifson, Josh, 43-Reiger, Jack, 44-Sherman, Francis, 45-Martin, Duane, 48-Kochav, Shai, 49-Vassett, Mark, 74-Boone, Adonis, 79-Gueye, Makhete, 80-Bell, Chris, 84-Melton, Dez, 91-Thomas, Tawfiq, 93-Hodges, Brady, 93-Dawson, Jared, 95-Reiger, Mason

#### Clemson

10-Lukus, Jeadyn, 11-Ennis, Sage, 12-Covil Jr., Sherrod, 14-Swint, Kevin, 17-Woodaz, Wade, 19-Capehart, DeMonte, 2-Klubnik, Cade, 21-Greene, Malcolm, 23-Pride Jr., Toriano, 24-Venables, Tyler, 26-Mafah, Phil, 27-Donnelly, Carson, 29-Potter, B.T., 30-Maguire, Keith, 32-Reuben, Etinosa, 33-Orhorhoro, Ruke, 39-Swanson, Aidan, 40-Price, Luke, 42-Bentley, LaVonta, 45-Florenzo, Philip, 55-Page, Payton, 58-Caspersen, Holden, 6-Williams, E.J., 75-Howard, Trent, 8-Williams, Tré, 8-Randall, Adam, 81-Swinney, Drew, 9-Briningstool, Jake, 98-Murphy, Myles





# LOUISVILLE

			Drive Sta	rted			Dri	ve Ended		Consu	umed
Team	Qtr	Spot	Time	Obtained		Spot	Time		How lost	PI - Yds	TOP
LOU	1st	LOU25	10:17	Kickoff		LOU27	08:49		Punt	3 - 2	01:28
LOU		LOU17	07:38	Punt		LOU13	05:35		Punt	34	02:03
LOU		LOU20	02:22	Kickoff		CLE00	14:17	*1	OUCHDOWN	7 - 80	03:05
LOU	2nd	LOU23	12:11	Punt		LOU27	10:22		Punt	3 - 4	01:49
LOU		LOU46	07:22	Fumble		CLE37	04:29		Punt	6 - 17	02:53
LOU		LOU25	00:32	Kickoff		CLE14	00:00		End of half	5 - 61	00:32
LOU	3rd	LOU25	15:00	Kickoff		LOU32	13:28		Punt	3 - 7	01:32
LOU		LOU25	10:32	Kickoff		CLE05	05:57	*	FIELD GOAL	8 - 70	04:35
LOU		LOU39	04:37	Punt		CLE46	04:05		Fumble	2 - 15	00:32
LOU		LOU45	01:40	Fumble		LOU42	00:18		Punt	33	01:22
LOU	4th	CLE47	13:41	Punt		CLE25	10:57		Downs	8 - 22	02:44
LOU		LOU35	07:47	Punt		CLE45	05:40		Interception	6 - 20	02:07
LOU		LOU35	03:34	Fumble		LOU39	02:23		Downs	4 - 4	01:11
LOU		LOU25	02:13	Kickoff		CLE00	00:00	*7	OUCHDOWN	7 - 75	02:13
Louisville	9			Q1	Q2		Q3	Q4	H1	H2	Total
Time of po	ossession			05:56	05:57	(	08:01	08:15	11:53	16:16	28:09
3rd down o	conversions			1-3	1-3		1-4	0-4	2-6	1-8	3-14
Average fi	ield position			LOU21	LOU31	L	.OU34	LOU37	LOU26	LOU35	LOU31
4th down o	conversions			0-0	0-0		0-0	2-4	0-0	2-4	2-4

### CLEMSON

			Drive S	tarted			Dri	ve Ended		Consu	umed
Team	Qtr	Spot	Time	Obtai	ned	Spot	Time		How lost	PI - Yds	TOP
CLE	1st	CLE25	15:00	Kick	off	LOU00	10:17	**	TOUCHDOWN	12 - 75	04:43
CLE		CLE46	08:49	Pur	nt	LOU47	07:38		Punt	3 - 7	01:11
CLE		CLE32	05:35	Pur	nt	LOU02	02:25	*	FIELD GOAL	8 - 66	03:10
CLE	2nd	CLE25	14:11	Kick	off	CLE34	12:11		Punt	3 - 9	02:00
CLE		CLE31	10:22	Pur	nt	LOU46	07:22		Fumble	7 - 23	03:00
CLE		CLE20	04:29	Pur	nt	LOU00	00:32	**	TOUCHDOWN	10 - 80	03:57
CLE	3rd	CLE15	13:28	Pur	nt	LOU00	10:32	**	TOUCHDOWN	8 - 85	02:56
CLE		CLE25	05:57	Kick	off	CLE20	04:37		Punt	35	01:20
CLE		CLE46	04:05	Fum	ble	LOU32	01:40		Fumble	5 - 22	02:25
CLE		CLE10	00:18	Pur	nt	CLE17	13:41		Punt	3 - 7	01:37
CLE	4th	CLE25	10:57	Dow	ns	CLE39	07:47		Punt	5 - 14	03:10
CLE		CLE43	05:40	Interce	ption	LOU35	03:34		Fumble	6 - 22	02:06
CLE		LOU39	02:23	Dow	ns	LOU00	02:13	*-	TOUCHDOWN	1 - 39	00:10
Clemson				Q1	Q2	Q3		Q4	H1	H2	Total
Time of po	ossession			09:04	09:03	06:59		06:45	18:07	13:44	31:51
3rd down c	conversions			2-4	1-3	1-4		0-2	3-7	1-6	4-13
Average fi	eld position			CLE34	CLE25	CLE24		CLE43	CLE30	CLE32	CLE31
4th down c	conversions			0-0	0-0	0-0		0-0	0-0	0-0	0-0





			Drive Sta	rted	1	Drive I	Ended	Consu	med
Team	Qtr	Spot	Time	Obtained	Spot	Time	How lost	PI - Yds	TOP
CLE	1st	CLE25	15:00	Kickoff	LOU00	10:17	*TOUCHDOWN	12 - 75	04:43
LOU		LOU25	10:17	Kickoff	LOU27	08:49	Punt	3 - 2	01:28
CLE		CLE46	08:49	Punt	LOU47	07:38	Punt	3 - 7	01:11
LOU		LOU17	07:38	Punt	LOU13	05:35	Punt	34	02:03
CLE		CLE32	05:35	Punt	LOU02	02:25	*FIELD GOAL	8 - 66	03:10
LOU		LOU20	02:22	Kickoff	CLE00	14:17	<b>*TOUCHDOWN</b>	7 - 80	03:05
CLE	2nd	CLE25	14:11	Kickoff	CLE34	12:11	Punt	3 - 9	02:00
LOU		LOU23	12:11	Punt	LOU27	10:22	Punt	3 - 4	01:49
CLE		CLE31	10:22	Punt	LOU46	07:22	Fumble	7 - 23	03:00
LOU		LOU46	07:22	Fumble	CLE37	04:29	Punt	6 - 17	02:53
CLE		CLE20	04:29	Punt	LOU00	00:32	<b>*TOUCHDOWN</b>	10 - 80	03:57
LOU		LOU25	00:32	Kickoff	CLE14	00:00	End of half	5 - 61	00:32
LOU	3rd	LOU25	15:00	Kickoff	LOU32	13:28	Punt	3 - 7	01:32
CLE		CLE15	13:28	Punt	LOU00	10:32	<b>*TOUCHDOWN</b>	8 - 85	02:56
LOU		LOU25	10:32	Kickoff	CLE05	05:57	*FIELD GOAL	8 - 70	04:35
CLE		CLE25	05:57	Kickoff	CLE20	04:37	Punt	35	01:20
LOU		LOU39	04:37	Punt	CLE46	04:05	Fumble	2 - 15	00:32
CLE		CLE46	04:05	Fumble	LOU32	01:40	Fumble	5 - 22	02:25
LOU		LOU45	01:40	Fumble	LOU42	00:18	Punt	33	01:22
CLE		CLE10	00:18	Punt	CLE17	13:41	Punt	3 - 7	01:37
LOU	4th	CLE47	13:41	Punt	CLE25	10:57	Downs	8 - 22	02:44
CLE		CLE25	10:57	Downs	CLE39	07:47	Punt	5 - 14	03:10
LOU		LOU35	07:47	Punt	CLE45	05:40	Interception	6 - 20	02:07
CLE		CLE43	05:40	Interception	LOU35	03:34	Fumble	6 - 22	02:06
LOU		LOU35	03:34	Fumble	LOU39	02:23	Downs	4 - 4	01:11
CLE		LOU39	02:23	Downs	LOU00	02:13	<b>*TOUCHDOWN</b>	1 - 39	00:10
LOU		LOU25	02:13	Kickoff	CLE00	00:00	<b>*TOUCHDOWN</b>	7 - 75	02:13



R1

# **1st Quarter**

Louisville wins toss and defers; CLE will receive; LOU will defend West end-zone. #40 B.Travelstead kickoff 65 yards to the CLE00, Touchback.

# - -

Clem	ison driv	e starts at 15:00	
1-10	CLE25	No Huddle-Shotgun #5 D.Uiagalelei rush middle for 7 yards gain to the CLE32 (#22 Y.Abdullah).	
2-3	CLE32	No Huddle-Shotgun #5 D.Uiagalelei rush middle for 4 yards gain to the CLE36 (#1 M.Sanogo), 1ST DOWN.	R1
1-10	CLE36	No Huddle-Shotgun #5 D.Uiagalelei pass incomplete short right to #13 B.Spector QB hurried by #7 M.Montgomery.	
2-10	CLE36	No Huddle-Shotgun #5 D.Uiagalelei pass incomplete short right to #13 B.Spector broken up by #13 K.Clark. The previous	
		play is under review. The ruling on the field stands.	
3-10	CLE36	PENALTY CLE False Start (#56 W.Putnam) 5 yards from CLE36 to CLE31. NO PLAY.	
3-15	CLE31	No Huddle-Shotgun #5 D.Uiagalelei pass complete deep left to #10 J.Ngata for 24 yards to the LOU45, out of bounds at	P2
		LOU45, 1ST DOWN.	
1-10	LOU45	No Huddle-Shotgun #5 D.Uiagalelei rush left for 3 yards gain to the LOU42 (#7 M.Montgomery; #41 R.Puryear).	
2-7	LOU42	No Huddle-Shotgun #5 D.Uiagalelei pass complete short right to #9 J.Briningstool for 6 yards to the LOU36 (#5 J.Minkins).	
3-1	LOU36	No Huddle-Shotgun #1 W.Shipley rush middle for 1 yard gain to the LOU35 (#1 M.Sanogo; #22 Y.Abdullah), 1ST DOWN.	R3
1-10	LOU35	No Huddle-Shotgun #5 D.Uiagalelei pass complete deep left to #0 A.Williams for 11 yards to the LOU24 (#12 J.Brownlee),	P4
		out of bounds, 1ST DOWN.	
1-10	LOU24	PENALTY CLE False Start (#6 E.Williams) 5 yards from LOU24 to LOU29. NO PLAY.	
1-15	LOU29	No Huddle-Shotgun #1 W.Shipley rush middle for 17 yards gain to the LOU12 (#5 J.Minkins), 1ST DOWN.	R5
1-10	LOU12	No Huddle-Shotgun #1 W.Shipley rush right for 1 yard gain to the LOU11 (#1 M.Sanogo; #6 Y.Diaby).	
2-9	LOU11	No Huddle-Shotgun #5 D.Uiagalelei rush middle for 11 yards gain to the LOU00 TOUCHDOWN, clock 10:17, 1ST DOWN.	R6
	LOU03	#29 B.Potter kick attempt good (H: #81 D.Swinney, LS: #45 P.Florenzo).	
		Louisville 0, Clemson 7.	
		10 mlaure 75 member 04.40	

12 plays, 75 yards, 04:43

#29 B.Potter kickoff 65 yards to the LOU00, Touchback.

#### Louisville drive starts at 10:17

1-10 LOU25 No Huddle-Shotgun #7 T.Evans rush left for 1 yard gain to the LOU26 (#54 J.Trotter Jr.; #5 K.Henry).

LOU26 No Huddle-Shotgun #7 T.Evans rush middle for 1 yard gain to the LOU27 (#13 T.Davis; #25 J.Phillips). 2-9

- LOU27 No Huddle-Shotgun #3 M.Cunningham pass incomplete short left to #0 T.Hudson broken up by #20 N.Wiggins. 3-8
- LOU27 #49 M.Vassett punt 37 yards to the CLE36 #0 A.Williams return 10 yards to the CLE46 (#10 B.Perry), out of bounds. 4-8
  - 3 plays, 2 yards, 01:28

#### Clemson drive starts at 08:49

- 1-10 CLE46 No Huddle-Shotgun #5 D.Uiagalelei rush middle for 3 yards gain to the CLE49 (#22 Y.Abdullah; #41 R.Puryear).
- 2-7 CLE49 No Huddle-Shotgun #1 W.Shipley rush left for 4 yards gain to the LOU47 (#95 M.Reiger).
- LOU47 No Huddle-Shotgun #5 D.Uiagalelei pass incomplete short left to #10 J.Ngata broken up by #12 J.Brownlee. 3-3
- 4-3 LOU47 #39 A.Swanson punt 30 yards to the LOU17 fair catch by #4 B.Smith at LOU17.
  - 3 plays, 7 yards, 01:11

#### Louisville drive starts at 07:38

- 1-10 LOU17 No Huddle-Shotgun #25 J.Jordan rush middle for 2 yards gain to the LOU19 (#0 B.Carter).
- 2-8 LOU19 No Huddle-Shotgun #3 M.Cunningham pass complete short left to #25 J.Jordan for 2 yards to the LOU21 (#25 J.Phillips).
- LOU21 Shotgun #3 M.Cunningham sacked for loss of 8 yards to the LOU13 (#11 B.Bresee). 3-6
- 4-14 LOU13 #49 M.Vassett punt 68 yards to the CLE19 #0 A.Williams return 13 yards to the CLE32 (#15 K.Wilson).
  - 3 plays, -4 yards, 02:03

# Clomeon drive starts at 05:35

Olcili	3011 0110		
1-10	CLE32	No Huddle-Shotgun #5 D.Uiagalelei pass complete short left to #81 D.Swinney for 8 yards to the CLE40 (#5 J.Minkins).	
2-2	CLE40	No Huddle-Shotgun #1 W.Shipley rush middle for 4 yards gain to the CLE44 (#11 D.Jones), 1ST DOWN.	R7
1-10	CLE44	No Huddle-Shotgun #5 D.Uiagalelei pass complete deep right to #0 A.Williams for 36 yards to the LOU20 (#12 J.Brownlee),	P8
		1ST DOWN.	
1-10	LOU20	No Huddle-Shotgun #26 P.Mafah rush middle for 11 yards gain to the LOU09 (#26 M.Griffin), 1ST DOWN.	R9
1-G	LOU09	No Huddle-Shotgun #5 D.Uiagalelei pass complete short right to #0 A.Williams for 7 yards to the LOU02 (#26 M.Griffin; #12	
		J.Brownlee).	
2-G	LOU02	No Huddle-Shotgun #26 P.Mafah rush middle for 0 yards to the LOU02 (#10 B.Perry).	
3-G	LOU02	No Huddle-Shotgun #5 D.Uiagalelei pass incomplete short left to #0 A.Williams.	
4-G	LOU02	#29 B.Potter field goal attempt from 19 yards GOOD (H: #81 D.Swinney, LS: #45 P.Florenzo), clock 02:25.	

#### Louisville 0, Clemson 10. 8 plays, 66 yards, 03:10

#29 B.Potter kickoff 63 yards to the LOU02 #25 J.Jordan return 18 yards to the LOU20 (#23 T.Pride Jr.).

#### Louisville drive starts at 02:22

1-10 LOU20	No Huddle-Shotgun #3 M.Cunningham pass complete short middle to #7 T.Evans for 2 yards loss to the LOU18 (#0
	B.Carter; #5 K.Henry).

- 2-12 LOU18 No Huddle-Shotgun #3 M.Cunningham pass incomplete short right to #0 T.Hudson.
- 3-12 LOU18 Shotgun #25 J.Jordan rush left for 44 yards gain to the CLE38 (#9 R.Mickens), 1ST DOWN.
  - 1-10 CLE38 No Huddle-Shotgun #3 M.Cunningham rush right for 5 yards loss to the CLE43 (#9 R.Mickens).

No Huddle-Shotgun #3 M.Cunningham pass complete deep left to #0 T.Hudson for 19 yards to the CLE24 (#1 A.Mukuba), 2-15 CLE43 P2 1ST DOWN.

	Time 1st Downs							ersions			
Summary	Score	Poss	R	Р	Х	Т	3rd	4td	Rushing	Passing	Penalties
Louisville	0	05:56	1	1	0	2	1-3	0-0	6-35	3-5-0-19	0-0
Clemson	10	09:04	6	3	0	9	2-4	0-0	12-66	6-10-0-92	2-10





FIRST QUARTER									LOU				CLE		
Score									0				10		
FIRST DOWNS									2				9		
RUSHES-YARDS (NE	Т)								6-35				12-66	3	
PASSING YDS (NET)									19				92		
Passes Cmp-Att-Int									3-5-0				6-10-0	С	
TOTAL OFFENSE PL	AYS-YAR	DS							11-54				22-15	8	
Fumble Returns-Yards									0-0				0-0		
Punt Returns-Yards									0-0				2-23		
Kickoff Returns-Yards									1-18				0-0		
Interception Returns-Y	ards								0-0				0-0		
Punts (Number-Avg)									2-52.5				1-30.0	С	
Fumbles-Lost									0-0				0-0		
Penalties-Yards									0-0				2-10		
Possession Time									05:56				09:04	ţ	
Third-Down Conversion	าร								1 of 3				2 of 4	1	
Fourth-Down Conversion	ons								0 of 0				0 of 0	)	
Red-Zone Scores-Cha	nces								1-1				2-2		
	LC	DUIS	VILLE							CLEM	SON				
Rushing	No.	Gain	Loss	Net	TD	Lg	Avg	Rushing	No.	Gain	Loss	Net	TD	Lg	Av
Jawhar Jordan	2	46	0	46	0	44	23.0	DJ Uiagalelei	5	28	0	28	1	11	5.
Tiyon Evans	2	2	0	2	0	1	1.0	Will Shipley	5	27	0	27	0	17	5.
Malik Cunningham	2	0	13	-13	0	0	-6.5	Phil Mafah	2	11	0	11	0	11	5.
Passing	C-A-I	Y	/ds 1	ГD	Long	1	Sack	Passing	C-A	<b>-</b> I	Yds	TD	Long	g	Sack
Malik Cunningham	3-5-0		19	0	19		1	DJ Uiagalelei	6-10	)-0	92	0	36		0
Receiving	TAR	No.	Yards	YA	C	TD	Long	Receiving	TAR	No.	Yards	YA	AC 1	TD	Long
Tyler Hudson	3	1	19	1	5	0	19	Antonio Williams	4	3	54	3	4	0	36
Jawhar Jordan	1	1	2	5	5	0	2	Joseph Ngata	2	1	24	(	)	0	24
Tiyon Evans	1	1	-2	2	2	0	0	Drew Swinney	1	1	8	ç	•	0	8
-								Jake Briningstool	1	1	6	7	7	0	6
Punting	No.	Yds	Avg	Lor	na	In20	ТВ	Punting	No.	Yds	Avg	Lor	na	In20	TE
Mark Vassett	2	105	52.5	68	-	0	0	Aidan Swanson	1	30	30.0	30	-	1	0
Punt Returns	No.		Yards		TD		ong	Punt Returns	No.		Yards		TD	L	ong
						-	9	Antonio Williams	2		23		0		13
Kick Returns	No.		Yards	-	TD		ong	Kick Returns	No.		Yards		TD		ong
Jawhar Jordan	1		18		0		18						_		J9
Tackles	UA-A		Total		Sacks		TFL	Tackles	UA	-Δ	Total		Sacks		TFL
Jarvis Brownlee	2-1	-	3		0.0		0.0	Barrett Carter	1-		2		0.0		0.5
Josh Minkins	3-0		3		0.0		0.0	Jalyn Phillips	1-		2		0.0		0.0
MoMo Sanogo	3-0 1-2		3		0.0		0.0	K.J. Henry	0-		2		0.0		0.0
Yasir Abdullah	1-2		3		0.0		0.0	R.J. Mickens	2-		2		0.0		
asii Aduullali			3		0.0		0.0	n.J. WICKENS	2-	0	2		0.0		1.0 <b>V-i</b>
Qtr Time Scoring F	NI														

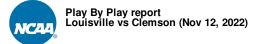




		2nd Quarter	
1-10	CLE24	No Huddle-Shotgun #3 M.Cunningham pass complete short right to #25 J.Jordan for 8 yards to the CLE16 (#54 J.Trotter Jr.), out of bounds.	
2-2		No Huddle-Shotgun #7 T.Evans rush right for 16 yards gain to the CLE00 TOUCHDOWN, clock 14:17, 1ST DOWN. #32 J.Turner kick attempt good (H: #93 B.Hodges, LS: #48 S.Kochav).	R3
		Louisville 7, Clemson 10.	
Clarr		7 plays, 80 yards, 03:05 #40 B.Travelstead kickoff 62 yards to the CLE03 #1 W.Shipley return 18 yards to the CLE21 (#25 D.Hutchinson) PENALTY LOU Offside (#43 J.Reiger) 5 yards from LOU35 to LOU30. NO PLAY. #40 B.Travelstead kickoff 70 yards to the CLE00, Touchback.	
1-10	CLE25	ve starts at 14:11 No Huddle-Shotgun #26 P.Mafah rush middle for 6 yards gain to the CLE31 (#1 M.Sanogo; #7 M.Montgomery).	
2-4		No Huddle-Shotgun #5 D.Uiagalelei pass complete short right to #1 W.Shipley for 2 yards loss to the CLE29 (#12 J.Brownlee). No Huddle-Shotgun #5 D.Uiagalelei pass complete short left to #0 A.Williams for 5 yards to the CLE34 (#5 J.Minkins).	
3-6		(12:17) Timeout by CLE.	
4-1	GLE34	#39 A.Swanson punt 43 yards to the LOU23 fair catch by #4 B.Smith at LOU23. 3 plays, 9 yards, 02:00	
		ive starts at 12:11	
2-7 3-9	LOU26 LOU24	No Huddle-Shotgun #25 J.Jordan rush middle for 3 yards gain to the LOU26 (#5 K.Henry). No Huddle-Shotgun #25 J.Jordan rush middle for 2 yards loss to the LOU24 (#0 B.Carter). No Huddle-Shotgun #3 M.Cunningham rush left for 3 yards gain to the LOU27 (#24 T.Venables), out of bounds. #49 M.Vassett punt 42 yards to the CLE31.	
Clam	oon driv	3 plays, 4 yards, 01:49	
		No Huddle-Shotgun #5 D.Uiagalelei rush middle for 5 yards gain to the CLE36 (#6 Y.Diaby).	
2-5	CLE36	No Huddle-Shotgun #26 P.Mafah rush middle for 3 yards gain to the CLE39 (#26 M.Griffin).	
		No Huddle-Shotgun #5 D.Uiagalelei rush middle for 3 yards gain to the CLE42 (#1 M.Sanogo), 1ST DOWN. No Huddle-Shotgun #5 D.Uiagalelei pass complete deep left to #9 J.Briningstool for 26 yards to the LOU32 (#5 J.Minkins),	R10 P11
1-10	LOU32	out of bounds, 1ST DOWN. No Huddle-Shotgun #5 D.Uiagalelei pass complete short right to #0 A.Williams for 4 yards loss to the LOU36 (#13 K.Clark). (07:32) Timeout by CLE.	
2-14	LOU36	No Huddle-Shotgun #5 D.Uiagalelei pass incomplete short right to #8 A.Randall.	
3-14	LOU36	No Huddle-Shotgun #5 D.Uiagalelei sacked for loss of 10 yards to the LOU46 (#22 Y.Abdullah), fumble by #5 D.Uiagalelei recovered by LOU #6 Y.Diaby at LOU46, End Of Play.	
Loui	sville dr	ive starts at 07:22	
1-10 2-6		No Huddle-Shotgun #3 M.Cunningham pass complete short left to #0 T.Hudson for 4 yards to the LOU50 (#9 R.Mickens). No Huddle-Shotgun #3 M.Cunningham pass incomplete short right to #0 T.Hudson QB hurried by #5 K.Henry. (06:33) Timeout by LOU.	
3-6	CLE50	No Huddle-Shotgun #3 M.Cunningham pass complete short left to #5 M.Ford for 9 yards to the CLE41, out of bounds at CLE41, 1ST DOWN.	P4
2-10	CLE41 CLE37	Shotgun #7 T.Evans rush left for 0 yards to the CLE41 (#54 J.Trotter Jr.; #13 T.Davis). No Huddle-Shotgun #3 M.Cunningham rush right for 4 yards gain to the CLE37 (#1 A.Mukuba), out of bounds. No Huddle-Shotgun #4 B.Smith pass incomplete short right to #5 M.Ford QB hurried by #98 M.Murphy. #49 M.Vassett punt 37 yards to the CLE00, Touchback.	
Clem	son driv	e starts at 04:29 6 plays, 17 yards, 02:53	
1-10	CLE20	No Huddle-Shotgun #1 W.Shipley rush middle for 6 yards gain to the CLE26 fumbled by #1 W.Shipley at CLE22 forced by #11 D.Jones recovered by CLE #10 J.Ngata at CLE26, End Of Play.	
2-4 1-10		No Huddle-Shotgun #1 W.Shipley rush right for 10 yards gain to the CLE36 (#12 J.Brownlee), 1ST DOWN. No Huddle-Shotgun #5 D.Uiagalelei pass complete deep right to #84 D.Allen for 14 yards to the CLE50 (#12 J.Brownlee), 1ST DOWN.	R12 P13
1-10 2-8		No Huddle-Shotgun #5 D.Uiagalelei rush middle for 2 yards gain to the LOU48 (#13 K.Clark). No Huddle-Shotgun #5 D.Uiagalelei pass complete deep middle to #13 B.Spector for 11 yards to the LOU37 (#13 K.Clark; #3 Q.Riley), 1ST DOWN.	P14
1-10	LOU37	No Huddle-Shotgun #5 D.Uiagalelei pass incomplete short right to #8 A.Randall.	
2-10 3-8		No Huddle-Shotgun #1 W.Shipley rush middle for 2 yards gain to the LOU35 (#1 M.Sanogo; #13 K.Clark). No Huddle-Shotgun #5 D.Uiagalelei pass incomplete short right to #1 W.Shipley PENALTY LOU Pass Interference (#5 J.Minkins) 15 yards from LOU35 to LOU20, 1ST DOWN. NO PLAY.	X15
2-1	LOU11	No Huddle-Shotgun #5 D.Uiagalelei pass complete short right to #6 E.Williams for 9 yards to the LOU11 (#5 J.Minkins). No Huddle-Shotgun #26 P.Mafah rush right for 7 yards gain to the LOU04 (#11 D.Jones), 1ST DOWN. No Huddle-Shotgun #5 D.Uiagalelei pass complete short middle to #0 A.Williams for 4 yards to the LOU00 TOUCHDOWN, clock 00:32.	R16
	LOU03	#29 B.Potter kick attempt good (H: #81 D.Swinney, LS: #45 P.Florenzo).	
		Louisville 7, Clemson 17.	
		<i>10 plays, 80 yards, 03:57</i> #29 B.Potter kickoff 65 yards to the LOU00, Touchback.	
		ive starts at 00:32	
1-10 2-6		No Huddle-Shotgun #3 M.Cunningham pass complete short left to #4 B.Smith for 4 yards to the LOU29 (#20 N.Wiggins). Shotgun #3 M.Cunningham pass complete deep middle to #4 B.Smith for 11 yards to the LOU40 (#1 A.Mukuba; #54 J.Trotter Jr.), 1ST DOWN. (00:20) Timeout by LOU	P5

- (00:20) Timeout by LOU.
   1-10 LOU40 No Huddle-Shotgun #3 M.Cunningham pass complete deep left to #0 T.Hudson for 11 yards to the CLE49 (#20 N.Wiggins), P6 1ST DOWN.

POWERED BY genius sports



1-10 CLE49 No Huddle-Shotgun #3 M.Cunningham pass complete short middle to #0 T.Hudson for 9 yards to the CLE40, End Of Play. (00:02) Timeout by CLE. CLE40 No Huddle-Shotgun #3 M.Cunningham rush middle for 26 yards gain to the CLE14 (#20 N.Wiggins), 1ST DOWN.

R7 2-1 5 plays, 61 yards, 00:32

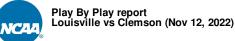
		Time		1st D	owns		Conve	ersions			
Summary	Score	Poss	R	Р	Х	Т	3rd	4td	Rushing	Passing	Penalties
Louisville	7	05:57	2	3	0	5	1-3	0-0	7-50	7-9-0-56	2-20
Clemson	7	09:03	3	3	1	7	1-3	0-0	10-34	8-10-0-63	0-0





SECOND QUARTER									LOU				CLE		
Score									7				7		
FIRST DOWNS									5				7		
RUSHES-YARDS (NE	T)								7-50				10-34	ļ	
PASSING YDS (NET)									56				63		
Passes Cmp-Att-Int									7-9-0				8-10-0	C	
TOTAL OFFENSE PL	AYS-YAF	RDS							16-106				20-97	7	
Fumble Returns-Yards									0-0				0-0		
Punt Returns-Yards									0-0				0-0		
Kickoff Returns-Yards									0-0				0-0		
Interception Returns-Y	ards								0-0				0-0		
Punts (Number-Avg)									2-39.5				1-43.0	0	
Fumbles-Lost									0-0				2-1		
Penalties-Yards									2-20				0-0		
Possession Time									05:57				09:03	3	
Third-Down Conversior	าร								1 of 3				1 of 3	3	
Fourth-Down Conversion	ons								0 of 0				0 of 0	)	
Red-Zone Scores-Char	nces								0-0				1-1		
	LC	OUIS\	/ILLE							CLEN	ISON				
Rushing	No.	Gain	Loss	Net	TD	Lg	Avg	Rushing	No.	Gain	Loss	Net	TD	Lg	Avç
Malik Cunningham	3	33	0	33	0	26	11.0	Will Shipley	3	18	0	18	0	10	6.0
Tiyon Evans	2	16	0	16	1	16	8.0	Phil Mafah	3	16	0	16	0	7	5.3
Jawhar Jordan	2	3	2	1	0	3	0.5	DJ Uiagalelei	4	10	10	0	0	5	0.0
								Joseph Ngata	0	0	0	0	0	0	0.0
Passing	C-A-I	Y	ds 1	ГD	Long	3	Sack	Passing	C-A	-I	Yds	TD	Long	g	Sack
Malik Cunningham	7-8-0	Ę	56	0	11		0	DJ Uiagalelei	8-10	-0	63	1	26		1
Braden Smith	0-1-0		0	0	0		0								
Receiving	TAR	No.	Yards	Y/	AC	TD	Long	Receiving	TAR	No.	Yards	S YA	C 1	TD	Long
Tyler Hudson	4	3	24	5	5	0	11	Antonio Williams	3	3	5	C	)	1	5
Braden Smith	2	2	15	3	3	0	11	Jake Briningstool	1	1	26	2	3	0	26
Marshon Ford	2	1	9	(	)	0	9	Davis Allen	1	1	14	5	5	0	14
Jawhar Jordan	1	1	8	1	2	0	8	Brannon Spector	1	1	11	7	,	0	11
Punting	No.	Yds	Avg	Lor	ng	In20	тв	Punting	No.	Yds	Avg	Lor	ng	In20	тв
Mark Vassett	2	79	39.5	42	2	0	1	Aidan Swanson	1	43	43.0	43	}	0	0
Punt Returns	No.		Yards	•	TD	L	ong	Punt Returns	No.		Yards	-	TD	L	ong
Kick Returns	No.		Yards		TD	L	ong	Kick Returns	No.		Yards	-	TD	L	ong
Tackles	UA-A	1	Total	;	Sacks		TFL	Tackles	UA	A	Total	(	Sacks		TFL
Kei'Trel Clark	2-2		4		0.0		1.0	Jeremiah Trotter Jr.	1-2		3		0.0		0.0
Jarvis Brownlee	3-0		3		0.0		1.0	Nate Wiggins	3-0		3		0.0		0.0
Josh Minkins	3-0		3		0.0		0.0	Andrew Mukuba	1-1		2		0.0		0.0
MoMo Sanogo	1-2		3		0.0		0.0	Barrett Carter	1-(		1		0.0		1.0
Qtr Time Scoring F			2								·				V-H
2nd 14:17 LOU - #7		6 vd m	ich (#20	I Turn	or kiek	) 7 00	03.05								7-0
2110 14.17 LUU - #/			oass fron				-								7-0

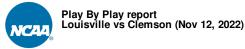




# 3rd Quarter

Time 1st Downs Conversions	
<b>Clemson drive starts at 00:18</b> 1-10 CLE10 No Huddle-Shotgun #1 W.Shipley rush middle for 6 yards gain to the CLE16 (#1 M.Sanogo).	
4-13 LOU42 #49 M.Vassett punt 48 yards to the CLE10 fair catch by #0 A.Williams at CLE10. 3 plays, -3 yards, 01:22	
<ul> <li>1-10 LOU45 No Huddle-Shotgun #19 B.Domann sacked for loss of 4 yards to the LOU41 (#0 B.Carter).</li> <li>2-14 LOU41 No Huddle-Shotgun #19 B.Domann pass complete short right to #20 M.Turner for 1 yard to the LOU42 (#5 K.F 3-13 LOU42 No Huddle-Shotgun #19 B.Domann pass incomplete short right to #5 M.Ford broken up by #0 B.Carter QB hur J.Trotter Jr</li> </ul>	
the LOU45 fumbled by #11 D.Jones at LOU45 forced by #78 B.Miller, out of bounds at LOU45. 5 plays, 22 yards, 02:25 Louisville drive starts at 01:40	
<ul> <li>2-5 LOU34 No Huddle-Shotgun #1 W.Shipley rush left for 0 yards to the LOU34 (#11 D.Jones).</li> <li>3-5 LOU34 No Huddle-Shotgun #5 D.Uiagalelei pass complete short left to #0 A.Williams for 2 yards to the LOU32 fumblec</li> <li>A.Williams at LOU30 forced by #22 Y.Abdullah recovered by LOU #11 D.Jones at LOU32 #11 D.Jones return 1</li> </ul>	
<ul> <li>1-10 CLE46 No Huddle-Shotgun #5 D.Uiagalelei pass complete short left to #0 A.Williams for 6 yards to the LOU48 (#3 Q.F</li> <li>2-4 LOU48 No Huddle-Shotgun #5 D.Uiagalelei rush left for 9 yards gain to the LOU39 (#3 Q.Riley), out of bounds, 1ST D0</li> <li>1-10 LOU39 PENALTY CLE False Start (#71 J.McFadden) 5 yards from LOU39 to LOU44. NO PLAY.</li> <li>1-15 LOU44 No Huddle-Shotgun #5 D.Uiagalelei rush left for 10 yards gain to the LOU34 (#1 M.Sanogo).</li> </ul>	
Clemson drive starts at 04:05	ilov)
<ul> <li>1-10 LOU39 No Huddle-Shotgun #19 B.Domann pass complete short middle to #7 T.Evans for 4 yards to the LOU43 (#54 J</li> <li>2-6 LOU43 No Huddle-Shotgun #7 T.Evans rush left for 11 yards gain to the CLE46 fumbled by #7 T.Evans at LOU50 forc</li> <li>J.Trotter Jr. recovered by CLE #25 J.Phillips at CLE46, End Of Play.</li> <li>2 plays, 15 yards, 00:32</li> </ul>	
<i>3 plays, -5 yards, 01:20</i> <i>3 plays, -5 yards, 01:20</i>	····•00002).
<ul> <li>2-9 CLE26 No Huddle-Shotgun #26 P.Malan rush middle for 1 yard gain to the CLE26 (#1 M.Sanogo).</li> <li>3-15 CLE20 No Huddle-Shotgun #5 D.Uiagalelei pass incomplete short right.</li> <li>4-15 CLE20 #39 A.Swanson punt 54 yards to the LOU26 #4 B.Smith return 13 yards to the LOU39 (#58 H.Caspersen; #17</li> </ul>	W Woodaz)
#40 B.Travelstead kickoff 65 yards to the CLE00, Touchback. <b>Clemson drive starts at 05:57</b> 1-10 CLE25 No Huddle-Shotgun #26 P.Mafah rush middle for 1 yard gain to the CLE26 (#1 M.Sanogo).	
Louisville 10, Clemson 24.           8 plays, 70 yards, 04:35	
3-G CLE13 No Huddle-Shotgun #19 B.Domann rush right for 8 yards gain to the CLE05 (#54 J.Trotter Jr.). 4-G CLE05 #32 J.Turner field goal attempt from 22 yards GOOD (H: #93 B.Hodges, LS: #48 S.Kochav), clock 05:57.	
2-G CLE03 No Huddle-Shotgun #19 B.Domann sacked for loss of 10 yards to the CLE13 (#17 W.Woodaz), fumble by #19 recovered by LOU #25 J.Jordan at CLE13, End Of Play.	B.Domann
1-TO LOO43 No Huddle-Shotgun #19 B.Domann pass complete deep right to #0 1.Huddon for 54 yards to the CLE03 (#201 1ST DOWN. 1-G CLE03 No Huddle-Shotgun #25 J.Jordan rush left for 0 yards to the CLE03 (#25 J.Phillips).	
<ul> <li>3-3 LOU32 No Huddle-Shotgun #19 B.Domann pass complete deep middle to #5 M.Ford for 11 yards to the LOU43 (#0 B. DOWN.</li> <li>1-10 LOU43 No Huddle-Shotgun #19 B.Domann pass complete deep right to #0 T.Hudson for 54 yards to the CLE03 (#20 N)</li> </ul>	
Louisville drive starts at 10:32 1-10 LOU25 No Huddle-Shotgun #25 J.Jordan rush middle for 1 yard loss to the LOU24 (#33 R.Orhorhoro; #54 J.Trotter Jr. 2-11 LOU24 No Huddle-Shotgun #19 B.Domann pass complete short right to #0 T.Hudson for 8 yards to the LOU32 (#20 N	Wiggins).
<i>8 plays, 85 yards, 02:56</i> #29 B.Potter kickoff 65 yards to the LOU00, Touchback.	
Louisville 7, Clemson 24.	
1-14 LOU25 Shotgun #1 W.Shipley rush middle for 25 yards gain to the LOU00 TOUCHDOWN, clock 10:32, 1ST DOWN. LOU03 #29 B.Potter kick attempt good (H: #81 D.Swinney, LS: #45 P.Florenzo).	R21
bounds, 1ST DOWN. 1-10 LOU21 Shotgun #0 A.Williams pass complete short left to #5 D.Uiagalelei for 6 yards to the LOU15 (#1 M.Sanogo) PEI Holding (#71 J.McFadden) 10 yards from LOU15 to LOU25.	IALTY CLE
LOU25. 3-4 LOU25 Shotgun #5 D.Uiagalelei pass complete short right to #0 A.Williams for 4 yards to the LOU21 (#12 J.Brownlee),	
DOWN. 1-10 LOU31 No Huddle-Shotgun #5 D.Uiagalelei pass incomplete short right to #6 E.Williams. 2-10 LOU31 No Huddle-Shotgun #5 D.Uiagalelei pass complete short left to #10 J.Ngata for 6 yards to the LOU25, out of bo	unds at
<ul> <li>1-10 CLE32 No Huddle-Shotgun #26 P.Mafah rush right for 25 yards gain to the LOU43 (#26 M.Griffin), 1ST DOWN.</li> <li>1-10 LOU43 No Huddle-Shotgun #5 D.Uiagalelei pass complete deep left to #0 A.Williams for 12 yards to the LOU31 (#2 C.</li> </ul>	R18 Jones), 1ST P19
Clemson drive starts at 13:28 1-10 CLE15 No Huddle-Shotgun #1 W.Shipley rush middle for 2 yards gain to the CLE17 (#9 A.Gillotte) PENALTY LOU Fac A.Gillotte) 15 yards from CLE17 to CLE32, 1ST DOWN.	e Mask (#9 X17
<ul> <li>3-2 LOU33 Shotgun #7 T.Evans rush middle for 1 yard loss to the LOU32 (#11 B.Bresee; #17 W.Woodaz).</li> <li>4-3 LOU32 #49 M.Vassett punt 53 yards to the CLE15 fair catch by #0 A.Williams at CLE15. 3 plays, 7 yards, 01:32</li> </ul>	
2-10 LOU25 No Huddle-Shotgun #19 B.Domann pass complete short left to #9 A.Huggins-Bruce for 8 yards to the LOU33, or at LOU33.	out of bounds
Louisville drive starts at 15:00 1-10 LOU25 No Huddle-Shotgun #19 B.Domann pass incomplete short right to #7 T.Evans broken up by #11 B.Bresee.	
<b>3rd Quarter</b> #29 B.Potter kickoff 65 yards to the LOU00, Touchback.	

POWERED BY **genius sports** 



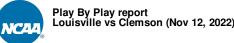
Summary	Score	Poss	R	Ρ	X	т	3rd	4td	Rushing	Passing	Penalties
Louisville	3	08:01	0	2	0	2	1-4	0-0	7-3	6-8-0-86	1-15
Clemson	7	06:59	3	2	1	6	1-3	0-0	9-72	6-8-0-36	2-15





								LOU				CLE		
								3				7		
								2				6		
								7-3				9-72	2	
								86				36		
								6-8-0				6-8-0	)	
YS-YAR	DS							15-89				17-10	8	
								1-13				0-0		
								1-13				0-0		
								0-0				0-0		
ds								0-0				0-0		
								2-50.5				1-54.	0	
								3-1				1-1		
								1-15				2-15		
								08:01				06:5	9	
								1 of 4				1 of	3	
IS								0 of 0				0 of	0	
es								1-1				0-0		
LC	DUIS	/ILLE						(	CLEM	SON				
No.	Gain	Loss	Net	TD	Lg	Avg	Rushing	No.	Gain	Loss	Net	TD	Lg	Avç
2	11	1	10	0	11	5.0	Will Shipley	4	33	0	33	1	25	8.2
2	0	1	-1	0	0	-0.5	Phil Mafah	2	26	0	26	0	25	13.
3	8	14	-6	0	8	-2.0	DJ Uiagalelei	3	19	6	13	0	10	4.3
C-A-I	Y	′ds T	D	Long		Sack	Passing	C-A-I	Y	′ds '	٢D	Long	3	Sack
6-8-0	8	36	0	54		2	DJ Uiagalelei	5-7-0	:	30	0	12		1
							Antonio Williams	1-1-0		6	0	6		0
TAR	No.	Yards	YAC	С ТС	)	Long	Receiving	TAR	No.	Yards	Y/	AC	TD	Long
2	2	62	24	0		54	Antonio Williams	4	4	24	1	5	0	12
2	1	11	3	0		11	Joseph Ngata	1	1	6	(	)	0	6
1	1	8	0	0		8	DJ Uiagalelei	1	1	6	ç	9	0	6
2	1	4	3	0		4	E.J. Williams	1	0	0	(	)	0	0
No.	Yds	Avg	Long	j In	20	тв	Punting	No.	Yds	Avg	Loi	ng	In20	тв
2	101	50.5	53		2	0	Aidan Swanson	1	54	54.0	54	1	0	0
No.		Yards	Т	D	L	ong	Punt Returns	No.		Yards		TD	L	ong
1		13	C	)		13								-
No.		Yards	Т	D	L	ong	Kick Returns	No.		Yards		TD	L	ong
UA-A	1	Total	S	acks		TFL	Tackles	UA-	A	Total		Sacks		TFL
5-0		5		1.0		1.0	Jeremiah Trotter Jr.	3-1		4		0.0		0.5
2-0		2		0.0		0.0	Wade Woodaz	1-2		3		1.0		1.5
1-0		1				0.0	Barrett Carter			2		1.0		1.0
1-0		1		0.0		0.0	Nate Wiggins	2-0		2		0.0		0.0
ay														V-H
10														
	rds ins ies <b>No.</b> 2 2 3 <b>C-A-I</b> 6-8-0 <b>TAR</b> 2 1 2 <b>No.</b> <b>1</b> <b>No.</b> <b>2</b> 1 2 <b>No.</b> 1 <b>No.</b> 2 <b>No.</b> 1 <b>No.</b> 2 <b>No.</b> 1 <b>No.</b> 1 <b>No.</b> <b>1</b> <b>No.</b> <b>1</b> <b>No.</b> <b>1</b> <b>No.</b> <b>1</b> <b>No.</b> <b>1</b> <b>No.</b> <b>1</b> <b>No.</b> <b>1</b> <b>No.</b> <b>1</b> <b>1</b> <b>No.</b> <b>1</b> <b>1</b> <b>1</b> <b>1</b> <b>1</b> <b>1</b> <b>1</b> <b>1</b>	YS-YARDS       a       clas       a       b       CA       B       A       B       A       B	YS-YARDSaaaaabbb <td>YS-YARDSadsadsadsadsadsadsadsadsSeeIUSVISVISNo.GainLossNet2111010211101020111020146C-AIYds706-8-0860TARNo.Yards7006-8-0860741130211131180210150.553No.Yards70113011301050535-0562-0221-014</td> <td>YS-YARDS       Series       Series<td>ASARARS ASA</td><td>YS-YARDSandandandandandbox</td><td>YS-YARDS         ds         ds         ds         is         res         <b>LUUSVLLE</b>         No.       Gain       Loss       Net       TD       Lg       Avg         2       11       10       0       11       5.0         2       11       10       0       11       5.0         2       1       -1       0       0       -0.5         3       8       14       -6       0       8       -2.0         C-A-I       Yds       TD       Long       Sack       DJ Ulagalelei         6-8-0       8       0       0       54       2         6-8-0       8       0       0       16       DJ Ulagalelei         Antonio Williams       0       11       10       10       11         1       11       3       0       11       11         2       1       11       3       0       11         1       13       0       13       10       13         No.       Yards       TD       Long       10         1       13</td><td>3       2         7-3       86         68-0       68-0         93       68         94       1-13         1-13       1-13         1-13       1-13         1-13       0-0         05       0         05       0         05       0         06       3.1         1.15       0.63         05       0         06       0         07       3.1         1.15       0.63         05       0.1         101       0       11         05       1.1         101       0       1.1         101       0       1.1         101       0       1.1         101       0       1.1         11       1       0       0.5         11       1       0       0.5         11       1       0       0.54         11       1       3       0         11       1       3       0         11       1       3       0         11       1       3</td><td>3       2         7-3       2         7-3       86         86       86         YS-YARDS       15-89         1-13       1-13         1-13       0-0         dcs      </td><td>3           2           7.3           7.3           8-8-0           15-89           1-13           1-13           1-13           1-113           1-113           1-115           0-0           1-115           0 of 0           1-11           1-11           1-1</td><td>3       2         2       7.3         86         6-8-0         7.3         86         6-8-0         7.3         6-8-0         7.4         7.5         1-13         1-13         0-0         2-50.5         3-1         1-15         08:01         3-1         1-15         08:01         3-1         1-15         08:01         3       10f 4         10f 4         10f 4         10f 4         11       0         2       1         1       10         2       1         1       10         6-8-0       8         2       1         4       6         5       5         2       62         2       62         2       11         3       0         3       1         1       1         1       1       0</td><td>3      </td><td>3         7           2         6           7,3         9-72           86         36           6-8-0         6-8-0           6-8-0         6-8-0           11-13         0-0           1-13         0-0           0-0         0-0           0-0         0-0           0-0         0-0           0-1         0-1           0-1         1-13           0-0         0-0           0-1         0-0           0-1         0-0           0-1         0-0           0-1         0-1           0-1         0-1           0-1         0-1           0-1         0-1           0-1         0-1           0-1         0           0-2         0-1           1-1         1-1           1-1         0         0           1-1         0         0           1-1         0         0           2         1         1           3         8         14           1         1         0           2         1</td></td>	YS-YARDSadsadsadsadsadsadsadsadsSeeIUSVISVISNo.GainLossNet2111010211101020111020146C-AIYds706-8-0860TARNo.Yards7006-8-0860741130211131180210150.553No.Yards70113011301050535-0562-0221-014	YS-YARDS       Series       Series <td>ASARARS ASA</td> <td>YS-YARDSandandandandandbox</td> <td>YS-YARDS         ds         ds         ds         is         res         <b>LUUSVLLE</b>         No.       Gain       Loss       Net       TD       Lg       Avg         2       11       10       0       11       5.0         2       11       10       0       11       5.0         2       1       -1       0       0       -0.5         3       8       14       -6       0       8       -2.0         C-A-I       Yds       TD       Long       Sack       DJ Ulagalelei         6-8-0       8       0       0       54       2         6-8-0       8       0       0       16       DJ Ulagalelei         Antonio Williams       0       11       10       10       11         1       11       3       0       11       11         2       1       11       3       0       11         1       13       0       13       10       13         No.       Yards       TD       Long       10         1       13</td> <td>3       2         7-3       86         68-0       68-0         93       68         94       1-13         1-13       1-13         1-13       1-13         1-13       0-0         05       0         05       0         05       0         06       3.1         1.15       0.63         05       0         06       0         07       3.1         1.15       0.63         05       0.1         101       0       11         05       1.1         101       0       1.1         101       0       1.1         101       0       1.1         101       0       1.1         11       1       0       0.5         11       1       0       0.5         11       1       0       0.54         11       1       3       0         11       1       3       0         11       1       3       0         11       1       3</td> <td>3       2         7-3       2         7-3       86         86       86         YS-YARDS       15-89         1-13       1-13         1-13       0-0         dcs      </td> <td>3           2           7.3           7.3           8-8-0           15-89           1-13           1-13           1-13           1-113           1-113           1-115           0-0           1-115           0 of 0           1-11           1-11           1-1</td> <td>3       2         2       7.3         86         6-8-0         7.3         86         6-8-0         7.3         6-8-0         7.4         7.5         1-13         1-13         0-0         2-50.5         3-1         1-15         08:01         3-1         1-15         08:01         3-1         1-15         08:01         3       10f 4         10f 4         10f 4         10f 4         11       0         2       1         1       10         2       1         1       10         6-8-0       8         2       1         4       6         5       5         2       62         2       62         2       11         3       0         3       1         1       1         1       1       0</td> <td>3      </td> <td>3         7           2         6           7,3         9-72           86         36           6-8-0         6-8-0           6-8-0         6-8-0           11-13         0-0           1-13         0-0           0-0         0-0           0-0         0-0           0-0         0-0           0-1         0-1           0-1         1-13           0-0         0-0           0-1         0-0           0-1         0-0           0-1         0-0           0-1         0-1           0-1         0-1           0-1         0-1           0-1         0-1           0-1         0-1           0-1         0           0-2         0-1           1-1         1-1           1-1         0         0           1-1         0         0           1-1         0         0           2         1         1           3         8         14           1         1         0           2         1</td>	ASARARS ASA	YS-YARDSandandandandandbox	YS-YARDS         ds         ds         ds         is         res <b>LUUSVLLE</b> No.       Gain       Loss       Net       TD       Lg       Avg         2       11       10       0       11       5.0         2       11       10       0       11       5.0         2       1       -1       0       0       -0.5         3       8       14       -6       0       8       -2.0         C-A-I       Yds       TD       Long       Sack       DJ Ulagalelei         6-8-0       8       0       0       54       2         6-8-0       8       0       0       16       DJ Ulagalelei         Antonio Williams       0       11       10       10       11         1       11       3       0       11       11         2       1       11       3       0       11         1       13       0       13       10       13         No.       Yards       TD       Long       10         1       13	3       2         7-3       86         68-0       68-0         93       68         94       1-13         1-13       1-13         1-13       1-13         1-13       0-0         05       0         05       0         05       0         06       3.1         1.15       0.63         05       0         06       0         07       3.1         1.15       0.63         05       0.1         101       0       11         05       1.1         101       0       1.1         101       0       1.1         101       0       1.1         101       0       1.1         11       1       0       0.5         11       1       0       0.5         11       1       0       0.54         11       1       3       0         11       1       3       0         11       1       3       0         11       1       3	3       2         7-3       2         7-3       86         86       86         YS-YARDS       15-89         1-13       1-13         1-13       0-0         dcs	3           2           7.3           7.3           8-8-0           15-89           1-13           1-13           1-13           1-113           1-113           1-115           0-0           1-115           0 of 0           1-11           1-11           1-1	3       2         2       7.3         86         6-8-0         7.3         86         6-8-0         7.3         6-8-0         7.4         7.5         1-13         1-13         0-0         2-50.5         3-1         1-15         08:01         3-1         1-15         08:01         3-1         1-15         08:01         3       10f 4         10f 4         10f 4         10f 4         11       0         2       1         1       10         2       1         1       10         6-8-0       8         2       1         4       6         5       5         2       62         2       62         2       11         3       0         3       1         1       1         1       1       0	3	3         7           2         6           7,3         9-72           86         36           6-8-0         6-8-0           6-8-0         6-8-0           11-13         0-0           1-13         0-0           0-0         0-0           0-0         0-0           0-0         0-0           0-1         0-1           0-1         1-13           0-0         0-0           0-1         0-0           0-1         0-0           0-1         0-0           0-1         0-1           0-1         0-1           0-1         0-1           0-1         0-1           0-1         0-1           0-1         0           0-2         0-1           1-1         1-1           1-1         0         0           1-1         0         0           1-1         0         0           2         1         1           3         8         14           1         1         0           2         1





R23

# 4th Quarter

- 2-4 CLE16 No Huddle-Shotgun #1 W.Shipley rush middle for 3 yards gain to the CLE19 (#91 T.Thomas).
- 3-1 CLE19 No Huddle-Shotgun #5 D.Uiagalélei rush middle for 2 yards loss to the CLE17 (#1 M.Sanogo).
- 4-3 CLE17 #39 A.Swanson punt 39 yards to the LOU44 #4 B.Smith return 9 yards to the CLE47 (#13 B.Spector).

3 plays, 7 yards, 01:37

#### Louisville drive starts at 13:41

- 1-10 CLE47 No Huddle-Shotgun #25 J.Jordan rush middle for 0 yards to the CLE47 (#54 J.Trotter Jr.).
- 2-10 CLE47 PENALTY LOU False Start (#70 T.Reid) 5 yards from CLE47 to LOU48. NO PLAY.
- 2-15 LOU48 No Huddle-Shotgun #19 B.Domann pass complete deep left to #0 T.Hudson for 15 yards to the CLE37 (#20 N.Wiggins), P10 1ST DOWN.
- 1-10 CLE37 No Huddle-Shotgun #25 J.Jordan rush middle for 6 yards gain to the CLE31 (#25 J.Phillips; #54 J.Trotter Jr.).
- 2-4 CLE31 No Huddle-Shotgun #19 B.Domann pass complete short right to #0 T.Hudson for 6 yards to the CLE25 (#1 A.Mukuba), 1ST P11 DOWN.
- 1-10 CLE25 No Huddle-Shotgun #25 J.Jordan rush right for 0 yards to the CLE25 (#54 J.Trotter Jr.).
- 2-10 CLE25 No Huddle-Shotgun #19 B.Domann pass incomplete short right QB hurried by #98 M.Murphy.
- 3-10 CLE25 No Huddle-Shotgun #19 B.Domann pass incomplete short middle to #4 B.Smith broken up by #1 A.Mukuba QB hurried by #13 T.Davis.
- 4-10 CLE25 No Huddle-Shotgun #19 B.Domann pass incomplete short middle to #80 C.Bell.

8 plays, 22 yards, 02:44

#### Clemson drive starts at 10:57

- 1-10 CLE25 No Huddle-Shotgun #1 W.Shipley rush middle for 5 yards gain to the CLE30 (#12 J.Brownlee).
- 2-5 CLE30 No Huddle-Shotgun #1 W.Shipley rush right for 11 yards gain to the CLE41 (#1 M.Sanogo), 1ST DOWN.
- 1-10 CLE41 No Huddle-Shotgun #1 W.Shipley rush middle for 5 yards gain to the CLE46 (#93 J.Dawson).
- 2-5 CLE46 No Huddle-Shotgun #5 D.Uiagalelei rush middle for 3 yards loss to the CLE43 (#95 M.Reiger).
- 3-8 CLE43 No Huddle-Shotgun #5 D.Uiagalelei rush right for 4 yards loss to the CLE39 (#7 M.Montgomery).
- 4-12 CLE39 #39 A.Swanson punt 39 yards to the LOU22 #4 B.Smith return 13 yards to the LOU35 (#30 K.Maguire).
  - 5 plays, 14 yards, 03:10

#### Louisville drive starts at 07:47

1-10	LOU35	No Huddle-Shotgun #7 T.Evans rush middle for 0 yards to the LOU35 (#0 B.Carter; #33 R.Orhorhoro).	
2-10	LOU35	No Huddle-Shotgun #19 B.Domann pass incomplete short right QB hurried by #9 R.Mickens PENALTY LOU Holding (#70	
		T.Reid) 10 yards from LOU35 to LOU25. NO PLAY.	
2-20	LOU25	No Huddle-Shotgun #19 B.Domann pass incomplete short right to #0 T.Hudson broken up by #5 K.Henry QB hurried by #5	
		K.Henry.	
3-20	LOU25	Shotgun #25 J.Jordan rush left for 18 yards gain to the LOU43 (#1 A.Mukuba; #5 K.Henry).	
4-2	LOU43	Shotgun #19 B.Domann pass complete short right to #0 T.Hudson for 9 yards to the CLE48 (#6 S.Jones), 1ST DOWN.	P12
1-10	CLE48	Shotgun #25 J.Jordan rush right for 3 yards gain to the CLE45 (#54 J.Trotter Jr.).	
2-7	CLE45	No Huddle-Shotgun #19 B.Domann pass intercepted by #0 B.Carter at CLE42 #0 B.Carter return 1 yard to the CLE43, End	
		Of Play.	
		6 plays, 20 yards, 02:07	
		e starts at 05:40	
1-10	CLE43	No Huddle-Shotgun #1 W.Shipley rush right for 1 yard gain to the CLE44 (#26 M.Griffin; #7 M.Montgomery).	
		(05:35) Timeout by LOU.	

- 2-9 CLE44 No Huddle-Shotgun #26 P.Mafah rush middle for 13 yards gain to the LOU43 (#7 M.Montgomery; #13 K.Clark), 1ST DOWN.
   1-10 LOU43 No Huddle-Shotgun #2 C.Klubnik rush right for 13 yards gain to the LOU30 (#22 Y.Abdullah), 1ST DOWN.
   R25
- 1-10 LOU30 Shotgun #26 P.Mafah rush right for 1 yard gain to the LOU29 (#11 D.Jones).
- (03:48) Timeout by LOU.
- 2-9 LOU29 No Huddle-Shotgun #1 W.Shipley rush middle for 1 yard gain to the LOU28 (#1 M.Sanogo). (03:42) Timeout by LOU.
- 3-8 LOU28 No Huddle-Shotgun #1 W.Shipley rush middle for 7 yards loss to the LOU35 fumbled by #1 W.Shipley at LOU35 forced by #95 M.Reiger recovered by LOU #1 M.Sanogo at LOU35, End Of Play. 6 plays, 22 yards, 02:06

#### Louisville drive starts at 03:34

- 1-10 LOU35 No Huddle-Shotgun #19 B.Domann pass complete short right to #20 M.Turner for 0 yards to the LOU35 (#5 K.Henry).
- 2-10 LOU35 No Huddle-Shotgun #19 B.Domann pass incomplete short left to #0 T.Hudson QB hurried by #54 J.Trotter Jr..
- 3-10 LOU35 No Huddle-Shotgun #19 B.Domann pass complete short left to #0 T.Hudson for 4 yards to the LOU39 (#20 N.Wiggins).
- 4-6 LOU39 No Huddle-Shotgun #19 B.Domann pass incomplete short right to #4 B.Smith.

4 plays, 4 yards, 01:11

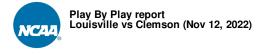
# Clemson drive starts at 02:23

1-10	LOU39	No Huddle-Shotgun #26 P.Mafah rush middle for 39 yards gain to the LOU00 TOUCHDOWN, clock 02:13, 1ST DOWN.	R26
	LOU03	#29 B.Potter kick attempt good (H: #81 D.Swinney, LS: #45 P.Florenzo).	
		Louisville 10, Clemson 31.	
		1 plays, 39 yards, 00:10	
		#29 B.Potter kickoff 65 yards to the LOU00, Touchback.	
Loui	sville dri	ve starts at 02:13	
1-10	LOU25	No Huddle-Shotgun #20 M.Turner rush middle for 9 yards gain to the LOU34 (#7 J.Mascoll).	
2-1	LOU34	No Huddle-Shotgun #20 M.Turner rush left for 27 yards gain to the CLE39 (#0 B.Carter), 1ST DOWN.	R13
1-10	CLE39	No Huddle-Shotgun #19 B.Domann pass complete deep left to #0 T.Hudson for 24 yards to the CLE15 (#23 T.Pride Jr.),	P14
		1ST DOWN.	
1-10	CLE15	No Huddle-Shotgun #19 B.Domann pass complete deep left to #0 T.Hudson for 15 yards to the CLE00 TOUCHDOWN	
		nullified by penalty, clock 01:09 PENALTY LOU Pass Interference (#0 T.Hudson) 15 yards from CLE15 to CLE30. NO PLAY.	
1-25	CLE30	No Huddle-Shotgun #19 B.Domann rush left for 10 yards gain to the CLE20 (#23 T.Pride Jr.; #98 M.Murphy).	
		No Huddle-Shotaun #19 B.Domann pass incomplete short middle to #4 B.Smith.	

3-15 CLE20 No Huddle-Shotgun #19 B.Domann sacked for loss of 11 yards to the CLE31 (#0 B.Carter).

POWERED BY genius sports

<sup>4-26</sup> CLE31 No Huddle-Shotgun #19 B.Domann pass complete deep right to #4 B.Smith for 31 yards to the CLE00 TOUCHDOWN, clock P15



#### 00:00, 1ST DOWN.

Louisville 16, Clemson 31.													
	7 plays, 75 yards, 02:13												
Time 1st Downs Conversions													
Summary	Score	Poss	R	Р	Х	Т	3rd	4td	Rushing	Passing	Penalties		
Louisville	6	08:15	1	5	0	6	0-4	2-4	10-62	7-15-1-89	3-30		
Clemson	7	06:45	4	0	0	4	0-3	0-0	14-76	0-0-0-0	0-0		





FOURTH QUARTER									LOU				CLE		
Score									6				7		
FIRST DOWNS									6				4		
RUSHES-YARDS (NE	ET)								10-62				14-76		
PASSING YDS (NET)	)								89				0		
Passes Cmp-Att-Int									7-15-1				0-0-0		
TOTAL OFFENSE PL	AYS-Y	ARDS							25-151				14-76		
Fumble Returns-Yards	5								0-0				0-0		
Punt Returns-Yards									2-22				0-0		
Kickoff Returns-Yards	;								0-0				0-0		
Interception Returns-Y	ards								0-0			1-1			
Punts (Number-Avg)									0-0.0			2-39.0			
Fumbles-Lost								0-0				1-1			
Penalties-Yards									3-30			0-0			
Possession Time									08:15			06:45			
Third-Down Conversion	ns								0 of 4			0 of 3			
Fourth-Down Convers	ions								2 of 4			0 of 0			
Red-Zone Scores-Cha	inces								1-1				0-0		
		LOUIS	/ILLE							CLEM	SON				
Rushing	No.	Gain	Loss	Net	TD	Lg	Avg	Rushing	No.	Gain	Loss	Net	TD	Lg	Avg
Maurice Turner	2	36	0	36	0	27	18.0	Phil Mafah	3	53	0	53	1	39	17.7
Jawhar Jordan	5	27	0	27	0	18	5.4	Will Shipley	7	26	7	19	0	11	2.7

Jawhar Jordan	5	27	0	27	0	18	5.4
Tiyon Evans	1	0	0	0	0	0	0.0
Brock Domann	2	10	11	-1	0	10	-0.5
Passing	C-A-	I	Yds	TD	Long		Sack
Brock Domann	7-15-	1	89	1	31		1
Receiving	TAR	No.	Yards	s YA	с т	D	Long
•							0
Tyler Hudson	7	5	58	5	(	)	24
Tyler Hudson Braden Smith	7 4	5 1	58 31	5 0		)	<u> </u>
,	,	-		-		-	24
Braden Smith	4	1	31	0		1	24 31

Yards

22

Yards

Total

3

3

2

1

No.

2

No.

UA-A

3-0

1-2

2-0

1-0

TD

0

TD

Sacks

0.0

0.0

0.0

0.0

	-						
	1-1				0-0		
		CLEM	SON				
Rushing	No.	Gain	Loss	Net	TD	Lg	Avg
Phil Mafah	3	53	0	53	1	39	17.7
Will Shipley	7	26	7	19	0	11	2.7
Cade Klubnik	1	13	0	13	0	13	13.0
DJ Uiagalelei	3	0	9	-9	0	0	-3.0
Passing	C-A-	i Y	′ds	TD	Long		Sack
Receiving	TAR	No.	Yard	s YA	AC 1	D	Long

:0 TB	Punting	No.	Yds	Avg	Long	In20	тв
	Aidan Swanson	2	78	39.0	39	0	0
Long	Punt Returns	No.		Yards	TD Lor		ng
13							
Long	Kick Returns	No.		Yards	TD	Lo	ng
TFL	Tackles	UA-A		Total	Sacks		TFL
1.0	Jeremiah Trotter Jr.	3-1		4	0.0		0.0
1.0	Barrett Carter	2-1		3	1.0		1.0
2.0	Andrew Mukuba	1-1		2	0.0		0.0
0.0	K.J. Henry	1-1		2	0.0		0.0
							V-H
1-39, 00:10							0-7
7-75, 02:13							6-7

# **Qtr Time Scoring Play**

Punt Returns

Braden Smith

**Kick Returns** 

MoMo Sanogo

Mason Reiger

Dorian Jones

Monty Montgomery

Tackles

02:13 CLE - #26 P.Mafah 39 yd rush (#29 B.Potter kick), 1-39 4th

4th 00:00 LOU - #4 B.Smith 31 yd pass from #19 B.Domann, 7-75

