

SCORE BY QUARTERS

| Team | 1st | 2nd | 3rd | 4th | Total |
|----------|-----|-----|-----|-----|-------|
| Syracuse | 7 | 14 | 0 | 0 | 21 |
| Clemson | 7 | 3 | 0 | 17 | 27 |

SCORING SUMMARY

| Qtr | Time | Scoring Play | V-H |
|-----|-------|---|-------|
| 1st | 07:45 | CLE - #1 W.Shipley 1 yd rush (#29 B.Potter kick), 7-71, 02:46 | 0-7 |
| 1st | 05:30 | SYR - #34 S.Tucker 12 yd pass from #6 G.Shrader (#91 A.Szmyt kick), 5-75, 02:15 | 7-7 |
| 2nd | 09:14 | SYR - #1 J.Carter 90 yd fumble return (#91 A.Szmyt kick), 04:12 | 14-7 |
| 2nd | 01:53 | SYR - #6 G.Shrader 7 yd rush (#91 A.Szmyt kick), 8-68, 02:47 | 21-7 |
| 2nd | 00:07 | CLE - #29 B.Potter 44 yd FG, 10-49, 01:46 | 21-10 |
| 4th | 13:46 | CLE - #26 P.Mafah 1 yd rush (#80 B.Collins pass from #2 C.Klubnik failed), 15-80, 06:07 | 21-16 |
| 4th | 11:26 | CLE - #1 W.Shipley 50 yd rush (#10 J.Ngata pass from #2 C.Klubnik), 2-61, 00:23 | 21-24 |
| 4th | 01:33 | CLE - #29 B.Potter 44 yd FG, 6-22, 02:23 | 21-27 |
| | | | |

TIME DETAILS

Kickoff time: 12:07 PM End of Game: 03:39 PM Total elapsed: 03:32

OFFICIALS

Referee: Jeff Flanagan Umpire: Jim Eckl Linesman: Matthew Fitzgerald Line judge: Kirk Lewis Back judge: Michael Griffith Field judge: Wayne Rundell Side judge: Christopher Bynum Center judge: Art Brown Replay Official: Thomas Considine

WEATHER

Weather: Sunny 63 F Wind: South East 3 mph





FULL GAME

SYRACUSE

| RUSHING | No. | Gain | Loss | Net | TD | Lg | Avg |
|-----------------|-----|------|------|-----|----|----|------|
| Garrett Shrader | 21 | 102 | 31 | 71 | 1 | 25 | 3.4 |
| Sean Tucker | 5 | 57 | 3 | 54 | 0 | 23 | 10.8 |
| LeQuint Allen | 1 | 1 | 0 | 1 | 0 | 1 | 1.0 |
| TEAM | 1 | 0 | 2 | -2 | 0 | 0 | -2.0 |
| Totals: | 28 | 160 | 36 | 124 | 1 | 25 | 4.4 |

| PASSING | C-A-I | Yds | TD | Long | Sack |
|-----------------|---------|-----|----|------|------|
| Garrett Shrader | 18-26-1 | 167 | 1 | 25 | 5 |
| Totals: | 18-26-1 | 167 | 1 | 25 | 5 |

| RECEIVING | TAR | No. | Yards | YAC | TD | Long |
|-------------------|-------|-----|-------|-----|----|------|
| Oronde Gadsden II | 10 | 6 | 86 | 3 | 0 | 19 |
| Sean Tucker | 5 | 5 | 18 | 26 | 1 | 12 |
| Trebor Pena | 5 | 4 | 14 | 7 | 0 | 5 |
| Devaughn Cooper | 3 | 2 | 27 | 6 | 0 | 25 |
| Damien Alford | 1 | 1 | 22 | 0 | 0 | 22 |
| Total | s: 24 | 18 | 167 | 42 | 1 | 25 |

| PUNTING | No. | Yds | Avg | Lo | ng | In20 | ΤВ | | | |
|-------------------|-----|------|-----|-----|--------|------|-----------|-----|-----|--|
| Max Von Marburg | | | 7 | 307 | 43.9 | 5 | 5 | 2 | 1 | |
| | Tot | als: | 7 | 307 | 43.9 | 5 | 5 | 2 | 1 | |
| RETURNS | | Punt | | 1 | Kickof | f | Intercept | | | |
| | No | Yds | Lg | No | Yds | Lg | No | Yds | Lg | |
| Trebor Pena | 1 | 8 | 8 | 0 | 0 | 0 | 0 | 0 | 0 | |
| Ja'Had Carter | 0 | 0 | 0 | 0 | 0 | 0 | 1 | 0 | 0 | |
| Jason Simmons Jr. | 0 | 0 | 0 | 0 | 0 | 0 | 1 | 0 | 0 | |
| Totals: | 1 | 8 | 8 | 0 | 0 | 0 | 2 | 0 | 0 | |
| | - | | | | | | | - | - | |
| FIELD GOALS | | | Qtr | Т | ime | Dis | st | Res | ult | |

| KICKOFFS | No. | Yard | s | Avg | тв | OB |
|-------------------|------|------|----|------|----|-------|
| Brady Denaburg | 4 | 252 | | 63.0 | 2 | 0 |
| ALL-PURPOSE | Rush | Rcv | KR | PR | IR | Total |
| Oronde Gadsden II | 0 | 86 | 0 | 0 | 0 | 86 |
| Sean Tucker | 54 | 18 | 0 | 0 | 0 | 72 |
| Garrett Shrader | 71 | 0 | 0 | 0 | 0 | 71 |
| Devaughn Cooper | 0 | 27 | 0 | 0 | 0 | 27 |

FUMBLES

Syracuse - None Clemson - DJ Uiagalelei 1-1,Will Shipley 1-1

CLEMSON

| RUSHING | | | No | G | ain | Lo | ss | Net | Т | C | Lg | Avg |
|------------------------|--------------|------|----|------------------|------|--------------|--------|-----|----------|------|------------|-----------|
| Will Shipley | | | 27 | 1 | 72 | 0 | | 172 | 2 | | 50 | 6.4 |
| Phil Mafah | | | 18 | | 94 | 0 | 1 | 94 | 1 | | 10 | 5.2 |
| Cade Klubnik | | | 6 | | 30 | 1 | 5 | 15 | 0 | | 11 | 2.5 |
| DJ Uiagalelei | J Uiagalelei | | | | | 18 | 3 | 13 | 0 | 1 | 14 | 1.6 |
| TEAM | | | 1 | | 0 | 1 | | -1 | 0 | | 0 | -1.0 |
| | Tota | ls: | 60 | 3 | 327 | 34 | 4 | 293 | 3 | | 50 | 4.9 |
| PASSING | | | | C-A | -I | Yd | s | TD | Le | ong | j : | Sack |
| DJ Uiagalelei | | | 1 | 3-2 ⁻ | 1-2 | 13 | 8 | 0 | | 41 | | 1 |
| Cade Klubnik | | | | 2-4- | -0 | 19 |) | 0 | | 18 | | 1 |
| | Tot | als: | 1 | 5-2 | 5-2 | 15 | 7 | 0 | | 41 | | 2 |
| RECEIVING | | | Τ/ | ٩R | No. | Ya | ards | s Y | AC | TI | DI | Long |
| Antonio Williams | | | | 6 | 5 | | 30 | 2 | 20 | 0 |) | 12 |
| Davis Allen | | | | 4 | 3 | | 50 | - | 18 | 0 |) | 41 |
| Joseph Ngata | | | | 5 | 3 | | 50 | - | 11 | 0 |) | 19 |
| Will Shipley | | | ; | 3 | 3 | | 17 | 2 | 20 | 0 |) | 12 |
| Phil Mafah | | | | 2 | 1 | | 10 | - | 16 | 0 |) | 10 |
| Beaux Collins | | | | 1 | 0 | | 0 | | 0 | 0 |) | 0 |
| Adam Randall | | | 1 | 2 | 0 | | 0 | | 0 |) 0 | | 0 |
| Jake Briningstool | | | | 1 | 0 | | 0 | - | | 0 |) | 0 |
| | Tot | als: | | 24 | 15 | | 157 | 8 | 35 | 0 | | 41 |
| PUNTING | | | N | - | Yds | | vg | - | ng | | 120 | ТВ |
| Aidan Swanson | | | | 2 | 105 | | 2.5 | - | 54 | _ | 2 | 0 |
| | Tot | als: | | 2 | 105 | | 2.5 | 1 7 | 4 | 1 | 2 | 0 |
| RETURNS | | Pu | | | | | ickoff | | | Inte | | • |
| | No | Yd | | Lg | No | - | ds | Lg | No | | Yds | Lg |
| Will Taylor | 1 | 5 | | 5 | 0 | | C | 0 | 0 | | 0 | 0 |
| Antonio Williams | 2 | 19 | | 18 | 0 | | 0 | 0 | 0 | | 0 | 0 |
| Will Shipley | 0 | 0 | | 0 | 2 | - | 3 | 32 | 0 | _ | 0 | 0 |
| R.J. Mickens | 0 | 0 | | 0 | 0 | - | 0 | 0 | 1 | _ | 0 | 0 |
| Totals: FIELD GOALS | 3 | 24 | | 18 Qtr | 2 | 5 Tim | 3 | 32 | 1 ist | | 0 | 0 Sult |
| B.T. Potter | | | 1 | 2nd | - | 00:0 | | r – | -4 | Т | GO | |
| B.T. Potter | | | - | 4th | | 00.0 01:3 | | - | 4 | | | OD |
| KICKOFFS | | 1 | + | | ards | - | Avg | | TE | | OB | |
| B.T. Potter | | | - | 6 | | 390 | , | 65. | - - | 6 | - | 0 |
| ALL-PURPOSE | | | | ush | | cv | KR | | R | IR | | Total |
| Will Shipley | | _ | - | 72 | | 7 | 53 | | 0 | 0 | | 242 |
| Phil Mafah | | | | 94 | | 0 | 0 | | | 0 | | 104 |
| Davis Allen | | | | 0 | | 50 | 0 | | 0 | 0 | | 50 |
| Joseph Ngata | | | | 0 | | 50 | 0 | | 0 | 0 | | 50 |
| | | | | | | | | | | | | |





| FULL GAME | SYR | CLE |
|--------------------------------|------------|------------|
| FIRST DOWNS | 17 | 27 |
| Rushing | 8 | 16 |
| Passing | 8 | 8 |
| Penalty | 1 | 3 |
| NET YARDS RUSHING | 124 | 293 |
| Rushing Attempts | 28 | 60 |
| Average Per Rush | 4.4 | 4.9 |
| Rushing Touchdowns | 1 | 3 |
| Yards Gained Rushing | 160 | 327 |
| Yards Lost Rushing | 36 | 34 |
| NET YARDS PASSING | 167 | 157 |
| Completions-Attempts-Int | 18-26-1 | 15-25-2 |
| Average Per Attempt | 6.4 | 6.3 |
| Average Per Completion | 9.3 | 10.5 |
| Passing Touchdowns | 1 | 0 |
| TOTAL OFFENSE YARDS | 291 | 450 |
| Total offense plays | 54 | 85 |
| Average Gain Per Play | 5.4 | 5.3 |
| Fumbles: Number-Lost | 0-0 | 2-2 |
| Penalties: Number-Yards | 10-88 | 6-50 |
| PUNTS-YARDS | 7-307 | 2-105 |
| Average Yards Per Punt | 43.9 | 52.5 |
| Net Yards Per Punt | 37.6 | 48.5 |
| Inside 20 | 2 | 2 |
| 50+ Yards | - 1 | 2 |
| Touchbacks | 1 | 0 |
| Fair catch | 2 | 0 |
| KICKOFF-YARDS | 4-252 | 6-390 |
| Average Yards Per Kickoff | 63.0 | 65.0 |
| Net Yards Per Kickoff | 37.2 | 40 |
| Touchbacks | 2 | 6 |
| Fair Catch Yards | 0 | 0 |
| Punt returns: Number-Yards-TD | 1-8-0 | 3-24-0 |
| Average Per Return | 8.0 | 8.0 |
| Kickoff returns: Number-Yds-TD | 0-0-0 | 2-53-0 |
| Average Per Return | 0.0 | 26.5 |
| Interceptions: Number-Yds-TD | 2-0-0 | 1-0-0 |
| Fumble Returns: Number-Yds-TD | 1-90-1 | 0-0-0 |
| Miscellaneous Yards | 0 | 0 |
| Possession Time | 26:06 | 33:54 |
| 1st Quarter | 06:49 | 08:11 |
| 2nd Quarter | 04:28 | 10:32 |
| 3rd Quarter | 06:17 | 08:43 |
| 4th Quarter | 08:32 | 06:28 |
| Third-Down Conversions | 3-11 | 5-15 |
| Fourth-Down Conversions | 0-1 | 2-3 |
| Red-Zone Scores-Chances | 2-2 | 3-4 |
| Touchdowns | 2-2 2-2 | 2-4 |
| | 0-2 | 2-4 1-4 |
| Field goals | 2-22 | |
| Sacks By: Number-Yards | | 5-25 |
| PAT Kicks | 3-3 | 1-1 |
| 2Pts Conversions | 0-0 | 1-2 |
| Field Goals | 0-0 | 2-2 |
| Points off Turnover | 7 | 0 |





FULL GAME SYRACUSE

| # | Name | Solo | Ast | Total | Sacks-Yds | TFL-Yds | FF | FR-Yds | Int-Yds | BrUp | Blks | QBH |
|----|------------------------|------|-----|-------|-----------|---------|----|--------|---------|------|------|-----|
| 3 | Mikel Jones | 6 | 6 | 12 | 0.0-0 | 0.0-0 | 0 | 0-0 | 0-0 | 0 | 0 | 0 |
| 20 | Isaiah Johnson | 6 | 3 | 9 | 0.0-0 | 0.0-0 | 0 | 0-0 | 0-0 | 0 | 0 | 0 |
| 1 | Ja'Had Carter | 5 | 4 | 9 | 0.0-0 | 0.0-0 | 0 | 1-90 | 1-0 | 0 | 0 | 0 |
| 15 | Derek McDonald | 5 | 3 | 8 | 0.0-0 | 0.0-0 | 0 | 0-0 | 0-0 | 0 | 0 | 0 |
| 93 | Caleb Okechukwu | 4 | 4 | 8 | 0.0-0 | 1.0-4 | 0 | 0-0 | 0-0 | 0 | 0 | 0 |
| 45 | Kevon Darton | 6 | 1 | 7 | 0.0-0 | 0.0-0 | 0 | 0-0 | 0-0 | 0 | 0 | 0 |
| 2 | Marlowe Wax | 3 | 4 | 7 | 0.0-0 | 1.0-7 | 1 | 1-0 | 0-0 | 0 | 0 | 1 |
| 19 | Rob Hanna | 3 | 4 | 7 | 0.0-0 | 0.0-0 | 1 | 0-0 | 0-0 | 0 | 0 | 0 |
| 23 | Justin Barron | 2 | 2 | 4 | 0.0-0 | 0.0-0 | 0 | 0-0 | 0-0 | 0 | 0 | 0 |
| 24 | Jeremiah Wilson | 2 | 1 | 3 | 0.0-0 | 0.0-0 | 0 | 0-0 | 0-0 | 0 | 0 | 0 |
| 16 | Leon Lowery | 2 | 1 | 3 | 0.0-0 | 0.0-0 | 0 | 0-0 | 0-0 | 1 | 0 | 0 |
| 17 | Steve Linton | 1 | 2 | 3 | 1.0-11 | 1.0-11 | 0 | 0-0 | 0-0 | 0 | 0 | 0 |
| 5 | Alijah Clark | 1 | 2 | 3 | 0.0-0 | 0.0-0 | 0 | 0-0 | 0-0 | 1 | 0 | 0 |
| 99 | Elijah Fuentes-Cundiff | 1 | 2 | 3 | 0.0-0 | 0.0-0 | 0 | 0-0 | 0-0 | 0 | 0 | 0 |
| 0 | Duce Chestnut | 2 | 0 | 2 | 0.0-0 | 0.0-0 | 0 | 0-0 | 0-0 | 0 | 0 | 0 |
| 94 | Kevin Jobity Jr. | 2 | 0 | 2 | 1.0-11 | 1.0-11 | 0 | 0-0 | 0-0 | 0 | 0 | 0 |
| 54 | Jatius Geer | 1 | 1 | 2 | 0.0-0 | 0.0-0 | 0 | 0-0 | 0-0 | 0 | 0 | 0 |
| 12 | Anwar Sparrow | 0 | 2 | 2 | 0.0-0 | 0.0-0 | 0 | 0-0 | 0-0 | 0 | 0 | 0 |
| 14 | Jason Simmons Jr. | 1 | 0 | 1 | 0.0-0 | 0.0-0 | 0 | 0-0 | 1-0 | 1 | 0 | 0 |
| 92 | Brady Denaburg | 1 | 0 | 1 | 0.0-0 | 0.0-0 | 0 | 0-0 | 0-0 | 0 | 0 | 0 |
| | Totals | 54 | 42 | 96 | 2.0-22 | 4.0-33 | 2 | 2-90 | 2-0 | 3 | 0 | 1 |

CLEMSON

| # | Name | | Solo | Ast | Total | Sacks-Yds | TFL-Yds | FF | FR-Yds | Int-Yds | BrUp | Blks | QBH |
|----|----------------------|---------------|------|-----|-------|-----------|---------|----|--------|---------|------|------|-----|
| 25 | Jalyn Phillips | | 7 | 0 | 7 | 0.0-0 | 0.0-0 | 0 | 0-0 | 0-0 | 1 | 0 | 0 |
| 6 | Sheridan Jones | | 6 | 1 | 7 | 0.0-0 | 0.0-0 | 0 | 0-0 | 0-0 | 0 | 0 | 0 |
| 54 | Jeremiah Trotter Jr. | | 2 | 3 | 5 | 0.0-0 | 0.5-2 | 0 | 0-0 | 0-0 | 0 | 0 | 0 |
| 20 | Nate Wiggins | | 3 | 1 | 4 | 0.0-0 | 0.0-0 | 0 | 0-0 | 0-0 | 0 | 0 | 0 |
| 13 | Tyler Davis | | 2 | 2 | 4 | 2.0-11 | 2.5-12 | 0 | 0-0 | 0-0 | 0 | 0 | 0 |
| 24 | Tyler Venables | | 3 | 0 | 3 | 0.0-0 | 0.0-0 | 0 | 0-0 | 0-0 | 0 | 0 | 0 |
| 21 | Malcolm Greene | | 3 | 0 | 3 | 0.0-0 | 0.0-0 | 0 | 0-0 | 0-0 | 0 | 0 | 0 |
| 5 | K.J. Henry | | 3 | 0 | 3 | 1.0-9 | 1.0-9 | 0 | 0-0 | 0-0 | 1 | 0 | 0 |
| 1 | Andrew Mukuba | | 2 | 1 | 3 | 0.0-0 | 0.0-0 | 0 | 0-0 | 0-0 | 1 | 0 | 0 |
| 22 | Trenton Simpson | | 1 | 1 | 2 | 0.5-0 | 0.5-0 | 0 | 0-0 | 0-0 | 0 | 0 | 1 |
| 98 | Myles Murphy | | 0 | 2 | 2 | 0.5-1 | 0.5-1 | 0 | 0-0 | 0-0 | 0 | 0 | 0 |
| 7 | Justin Mascoll | | 1 | 0 | 1 | 0.0-0 | 1.0-2 | 0 | 0-0 | 0-0 | 0 | 0 | 0 |
| 30 | Keith Maguire | | 1 | 0 | 1 | 0.0-0 | 0.0-0 | 0 | 0-0 | 0-0 | 0 | 0 | 0 |
| 17 | Wade Woodaz | | 1 | 0 | 1 | 0.0-0 | 1.0-3 | 0 | 0-0 | 0-0 | 0 | 0 | 0 |
| 55 | Payton Page | | 1 | 0 | 1 | 0.0-0 | 1.0-3 | 0 | 0-0 | 0-0 | 0 | 0 | 0 |
| 11 | Bryan Bresee | | 1 | 0 | 1 | 1.0-4 | 1.0-4 | 0 | 0-0 | 0-0 | 0 | 0 | 0 |
| 9 | R.J. Mickens | | 1 | 0 | 1 | 0.0-0 | 0.0-0 | 0 | 0-0 | 1-0 | 0 | 0 | 0 |
| 33 | Ruke Orhorhoro | | 0 | 1 | 1 | 0.0-0 | 0.0-0 | 0 | 0-0 | 0-0 | 2 | 0 | 0 |
| | | Fotals | 38 | 12 | 50 | 5.0-25 | 9.0-36 | 0 | 0-0 | 1-0 | 5 | 0 | 1 |





SYRACUSE

| ••••• | | | •• | | |
|-------|----|---------------------|-----|----|-----------------------|
| Pos | ## | OFFENSE | Pos | ## | OFFENSE |
| WR | 19 | Gadsden II, Oronde | WR | 0 | Williams, Antonio |
| RB | 34 | Tucker, Sean | RB | 1 | Shipley, Will |
| OL | 52 | Vettorello, Carlos | WR | 10 | Ngata, Joseph |
| OL | 57 | Davis, Dakota | QB | 5 | Uiagalelei, DJ |
| QB | 6 | Shrader, Garrett | OL | 56 | Putnam, Will |
| OL | 60 | Bergeron, Matthew | OL | 64 | Parks, Walker |
| OL | 63 | Bleich, Christopher | OL | 71 | McFadden, Jordan |
| WR | 7 | Cooper, Devaughn | OL | 74 | Tate, Marcus |
| OL | 76 | Ellis, Kalan | OL | 78 | Miller, Blake |
| TE | 81 | Mang, Maximilian | WR | 80 | Collins, Beaux |
| WR | 82 | Alford, Damien | TE | 84 | Allen, Davis |
| Pos | ## | DEFENSE | Pos | ## | DEFENSE |
| DB | 0 | Chestnut, Duce | S | 1 | Mukuba, Andrew |
| DB | 1 | Carter, Ja'Had | ТК | 11 | Bresee, Bryan |
| LB | 15 | McDonald, Derek | ТК | 13 | Davis, Tyler |
| LB | 2 | Wax, Marlowe | CB | 20 | Wiggins, Nate |
| CB | 20 | Johnson, Isaiah | CB | 21 | Greene, Malcolm |
| DB | 23 | Barron, Justin | LB | 22 | Simpson, Trenton |
| LB | 3 | Jones, Mikel | S | 25 | Phillips, Jalyn |
| DL | 45 | Darton, Kevon | DE | 5 | Henry, K.J. |
| DB | 5 | Clark, Alijah | LB | 54 | Trotter Jr., Jeremiah |
| DL | 54 | Geer, Jatius | CB | 6 | Jones, Sheridan |
| DL | 93 | Okechukwu, Caleb | DE | 98 | Murphy, Myles |
| | | | | | |

CLEMSON

Syracuse

11-Long, Kendall, 12-Sparrow, Anwar, 13-Mason, Mekhi, 14-Simmons Jr., Jason, 16-Lowery, Leon, 17-Linton, Steve, 17-Hatcher, Umari, 19-Hanna, Rob, 2-Pena, Trebor, 20-Allen, LeQuint, 21-Oliver, Bralyn, 24-Wilson, Jeremiah, 28-Price, Juwaun, 33-Escobar Jr., Mario, 33-Dolan, Ryan, 36-Von Marburg, Max, 46-Bolinsky, Aaron, 46-Bailey, Kadin, 47-Hoeh, Wes, 55-Ilaoa, Josh, 85-Adams, D'Marcus, 88-Mahar Jr., Steven, 9-Jackson, Courtney, 91-Szmyt, Andre, 92-Denaburg, Brady, 94-Jobity Jr., Kevin, 99-Fuentes-Cundiff, Elijah

Clemson

11-Ennis, Sage, 12-Covil Jr., Sherrod, 13-Spector, Brannon, 14-Swint, Kevin, 16-Taylor, Will, 17-Woodaz, Wade, 19-Capehart, DeMonte, 2-Klubnik, Cade, 23-Pride Jr., Toriano, 24-Venables, Tyler, 26-Mafah, Phil, 27-Donnelly, Carson, 29-Potter, B.T., 3-Thomas, Xavier, 30-Maguire, Keith, 33-Orhorhoro, Ruke, 39-Swanson, Aidan, 40-Price, Luke, 42-Bentley, LaVonta, 45-Florenzo, Philip, 55-Page, Payton, 58-Caspersen, Holden, 6-Williams, E.J., 7-Mascoll, Justin, 77-Mayes, Mitchell, 8-Williams, Tré, 8-Randall, Adam, 81-Swinney, Drew, 9-Mickens, R.J., 9-Briningstool, Jake





SYRACUSE

| | | | Drive Sta | rted | | Drive I | Ended | Consu | med |
|------|-----|-------|-----------|--------------|-------|---------|-------------------|----------|-------|
| Team | Qtr | Spot | Time | Obtained | Spot | Time | How lost | PI - Yds | TOP |
| SYR | 1st | SYR25 | 15:00 | Kickoff | CLE28 | 10:31 | Downs | 8 - 47 | 04:29 |
| SYR | | SYR25 | 07:45 | Kickoff | CLE00 | 05:30 | *TOUCHDOWN | 5 - 75 | 02:15 |
| SYR | | SYR15 | 00:05 | Interception | SYR14 | 13:26 | Punt | 31 | 01:39 |
| SYR | 2nd | SYR32 | 04:40 | Downs | CLE00 | 01:53 | *TOUCHDOWN | 8 - 68 | 02:47 |
| SYR | | SYR25 | 00:07 | Kickoff | SYR18 | 00:00 | End of half | 17 | 00:07 |
| SYR | 3rd | SYR04 | 12:33 | Punt | SYR04 | 09:13 | Punt | 5 - 0 | 03:20 |
| SYR | | SYR20 | 09:06 | Fumble | SYR44 | 07:43 | Punt | 4 - 24 | 01:23 |
| SYR | | SYR50 | 06:27 | Interception | CLE43 | 04:53 | Punt | 3 - 7 | 01:34 |
| SYR | 4th | SYR25 | 13:46 | Kickoff | SYR21 | 11:49 | Punt | 34 | 01:57 |
| SYR | | SYR25 | 11:26 | Kickoff | SYR40 | 08:19 | Punt | 4 - 15 | 03:07 |
| SYR | | SYR19 | 06:06 | Punt | SYR22 | 03:56 | Punt | 37 | 02:10 |
| SYR | | SYR25 | 01:33 | Kickoff | CLE30 | 00:15 | Interception | 7 - 45 | 01:18 |

| Syracuse | Q1 | Q2 | Q3 | Q4 | H1 | H2 | Total |
|------------------------|-------|-------|-------|-------|-------|-------|-------|
| Time of possession | 06:49 | 04:28 | 06:17 | 08:32 | 11:17 | 14:49 | 26:06 |
| 3rd down conversions | 1-3 | 1-1 | 0-3 | 1-4 | 2-4 | 1-7 | 3-11 |
| Average field position | SYR22 | SYR29 | SYR25 | SYR24 | SYR24 | SYR24 | SYR24 |
| 4th down conversions | 0-1 | 0-0 | 0-0 | 0-0 | 0-1 | 0-0 | 0-1 |

CLEMSON

| | | | Drive S | tarted | | | Dri | ł | Consu | umed | |
|------------|--------------|-------|---------|----------|-------|-------|-------|-------|--------------|----------|-------|
| Team | Qtr | Spot | Time | Obtain | ed | Spot | Time | | How lost | PI - Yds | ТОР |
| CLE | 1st | CLE29 | 10:31 | Down | IS | SYR00 | 07:45 | | *TOUCHDOWN | 7 - 71 | 02:46 |
| CLE | | CLE25 | 05:30 | Kicko | ff | SYR33 | 00:05 | | Interception | 14 - 42 | 05:25 |
| CLE | 2nd | CLE47 | 13:26 | Punt | t | SYR10 | 09:14 | | Fumble | 9 - 43 | 04:12 |
| CLE | | CLE36 | 09:06 | Kicko | ff | SYR32 | 04:40 | | Downs | 9 - 32 | 04:26 |
| CLE | | CLE25 | 01:53 | Kicko | ff | SYR26 | 00:07 | | *FIELD GOAL | 10 - 49 | 01:46 |
| CLE | 3rd | CLE25 | 14:55 | Kicko | off | CLE42 | 12:33 | | Punt | 5 - 17 | 02:22 |
| CLE | | SYR41 | 09:13 | Punt | t | SYR20 | 09:06 | | Fumble | 1 - 21 | 00:07 |
| CLE | | CLE11 | 07:43 | Punt | t | CLE18 | 06:27 | | Interception | 3 - 7 | 01:16 |
| CLE | | CLE20 | 04:53 | Punt | t | SYR00 | 13:46 | | *TOUCHDOWN | 15 - 80 | 06:07 |
| CLE | 4th | CLE39 | 11:49 | Punt | t | SYR00 | 11:26 | | *TOUCHDOWN | 2 - 61 | 00:23 |
| CLE | | CLE18 | 08:19 | Punt | t | CLE38 | 06:06 | | Punt | 5 - 20 | 02:13 |
| CLE | | SYR49 | 03:56 | Punt | t | SYR27 | 01:33 | | *FIELD GOAL | 6 - 22 | 02:23 |
| CLE | | CLE15 | 00:15 | Intercep | otion | CLE14 | 00:00 | | End of half | 11 | 00:15 |
| Clemson | | | | Q1 | Q2 | Q3 | | Q4 | H1 | H2 | Total |
| Time of po | ossession | | | 08:11 | 10:32 | 08:43 | | 06:28 | 18:43 | 15:11 | 33:54 |
| 3rd down o | conversions | | | 1-3 | 2-4 | 2-6 | | 0-2 | 3-7 | 2-8 | 5-15 |
| Average fi | eld position | | | CLE27 | CLE36 | CLE29 | | CLE31 | CLE32 | CLE30 | CLE31 |
| 4th down o | conversions | | | 1-1 | 0-1 | 1-1 | | 0-0 | 1-2 | 1-1 | 2-3 |





| | | | Drive Sta | rted | | Drive I | Ended | Consu | med |
|------|-----|-------|-----------|--------------|-------|---------|-------------------|----------|-------|
| Team | Qtr | Spot | Time | Obtained | Spot | Time | How lost | PI - Yds | TOP |
| SYR | 1st | SYR25 | 15:00 | Kickoff | CLE28 | 10:31 | Downs | 8 - 47 | 04:29 |
| CLE | | CLE29 | 10:31 | Downs | SYR00 | 07:45 | *TOUCHDOWN | 7 - 71 | 02:46 |
| SYR | | SYR25 | 07:45 | Kickoff | CLE00 | 05:30 | *TOUCHDOWN | 5 - 75 | 02:15 |
| CLE | | CLE25 | 05:30 | Kickoff | SYR33 | 00:05 | Interception | 14 - 42 | 05:25 |
| SYR | | SYR15 | 00:05 | Interception | SYR14 | 13:26 | Punt | 31 | 01:39 |
| CLE | 2nd | CLE47 | 13:26 | Punt | SYR10 | 09:14 | Fumble | 9 - 43 | 04:12 |
| CLE | | CLE36 | 09:06 | Kickoff | SYR32 | 04:40 | Downs | 9 - 32 | 04:26 |
| SYR | | SYR32 | 04:40 | Downs | CLE00 | 01:53 | *TOUCHDOWN | 8 - 68 | 02:47 |
| CLE | | CLE25 | 01:53 | Kickoff | SYR26 | 00:07 | *FIELD GOAL | 10 - 49 | 01:46 |
| SYR | | SYR25 | 00:07 | Kickoff | SYR18 | 00:00 | End of half | 17 | 00:07 |
| CLE | 3rd | CLE25 | 14:55 | Kickoff | CLE42 | 12:33 | Punt | 5 - 17 | 02:22 |
| SYR | | SYR04 | 12:33 | Punt | SYR04 | 09:13 | Punt | 5 - 0 | 03:20 |
| CLE | | SYR41 | 09:13 | Punt | SYR20 | 09:06 | Fumble | 1 - 21 | 00:07 |
| SYR | | SYR20 | 09:06 | Fumble | SYR44 | 07:43 | Punt | 4 - 24 | 01:23 |
| CLE | | CLE11 | 07:43 | Punt | CLE18 | 06:27 | Interception | 3 - 7 | 01:16 |
| SYR | | SYR50 | 06:27 | Interception | CLE43 | 04:53 | Punt | 3 - 7 | 01:34 |
| CLE | | CLE20 | 04:53 | Punt | SYR00 | 13:46 | *TOUCHDOWN | 15 - 80 | 06:07 |
| SYR | 4th | SYR25 | 13:46 | Kickoff | SYR21 | 11:49 | Punt | 34 | 01:57 |
| CLE | | CLE39 | 11:49 | Punt | SYR00 | 11:26 | *TOUCHDOWN | 2 - 61 | 00:23 |
| SYR | | SYR25 | 11:26 | Kickoff | SYR40 | 08:19 | Punt | 4 - 15 | 03:07 |
| CLE | | CLE18 | 08:19 | Punt | CLE38 | 06:06 | Punt | 5 - 20 | 02:13 |
| SYR | | SYR19 | 06:06 | Punt | SYR22 | 03:56 | Punt | 37 | 02:10 |
| CLE | | SYR49 | 03:56 | Punt | SYR27 | 01:33 | *FIELD GOAL | 6 - 22 | 02:23 |
| SYR | | SYR25 | 01:33 | Kickoff | CLE30 | 00:15 | Interception | 7 - 45 | 01:18 |
| CLE | | CLE15 | 00:15 | Interception | CLE14 | 00:00 | End of half | 11 | 00:15 |



1st Quarter Clemson wins toss and defers; SYR will receive; CLE will defend West end-zone. #29 B.Potter kickoff 65 yards to the SYR00, Touchback. Syracuse drive starts at 15:00 1-10 SYR25 Shotgun #6 G.Shrader rush left for 11 yards gain to the SYR36 (#25 J.Phillips), out of bounds, 1ST DOWN. R1 1-10 SYR36 Shotgun #6 G.Shrader sacked for loss of 6 yards to the SYR30 (#98 M.Murphy) PENALTY CLE Face Mask (#98 M.Murphy) X2 15 yards from SYR36 to CLE49, 1ST DOWN. NO PLAY. 1-10 CLE49 Shotgun #6 G.Shrader rush middle for 6 yards gain to the CLE43 (#25 J.Phillips). 2-4 CLE43 Shotgun #6 G.Shrader pass complete short right to #34 S.Tucker for 2 yards to the CLE41 (#54 J.Trotter Jr.; #20 N.Wiggins) PENALTY SYR False Start (#52 C.Vettorello) 5 yards from CLE41 to CLE46. NO PLAY. 3-2 CLE41 R3 3-7 CLE46 Shotgun #6 G.Shrader rush right for 11 yards gain to the CLE35 (#25 J.Phillips), 1ST DOWN. 1-10 CLE35 Shotgun #34 S.Tucker rush right for 6 yards gain to the CLE29 (#25 J.Phillips). 2-4 CLE29 Shotgun #6 G.Shrader pass complete short right to #34 S.Tucker for 2 yards loss to the CLE31 (#7 J.Mascoll). Shotgun #6 G.Shrader pass complete short left to #34 S.Tucker for 3 yards to the CLE28 (#6 S.Jones; #1 A.Mukuba). 3-6 CLE31 (10:35) Timeout by SYR. CLE28 Shotgun #6 G.Shrader pass incomplete short left to #19 O.Gadsden II broken up by #33 R.Orhorhoro. 4-3 8 plays, 47 yards, 04:29 Clemson drive starts at 10:31 1-10 CLE29 Shotgun #5 D.Uiagalelei pass complete deep middle to #84 D.Allen for 41 yards to the SYR30 (#1 J.Carter), 1ST DOWN. P1 Shotgun #1 W.Shipley rush middle for 4 yards gain to the SYR26 (#3 M.Jones; #15 D.McDonald). 1-10 SYR30 Shotgun #1 W.Shipley rush middle for 10 yards gain to the SYR16 (#23 J.Barron), 1ST DOWN. SYR26 R2 2-6 1-10 SYR16 Shotgun #5 D.Uiagalelei pass complete short left to #0 A.Williams for 6 yards to the SYR10 (#0 D.Chestnut), out of bounds. 2-4 SYB10 Shotgun #26 P.Mafah rush middle for 9 yards gain to the SYR01 (#3 M.Jones), 1ST DOWN. R3 1-G SYR01 Shotgun #1 W.Shipley rush middle for 0 yards to the SYR01 (#3 M.Jones) SYR01 Shotgun #1 W.Shipley rush middle for 1 yard gain to the SYR00 TOUCHDOWN, clock 07:45. 2-G SYR03 #29 B.Potter kick attempt good (H: #81 D.Swinney, LS: #45 P.Florenzo) Syracuse 0, Clemson 7. 7 plays, 71 yards, 02:46 #29 B.Potter kickoff 65 yards to the SYR00, Touchback. Syracuse drive starts at 07:45 1-10 SYR25 No Huddle-Shotgun #6 G.Shrader pass complete deep right to #19 O.Gadsden II for 18 vards to the SYR43 (#25 J.Phillips). P4 1ST DOWN. 1-10 SYR43 No Huddle-Shotgun #6 G.Shrader rush left for 3 yards gain to the SYR46 (#54 J.Trotter Jr.). P5 SYR46 No Huddle-Shotgun #6 G.Shrader pass complete deep middle to #19 O.Gadsden II for 17 yards to the CLE37 (#25 2-7 J.Phillips), 1ST DOWN. 1-10 CLE37 No Huddle-Shotgun #6 G.Shrader pass complete deep middle to #7 D.Cooper for 25 yards to the CLE12 (#1 A.Mukuba), P6 1ST DOWN. 1-10 CLE12 No Huddle-Shotgun #6 G.Shrader pass complete deep right to #34 S.Tucker for 12 yards to the CLE00 TOUCHDOWN, P7 clock 05:30, 1ST DOWN. CLE03 #91 A.Szmyt kick attempt good (H: #23 J.Barron, LS: #46 A.Bolinsky) Syracuse 7, Clemson 7. 5 plays, 75 yards, 02:15 #92 B.Denaburg kickoff 65 yards to the CLE00, Touchback. Clemson drive starts at 05:30 1-10 CLE25 PENALTY CLE False Start (#78 B.Miller) 5 yards from CLE25 to CLE20. NO PLAY. 1-15 CLE20 No Huddle-Shotgun #1 W.Shipley rush middle for 4 yards gain to the CLE24 (#3 M.Jones; #93 C.Okechukwu). 2-11 CLE24 No Huddle-Shotgun #5 D.Uiagalelei rush middle for 14 yards gain to the CLE38 (#23 J.Barron; #17 S.Linton), 1ST DOWN, R4 PENALTY CLE UNS: Unsportsmanlike Conduct (#10 J.Ngata) 15 yards from CLE38 to CLE23. 1-10 CLE23 No Huddle-Shotgun #5 D.Uiagalelei pass incomplete short left to #80 B.Collins. No Huddle-Shotgun #5 D.Uiagalelei pass complete short right to #0 A.Williams for 8 yards to the CLE31 (#20 I.Johnson). 2-10 CLE23 3-2 CLE31 No Huddle-Shotgun #5 D.Uiagalelei pass complete short right to #0 A.Williams for 4 yards to the CLE35 (#20 I.Johnson), P5 1ST DOWN 1-10 CLE35 No Huddle-Shotgun #1 W.Shipley rush right for 3 yards gain to the CLE38 (#20 I.Johnson). CLE38 No Huddle-Shotgun #1 W.Shipley rush left for 14 yards gain to the SYR48 (#14 J.Simmons Jr.), 1ST DOWN. 2-7 R6 No Huddle-Shotgun #5 D.Uiagalelei pass incomplete short right to #10 J.Ngata. 1-10 SYR48 SYR48 No Huddle-Shotgun #26 P.Mafah rush left for 7 yards gain to the SYR41 (#1 J.Carter). 2 - 10No Huddle-Shotgun #5 D.Uiagalelei rush left for 1 yard gain to the SYR40 (#45 K.Darton). SYR41 3-3 SYR40 No Huddle-Shotgun #26 P.Mafah rush left for 5 yards gain to the SYR35 (#1 J.Carter; #19 R.Hanna), out of bounds, 1ST 4-2 R7 DOWN 1-10 SYR35 No Huddle-Shotgun #26 P.Mafah rush middle for 2 yards gain to the SYR33 (#2 M.Wax). 2-8 SYR33 No Huddle-Shotgun #5 D.Uiagalelei pass incomplete short right to #84 D.Allen. SYR33 No Huddle-Shotgun #5 D.Uiagalelei pass intercepted by #1 J.Carter at SYR15, End Of Play. 3-8 14 plays, 42 yards, 05:25 Syracuse drive starts at 00:05 1-10 SYR15 No Huddle-Shotgun #6 G.Shrader pass complete short left to #2 T.Pena for 3 yards to the SYR18 (#30 K.Maguire), out of bounds.

| | | Time | | 1st D | owns | | Conve | ersions | | | |
|----------|-------|-------|---|-------|------|---|-------|---------|---------|----------|-----------|
| Summary | Score | Poss | R | Р | Х | т | 3rd | 4td | Rushing | Passing | Penalties |
| Syracuse | 7 | 06:49 | 2 | 4 | 1 | 7 | 1-2 | 0-1 | 5-37 | 8-9-0-78 | 1-5 |
| Clemson | 7 | 08:11 | 5 | 2 | 0 | 7 | 1-3 | 1-1 | 13-74 | 4-8-1-59 | 3-35 |





| FIRST QUARTER | | | | | | | | | SYR | | | | CLE | | |
|------------------------|-----------|--------|----------|---------|----------|--------------------|----------|----------------------|--------|------|-------|-----|-------|------|------|
| Score | | | | | | | | | 7 | | | | 7 | | |
| FIRST DOWNS | | | | | | | | | 7 | | | | 7 | | |
| RUSHES-YARDS (NE | T) | | | | | | | | 5-37 | | | | 13-7 | 4 | |
| PASSING YDS (NET) | | | | | | | | | 78 | | | | 59 | | |
| Passes Cmp-Att-Int | | | | | | | | | 8-9-0 | | | | 4-8- | 1 | |
| TOTAL OFFENSE PL | AYS-YAF | RDS | | | | | | | 14-115 | | | | 21-13 | 33 | |
| Fumble Returns-Yards | | | | | | | | | 0-0 | | | | 0-0 | | |
| Punt Returns-Yards | | | | | | | | | 0-0 | | | | 0-0 | | |
| Kickoff Returns-Yards | | | | | | | | | 0-0 | | | | 0-0 | | |
| Interception Returns-Y | ards | | | | | | | | 1-0 | | | | 0-0 | | |
| Punts (Number-Avg) | | | | | | | | | 0-0.0 | | | | 0-0.0 |) | |
| Fumbles-Lost | | | | | | | | | 0-0 | | | | 0-0 | | |
| Penalties-Yards | | | | | | | | | 1-5 | | | | 3-35 | 5 | |
| Possession Time | | | | | | | | | 06:49 | | | | 08:1 | 1 | |
| Third-Down Conversion | ns | | | | | | | | 1 of 2 | | | | 1 of | 3 | |
| Fourth-Down Conversi | ons | | | | | | | | 0 of 1 | | | | 1 of | 1 | |
| Red-Zone Scores-Cha | nces | | | | | | | | 1-1 | | | | 1-1 | | |
| | S | YRAC | USE | | | | | | (| CLEM | SON | | | | |
| Rushing | No. | Gain | Loss | Net | TD | Lg | Avg | Rushing | No. | Gain | Loss | Net | TD | Lg | Avg |
| Garrett Shrader | 4 | 31 | 0 | 31 | 0 | 11 | 7.8 | Will Shipley | 7 | 36 | 0 | 36 | 1 | 14 | 5.1 |
| Sean Tucker | 1 | 6 | 0 | 6 | 0 | 6 | 6.0 | Phil Mafah | 4 | 23 | 0 | 23 | 0 | 9 | 5.8 |
| | | | | | | | | DJ Uiagalelei | 2 | 15 | 0 | 15 | 0 | 14 | 7.5 |
| Passing | C-A-I | Y | ds 1 | D | Long | | Sack | Passing | C-A-I | Y | ′ds 1 | D | Long | g | Sack |
| Garrett Shrader | 8-9-0 | 7 | 78 | 1 | 25 | | 0 | DJ Uiagalelei | 4-8-1 | | 59 | 0 | 41 | | 0 |
| Receiving | TAR | No. | Yards | YA | с т | D | Long | Receiving | TAR | No. | Yards | Y | AC | TD | Long |
| Sean Tucker | 4 | 4 | 15 | 24 | Ļ | 1 | 12 | Antonio Williams | 3 | 3 | 18 | 1 | 3 | 0 | 8 |
| Oronde Gadsden II | 3 | 2 | 35 | 1 | | 0 | 18 | Davis Allen | 2 | 1 | 41 | 1 | 5 | 0 | 41 |
| Devaughn Cooper | 1 | 1 | 25 | 6 | | 0 | 25 | Beaux Collins | 1 | 0 | 0 | (|) | 0 | 0 |
| Trebor Pena | 1 | 1 | 3 | 4 | | 0 | 3 | Joseph Ngata | 2 | 0 | 0 | (|) | 0 | 0 |
| Punting | No. | Yds | Avg | Lon | g l | n20 | тв | Punting | No. | Yds | Avg | Loi | ng | In20 | тв |
| Punt Returns | No. | | Yards | Г | D | L | ong | Punt Returns | No. | | Yards | | TD | L | .ong |
| Kick Returns | No. | | Yards | ٦ | D | L | ong | Kick Returns | No. | | Yards | | TD | L | .ong |
| Tackles | UA-A | 4 | Total | S | Sacks | | TFL | Tackles | UA-/ | 4 | Total | : | Sacks | ; | TFL |
| Mikel Jones | 2-2 | | 4 | | 0.0 | | 0.0 | Jalyn Phillips | 6-0 | | 6 | | 0.0 | | 0.0 |
| Isaiah Johnson | 3-0 | | 3 | | 0.0 | | 0.0 | Andrew Mukuba | 1-1 | | 2 | | 0.0 | | 0.0 |
| Ja'Had Carter | 2-1 | | 3 | | 0.0 | | 0.0 | Jeremiah Trotter Jr. | 1-1 | | 2 | | 0.0 | | 0.0 |
| Justin Barron | 1-1 | | 2 | | 0.0 | | 0.0 | Justin Mascoll | 1-0 | | 1 | | 0.0 | | 1.0 |
| Qtr Time Scoring I | Play | | | | | | | | | | | | | | V-H |
| 1st 07:45 CLE - #1 | W.Shipley | 1 yd r | ush (#29 | B.Potte | er kick) | , 7-7 [.] | 1, 02:46 | | | | | | | | 0-7 |
| | | | ` | | , | | | t kick), 5-75, 02:15 | | | | | | | 7-7 |



2nd Quarter

- 2-7 SYR18 No Huddle-Shotgun #6 G.Shrader sacked for loss of 6 yards to the SYR12 (#13 T.Davis).
- 3-13 SYR12 No Huddle-Shotgun #6 G.Shrader rush middle for 2 yards gain to the SYR14 (#54 J.Trotter Jr.; #33 R.Orhorhoro).
- 4-11 SYR14 #36 M.Von Marburg punt 44 yards to the CLE42 #16 W.Taylor return 5 yards to the CLE47 (#3 M.Jones; #12 A.Sparrow).
 - 3 plays, -1 yards, 01:39

| . | 3 plays, -1 yards, 01:39 | |
|------------------|---|--------------|
| | drive starts at 13:26 | |
| | 47 No Huddle-Shotgun #1 W.Shipley rush left for 8 yards gain to the SYR45 (#0 D.Chestnut). 45 No Huddle-Shotgun #26 P.Mafah rush left for 10 yards gain to the SYR35 (#93 C.Okechukwu), 1ST DOWN. | R8 |
| | 35 No Huddle-Shotgun #5 D.Uiagalelei pass incomplete short left to #8 A.Randall QB hurried by #2 M.Wax. | 110 |
| | 35 No Huddle-Shotgun #1 W.Shipley rush right for 0 yards to the SYR35 (#2 M.Wax; #1 J.Carter). | |
| | 35 No Huddle-Shotgun #5 D.Uiagalelei pass complete deep left to #1 W.Shipley for 12 yards to the SYR23 (#20 I.Johnson; #2 | P9 |
| 0.000 | M.Wax), 1ST DOWN. | |
| 1-10 SYF | 23 No Huddle-Shotgun #26 P.Mafah rush middle for 7 yards gain to the SYR16 (#45 K.Darton). | |
| | 16 No Huddle-Shotgun #26 P.Mafah rush middle for 3 yards gain to the SYR13 (#3 M.Jones; #23 J.Barron), 1ST DOWN. | R10 |
| 1-10 SYF | 13 No Huddle-Shotgun #5 D.Uiagalelei pass complete short right to #26 P.Mafah for 10 yards to the SYR03 (#24 J.Wilson), | P11 |
| | 1ST DOWN. | |
| 1-G SYF | 03 No Huddle-Shotgun #5 D.Uiagalelei rush middle for 7 yards loss to the SYR10 fumbled by #5 D.Uiagalelei at SYR07 forced | |
| | by #2 M.Wax recovered by SYR #1 J.Carter at SYR10 #1 J.Carter return 90 yards to the CLE00 TOUCHDOWN, clock 09:14. | |
| CLE | 03 #91 A.Szmyt kick attempt good (H: #23 J.Barron, LS: #46 A.Bolinsky). | |
| | Syracuse 14, Clemson 7. | |
| | 9 plays, 43 yards, 04:12 #00 D Dearshume histoff 01 words to the OL E04 #1 W Objects and to the OL E00 (#00 D Dearshume), out of house to | |
| Clomeon | #92 B.Denaburg kickoff 61 yards to the CLE04 #1 W.Shipley return 32 yards to the CLE36 (#92 B.Denaburg), out of bounds. drive starts at 09:06 | |
| | 36 No Huddle-Shotgun #26 P.Mafah rush middle for 9 yards gain to the CLE45 (#5 A.Clark). | |
| | 45 No Huddle-Shotgun #26 P.Mafah rush middle for 3 yards gain to the CLE43 (#19 R.Hanna; #45 K.Darton), 1ST DOWN. | R12 |
| 1-10 CLE | 48 No Huddle-Shotgun #26 P.Mafah rush middle for 5 yards gain to the SYR47 (#2 M.Wax; #54 J.Geer). | 1112 |
| 2-5 SYF | 47 No Huddle-Shotgun #1 W.Shipley rush left for 4 yards gain to the SYR43 (#93 C.Okechukwu; #20 I.Johnson). | |
| 3-1 SYF | 43 No Huddle-Shotgun #1 W.Shipley rush middle for 2 yards gain to the SYR41 (#3 M.Jones), 1ST DOWN. | R13 |
| 1-10 SYF | 41 No Huddle-Shotgun #1 W.Shipley rush middle for 5 yards gain to the SYR36 (#15 D.McDonald; #99 E.Fuentes-Cundiff). | |
| 2-5 SYF | 36 No Huddle-Shotgun #1 W.Shipley rush middle for 2 yards gain to the SYR34 (#99 E.Fuentes-Cundiff; #19 R.Hanna). | |
| | 34 No Huddle-Shotgun #5 D.Uiagalelei rush middle for 1 yard gain to the SYR33 (#3 M.Jones). | |
| 4-2 SYF | 33 No Huddle-Shotgun #5 D.Uiagalelei rush right for 1 yard gain to the SYR32 (#19 R.Hanna; #17 S.Linton). The previous play | |
| _ | is under review. The ruling on the field stands. | |
| | 9 plays, 32 yards, 04:26 | |
| | drive starts at 04:40 | |
| | 32 Shotgun #6 G.Shrader pass incomplete short middle to #19 O.Gadsden II broken up by #33 R.Orhorhoro. | |
| 2-10 SYF | 32 Shotgun #6 G.Shrader pass complete deep left to #19 O.Gadsden II for 12 yards to the SYR44 (#6 S.Jones), out of bounds, | P8 |
| | 1ST DOWN. | |
| | 44 Shotgun #34 S.Tucker rush left for 13 yards gain to the CLE43 (#24 T.Venables), out of bounds, 1ST DOWN. | R9 |
| | 43 Shotgun #20 L.Allen rush left for 1 yard gain to the CLE42 (#6 S.Jones). | |
| 2-9 CLE | 42 Shotgun #6 G.Shrader pass complete short left to #2 T.Pena for 6 yards to the CLE36 (#24 T.Venables) PENALTY CLE | |
| | Offside (#98 M.Murphy) 5 yards from CLE42 to CLE37. NO PLAY. | D10 |
| | 37 Shotgun #6 G.Shrader rush right for 25 yards gain to the CLE12 (#21 M.Greene), 1ST DOWN. | R10 |
| I-IU OLE | 12 Shotgun #6 G.Shrader rush right for 8 yards gain to the CLE04 (#24 T.Venables). (02:03) Timeout by CLE. | |
| 2-2 CLE | 02.03) Timeout by CLE. 04 Shotgun #34 S.Tucker rush middle for 3 yards loss to the CLE07 (#17 W.Woodaz). | |
| Z-Z OLL | (01:59) Timeout by CLE. | |
| 3-5 CLE | 07 Shotgun #6 G.Shrader rush right for 7 yards gain to the CLE00 TOUCHDOWN, clock 01:53, 1ST DOWN. | R11 |
| | 03 #91 A.Szmyt kick attempt good (H: #23 J.Barron, LS: #46 A.Bolinsky). | |
| | Syracuse 21, Clemson 7. | |
| | 8 plays, 68 yards, 02:47 | |
| | #92 B.Denaburg kickoff 65 yards to the CLE00, Touchback. | |
| | drive starts at 01:53 | |
| 1-10 CLE | 25 No Huddle-Shotgun #5 D.Uiagalelei pass complete short left to #1 W.Shipley for 0 yards to the CLE25 (#20 I.Johnson), out | |
| | of bounds. | D / / |
| 2-10 CLE | 25 No Huddle-Shotgun #5 D.Uiagalelei pass complete deep left to #10 J.Ngata for 13 yards to the CLE38, End Of Play, 1ST | P14 |
| | DOWN. 20. No Liudelo Shataya #E Dilliogololoi nago complete doon middle to #0.4 Williams for 10 yards to the CLEEO (#00. L Devren) | DIE |
| I-IU CLE | No Huddle-Shotgun #5 D.Uiagalelei pass complete deep middle to #0 A.Williams for 12 yards to the CLE50 (#23 J.Barron), | P15 |
| 1 10 SVE | 1ST DOWN. 50 No Huddle-Shotgun #5 D.Uiagalelei pass complete deep left to #10 J.Ngata for 19 yards to the SYR31 (#20 I.Johnson), 1ST | DIG |
| 1-10 316 | DOWN. | FIO |
| 1-10 575 | 31 No Huddle-Shotgun #5 D.Uiagalelei pass complete short left to #84 D.Allen for 8 yards to the SYR23 (#1 J.Carter). | |
| 2-2 SYF | 23 No Huddle-Shotgun #5 D.Uiagalelei rush left for 3 yards gain to the SYR20 (#54 J.Geer), 1ST DOWN. | R17 |
| | 20 No Huddle-Shotgun #5 D.Uiagalelei pass incomplete short left. | , |
| | 20 No Huddle-Shotgun #5 D.Uiagalelei sacked for loss of 11 yards to the SYR31 (#94 K.Jobity Jr.). | |
| <u></u> on | (00:37) Timeout by CLE. | |
| 3-21 SYF | 31 No Huddle-Shotgun #5 D.Uiagalelei pass complete short middle to #1 W.Shipley for 5 yards to the SYR26 (#16 L.Lowery). | |
| <u>4-16 SY</u> F | 26 #29 B.Potter field goal attempt from 44 yards GOOD (H: #81 D.Swinney, LS: #45 P.Florenzo), clock 00:07. | |
| | Syracuse 21, Clemson 10. | |
| | 10 plays, 49 yards, 01:46 | |
| | #29 B.Potter kickoff 65 yards to the SYR00, Touchback. | |

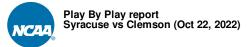
#29 B.Potter kickoff 65 yards to the SYR00, Touchback.

Syracuse drive starts at 00:07

1-10 SYR25 PENALTY SYR Illegal Substitution 5 yards from SYR25 to SYR20. NO PLAY.

1-15 SYR20 Kneel down by Syracuse at SYR18 for loss of 2 yards.

POWERED BY genius sports



1 plays, -7 yards, 00:07

| | | Time | | 1st D | owns | | Conve | ersions | | | |
|----------|-------|-------|---|-------|------|----|-------|---------|---------|-----------|-----------|
| Summary | Score | Poss | R | Р | Х | Т | 3rd | 4td | Rushing | Passing | Penalties |
| Syracuse | 14 | 04:28 | 3 | 1 | 0 | 4 | 1-2 | 0-0 | 9-45 | 1-2-0-12 | 1-5 |
| Clemson | 3 | 10:32 | 5 | 5 | 0 | 10 | 2-4 | 0-1 | 17-45 | 8-10-0-79 | 1-5 |





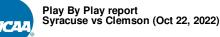
14-3

| SECOND QUARTER | | | | | | | | SYR | | | | CLE | | |
|-----------------------|----------|--------|------------|----------|------------|-------------|----------------------|--------|------|-------|-----|--------|----------|------|
| Score | | | | | | | | 14 | | | | 3 | | |
| FIRST DOWNS | | | | | | | | 4 | | | | 10 | | |
| RUSHES-YARDS (NE | ET) | | | | | | | 9-45 | | | | 17-45 | i | |
| PASSING YDS (NET |) | | | | | | | 12 | | | | 79 | | |
| Passes Cmp-Att-Int | | | | | | | | 1-2-0 | | | | 8-10-0 |) | |
| TOTAL OFFENSE PI | LAYS-YAF | RDS | | | | | | 11-57 | | | | 27-12 | 4 | |
| Fumble Returns-Yards | s | | | | | | | 1-90 | | | | 0-0 | | |
| Punt Returns-Yards | | | | | | | | 0-0 | | | | 1-5 | | |
| Kickoff Returns-Yards | 3 | | | | | | | 0-0 | | | | 1-32 | | |
| Interception Returns- | Yards | | | | | | | 0-0 | | | | 0-0 | | |
| Punts (Number-Avg) | | | | | | | | 1-44.0 | | | | 0-0.0 | | |
| Fumbles-Lost | | | | | | | | 0-0 | | | | 1-1 | | |
| Penalties-Yards | | | | | | | | 1-5 | | | | 1-5 | | |
| Possession Time | | | | | | | | 04:28 | | | | 10:32 | <u>.</u> | |
| Third-Down Conversion | ons | | | | | | | 1 of 2 | | | | 2 of 4 | ł | |
| Fourth-Down Convers | ions | | | | | | | 0 of 0 | | | | 0 of 1 | | |
| Red-Zone Scores-Cha | ances | | | | | | | 1-1 | | | | 1-2 | | |
| | s | YRA | CUSE | | | | | | CLEN | ISON | | | | |
| Rushing | No. | Gain | Loss | Net | TD Lo | g Avg | Rushing | No. | Gain | Loss | Net | TD | Lg | Av |
| Garrett Shrader | 5 | 42 | 6 | 36 | 1 25 | 5 7.2 | Phil Mafah | 6 | 37 | 0 | 37 | 0 | 10 | 6.3 |
| Sean Tucker | 2 | 13 | 3 | 10 | 0 13 | 5.0 | Will Shipley | 6 | 21 | 0 | 21 | 0 | 8 | 3.5 |
| LeQuint Allen | 1 | 1 | 0 | 1 | 0 1 | 1.0 | DJ Uiagalelei | 5 | 5 | 18 | -13 | 0 | 3 | -2. |
| TEAM | 1 | 0 | 2 | -2 | 0 0 | -2.0 | | | | | | | | |
| Passing | C-A-I | ٢ | íds T | D | Long | Sack | Passing | C-A | -I | Yds | TD | Long | J | Sack |
| Garrett Shrader | 1-2-0 | | 12 | C | 12 | 1 | DJ Uiagalelei | 8-10 | -0 | 79 | 0 | 19 | | 1 |
| Receiving | TAR | No. | Yards | YAC | C TD | Long | Receiving | TAR | No. | Yards | YA | C . | TD | Long |
| Oronde Gadsden II | 2 | 1 | 12 | 0 | 0 | 12 | Will Shipley | 3 | 3 | 17 | 2 | 0 | 0 | 12 |
| | | | | | | | Joseph Ngata | 2 | 2 | 32 | 1 | 1 | 0 | 19 |
| | | | | | | | Antonio Williams | 1 | 1 | 12 | 6 | 5 | 0 | 12 |
| | | | | | | | Phil Mafah | 1 | 1 | 10 | 1 | 6 | 0 | 10 |
| Punting | No. | Yds | Avg | Long | j In20 | ТВ | Punting | No. | Yds | Avg | Lor | ng | In20 | TB |
| Max Von Marburg | 1 | 44 | 44.0 | 44 | 0 | 0 | | | | | | | | |
| Punt Returns | No. | | Yards | Т | D | Long | Punt Returns | No. | | Yards | | TD | L | .ong |
| | | | | | | | Will Taylor | 1 | | 5 | | 0 | | 5 |
| Kick Returns | No. | | Yards | TI | D | Long | Kick Returns | No. | | Yards | | TD | L | .ong |
| | | | | | | - | Will Shipley | 1 | | 32 | | 0 | | 32 |
| Tackles | UA-A | 4 | Total | Sa | acks | TFL | Tackles | UA | -A | Total | ; | Sacks | | TFL |
| Isaiah Johnson | 2-2 | | 4 | (| 0.0 | 0.0 | Sheridan Jones | 2-0 | 0 | 2 | | 0.0 | | 0.0 |
| Marlowe Wax | 1-3 | | 4 | (| 0.0 | 1.0 | Tyler Venables | 2-0 | 0 | 2 | | 0.0 | | 0.0 |
| Mikel Jones | 2-2 | | 4 | | 0.0 | 0.0 | Jeremiah Trotter Jr. | 0- | 1 | 1 | | 0.0 | | 0.0 |
| Rob Hanna | 0-3 | | 3 | | 0.0 | 0.0 | Malcolm Greene | 1-(| | 1 | | 0.0 | | 0.0 |
| Qtr Time Scoring | | | | | | | | | | | | | | V-H |
| 2nd 09:14 SYR - #1 | - | 0 vd f | umble reti | ırn (#91 | A.Szmvt | kick), 04·1 | 2 | | | | | | | 7-0 |
| 2nd 01:53 SYR - #6 | | • | | • | | , | - | | | | | | | 14-0 |
| 01.00 0111-#0 | G.omade | , , yu | 10011 (#01 | , | t 1000), 0 | 55, 52.47 | | | | | | | | 14-0 |

 2nd
 01:53
 SYR - #6 G.Shrader 7 yd rush (#91 A.Szmyt kick), 8-68, 02:47

 2nd
 00:07
 CLE - #29 B.Potter 44 yd FG, 10-49, 01:46





R18

R12

R20

3rd Quarter

#92 B.Denaburg kickoff 61 yards to the CLE04 #1 W.Shipley return 21 yards to the CLE25 (#20 I.Johnson).

- Clemson drive starts at 14:55
- 1-10 CLE25 No Huddle-Shotgun #1 W.Shipley rush right for 4 yards gain to the CLE29 (#45 K.Darton).
- 2-6 CLE29 No Huddle-Shotgun #5 D.Uiagalelei rush right for 11 yards gain to the CLE40 (#15 D.McDonald), 1ST DOWN.
- 1-10 CLE40 No Huddle-Shotgun #5 D.Uiagalelei pass complete short middle to #0 A.Williams for 0 yards to the CLE40 (#3 M.Jones; #93 C.Okechukwu).
- 2-10 CLE40 No Huddle-Shotgun #1 W.Shipley rush left for 2 yards gain to the CLE42 (#20 I.Johnson; #3 M.Jones).
- 3-8 CLE42 No Huddle-Shotgun #5 D.Uiagalelei pass incomplete short right to #0 A.Williams broken up by #5 A.Clark.
- 4-8 CLE42 #39 A.Swanson punt 54 yards to the SYR04, out of bounds at SYR04. 5 plays, 17 yards, 02:22

Syracuse drive starts at 12:33

- 1-10 SYR04 Shotgun #6 G.Shrader rush middle for 3 yards gain to the SYR07 (#54 J.Trotter Jr.).
- 2-7 SYR07 No Huddle-Shotgun #6 G.Shrader rush middle for 12 yards gain to the SYR19 (#25 J.Phillips), 1ST DOWN.
- 1-10 SYR19 No Huddle-Shotgun #6 G.Shrader pass complete short middle to #2 T.Pena for 5 yards to the SYR24 (#6 S.Jones).
- 2-5 SYR24 No Huddle-Shotgun #6 G.Shrader pass incomplete short right to #34 S.Tucker QB hurried by #98 M.Murphy PENALTY
 - SYR Holding (#57 D.Davis) 10 yards from SYR24 to SYR14. NO PLAY.
- 2-15 SYR14 No Huddle-Shotgun #6 G.Shrader sacked for loss of 5 yards to the SYR09 (#13 T.Davis).
- 3-20 SYR09 PENALTY SYR False Start (#57 D.Davis) 4 yards from SYR09 to SYR05. NO PLAY.
- 3-24 SYR05 No Huddle-Shotgun #6 G.Shrader sacked for loss of 1 yard to the SYR04 (#98 M.Murphy, #22 T.Simpson).
- 4-25 SYR04 #36 M.Von Marburg punt 55 yards to the CLE41 #0 A.Williams return 18 yards to the SYR41 (#24 J.Wilson), out of bounds. 5 plays, 0 yards, 03:20

Clemson drive starts at 09:13

- 1-10 SYR41 No Huddle-Shotgun #1 W.Shipley rush middle for 21 yards gain to the SYR20 fumbled by #1 W.Shipley at SYR33 forced by #19 R.Hanna recovered by SYR #2 M.Wax at SYR20, End Of Play.
 - 1 plays, 21 yards, 00:07

Syracuse drive starts at 09:06

- 1-10 SYR20 No Huddle-Shotgun #34 S.Tucker rush left for 23 yards gain to the SYR43 (#20 N.Wiggins), out of bounds, 1ST DOWN. R13
- 1-10 SYR43 No Huddle-Shotgun #6 G.Shrader pass incomplete short middle broken up by #5 K.Henry.
- 2-10 SYR43 No Huddle-Shotgun #6 G.Shrader rush left for 1 yard gain to the SYR44 (#20 N.Wiggins).
- 3-9 SYR44 No Huddle-Shotgun #6 G.Shrader pass incomplete short right to #7 D.Cooper.
- 4-9 SYR44 #36 M.Von Marburg punt 45 yards to the CLE11 fair catch by #0 A.Williams at CLE11. 4 plays, 24 yards, 01:23

Clemson drive starts at 07:43

- 1-10 CLE11 No Huddle-Shotgun #1 W.Shipley rush middle for 4 yards gain to the CLE15 (#15 D.McDonald).
- 2-6 CLE15 No Huddle-Shotgun #1 W.Shipley rush middle for 3 yards gain to the CLE18 (#94 K.Jobity Jr.).
- 3-3 CLE18 No Huddle-Shotgun #5 D.Uiagalelei pass intercepted by #14 J.Simmons Jr. at SYR50, End Of Play.

3 plays, 7 yards, 01:16

Syracuse drive starts at 06:27

- 1-10 SYR50 No Huddle-Shotgun #6 G.Shrader rush middle for 3 yards loss to the SYR47 (#55 P.Page).
- 2-13 SYR47 No Huddle-Shotgun #6 G.Shrader pass complete short middle to #19 O.Gadsden II for 10 yards to the CLE43 (#6 S.Jones).
- 3-3 CLE43 No Huddle-Shotgun #6 G.Shrader pass incomplete short left to #2 T.Pena broken up by #1 A.Mukuba.
- 4-3 CLE43 #36 M.Von Marburg punt 43 yards to the CLE00, Touchback.

3 plays, 7 yards, 01:34

Clemson drive starts at 04:53

- 1-10 CLE20 No Huddle-Shotgun #1 W.Shipley rush middle for 9 yards gain to the CLE29 (#1 J.Carter).
- 2-1 CLE29 No Huddle-Shotgun #2 C.Klubnik pass complete deep left to #10 J.Ngata for 18 yards to the CLE47, End Of Play, 1ST P19 DOWN.
 1.10 CLE47 No Huddle Shotgun #1 W Shipley ruch right for 7 yards gain to the SXP46 (#16 L.Lewery).
- 1-10 CLE47 No Huddle-Shotgun #1 W.Shipley rush right for 7 yards gain to the SYR46 (#16 L.Lowery).
- 2-3 SYR46 No Huddle-Shotgun #1 W.Shipley rush middle for 2 yards gain to the SYR44 (#45 K.Dartón).
- 3-1 SYR44 No Huddle-Shotgun #1 W.Shipley rush middle for 2 yards gain to the SYR42 (#45 K.Darton), 1ST DOWN.
- 1-10 SYR42 PENALTY CLE False Start (#78 B.Miller) 5 yards from SYR42 to SYR47. NO PLAY.
- 1-15 SYR47 No Huddle-Shotgun #1 W.Shipley rush right for 1 yard gain to the SYR46 (#2 M.Wax).
- 2-14 SYR46 No Huddle-Shotgun #2 C.Klubnik sacked for loss of 11 yards to the CLE43 (#17 S.Linton).
- 3-25 CLE43 No Huddle-Shotgun #2 C.Klubnik rush right for 10 yards gain to the SYR47 (#99 E.Fuentes-Cundiff), out of bounds X21 PENALTY SYR Personal Foul (#99 E.Fuentes-Cundiff) 15 yards from SYR47 to SYR32, 1ST DOWN.
- 1-10 SYR32 No Huddle-Shotgun #2 C.Klubnik pass incomplete short right to #26 P.Mafah broken up by #16 L.Lowery.
- 2-10 SYR32 No Huddle-Shotgun #26 P.Mafah rush middle for 7 yards gain to the SYR25 (#93 C.Okechukwu).
- 3-3 SYR25 No Huddle-Shotgun #2 C.Klubnik rush middle for 8 yards gain to the SYR17 (#5 A.Clark; #93 C.Okechukwu), 1ST DOWN, RX23 PENALTY SYR Personal Foul (#2 M.Wax) 9 yards from SYR17 to SYR08, 1ST DOWN.
- 1-G SYR08 No Huddle-Shotgun #26 P.Mafah rush middle for 5 yards gain to the SYR03 (#2 M.Wax; #5 A.Clark).

| | | Time | | 1st D | owns | | Conve | ersions | | | |
|----------|-------|-------|---|-------|------|---|-------|---------|---------|----------|-----------|
| Summary | Score | Poss | R | Р | Х | Т | 3rd | 4td | Rushing | Passing | Penalties |
| Syracuse | 0 | 06:17 | 2 | 0 | 0 | 2 | 0-3 | 0-0 | 7-30 | 2-5-0-15 | 4-38 |
| Clemson | 0 | 08:43 | 3 | 1 | 2 | 6 | 2-5 | 0-0 | 16-85 | 2-5-1-18 | 1-5 |





| THIRD QUARTER | | | | | | | | SYR | | | | CLE | | |
|------------------------|--------|-------|-------|------|-------|------|----------------------|--------|----------|-------|-----|---------|------|------|
| Score | | | | | | | | 0 | | | | 0 | | |
| FIRST DOWNS | | | | | | | | 2 | | | | 6 | | |
| RUSHES-YARDS (NE | T) | | | | | | | 7-30 | | | | 16-85 | 5 | |
| PASSING YDS (NET) | | | | | | | | 15 | | | | 18 | | |
| Passes Cmp-Att-Int | | | | | | | | 2-5-0 | | | | 2-5-1 | | |
| TOTAL OFFENSE PL | AYS-YA | RDS | | | | | | 12-45 | | | | 21-10 | 3 | |
| Fumble Returns-Yards | 6 | | | | | | | 0-0 | | | | 0-0 | | |
| Punt Returns-Yards | | | | | | | | 0-0 | | | | 1-18 | | |
| Kickoff Returns-Yards | | | | | | | | 0-0 | | | | 1-21 | | |
| Interception Returns-Y | 'ards | | | | | | | 1-0 | | | | 0-0 | | |
| Punts (Number-Avg) | | | | | | | : | 3-47.7 | | | | 1-54. | 0 | |
| Fumbles-Lost | | | | | | | | 0-0 | | | | 1-1 | | |
| Penalties-Yards | | | | | | | | 4-38 | | | | 1-5 | | |
| Possession Time | | | | | | | | 06:17 | | | | 08:43 | 3 | |
| Third-Down Conversion | ns | | | | | | | 0 of 3 | | | | 2 of \$ | 5 | |
| Fourth-Down Conversi | ons | | | | | | | 0 of 0 | | | | 0 of (| 0 | |
| Red-Zone Scores-Cha | nces | | | | | | | 0-0 | | | | 1-1 | | |
| | S | SYRAC | CUSE | | | | | | CLEM | ISON | | | | |
| Rushing | No. | Gain | Loss | Net | TD Lg | Avg | Rushing | No. | Gain | Loss | Net | TD | Lg | Avg |
| Sean Tucker | 1 | 23 | 0 | 23 | 0 23 | 23.0 | Will Shipley | 10 | 55 | 0 | 55 | 0 | 21 | 5.5 |
| Garrett Shrader | 6 | 16 | 9 | 7 | 0 12 | 1.2 | Phil Mafah | 2 | 12 | 0 | 12 | 0 | 7 | 6.0 |
| | | | | | | | DJ Uiagalelei | 1 | 11 | 0 | 11 | 0 | 11 | 11.0 |
| | | | | | | | Cade Klubnik | 3 | 18 | 11 | 7 | 0 | 10 | 2.3 |
| Passing | C-A-I | Ŷ | /ds 1 | rd L | .ong | Sack | Passing | C-A-I | <u>۱</u> | íds 🛛 | TD | Long | 3 | Sack |
| Garrett Shrader | 2-5-0 | | 15 | 0 | 10 | 2 | Cade Klubnik | 1-2-0 | | 18 | 0 | 18 | | 1 |
| | | | | | | | DJ Uiagalelei | 1-3-1 | | 0 | 0 | 0 | | 0 |
| Receiving | TAR | No. | Yards | YAC | TD | Long | Receiving | TAR | No. | Yard | s Y | AC | TD | Long |
| Oronde Gadsden II | 1 | 1 | 10 | 2 | 0 | 10 | Joseph Ngata | 1 | 1 | 18 | |) | 0 | 18 |
| Trebor Pena | 2 | 1 | 5 | 0 | 0 | 5 | Antonio Williams | 2 | 1 | 0 | | 1 | 0 | 0 |
| Devaughn Cooper | 1 | 0 | 0 | 0 | 0 | 0 | Jake Briningstool | 1 | 0 | 0 | | C | 0 | 0 |
| | | | | | | | Phil Mafah | 1 | 0 | 0 | | C | 0 | 0 |
| Punting | No. | Yds | Avg | Long | In20 | TB | Punting | No. | Yds | Avg | Lo | ng | In20 | тв |
| Max Von Marburg | 3 | 143 | 47.7 | 55 | 1 | 1 | Aidan Swanson | 1 | 54 | 54.0 | 5 | 4 | 1 | 0 |
| Punt Returns | No. | | Yards | TD |) | Long | Punt Returns | No. | | Yards | | TD | L | .ong |
| | | | | | | - | Antonio Williams | 1 | | 18 | | 0 | | 18 |
| Kick Returns | No. | | Yards | TD |) | Long | Kick Returns | No. | | Yards | | TD | L | .ong |
| | | | | | | • | Will Shipley | 1 | | 21 | | 0 | | 21 |
| Tackles | UA- | Α | Total | Sa | cks | TFL | Tackles | UA- | Α | Total | | Sacks | | TFL |
| Caleb Okechukwu | 1-2 | | 3 | 0 | .0 | 0.0 | Nate Wiggins | 2-0 | | 2 | | 0.0 | | 0.0 |
| Kevon Darton | 3-0 | | 3 | | .0 | 0.0 | Sheridan Jones | 2-0 | | 2 | | 0.0 | | 0.0 |
| Alijah Clark | 0-2 | | 2 | | .0 | 0.0 | Jalyn Phillips | 1-0 | | 1 | | 0.0 | | 0.0 |
| Derek McDonald | 2-0 | | 2 | | .0 | 0.0 | Jeremiah Trotter Jr. | 1-0 | | 1 | | 0.0 | | 0.0 |
| Derek Webbriaiu | 2-0 | | | | | 0.0 | | 10 | | | | | | |





4th Quarter

- 2-G SYR03 No Huddle-Shotgun #2 C.Klubnik rush middle for 1 yard gain to the SYR02 (#3 M.Jones).
- 3-G SYR02 No Huddle-Shotgun #26 P.Mafah rush middle for 1 yard gain to the SYR01 (#16 L.Lowery; #1 J.Carter). The previous play is under review. The ruling on the field stands.

4-G SYR01 No Huddle-Shotgun #26 P.Mafah rush middle for 1 yard gain to the SYR00 TOUCHDOWN, clock 13:46.

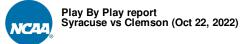
SYR03 #2 C.Klubnik pass attempt failed.

Syracuse 21, Clemson 16.

15 plays, 80 yards, 06:07 #29 B.Potter kickoff 65 yards to the SYR00, Touchback.

- Syracuse drive starts at 13:46 1-10 SYR25 Shotgun #6 G.Shrader pass complete short right to #2 T.Pena for 5 yards to the SYR30 (#21 M.Greene), out of bounds. 2-5 SYR30 Shotgun #6 G.Shrader pass complete short left to #2 T.Pena for 1 yard to the SYR31 (#13 T.Davis; #98 M.Murphy) Shotgun #6 G.Shrader pass complete deep left to #19 O.Gadsden II for 19 yards to the SYR50 (#54 J.Trotter Jr.) PENALTY 3-4 SYR31 SYR Holding (#63 C.Bleich) 10 yards from SYR31 to SYR21. NO PLAY. 3-14 SYR21 Shotgun #6 G.Shrader pass incomplete short right QB hurried by #22 T.Simpson. 4-14 SYR21 #36 M.Von Marburg punt 41 yards to the CLE38 #0 A.Williams return 1 yard to the CLE39 (#24 J.Wilson; #12 A.Sparrow). 3 plays, -4 yards, 01:57 Clemson drive starts at 11:49 1-10 CLE39 No Huddle-Shotgun #2 C.Klubnik rush right for 11 yards gain to the CLE50 (#15 D.McDonald), 1ST DOWN. R24 1-10 CLE50 No Huddle-Shotgun #1 W.Shipley rush middle for 50 yards gain to the SYR00 TOUCHDOWN, clock 11:26, 1ST DOWN. R25 SYR03 PENALTY CLE Delay Of Game 5 yards from SYR03 to SYR03. NO PLAY. SYR03 #10 J.Ngata pass attempt Successful. Syracuse 21, Clemson 24. 2 plays, 61 yards, 00:23 #29 B.Potter kickoff 65 yards to the SYR00, Touchback. Syracuse drive starts at 11:26 1-10 SYR25 Shotgun #34 S.Tucker rush middle for 15 yards gain to the SYR40 (#5 K.Henry), 1ST DOWN. R14 1-10 SYR40 Shotgun #6 G.Shrader rush middle for 3 yards gain to the SYR43 (#5 K.Henry). Shotgun #6 G.Shrader rush left for 6 yards gain to the SYR49 (#1 A.Mukuba), out of bounds. 2-7 SYR43 3-1 SYR49 PENALTY SYR False Start (#76 K.Ellis) 5 yards from SYR49 to SYR44. NO PLAY. Shotgun #6 G.Shrader sacked for loss of 4 yards to the SYR40 (#11 B.Bresee). 3-6 SYR44 (08:28) Timeout by CLE. 4-10 SYR40 #36 M.Von Marburg punt 42 yards to the CLE18, out of bounds at CLE18. 4 plays, 15 yards, 03:07 Clemson drive starts at 08:19 1-10 CLE18 No Huddle-Shotgun #26 P.Mafah rush middle for 4 yards gain to the CLE22 (#3 M.Jones). No Huddle-Shotgun #26 P.Mafah rush middle for 10 yards gain to the CLE32 (#19 R.Hanna), 1ST DOWN. 2-6 CLE22 R26 No Huddle-Shotgun #26 P.Mafah rush left for 2 yards gain to the CLE34 (#15 D.McDonald). 1-10 CLE32 CLE34 No Huddle-Shotgun #26 P.Mafah rush middle for 4 yards gain to the CLE38 (#15 D.McDonald). 2-8 3-4 CLE38 No Huddle-Shotgun #2 C.Klubnik pass incomplete short left to #8 A.Randall broken up by #14 J.Simmons Jr.. CLE38 #39 A.Swanson punt 51 yards to the SYR11 #2 T.Pena return 8 yards to the SYR19 (#24 T.Venables). 4-4 5 plays, 20 yards, 02:13 Syracuse drive starts at 06:06 1-10 SYR19 Shotgun #6 G.Shrader rush right for 3 yards loss to the SYR16 (#54 J.Trotter Jr.; #13 T.Davis). 2-13 SYR16 Shotgun #6 G.Shrader pass complete short left to #7 D.Cooper for 2 yards to the SYR18 (#21 M.Greene). 3-11 SYR18 Shotgun #6 G.Shrader rush left for 4 yards gain to the SYR22 (#9 R.Mickens). #36 M.Von Marburg punt 37 yards to the CLE41 fair catch by #0 A.Williams at CLE41 PENALTY SYR Holding (#15 D.McDonald) 10 yards from CLE41 to SYR49. 4-7 SYR22 3 plays, -7 yards, 02:10 Clemson drive starts at 03:56 1-10 SYR49 No Huddle-Shotgun #1 W.Shipley rush left for 3 yards gain to the SYR46 (#93 C.Okechukwu). 2-7 SYR46 No Huddle-Shotgun #2 C.Klubnik rush middle for 4 yards loss to the SYR50 (#93 C.Okechukwu). (03:06) Timeout by SYR. No Huddle-Shotgun #2 C.Klubnik pass incomplete short middle to #80 B.Collins PENALTY SYR Pass Interference (#20 X27 3-11 CLE50 I.Johnson) 15 yards from CLE50 to SYR35, 1ST DOWN. NO PLAY. 1-10 SYR35 No Huddle-Shotgun #1 W.Shipley rush middle for 5 yards gain to the SYR30 (#45 K.Darton). SYR30 No Huddle-Shotgun #1 W.Shipley rush middle for 2 yards gain to the SYR28 (#1 J.Carter; #15 D.McDonald). 2-5(02:09) Timeout by SYR. SYR28 No Huddle-Shotgun #2 C.Klubnik pass complete short right to #84 D.Allen for 1 yard to the SYR27 (#1 J.Carter). 3-3 (01:38) Timeout by SYR. #29 B.Potter field goal attempt from 44 yards GOOD (H: #81 D.Swinney, LS: #45 P.Florenzo), clock 01:33. SYR27 4-2 Syracuse 21, Clemson 27. 6 plays, 22 yards, 02:23 #29 B.Potter kickoff 65 yards to the SYR00, Touchback. Syracuse drive starts at 01:33 1-10 SYR25 No Huddle-Shotgun #6 G.Shrader sacked for loss of 9 yards to the SYR16 (#5 K.Henry). 2-19 SYR16 No Huddle-Shotgun #6 G.Shrader pass complete deep left to #82 D.Alford for 22 yards to the SYR38 (#6 S.Jones), out of P15
- bounds, 1ST DOWN. 1-10 SYR38 No Huddle-Shotgun #6 G.Shrader pass complete short right to #19 O.Gadsden II for 10 yards to the SYR48 (#20 P16
- N.Wiggins), 1ST DOWN. 1-10 SYR48 No Huddle-Shotgun #6 G.Shrader pass complete short right to #34 S.Tucker for 3 yards to the CLE49 (#22 T.Simpson).
- 2-7 CLE49 No Huddle-Shotgun #6 G.Shrader pass incomplete short right to #34 S.Tucker for 3 yards to the CLE49 (#22 T.Simpson) 2-7 CLE49 No Huddle-Shotgun #6 G.Shrader pass incomplete short middle to #19 O.Gadsden II broken up by #25 J.Phillips.
- 3-7 CLE49 No Huddle-Shotgun #6 G.Shrader pass complete deep left to #19 O.Gadsden II for 19 yards to the CLE30 (#6 S.Jones), P17 1ST DOWN.





1-10 CLE30 No Huddle-Shotgun #6 G.Shrader pass intercepted by #9 R.Mickens at CLE15 #9 R.Mickens return 0 yards to the CLE15 (#19 R.Hanna).

7 plays, 45 yards, 01:18

Clemson drive starts at 00:15 1-10 CLE15 Kneel down by Clemson at CLE14 for loss of 1 yards.

1 plays, -1 yards, 00:15

| | | Time | | 1st D | owns | | Conve | ersions | | | |
|----------|-------|-------|---|-------|------|---|-------|---------|---------|-----------|-----------|
| Summary | Score | Poss | R | Р | Х | Т | 3rd | 4td | Rushing | Passing | Penalties |
| Syracuse | 0 | 08:32 | 1 | 3 | 0 | 4 | 1-4 | 0-0 | 7-12 | 7-10-1-62 | 4-40 |
| Clemson | 17 | 06:28 | 3 | 0 | 1 | 4 | 0-3 | 1-1 | 14-89 | 1-2-0-1 | 1-5 |





0-17

| Garrett Shrader 7-10-1 62 0 22 2 Receiving TAR No. Yards YAC TD Long Oronde Gadsden II 4 2 29 0 0 19 Trebor Pena 2 2 6 3 0 5 Damien Alford 1 1 22 0 0 22 Sean Tucker 1 1 22 0 3 Punting No. Yds Avg Long Nation Swanson 1 51 51.0 51 1 Max Von Marburg 3 120 40.0 42 1 0 4 0 1 1 1 0 1 1 0 1 1 1 0 1 1 0 0 1 1 0 0 1 1 0 0 1 1 0 1 1 0 1 1 0 | FOURTH QUARTER | | | | | | | | | SYR | | | | CLE | | | |
|---|--|-------------|------------|--|--|--|--|--|--|--------|---|--|--|------|----|--|--|
| 7-1211PASING YDS (NET)212PASING YDS (NET)212PASING YDS (NET)112PASING YDS (NET)712TOTAL OFFENSE PLAYS-YARDS17112PUNI Returns-Yards311 <th c<="" td=""><td>Score</td><td></td><td></td><td></td><td></td><td></td><td></td><td></td><td></td><td>0</td><td></td><td></td><td></td><td>17</td><td></td><td></td></th> | <td>Score</td> <td></td> <td></td> <td></td> <td></td> <td></td> <td></td> <td></td> <td></td> <td>0</td> <td></td> <td></td> <td></td> <td>17</td> <td></td> <td></td> | Score | | | | | | | | | 0 | | | | 17 | | |
| Assing YDS (NET) 62 1 7-10-1 1-2-0 Passes Cmp Art-Int 7-10-1 1-2-0 Fundle featums-Yards 0-0 0-0 0-0 Punt Returns-Yards 0-0 0-0 0-0 Punt Returns-Yards 0-0 0-0 0-0 Punts (Number-Avg) 340.0 0-0 0-0 Punts (Number-Avg) 0-0 0-0 0-0 0-0 0-0 Punts (Number-Avg) 340.0 0-0 0-0 0-0 0-0 0-0 0-0 0-0 0-0 0-0 0-0 0-0 0-0 0-0 0-0 0-0 0-0 0-0 0-0 0-0 0 0-0 0-0 0 0 <th co<="" td=""><td>FIRST DOWNS</td><td></td><td></td><td></td><td></td><td></td><td></td><td></td><td></td><td>4</td><td></td><td></td><td></td><td>4</td><td></td><td></td></th> | <td>FIRST DOWNS</td> <td></td> <td></td> <td></td> <td></td> <td></td> <td></td> <td></td> <td></td> <td>4</td> <td></td> <td></td> <td></td> <td>4</td> <td></td> <td></td> | FIRST DOWNS | | | | | | | | | 4 | | | | 4 | | |
| Passes Cmp AtI-Int 7-10.1 1-2.0 TOTA COFFENSE PLAYS-YARDS 17.74 16.90 TOTA COFFENSE PLAYS-YARDS 17.74 16.90 Pundie Returns-Yards 0.0 0.0 0.0 Pundie Returns-Yards 0.0 1.0 Pundies Aug 0.0 0.0 0.0 0.0 Pundies Aug 0.0 0.0 0.0 0.0 Passing C-A-I YArd's VAC TD Long Receiving TAR No. VAC TD C-A-I VAC TD CA-I VAC TD CA-I VAC TD CA-I VAC TD CA-I VAC TD | • | | | | | | | | | 7-12 | | | | 14-8 | ;9 | | |
| TOTAL OFFENSE PLAYS-YARDS 17.74 16.90 16.90 Fumble Returns-Yards 0.0 0.0 0.0 0.0 Punt Returns-Yards 0.0 0.0 0.0 0.0 0.0 Unite (Nump-Yards) 3.40.0 0.0 1.51.0 0.0 0.0 0.0 Puntis (Numper-Arg) 3.40.0 1.51.0 0.0 0.0 1.51.0 0.0 | PASSING YDS (NET) | | | | | | | | | 62 | | | | 1 | | | |
| Fundle Returns: Yards 0.0 0.0 Punt Returns: Yards 0.0 0.0 Interception Returns: Yards 0.0 0.0 Interception Returns: Yards 0.0 0.0 Punts: Auge 0.0 0.0 Punts: Yards 0.0 0.0 Prombles: Support S | Passes Cmp-Att-Int | | | | | | | | | 7-10-1 | | | | 1-2- | 0 | | |
| Pant Returns-Yards1.1Kickoff Returns-Yards0.01.0Punts (Number-Avg)340.01.51.0Fumbles-Lost0.01.51.0Posession Time0.00.0Postession Time0.00.0Furbles-Chances0.00.0RushingNo.GainLossRushingNo.GainLossRushingNo.GainLossReceiving7.10-11.51.5PassingC-A-IYdsTDLongRascingC-A-IYdsYdcTDReceiving7.10-16.200.2PassingC-A-IYdsYdcTDReceivingTARNo.YardsYdcThebor Pena2263PuntingNo.YardsYdcTDPuntingNo.YardsYdcTDNondo Gaadsden II42203PuntingNo.YardsTDLongKick ReturnsNo.YardsTDLongMak Von Marburg312040.0421Noch Marburg312040.07Noch Marburg31.011Punt ReturnsNo.YardsTDLogMax Von Marburg31.01Punt ReturnsNo.YardsTDLongKick ReturnsNo.YardsTDLong< | TOTAL OFFENSE PL | AYS-YAF | IDS | | | | | | | 17-74 | | | | 16-9 | 0 | | |
| Kickoff Returns-Yards 0.0 0.0 1.0 Underception Returns-Yards 3.40.0 1.5 0.0 0.0 0.0 Fumbles-Lost 0.0 </td <td>Fumble Returns-Yards</td> <td></td> <td></td> <td></td> <td></td> <td></td> <td></td> <td></td> <td></td> <td>0-0</td> <td></td> <td></td> <td></td> <td>0-0</td> <td>1</td> <td></td> | Fumble Returns-Yards | | | | | | | | | 0-0 | | | | 0-0 | 1 | | |
| Interception Returns-Yards 0-0 1-0 Punts (Number-Avg) 3-40.0 1-51.0 Fumbles-Lost 0-0 0-0 0-0 Penalties-Yards 4.40 0.03.2 06.28 Prenalties-Yards 10 d 0.00 0.00 0.00 Prenalties-Yards 0.00 0.00 0.00 0.00 Find-Down Conversions 5 0.00 0.00 0.00 0.00 Red-Zone Scores-Chances 5 VAL 10 1 0 <td>Punt Returns-Yards</td> <td></td> <td></td> <td></td> <td></td> <td></td> <td></td> <td></td> <td></td> <td>1-8</td> <td></td> <td></td> <td></td> <td>1-1</td> <td></td> <td></td> | Punt Returns-Yards | | | | | | | | | 1-8 | | | | 1-1 | | | |
| Punts (Number-Avg) 340.0 1-51.0 Fumbles-Lost 0.0 0.0 0.0 Penalties-Yards 440 0.0 < | Kickoff Returns-Yards | | | | | | | | | 0-0 | | | | 0-0 | I | | |
| Promibles - Lost 0-0 0-0 Penalties-Yards 0-0 0-0 Penalties-Yards 0-0 1.5 SYRACUSE 0.00 | Interception Returns-Y | ards | | | | | | | | 0-0 | | | | 1-0 | 1 | | |
| Paralities Yards1-5Possession Time06:3206:32Possession Time10 f 40 d 3Third-Down Conversions0 d 00 d 000StratureStrature0000StratureNo.Gain LossNetTDLgPassingC-A-IYdsTDLongReceivingTANo.YardsYACTDLongPassingC-A-IYdsTDLongReceivingTANo.YardsYACTDLongPassingC-A-IYdsTDLongC-A-IYdsYACTDLongReceivingTANo.YardsYACTDLongReceivingTANo.YardsTDLongReceivingNo.< | Punts (Number-Avg) | | | | | | | | | 3-40.0 | | | | 1-51 | .0 | | |
| Possession Time 06:32 06:32 06:33 Third-Down Conversions 0 of 0 1 of 4 0 of 3 Fourth-Down Conversions 0 of 0 0 of 0 1 of 1 Red-Zone Scores-Chances 0 1 1 1 0 0 1 50 Rushing No. Gain Loss Net TD Lg Avg No. Gain Loss Net TD Lg Avg Sean Tucker 1 15 0 15 15.0 15.0 14 60 0 60 1 50 Garrett Shrader 7 1 15 0 2 2 0 0 1 1 0 1 50 Passing C-A-I Yds Yd TD Long Cade Klubnik 1 0 1 0 1 1 0 0 0 1 1 0 0 0 1 1 0 0 | Fumbles-Lost | | | | | | | | | 0-0 | | | | 0-0 | 1 | | |
| Initial-boun ConversionsInitial-boun ConversionsReceivingNo.Garett ShraderInitial-boun ConversionsInitial-boun ConversionsInitial-boun ConversionsInitial-boun ConversionsInitial-boun ConversionsInitial-boun ConversionsInitial-boun ConversionsReceivingNo.Initial-boun ConversionsInitial-boun ConversionsInitial-boun ConversionsReceivingC-A-IYdsYdsYdsYdsInitial-boun ConversionsPassingC-A-IYdsYdsYds< | Penalties-Yards | | | | | | | | | 4-40 | | | | 1-5 | i | | |
| 0 of 0 1 of 1 Red-Zone Scores-Chances 0.0 </td <td>Possession Time</td> <td></td> <td></td> <td></td> <td></td> <td></td> <td></td> <td></td> <td></td> <td>08:32</td> <td></td> <td></td> <td></td> <td>06:2</td> <td>.8</td> <td></td> | Possession Time | | | | | | | | | 08:32 | | | | 06:2 | .8 | | |
| 0.0 0.0 0.0 Sear Tucker 1 15 0 0 | | | | | | | | | | | | | | | | | |

4th 01:33 CLE - #29 B.Potter 44 yd FG, 6-22, 02:23

