

SCORE BY QUARTERS

Team	1st	2nd	3rd	4th	Total
Furman	3	6	3	0	12
Clemson	14	14	7	0	35

SCORING SUMMARY

Qtr	Time	Scoring Play	V-H
1st	11:46	CLE - #1 W.Shipley 1 yd rush (#29 B.Potter kick), 7-75, 03:14	0-7
1st	07:58	FUR - #10 A.Lepvreau 30 yd FG, 8-62, 03:48	3-7
1st	02:35	CLE - #9 J.Briningstool 2 yd pass from #5 D.Uiagalelei (#29 B.Potter kick), 11-75, 05:23	3-14
2nd	09:10	CLE - #1 W.Shipley 17 yd rush (#29 B.Potter kick), 9-69, 04:25	3-21
2nd	01:53	FUR - #82 R.Miller 25 yd pass from #6 T.Huff (#10 A.Lepvreau kick missed), 5-54, 01:15	9-21
2nd	00:26	CLE - #7 K.Pace 1 yd rush (#29 B.Potter kick), 9-75, 01:27	9-28
3rd	10:08	CLE - #80 B.Collins 9 yd pass from #5 D.Uiagalelei (#29 B.Potter kick), 5-52, 02:21	9-35
3rd	00:48	FUR - #10 A.Lepvreau 30 yd FG, 10-33, 04:30	12-35

TIME DETAILS

Kickoff time: 03:34 PM End of Game: 06:34 PM Total elapsed: 02:59

OFFICIALS

Referee: Charles Lamertina Umpire: Sean Geraghty Linesman: Peter Beratta Line judge: Mike Snyder Back judge: Steve Wood Field judge: Kip Johnson Side judge: Bilal Abdullah Center judge: John Reen Replay Official: Bob Sokolowski

WEATHER

Weather: Cloudy 70 F Wind: North East 7 mph





FULL GAME

FURMAN

RUSHING		No.	Gain	Loss	Net	TD	Lg	Avg
Myion Hicks		5	34	1	33	0	15	6.6
Devin Abrams		7	33	4	29	0	14	4.1
Dominic Roberto		10	27	1	26	0	6	2.6
Tyler Huff		9	35	10	25	0	11	2.8
Kendall Thomas		2	7	0	7	0	6	3.5
Wayne Anderson, Jr.		1	5	0	5	0	5	5.0
	Totals:	34	141	16	125	0	15	3.7
PASSING		C	-A-I	Yds	TD	Lon	g	Sack
Tyler Huff		31	-40-1	259	1	28	;	2
	Totals:	31	-40-1	259	1	28	5	2

RECEIVING		TAR	No.	Yards	YAC	TD	Long
Ryan Miller		15	13	95	85	1	28
Wayne Anderson, Jr.		8	6	44	19	0	18
Joshua Harris		6	5	41	14	0	13
Devin Abrams		2	2	39	44	0	20
Kyndel Dean		6	2	10	4	0	6
Dominic Roberto		1	1	27	26	0	27
Luke Shiflett		1	1	2	3	0	2
Parks Gissinger		1	1	1	2	0	1
Te	otals:	40	31	259	197	1	28

PUNTING			No.	Yds	Avg	Lo	ng	In20	ТВ
Ryan Leavy			3	90	30.0	3	3	1	0
	Tot	als:	3	90	30.0	3	3	1	0
RETURNS		Pun	t	ł	f		Intercept		
	No	Yds	s Lg	No	Yds	Lg	No	y Yd	s Lg
Cally Chizik	1	8	8	0	0	0	0	0	0
Kam Brinson	0	0	0	0	0	0	1	0	0
Totals:	1	8	8	0	0	0	1	0	0
FIELD GOALS			Qtr	Т	ime	Di	st	Re	sult
Alex Lepvreau			1st	0	7:58	30	0	GC	DOD
Alex Lepvreau			3rd	0	0:48	30	C	GC	DOD
KICKOFFS			No.	Ya	rds	Avg	I	тв	OB
Ian Williams			4	20	60	65.0)	4	0
				•					
ALL-PURPOSE			Rush	Rc	v KF	P	R	IR	Total
Ryan Miller			0	95	5 0	C)	0	95
Devin Abrams			29	39	0	C)	0	68
Dominic Roberto			26	27	' 0	C)	0	53
Wayne Anderson, Jr.			5	44	0	C)	0	49

FUMBLES

Furman - Ryan Miller 1-1 Clemson - Will Taylor 1-1

CLEMSON

RUSHING	No.	Gain	Loss	Net	TD	Lg	Avg
Will Shipley	10	68	0	68	2	18	6.8
DJ Uiagalelei	5	36	0	36	0	15	7.2
Kobe Pace	6	26	1	25	1	11	4.2
Phil Mafah	5	20	0	20	0	6	4.0
Cade Klubnik	2	0	2	-2	0	0	-1.0
Totals:	28	150	3	147	3	18	5.2

PASSING			C-A	-1	Yds	TD	Lo	ong	Sack
DJ Uiagalelei			21-2	7-1	231	2	4	40	0
Cade Klubnik			1-4	0	-2	0		0	1
	Tot	als:	22-3	1-1	229	2	4	10	1
RECEIVING			TAR	No.	Yard	s Y	AC	TD	Long
Beaux Collins			5	4	57	1	1	1	40
Brannon Spector			5	4	17	2	20	0	8
Joseph Ngata			3	3	44	1	8	0	25
Antonio Williams			4	3	39		5	0	23
E.J. Williams			5	3	38	2	2	0	14
Davis Allen			1	1	23		4	0	23
Dacari Collins			1	1	8	:	3	0	8
Kobe Pace			2	1	3		5	0	3
Jake Briningstool			1	1	2		4	1	2
Will Taylor			2	1	-2		0	0	0
	Tot	als:	29	22	229	g	2	2	40
PUNTING			No.	Yds	Avg	Lo	ng	In20	ТВ
Aidan Swanson			4	142	35.5	4	1	1	0
	Tot	als:	4	142	35.5	4	1	1	0
RETURNS		Pun	t		Kickol	f		Inter	cept
	No	Yds	Lg	No	Yds	Lg	No) Yd	s Lg
Will Taylor	1	4	4	0	0	0	0	0	0
Barrett Carter	0	0	0	0	0	0	1	0	0
Totals:	1	4	4	0	0	0	1	0	0
FIELD GOALS			Qtr	T	ime	Di	st	Re	esult

KICKOFFS	No.	Yard	s	Avg	тв	OB
B.T. Potter	5	325		65.0	5	0
Robert Gunn III	1	65		65.0	1	0
ALL-PURPOSE	Rush	Rcv	KR	PR	IR	Total
Will Shipley	68	0	0	0	0	68
Beaux Collins	0	57	0	0	0	57
Joseph Ngata	0	44	0	0	0	44
Antonio Williams	0	39	0	0	0	39





FULL GAME	FUR	CLE
FIRST DOWNS	19	22
Rushing	6	9
Passing	12	10
Penalty	1	3
NET YARDS RUSHING	125	147
Rushing Attempts	34	28
Average Per Rush	3.7	5.2
Rushing Touchdowns	0	3
Yards Gained Rushing	141	150
Yards Lost Rushing	16	3
NET YARDS PASSING	259	229
Completions-Attempts-Int	31-40-1	22-31-1
Average Per Attempt	6.5	7.4
Average Per Completion	8.4	10.4
Passing Touchdowns	1	2
TOTAL OFFENSE YARDS	384	376
Total offense plays	74	59
Average Gain Per Play	5.2	6.4
Fumbles: Number-Lost	1-1	1-1
Penalties: Number-Yards	7-64	6-45
PUNTS-YARDS	3-90	4-142
Average Yards Per Punt	30.0	35.5
Net Yards Per Punt	28.7	33.5
Inside 20	1	1
50+ Yards	0	0
Touchbacks	0	0
Fair catch	0	1
KICKOFF-YARDS	4-260	6-390
Average Yards Per Kickoff	65.0	65.0
Net Yards Per Kickoff	40	40
Touchbacks	4	6
Fair Catch Yards	0	0
Punt returns: Number-Yards-TD	1-8-0	1-4-0
Average Per Return	8.0	4.0
Kickoff returns: Number-Yds-TD	0-0-0	0-0-0
Average Per Return	0.0	0.0
Interceptions: Number-Yds-TD	1-0-0	1-0-0
Fumble Returns: Number-Yds-TD	0-0-0	12-0
Miscellaneous Yards	0	0
Possession Time	34:45	25:15
1st Quarter	06:23	08:37
2nd Quarter	06:43	08:17
3rd Quarter	10:12	04:48
4th Quarter	11:27	
Third-Down Conversions	10-18	03:33 5-10
Fourth-Down Conversions	0-2	
Red-Zone Scores-Chances	2-3	1-1 5-5
Touchdowns Field goala	0-3	5-5
Field goals	2-3	0-5
Sacks By: Number-Yards	1-2	2-10
PAT Kicks	0-1	5-5
2Pts Conversions	0-0	0-0
Field Goals	2-2	0-0
Points off Turnover	0	7





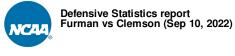
FULL GAME FURMAN

# Name	Solo	Ast	Total	Sacks-Yds	TFL-Yds	FF	FR-Yds	Int-Yds	BrUp	Blks	QBH
6 Hugh Ryan	2	6	8	0.0-0	0.5-1	0	0-0	0-0	0	0	0
31 Bryce McCormick	3	4	7	0.0-0	0.0-0	0	0-0	0-0	0	0	0
1 Travis Blackshear	5	1	6	0.0-0	1.0-2	0	0-0	0-0	0	0	0
43 Braden Gilby	0	4	4	0.0-0	0.0-0	0	0-0	0-0	0	0	0
36 Jalen Miller	3	0	3	0.0-0	0.0-0	0	0-0	0-0	0	0	1
3 Kam Brinson	3	0	3	0.0-0	0.0-0	0	0-0	1-0	1	0	0
46 Alex Maier	0	3	3	0.5-1	0.5-1	0	0-0	0-0	0	0	0
93 Jack Barton	0	3	3	0.0-0	0.0-0	0	0-0	0-0	0	0	0
15 Jack Rhodes	2	0	2	0.0-0	0.0-0	0	0-0	0-0	0	0	0
29 Emannual Adebayo	2	0	2	0.0-0	0.0-0	0	0-0	0-0	0	0	0
14 Micah Robinson	2	0	2	0.0-0	0.0-0	0	0-0	0-0	0	0	0
58 Dan Scianna	2	0	2	0.0-0	0.0-0	0	0-0	0-0	0	0	0
97 Bryce Stanfield	1	1	2	0.0-0	0.0-0	0	0-0	0-0	0	0	0
39 Evan DiMaggio	1	1	2	0.0-0	0.0-0	0	0-0	0-0	0	0	1
0 Cameron Coleman	0	2	2	0.0-0	0.0-0	0	0-0	0-0	0	0	0
4 Dominic Morris	1	0	1	0.0-0	0.0-0	0	0-0	0-0	1	0	0
12 Luke Shiflett	1	0	1	0.0-0	0.0-0	0	0-0	0-0	0	0	0
20 Amaah Achina	1	0	1	0.0-0	0.0-0	0	0-0	0-0	0	0	0
38 Justin Hartwell	1	0	1	0.0-0	1.0-3	0	1-0	0-0	0	0	0
42 Jeremiah Jackson	0	1	1	0.0-0	0.0-0	0	0-0	0-0	0	0	0
40 Xavier Stephens	0	1	1	0.5-1	0.5-1	0	0-0	0-0	0	0	0
22 Ivan Yates	0	1	1	0.0-0	0.0-0	0	0-0	0-0	0	0	0
94 Seth Johnson	0	1	1	0.0-0	0.5-0	0	0-0	0-0	0	0	1
44 Luke Clark	0	1	1	0.0-0	0.0-0	0	0-0	0-0	0	0	0
24 Cally Chizik	0	0	0	0.0-0	0.0-0	0	0-0	0-0	0	0	1
Т	otals 30	30	60	1.0-2	4.0-8	0	1-0	1-0	2	0	4

CLEMSON

# Name	S	olo	Ast	Total	Sacks-Yds	TFL-Yds	FF	FR-Yds	Int-Yds	BrUp	Blks	QBH
30 Keith Ma	aguire	2	6	8	0.0-0	0.5-0	0	0-0	0-0	0	0	1
42 LaVonta	Bentley	5	2	7	1.0-5	3.0-8	0	0-0	0-0	0	0	0
22 Trenton	Simpson	4	3	7	0.0-0	0.0-0	0	0-0	0-0	0	0	0
25 Jalyn Ph	illips	3	4	7	0.0-0	1.0-4	0	0-0	0-0	0	0	0
24 Tyler Ve	nables	2	5	7	0.0-0	0.0-0	0	0-0	0-0	0	0	0
2 Fred Day	vis II	3	3	6	0.0-0	1.0-2	0	12	0-0	1	0	0
1 Andrew	Mukuba	2	3	5	0.0-0	0.0-0	0	0-0	0-0	0	0	0
9 R.J. Mic	kens	1	4	5	0.0-0	0.0-0	0	0-0	0-0	0	0	0
0 Barrett 0	Carter	2	1	3	0.0-0	0.0-0	0	0-0	1-0	0	0	1
7 Justin N	ascoll	2	1	3	0.0-0	1.0-1	0	0-0	0-0	0	0	0
23 Toriano	Pride Jr.	2	1	3	0.0-0	0.0-0	0	0-0	0-0	0	0	0
98 Myles M	urphy	1	2	3	0.0-0	0.0-0	0	0-0	0-0	0	0	0
19 DeMonte	e Capehart	1	2	3	0.0-0	0.5-1	0	0-0	0-0	0	0	0
55 Payton I	Page	1	2	3	0.0-0	0.0-0	0	0-0	0-0	0	0	0
99 Greg Wi	liams	0	3	3	0.0-0	0.0-0	0	0-0	0-0	0	0	0
33 Ruke Or	horhoro	1	1	2	1.0-5	1.0-5	0	0-0	0-0	0	0	0
21 Malcolm	Greene	1	1	2	0.0-0	0.0-0	1	0-0	0-0	0	0	0
14 Kevin S	vint	1	1	2	0.0-0	0.0-0	0	0-0	0-0	0	0	0
11 Bryan B	resee	1	1	2	0.0-0	0.0-0	0	0-0	0-0	0	0	1
6 Sheridar	Jones	0	2	2	0.0-0	0.0-0	0	0-0	0-0	0	0	0
5 K.J. Her	iry	0	2	2	0.0-0	0.0-0	0	0-0	0-0	0	0	1
54 Jeremia	n Trotter Jr.	1	0	1	0.0-0	1.0-1	0	0-0	0-0	0	0	0
45 Sergio A	llen	1	0	1	0.0-0	0.0-0	0	0-0	0-0	0	0	0
10 Jeadyn	_ukus	1	0	1	0.0-0	0.0-0	0	0-0	0-0	0	0	0





17 Wade Woodaz		0	1	1	0.0-0	0.0-0	0	0-0	0-0	0	0	0
32 Etinosa Reuben		0	1	1	0.0-0	0.0-0	0	0-0	0-0	0	0	0
	Totals	38	52	90	2.0-10	9.0-22	1	12	1-0	1	0	4





FURMAN

Pos	##	OFFENSE	Pos	##	OFFENSE
WR	12	Shiflett, Luke	RB	1	Shipley, Will
WR	2	Harris, Joshua	WR	10	Ngata, Joseph
OL	55	Johanning, Jacob	WR	13	Spector, Brannon
QB	6	Huff, Tyler	QB	5	Uiagalelei, DJ
OL	62	Jumper, Evan	OL	56	Putnam, Will
OL	63	Hughes, Wyatt	OL	64	Parks, Walker
OL	67	Tomlin, Anderson	OL	71	McFadden, Jordan
OL	75	Toomey, Pearson	OL	74	Tate, Marcus
RB	8	Roberto, Dominic	OL	78	Miller, Blake
TE	82	Miller, Ryan	WR	80	Collins, Beaux
WR	9	Anderson, Jr., Wayne	TE	84	Allen, Davis
Pos	##	DEFENSE	Pos	##	DEFENSE
Pos DL	## 0	DEFENSE Coleman, Cameron	Pos LB	## 0	DEFENSE Carter, Barrett
		-			
DL	0	Coleman, Cameron	LB	0	Carter, Barrett
DL CB	0 1	Coleman, Cameron Blackshear, Travis	LB S	0 1	Carter, Barrett Mukuba, Andrew
DL CB CB	0 1 14	Coleman, Cameron Blackshear, Travis Robinson, Micah	LB S TK	0 1 11	Carter, Barrett Mukuba, Andrew Bresee, Bryan
DL CB CB LB	0 1 14 20	Coleman, Cameron Blackshear, Travis Robinson, Micah Achina, Amaah	LB S TK CB	0 1 11 2	Carter, Barrett Mukuba, Andrew Bresee, Bryan Davis II, Fred
DL CB CB LB DB	0 1 14 20 3	Coleman, Cameron Blackshear, Travis Robinson, Micah Achina, Amaah Brinson, Kam	LB S TK CB LB	0 1 11 2 22	Carter, Barrett Mukuba, Andrew Bresee, Bryan Davis II, Fred Simpson, Trenton
DL CB CB LB DB LB	0 1 14 20 3 31	Coleman, Cameron Blackshear, Travis Robinson, Micah Achina, Amaah Brinson, Kam McCormick, Bryce	LB S TK CB LB S	0 1 11 2 22 25	Carter, Barrett Mukuba, Andrew Bresee, Bryan Davis II, Fred Simpson, Trenton Phillips, Jalyn
DL CB CB LB DB LB DB	0 1 14 20 3 31 42	Coleman, Cameron Blackshear, Travis Robinson, Micah Achina, Amaah Brinson, Kam McCormick, Bryce Pendleton, Jakeman	LB S TK CB LB S TK	0 1 11 2 22 25 33	Carter, Barrett Mukuba, Andrew Bresee, Bryan Davis II, Fred Simpson, Trenton Phillips, Jalyn Orhorhoro, Ruke
DL CB CB LB DB LB DB LB	0 1 14 20 3 31 42 43	Coleman, Cameron Blackshear, Travis Robinson, Micah Achina, Amaah Brinson, Kam McCormick, Bryce Pendleton, Jakeman Gilby, Braden	LB S TK CB LB S TK DE	0 1 11 2 22 25 33 5	Carter, Barrett Mukuba, Andrew Bresee, Bryan Davis II, Fred Simpson, Trenton Phillips, Jalyn Orhorhoro, Ruke Henry, K.J.

CLEMSON

Furman

10-Lepvreau, Alex, 11-Dean, Kyndel, 13-Hughes, Bailor, 15-Rhodes, Jack, 16-Wilson, Jace, 17-Thomas, Kendall, 19-Kuzemka, Nicky, 19-Cannon, Nick, 22-Yates, Ivan, 24-Chizik, Cally, 25-Williams, Caleb, 29-Adebayo, Emannual, 32-Abrams, Devin, 36-Miller, Jalen, 37-Leavy, Ryan, 38-Hartwell, Justin, 39-DiMaggio, Evan, 4-Morris, Dominic, 40-Stephens, Xavier, 42-Jackson, Jeremiah, 46-Maier, Alex, 47-Youngblood, Ty, 48-Ashby, Julian, 5-Wilkins, Dae'one, 58-Scianna, Dan, 65-Hundley, Blake, 69-Wilson, E.J., 7-Hicks, Myion, 81-Gissinger, Parks, 83-Williams, Ian, 84-Capitano, Lex, 86-Whitney, Sam, 87-Bynum, Luke, 93-Barton, Jack, 94-Johnson, Seth, 97-Stanfield, Bryce

Clemson

0-Williams, Antonio, 10-Lukus, Jeadyn, 11-Ennis, Sage, 12-Covil Jr., Sherrod, 14-Swint, Kevin, 16-Taylor, Will, 17-Woodaz, Wade, 19-Capehart, DeMonte, 2-Klubnik, Cade, 20-Wiggins, Nate, 20-Thomas, Domonique, 21-Greene, Malcolm, 23-Pride Jr., Toriano, 24-Venables, Tyler, 26-Mafah, Phil, 26-Dudley, T.J., 27-Donnelly, Carson, 29-Potter, B.T., 3-Collins, Dacari, 30-Maguire, Keith, 32-Reuben, Etinosa, 35-Rodgers, Elijah, 38-Gunn III, Robert, 39-Swanson, Aidan, 39-McAtee, Bubba, 40-Price, Luke, 42-Bentley, LaVonta, 44-Denhoff, Cade, 45-Florenzo, Philip, 45-Allen, Sergio, 50-Sadler, Collin, 55-Page, Payton, 58-Caspersen, Holden, 6-Williams, E.J., 7-Pace, Kobe, 7-Mascoll, Justin, 70-Leigh, Tristan, 73-Tucker, Bryn, 75-Howard, Trent, 77-Mayes, Mitchell, 8-Williams, Tré, 81-Swinney, Drew, 9-Mickens, R.J., 9-Briningstool, Jake, 90-Robinson, Jabriel, 93-Story, Caden, 99-Williams, Greg





FURMAN

			Drive Sta	rted		Drive I	Ended	Consumed			
Team	Qtr	Spot	Time	Obtained	Spot	Time	How lost	PI - Yds	TOP		
FUR	1st	FUR25	11:46	Kickoff	CLE13	07:58	*FIELD GOAL	8 - 62	03:48		
FUR		FUR25	02:35	Kickoff	FUR43	13:35	Punt	6 - 18	04:00		
FUR	2nd	FUR25	09:10	Kickoff	CLE12	05:33	Fumble	8 - 63	03:37		
FUR		FUR46	03:08	Punt	CLE00	01:53	*TOUCHDOWN	5 - 54	01:15		
FUR		FUR25	00:26	Kickoff	FUR32	00:00	End of half	2 - 7	00:26		
FUR	3rd	FUR25	15:00	Kickoff	FUR46	12:29	Interception	6 - 21	02:31		
FUR		FUR25	10:08	Kickoff	CLE48	07:10	Punt	5 - 27	02:58		
FUR		CLE46	05:18	Punt	CLE13	00:48	*FIELD GOAL	10 - 33	04:30		
FUR		CLE34	00:13	Interception	CLE30	14:16	Downs	4 - 4	00:57		
FUR	4th	FUR09	11:18	Punt	FUR28	07:34	Punt	6 - 19	03:44		
FUR		CLE45	07:34	Punt	CLE02	02:56	Downs	11 - 43	04:38		
FUR		FUR50	02:21	Punt	CLE17	00:00	End of half	5 - 33	02:21		

Furman	Q1	Q2	Q3	Q4	H1	H2	Total
Time of possession	06:23	06:43	10:12	11:27	13:06	21:39	34:45
3rd down conversions	2-4	1-1	3-7	4-6	3-5	7-13	10-18
Average field position	FUR25	FUR32	FUR43	FUR38	FUR29	FUR41	FUR36
4th down conversions	0-0	0-0	0-1	0-1	0-0	0-2	0-2

CLEMSON

		Drive Started				Drive I	Ended	Consumed		
Team	Qtr	Spot	Time	Obtained	Spot	Time	How lost	PI - Yds	TOP	
CLE	1st	CLE25	15:00	Kickoff	FUR00	11:46	*TOUCHDOWN	7 - 75	03:14	
CLE		CLE25	07:58	Kickoff	FUR00	02:35	*TOUCHDOWN	11 - 75	05:23	
CLE	2nd	CLE31	13:35	Punt	FUR00	09:10	*TOUCHDOWN	9 - 69	04:25	
CLE		CLE10	05:33	Fumble	CLE21	03:08	Punt	5 - 11	02:25	
CLE		CLE25	01:53	Kickoff	FUR00	00:26	*TOUCHDOWN	9 - 75	01:27	
CLE	3rd	CLE48	12:29	Interception	FUR00	10:08	*TOUCHDOWN	5 - 52	02:21	
CLE		CLE15	07:10	Punt	CLE15	05:18	Punt	3 - 0	01:52	
CLE		CLE25	00:48	Kickoff	CLE24	00:13	Interception	21	00:35	
CLE	4th	CLE30	14:16	Downs	FUR44	11:18	Punt	5 - 26	02:58	
CLE		CLE02	02:56	02:56 Downs		02:21	Punt	3 - 13	00:35	

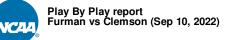
Clemson	Q1	Q2	Q3	Q4	H1	H2	Total
Time of possession	08:37	08:17	04:48	03:33	16:54	08:21	25:15
3rd down conversions	3-3	2-4	0-1	0-2	5-7	0-3	5-10
Average field position	CLE25	CLE22	CLE29	CLE16	CLE23	CLE24	CLE24
4th down conversions	0-0	1-1	0-0	0-0	1-1	0-0	1-1





			Drive Sta	rted	1	Drive E	Ended	Consu	ned
Team	Qtr	Spot	Time	Obtained	Spot	Time	How lost	PI - Yds	TOP
CLE	1st	CLE25	15:00	Kickoff	FUR00	11:46	*TOUCHDOWN	7 - 75	03:14
FUR		FUR25	11:46	Kickoff	CLE13	07:58	*FIELD GOAL	8 - 62	03:48
CLE		CLE25	07:58	Kickoff	FUR00	02:35	*TOUCHDOWN	11 - 75	05:23
FUR		FUR25	02:35	Kickoff	FUR43	13:35	Punt	6 - 18	04:00
CLE	2nd	CLE31	13:35	Punt	FUR00	09:10	*TOUCHDOWN	9 - 69	04:25
FUR		FUR25	09:10	Kickoff	CLE12	05:33	Fumble	8 - 63	03:37
CLE		CLE10	05:33	Fumble	CLE21	03:08	Punt	5 - 11	02:25
FUR		FUR46	03:08	Punt	CLE00	01:53	*TOUCHDOWN	5 - 54	01:15
CLE		CLE25	01:53	Kickoff	FUR00	00:26	*TOUCHDOWN	9 - 75	01:27
FUR		FUR25	00:26	Kickoff	FUR32	00:00	End of half	2 - 7	00:26
FUR	3rd	FUR25	15:00	Kickoff	FUR46	12:29	Interception	6 - 21	02:31
CLE		CLE48	12:29	Interception	FUR00	10:08	*TOUCHDOWN	5 - 52	02:21
FUR		FUR25	10:08	Kickoff	CLE48	07:10	Punt	5 - 27	02:58
CLE		CLE15	07:10	Punt	CLE15	05:18	Punt	3 - 0	01:52
FUR		CLE46	05:18	Punt	CLE13	00:48	*FIELD GOAL	10 - 33	04:30
CLE		CLE25	00:48	Kickoff	CLE24	00:13	Interception	21	00:35
FUR		CLE34	00:13	Interception	CLE30	14:16	Downs	4 - 4	00:57
CLE	4th	CLE30	14:16	Downs	FUR44	11:18	Punt	5 - 26	02:58
FUR		FUR09	11:18	Punt	FUR28	07:34	Punt	6 - 19	03:44
FUR		CLE45	07:34	Punt	CLE02	02:56	Downs	11 - 43	04:38
CLE		CLE02	02:56	Downs	CLE15	02:21	Punt	3 - 13	00:35
FUR		FUR50	02:21	Punt	CLE17	00:00	End of half	5 - 33	02:21





1st Quarter

Furman wins toss and defers; CLE will receive; FUR will defend East end-zone. #83 L.Williams kickoff 65 yards to the CLE00. Touchback.

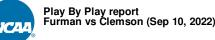
Clem	son driv	e starts at 15:		yards to	o the CLE	<u>-00, 10u</u>	спраск	•					
				D.Uiagale	elei pass	complet	te short	middle to #	13 B.Specto	or for 2 yards to	the CLE27 (#6 H.I	Ryan; #31	
2-8	CLE27		otgun #5 E).Uiagale	elei pass	complet	te short	left to #13 I	B.Spector fo	r 2 yards to the	CLE29 (#1 T.Blac	kshear),	
3-6		out of bounds.			alai nass	complet	to doon	middlo to #	80 B Colline	for 40 vards to	the EUR21 (#1		P1
3-0	ULL29	T.Blackshear)			elei pass	complet	le ueep		OU D.COIIIIIS	101 40 yarus to			ГТ
										H.Ryan; #43 B.			
2-7 3-5										C.Coleman; #1	I.Blackshear). he FUR01 (#6 H.F	Rvan) 1ST	P2
00	101120	DOWN.		2.0lagan	cici pass	compict			10 0.Ngala			iyan), ioi	12
1-G		No Huddle-Sh #29 B.Potter k								DOWN, clock 11	:46.		
								Clemson 7					
		#29 B.Potter k	ickoff CE v	arda ta t				yards, 03:1	4				
Furm	nan drive	starts at 11:4		ards to t	ne FUR		праск.						
		PENALTY CLE								Y.			
1-5		Shotgun #6 T.								Murahu #05	Dhilling)		
2-10 3-8										1.Murphy; #25 J 7 vards to the C	LE46 (#1 A.Mukul	oa), 1ST	P1
		DOWN.	•	•			•			•	,		_
1-10	CLE46	No Huddle-Sh A.Mukuba), ot				lete dee	p right	to #82 R.Mil	ler for 28 ya	irds to the CLE1	8 (#25 J.Phillips; a	#1	P2
1-10		No Huddle-Sh	otgun #8 E	D.Robert	o rush ri								
2-5											_E15 (#2 F.Davis		
3-7	GLEIS	J.Phillips).	loigun #6 T	.⊓un pa	ass comp	nete sho	n ngni	10 #12 L.SIII	nett for z ya		3 (#22 T.Simpson	,#25	
4-5	CLE13		au field goa	al attemp	ot from 3					48 J.Ashby), clo	ck 07:58.		
								Clemson 7					
		#83 I.Williams	kickoff 65	vards to	the CLF	<i>врі</i> 100 Тоці	<i>ays, 62</i> chback	9 yards, 03:4	8				
Clem	ison driv	e starts at 07:		jaido to			onbaon	•					
		No Huddle #2											Do
2-8	GLE27	DOWN.	iotgun #5 L	J.Ulagale	elel pass	complet	te deep	right to #6 I	E. Williams to	or 13 yards to th	e CLE40 (#36 J.N	iller), 151	P3
1-10		PENALTY CLE											
1-15	CLE35		otgun #5 E	D.Uiagale	elei pass	complet	te deep	left to #6 E.	Williams for	11 yards to the	CLE46 (#4 D.Moi	rris), out of	
2-4	CI F46	bounds. No Huddle-Sh	otaun #26	P.Mafał	n rush mi	iddle for	5 vards	s gain to the	FUR49 (#4	3 B.Gilby: #42 J	.Jackson), 1ST D0	OWN.	R4
1-10	FUR49	No Huddle-Sh	otgun #26	P.Mafał	n rush mi	iddle for	3 yards	s gain to the	FUR46 (#4	6 A.Maier; #31 E	B.McCormick).		
									e FUR31 (#	15 J.Rhodes), 1	ST DOWN.		R5
		No Huddle-Sh							UR27 (#31 I	B.McCormick; #	97 B.Stanfield).		
3-6		No Huddle-Sh	otgun #5 E	D.Uiagale	elei pass	complet	te deep	middle to #	0 A.Williams	for 19 yards to	the FUR08 (#15	J.Rhodes),	P6
10		1ST DOWN. T								ed. 3 B.Gilby; #6 H.I	Duan)		
2-G	FUR02	No Huddle-Sh	otaun #5 E	D.Uiagale	elei pass	complet	te short	right to #9	J.Brininasto	ol for 2 vards to	the FUR00 TOUC	HDOWN.	
		clock 02:35.	0	0		•		0	Ũ	,		,	
	FUR03	#29 B.Potter k	kick attemp	t good (H: #81 D			45 P.Floren Clemson 1					
								5 yards, 05:2					
_		#29 B.Potter k		ards to t	he FUR			, ya. ao, oo .					
-		starts at 02:3 Shotgun #9 W	-	Ir ma	h loft for	5 vorde	anin to	the ELIDOO	(#00 T Cime	veen)			
2-5										s to the FUR32	(#25 J.Phillips).		
3-3	FUR32	PENALTY FU	R False Sta	art (#67	A.Tomlir	n) 5 yard	s from	FUR32 to F	UR27. ŃO P	LAY.			_
3-8	FUR27	No Huddle-Sh DOWN.	otgun #6 T	.Huff pa	ass comp	lete sho	rt right	to #9 W.And	lerson, Jr. fo	or 8 yards to the	FUR35 (#0 B.Ca	rter), 1ST	P3
1-10	FUR35		otgun #32	D.Abrar	ns rush r	right for s	9 yards	gain to the	FUR44 (#6	S.Jones; #5 K.H	enry).		
			Times					0	valan -				
Sum	marv	Score	Time Poss	R	1st Do P	owns X	т	Conve 3rd	rsions 4td	Rushing	Passing	Penaltie	es
Furm	ian	3	06:23	0	3	0	3	2-3	0-0	5-16	6-6-0-65	1-5	-
Clem	son	14	08:37	2	4	0	6	3-3	0-0	9-41	8-9-0-114	2-10	





FIRST QUARTER									FUR				CLE		
Score									3				14		
FIRST DOWNS									3				6		
RUSHES-YARDS (NET)								5-16				9-41		
PASSING YDS (NET)									65				114		
Passes Cmp-Att-Int									6-6-0				8-9-0)	
TOTAL OFFENSE PLA	AYS-YAF	RDS							11-81				18-15	5	
Fumble Returns-Yards									0-0				0-0		
Punt Returns-Yards									0-0				0-0		
Kickoff Returns-Yards									0-0				0-0		
Interception Returns-Ya	ards								0-0				0-0		
Punts (Number-Avg)									0-0.0				0-0.0)	
Fumbles-Lost									0-0				0-0		
Penalties-Yards									1-5				2-10)	
Possession Time									06:23				08:3	7	
Third-Down Conversion	S								2 of 3				3 of 3	3	
Fourth-Down Conversio	ns								0 of 0				0 of (0	
Red-Zone Scores-Chan									1-1				2-2		
		FURM	AN						(CLEM	SON				
Rushing	No.	Gain	Loss	Net	TD	Lg	Avg	Rushing	No.	Gain	Loss	Net	TD	Lg	Avg
Devin Abrams	1	9	0	9	0	9	9.0	Phil Mafah	5	20	0	20	0	6	4.0
Dominic Roberto	2	7	0	7	0	5	3.5	DJ Uiagalelei	1	15	0	15	0	15	15.0
Wayne Anderson, Jr.	1	5	0	5	0	5	5.0	Will Shipley	3	6	0	6	1	3	2.0
Tyler Huff	1	0	5	-5	0	0	-5.0								
Passing	C-A-I	Ye	ds 1	ГD	Long		Sack	Passing	C-A-I	Y	′ds T	D	Long	3	Sack
Tyler Huff	6-6-0	6	65	0	28		1	DJ Uiagalelei	8-9-0	1	14	1	40		0
Receiving	TAR	No.	Yards	YA	с т	D	Long	Receiving	TAR	No.	Yards	YA	C	TD	Long
Ryan Miller	-									-					
	3	3	28	32	2 (0	28	E.J. Williams	2	2	24	1	6	0	13
Dominic Roberto	3 1	3 1	28 27	32 26		0 0	28 27	E.J. Williams Brannon Spector	2 2		24 4	1 9		0	13 2
Dominic Roberto Wayne Anderson, Jr.	-				6 (-				2)		
	1	1	27	26	6 () (0	27	Brannon Spector	2	2 2	4	ę) }	0	2
Wayne Anderson, Jr.	1	1 1	27 8	26 0	6 () (; (0	27 8	Brannon Spector Beaux Collins	2 1	2 2 1	4 40	9) 3 2	0 0	2 40
Wayne Anderson, Jr. Luke Shiflett	1 1 1	1 1 1 Yds	27 8 2	26 0 3 Lon	6 () (; (0 0 0 In20	27 8 2	Brannon Spector Beaux Collins Joseph Ngata	2 1 1	2 2 1 1	4 40 25	9 8 12 Lor) 3 2	0 0 0 In20	2 40 25
Wayne Anderson, Jr. Luke Shiflett Punting	1 1 1 No.	1 1 1 Yds	27 8 2 Avg	26 0 3 Lon 1	6 () (} (1g 	0 0 0 In20 L	27 8 2 TB	Brannon Spector Beaux Collins Joseph Ngata Punting	2 1 1 No.	2 2 1 1	4 40 25 Avg	9 8 11 Lor) 3 2 1 g	0 0 In20	2 40 25 TB
Wayne Anderson, Jr. Luke Shiflett Punting Punt Returns	1 1 1 No. No.	1 1 Yds	27 8 2 Avg Yards	26 0 3 Lon 1 1	6 ()	0 0 0 In20 L	27 8 2 TB	Brannon Spector Beaux Collins Joseph Ngata Punting Punt Returns	2 1 1 No. No.	2 2 1 1 Yds	4 40 25 Avg Yards	9 8 12 Lor -	9 2 1g TD	0 0 In20 L	2 40 25 TB
Wayne Anderson, Jr. Luke Shiflett Punting Punt Returns Kick Returns	1 1 1 No. No.	1 1 Yds	27 8 2 Avg Yards Yards	26 0 3 Lon 1 1	6 ()	0 0 0 In20 L	27 8 2 TB .ong	Brannon Spector Beaux Collins Joseph Ngata Punting Punt Returns Kick Returns	2 1 No. No. No.	2 2 1 Yds	4 40 25 Avg Yards Yards	9 8 12 Lor -	9 2 19 TD TD	0 0 In20 L	2 40 25 TB .ong
Wayne Anderson, Jr. Luke Shiflett Punting Punt Returns Kick Returns Tackles	1 1 No. No. UA-A	1 1 Yds	27 8 2 Avg Yards Yards Total	26 0 3 Lon 1 1	6 () () ()) () () () () () () (0 0 0 In20 L	27 8 2 TB ong TFL	Brannon Spector Beaux Collins Joseph Ngata Punting Punt Returns Kick Returns Tackles	2 1 No. No. No. UA-	2 2 1 Yds	4 40 25 Avg Yards Yards Total	9 8 12 Lor -) 2 Ng TD TD Sacks	0 0 In20 L	2 40 25 TB .ong .ong TFL
Wayne Anderson, Jr. Luke Shiflett Punting Punt Returns Kick Returns Tackles Hugh Ryan	1 1 No. No. UA-A 1-3	1 1 Yds	27 8 2 Avg Yards Yards Total 4	26 0 3 Lon 1 1	6 () 9 ()	0 0 0 In20 L	27 8 2 TB ong TFL 0.0	Brannon Spector Beaux Collins Joseph Ngata Punting Punt Returns Kick Returns Tackles Jalyn Phillips	2 1 No. No. UA- 1-3	2 2 1 Yds	4 40 25 Avg Yards Yards Total 4	9 8 12 Lor -	2 2 TD TD Sacks 0.0	0 0 In20 L	2 40 25 TB .ong .ong TFL 0.0
Wayne Anderson, Jr. Luke Shiflett Punting Punt Returns Kick Returns Tackles Hugh Ryan Braden Gilby	1 1 No. No. UA-A 1-3 0-3	1 1 Yds	27 8 2 Avg Yards Yards Total 4 3	26 0 3 Lon 1 1	6 ()	0 0 0 In20 L	27 8 2 TB ong ong TFL 0.0 0.0	Brannon Spector Beaux Collins Joseph Ngata Punting Punt Returns Kick Returns Tackles Jalyn Phillips Trenton Simpson	2 1 No. No. UA- 1-3 2-1	2 2 1 Yds	4 40 25 Avg Yards Yards Total 4 3	9 8 12 Lor -	9 2 79 70 70 70 5acks 0.0 0.0	0 0 In20 L	2 40 25 TB .ong .ong TFL 0.0 0.0
Wayne Anderson, Jr. Luke Shiflett Punting Punt Returns Kick Returns Tackles Hugh Ryan Braden Gilby Bryce McCormick	1 1 No. No. UA-A 1-3 0-3 0-3 2-1	1 1 Yds	27 8 2 Avg Yards Yards Total 4 3 3	26 0 3 Lon 1 1	6 ()	0 0 0 In20 L	27 8 2 TB ong 0.0 0.0 0.0 0.0	Brannon Spector Beaux Collins Joseph Ngata Punting Punt Returns Kick Returns Tackles Jalyn Phillips Trenton Simpson Andrew Mukuba	2 1 No. No. UA- 1-3 2-1 1-1	2 2 1 Yds	4 40 25 Avg Yards Yards 4 4 3 2	9 8 12 Lor -	9 2 9 7 7 7 7 7 7 7 7 7 7 7 7 7 7 7 7 7	0 0 In20 L	2 40 25 TB .ong .ong TFL 0.0 0.0 0.0
Wayne Anderson, Jr. Luke Shiflett Punting Punt Returns Kick Returns Tackles Hugh Ryan Braden Gilby Bryce McCormick Travis Blackshear	1 1 No. No. UA-A 1-3 0-3 0-3 2-1 lay	1 1 Yds	27 8 2 Avg Yards Total 4 3 3 3	20 0 3 Lon 1 5	6 (0 9 (0 9 (1 9 (1) 9 (1)	0 0 0 In20 L	27 8 2 TB ong TFL 0.0 0.0 0.0 0.0	Brannon Spector Beaux Collins Joseph Ngata Punting Punt Returns Kick Returns Tackles Jalyn Phillips Trenton Simpson Andrew Mukuba	2 1 No. No. UA- 1-3 2-1 1-1	2 2 1 Yds	4 40 25 Avg Yards Yards 4 4 3 2	9 8 12 Lor -	9 2 9 7 7 7 7 7 7 7 7 7 7 7 7 7 7 7 7 7	0 0 In20 L	2 40 25 TB .ong 0.0 TFL 0.0 0.0 0.0
Wayne Anderson, Jr. Luke Shiflett Punting Punt Returns Kick Returns Tackles Hugh Ryan Braden Gilby Bryce McCormick Travis Blackshear Qtr Time Scoring P	1 1 No. No. UA-A 1-3 0-3 0-3 0-3 2-1 lay V.Shipley	1 1 Yds	27 8 2 Avg Yards Total 4 3 3 3 ush (#29	20 0 3 Lon 1 5 8 .Potte	6 (0 9 (0 9 (1 10 10 10 10 10 10 10 10 10 1	0 0 0 In20 L	27 8 2 TB ong TFL 0.0 0.0 0.0 0.0	Brannon Spector Beaux Collins Joseph Ngata Punting Punt Returns Kick Returns Tackles Jalyn Phillips Trenton Simpson Andrew Mukuba	2 1 No. No. UA- 1-3 2-1 1-1	2 2 1 Yds	4 40 25 Avg Yards Yards 4 4 3 2	9 8 12 Lor -	9 2 9 7 7 7 7 7 7 7 7 7 7 7 7 7 7 7 7 7	0 0 In20 L	2 40 25 TB ong TFL 0.0 0.0 0.0 0.0 0.0





R5

R11

2nd Quarter

- FUR44 No Huddle-Shotgun #6 T.Huff pass complete short right to #82 R.Miller for 0 yards to the FUR44 (#22 T.Simpson; #25 2-1 J.Phillips). 3-1 FUR44 No Huddle-Shotgun #6 T.Huff pass complete short right to #9 W.Anderson, Jr. for 1 yard loss to the FUR43 (#54 J.Trotter Jr.). 4-2 FUR43 #37 R.Leavy punt 26 yards to the CLE31. 6 plays, 18 yards, 04:00 Clemson drive starts at 13:35 1-10 CLE31 No Huddle-Shotgun #1 W.Shipley rush middle for 0 yards to the CLE31 (#39 E.DiMaggio). No Huddle-Shotgun #5 D.Uiagalelei pass complete short right to #80 B.Collins for 6 yards to the CLE37 (#3 K.Brinson). 2-10 CLE31 No Huddle-Shotgun #5 D.Uiagalelei pass complete deep middle to #84 D.Allen for 23 yards to the FUR40 (#6 H.Ryan), 1ST P7 3-4 CLE37 DOWN. 1-10 FUR40 No Huddle-Shotgun #5 D.Uiagalelei pass complete short middle to #13 B.Spector for 5 yards to the FUR35 (#31 B.McCormick). FUR35 No Huddle-Shotgun #1 W.Shipley rush middle for 4 yards gain to the FUR31 (#93 J.Barton; #6 H.Ryan). 2-5No Huddle-Shotgun #1 W.Shipley rush middle for 0 yards to the FUR31 (#93 J.Barton; #39 E.DiMaggio) 3-1 FUR31 FUR31 No Huddle-Shotgun #5 D.Uiagalelei rush right for 3 yards gain to the FUR28 (#31 B.McCormick), 1ST DOWN. **R**8 4-1 1-10 FUR28 No Huddle-Shotgun #5 D.Uiagalelei pass incomplete short right to #10 J.Ngata PENALTY FUR Pass Interference (#14 X9 M.Robinson) 14 yards from FUR28 to FUR14, 1ST DOWN. NO PLAY. 1-10 FUR14 No Huddle-Shotgun #5 D.Uiagalelei rush right for 7 yards gain (7) to the FUR07 (#31 B.McCormick), out of bounds PENALTY CLE Holding (#10 J.Ngata) 10 yards from FUR07 to FUR17. 1-13 FUR17 No Huddle-Shotgun #1 W.Shipley rush right for 17 yards gain to the FUR00 TOUCHDOWN, clock 09:10, 1ST DOWN. R10 FUR03 #29 B.Potter kick attempt good (H: #81 D.Swinney, LS: #45 P.Florenzo). Furman 3, Clemson 21. 9 plays, 69 yards, 04:25 #29 B.Potter kickoff 65 yards to the FUR00, Touchback. Furman drive starts at 09:10 1-10 FUR25 No Huddle-Shotgun #6 T.Huff pass complete short middle to #82 R.Miller for 0 yards to the FUR25 (#30 K.Maguire). 2-10 FUR25 No Huddle-Shotgun #8 D.Roberto rush left for 6 yards gain to the FUR31 (#21 M.Greene; #7 J.Mascoll). FUR31 PENALTY FUR False Start (#81 P.Gissinger) 5 yards from FUR31 to FUR26. NO PLAY. 3-4 FUR26 No Huddle-Shotgun #6 T.Huff rush right for 9 yards gain to the FUR35 (#30 K.Maguire; #24 T.Venables), 1ST DOWN. 3-9 R4 1-10 FUR35 No Huddle-Shotgun #6 T.Huff pass complete short left to #2 J.Harris for 6 yards to the FUR41 (#22 T.Simpson).
- 2-4 FUR41 No Huddle-Shotgun #6 T.Huff rush middle for 11 yards gain to the CLE48 (#14 K.Swint), 1ST DOWN.
- 1-10 CLE48 No Huddle-Shotgun #6 T.Huff pass complete deep left to #9 W.Anderson, Jr. for 18 yards to the CLE30 (#24 T.Venables), P6 out of bounds, 1ST DOWN.
- 1-10 CLE30 No Huddle-Shotgun #8 D.Roberto rush middle for 2 yards gain to the CLE28 (#30 K.Maguire; #9 R.Mickens).

2-8 CLE28 No Huddle-Shotgun #6 T.Huff pass complete deep middle to #82 R.Miller for 16 yards to the CLE12 fumbled by #82 R.Miller at CLE15 forced by #21 M.Greene recovered by CLE #2 F.Davis II at CLE12 #2 F.Davis II return for loss of 2 yards to the CLE10 (#12 L.Shiflett).

8 plays, 63 yards, 03:37

Clemson drive starts at 05:33

- 1-10 CLE10 No Huddle-Shotgun #7 K.Pace rush middle for 3 yards gain to the CLE13 (#97 B.Stanfield).
- 2-7 CLE13 No Huddle-Shotgun #7 K.Pace rush middle for 10 yards gain to the CLE23 (#20 A.Achina), 1ST DOWN.
- 1-10 CLE23 No Huddle-Shotgun #2 C.Klubnik pass incomplete short right to #0 A.Williams QB hurried by #36 J.Miller.
- 2-10 CLE23 No Huddle-Shotgun #2 C.Klubnik rush left for 0 yards to the CLE23 (#29 E.Adebayo), out of bounds.
- 3-10 CLE23 No Huddle-Shotgun #2 C.Klubnik sacked for loss of 2 yards to the CLE21 (#46 A.Maier, #40 X.Stephens).
- 4-12 CLE21 #39 A.Swanson punt 41 yards to the FUR38 #24 C.Chizik return 8 yards to the FUR46 (#45 S.Allen).

5 plays, 11 yards, 02:25

Furman drive starts at 03:08

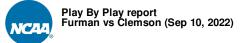
- 1-10 FUR46 No Huddle-Shotgun #6 T.Huff pass incomplete short right to #82 R.Miller.
- 2-10 FUR46 No Huddle-Shotgun #32 D.Abrams rush middle for 14 yards gain to the CLE40 (#24 T.Venables; #0 B.Carter), 1ST DOWN. R7
- 1-10 CLE40 PENALTY FUR False Start (#67 A.Tomlin) 5 yards from CLE40 to CLE45. NO PLAY.
- 1-15 CLE45 No Huddle-Shotgun #6 T.Huff pass complete deep middle to #32 D.Abrams for 20 yards to the CLE25 (#30 K.Maguire; #24 P8 T.Venables), 1ST DOWN.
- 1-10 CLE25 No Huddle-Shotgun #6 T.Huff pass incomplete short right to #11 K.Dean QB hurried by #5 K.Henry.
- 2-10 CLE25 No Huddle-Shotgun #6 T.Huff pass complete deep middle to #82 R.Miller for 25 yards to the CLE00 TOUCHDOWN, clock P9 01:53, 1ST DOWN.
- CLE03 #10 A.Lepvreau kick attempt failed (H: #87 L.Bynum, LS: #48 J.Ashby). Furman 9, Clemson 21.

5 plays, 54 yards, 01:15 #83 I.Williams kickoff 65 yards to the CLE00, Touchback.

Clemson drive starts at 01:53

1-10 CLE25 No Huddle-Shotgun #5 D.Uiagalelei pass complete short left to #10 J.Ngata for 10 yards to the CLE35 (#14 M.Robinson). P12 1ST DOWN. 1-10 CLE35 No Huddle-Shotgun #5 D.Uiagalelei pass incomplete short right to #7 K.Pace. 2-10 CLE35 No Huddle-Shotgun #5 D.Uiagalelei rush middle for 8 yards gain to the CLE43 (#29 E.Adebayo). 3-2 CLE43 No Huddle-Shotgun #5 D.Uiagalelei pass complete short right to #13 B.Spector for 8 yards to the FUR49 (#36 J.Miller), 1ST P13 DOWN. 1-10 FUR49 No Huddle-Shotgun #5 D.Uiagalelei pass incomplete short middle to #80 B.Collins QB hurried by #94 S.Johnson. 2-10 FUR49 No Huddle-Shotgun #7 K.Pace rush middle for 11 yards gain to the FUR38 (#31 B.McCormick; #93 J.Barton), 1ST DOWN. R14 (00:54) Timeout by CLE. 1-10 FUR38 No Huddle-Shotgun #5 D.Uiagalelei pass complete deep right to #0 A.Williams for 23 yards to the FUR15 (#3 K.Brinson), P15 1ST DOWN. 1-10 FUR15 No Huddle-Shotgun #5 D.Uiagalelei pass complete deep left to #6 E.Williams for 14 yards to the FUR01 (#1 T.Blackshear), P16 1ST DOWN.





(00:30) Timeout by CLE.

1-G FUR01 No Huddle-Shotgun #7 K.Pace rush middle for 1 yard gain to the FUR00 TOUCHDOWN, clock 00:26. FUR03 #29 B.Potter kick attempt good (H: #81 D.Swinney, LS: #45 P.Florenzo).

Furman	9, Ciemson 28.	
9 nlavs	75 vards 01.27	

#29 B.Potter kickoff 65 yards to the FUR00, Touchback. Furman drive starts at 00:26

1-10 FUR25 No Huddle-Shotgun #32 D.Abrams rush left for 6 yards gain to the FUR31 (#1 A.Mukuba; #14 K.Swint).
2-4 FUR31 No Huddle-Shotgun #32 D.Abrams rush left for 1 yard gain to the FUR32 (#11 B.Bresee).
2 plays, 7 yards, 00:26

		Time		1st D	owns		Conve	ersions			
Summary	Score	Poss	R	Р	Х	Т	3rd	4td	Rushing	Passing	Penalties
Furman	6	06:43	3	3	0	6	1-2	0-0	7-49	8-10-0-84	3-24
Clemson	14	08:17	4	5	1	10	2-4	1-1	13-62	7-10-0-89	1-10





6-14

SECOND QUARTER									FUR				CLE		
Score									6				14		
FIRST DOWNS									6				10		
RUSHES-YARDS (NE	T)								7-49				13-6	2	
PASSING YDS (NET)									84				89		
Passes Cmp-Att-Int									8-10-0				7-10	-0	
TOTAL OFFENSE PL	AYS-YA	RDS							17-133				23-15	51	
Fumble Returns-Yards									0-0				12	2	
Punt Returns-Yards									1-8				0-0		
Kickoff Returns-Yards									0-0				0-0		
Interception Returns-Y	ards								0-0				0-0		
Punts (Number-Avg)									1-26.0				1-41	.0	
Fumbles-Lost									1-1				0-0		
Penalties-Yards									3-24				1-1()	
Possession Time									06:43				08:1		
Third-Down Conversior	าร								1 of 2				2 of		
Fourth-Down Conversion	-								0 of 0				1 of		
Red-Zone Scores-Char									0-0				2-2		
	1000	FUR								CLEM	SON				
Rushing	No.	Gain	Loss	Net	TD	Lg	Avg	Rushing	No.	Gain	Loss	Net	TD	Lg	Av
Devin Abrams	3	21	0	21	0	14	7.0	Kobe Pace	4	25	0	25	1	11	6.2
Tvler Huff	2	20	0	20	0	11	10.0	Will Shipley	4	21	0	21	1	17	5.2
Dominic Roberto	2	8	0	8	0	6	4.0	DJ Uiagalelei	3	18	0	18	0	8	6.0
	2	U	0	0	Ū	0	4.0	Cade Klubnik	2	0	2	-2	0	0	-1.
Passing	C-A-	J	Yds	TD	Long		Sack	Passing	 C-A-I	-	_	TD	Lon	-	Sack
Tyler Huff	8-10-		84	1	25		0	DJ Uiagalelei	7-9-0		89	0	23	<u> </u>	0
	0.10	0	04		20		Ū	Cade Klubnik	0-1-0		0	0	0		1
Receiving	TAR	No.	Yards	YA	с т	D	Long	Receiving	TAR	No.	Yards	-	AC	TD	Long
Ryan Miller	5	4	41	24	-		25	Brannon Spector	2	2	13		1	0	8
Wayne Anderson, Jr.	2	2	17	6			18	Davis Allen	1	1	23		4	0	23
Devin Abrams	-	1	20	22	-		20	Antonio Williams	2	1	23		4	0	23
Joshua Harris	1	1	6	1	-		6	E.J. Williams	1	1	14		6	0	14
Punting	No.	Yds	Avg	Lon		า20	тв	Punting	No.	Yds	Avg	Lo		In20	ТЕ
Ryan Leavy	1	26	26.0	26	0	0	0	Aidan Swanson	1	41	41.0	4	•	0	0
Punt Returns	No.	20	Yards	-	D		ong	Punt Returns	No.		Yards		TD	-	.ong
Cally Chizik	1		8		0	-	8	T unt fietarits			14145			-	ong
Kick Returns	No.		Yards		D.	L	ong	Kick Returns	No.		Yards		TD	L	.ong
Tackles	UA-	Δ	Total		acks		TFL	Tackles	UA-	Δ	Total		Sacks		TFL
Bryce McCormick	3-1		4		0.0		0.0	Keith Maguire	1-3		4		0.0		0.0
Jack Barton	0-3		3		0.0		0.0	Tyler Venables	1-3		4		0.0		0.0
Emannual Adebayo	2-0		2		0.0		0.0	Kevin Swint	1-1		2		0.0		0.0
Evan DiMaggio	2-0		2		0.0		0.0	Malcolm Greene	1-1		2		0.0		0.0
			2		0.0		0.0	Walcollin Greene	1-1		2		0.0		
Qtr Time Scoring P	-	47		0.0.0			0.04.05								V-I
2nd 09:10 CLE - #1 V			,												0-7
2nd 01:53 FUR - #82								ck missed), 5-54, 01:15							6-7

2nd 00:26 CLE - #7 K.Pace 1 yd rush (#29 B.Potter kick), 9-75, 01:27



3rd Quarter

		3rd Quarter	
Euro	on drive	#29 B.Potter kickoff 65 yards to the FUR00, Touchback.	
		e starts at 15:00 No Huddle-Shotgun #6 T.Huff pass incomplete short right to #11 K.Dean QB hurried by #0 B.Carter.	
		No Huddle-Shotgun #32 D.Abrams rush right for 4 yards loss to the FUR21 (#25 J.Phillips).	
		No Huddle-Shotgun #32 D.Adran's rush right for 4 yards loss to the POR21 (#23 J.Phillips). No Huddle-Shotgun #6 T.Huff pass complete deep right to #32 D.Abrams for 19 yards to the FUR40 (#25 J.Phillips), 1ST	P10
3-14	FUNZI	DOWN.	FIU
1-10	FLIR40	No Huddle-Shotgun #6 T.Huff pass complete short left to #11 K.Dean for 4 yards to the FUR44 (#1 A.Mukuba; #2 F.Davis	
1 10	1 01140		
2-6	FUR44	No Huddle-Shotgun #32 D.Abrams rush right for 2 yards gain to the FUR46 (#24 T.Venables).	
3-4		No Huddle-Shotgun #6 T.Huff pass intercepted by #0 B.Carter at CLE48 broken up by #2 F.Davis II, End Of Play.	
-		6 plays, 21 yards, 02:31	
Clem	ison driv	re starts at 12:29	
		No Huddle-Shotgun #1 W.Shipley rush middle for 10 yards gain to the FUR42 (#3 K.Brinson), 1ST DOWN.	R17
		No Huddle-Shotgun #1 W.Shipley rush right for 13 yards gain to the FUR29 (#6 H.Ryan; #46 A.Maier), 1ST DOWN.	R18
1-10	FUR29	No Huddle-Shotgun #1 W.Shipley rush right for 18 yards gain to the FUR11 (#14 M.Robinson), out of bounds, 1ST DOWN.	R19
		No Huddle-Shotgun #5 D.Uiagalelei pass complete short left to #80 B.Collins for 2 yards to the FUR09 (#1 T.Blackshear).	
2-8	FUR09	No Huddle-Shotgun #5 D.Uiagalelei pass complete short right to #80 B.Collins for 9 yards to the FUR00 TOUCHDOWN,	P20
		clock 10:08, 1ST DOWN.	
	FUR03	#29 B.Potter kick attempt good (H: #81 D.Swinney, LS: #45 P.Florenzo).	
		Furman 9, Clemson 35.	
		5 plays, 52 yards, 02:21	
Eurm	on drive	#38 R.Gunn III kickoff 65 yards to the FUR00, Touchback. • starts at 10:08	
		No Huddle-Shotgun #8 D.Roberto rush left for 2 yards gain to the FUR27 (#24 T.Venables; #19 D.Capehart).	
		No Huddle-Shotgun #6 T.Huff rush left for 3 yards gain to the FUR30 (#22 T.Simpson), out of bounds.	
3-5		No Huddle-Shotgun #6 T.Huff pass incomplete short left to #8 D.Roberto PENALTY CLE Pass Interference (#22 T.Simpson)	X11
0-0	1 01130	15 yards from FUR30 to FUR45, 1ST DOWN. NO PLAY.	
1-10	FUR45	No Huddle-Shotgun #6 T.Huff rush right for 4 yards gain to the FUR49 (#98 M.Murphy).	
		No Huddle-Shotgun #6 T.Huff pass complete short left to #9 W.Anderson, Jr. for 2 yards to the CLE49 (#1 A.Mukuba).	
		No Huddle-Shotgun #8 D.Roberto rush middle for 1 yard gain to the CLE48 (#98 M.Murphy; #11 B.Bresee).	
		#37 R.Leavy punt 33 yards to the CLE15.	
		5 plays, 27 yards, 02:58	
		re starts at 07:10	
1-10	CLE15	No Huddle-Shotgun #5 D.Uiagalelei pass complete deep right to #0 A.Williams for 15 yards to the CLE30 (#4 D.Morris; #38	
		J.Hartwell), out of bounds PENALTY CLE Ineligible Downfield on Pass (#77 M.Mayes) 5 yards from CLE15 to CLE10. NO PLAY.	
1-15	CI E10	No Huddle-Shotgun #5 D.Uiagalelei pass complete short right to #0 A.Williams for 3 yards loss to the CLE07 (#38	
1-15	OLLIU	J.Hartwell).	
2-18	CI E07	No Huddle-Shotgun #5 D.Uiagalelei pass incomplete short left to #6 E.Williams broken up by #4 D.Morris.	
		No Huddle-Shotgun #5 D.Uiagalelei pass complete short right to #3 D.Collins for 8 yards to the CLE15 (#22 I.Yates; #43	
0.0	00.	B.Gilby).	
4-10	CLE15	#39 A.Swanson punt 31 yards to the CLE46, out of bounds at CLE46.	
		3 plays, 0 yards, 01:52	
Furm	nan drive	starts at 05:18	
1-10	CLE46	No Huddle-Shotgun #6 T.Huff pass complete short right to #81 P.Gissinger for 1 yard to the CLE45 (#30 K.Maguire; #2	
		F.Davis II).	
		No Huddle-Shotgun #17 K.Thomas rush right for 6 yards gain to the CLE39 (#2 F.Davis II; #42 L.Bentley).	
3-3	CLE39	No Huddle-Shotgun #6 T.Huff pass complete short left to #2 J.Harris for 8 yards to the CLE31 (#23 T.Pride Jr.; #9	P12
		R.Mickens), 1ST DOWN.	
1-10	OLE31	No Huddle-Shotgun #17 K.Thomas rush right for 1 yard gain to the CLE30 (#24 T.Venables; #5 K.Henry).	
		No Huddle-Shotgun #6 T.Huff rush right for 2 yards gain to the CLE28 (#2 F.Davis II).	P13
3-7	ULE20	No Huddle-Shotgun #6 T.Huff pass complete deep right to #9 W.Anderson, Jr. for 14 yards to the CLE14, out of bounds at CLE14, 1ST DOWN.	гіз
1-10	CLE14	No Huddle-Shotgun #6 T.Huff rush right for 3 yards gain to the CLE11 (#7 J.Mascoll).	
		PENALTY FUR False Start (#11 K.Dean) 5 yards from CLE11 to CLE16. NO PLAY.	
		No Huddle-Shotgun #6 T.Huff pass incomplete short middle to #82 R.Miller.	
3-12	CLE16	No Huddle-Shotgun #6 T.Huff rush middle for 3 yards gain to the CLE13 (#42 L.Bentley).	
4-9	CLE13	#10 A.Lepvreau field goal attempt from 30 yards GOOD (H: #37 R.Leavy, LS: #48 J.Ashby), clock 00:48.	
_		Furman 12, Clemson 35.	
-		10 plays, 33 yards, 04:30	•
		#83 I.Williams kickoff 65 yards to the CLE00, Touchback.	
Clem	ison driv	ve starts at 00:48	

Clemson drive starts at 00:48

1-10 CLE25 No Huddle-Shotgun #7 K.Pace rush middle for 1 yard loss to the CLE24 (#6 H.Ryan; #94 S.Johnson).

2-11 CLE24 No Huddle-Shotgun #5 D.Uiagalelei pass intercepted by #3 K.Brinson at CLE34, End Of Play.

2 plays, -1 yards, 00:35

Furman drive starts at 00:13

1-10 CLE34 No Huddle-Shotgun #32 D.Abrams rush middle for 1 yard gain to the CLE33 (#33 R.Orhorhoro; #55 P.Page).

		Time	1st Downs				Conve	ersions			
Summary	Score	Poss	R	Р	Х	т	3rd	4td	Rushing	Passing	Penalties
Furman	3	10:12	0	3	1	4	3-6	0-0	12-24	6-9-1-48	1-5
Clemson	7	04:48	3	1	0	4	0-1	0-0	4-40	4-6-1-16	2-20





V-H

0-7

3-7

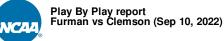
THIRD QUARTER									FUR				CLI	E		
Score									3				7			
FIRST DOWNS									4				4			
RUSHES-YARDS (NET	Г)								12-24				4-4	0		
PASSING YDS (NET)	,								48				16	i		
Passes Cmp-Att-Int									6-9-1				4-6-	·1		
TOTAL OFFENSE PLA	AYS-YAF	RDS							21-72				10-5	56		
Fumble Returns-Yards									0-0				0-0)		
Punt Returns-Yards									0-0				0-0)		
Kickoff Returns-Yards									0-0				0-0)		
Interception Returns-Ya	ards								1-0				1-0)		
Punts (Number-Avg)									1-33.0				1-31	.0		
Fumbles-Lost									0-0				0-0)		
Penalties-Yards									1-5				2-2	0		
Possession Time									10:12				04:4	18		
Third-Down Conversion	IS								3 of 6				0 of	1		
Fourth-Down Conversion	ons								0 of 0				0 of	0		
Red-Zone Scores-Char	ices								1-1				1-1			
		FURM	IAN						(CLEM	SON					
Rushing	No.	Gain	Loss	Net	TD	Lg	Avg	Rushing	No.	Gain	Loss	Net	TD	Lg	Avg	
Tyler Huff	5	15	0	15	0	4	3.0	Will Shipley	3	41	0	41	0	18	13.7	
Kendall Thomas	2	7	0	7	0	6	3.5	Kobe Pace	1	0	1	-1	0	0	-1.0	
Dominic Roberto	2	3	0	3	0	2	1.5									
Devin Abrams	3	3	4	-1	0	2	-0.3									
Passing	C-A-I	Y	′ds T	TD	Long	ł	Sack	Passing	C-A-I	۱	/ds ⁻	٢D	Lon	g	Sack	
Tyler Huff	6-9-1	4	48	0	19		0	DJ Uiagalelei	4-6-1		16	1	9		0	
Receiving	TAR	No.	Yards	5 Y/	AC '	TD	Long	Receiving	TAR	No.	Yards	i Y	AC	TD	Long	
Wayne Anderson, Jr.	2	2	16	(6	0	14	Beaux Collins	2	2	11		3	1	9	
Devin Abrams	1	1	19	2	2	0	19	Dacari Collins	1	1	8		3	0	8	
Joshua Harris	1	1	8	4	1	0	8	Antonio Williams	1	1	-3		0	0	0	
Kyndel Dean	3	1	4	:	3	0	4	E.J. Williams	1	0	0		0	0	0	
Punting	No.	Yds	Avg	Loi	ng	In20	тв	Punting	No.	Yds	Avg	Lo	ng	In20	тв	
Ryan Leavy	1	33	33.0	33	3	1	0	Aidan Swanson	1	31	31.0	3	1	0	0	
Punt Returns	No.		Yards		TD	L	ong	Punt Returns	No.		Yards		TD	L	ong	
Kick Returns			ong	Kick Returns	eturns No.		Yards TD		TD	Long						
Tackles	UA-A		Total		Sacks		TFL	Tackles	UA-A		Total		Sacks		TFL	
Hugh Ryan	0-2		2		0.0		0.5	Fred Davis II	1-3		4		0.0		0.0	
Alex Maier	0-1		1		0.0		0.0	Tyler Venables	1-2		3		0.0	0 0.0		
Braden Gilby	0-1		1		0.0		0.0	Andrew Mukuba	1-1		2	0.0			0.0	
Ivan Yates	0-1		1		0.0		0.0	Jalyn Phillips	2-0		2		0.0		1.0	

Qtr Time Scoring Play

3rd 10:08 CLE - #80 B.Collins 9 yd pass from #5 D.Uiagalelei (#29 B.Potter kick), 5-52, 02:21

3rd 00:48 FUR - #10 A.Lepvreau 30 yd FG, 10-33, 04:30





4th Quarter

Furm		0 0	11:27 03:33	3 0	3 0 0 2		4-7 0-2	0-2 0-0	10-36 2-4	11-15-0-62 3-6-0-10	2-30 1-5	
 Sumr		Score	Time Poss	R	1st Down	Т	3rd	ersions 4td	Rushing	Passing	Penalti	
			_ .		4 . F	1 2 /	33 yards, 02					
		No Huddle-Si				for 4 yards	s gain to the	CLE17 (#19		L.Denney), IST D	U VVIN.	1119
2-11	CLE36	No Huddle-Sł	notgun #7	M.Hicks ru	ush left for	10 yards g	ain to the C	LE26 (#9 R.I	Mickens; #99 G.V			R19
1-10	CLE35	(02:14) Time No Huddle-Sł			ush middle	for 1 vard	loss to the (CLE36 (#19	D.Capehart; #30	K.Maguire).		
-			notgun #7		ush right fo	r 15 yards	gain to the	CLE35 (#9 F	.Mickens; #99 G	.Williams), 1ST DC	OWN.	R18
		#39 A.Swans	·	o yarus lo i	ULE OLE DU		by #24 C.Cr 1 <i>3 yards, 00</i>					
		C.Chizik.	•				•	-			53 0j ∥ ∟ 4	
		(02:36) Time	out by FU	R.				-	-	K.Brinson QB hurri		
		No Huddle-Si	notgun #2	C.Klubnik	pass incon	nplete sho	rt right QB h	urried by #3		e CLE15 (#1 T.Bla	ckshear).	
		T.Blackshear) 15 yards	from CLE	02 to CLE1	7, 1ST DC	own. No pl	AY.		ss Interference (#1		X22
		ve starts at 02		0 1/1-1-1								Voc
		No Huddle-Sł				lle for 1 ya		e CLE02 (#7		e Bioartory.		
2-G	CLE05	No Huddle-Sh	notgun #6	T.Huff sac	ked for los	s of 5 yard	is to the CL	E10 (#42 L.E		,		
		bounds, 1ST	DOWN.			•		,		CLE05 (#42 L.Ber		
2-7	CLE16	No Huddle-Sh No Huddle-Sh	notgun #6 notgun #6	T.Huff pas	ss incomple	ete short m	niddle to #9	W.Anderson	, Jr	8 (#30 K.Maguire),	out of	P17
1-10	CLE19	No Huddle-Sh	notgun #8	D.Roberto	o rush left f	or 3 yards	gain to the	CLE16 (#17	W.Woodaz; #32) (#10 J.Lukus), 18 E.Reuben).	ST DOWN.	P16
									r. QB hurried by			Dia
1-10	CLE32	No Huddle-Sh	-	T.Huff pas	ss complete	e short left	to #82 R.M	iller for 7 yar	ds to the CLE25	(#23 T.Pride Jr.), c	out of	
			notgun #6	T.Huff pas	ss complete	e deep left	to #2 J.Har	ris for 13 yar	ds to the CLE32	(#23 T.Pride Jr.), c	out of	P15
Furm	an drive	starts at 07:	34			6 plays,	19 yards, 03	8:44				
4-2	FUR28	#37 R.Leavy End Of Play.	punt 31 ya	ards to the	CLE41 mu		-		covered by FUR	#38 J.Hartwell at C	LE45,	
		(07:44) Time	out by CLI	E. ·	•			-	ds to the FUR28			
2-9	FUR21	No Huddle-Sh	notgun #6	T.Huff pas	ss complete	e short rigł	nt to #82 R.M	Ailler for 1 ya		IR20 (#42 L.Bentle	y).	
3-2	FUR17	No Huddle-Sh	notgun #8	D.Roberto	rush mido	lle for 3 ya	rds gain to t	he FUR20 (#	#2 F.Davis II), 1S	T DOWŇ.		R14
1-10	FUR09	No Huddle-Sh	notgun #6						s to the FUR14(#30 K.Maguire; #			
		starts at 11:				5 plays, 2	26 yards, 02	2:58				
3-4	FUR44	No Huddle-Sh #39 A.Swans	notgun #5	D.Uiagale	lei pass inc	complete s	hort left to #	6 E.Williams	PENALTY CLE H	lolding declined.		
2-7	FUR47	No Huddle-Sh	notgun #5	D.Uiagale	lei pass co	mplete sho	ort middle to	#7 K.Pace f	(#0 C.Coleman; or 3 yards to the	FUR44 (#58 D.Sci	anna).	
		FUR Pass Int	erference	(#14 M.Ro	binson) 15	5 yards fro	m CLĔ35 to	CLE50, 1ST	' DOWN. NO PLA	31 B.McCormick Pl	ENALTY	X21
		CLE35.	•	-	•	·	•	•	-	CLE35, out of bour		
1-15	CLE25	PENALTY CL No Huddle-Sh	notgun #7	K.Pace ru	sh right for	1 yard ga	in to the CL	E26 (#58 D.S	Scianna).			
		e starts at 14		tout (#71	MaDadda							
		No Huddle-Si				ete short le		arris.	urried by #11 B.B	16566.		
		T.Simpson).	•	•	•				-	,	51165, #22	
2-0	CI E33	No Huddle-St	notaun #6	T Huff nad	se complete	s short mic	Idle to #9 W	Anderson	Ir for 3 varde to t	he CLE30 (#6 S.Jo	2008 · #22	





FOURTH QUARTER									FUR				CLE			
Score									0				0			
FIRST DOWNS									6				2			
RUSHES-YARDS (NE	Г)								10-36				2-4			
PASSING YDS (NET)									62				10			
Passes Cmp-Att-Int									11-15-0				3-6-0)		
TOTAL OFFENSE PL	AYS-YA	RDS							25-98				8-14			
Fumble Returns-Yards									0-0				0-0			
Punt Returns-Yards									0-0				1-4			
Kickoff Returns-Yards									0-0				0-0			
Interception Returns-Y	ards								0-0				0-0			
Punts (Number-Avg)									1-31.0				2-35.0	C		
Fumbles-Lost									0-0				1-1			
Penalties-Yards									2-30				1-5			
Possession Time									11:27				03:33	3		
Third-Down Conversion	IS								4 of 7				0 of 2	2		
Fourth-Down Conversion	ons								0 of 2				0 of ()		
Red-Zone Scores-Char	nces								0-1				0-0			
		FURM	/AN						C	CLEM	SON					
Rushing	No.	Gain	Loss	Net	TD	Lg	Avg	Rushing	No.	Gain	Loss	Net	TD	Lg	Avg	
Myion Hicks	5	34	1	33	0	15	6.6	DJ Uiagalelei	1	3	0	3	0	3	3.0	
Dominic Roberto	4	9	1	8	0	3	2.0	Kobe Pace	1	1	0	1	0	1	1.0	
Tyler Huff	1	0	5	-5	0	0	-5.0									
Passing	C-A	\-I	Yds	TD	Lon	g	Sack	Passing	C-A-I	Y	′ds	TD	Long	I	Sack	
Tyler Huff	11-1	5-0	62	0	13		1	DJ Uiagalelei	2-3-0		12	0	9		0	
								Cade Klubnik	1-3-0		-2	0	0		0	
Receiving	TAR	No.	Yards	YA	C .	TD	Long	Receiving	TAR	No.	Yard	s Y	AC	TD	Long	
Ryan Miller	6	6	26	2	9	0	13	Joseph Ngata	1	1	9		0	0	9	
Joshua Harris	4	3	27	g)	0	13	Kobe Pace	1	1	3	:	5	0	3	
Kyndel Dean	2	1	6	1		0	6	Will Taylor	2	1	-2		0	0	0	
Wayne Anderson, Jr.	3	1	3	7	,	0	3	E.J. Williams	1	0	0		0	0	0	
Punting	No.	Yds	Avg	Lor	ıg	In20	тв	Punting	No.	Yds	Avg	Lo	ng	In20	тв	
Ryan Leavy	1	31	31.0	31		0	0	Aidan Swanson	2	70	35.0	3	5	1	0	
Punt Returns	No.		Yards	-	ΓD	L	ong	Punt Returns	No.		Yards		TD	L	ong	
								Will Taylor	1		4		0		4	
Kick Returns	No.		Yards	-	TD	L	ong	Kick Returns	No.		Yards		TD	L	ong	
Tackles	ackles UA-A		Total	(Sacks		TFL	Tackles	UA-A	4	Total		Sacks		TFL	
Dan Scianna	2-0)	2		0.0		0.0	LaVonta Bentley	4-1		5		1.0		3.0	
Cameron Coleman	0-1		1		0.0		0.0	Greg Williams	0-3		3		0.0		0.0	
Luke Clark	0-1		1		0.0		0.0	Keith Maguire	1-2		3					
Travis Blackshear	1-(1		0.0		1.0	R.J. Mickens	1-2		3		0.0		0.0	
Qtr Time Scoring P															V-H	

