SCORE BY QUARTERS

Team	1st	2nd	3rd	4th	Total
South Carolina St.	0	3	0	0	3
Clemson	28	7	14	0	49

SCORING SUMMARY

Qtr	Time	Scoring Play	V-H
1st	11:38	CLE - #5 D.Uiagalelei 4 yd rush (#29 B.Potter kick), 9-72, 03:20	0-7
1st	07:20	CLE - #1 W.Shipley 7 yd rush (#29 B.Potter kick), 7-67, 02:49	0-14
1st	03:21	CLE - #20 K.Pace 2 yd rush (#29 B.Potter kick), 8-56, 02:13	0-21
1st	02:21	CLE - #8 J.Ross 11 yd pass from #5 D.Uiagalelei (#29 B.Potter kick), 1-11, 00:06	0-28
2nd	06:43	CLE - #5 D.Uiagalelei 5 yd rush (#29 B.Potter kick), 6-84, 02:22	0-35
2nd	00:19	SCS - #32 D.Roberts 27 yd FG, 6-26, 01:45	3-35
3rd	09:39	CLE - #1 W.Shipley 13 yd rush (#29 B.Potter kick), 9-65, 03:44	3-42
3rd	03:52	CLE - #23 L.Dixon 14 yd pass from #7 T.Phommachanh (#29 B.Potter kick), 10-63, 03:31	3-49

TIME DETAILS

Kickoff time: 05:03 PM End of Game: 08:08 PM Total elapsed: 03:04

OFFICIALS

Referee: Marcus Woods Umpire: Patrick Oldham Linesman: Matthew Fitzgerald Line judge: Hugh Campbell Back judge: Nathan Umberger Field judge: Hans Wittelsberger Side judge: Rick Santilli Center judge: MarQuez Thomas Replay Official: John Busch

WEATHER

Weather: Sunny 83 F



FULL GAME	SCS	CLE
FIRST DOWNS	9	27
Rushing	4	14
Passing	5	11
Penalty	0	2
NET YARDS RUSHING	103	242
Rushing Attempts	34	36
Average Per Rush	3.0	6.7
Rushing Touchdowns	0	5
Yards Gained Rushing	120	245
Yards Lost Rushing	17	3
IET YARDS PASSING	132	262
Completions-Attempts-Int	10-27-1	23-39-2
Average Per Attempt	4.9	6.7
Average Per Completion	13.2	11.4
Passing Touchdowns	0	2
OTAL OFFENSE YARDS	235	504
Total offense plays	61	75
Average Gain Per Play	3.9	6.7
umbles: Number-Lost	0-0	4-1
enalties: Number-Lost	10-70	5-35
UNTS-YARDS	11-449	3-132
Average Yards Per Punt	40.8	44.0
Net Yards Per Punt	32.5	42.7
Inside 20	3	0
50+ Yards	1	0
Touchbacks	2	0
Fair catch	2	1
ICKOFF-YARDS	2-110	8-512
Average Yards Per Kickoff	55.0	64.0
Net Yards Per Kickoff	31.5	40
Touchbacks	0	6
Fair Catch Yards	0	42
unt returns: Number-Yards-TD	1-4-0	4-51-0
Average Per Return	4.0	12.8
ickoff returns: Number-Yds-TD	0-0-0	2-47-0
Average Per Return	0.0	23.5
nterceptions: Number-Yds-TD	2-0-0	1-37-0
umble Returns: Number-Yds-TD	0-0-0	0-0-0
fiscellaneous Yards	0	0
ossession Time	33:52	26:08
1st Quarter	06:30	08:30
2nd Quarter	09:48	05:12
3rd Quarter	07:45	07:15
4th Quarter	09:49	05:11
hird-Down Conversions	2-16	8-13
ourth-Down Conversions	1-2	0-0
led-Zone Scores-Chances	1-2	7-7
Touchdowns	0-2	7-7
Field goals	1-2	0-7
Sacks By: Number-Yards	0-0	1-2
PAT Kicks	0-0	7-7
ield Goals	1-1	0-1
Points off Turnover	3	0



FULL GAME

SOUTH CAROLINA ST.

RUSHING		No.	Gain	Loss	Net	TD	Lg	Avg
Kendrell Flowers		11	55	2	53	0	23	4.8
Quincy HILL		6	35	3	32	0	21	5.3
Corey FIELDS, Jr.		5	16	1	15	0	11	3.0
Tykese Walker		5	7	2	5	0	4	1.0
Donte Anthony		6	7	3	4	0	5	0.7
Alex James		1	0	6	-6	0	0	-6.0
1	Totals:	34	120	17	103	0	23	3.0

PASSING	C-A-I	Yds	TD	Long	Sack
Corey FIELDS,Jr.	10-24-1	132	0	39	0
Quincy HILL	0-3-0	0	0	0	1
Totals:	10-27-1	132	0	39	1

RECEIVING		TAR	No.	Yards	YAC	TD	Long
Will VEREEN		12	4	96	8	0	39
Kendrell Flowers		2	2	20	18	0	17
Richard BAILEY		4	2	10	6	0	6
Hezekiah Massey		3	1	8	2	0	8
Khalil Ellis		1	1	-2	-4	0	0
T' Quele Holmes		1	0	0	0	0	0
Yancy WASHINGTON		3	0	0	0	0	0
Juwan MOODY		1	0	0	0	0	0
	Totals:	27	10	132	30	0	39

PUNTING	No.	Yds	Avg	Long	In20	ТВ
Dyson Roberts	11	449	40.8	55	3	2
Totals:	11	449	40.8	55	3	2

RETURNS	Punt			ı	Kickof	f	Intercept			
	No	Yds	Lg	No	Yds	Lg	No	Yds	Lg	
Richard BAILEY	1	4	4	0	0	0	0	0	0	
Decobie DURANT	0	0	0	0	0	0	2	0	0	
Totals:	1	4	4	0	0	0	2	0	0	

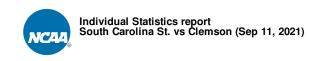
FIELD GOALS	Qtr	Time	Dist	Result		
Dyson Roberts	2nd	00:19	27	GOOD		
KICKOFFS	No.	Yards	Avg	ТВ	ОВ	

ALL-PURPOSE	Rush	Rcv	KR	PR	IR	Total
Will VEREEN	0	96	0	0	0	96
Kendrell Flowers	53	20	0	0	0	73
Quincy HILL	32	0	0	0	0	32

CLEMSON

											_		_	
RUSHING			No.		ain		oss	N		T	_	Lg	_	Avg
Will Shipley			8		30		0	8	-	2		30	ľ	10.0
Kobe Pace			7		86		0	6	-	1		28		9.7
Lyn-J Dixon			4		27		0	2		0		16		6.8
DJ Uiagalelei			5		23		0	2		2		7		4.6
Will Taylor			5	2	23		3	2	0	0		12		4.0
Darien Rencher			4	1	14		0	1	4	0		7		3.5
Michel Dukes			2		7		0	7	7	0		5	L	3.5
Taisun Phommachanh			1		3		0	3	3	0		3		3.0
	Total	s:	36	2	45		3	24	12	5		30		6.7
PASSING			С	-A	-	Υ	ds	T	D	L	on	g	S	ack
DJ Uiagalelei				-24		1	71		1		38			0
Taisun Phommachanh			7-	10	-1	-	75		1		23			0
Hunter Helms			2	-5-	0		16	(0		12			0
	Tota	als:	23	-39	9-2	2	262	- 2	2		38			0
RECEIVING			TA	R	No.	٠,	Yard	s	YA	C	Т	D	L	ong
Justyn Ross			5		3		52		()	'	1		36
Joseph Ngata			4		3		51		3	9	(0		38
Beaux Collins			4		3		36		3	5	(0	-	23
Davis Allen			2		2		24		1	5	(0		22
Dacari Collins			4		2		18		3	3	(0		12
Ajou Ajou			3		2		16		5	5	(0		8
Will Swinney			2		2		11		8	3	(0		6
Lyn-J Dixon			1		1		14		()		1		14
Troy Stellato			1		1		12		1.	2	(0		12
Frank Ladson Jr.			1		1		11		1		(0		11
E.J. Williams			4		1		10		6	6	(0		10
Drew Swinney			2		1		4		5	5	(0		4
Michel Dukes			1		1		3		1		(0		3
Will Brown			1		0		0		()	(0		0
Max May			1		0		0		()	(0		0
	Tota	als:	36	6	23		262	!	13	30	:	2	;	38
PUNTING			No		Yds	3	Avg		Lor	ng	li	n20		ТВ
Aidan Swanson			2		84		42.0	1	42	2		0		0
Will Spiers			1		48		48.0	١	48	3		0		0
	Tota		3		132		44.0		48	3		0	ļ	0
RETURNS		Pur					icko	ff				terc	-	
	No	Yd		_	No	<u>'</u>	Yds	_	.g	N		Yd	S	Lg
Will Taylor	3	53			0		0		0	C		0		0
Will Brown	1	-2)	0		0		0	0		0		0
Will Shipley	0	0	(2		47		28	C		0		0
R.J. Mickens	0	0	(0		0	 	0	1		37	_	37
Totals:	4	51			2		47		28	1		37		37
FIELD GOALS	FIELD GOALS		Q	tr	Т	im	1e)ist			Res		
B.T. Potter	.T. Potter		2n			0:0			58		Ν	ИIS		
KICKOFFS			No).		arc			۱vg		Т	В	(OB
B.T. Potter			5			325			5.0			5		0
Aidan Swanson			2			128		64.0		.0		1		0
Jonathan Weitz			1			59			9.0	- 1)		0
ALL-PURPOSE			Ru	sh	R	cv	KI	7	PI	7	IF	7	To	otal
Will Shipley			8	0		0	47	7	0	1	C)	1	27
Will Taylor			2	0	-	0	0		50	3	C)		73
Kobe Pace			6	8		0	0		0	1	C)	(68





Corey FIELDS,Jr. | 15 | 0 | 0 | 0 | 15 | Justyn Ross | 0 | 52 | 0 | 0 | 0 | 52

FUMBLES

South Carolina St. - None Clemson - Michel Dukes 1-1, Will Taylor 2-0, Joseph Ngata 1-0



FULL GAME **SOUTH CAROLINA ST.**

# Name	Solo	Ast	Total	Sacks-Yds	TFL-Yds	FF	FR-Yds	Int-Yds	BrUp	Blks	QBH
15 BJ DAVIS	7	0	7	0.0-0	0.0-0	1	0-0	0-0	0	0	0
8 Jalen Barr	5	0	5	0.0-0	0.0-0	0	0-0	0-0	0	0	0
12 Jaylen Evans	4	1	5	0.0-0	0.0-0	0	0-0	0-0	1	0	0
29 Aaron Smith	3	2	5	0.0-0	0.0-0	0	0-0	0-0	0	0	0
28 Michael Brunson	4	0	4	0.0-0	0.0-0	0	0-0	0-0	0	0	0
11 Chad Gilchrist	3	1	4	0.0-0	0.0-0	1	0-0	0-0	0	0	0
14 Decobie DURANT	3	0	3	0.0-0	0.0-0	0	0-0	2-0	2	0	0
35 Tyrone HICKS	2	1	3	0.0-0	0.0-0	0	0-0	0-0	0	0	0
25 Jamre Benjamin	2	1	3	0.0-0	0.0-0	0	0-0	0-0	0	0	0
24 Chris Simmons	2	1	3	0.0-0	0.0-0	0	0-0	0-0	0	0	0
27 Donte Anthony	2	0	2	0.0-0	0.0-0	0	0-0	0-0	0	0	0
43 Patrick GODBOLT	2	0	2	0.0-0	0.0-0	0	0-0	0-0	0	0	0
20 Ridge Ford	2	0	2	0.0-0	0.0-0	0	0-0	0-0	0	0	0
65 Brandon TUCKER	1	1	2	0.0-0	0.0-0	0	0-0	0-0	0	0	0
57 Nathaniel Wilcox	1	1	2	0.0-0	0.0-0	0	0-0	0-0	0	0	0
48 Yancy WASHINGTON	1	0	1	0.0-0	0.0-0	0	0-0	0-0	0	0	0
0 Zafir Kelly	1	0	1	0.0-0	0.0-0	0	0-0	0-0	0	0	0
21 Kendall MOULTRIE	1	0	1	0.0-0	0.0-0	0	0-0	0-0	0	0	0
53 Chris SIMON	1	0	1	0.0-0	0.0-0	0	0-0	0-0	0	0	0
4 Demarkis DOE	0	1	1	0.0-0	0.0-0	0	0-0	0-0	0	0	0
96 Shaheem Haltiwanger	0	1	1	0.0-0	0.0-0	0	1-0	0-0	0	0	0
95 Naejuan Barber	0	1	1	0.0-0	0.0-0	0	0-0	0-0	0	0	0
Totals	s 47	12	59	0.0-0	0.0-0	2	1-0	2-0	3	0	0

CLEMSON

#	Name	Solo	Ast	Total	Sacks-Yds	TFL-Yds	FF	FR-Yds	Int-Yds	BrUp	Blks	QBH
54	Jeremiah Trotter Jr.	4	1	5	1.0-2	1.0-2	0	0-0	0-0	0	0	0
33	Ruke Orhorhoro	2	3	5	0.0-0	2.0-7	0	0-0	0-0	0	0	0
14	Kevin Swint	3	1	4	0.0-0	3.0-4	0	0-0	0-0	0	0	0
6	Sheridan Jones	3	0	3	0.0-0	0.0-0	0	0-0	0-0	0	0	0
12	Tyler Venables	3	0	3	0.0-0	0.0-0	0	0-0	0-0	0	0	0
47	James Skalski	1	2	3	0.0-0	1.0-2	0	0-0	0-0	0	0	3
18	Joseph Charleston	1	2	3	0.0-0	0.0-0	0	0-0	0-0	0	0	0
45	Sergio Allen	1	2	3	0.0-0	0.0-0	0	0-0	0-0	0	0	0
32	Etinosa Reuben	2	0	2	0.0-0	1.0-2	0	0-0	0-0	0	0	1
21	Malcolm Greene	1	1	2	0.0-0	0.0-0	0	0-0	0-0	0	0	0
11	Bryan Bresee	1	1	2	0.0-0	0.0-0	0	0-0	0-0	0	0	0
2	Fred Davis II	1	1	2	0.0-0	0.5-1	0	0-0	0-0	0	0	0
99	Greg Williams	1	1	2	0.0-0	0.0-0	0	0-0	0-0	0	0	0
22	Trenton Simpson	1	0	1	0.0-0	0.0-0	0	0-0	0-0	0	0	1
7	Justin Mascoll	1	0	1	0.0-0	0.0-0	0	0-0	0-0	0	0	0
31	Mario Goodrich	1	0	1	0.0-0	0.0-0	0	0-0	0-0	1	0	0
8	Tré Williams	1	0	1	0.0-0	1.0-1	0	0-0	0-0	0	0	0
42	LaVonta Bentley	1	0	1	0.0-0	0.0-0	0	0-0	0-0	0	0	0
27	Carson Donnelly	1	0	1	0.0-0	0.0-0	0	0-0	0-0	0	0	0
0	Barrett Carter	1	0	1	0.0-0	0.0-0	0	0-0	0-0	0	0	0
25	Jalyn Phillips	0	1	1	0.0-0	0.0-0	0	0-0	0-0	0	0	0
13	Tyler Davis	0	1	1	0.0-0	0.0-0	0	0-0	0-0	0	0	0
10	Baylon Spector	0	1	1	0.0-0	0.0-0	0	0-0	0-0	0	0	0
9	R.J. Mickens	0	1	1	0.0-0	0.0-0	0	0-0	1-37	0	0	0
3	Xavier Thomas	0	1	1	0.0-0	0.0-0	0	0-0	0-0	0	0	1
5	K.J. Henry	0	1	1	0.0-0	0.0-0	0	0-0	0-0	0	0	1
53	Regan Upshaw	0	1	1	0.0-0	0.5-0	0	0-0	0-0	0	0	0





	Totals	31	24	55	1.0-2	10.0-19	0	0-0	1-37	4	0	7
1 Andrew Mukuba		0	0	0	0.0-0	0.0-0	0	0-0	0-0	1	0	0
23 Andrew Booth Jr.		0	0	0	0.0-0	0.0-0	0	0-0	0-0	1	0	0
30 Keith Maguire		0	1	1	0.0-0	0.0-0	0	0-0	0-0	1	0	0
20 Nate Wiggins		0	1	1	0.0-0	0.0-0	0	0-0	0-0	0	0	0



SOUTH CAROLINA ST.

		Drive Started				Drive E	nded	Consumed		
Team	Qtr	Spot	Time	Obtained	Spot	Time	How lost	PI - Yds	TOP	
SCS	1st	SCS25	11:38	Kickoff	SCS24	10:09	Punt	31	01:29	
SCS		SCS25	07:20	Kickoff	SCS18	05:34	Punt	37	01:46	
SCS		SCS25	03:21	Kickoff	SCS27	02:27	Punt	3 - 2	00:54	
SCS		SCS25	02:21	Kickoff	SCS43	14:45	Punt	5 - 18	02:36	
SCS	2nd	SCS47	13:26	Punt	CLE36	12:42	Interception	2 - 17	00:44	
SCS		SCS29	12:36	Interception	CLE39	09:05	Punt	6 - 32	03:31	
SCS		SCS25	06:43	Kickoff	CLE49	03:10	Punt	4 - 26	03:33	
SCS		CLE36	02:04	Fumble	CLE10	00:19	*FIELD GOAL	6 - 26	01:45	
SCS	3rd	SCS25	15:00	Kickoff	SCS31	13:23	Punt	3 - 6	01:37	
SCS		SCS25	09:39	Kickoff	SCS22	07:23	Punt	33	02:16	
SCS		SCS25	03:52	Kickoff	CLE04	13:19	Downs	12 - 71	05:33	
SCS	4th	SCS40	12:55	Interception	SCS45	10:17	Punt	3 - 5	02:38	
SCS		SCS41	08:36	Punt	CLE40	05:21	Punt	6 - 19	03:15	
SCS		SCS21	03:21	Punt	SCS25	01:06	Punt	3 - 4	02:15	

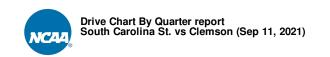
South Carolina St.	Q1	Q2	Q3	Q4	H1	H2	Total
Time of possession	06:30	09:48	07:45	09:49	16:18	17:34	33:52
3rd down conversions	0-4	1-4	0-4	1-4	1-8	1-8	2-16
Average field position	SCS25	SCS41	SCS25	SCS34	SCS33	SCS30	SCS32
4th down conversions	0-0	0-0	1-2	0-0	0-0	1-2	1-2

CLEMSON

			Drive Sta	rted		Drive E	Ended	Consumed		
Team	Qtr	Spot	Time	Obtained	Spot	Time	How lost	PI - Yds	TOP	
CLE	1st	CLE28	14:58	Kickoff	SCS00	11:38	*TOUCHDOWN	9 - 72	03:20	
CLE		CLE33	10:09	Punt	SCS00	07:20	*TOUCHDOWN	7 - 67	02:49	
CLE		CLE44	05:34	Punt	SCS00	03:21	*TOUCHDOWN	8 - 56	02:13	
CLE		SCS11	02:27	Punt	SCS00	02:21	*TOUCHDOWN	1 - 11	00:06	
CLE	2nd	CLE02	14:45	Punt	CLE05	13:26	Punt	3 - 4	01:19	
CLE		SCS44	12:42	Interception	SCS29	12:36	Interception	1 - 15	00:06	
CLE		CLE16	09:05	Punt	SCS00	06:43	*TOUCHDOWN	6 - 84	02:22	
CLE		CLE20	03:10	Punt	CLE36	02:04	Fumble	6 - 16	01:06	
CLE		CLE44	00:12	Kickoff	SCS41	00:00	Missed FG	1 - 15	00:12	
CLE	3rd	CLE35	13:23	Punt	SCS00	09:39	*TOUCHDOWN	9 - 65	03:44	
CLE		CLE37	07:23	Punt	SCS00	03:52	*TOUCHDOWN	10 - 63	03:31	
CLE	4th	CLE04	13:19	Downs	CLE16	12:55	Interception	2 - 12	00:24	
CLE		CLE16	10:17	Punt	CLE17	08:36	Punt	3 - 1	01:41	
CLE		CLE20	05:21	Punt	CLE41	03:21	Punt	7 - 21	02:00	
CLE		CLE28	01:06	Punt	CLE35	00:00	End of half	3 - 7	01:06	

Clemson	Q1	Q2	Q3	Q4	H1	H2	Total
Time of possession	08:30	05:12	07:15	05:11	13:42	12:26	26:08
3rd down conversions	3-3	1-3	4-4	0-3	4-6	4-7	8-13
Average field position	CLE49	CLE28	CLE36	CLE17	CLE37	CLE23	CLE31
4th down conversions	0-0	0-0	0-0	0-0	0-0	0-0	0-0





			Drive Started			Drive I	Ended	Consu		
Team	Qtr	Spot	Time	Obtained	Spot	Time	How lost	PI - Yds	TOP	
CLE	1st	CLE28	14:58	Kickoff	SCS00	11:38	*TOUCHDOWN	9 - 72	03:20	
SCS		SCS25	11:38	Kickoff	SCS24	10:09	Punt	31	01:29	
CLE		CLE33	10:09	Punt	SCS00	07:20	*TOUCHDOWN	7 - 67	02:49	
SCS		SCS25	07:20	Kickoff	SCS18	05:34	Punt	37	01:46	
CLE		CLE44	05:34	Punt	SCS00	03:21	*TOUCHDOWN	8 - 56	02:13	
SCS		SCS25	03:21	Kickoff	SCS27	02:27	Punt	3 - 2	00:54	
CLE		SCS11	02:27	Punt	SCS00	02:21	*TOUCHDOWN	1 - 11	00:06	
SCS		SCS25	02:21	Kickoff	SCS43	14:45	Punt	5 - 18	02:36	
CLE	2nd	CLE02	14:45	Punt	CLE05	13:26	Punt	3 - 4	01:19	
SCS		SCS47	13:26	Punt	CLE36	12:42	Interception	2 - 17	00:44	
CLE		SCS44	12:42	Interception	SCS29	12:36	Interception	1 - 15	00:06	
SCS		SCS29	12:36	Interception	CLE39	09:05	Punt	6 - 32	03:31	
CLE		CLE16	09:05	Punt	SCS00	06:43	*TOUCHDOWN	6 - 84	02:22	
SCS		SCS25	06:43	Kickoff	CLE49	03:10	Punt	4 - 26	03:33	
CLE		CLE20	03:10	Punt	CLE36	02:04	Fumble	6 - 16	01:06	
SCS		CLE36	02:04	Fumble	CLE10	00:19	*FIELD GOAL	6 - 26	01:45	
CLE		CLE44	00:12	Kickoff	SCS41	00:00	Missed FG	1 - 15	00:12	
SCS	3rd	SCS25	15:00	Kickoff	SCS31	13:23	Punt	3 - 6	01:37	
CLE		CLE35	13:23	Punt	SCS00	09:39	*TOUCHDOWN	9 - 65	03:44	
SCS		SCS25	09:39	Kickoff	SCS22	07:23	Punt	33	02:16	
CLE		CLE37	07:23	Punt	SCS00	03:52	*TOUCHDOWN	10 - 63	03:31	
SCS		SCS25	03:52	Kickoff	CLE04	13:19	Downs	12 - 71	05:33	
CLE	4th	CLE04	13:19	Downs	CLE16	12:55	Interception	2 - 12	00:24	
SCS		SCS40	12:55	Interception	SCS45	10:17	Punt	3 - 5	02:38	
CLE		CLE16	10:17	Punt	CLE17	08:36	Punt	3 - 1	01:41	
SCS		SCS41	08:36	Punt	CLE40	05:21	Punt	6 - 19	03:15	
CLE		CLE20	05:21	Punt	CLE41	03:21	Punt	7 - 21	02:00	
SCS		SCS21	03:21	Punt	SCS25 01:06 Punt		Punt	3 - 4	02:15	
CLE		CLE28	01:06	Punt	CLE35	00:00	End of half	3 - 7	01:06	



SOUTH CAROLINA ST.

CLEMSON

Pos	##	OFFENSE	Pos	##	OFFENSE
QB	2	FIELDS,Jr., Corey	WR	2	Ladson Jr., Frank
WR	9	VEREEN, Will	QB	5	Uiagalelei, DJ
RB	26	Flowers, Kendrell	WR	8	Ross, Justyn
TE	49	Ellis, Khalil	WR	10	Ngata, Joseph
OG	52	Page, Jalen	RB	23	Dixon, Lyn-J
OT	53	SIMON, Chris	OG	56	Putnam, Will
OT	72	GRAY, Tison	OT	64	Parks, Walker
OC	76	Brown, Eric	OC	65	Bockhorst, Matt
OG	77	Foard, Dallas	OT	71	McFadden, Jordan
WR	80	Perry, Jaelyn	OG	74	Tate, Marcus
WR	86	BAILEY, Richard	TE	88	Galloway, Braden
Pos	##	DEFENSE	Pos	##	DEFENSE
DB	0	Kelly, Zafir	S	1	Mukuba, Andrew
S	8	Barr, Jalen	DE	3	Thomas, Xavier
LB	11	Gilchrist, Chad	LB	10	Spector, Baylon
S	12	Evans, Jaylen	TK	11	Bresee, Bryan
CB	14	DURANT, Decobie	TK	13	Davis, Tyler
LB	15	DAVIS, BJ	LB	22	Simpson, Trenton
LB	24	Simmons, Chris	CB	23	Booth Jr., Andrew
DE	43	GODBOLT, Patrick	S	25	Phillips, Jalyn
TK	65	TUCKER, Brandon	CB	31	Goodrich, Mario
	-	,			
TK	95	Barber, Naejuan	LB	47	Skalski, James

South Carolina St.

4-DOE, Demarkis, 7-MOODY, Juwan, 14-HILL, Quincy, 20-Ford, Ridge, 21-MOULTRIE, Kendall, 22-James, Alex, 25-Benjamin, Jamre, 27-Anthony, Donte, 28-Brunson, Michael, 29-Smith, Aaron, 32-Roberts, Dyson, 35-HICKS, Tyrone, 39-Brown, Caleb, 42-Walker, Tykese, 48-WASHINGTON, Yancy, 57-Wilcox, Nathaniel, 73-Johnson, Cam, 84-Holmes, T' Quele, 87-Massey, Hezekiah, 92-ANDERSON, Antoni, 99-Kirksey, Jared

Clemson

0-Carter, Barrett, 1-Shipley, Will, 2-Davis II, Fred, 3-Collins, Dacari, 5-Henry, K.J., 6-Williams, E.J., 6-Jones, Sheridan, 7-Phommachanh, Taisun, 7-Mascoll, Justin, 8-Williams, Tré, 9-Mickens, R.J., 9-Briningstool, Jake, 11-Ajou, Ajou, 12-Venables, Tyler, 14-Swint, Kevin, 15-Venables, Jake, 15-Stellato, Troy, 16-Thornton III, Ray, 16-Taylor, Will, 17-Patterson, Kane, 18-Helms, Hunter, 18-Charleston, Joseph, 19-Dukes, Michel, 19-Capehart, DeMonte, 20-Wiggins, Nate, 20-Pace, Kobe, 21-Rencher, Darien, 21-Greene, Malcolm, 22-Swinney, Will, 25-Huckabee Jr., Blackmon, 26-McCall, Jack, 27-Donnelly, Carson, 29-Potter, B.T., 29-Becker, Michael, 30-Maguire, Keith, 32-Reuben, Etinosa, 33-Orhorhoro, Ruke, 33-Lucas, Ty, 34-McNeal, Kevin, 39-Swanson, Aidan, 39-McAtee, Bubba, 40-Rodgers, Elijah, 40-Price, Luke, 41-Weitz, Jonathan, 42-Bentley, LaVonta, 43-Blackston, Will, 45-Allen, Sergio, 46-McMahan, Matt, 46-Maddox, Jack, 48-Spiers, Will, 48-Cote, David, 49-Maloney, Matthew, 53-Upshaw, Regan, 53-Linthicum, Ryan, 54-Trotter Jr., Jeremiah, 55-Rayburn, Hunter, 55-Page, Payton, 57-Tchio, Paul, 58-McCutchen, Evan, 58-Caspersen, Holden, 59-Robinson, Jabriel, 59-Pennington, Dietrick, 69-Edwards, Jacob, 70-Leigh, Tristan, 73-Tucker, Bryn, 75-Howard, Trent, 77-Mayes, Mitchell, 80-Collins, Beaux, 81-Swinney, Drew, 82-Brown, Will, 84-Allen, Davis, 85-Lay, Jaelyn, 86-Herbstreit, Tye, 87-Ennis, Sage, 89-May, Max, 90-Jefferies, Darnell, 92-Randolph, Klayton, 95-Edwards, James, 97-Eddis, Nick, 99-Williams, Greg



R₁

R2

R3

P4

R5

P6

P7

R8

R9

1st Quarter

South Carolina St. wins toss and defers; CLE will receive; SCS will defend West end-zone.

#32 D.Roberts kickoff 56 yards to the CLE09 #1 W.Shipley return 19 yards to the CLE28 (#35 T.HICKS; #4 D.DOE).

Clemson drive starts at 14:58

1-10 CLE28 #23 L.Dixon rush for 16 yards gain to the CLE44 (#14 D.DURANT), 1ST DOWN. 1-10 CLE44 #23 L.Dixon rush for 4 yards gain to the CLE48 (#11 C.Gilchrist; #25 J.Benjamin), out of bounds.

CLE48 #5 D.Uiagalelei pass complete to #8 J.Ross for 5 yards to the SCS47, End Of Play. 2-6

SCS47 #20 K.Pace rush for 5 yards gain to the SCS42 (#65 B.TUCKER), 1ST DOWN. 3-1

1-10 SCS42 #20 K.Pace rush for 15 yards gain to the SCS27 (#12 J.Evans), 1ST DOWN.

1-10 SCS27 #5 D.Uiagalelei pass complete to #2 F.Ladson Jr. for 11 yards to the SCS16 (#25 J.Benjamin), 1ST DOWN.

SCS16 #1 W.Shipley rush for 4 yards gain to the SCS12 (#11 C.Gilchrist). 1-10

SCS12 #1 W.Shipley rush for 8 yards gain to the SCS04 (#15 B.DAVIS), 1ST DOWN. 2-6

1-G SCS04 #5 D.Uiagalelei rush for 4 yards gain to the SCS00 TOUCHDOWN, clock 11:38.

SCS03 #29 B.Potter kick attempt good.

South Carolina St. 0, Clemson 7.

9 plays, 72 yards, 03:20 #29 B.Potter kickoff 65 yards to the SCS00, Touchback.

South Carolina St. drive starts at 11:38

Clemson drive starts at 10:09

- 1-10 SCS25 #2 C.FIELDS,Jr. pass complete to #49 K.Ellis for 2 yards loss to the SCS23 (#47 J.Skalski).
- 2-12 SCS23 #26 K.Flowers rush for 1 yard gain to the SCS24 (#25 J.Phillips; #13 T.Davis).
- 3-11 SCS24 #2 C.FIELDS,Jr. pass incomplete to #9 W.VEREEN broken up by #23 A.Booth Jr.
- 4-11 SCS24 #32 D.Roberts punt 45 yards to the CLE31 #16 W.Taylor return 2 yards to the CLE33 (#27 D.Anthony).

3 plays, -1 yards, 01:29

1-10 CLE33 #5 D.Uiagalelei rush for 2 yards gain to the CLE35 (#99 J.Kirksey) PENALTY SCS Offside (#57 N.Wilcox) 5 yards from CLE33 to CLE38. NO PLAY.

- CLE38 #5 D.Uiagalelei pass complete to #84 D.Allen for 2 yards to the CLE40 (#21 K.MOULTRIE)
- CLE40 #5 D.Uiagalelei pass complete to #8 J.Ross for 36 yards to the SCS24, End Of Play, 1ST DOWN. 2-3
- 1-10 SCS24 #20 K.Pace rush for 0 yards to the SCS24 (#92 A.ANDERSON) PENALTY SCS Offside (#99 J.Kirksey) 5 yards from SCS24 to SCS19. NO PLAY.
- 1-5 SCS19 #5 D.Uiagalelei pass incomplete to #8 J.Ross.
- SCS19 #16 W.Taylor rush for 19 yards gain to the SCS00, End Of Play PENALTY CLE Illegal Block in Back (#10 J.Ngata) 10 vards 2-5 from SCS07 to SCS17.
- SCS17 #5 D.Uiagalelei pass complete to #11 A.Ajou for 8 yards to the SCS09 (#25 J.Benjamin), 1ST DOWN.
- SCS09 #16 W.Taylor rush for 2 yards gain to the SCS07 (#12 J.Evans). 1-G
- 2-G SCS07 #1 W.Shipley rush for 7 yards gain to the SCS00 TOUCHDOWN, clock 07:20.
 - SCS03 #29 B.Potter kick attempt good.

South Carolina St. 0, Clemson 14.

7 plays, 67 yards, 02:49 #29 B.Potter kickoff 65 yards to the SCS00, Touchback. South Carolina St. drive starts at 07:20

- 1-10 SCS25 #2 C.FIELDS,Jr. rush for 1 yard loss to the SCS24 (#33 R.Orhorhoro).
- SCS24 #22 A.James rush for 6 yards loss to the SCS18 (#33 R.Orhorhoro). 2-11
- SCS18 #2 C.FIELDS,Jr. pass incomplete to #9 W.VEREEN QB hurried by #47 J.Skalski and #3 X.Thomas. 3-17
- 4-17 SCS18 #32 D.Roberts punt 38 yards to the CLE44 fair catch by #16 W.Taylor at CLE44.

3 plays, -7 yards, 01:46 Clemson drive starts at 05:34

- 1-10 CLE44 #5 D.Uiagalelei pass complete to #11 A.Ajou for 8 yards to the SCS48 (#12 J.Evans).
- 2-2 SCS48 #5 D.Uiagalelei pass incomplete to #6 E.Williams broken up by #14 D.DURANT.
- SCS48 #20 K.Pace rush for 28 yards gain to the SCS20 (#29 A.Smith), 1ST DOWN.
- 1-10 SCS20 #20 K.Pace rush for 7 yards gain to the SCS13 (#15 B.DAVIS)
 - SCS13 #20 K.Pace rush for 7 yards gain to the SCS06 (#12 J.Evans; #57 N.Wilcox), 1ST DOWN.
- 1-G SCS06 #20 K.Pace rush for 4 yards gain to the SCS02 (#24 C.Simmons).
- 2-G SCS02 #5 D.Uiagalelei pass incomplete to #8 J.Ross.
- SCS02 #20 K.Pace rush for 2 yards gain to the SCS00 TOUCHDOWN, clock 03:21. 3-G
 - SCS03 #29 B.Potter kick attempt good.

South Carolina St. 0, Clemson 21.

8 plays, 56 yards, 02:13

#29 B.Potter kickoff 65 yards to the SCS00, Touchback.

South Carolina St. drive starts at 03:21

- 1-10 SCS25 #26 K.Flowers rush for 2 yards gain to the SCS27 (#10 B.Spector; #18 J.Charleston).
- SCS27 #2 C.FIELDS,Jr. pass incomplete to #9 W.VEREEN broken up by #31 M.Goodrich. 2-8
- SCS27 #2 C.FIELDS, Jr. pass incomplete to #86 R.BAILEY QB hurried by #47 J.Skalski. 3-8
- SCS27 #32 D.Roberts punt 40 yards to the CLE33 #16 W.Taylor return 51 yards to the SCS16 (#48 Y.WASHINGTON) PENALTY SCS Illegal Formation 5 yards from SCS16 to SCS11.

3 plays, 2 yards, 00:54

Clemson drive starts at 02:27

1-10 SCS11 #5 D.Uiagalelei pass complete to #8 J.Ross for 11 yards to the SCS00 TOUCHDOWN, clock 02:21, 1ST DOWN. SCS03 #29 B.Potter kick attempt good.

P10

South Carolina St. 0, Clemson 28.

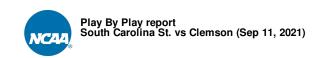
1 plays, 11 yards, 00:06

#29 B.Potter kickoff 65 yards to the SCS00, Touchback.

South Carolina St. drive starts at 02:21

1-10 SCS25 #2 C.FIELDS, Jr. pass complete to #86 R.BAILEY for 6 yards to the SCS31 (#22 T.Simpson).





P1

- 2-4 SCS31 #2 C.FIELDS,Jr. pass complete to #87 H.Massey for 8 yards to the SCS39 (#6 S.Jones), 1ST DOWN.
 1-10 SCS39 #27 D.Anthony rush for 0 yards to the SCS39 (#7 J.Mascoll).
 2-10 SCS39 #2 C.FIELDS,Jr. pass complete to #86 R.BAILEY for 4 yards to the SCS43 (#31 M.Goodrich).

		Time		1st Downs Conv		ersions					
Summary	Score	Poss	R	Р	X	Т	3rd	4td	Rushing	Passing	Penalties
South Carolina St.	0	06:30	0	1	0	1	0-3	0-0	54	4-8-0-16	3-15
Clemson	28	08:30	6	4	0	10	3-3	0-0	15-125	7-10-0-81	1-10

YAC

0

5

1

3

TD

0

0

0

In20

Long

36

8

11

2

51 Long 19

TFL 2.0

0.0

0.0

1.0

TB

FIRST QUARTER									SCS				CLE		
Score									0				28		
FIRST DOWNS									1				10		
RUSHES-YARDS (NE	T)								54				15-125		
PASSING YDS (NET)									16				81		
Passes Cmp-Att-Int									4-8-0				7-10-0		
TOTAL OFFENSE PL	AYS-YA	RDS							13-12				25-206		
Fumble Returns-Yards									0-0				0-0		
Punt Returns-Yards									0-0				2-53		
Kickoff Returns-Yards								0-0				1-19			
Interception Returns-Yards								0-0				0-0			
Punts (Number-Avg)									3-41.0				0-0.0		
Fumbles-Lost									0-0				0-0		
Penalties-Yards									3-15				1-10		
Possession Time									06:30				08:30		
Third-Down Conversion	าร								0 of 3				3 of 3		
Fourth-Down Conversion	ons								0 of 0				0 of 0		
Red-Zone Scores-Char	nces								0-0				4-4		
	SOUTI	H CAR	ROLINA	AST.						CLEN	ISON				
Rushing	No.	Gain	Loss	Net	TD	Lg	Avg	Rushing	No.	Gain	Loss	Net	TD	Lg	Avg
Kendrell Flowers	2	3	0	3	0	2	1.5	Kobe Pace	7	68	0	68	1	28	9.7
Donte Anthony	1	0	0	0	0	0	0.0	Lyn-J Dixon	2	20	0	20	0	16	10.0
Corey FIELDS,Jr.	1 0 1 -1 0 0 -1.0 Will Shipley		Will Shipley	3	19	0	19	1	8	6.3					
Alex James	1	0	6	-6	0	0	-6.0	Will Taylor	2	14	0	14	0	12	7.0
Passing	C-A-	I Y	'ds	TD	Long		Sack	Passing	C-A	\- I	Yds	TD	Long		Sack
Corey FIELDS,Jr. 4-8-0 16 0 8 0			DJ Uiagalelei	7-10-0 81			1	36		0					

Receiving

Ajou Ajou

Davis Allen

Justyn Ross

Frank Ladson Jr.

TAR

5

2

1

No.

3

2

1

1

Yards

52

16

11

2

Rushing	No.	Gain	Loss	Net	TD	Lg	Avg
Kendrell Flowers	2	3	0	3	0	2	1.5
Donte Anthony	1	0	0	0	0	0	0.0
Corey FIELDS,Jr.	1	0	1	-1	0	0	-1.0
Alex James	1	0	6	-6	0	0	-6.0
Passing	C-A-I	١	/ds	TD	Long		Sack
Corey FIELDS,Jr.	4-8-0		16	0	8		0
Receiving	TAR	No.	Yards	s YA	C 1	ΓD	Long
Richard BAILEY	3	2	10	6		0	6
Hezekiah Massey	1	1	8	2		0	8
Khalil Ellis	1	1	-2	-4		0	0
Will VEREEN	3	0	0	0		0	0
Punting	No.	Yds	Avg	Lon	g	In20	ТВ
Dyson Roberts	3	123	41.0	45		0	0
Punt Returns	No.		Yards	T	D	L	.ong

Punting	No.	Yds	Avg	Long	In20	ТВ		Punting	No.	Yds	Avg	Long	
Dyson Roberts	3	123	41.0	45	0	0	_						
Punt Returns	No.	Ya	rds	TD	Lo	ong		Punt Returns	No.	•	Yards	TD	
								Will Taylor	2		53	0	
Kick Returns	No.	Ya	rds	TD	Lo	ong		Kick Returns	No.	,	Yards	TD	
								Will Shipley	1		19	0	
Tackles	UA-A	, To	otal	Sacks		TFL		Tackles	UA-A	A	Total	Sack	s
Jaylen Evans	3-1		4	0.0		0.0		Ruke Orhorhoro	2-0		2	0.0	
Jamre Benjamin	2-1		3	0.0		0.0		Baylon Spector	0-1		1	0.0	
BJ DAVIS	2-0		2	0.0		0.0		Jalyn Phillips	0-1		1	0.0	
Chad Gilchrist	1-1		2	0.0		0.0		James Skalski	1-0		1	0.0	
Qtr Time Scoring	Play												

Qtr	Time	Scoring Play	V-H
1st	11:38	CLE - #5 D.Uiagalelei 4 yd rush (#29 B.Potter kick), 9-72, 03:20	0-7
1st	07:20	CLE - #1 W.Shipley 7 yd rush (#29 B.Potter kick), 7-67, 02:49	0-14
1st	03:21	CLE - #20 K.Pace 2 yd rush (#29 B.Potter kick), 8-56, 02:13	0-21
1st	02:21	CLE - #8 J.Ross 11 yd pass from #5 D.Uiagalelei (#29 B.Potter kick), 1-11, 00:06	0-28

R2

X11

R12

P13

P14

R4

R15

P5

2nd Quarter

- 3-6 SCS43 #2 C.FIELDS, Jr. pass incomplete to #9 W.VEREEN.
- 4-6 SCS43 #32 D.Roberts punt 55 yards to the CLE02.

Clemson drive starts at 14:45

5 plays, 18 yards, 02:36

- 1-10 CLE02 #21 D.Rencher rush for 1 yard gain to the CLE03 (#43 P.GODBOLT).2-9 CLE03 #21 D.Rencher rush for 3 yards gain to the CLE06 (#35 T.HICKS).
- 3-6 CLE06 #5 D.Uiagalelei pass incomplete to #6 E.Williams broken up by #12 J.Evans.
- 4-7 CLE05 #48 W.Spiers punt 48 yards to the SCS47 fair catch by #86 R.BAILEY at SCS47.

3 plays, 4 yards, 01:19

South Carolina St. drive starts at 13:26

1-10 SCS47 #26 K.Flowers rush for 17 yards gain to the CLE36 (#18 J.Charleston; #9 R.Mickens), 1ST DOWN.

1-10 CLE36 #2 C.FIELDS,Jr. pass intercepted by #9 R.Mickens at CLE19 #9 R.Mickens return 37 yards to the SCS44 (#53 C.SIMON),

out of bounds.

2 plays, 17 yards, 00:44

Clemson drive starts at 12:42

1-10 SCS44 PENALTY SCS Personal Foul (#72 T.GRAY) 15 yards from SCS44 to SCS29, 1ST DOWN. NO PLAY.

t14 D.ĎURÁNT at SCS29, End Of Play.

1-10 SCS29 #5 D.Uiagalelei pass intercepted by #14 D.DURANT at SCS29, End Of Play.

1 plays, 15 yards, 00:06

South Carolina St. drive starts at 12:36

1-10 SCS29 #26 K.Flowers rush for 2 yards gain to the SCS31 (#18 J.Charleston).

- 2-8 SCS31 #26 K.Flowers rush for 2 yards gain to the SCS33 (#3 X.Thomas; #33 R.Orhorhoro).
- 3-6 SCS33 #2 C.FIELDS, Jr. pass complete to #9 W.VEREEN for 32 yards to the CLE35 (#12 T.Venables), 1ST DOWN.
- 1-10 CLE35 #26 K.Flowers rush for 1 yard gain to the CLE34 (#33 R.Orhorhoro; #21 M.Greene).
- 2-9 CLE34 PENALTY SCS False Start (#73 C.Johnson) 5 yards from CLE34 to CLE39. NO PLAY.
- 2-14 CLE39 #2 C.FIELDS,Jr. pass incomplete to #9 W.VEREEN QB hurried by #5 K.Henry.
- 3-14 CLE39 #2 C.FIELDS,Jr. rush for 0 yards to the CLE39 (#47 J.Skalski; #11 B.Bresee).
- 4-14 CLE39 #32 D.Roberts punt 23 yards to the CLE16, out of bounds.

Clemson drive starts at 09:05

6 plays, 32 yards, 03:31

- 1-10 CLE16 #1 W.Shipley rush for 30 yards gain to the CLE46 (#14 D.DURANT), 1ST DOWN.
- 1-10 CLE46 #5 D.Uiagalelei pass complete to #10 J.Ngata for 38 yards to the SCS16 (#12 J.Evans), 1ST DOWN.
- 1-10 SCS16 PENALTY CLE False Start (#56 W.Putnam) 5 yards from SCS16 to SCS21. NO PLAY.
- 1-15 SCS21 #1 W.Shipley rush for 6 yards gain to the SCS15 (#43 P.GODBOLT).
- 2-9 SCS15 #5 D.Uiagalelei pass complete to #6 E.Williams for 10 yards to the SCS05 (#0 Z.Kelly), out of bounds, 1ST DOWN.
- 1-G SCS05 #5 D.Uiagalelei pass incomplete to #6 E.Williams.
- 2-G SCS05 #5 D.Uiagalelei rush for 5 yards gain to the SCS00 TOUCHDOWN, clock 06:43.
 - SCS03 #29 B.Potter kick attempt good.

South Carolina St. 0, Clemson 35.

6 plays, 84 yards, 02:22 #39 A.Swanson kickoff 63 yards to the SCS02 fair catch by #7 J.MOODY at SCS02.

South Carolina St. drive starts at 06:43

- 1-10 SCS25 #26 K.Flowers rush for 23 yards gain to the SCS48 (#2 F.Davis II), out of bounds, 1ST DOWN.
- 1-10 SCS48 #27 D.Anthony rush for 5 yards gain to the CLE47 (#12 T.Venables).
- 2-5 CLE47 #14 Q.HILL rush for 4 yards gain to the CLE43 (#33 R.Orhorhoro; #14 K.Swint).
- 3-1 CLE43 #27 D.Anthony rush for 1 yard loss to the CLE44 (#8 T.Williams).
- 4-2 CLE44 PENALTY SCS Delay Of Game 5 yards from CLE44 to CLE49. NO PLAY.
- 4-7 CLE49 #32 D.Roberts punt 49 yards to the CLE00, Touchback.

Clemson drive starts at 03:10

- 1-10 CLE20 #5 D.Uiagalelei pass complete to #10 J.Ngata for 6 yards to the CLE26 (#14 D.DURANT).
- 2-4 CLE26 #5 D.Uiagalelei pass incomplete.
- 3-4 CLE26 #5 D.Uiagalelei rush for 7 yards gain to the CLE33 (#11 C.Gilchrist), 1ST DOWN.
- 1-10 CLE33 #5 D.Uiagalelei pass incomplete to #11 A.Ajou.
- 2-10 CLE33 #5 D.Uiagalelei pass incomplete to #10 J.Ngata broken up by #14 D.DURANT.
- 3-10 CLE33 #5 D.Uiagalelei pass complete to #19 M.Dukes for 3 yards to the CLE36 fumbled by #19 M.Dukes at CLE36 forced by #11 C.Gilchrist recovered by SCS #96 S.Haltiwanger at CLE36, End Of Play.

6 plays, 16 yards, 01:06

4 plays, 26 yards, 03:33

South Carolina St. drive starts at 02:04

- 1-10 CLE36 #26 K.Flowers rush for 1 yard gain to the CLE35 (#11 B.Bresee).
 - -9 CLE35 #2 C.FIELDS, Jr. pass complete to #9 W.VEREEN for 20 yards to the CLE15, End Of Play, 1ST DOWN.

1-10 CLE15 #2 C.FIELDS, Jr. pass complete to #9 W.VEREEN for 5 yards to the CLE10 (#6 S.Jones).

2-5 CLE10 #2 C.FIELDS, Jr. pass incomplete to #84 T. Holmes.

(00:29) Timeout by SCS.

- 3-5 CLE10 #2 C.FIELDS, Jr. pass incomplete to #48 Y.WASHINGTON QB hurried by #47 J.Skalski.
- 4-5 CLE10 #32 D.Roberts field goal attempt from 27 yards GOOD, clock 00:19.

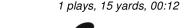
South Carolina St. 3, Clemson 35.

6 plays, 26 yards, 01:45

#32 D.Roberts kickoff 54 yards to the CLE11 #1 W.Shipley return 28 yards to the CLE39 (#20 R.Ford), out of bounds PENALTY SCS Offside 5 yards from CLE39 to CLE44.

Clemson drive starts at 00:12

- 1-10 CLE44 #5 D.Uiagalelei pass incomplete PENALTY SCS Roughing The Passer (#15 B.DAVIS) 15 yards from CLE44 to SCS41, 1ST X16 DOWN. NO PLAY.
- 1-10 SCS41 #29 B.Potter field goal attempt from 58 yards NO GOOD, clock 00:00, End Of Play.







		Time		1st D	owns		Conve	rsions			
Summary	Score	Poss	R	Р	X	Т	3rd	4td	Rushing	Passing	Penalties
South Carolina St.	3	09:48	2	2	0	4	1-5	0-0	10-54	3-8-1-57	5-45
Clemson	7	05:12	2	2	2	6	1-3	0-0	6-52	4-10-1-57	1-5



2nd 06:43 CLE - #5 D.Uiagalelei 5 yd rush (#29 B.Potter kick), 6-84, 02:22

2nd 00:19 SCS - #32 D.Roberts 27 yd FG, 6-26, 01:45

Date: Sep 11, 2021 Site: Clemson, South Carolina Stadium: Memorial Stadium Attendance: 78609

0-7

3-7

SECOND QUARTER									SCS				CLE		
Score									3				7		
FIRST DOWNS									4				6		
RUSHES-YARDS (NET)								10-54				6-52	2	
PASSING YDS (NET)									57				57		
Passes Cmp-Att-Int									3-8-1				4-10-	-1	
TOTAL OFFENSE PLA	AYS-YAF	RDS							18-111				16-10	9	
Fumble Returns-Yards									0-0				0-0		
Punt Returns-Yards									0-0				0-0		
Kickoff Returns-Yards									0-0				1-28	3	
Interception Returns-Ya	ards								1-0				1-37	7	
Punts (Number-Avg)									3-42.3				1-48.	0	
Fumbles-Lost									0-0				1-1		
Penalties-Yards									5-45				1-5		
Possession Time									09:48				05:1	2	
Third-Down Conversions	s								1 of 5				1 of	3	
Fourth-Down Conversio	ns								0 of 0				0 of	0	
Red-Zone Scores-Chan	ces								1-1				1-1		
	SOUTH	I CAR	OLINA	ST.						CLEN	ISON				
Rushing	No.	Gain	Loss	Net	TD	Lg	Avg	Rushing	No.	Gain	Loss	Net	TD	Lg	Avg
Kendrell Flowers	6	46	0	46	0	23	7.7	Will Shipley	2	36	0	36	0	30	18.0
Donte Anthony	2	5	1	4	0	5	2.0	DJ Uiagalelei	2	12	0	12	1	7	6.0
Quincy HILL	1	4	0	4	0	4	4.0	Darien Rencher	2	4	0	4	0	3	2.0
Corey FIELDS,Jr.	1	0	0	0	0	0	0.0								
Passing	C-A-I	Υ	ds T	ΓD	Long	J	Sack	Passing	C-A	-l	Yds	TD	Lon	g	Sack
Corey FIELDS,Jr.	3-8-1	Ę	57	0	32		0	DJ Uiagalelei	4-10	-1	57	0	38		0
Receiving	TAR	No.	Yards	Y	AC '	TD	Long	Receiving	TAR	No.	Yards	YA	AC	TD	Long
Will VEREEN	6	3	57	į	5	0	32	Joseph Ngata	3	2	44	3	0	0	38
T' Quele Holmes	1	0	0	()	0	0	E.J. Williams	3	1	10	6	3	0	10
Yancy WASHINGTON	1	0	0	()	0	0	Michel Dukes	1	1	3	1	l	0	3
								Ajou Ajou	1	0	0	()	0	0
Punting	No.	Yds	Avg	Loi	ng	In20	ТВ	Punting	No.	Yds	Avg	Lor	ng	In20	ТВ
Dyson Roberts	3	127	42.3	55	5	2	1	Will Spiers	1	48	48.0	48	3	0	0
Punt Returns	No.		Yards		TD		Long	Punt Returns	No.		Yards		TD	L	ong
Kick Returns	No.		Yards		TD		Long	Kick Returns	No.		Yards		TD	L	ong
								Will Shipley	1		28		0		28
Tackles	UA-A	4	Total		Sacks		TFL	Tackles	UA-	·A	Total	:	Sacks	;	TFL
Chad Gilchrist	2-0		2		0.0		0.0	Ruke Orhorhoro	0-3	3	3		0.0		0.0
Decobie DURANT	2-0		2		0.0		0.0	Bryan Bresee	1-1		2		0.0		0.0
Patrick GODBOLT	2-0		2		0.0		0.0	Joseph Charleston	1-1		2		0.0		0.0
Chris SIMON	1-0		1		0.0		0.0	Tyler Venables	2-0		2		0.0		0.0
Qtr Time Scoring Pl															V-H



R17

P18

R19

R20

R21

R22

P23

P24

R₆

P7

3rd Quarter

#29 B.Potter kickoff 65 yards to the SCS00, Touchback.

South Carolina St. drive starts at 15:00

- 1-10 SCS25 #2 C.FIELDS, Jr. pass incomplete to #86 R.BAILEY broken up by #1 A.Mukuba.
- 2-10 SCS25 #2 C.FIELDS,Jr. rush for 3 yards gain to the SCS28 (#5 K.Henry; #47 J.Skalski)
- 3-7 SCS28 #2 C.FIELDS, Jr. pass complete to #26 K.Flowers for 3 yards to the SCS31 (#12 T.Venables).
- SCS31 #32 D.Roberts punt 34 yards to the CLE35 muffed by #16 W.Taylor at CLE35 recovered by CLE #16 W.Taylor at CLE35,

3 plays, 6 yards, 01:37

Clemson drive starts at 13:23

- 1-10 CLE35 #5 D.Uiagalelei pass complete to #10 J.Ngata for 7 yards to the CLE42 fumbled by #10 J.Ngata at CLE42 forced by #15 B.DAVIS recovered by CLE #10 J.Ngata at CLE42, End Of Play.
- CLE42 #5 D.Uiagalelei rush for 2 yards gain to the CLE44 (#15 B.DAVIS).
- 3-1 CLE44 #1 W.Shipley rush for 10 yards gain to the SCS46 (#15 B.DAVIS), 1ST DOWN.
- 1-10 SCS46 #5 D.Uiagalelei pass complete to #84 D.Allen for 22 yards to the SCS24 (#8 J.Barr), 1ST DOWN.
- 1-10 SCS24 #1 W.Shipley rush for 2 yards gain to the SCS22 (#96 S.Haltiwanger; #65 B.TUCKÉR).
- SCS22 #5 D.Uiagalelei pass complete to #80 B.Collins for 4 yards to the SCS18 (#8 J.Barr). 2-8
- SCS18 #5 D.Uiagalelei rush for 5 yards gain to the SCS13 (#8 J.Barr), 1ST DOWN.
- 1-10 SCS13 #5 D.Uiagalelei pass incomplete to #80 B.Collins.
- 2-10 SCS13 #1 W.Shipley rush for 13 yards gain to the SCS00 TOUCHDOWN, clock 09:39, 1ST DOWN.
 - SCS03 #29 B.Potter kick attempt good.

South Carolina St. 3, Clemson 42.

9 plays, 65 yards, 03:44

3 plays, -3 yards, 02:16

#41 J.Weitz kickoff 59 yards to the SCS06 fair catch by #7 J.MOODY at SCS06. South Carolina St. drive starts at 09:39

- 1-10 SCS25 #26 K.Flowers rush for 3 yards gain to the SCS28 (#42 L.Bentley)
- SCS28 PENALTY SCS Delay Of Game 5 yards from SCS28 to SCS23. NO PLAY.
- 2-12 SCS23 #27 D.Anthony rush for 1 yard loss to the SCS22 (#2 F.Davis II; #53 R.Upshaw).
- 3-13 SCS22 #14 Q.HILL pass incomplete to #87 H.Massey.
- 4-13 SCS22 #32 D.Roberts punt 41 yards to the CLE37.

Clemson drive starts at 07:23

- 1-10 CLE37 #23 L.Dixon rush for 4 yards gain to the CLE41 (#29 A.Smith).
- CLE41 #7 T.Phommachanh pass complete to #22 W.Swinney for 5 yards to the CLE46 (#28 M.Brunson).
- CLE46 #23 L.Dixon rush for 3 yards gain to the CLE49 (#15 B.DAVIS), 1ST DOWN. 3-1
- 1-10 CLE49 #7 T.Phommachanh pass incomplete to #3 D.Collins.
- 2-10 CLE49 #7 T.Phommachanh pass complete to #80 B.Collins for 9 yards to the SCS42 (#28 M.Brunson).
- SCS42 #7 T.Phommachanh rush for 3 yards gain to the SCS39 (#15 B.DAVIS), 1ST DOWN. 3-1
- 1-10 SCS39 #7 T.Phommachanh pass complete to #80 B.Collins for 23 yards to the SCS16 (#8 J.Barr), out of bounds, 1ST DOWN.
- 1-10 SCS16 #7 T.Phommachanh pass complete to #3 D.Collins for 6 yards to the SCS10 (#28 M.Brunson)
- SCS10 #7 T.Phommachanh pass complete to #22 W.Swinney for 6 yards to the SCS04 (#8 J.Barr) PENALTY CLE Holding (#80 B.Collins) 10 yards from SCS04 to SCS14.
- SCS14 #7 T.Phommachanh pass complete to #23 L.Dixon for 14 yards to the SCS00 TOUCHDOWN, clock 03:52, 1ST DOWN. 2-8 SCS03 #29 B.Potter kick attempt good.

South Carolina St. 3, Clemson 49.

10 plays, 63 yards, 03:31 #39 A.Swanson kickoff 65 yards to the SCS00, Touchback.

South Carolina St. drive starts at 03:52

- 1-10 SCS25 #2 C.FIELDS,Jr. pass incomplete to #48 Y.WASHINGTON.
- 2-10 SCS25 #2 C.FIELDS,Jr. rush for 11 yards gain to the SCS36 (#21 M.Greene), 1ST DOWN.
- 1-10 SCS36 #27 D.Anthony rush for 1 yard loss to the SCS35 (#14 K.Swint).
- 2-11 SCS35 #2 C.FIELDS, Jr. pass complete to #9 W.VEREEN for 39 yards to the CLE26, End Of Play, 1ST DOWN.
- 1-10 CLE26 #27 D.Anthony rush for 2 yards gain to the CLE24 (#32 É.Reuben).
- 2-8 CLE24 #2 C.FIELDS,Jr. pass incomplete to #87 H.Massey QB hurried by #32 E.Reuben.
- CLE24 #26 K.Flowers rush for 2 yards loss to the CLE26 (#14 K.Swint).
- 4-10 CLE26 #2 C.FIELDS,Jr. pass complete to #26 K.Flowers for 17 yards to the CLE09 (#6 S.Jones), 1ST DOWN. P۸ (13:23) Timeout by SCS.

		Time		1st Downs Conversio			ersions				
Summary	Score	Poss	R	Р	X	Т	3rd	4td	Rushing	Passing	Penalties
South Carolina St.	0	07:45	1	2	0	3	0-3	1-1	7-15	3-7-0-59	1-5
Clemson	14	07:15	5	3	0	8	4-4	0-0	8-42	9-11-0-96	1-10





THIRD QUARTER	SCS	CLE
Score	0	14
FIRST DOWNS	3	8
RUSHES-YARDS (NET)	7-15	8-42
PASSING YDS (NET)	59	96
Passes Cmp-Att-Int	3-7-0	9-11-0
TOTAL OFFENSE PLAYS-YARDS	14-74	19-138
Fumble Returns-Yards	0-0	0-0
Punt Returns-Yards	0-0	1-0
Kickoff Returns-Yards	0-0	0-0
Interception Returns-Yards	0-0	0-0
Punts (Number-Avg)	2-37.5	0-0.0
Fumbles-Lost	0-0	2-0
Penalties-Yards	1-5	1-10
Possession Time	07:45	07:15
Third-Down Conversions	0 of 3	4 of 4
Fourth-Down Conversions	1 of 1	0 of 0
Red-Zone Scores-Chances	0-1	2-2

SOU	тш	$\sim \Lambda$	\Box	INIA	A CT
อบน		CAI	RUL	-117/	4 OI.

Rushing	No.	Gain	Loss	Net	TD	Lg	Avg
Corey FIELDS,Jr.	2	14	0	14	0	11	7.0
Kendrell Flowers	2	3	2	1	0	3	0.5
Donte Anthony	3	2	2	0	0	2	0.0

Passing	C-A-I	Υ	ds 1	TD I	_ong	Sack
Corey FIELDS,Jr.	3-6-0	5	59	0	39	0
Quincy HILL	0-1-0		0	0	0	0
Receiving	TAR	No.	Yards	YAC	; TD	Long
Kendrell Flowers	2	2	20	18	0	17
Will VEREEN	1	1	39	3	0	39
Richard BAILEY	1	0	0	0	0	0
Hezekiah Massey	2	0	0	0	0	0
Punting	No.	Yds	Avg	Long	In20	ТВ
Dyson Roberts	2	75	37.5	41	0	0
Punt Returns	No.		Yards	TI)	Long

Kick Returns	No.	Yards	TD	Long
Tackles	UA-A	Total	Sacks	TFL
BJ DAVIS	5-0	5	0.0	0.0
Jalen Barr	5-0	5	0.0	0.0
Michael Brunson	3-0	3	0.0	0.0
Aaron Smith	1-0	1	0.0	0.0
Qtr Time Scoring F	Plav			

CLEMSON

Rushing	No.	Gain	Loss	Net	TD	Lg	Avg
Will Shipley	3	25	0	25	1	13	8.3
DJ Uiagalelei	2	7	0	7	0	5	3.5
Lyn-J Dixon	2	7	0	7	0	4	3.5
Taisun Phommachanh	1	3	0	3	0	3	3.0
Passing	C-A-I		Yds	TD	Long	9	Sack
Taisun Phommachanh	6-7-0		63	1	23		0
DJ Uiagalelei	3-4-0		33	0	22		0
Receiving	TAR	No.	Yard	is Y	AC	TD	Long
Beaux Collins	4	3	36	(35	0	23
Will Swinney	2	2	11		8	0	6
Davis Allen	1	1	22		12	0	22
Lyn-J Dixon	1	1	14		0	1	14
Punting	No.	Yds	a Avg	l Lo	ng	In20	ТВ

Punt Returns	No.	Yards	TD	Long
Will Taylor	1	0	0	0
Kick Returns	No.	Yards	TD	Long
Tackles	UA-A	Total	Sacks	TFL
Kevin Swint	2-0	2	0.0	2.0
Etinosa Reuben	1-0	1	0.0	0.0
Fred Davis II	0-1	1	0.0	0.5
James Skalski	0-1	1	0.0	0.0
				V-H

3rd 09:39 CLE - #1 W.Shipley 13 yd rush (#29 B.Potter kick), 9-65, 03:44 0-7 3rd 03:52 CLE - #23 L.Dixon 14 yd pass from #7 T.Phommachanh (#29 B.Potter kick), 10-63, 03:31 0-14



P25

R9

P₂₆

R27

4th Quarter

- 1-G CLE09 #26 K.Flowers rush for 3 yards gain to the CLE06 (#99 G.Williams).
- 2-G CLE06 #2 C.FIELDS,Jr. pass incomplete to #9 W.VEREEN QB hurried by #22 T.Simpson.
- 3-G CLE06 #2 C.FIELDS,Jr. rush for 2 yards gain to the CLE04 (#20 N.Wiggins; #30 K.Maguire). (13:23) Timeout by SCS.
- 4-G CLE04 #2 C.FIELDS, Jr. pass incomplete to #48 Y.WASHINGTON broken up by #30 K.Maguire.

12 plays, 71 yards, 05:33

Clemson drive starts at 13:19

- 1-10 CLE04 #7 T.Phommachanh pass complete to #3 D.Collins for 12 yards to the CLE16, out of bounds, 1ST DOWN.
- 1-10 CLE16 #7 T.Phommachanh pass intercepted by #14 D.DURANT at SCS40, End Of Play.

2 plays, 12 yards, 00:24

South Carolina St. drive starts at 12:55

- 1-10 SCS40 #27 D.Anthony rush for 2 yards gain to the SCS42 (#20 N.Wiggins; #54 J.Trotter Jr.) PENALTY SCS Illegal Formation 5 yards from SCS40 to SCS35. NO PLAY.
- 1-15 SCS35 #42 T.Walker rush for 0 yards to the SCS35 (#45 S.Allen; #54 J.Trotter Jr.).
- 2-15 SCS35 #14 Q.HILL rush for 1 yard gain to the SCS36 (#54 J.Trotter Jr.).
- 3-14 SCS36 #14 Q.HILL rush for 9 yards gain to the SCS45 (#54 J.Trotter Jr.)
- 4-5 SCS45 #32 D.Roberts punt 37 yards to the CLE18 #82 W.Brown return for 2 yards loss to the CLE16 (#27 D.Anthony).

3 plays, 5 yards, 02:38

Clemson drive starts at 10:17

- 1-10 CLE16 #19 M.Dukes rush for 5 yards gain to the CLE21 (#57 N.Wilcox).
- 2-5 CLE21 #16 W.Taylor rush for 1 yard gain to the CLE22 (#29 A.Smith; #95 N.Barber).
- 3-4 CLE22 PENALTY CLE False Start (#55 H.Rayburn) 5 yards from CLE22 to CLE17. NO PLAY.
- 3-9 CLE17 #7 T.Phommachanh pass incomplete to #82 W.Brown.
- 4-9 CLE17 #39 A.Swanson punt 42 yards to the SCS41.

3 plays, 1 yards, 01:41

South Carolina St. drive starts at 08:36

- 1-10 SCS41 #14 Q.HILL pass incomplete to #9 W.VEREEN.
- 2-10 SCS41 #42 T.Walker rush for 2 yards loss to the SCS39 (#32 E.Reuben).
- 3-12 SCS39 #14 Q.HILL rush for 21 yards gain to the CLE40 (#27 C.Donnelly), 1ST DOWN.
- 1-10 CLE40 #42 T.Walker rush for 2 yards gain to the CLE38 (#99 G.Williams; #45 S.Allen).
- 2-8 CLE38 #14 Q.HILL sacked for loss of 2 yards to the CLE40 (#54 J.Trotter Jr.).
- 3-10 CLE40 #14 Q.HILL pass incomplete to #7 J.MOODY.
- 4-10 CLE40 #32 D.Roberts punt 40 yards to the CLE00, Touchback.

6 plays, 19 yards, 03:15

Clemson drive starts at 05:21

- 1-10 CLE20 PENALTY CLE False Start (#70 T.Leigh) 5 yards from CLE20 to CLE15. NO PLAY.
- 1-15 CLE15 #18 H.Helms pass complete to #81 D.Swinney for 4 yards to the CLE19 (#24 C.Simmons)
- 2-11 CLE19 #18 H.Helms pass complete to #15 T.Stellato for 12 yards to the CLE31 (#20 R.Ford), 1ST DOWN.
- 1-10 CLE31 #21 D.Rencher rush for 3 yards gain to the CLE34 (#29 A.Smith).
- 2-7 CLE34 #21 D.Rencher rush for 7 yards gain to the CLE41 (#24 C.Simmons; #29 A.Smith), 1ST DOWN.
- 1-10 CLE41 #18 H.Helms pass incomplete to #81 D.Swinney.
- 2-10 CLE41 #18 H.Helms pass incomplete.
- 3-10 CLE41 #18 H.Helms pass incomplete to #89 M.May.
- 4-10 CLE41 #39 A.Swanson punt 42 yards to the SCS17 #86 R.BAILEY return 4 yards to the SCS21 (#45 S.Allen).

7 plays, 21 yards, 02:00

South Carolina St. drive starts at 03:21

- 1-10 SCS21 #42 T.Walker rush for 4 yards gain to the SCS25 (#0 B.Carter)
- 2-6 SCS25 #42 T.Walker rush for 1 yard gain to the SCS26 (#54 J.Trotter Jr.).
- 3-5 SCS26 #14 Q.HILL rush for 1 yard loss to the SCS25 (#14 K.Swint).
- 4-6 SCS25 #32 D.Roberts punt 47 yards to the CLE28 fair catch by #81 D.Swinney at CLE28.

Clemson drive starts at 01:06

- 1-10 CLE28 #19 M.Dukes rush for 2 yards gain to the CLE30 (#35 T.HICKS)
- 2-8 CLE30 #16 W.Taylor rush for 3 yards loss to the CLE27 fumbled by #16 W.Taylor at CLE27 recovered by CLE #16 W.Taylor at CLE27, End Of Play.
- 3-11 CLE27 #16 W.Taylor rush for 8 yards gain to the CLE35 (#28 M.Brunson).

3 plays, 7 yards, 01:06

3 plays, 4 yards, 02:15

		Time		1st Downs			Conve	rsions			
Summary	Score	Poss	R	Р	X	T	3rd	4td	Rushing	Passing	Penalties
South Carolina St.	0	09:49	1	0	0	1	1-5	0-1	12-38	0-4-0-0	1-5
Clemson	0	05:11	1	2	0	3	0-3	0-0	7-23	3-8-1-28	2-10



FOURTH QUARTER								SCS CLE	
Score								0 0	
FIRST DOWNS								1 3	
RUSHES-YARDS (NE	ET)							12-38 7-23	
PASSING YDS (NET)							0 28	
Passes Cmp-Att-Int					0-4-0 3-8-1	3-8-1			
TOTAL OFFENSE P	LAYS-YA	RDS						16-38 15-51	
Fumble Returns-Yard	s							0-0 0-0	
Punt Returns-Yards						1-4 12	12		
Kickoff Returns-Yards						0-0 0-0	0-0		
Interception Returns-	Yards							1-0 0-0	
Punts (Number-Avg)						3-41.3 2-42.0	2-42.0		
Fumbles-Lost						0-0 1-0	1-0		
Penalties-Yards						1-5 2-10	2-10		
Possession Time						09:49 05:11	05:11		
Third-Down Conversion	ons							1 of 5 0 of 3	
Fourth-Down Convers	ions							0 of 1 0 of 0	
Red-Zone Scores-Cha	ances							0-0 0-0	
	SOUT	Н СА	ROLINA	A ST.				CLEMSON	
Rushing	No.	Gain	Loss	Net	TD	Lg	Avg	Rushing No. Gain Loss Net TD Lg	Avg
Quincy HILL	5	31	3	28	0	21	5.6	Darien Rencher 2 10 0 10 0 7	5.0
Tykese Walker	5	7	2	5	0	4	1.0	Michel Dukes 2 7 0 7 0 5	3.5
Kendrell Flowers	1	3	0	3	0	3	3.0	Will Taylor 3 9 3 6 0 8	2.0
Corey FIELDS,Jr.	1	2	0	2	0	2	2.0		
Passing	C-A-	I	Yds	TD	Long		Sack	Passing C-A-I Yds TD Long S	Sack
Corey FIELDS,Jr.	0-2-0)	0	0	0		0	Hunter Helms 2-5-0 16 0 12	0
Quincy HILL	0-2-0)	0	0	0		1	Taisun Phommachanh 1-3-1 12 0 12	0

Receiving	TAR	No.	Yards	YAC	TD	Long	
Will VEREEN	2	0	0	0	0	0	
Yancy WASHINGTON	1	0	0	0	0	0	
Juwan MOODY	1	0	0	0	0	0	
Punting	No.	Yds	Avg	Long	In20	ТВ	
Dyson Roberts	3	124	41.3	47	1	1	
Punt Returns	No.		Yards	TD	L	.ong	
Richard BAILEY	1		4	0		4	
Kick Returns	No.		Yards	TD	L	.ong	
Tackles	UA-A	1	Total	Sack	S	TFL	
Aaron Smith	1-2		3	0.0		0.0	
Chris Simmons	1-1		2	0.0		0.0	
Donte Anthony	1-0		1	0.0		0.0	
Michael Brunson	1-0		1	0.0		0.0	
Qtr Time Scoring Pla	ay						

·								
Passing	C-A-I		'ds TD		Lo	Long		
Hunter Helms	2-5-0		16	0	1	12		
Taisun Phommachanh	1-3-1		12	0	12		0	
Receiving	TAR	No.	Yard	ds	YAC	TD	Long	
Dacari Collins	2	1	12		1	0	12	
Troy Stellato	1	1	12		12	0	12	
Drew Swinney	2	1	4		5	0	4	
Will Brown	1	0	0		0	0	0	
Punting	No.	Yds	Avg		Long	In20	ТВ	
Aidan Swanson	2	84	42.0)	42	0	0	
Punt Returns	No.		Yards		TD	L	Long	
Will Brown	1		-2		0		0	
Kick Returns	No.		Yards		TD	L	Long	
Tackles	UA-A	1	Total		Sacks		TFL	
Jeremiah Trotter Jr.	4-1		5		1.0		1.0	
Sergio Allen	1-2	3			0.0		0.0	
Greg Williams	1-1		2		0.0		0.0	
Barrett Carter	1-0		1		0.0		0.0	
							V-H	

