PNC STATE MEN'S BASKETBALL

2 NATIONAL CHAMPIONSHIPS 27 NCAA TOURNAMENT APPEARANCES 17 CONFERENCE CHAMPIONSHIPS 20 ALL AMERICANS







GAME #33 - THURSDAY. MARCH 9 \ 9:30 PM \ GREENSBORO COLISEUM







(3) CLEMSON TIGERS (22-9. 14-6)

Head Coach: Brad Brownell Record at Clemson: 240-175 (13th Year) Overall Record: 407-260 (21st Year)

Overall Record: 185-105 (9th Year) PACK TRACKS

Head Coach: Kevin Keatts

Record at NC State: 113-77 (6th Year)

- NC State advanced in the ACC Tournament with a dominating wire-to-wire win over Virginia Tech, 97-77, Wednesday night in the second round.
- The Pack shot over 60 percent in both the first and second half and finished 61.9 percent for the game. The 61.9 percent shooting is a program record for field goal percentage in an ACC Tournament game.
- NC State's 97 points are the fourth-most for the Pack in an ACC Tournament game. It's the Pack's most points in an ACC Tournament game since scoring 108 in a triple-overtime 109-108 loss to Maryland on March 1, 1978. The 20-point margin of victory is the largest in the ACC Tournament for NC State since beating Boston College, 78-57, on March 8, 2012.
- NC State finished the game with 19 assists. The 19 assists are the most for NC State in an ACC Tournament game since passing out 19 in an 81-65 win over Wake Forest on March 11, 2005.
- Sophomore guard Terquavion Smith led NC State with 30 points on 11-of-13 shooting in the win. He made five of his seven three-point attempts and added a game-high eight rebounds.
- Graduate guard Jarkel Joiner led NC State continued his strong play with 20 points, 10 assists and seven rebounds. Over the last seven games, Joiner is now averaging 23.0 points, 5.9 rebounds, 5.7 assists and 1.9

PROJECTED NC STATE STARTERS

(based on last game)

TERQUAVION SMITH -4 ■ 165 ■ So. ■ Greenville

PTS	AST	ST	MPG
17.7	4.3	1.5	33.6



SMITH: Second Team All-ACC Selection ... 3rd in ACC in scoring/5th in 3PT made/7th in steals/8th in assists ... Season-high 33 points vs. Coppin State on 12/6 ... Leads team in in points, assists and steals ... Preseason All-ACC First-Team Selection . Averaged 16.3 points per game last season ... Made ACC-best 96 three-pointers.

JARKEL JOINER

0-1	= 100 =	or. – Uxio	ru, iviiss.
ς	RFR	ДСТ	MDG

PTS	REB	AST	MPG
17.3	4.8	3.7	35.8



JOINER: Second Team All-ACC Selection ... 4th in the ACC in scoring/5th in assist-to-turnover ratio ... Named ACC POW on 11/28 and 2/20 ... 29 points in win over UNC on 2/19 ... triple-double on 2/14 at Syracuse ... Grad transfer from Ole Miss ... Led Rebels in scoring at 13.2 points per game last season ... played FR/SO seasons at CSU Bakersfield ... 1st-Team All-WAC as SO

CASEY MORSELL

PTS	6-3 = 200 = Sr. = Pt. Washington REB F6% MPG		
12.0	4.3	46.4	34.8



MORSELL: 3rd ACC in 3PT% (41.1) and 10th 3PT made per game (2.42) ... Career-high 26 points on career-best 6 threes in win over FIU on 11/15 ... Appeared in 30 games, making 20 starts last season ... Avg. 7.2 points & 3.6 rebounds per game ... Ranked 3rd on the team with 35 three-pointers ... Played FR & SO seasons at Virginia ... Originally a 4-star, top-75 recruit in Class of 2019.

GREG GANTT

6-8 ■ 210 ■ R-Jr. ■ Fayetteville

PTS	REB	ST	MPG	
2.0	4.5	0.9	17.7	



GANTT: Made first start of the season on 1/4 vs. Duke ... Grabbed career-high 10 rebounds in win over Wake Forest on 1/28 ... Tied career-high in steals (3) and blocks (2) in win over Duke on 1/4 Was on roster last season, but redshirted due to injuries ... In 2020-21 season, started 7 of 26 games at Providence ... Averaged 4.0 points, 3.1 rebounds and 1.7 assists per game.

DJ BURNS

6-9 ■ 275 ■ Gr. ■ Rock Hill, S.C.

PTS	REB	FG%	MPG
12.8	4.9	56.7	23.0



BURNS: Honorable Mention All-ACC Selection ... Ranks 3rd in ACC in FG % ... Scored career-high 31 points in win over Wake Forest on 1/28 ... Scored in double figures in 15 of last 16 games ... Double-double in NC State debut (10pts/10reb) vs. Austin Peay on 11/7 ... Transfer from Winthrop ... Big South Conference Player of the Year last season ... Avg. 15 pts/4.5 rebs per game.

2022-23 NC STATE SCHEDULE

RECORD	23-9
ACC	12-8
Non-Conference	<u> 10-1</u>
Home	<u> 15-2</u>
Neutral	4-1
Road	<u>4-6</u>

11044		<u></u>
Novembe	er (7-1)	
Nov. 7	Austin Peay	W, 99-50
Nov. 11	Campbell	W, 73-67
Nov. 15	FIU	W, 107-74
Nov. 19	Elon	W, 74-63
Nov. 23	vs. #3/3 Kansas-1	L, 74-80
Nov 24	vs_rv/rv Dayton-1	W 76-64

W, 76-61

W, 85-64

December (4-3)			
Dec. 2	Pitt	L, 60-68	
Dec. 6	Coppin State	W, 94-72	
Dec. 10	at rv/rv Miami	L, 73-80	
Dec. 13	Furman	W, 92-73	
Dec. 17	vs. Vanderbilt-2	W, 70-66	
Dec. 22	Louisville	W, 76-64	
Dec. 30	at Clemson	L, 64-78	

January	(6-1)	
Jan. 4	#16/14 Duke	W, 84-60
Jan. 7	at #rv/rv Virginia Tech	W, 73-69
Jan. 14	#16 /15 Miami	W, 83-81 (ot)
Jan. 17	at Georgia Tech	W, 78-66
Jan. 21	at #rv/rv North Carolina	L, 69-80
Jan. 24	Notre Dame	W, 85-82
Jan. 28	at #rv/rv Wake Forest	W, 79-77

February ((5-4)	
Feb. 1	Florida State	W, 94-66
Feb. 4	Georgia Tech	W, 72-64
Feb. 7	at #8/9 Virginia	L, 50-63
Feb. 11	at Boston College	W, 92-62
Feb. 14	at Syracuse	L, 72-75
Feb. 19	North Carolina	W, 77-69
Feb. 22	Wake Forest	W, 90-74
Feb. 25	Clemson	L, 71-96
Feb. 28	at #rv/rv Duke	L, 67-71

March (1-0)

Nov. 25

Nov. 29

vs. Butler-1

William & Mary

Mar 8	vs. Virginia Tech-3		W, 97-77
Mar 9	vs. Clemson-3	ESPN	9:30 PM

- 1 Battle 4 Atlantis (Paradise Island, Bahamas)
- 2 Legends of Basketball Showcase (Chicago, III.)
- 3 ACC Tournament (Greensboro, N.C.)

ESPN

Play-by-Play	Dan Shulman
Analyst	Jay Bilas
Reporter	Holly Rowe

RADIO (WOLFPACK SPORTS NETWORK)

Play-by-Play	Gary Hahn
Analyst	Tony Haynes

NC STATE COMMUNICATIONS

Director/MBB	Contact	Craig Hammel
Email/Cell	cwhamme2@	@ncsu.edu/317-292-0858

OUICK FACTS

Location	Raleigh, N.C.
Founded	March 7, 1887
Enrollment:	36,304
Nickname:	Wolfpack
Mascot:	Mr. and Ms. WUF
School Colors:	Red (PMS 186) and White
Conference:	Atlantic Coast
Chancellor:	Dr. Randy Woodson
Athletics Director:	Boo Corrigan
Athletics Dept. Phone:	919-515-2101
Basketball Office Phone	:919-515-3134
Ticket Office Phone:	919-865-1510

PNC ARENA

Capacity:	19,772
Record at PNC Arena:	272-117 (.699)
Record at PNC Arena (under Keatts)):66-27 (.710)

MEDIA INFORMATION

Credentials are issued to working members of the media only. Requests should be made online via NC State's application link (https://forms.gle/uefPdwFHcNpQmF228).

Any questions can be sent to Craig Hammel, Director of Athletics Communications.

Head coach Kevin Keatts and select players will regularly conduct media availabilities throughout the season. Email Craig if you'd like to be added to the NC State men's basketball distribution list.

ACC COACHES WEEKLY ZOOM

ACC head basketball coaches will be featured on nine Monday zooms during the 2022-23 season. The season's first teleconference will take place with all 15 coaches on Monday, January 9, 2023. Each coach will have 10 minutes to make an opening statement and answer questions. Email Andy Fledderjohann (afledder@theacc. org) to receive the weekly zoom link.

Kevin Keatts' ACC Zoom Schedule

Monday, Jan. 9 - 10:50 a.m. Monday, Jan. 16 - 10:50 a.m. Monday, Jan. 23 - 10:40 a.m. Monday, Jan. 30 - 10:50 a.m. Monday, Feb. 6 - 10:40 a.m. Monday, Feb. 13 - 12:10 p.m. Monday, Feb. 20 - 10:40 a.m. Monday, Feb. 27 - 10:40 a.m.

ATHLETICS COMMUNICATION STAFF



Craig Hammel (Primary) Email: cwhamme2@ncsu.edu Cell: 317-292-0858 Twitter: @Hammel_Craig



NC STATE NUMERICAL ROSTER

No.	Name	Pos.	Class	Ht.	Wt.	Hometown/High School (Previous College)
0	Terquavion Smith	G	So.	6-4	165	Greenville, N.C./Farmville Central
1	Jarkel Joiner	G	Gr.	6-1	180	Abbeville, Miss./Oxford (Ole Miss)
3	Isaiah Miranda	F	Fr.	7-1	205	Pawtucket, R.I./Southern California Academy
4	LJ Thomas	G	Fr.	6-2	205	Plant City, Fla./Bull Durham Prep (N.C.)
5	Jack Clark	G	Gr.	6-8	200	Cheltenham, Pa./Cheltenham (La Salle)
10	Breon Pass	G	So.	6-0	175	Reidsville, N.C./Reidsville
11	Dusan Mahorcic	F	Gr.	6-10	235	Belgrade, Serbia/Notre Dame College Prep (III.) (Utah)
12	Chase Graham	G	Sr.	6-1	180	Raleigh, N.C./Athens Drive
13	KJ Keatts	G	Fr.	5-10	155	Cary, N.C./Grace Christian School
14	Casey Morsell	G	Sr.	6-3	200	Ft. Washington, Md./St. John's College (Virginia)
20	Alex Nunnally	G	So.	6-2	180	Cary, N.C./Cary Academy
21	Ebenezer Dowuona	F	Jr.	6-11	225	Accra, Ghana/The Heritage School (Ga.)
22	Jordan Snell	G	Fr.	6-2	165	Cary, N.C./Panther Creek
23	Greg Gantt	F	R-Jr.	6-8	210	Fayetteville, N.C./Trinity Christian School (Providence)
24	Ernest Ross	F	So.	6-9	195	Alachua, Fla./Santa Fe
30	DJ Burns	F	Gr.	6-9	275	Rock Hill, S.C./York Preparatory Academy (Winthrop)

COACHING STAFF

Head Coach: Kevin Keatts, 6th Season (Marshall '11)

Assistant Coach: Joel Justus, 1st Season (UNC-Wilmington '04)
Assistant Coach: Kareem Richardson, 1st Season (Evansville '97)

Assistant Coach: Levi Watkins, 1st Season (NC State '05)

Strength and Conditioning Coach: Pat Murphy, 6th Season (UNC-Wilmington '04)

Director of Operations: Steve Snell, 3rd Season (Radford '88)

Director of Player Personnel: Anthony Wright, 6th Season (Maine '99)

Director of Scouting/Quality Control: John Janovsky, 1st Season (Pittsburgh '04)

Video Coordinator: Jackson Hayzlett, 2nd Season (Bowling Green '14)

Assistant Director of Operations: Chris Zupko, 3rd Season (Roanoke College '95)

Assistant Athletic Trainer: Ron Cooper, 4th Season (Daemen College '13)

PRONUNCIATION GUIDE:

Ebenezer **Dowuona** (DUH-WANNA)

Dusan Mahorcic (DUE-SHAWN MUH-HOR-CHICH)

Alex Nunnally (NONE-UH-LEE)

Terquavion (TUR-KWAY-VEE-AHN) Smith

RETURNEES (8)

Ebenezer Dowuona Greg Gantt Chase Graham Casey Morsell Alex Nunnally Breon Pass Ernest Ross Terquavion Smith

NEWCOMERS (8)

DJ Burns Jack Clark Jarkel Joiner KJ Keatts Dusan Mahorcic Isaiah Miranda Jordan Snell

ACC 2022-23 PRESEASON POLL

School	Points
1. North Carolina (90)	1504
2. Duke (2)	1339
3. Virginia (6)	1310
4. Miami (2)	1138
5. Florida State	1064
6. Notre Dame	971
7. Virginia Tech (1)	921
8. Syracuse	700
9. Wake Forest	672
10. NC State	548
11. Clemson	528
12. Louisville	477
13. Boston College	368
14. Pitt	320
15. Georgia Tech	260

2022-23 PRESEASON ALL-ACC FIRST TEAM

Name, School	<u>Votes</u>
Armando Bacot, North Carolina	100
Isaiah Wong, Miami	81
Caleb Love, North Carolina	58
Terquavion Smith, NC State	46
Jeremy Roach, Duke	35

PRESEASON ALL-ACC SECOND TEAM

Name, School	Votes Votes Votes
Jayden Gardner, Virginia	32
Dereck Lively II, Duke	19
Justyn Mutts, Virginia Tech	18
PJ Hall, Clemson	17
RJ Davis, North Carolina	14

ACC PRESEASON PLAYER OF YEAR

Armando Bacot, North Carolina, 82 Isaiah Wong, Miami, 5 Caleb Love, North Carolina, 4 Jeremy Roach, Duke, 3 PJ Hall, Clemson, 2 RJ Davis, North Carolina, 2 Terquavion Smith, NC State, 1

Hunton Cottoon Vinginia Toola

Hunter Cattoor, Virginia Tech, 1 Dariq Whitehead, Duke, 1

ACC PRESEASON FRESHMAN OF YEAR

Dereck Lively II, Duke, 57
Dariq Whitehead, Duke, 25
Tyrese Proctor, Duke, 5
Mark Mitchell, Duke, 3
Tyler Nickel, North Carolina, 2
Jalen Washington, North Carolina, 2
JJ Starling, Notre Dame, 2
Kyle Filipowski, Duke, 2
Prince Aligbe, Boston College, 1
Isaac McKneely, Virginia, 1
Seth Trimble, North Carolina, 1

WRAPPING UP THE REGULAR SEASON

■ The Pack's 22 wins are the most regular season wins for NC State since the 2012-13 team also headed into the ACC Tournament with a 22-9 record. The last time NC State won more than 22 regular season games was when the 1987-88 team entered the ACC Tournament with a 23-6 record.

■ NC State's 12 ACC wins this season are tied for the most in a single season in program history. The Pack has previously won 12 ACC games four times. The 1972-73 and 1973-74 teams went 12-0 in ACC action while the 1954-55 and 1958-59 teams went 12-2 in ACC play.

KEYS TO VICTORY FOR THE PACK

- Win the Opening 20 Minutes: NC State is 20-1 this season when it has the halftime lead, but just 3-8 if it is behind at the half.
- Score 70+ Points: NC State is second in the ACC in scoring, averaging 78.9 points per game. The Pack is 23-4 this season if it scores 70 or more points and is 0-5 if it is held under 70 points.
- Scoring in the Paint: NC State is 15-0 this season when it has more paint points than its opponent, but is 8-9 when its opponent scores more points in the paint.
- Rack Up the Fast Break Points: NC State leads the ACC and ranks fifth in NCAA DI in fast break points, averaging 15.6 per game. The Pack is 20-5 this season if it has double-digit fast break points, but just 3-4 if it has less than 10 fast break points.
- Don't turn it over: NC State continues to rank among the nation's leaders in fewest turnovers per game. The Pack averages just 9.6 turnovers per game to rank fifth in NCAA DI. Twice this season NC State has had just two turnovers in a game. NC State is 22-4 this season when it has the same number or fewer turnovers than its opponent.
- NC State continues to lead the ACC in turnover margin (+3.9), forcing turnovers (13.4) and steals (8.0). In the Pack's wins this season it averages a little more than double the amount of points off turnovers than in losses. In NC State's 23 wins, it averages to turn opponent's turnovers into 18.3 points. In its nine losses, it only averages 9.1 points off turnovers. NC State is 13-0 this season when it has at least 18 points off of opponent turnovers.

NC STATE - CLEMSON SERIES

- Thursday will be the 164th all-time meeting between the two programs with NC State leading the series, 104-59.
- Kevin Keatts has a 4-7 record against Clemson as head coach of NC State, and the Tigers have won five straight games in the series.
- This will be the fourth time in the last seven seasons the two programs have met in the ACC Tournament. NC State is 1-1 against Clemson in the ACC Tournament under Kevin Keatts.
- Last meeting (Feb. 25, 2023): Clemson shot 59.6 percent for the game, including 62.1 percent in the first half, to beat NC State 96-71 inside PNC Arena. The Tigers' shooting percentage is the highest given up by NC State this season. Clemson jumped out to a 19-6 lead and had a 54-29 lead at halftime. DJ Burns led NC State with 24 points. Jarkel Joiner added 16 while Casey Morsell finished with 11 and Terquavion Smith added 10.

JOINER CRUISING AT THE FOUL LINE

■ Jarkel Joiner has made 49 of his last 50 free throws. For the season, Joiner is shooting 85.4 percent from the foul line and has improved that mark to 91.4% (64-of-70) in ACC games. The Oxford, Miss., native has been even better this season in clutch moments. In the final four minutes of regulation or in overtime, Joiner is shooting 92% (46-of-50) from the foul line.

DUSAN MAHORCIC OUT INDEFINITELY

■ Graduate forward Dusan Mahorcic suffered a dislocated right patella in the Dec. 6 win over Coppin State. He had surgery and is out indefinitely. Mahorcic started nine of 10 games for the Pack this season and is averaging 8.7 points and 6.6 rebounds per game. His 64.3 percent field goal shooting leads the team and his 26 offensive rebounds were the most on the team and eighth-most in the ACC at the time of his injury.

Joiner Posts Fifth Triple-Double in Program History

■ Graduate guard Jarkel Joiner recorded his first career triple-double and the fifth in program history on Tuesday night at Syracuse. Joiner scored 15 points, passed out a career-high 11 assists and had a season-high 10 rebounds.

Triple-Doubles in NC State History

Jarkel Joiner	at Syracuse (2/14/23)	15 points, 10 rebounds, 11 assists
Markell Johnson	vs. The Citadel (12/22/19)	11 points, 10 rebounds, 10 assists
Dennis Smith, Jr.	vs. Syracuse (2/1/17)	13 points, 11 rebounds, 15 assists
Dennis Smith, Jr.	vs. Virginia Tech (1/4/17)	27 points, 11 rebounds, 11 assists
Julius Hodae	vs. North Carolina A&T (12/14/02)	11 points, 12 rebounds, 10 assists

NC STATE PLAYER CAREER STATS

(Stats from all stops ii	areer)	
Scoring	Games	Points Points
Jarkel Joiner	146	2026
DJ Burns	122	1538
Terquavion Smith	64	1087
Jack Clark	84	887
Casey Morsell	115	821
Dusan Mahorcic	45	375
Greg Gantt	75	216
Ebenezer Dowuona	68	182
Ernest Ross	46	139
Breon Pass	53	98
LJ Thomas	28	71
Chase Graham	37	19
Jordan Snell	10	4
Alex Nunnally	16	0
KJ Keatts	9	0

Rebounds	Games	Rebounds
DJ Burns	122	520
Jarkel Joiner	146	517
Jack Clark	84	479
Casey Morsell	115	328
Dusan Mahorcic	45	277
Terquavion Smith	64	248
Greg Gantt	75	242
Ebenezer Dowuona	68	183
Ernest Ross	46	105
LJ Thomas	28	62
Breon Pass	53	57
Chase Graham	37	4
Jordan Snell	10	2
Alex Nunnally	16	2
KJ Keatts	9	1

Assists	Camaa	Assists
Assists	Games	<u>Assists</u>
Jarkel Joiner	146	287
Terquavion Smith	64	205
DJ Burns	122	139
Jack Clark	84	119
Casey Morsell	115	90
Greg Gantt	75	60
Dusan Mahorcic	45	49
Breon Pass	53	24
LJ Thomas	28	16
Ernest Ross	46	9
Ebenezer Dowuona	68	7
Chase Graham	37	0
Alex Nunnally	16	0
Jordan Snell	10	0
KJ Keatts	9	0

Steals	Games	Steals
Jarkel Joiner	146	150
Jack Clark	84	100
Casey Morsell	115	95
Terquavion Smith	64	90
DJ Burns	122	70
Greg Gantt	75	54
Dusan Mahorcic	45	27
Ernest Ross	46	17
Ebenezer Dowuona	68	17
Breon Pass	53	16
LJ Thomas	28	14
Chase Graham	37	5
Alex Nunnally	16	0
Jordan Snell	10	0
KJ Keatts	9	0

Blocks	Games	Blocks
Ebenezer Dowuona	68	81
DJ Burns	122	75
Casey Morsell	115	35
Ernest Ross	46	33
Terquavion Smith	64	27
Jack Clark	84	25
Greg Gantt	75	25
Dusan Mahorcic	45	18
Jarkel Joiner	146	12
LJ Thomas	28	3
Breon Pass	53	2
Chase Graham	37	1
Jordan Snell	10	1
Alex Nunnally	16	0
KJ Keatts	9	0

SMITH 4TH-FASTEST ACC PLAYER TO 1000 POINTS IN LAST 25 YEARS

■ Sophomore guard Terquavion Smith is the fourth fastest ACC player to 1,000 career points in the last 25 years. Smith scored his 1,000th career point in his 58th career game (2/11 at Boston College). In the last 25 years the only ACC players to reach 1,000 career points in less games than Smith are a trio of North Carolina players. Tyler Hansbrough scored his 1,000th career point in his 54th game while Rashad McCants and Joseph Forte made it in 56 games.

			NC State	e Career	Scoring List
Rk	Name	Year	GP	Points	
47.	Ben McCauley	2006-09	124	1,138	
48.	John Richter	1957-59	74	1,109	
49.	Terquavion Smith	2021-pres.	64	1,087	

SMITH CLIMBING NC STATE CAREER/SINGLE-SEASON THREE-POINT CHART

■ Sophomore guard Terquavion Smith has moved into a tie for 8th place on the program's all-time career three-point chart. He moved into 10th place in his 58th career game and 9th in his 62nd career game.

		NO	C State	Career Thre	e-Pointers
₹k	Name	Year	GP	3PTFG	
7.	Lakista McCuller	1991-95	111	197	
8.	Terquavion Smith	2021-pres.	64	186	

R

■ Smith also has moved into a tie for seventh on the single-season three-pointers made list. Smith hit 96 as a freshman which rank third on the program's single-season list. Rodney Monroe (three times) and Scott Wood (twice) are the only other players in program history who currently have multiple seasons on the program's top-10 chart.

		NC Sta	ite Sing	le Season	Three-Pointers
Rk	Name	Year	GP	3PTFG	
3.	Terquavion Smith	2021-22	32	96	
4.	Scott Wood	2011-12	36	95	
5.	Ralston Turner	2014-15	36	94	
6.	Tom Gugliotta	1991-92	30	93	
7.	Terquavion Smith	2022-23	32	90	

BURNS MAKING MOST OF OPPORTUNITY

■ DJ Burns has been so dominant in ACC play that it is forgotten that it was Dusan Mahorcic, not DJ Burns that started nine of the first 10 games for NC State this season. Mahorcic dislocated his right patella in the Pack's 10th game of the season (12/6 vs. Coppin State) and since that game Burns has taken off.

	Minutes	Points	FG%	Rebounds	Assists
First 10 Games of Season	16.6	7.4	52.5 (31-59)	3.8 (38)	0.9 (9)
Since Mahorcic was injured (22 Games)	25.5	15.3	57.7 (150-260)	5.5 (120)	1.9 (41)

MORSELL REINVENTING HIMSELF AS DEADEYE SHOOTER

- Senior guard Casey Morsell came to the Pack after two seasons at Virginia. In two years with the Cavaliers, Morsell shot 20.3 percent from three-point range, making 25 treys in 53 career games at Virginia.
- In his first season at NC State, Morsell improved to 35 percent, hitting 35-of-100 threes.
- This year, Morsell ranks third in the ACC in three-point percentage at 41.1 percent and is 10th in the conference in three-pointers made per game with an average of 2.38 an outing.
- Morsell has made more three-pointers this season (76) than he made in his first three collegiate years combined (60).
- In 53 career games at UVA, only had three games with multiple three-pointers made. Has now played in 62 games in an NC State uniform and has made multiple three-pointers in 33 of 62 games with the Pack.

JOINER SAVING HIS BEST FOR LAST

■ Graduate guard Jarkel Joiner has made the most of his fifth and final season of college basketball. The Oxford, Miss., native is averaging career-bests in points (17.3, rebounds (4.8) and assists (3.7) this season. He has made more three-pointers, more free throws and had more steals this season than he has in any prior season. Joiner has played in 146 career games and has scored 2,026 points, grabbed 517 rebounds and passed out 287 assists.

JANUARY TO REMEMBER

- NC State finished the month of January with a 6-1 (.857) record. It's the best winning percentage in the month of January for NC State since the 1988-89 NC State team went 8-1 (.889) in January 1989.
- NC State also won its first two games in February to extend its streak to eight wins in its last nine ACC games. The last time the Pack had that much success in a nine-game conference stretch was when the 1973-74 team went 12-0 in the ACC on its way to a 30-1 record and the National Championship.

2021-22 ACC AWARDS 2021-22 ALL-ACC TEAM FIRST TEAM Name,School **Points** Armando Bacot, North Carolina 380 Alondes Williams, Wake Forest 373 Paolo Banchero, Duke 372 Kameron McGusty, Miami 315 Buddy Boeheim, Syracuse 241 SECOND TEAM Name,School **Points** Keve Aluma, Virginia Tech 192 Dereon Seabron, NC State 166 Wendell Moore Jr., Duke 161 Blake Wesley, Notre Dame 148 Jake LaRavia, Wake Forest 147 THIRD TEAM Name, School **Points** Dane Goodwin, Notre Dame 131 Mark Williams, Duke 119 Isaiah Wong, Miami 119 Jayden Gardner, Virginia 106 Michael Devoe, Georgia Tech 105 HONORABLE MENTION **Points** Name, School Caleb Love, North Carolina PJ Hall, Clemson 72 John Hugley, Pitt 54 Charlie Moore, Miami 42 Brady Manek, North Carolina 38 Kihei Clark, Virginia 22 AJ Griffin, Duke 22 Paul Atkinson Jr., Notre Dame 20 Terquavion Smith, NC State 15 Reece Beekman, Virginia 15 **ALL-DEFENSIVE TEAM** Name, School Votes Mark Williams, Duke 77 Reece Beekman, Virginia 69 Leaky Black, North Carolina 55 Charlie Moore, Miami 45 Wendell Moore Jr., Duke 33 ALL-ROOKIE TEAM Name,School Vo<u>tes</u> Paolo Banchero, Duke Terquavion Smith, NC State 73 Blake Wesley, Notre Dame 72 AJ Griffin, Duke 66 Trevor Keels, Duke ACC PLAYER OF YEAR Alondes Williams, Wake Forest ACC ROOKIE OF THE YEAR Paolo Banchero, Duke **COACH OF THE YEAR** Steve Forbes, Wake Forest DEFENSIVE PLAYER OF THE YEAR Mark Williams, Duke MOST IMPROVED PLAYER Dereon Seabron, NC State SIXTH MAN OF THE YEAR

Matthew Cleveland, Florida State

REPLACE THE LEADING SCORER? NOTHING NEW FOR KEATTS

■ NC State lost its leading scorer from the previous season as Dereon Seabron and his team-best 17.3 points per game is now in the NBA. The loss of the previous season's leading scorer is nothing new for Keatts though, since he became head coach of the Pack in the spring of 2017 he has to replace the team's leading scorer each season.

Replacing Leading Scorer under Keatts

Season	Previous Season Leading Scorer	Leading Scorer That Season
2017-18	Dennis Smith, Jr. (18.1)	Allerik Freeman (16.1)
2018-19	Allerik Freeman (16.1)	Torin Dorn (14.0)
2019-20	Torin Dorn (14.0)	C.J. Bryce (13.3)
2020-21	C.J. Bryce (13.3)	Devon Daniels (16.5)
2021-22	Devon Daniels (16.5)	Dereon Seabron (17.3)
2022-23	Dereon Seabron (17.3)	?

- As a program, NC State has not had a player repeat as scoring leader since C.J. Leslie led the team in scoring in the 2011-12 and 2012-13 seasons.
- One small caveat, while Dereon Seabron did lead the team in scoring last season at 17.3 points per game, Terquavion Smith led the team in scoring in ACC games. The freshman averaged 18.3 points per game in 20 conference games last season while Seabron averaged 16.0 points per game in league competition.

TERQUAVION SMITH NAMED TO FIRST-TEAM PRESEASON ALL-ACC

- NC State sophomore guard Terquavion Smith received 46 votes, the fourth-most of any ACC player, to make the preseason All-ACC First Team.
- Smith averaged 16.3 points per game last season and led the ACC with 96 three-pointers made. He upped his scoring average to 18.3 points in ACC-only contests last season to rank second in the conference in scoring in league contests.
- The Greenville, N.C., native is the first NC State player to make the preseason All-ACC First Team since C.J. Leslie was named Preseason ACC Player of the Year prior to the 2012-13 season.

PACK PICKED 10TH IN THE PRESEASON ACC POLL

■ NC State was picked to finish 10th in the preseason ACC poll that was released a week after the league's annual ACC Tipoff Event. It's the second-worst preseason slot for the Pack in the Kevin Keatts era, but hope is not lost. The only other time NC State was picked in double digits in the preseason poll under Keatts was in 2017-18. That season, the Pack was selected 12th in the preseason poll, but went 11-7 in the ACC and finished in a tie for third place.

PACK GOT OLD

■ After last season ended, Kevin Keatts knew one thing immediately that he wanted to change about next year's team ... he wanted to get older. The Pack went out and did that. NC State signed four transfers, all who are college graduates. DJ Burns (Winthrop), Jack Clark (La Salle), Jarkel Joiner (Ole Miss) and Dusan Mahorcic (Utah) all transferred to NC State in the offseason. Last season, the Pack's eight player rotation for a majority of the season was six underclassmen and just two veterans in junior Casey Morsell and senior Jericole Hellems. The Pack's starting lineup in its final game of last season consisted on a senior, junior, two sophomores and a freshman. In NC State's exhibition contest on Wednesday, the Pack's starting lineup was three graduate transfers (Clark, Joiner, Mahorcic), a senior (Morsell) and a sophomore (Smith).

NO SHORTAGE OF SCORERS

- NC State only returned one double-digit scorer from last season's team (Terquavion Smith 16.3 ppg.), but added three players in DJ Burns (15.0 ppg., at Winthrop), Jack Clark (12.0 ppg., at La Salle) and Jarkel Joiner (13.2 ppg., at Ole Miss) who averaged double digits in scoring last season.
- The Pack is one of four ACC teams that has four players on its team that averaged double figures last season. Miami, Boston College and Virginia also have four players that averaged in double-digits last season.

FOUR 30-POINT SCORERS

- 30-point games are notable enough that NC State lists every 30-point performance in the program's history in the media guide. This year the Pack has four players that have scored 30 or points in a game in their career.
- Terquavion Smith had two 30-point performances last season; 34 at UNC (1/29/22) and 30 at Florida State (3/5/22).
- DJ Burns scored 30 points last season against Mary Baldwin (11/9/21)
- Jack Clark scored 30 points last season vs. Duquesne (3/5/22)
- Jarkel Joiner scored 34 points while a member of the CSU Bakersfield team against
- NC State and Miami are the only teams in the ACC that have four players that have had 30-point performances in their career.

TOP BENCH SCORING PERFORMANCES UNDER KEVIN KEATTS

Opponents	Bench Pts	Result
1. USC Upstate (12/22/18)	62	W, 98-71
2. Pitt (1/12/19)	54	W, 86-80
3. Maryland Eastern Shore (11/10/1	8) 50	W, 94-49
4. The Citadel (12/22/19)	45	W, 83-63
Loyola Maryland (12/28/18)	45	W, 97-64
6. Western Carolina (12/5/18)	44	W, 100-67
7. North Carolina (1/8/19)	43	L, 82-90
8. Saint Peter's (11/20/18)	42	W, 85-57
9. UNC Asheville (11/13/18)	41	W, 100-49
Louisville (3/3/18)	41	W, 76-69

IMPORTANCE OF A DEEP BENCH

■ Injuries last season robbed the Pack of one of its biggest advantages NC State has enjoyed during the Kevin Keatts era ... scoring off the bench. Keatts first four teams at NC State all averaged over 20 points off the bench, but that number dropped to just 12.7 points per game last season. Coming into last season, NC State had outscored the opponent's bench by 850 points in the first four seasons under Keatts. Last season, NC State's bench was outscored by 231 points.

■ Kevin Keatts teams have accounted for 11 of top-21 NC State bench scoring performances since 1999-2000 season, including the top-3. (see chart to left for best bench performances under Keatts).

NC State Bench Scoring

Season	NC State Bench	Opponent Bench	Margin
2017-18	720 (21.8)	523 (15.8)	+197 (+6.0)
2018-19	1,043 (29.0)	574 (15.9)	+469 (+13.1)
2019-20	661 (20.7)	521 (16.3)	+140 (+4.4)
2020-21	526 (21.0)	482 (19.3)	+44 (+1.8)
2021-22	407 (12.7)	638 (19.9)	-231 (-7.2)

PACK HAS BEEN ONE OF ACC'S BEST UNDER KEATTS IN TURNOVER MARGIN

■ In five seasons with Kevin Keatts, NC State has finished second three times, third place once and fourth place once in the ACC in turnover margin. The Pack had a +2.64 turnover margin in 2017-18 and a +3.08 turnover margin in 2018-19. Last season, despite its record, NC State still finished in second place in the conference in turnover margin at +2.66. In the Kevin Keatts era, NC State is 96-44 (68.6%) when it has the same or fewer turnovers than its opponent and just 17-31 when it has more turnovers than its opponent.

DEFENSIVE PRESSURE UNDER KEATTS

■ In the first two seasons under Kevin Keatts, the Pack led the ACC in forcing opponent turnovers and ranked second in the ACC in Keatts fourth season. In his third and fifth seasons, the Pack ranked fifth in forcing opponent turnovers. In his first season with NC State in 2017-18, the Pack forced 487 opponent turnovers, an average of 14.8 per game. In 2018-19, NC State forced 560 turnovers, an average of 15.6 per game. The 560 opponent turnovers are the third-most forced turnovers in program history. In the Kevin Keatts era, NC State is 60-19 (75.9%) when it forces an opponent into 15 or more turnovers.

	Associated Press Top-25 (Week 18)			USA Today Coaches Poll Top-25 (Week 18)			NC State in the Polls			
RK	Team	Record	Pts.	RK	Team	Record	Pts.		AP	USA Today
1.	Houston (58)	29-2	1522	1.	Houston (29)	29-2	771	Preseason	-	-
2.	UCLA (3)	27-4	1452	2.	UCLA	27-4	740	Week 2	-	-
3.	Kansas	25-6	1368	3.	Purdue	26-5	673	Week 3	-	-
4.	Alabama	26-5	1343	4.	Kansas (2)	25-6	666	Week 4	-	-
5.	Purdue	26-5	1274	5.	Alabama	26-5	657	Week 5	-	-
6.	Marquette	25-6	1218	6.	Marquette	25-6	636	Week 6	-	-
7.	Texas	23-8	1100	7.	Texas	23-8	571	Week 7	-	-
8.	Arizona	25-6	1042	8.	Gonzaga	26-5	515	Week 8	-	-
9.	Gonzaga	26-5	1031	9.	Arizona	25-6	494	Week 9	-	-
10.	Baylor	22-9	961	10.	Baylor	22-9	440	Week 10	RV	-
11.	UConn	24-7	847	11.	Virginia	23-6	419	Week 11	RV	RV
12.	Kansas State	23-8	838	12.	Kansas State	23-8	409	Week 12	RV	RV
13.	Virginia	23-6	791	13.	Miami	24-6	381	Week 13	RV	RV
14.	Miami	24-6	761	14.	UConn	24-7	367	Week 14	22	22
15.	Xavier	23-8	641	15.	Xavier	23-8	338	Week 15	23	22
16.	Saint Mary's	25-6	587	16.	Saint Mary's	25-6	336	Week 16	RV	24
17.	Tennessee	22-9	573	17.	Indiana	21-10	280	Week 17	RV	RV
18.	Texas A&M	23-8	507	18.	Texas A&M	23-8	251	Week 18	-	RV
19.	Indiana	21-10	481	19.	Tennessee	22-9	249			
20.	San Diego State	24-6	370	20.	San Diego State	24-6	205			
21.	Duke	23-8	293	21.	Duke	23-8	119			
22.	TCU	20-11	193	22.	Creighton	20-11	118			
23.	Kentucky	21-10	138	23.	TCU	20-11	111			
24.	Creighton	20-11	133	24.	Kentucky	21-10	97			
25.	Missouri	23-8	66	25.	Northwestern	21-10	31			

NC STATE IN ACC RANKINGS (THROUGH 3/4/23)

Individual

Sc	coring
_	_ ~

3. Terquavion Smith 4. Jarkel Joiner

Rebounding 10. Jack Clark

Offensive Rebounding

8. Jack Clark

Field Goal Percentage

3. DJ Burns 16. Jarkel Joiner

Free Throw Percentage

4. Jarkel Joiner

Three-Point Field Goals Per Game

5. Terquavion Smith 10. Casey Morsell

Three-Point Field Goals Percentage

3. Casey Morsell 23. Jarkel Joiner 28. Terquavion Smith

Assists

8. Terguavion Smith 13. Jarkel Joiner

Assist/Turnover Ratio

5. Jarkel Joiner

9. Terquavion Smith

Steals

3. Jack Clark 7. Terguavion Smith

13. Jarkel Joiner

Minutes Played

3. Jarkel Joiner 8. Casey Morsell

Team

Category	Rank	Stat
Scoring Offense	2nd	78.4
Scoring Defense	7th	70.3
Scoring Margin	1st	+8.1
Free Throw %	13th	72.0
Field Goal %	7th	45.0
Field Goal % Defense	10th	44.1
3-Point FG Made/Game	4th	8.5
3-Point FG %	9th	34.8
Offensive Rebounds/Game	2nd	11.6
Rebounding Margin	5th	+2.0
Defensive Rebound %	6th	73.3
Offensive Rebound %	3rd	31.0
Blocked Shots	2nd	4.7
Assists	11th	13.0
Steals	1st	8.1
Turnovers	3rd	9.6
Forcing Turnovers	1st	13.4
Turnover Margin	1st	+3.9
Assist/Turnover Ratio	3rd	1.37

TEROUAVION SMITH SHOOTING PROWESS

■ Terguavion Smith enters his sophomore season as one of the top three-point shooters in college basketball.

■ He led the ACC in three-pointers per game last season at 3.0 per game, knocking down 96 in 32 games. He was one of just three power conference players in the NCAA to average three or more three-pointers per game last season. His 96 three-pointers were the second-most by a freshman in NCAA DI last season.

■ Smith became the first ACC player to lead the league in three-pointers made as a freshman since Duke's J.J. Redick led the conference in the 2002-03 season.

■ Smith upped his shooting in league play, hitting 73 three-pointers in 20 ACC regular season games, an average of 3.65 made threes per game. Smith hit 13 more three-pointers in ACC play than second place Buddy Boeheim of Syracuse.

■ Smith's 96 three-pointers are the third-most in a single-season in program history.

SMITH ... THE PASSER?

17.32

17.26

7.0

56.8

43.6

85.2

36.0

4.4

3.5

2.25

1.5

1.3

35.9

■ After putting his name in the NBA Draft after last season, one of the things scouts told him they wanted to see was Smith's ability to create for others. The Greenville, N.C., native has shown that ability in the preseason. Smith had seven assists in the Pack's secret scrimmage against Davidson on Oct. 22 and passed out six assists against Lees-McRae in the exhibition contest on Nov. 2. Smith's best assist game last season with six at Pitt.

Breon Pass Primed to Break through

■ Many coaches have said that a player makes their biggest improvement from their freshman to sophomore seasons. The thinking behind that is they've now spent a year in a collegiate program and have been around older players that have shown and taught them what it takes to be successful in a college program. In Breon Pass' case, this past year marked the first time in his life that he was solely focused on basketball.

2.74 2.42

■ Pass was a two-sport start at Reidsville (N.C.) high school. He was a four-star recruit in both basketball and football and had numerous Power-5 offers to play wide receiver in college. He was named the 2021 N.C. High School Athletic Association Male Athlete of the Year for his prowess in both sports.

■ Pass played his last official football game on May 8, 2021 when he caught five passes for 88 yards and two touchdowns to be named Most Outstanding Offensive Player as he helped lead Reidsville to the 2A State Championship. 33.2

■ Since May 8, 2021, it has been all basketball for Pass. He appeared in just 25 games and averaged 2.2 points last season, but Pass has shown significant improvement in the offseason and has set himself up to likely be the first guard off the bench for NC State.

GANTT AND ROSS HEALTHY FOR THE PACK

■ It was a tough season last year for two frontcourt players that figure to have big roles for the Pack frontcourt

■ After two years at Providence, Greg Gantt transferred to NC State in the summer of 2021, but the Fayetteville, N.C., native could never get healthy and missed the entire 2021-22 season with injury.

■ Ernest Ross was a freshman last season, who was coming on in early January, he played pivotal minutes late in the Pack's road wins at Virginia Tech and at Louisville, but was lost for the season with a broken ankle he suffered between the Pack's win at Louisville and its game at Duke.

■ The duo is back though and both showed flashes of what they can be in the Pack's exhibition win over Lees-McRae on Nov. 2. Gantt had two dunks while Ross scored 12 points on 6-of-7 shooting and added seven rebounds, including five offensive boards.

NEW FACES ON THE BENCH 34.9

■ NC State head coach Kevin Keatts has an entirely new coaching staff on the bench with him this season. The Pack replaced all three assistant coaches from last season.

Stat Levi Watkins: The former Pack player and staff member returned to NC State this offseason as an assistant [8,4] coach. Watkins played at NC State from 2001-05 and immediately joined the coaching staff at the conclusion 0.3 of his career. He was a video coordinator for three years and director of operations for four years at NC State before leaving the Pack to become an assistant coach at Buffalo, Arizona State and Ole Miss.

■ Kareem Richardson: The former Kansas City head coach is the only assistant coach that has worked with Keatts before. Richardson and Keatts were both assistant coaches at Louisville for the 2012-13 season. Richardson and Keatts were both assistant coaches at Louisville for the 2012-13 season. ardson was the head coach at Kansas City from 2013-19 and was an assistant coach at Clemson last season.

■ Joel Justus: The North Carolina native joined the Pack in June as an assistant coach. Justus grew up in Winston-Salem and played collegiately for UNCW. A long-time assistant coach at Kentucky, Justus comes to NC State after one season as an assistant coach at Arizona State.

PACK TO HONOR 40TH ANNIVERSARY OF 83 CHAMPIONSHIP

■ NC State will honor the 40th anniversary of the 1983 National Championship team throughout the 2022-23 men's basketball season.

■ The Pack will wear special Adidas 1983 throwback uniforms for NC State's annual Heritage Game at 9.6 Reynolds Coliseum on Tuesday, Dec. 6 against Coppin State and on Wednesday, Feb. 22 when the Pack 3.4 hosts Wake Forest at PNC Arena. The game in February against Wake Forest will serve as a reunion for 3.9 the members of the 1983 championship team. The Feb. 22 date was chosen by members of the 1983 team as it allowed the most former players to be able to attend.

	ACC TOUI	RNAN	IENT	OVERALL	RECORD:	74-58	
Date	Site	Seed		nent (Seed)	W/L	Score	Margin
3/4/54	Raleigh, N.C.	4		Carolina (5)	W	52-51	+1
3/5/54	Raleigh, N.C.	4	Duke		W	79-75	+4
3/6/54	Raleigh, N.C.	4		Forest (3)	W	82-80 ot	+2
3/3/55	Raleigh, N.C.	1		son (8)	W	101-76	+25
3/4/55	Raleigh, N.C.	1		Forest (4)	W	85-70	+15
3/5/55	Raleigh, N.C.	1	Duke	(2)	W	87-77	+10
3/1/56	Raleigh, N.C.	1	Clem	son (8)	W	88-84	+4
3/2/56	Raleigh, N.C.	1	Duke	(4)	W	91-79	+12
3/3/56	Raleigh, N.C.	1		e Forest (3)	W	76-64	+12
3/7/57	Raleigh, N.C.	5		Forest (4)	L	57-66	-9
3/6/58	Raleigh, N.C.	2		n Carolina (7)	W	66-61	+5
3/7/58	Raleigh, N.C.	2		Carolina (3)	L	58-64	-6
3/5/59	Raleigh, N.C.	1 1	Virgir	n Carolina (8)	W W	75-72 (ot) 66-63	+3 +3
3/6/59 3/7/59	Raleigh, N.C. Raleigh, N.C.	1		na (3) n Carolina (2)	W	80-56	+3 +24
3/3/60	Raleigh, N.C.	6		land (3)	W	74-58	+16
3/4/60	Raleigh, N.C.	6		Forest (2)	Ľ	66-71	-5
3/2/61	Raleigh, N.C.	3		Carolina (6)	Ē	78-80	-2
3/1/62	Raleigh, N.C.	3	Clem	son (6)	L	67-46	-21
2/28/63	Raleigh, N.C.	5	Clem	son (4)	W	79-78	+1
3/1/63	Raleigh, N.C.	5	Duke	(1)	L	65-82	-17
3/5/64	Raleigh, N.C.	8	Duke		L	44-75	-31
3/4/65	Raleigh, N.C.	2	Virgir		W	106-69	+37
3/5/65	Raleigh, N.C.	2		land (3)	W	76-67	+9
3/6/65	Raleigh, N.C.	2	Duke		W	91-85	+6
3/3/66	Raleigh, N.C.	2	Virgin		W W	86-77	+9
3/4/66 3/5/66	Raleigh, N.C. Raleigh, N.C.	2 2	Duke	n Carolina (6)	VV L	75-62 66-71	+13 -5
3/9/67	Greensboro, N.C.	8		Carolina (1)	L	53-56	-3
3/7/68	Charlotte, N.C.	3		land (6)	W	63-54	+9
3/8/68	Charlotte, N.C.	3	Duke		W	12-10	+2
3/9/68	Charlotte, N.C.	3		Carolina (1)	L	50-87	-37
3/6/69	Charlotte, N.C.	4	Wake	Forest (5)	L	73-81	-8
3/5/70	Charlotte, N.C.	3		land (6)	W	67-57	+10
3/6/70	Charlotte, N.C.	3	Virgir		W	67-66	+1
3/7/70	Charlotte, N.C.	3		Carolina (1)	W	42-39 (2ot)	+3
3/11/71	Greensboro, N.C.	6	Duke	• •	W	68-62	+7
3/12/71	Greensboro, N.C.	6 5		n Carolina (2)	L L	56-69	-13
3/9/72 3/9/73	Greensboro, N.C. Greensboro, N.C.	ວ 1	Duke Virgir	• •	W	60-73 63-51	-13 +12
3/10/73	Greensboro, N.C.	1		land (3)	W	76-74	+2
3/8/74	Greensboro, N.C.	1	Virgir		W	87-66	+21
3/9/74	Greensboro, N.C.	1		land (2)	W	103-100 (ot)	+3
3/6/75	Greensboro, N.C.	4	Virgir		W	91-85	+6
3/7/75	Greensboro, N.C.	4	Mary	land (1)	W	87-85	+2
3/8/75	Greensboro, N.C.	4		Carolina (2)	L	66-70	-4
3/4/76	Landover, Md.	3		nia (6)	L	75-63	-12
3/3/77	Greensboro, N.C.	5		land (4)	W	82-72	+10
3/4/77	Greensboro, N.C.	5 3		n Carolina (1) Hand (6)	L L	56-70	-14
3/1/78 3/1/79	Greensboro, N.C. Greensboro, N.C.	5 6	Virgir	' '	W	108-109 (3ot 82-78) -1 +4
3/2/79	Greensboro, N.C.	6	Duke		Ľ	59-62	-3
2/28/80	Greensboro, N.C.	3	Duke		Ē	62-68	-6
3/5/81	Landover, Md.	7		Carolina (2)	L	54-69	-15
3/5/82	Greensboro, N.C.	4		land (5)	W	40-28	+12
3/6/82	Greensboro, N.C.	4	North	Carolina (1)	L	46-58	-12
3/11/83	Atlanta, Ga.	4		e Forest (5)	W	71-70	+1
3/12/83	Atlanta, Ga.	4		Carolina (1)	W	91-84 (ot)	+7
3/13/83	Atlanta, Ga.	4	Virgir	* *	W	81-78	+3
3/9/84	Greensboro, N.C.	7		land (2)	L W	63-69	-6
3/8/85 3/9/85	Atlanta, Ga. Atlanta, Ga.	3 3		son (6) n Carolina (2)	L VV	70-63 51-57	+7 -6
3/7/86	Greensboro, N.C.	4		nia (5)	Ĺ	62-64	-0 -2
3/6/87	Landover, Md.	6	Duke		Ŵ	71-64 (ot)	+7
3/7/87	Landover, Md.	6		Forest (7)	W	77-73 (2ot)	+4
3/8/87	Landover, Md.	6		Carolina (1)	W	68-67	+1
3/11/88	Greensboro, N.C.	2		son (7)	W	79-72	+7
3/12/88	Greensboro, N.C.	2	Duke		L	71-73	-2
3/10/89	Atlanta, Ga.	1		land (8)	Ļ	49-71	-22
3/9/90	Charlotte, N.C.	6		gia Tech (3)	L	67-76	-9
3/8/91	Charlotte, N.C.	4		gia Tech (5)	W	82-68	+14
3/9/91	Charlotte, N.C. Charlotte, N.C.	4 7	Duke	(1) la State (2)	L L	72-93 80-93	-21 -13
3/12/92 3/11/93	Charlotte, N.C.	9		land (8)	L	55-76	-13 -21
-,, 50							

ACC CHAMPIONSHIPS

Year	Site	Championship Game
1954	Raleigh, N.C.	NC State 82, Wake Forest 80 (ot)
1955	Raleigh, N.C.	NC State 87, Duke 77
1956	Raleigh, N.C.	NC State 76, Wake Forest 64
1959	Raleigh, N.C.	NC State 80, North Carolina 56
1965	Raleigh, N.C.	NC State 91, Duke 85
1970	Charlotte, N.C.	NC State 42, South Carolina 39 (2ot)
1973	Greensboro, N.C.	NC State 76, Maryland 74
1974	Greensboro, N.C.	NC State 103, Maryland 100 (ot)
1983	Atlanta, Ga.	NC State 81, Virginia 78
1987	Landover, Md.	NC State 68, North Carolina 67

VS. OPPONENTS

Boston College1-1
Clemson
Duke 9-17
Florida St
Georgia Tech
Maryland
Miami
North Carolina4-12
Pittsburgh
Virginia
Virginia Tech
South Carolina 4-2
<u>Syracuse</u> 1-1 Total 74-58
IOTal/4-58

NC STATE RECORD BY ROUND, SEED, SITE

IIOOIID, OLLD, OIIL	
Record By Round	
First Round9-8	
Second Round5-3	
Quarterfinals	
Semifinals	
Championship	
Record By Seed	
#1 seed	
#2 seed	
#3 seed	
#4 seed	
#5 seed	
#6 seed8-5	
#7 seed	
#8 seed	
#9 seed1-4	
#10 seed	
#11 seed	
#12 seed1-2	
#13 seed	
#15 seed	
Record By Opponent Seed	
#1 seed	
#2 seed	
#3 seed	
#4 seed	
#5 seed	
#6 seed	
#7 seed	
#8 seed	
#9 seed	
#10 seed	
#11 seed	
#12 seed. 2-2	
#13 seed	
Record By Site	
Raleigh	
Greensboro 26-24	
Charlotte	
Landover, Md	
Atlanta	
Washington, D.C3-2	
Tampa, Fla	
Brooklyn, N.Y	
טוטטאואַוו, ואַ ווייטטוטוויט ווייטטאון, ואַ ווייטטאון ווייטטאואָ	

ACC TOURNAMENT MVP

Ronnie Shavlik, 1955 Vic Molodet, 1956 Lou Pucillo, 1959 Larry Worsley, 1965* Vann Williford, 1970 Tommy Burleson, 1973 Tommy Burleson, 1974 Sidney Lowe, 1983 Vinny Del Negro, 1987

*Renamed the Everett Case Award in 1965.

	0.4		0 (0 . 1)	1010		
Date	Site	Seed	Opponent (Seed)	W/L	Score	<u>Margin</u>
3/10/94	Charlotte, N.C.	9	Clemson (8)	L	63-76	-13
3/9/95	Greensboro, N.C.	8	Duke (9)	L	70-83	-13
3/7/96	Greensboro, N.C.	9	Florida State (8)	W	80-65	+15
3/8/96	Greensboro, N.C.	9	Georgia Tech (1)	L	73-88	-15
3/6/97	Greensboro, N.C.	8	Georgia Tech (9)	W	60-46	+14
3/7/97	Greensboro, N.C.	8	Duke (1)	W	66-60	+6
3/8/97	Greensboro, N.C.	8	Maryland (5)	W	65-58	+7
3/9/97	Greensboro, N.C.	8	North Carolina (3)	L	54-64	-10
3/5/98	Greensboro, N.C.	8	Florida State (7)	W	65-63	+2
3/6/98	Greensboro, N.C.	8	North Carolina (2)	L	46-73	-27
3/5/99	Charlotte, N.C.	5	Wake Forest (4)	W	66-52	+14
3/6/99	Charlotte, N.C.	5	Duke (1)	L	68-83	-15
3/10/00	Charlotte, N.C.	6	Virginia (3)	W	76-65	+11
3/11/00	Charlotte, N.C.	6	Maryland (2)	L	61-64	-3
3/9/01	Atlanta, Ga.	7	Duke (2)	L	61-76	-15
3/8/02	Charlotte, N.C.	4	Virginia (5)	W	92-72	+20
3/9/02	Charlotte, N.C.	4	Maryland (1)	W	86-82	+4
3/10/02	Charlotte, N.C.	4	Duke (2)	L	61-91	-30
3/14/03	Greensboro, N.C.	4	Georgia Tech (5)	W	71-65	+6
3/15/03	Greensboro, N.C.	4	Wake Forest (1)	W	87-83	+4
3/16/03	Greensboro, N.C.	4	Duke (3)	L	77-84	-7
3/12/04	Greensboro, N.C.	2	Florida State (7)	W	78-71	+7
3/13/04	Greensboro, N.C.	2	Maryland (6)	L	82-85	-3
3/10/05	Washington, D.C.	7	Florida State (10)	W	70-54	+16
3/11/05	Washington, D.C.	7	Wake Forest (2)	W	81-65	+14
3/12/05	Washington, D.C.	7	Duke (3)	L	69-76	-7
3/10/06	Greensboro, N.C.	4	Wake Forest (12)	L	71-82	-11
3/8/07	Tampa, Fla.	10	Duke (7)	W	85-80 (ot)	+5
3/9/07	Tampa, Fla.	10	Virginia (2)	W	79-71	+8
3/10/07	Tampa, Fla.	10	Virginia Tech (3)	W	72-64	+8
3/11/07	Tampa, Fla.	10	North Carolina (1)	L	80-89	-9
3/13/08	Charlotte, N.C.	12	Miami (5)	L	50-63	-13
3/12/09	Atlanta, Ga.	10	Maryland (7)	L	69-74	-5
3/11/10	Greensboro, N.C.	11	Clemson (6)	W	59-57	+2
3/12/10	Greensboro, N.C.	11	Florida State (3)	W	58-52	+6
3/13/10	Greensboro, N.C.	11	Georgia Tech (7)	L	54-57	-3
3/10/11	Greensboro, N.C.	10	Maryland (7)	L	67-75	-8
3/8/12	Atlanta, Ga.	5	Boston College (12)	W	78-57	+21
3/9/12	Atlanta, Ga.	5	Virginia (4)	W	67-64	+3
3/10/12	Atlanta, Ga.	5	North Carolina (1)	L	67-69	-2
3/14/13	Greensboro, N.C.	5	Virginia Tech (12)	W	80-63	+17
3/15/13	Greensboro, N.C.	5	Virginia (4)	W	75-56	+19
3/16/13	Greensboro, N.C.	5	Miami (1)	L	71-81	-10
3/13/14	Greensboro, N.C.	7	Miami (10)	W	67-58	+9
3/14/14	Greensboro, N.C.	7	Syracuse (2)	W	66-63	+3
3/15/14	Greensboro, N.C.	7	Duke (3)	L	67-75	-8
3/11/15	Greensboro, N.C.	7	Pittsburgh (10)	W	81-70	+11
3/12/15	Greensboro, N.C.	7	Duke (2)	L	53-77	-24
3/8/16	Washington, D.C.	12	Wake Forest (13)	W	75-72	+3
3/9/16	Washington, D.C.	12	Duke (5)	L	89-92	-3
3/7/17	Brooklyn, N.Y.	13	Clemson (12)	L	61-75	-14
3/7/18	Brooklyn, N.Y.	5	Boston College (12)	L	87-91	-4
3/13/19	Charlotte, N.C.	8	Clemson (9)	W	59-58	-4 +1
3/14/19	Charlotte, N.C.	8	Virginia (1)	L	56-76	-20
3/14/19	Greensboro, N.C.	5	Pitt (13)	W	73-58	-20 +15
3/10/21	Greensboro, N.C.	9	Syracuse (8)	L	68-89	-21
3/8/22	Brooklyn, N.Y.	9 15	Clemson (10)	L	64-70	-21 -6
3/8/23	Greensboro, N.C.	6	Virginia Tech (11)	W	97-77	+20
0/0/20	Greensburg, N.C.	U	virginia 16011(11)	v v	31-11	⊤ 20

NC STATE ACC TOURNAMENT SINGLE-GAME RECORDS

TEAM HIGHS

Points: 108 vs. Maryland (1978)

FGs Attempted: 102 vs. Maryland (1978)

FGs Made: 45 vs. Virginia (1965); vs. Maryland (1978)

Field Goal Pct.: .619 (39-63) vs. Virginia Tech (2023)

3pt FGs Attempted: 28 vs. Duke (1995)

3pt FGs Made: 13 vs. Virginia (2002)

3pt Field Goal Pct.: .722 (13-18) vs. Virginia (2002)

FTs Attempted: 51 vs. Florida State (1996)

FTs Made: 37 vs. Duke (1956)

FT Pct.: 1.000 (22-22) vs. Maryland (1965); (14-14) vs. North Carolina (1987)

Rebounds: 67 vs. Clemson (1955)

Assists: 22 vs. Clemson (1988), Maryland (2002)

TEAM LOWS

Fewest Points: 12 vs. Duke (1968)

Fewest FGs Attempted: 13 vs. Duke (1968)

Fewest FGs Made: 4 vs. Duke (1968)

Lowest FG Pct.: .268 (15-56) vs. Clemson (1962)

Fewest Assists: 0 vs. Duke, 1968

Fewest Rebounds: 12 vs Duke (1968)

Fewest FTs Att.: 5 vs. Duke (1963); vs. Maryland (1973)

Fewest FTs Made: 4 vs. Duke (1968); vs. Maryland (1973); vs. North

Carolina (1977)

Lowest FT Pct.: .389 (7-18) vs. Virginia (1976)

Fewest 3pt FGs Attempted: 3 vs. Clemson (1988)

Fewest 3pt FGs Made: 1 vs. Clemson (1988)

Lowest 3pt FG Pct.: .118 (2-17) vs. Maryland (2011)

INDIVIDUAL

 $\textbf{Points:}\ 38, \ \mathsf{Tommy}\ \mathsf{Burleson}\ \mathsf{vs.}\ \mathsf{Maryland}\ (1974);\ \mathsf{David}\ \mathsf{Thompson}\ \mathsf{vs.}$

Virginia (1975)

FGs Made: 18, Tommy Burleson vs. Maryland (1974)

FGs Attempted: 27, Vann Williford vs. Wake Forest (1969)

Field Goal %: 1.000, Art Jones (7-7) vs. Maryland

Free Throws Made: 13, Julius Hodge vs. Maryland (2004)

Free Throws Attempted: 17, Tiny Pinder vs. Virginia (1979)

Free Throw Percentage: 1.000, Cat Barber (12-12) vs. Pittsburgh (2015)

3pt FGs Made: 7, Scott Wood vs. Virginia (2013)

3pt FGs Attempted: 12, Scott Wood vs. Virginia (2013)

Assists: 12, Lorenzo Brown vs. Virginia Tech (2013)

Blocked Shots: 6, Josh Powell vs. Georgia Tech (2003)

Steals: 9, Justin Gainey vs. Virginia (2000)

Rebounds: 23, John Richter vs. South Carolina (1959)

Minutes Played: 50, Rick Anheuser, Paul Coder, Joe Dunning, Ed Leftwich

and Vann Williford vs. South Carolina (1970)

$\overline{}$	NC CTATE TEAM	I DECOI	DDC CINICI	E C A NA E	FEWEST FREE THROWS			
	NC STATE TEAM	I NEGUI	109 - 9111GF	E GAIVIE	1. North Carolina (3/9/97)	Final	Greensboro, N.C.	4
POI			0.4		North Carolina (3/4/77)	Semi	Greensboro, N.C.	4
Rk.	Opponent (Date) Maryland (3/1/78)	Round Quarter	Site Greensboro, N.C.	<u>Total</u> 108	Maryland (3/10/73)	Final	Greensboro, N.C.	4
1. 2.	Virginia (3/4/65)	Quarter	Raleigh, N.C.	106	Duke (3/8/68)	Semi	Charlotte, N.C.	4
3.	Maryland (3/9/74)	Final	Greensboro, N.C.	103	FREE TURONAL ATTEMATES			
	, , , , ,				FREE THROW ATTEMPTS 1. Florida State (3/7/96)	1st Rd.	Greensboro, N.C.	51
	<u>/EST POINTS</u>				Duke (3/5/54)	Semi	Raleigh, N.C.	51
1.	Duke (3/8/68)	Semi Quarter	Charlotte, N.C. Greensboro, N.C.	12	3. Duke (3/5/55)	Final	Raleigh, N.C.	43
2. 3.	Maryland (3/5/82) South Carolina (3/7/70)	Final	Charlotte, N.C.	40 42			3 ,	
υ.		Tillal	Onariotte, N.O.	72	FEWEST FREE THROW ATTEMP	<u>TS</u>		
VIC.	TORY MARGIN				1. North Carolina (3/9/97)	Final	Greensboro, N.C.	5
1.	Virginia (3/4/65)	Quarter	Raleigh, N.C.	37	Maryland (3/10/73)	Final	Greensboro, N.C.	5
2.	North Carolina (3/7/59)	Final	Raleigh, N.C.	24	Duke (3/1/63)	Semi	Raleigh, N.C.	5
3.	Boston College (3/8/12) Virginia (3/8/74)	1st Rd. Semi	Atlanta, Ga. Greensboro, N.C.	21 21	FREE THROW PERCENTAGE			
	virginia (0/0/14)	OUIII	01001135010,14.0.	21	1. North Carolina (3/8/87)	Final	Landover, Md.	1.000 (14-14)
DEF	EAT MARGIN				North Carolina (3/6/82)	Semi	Greensboro, N.C.	1.000 (6-6)
1.	Duke (3/10/02)	Final	Charlotte, N.C.	30	Maryland (3/5/65)	Semi	Raleigh, N.C.	1.000 (22-22)
2.	North Carolina (3/6/98)	Final	Greensboro, N.C.	27	Duke (3/1/63)	Semi	Raleigh, N.C.	1.000 (5-5)
3.	Duke (3/12/15)	Quarter	Greensboro, N.C.	24				
POI	NTS IN A LOSS				LOWEST FREE THROW PERCEN			
1.	Maryland (3/1/78)	Quarter	Greensboro, N.C.	108	1. North Carolina (3/9/85)	Semi	Atlanta, Ga.	.417 (5-12)
2.	Boston College (3/7/18)	2nd Rd.	Brooklyn, N.Y.	87	2. Virginia (3/9/12)	Quarter	Atlanta, Ga.	.444 (8-18)
3.	Maryland (3/13/04)	Semi	Greensboro, N.C.	82	North Carolina (3/4/77) Duke (3/8/68)	Semi Semi	Greensboro, N.C. Charlotte, N.C.	.444 (4-9) .444 (4-9)
FIFI	.D GOALS				Duke (5/6/00)	Seiiii	Gilariotte, N.G.	.444 (4-3)
1.	Maryland (3/1/78)	Quarter	Greensboro, N.C.	45	3-POINT FIELD GOALS			
	Virginia (3/4/65)	Quarter	Raleigh, N.C.	45	1. Virginia (3/8/02)	Quarter	Charlotte, N.C.	13
3.	Maryland (3/9/74)	Final	Greensboro, N.C.	44	2. Florida State (3/13/92)	Quarter	Charlotte, N.C.	12
FENA	VECT FIELD COALC				Virginia (3/13/83)	Final	Atlanta, Ga.	12
1.	VEST FIELD GOALS Duke (3/8/68)	Semi	Charlotte, N.C.	4				
2.	Maryland (3/5/82)	Quarter	Greensboro, N.C.	9	FEWEST 3-POINT FIELD GOALS		0 1 110	1
3.	North Carolina (3/6/98)	Final	Greensboro, N.C.	13	1. Clemson (3/11/88) 2. Five Times	Quarter	Greensboro, N.C.	1 2
					Z. Tive fillies			2
	D GOAL ATTEMPTS	Ouerter	Greensboro, N.C.	102	3-POINT ATTEMPTS			
1. 2.	Maryland (3/1/78) Clemson (3/3/55)	Quarter Quarter	Raleigh, N.C.	97	1. Florida State (3/13/92)	Quarter	Charlotte, N.C.	33
3.	South Carolina (3/2/61)	Quarter	Raleigh, N.C.	85	2. Wake Forest (3/10/06)	Quarter	Greensboro, N.C.	29
			•		3. Duke (3/9/95)	1st Rd.	Charlotte, N.C.	28
	VEST FIELD GOAL ATTEMPT		01 1 11 0	40	FEWFOLS BOINT ATTEMPTS			
1. 2.	Duke (3/8/68) Virginia Tech (3/10/07)	Semi Semi	Charlotte, N.C. Tampa, Fla.	13 21	FEWEST 3-POINT ATTEMPTS 1. Clemson (3/11/88)	Quarter	Greensboro, N.C.	3
۷.	Maryland (3/5/82)	Quarter	Greensboro, N.C.	21	2. North Carolina (3/8/87)	Final	Landover, Md.	6
			,		Duke (3/6/87)	Quarter	Landover, Md.	6
	D GOAL PERCENTAGE							-
1.	Virginia Tech (3/8/23)	2nd Rd.	Greensboro, N.C. Charlotte, N.C.	.619 (39-63)	3-POINT PERCENTAGE			
2. 3.	Virginia (3/10/00) Duke (3/8/07)	Quarter 1st Rd.	Tampa, Fla.	.610 (25-41) .608 (31-51)	1. Virginia (3/8/02)	Quarter	Charlotte, N.C.	.722 (13-18)
0.	Duke (0/0/0/1	iotitu.	rumpu, riu.	.000 (01 31)	2. Duke (3/12/88)	Semi	Greensboro, N.C.	.625 (5-8)
LOV	VEST FIELD GOAL PERCENT	TAGE			3. Virginia (3/13/83)	Final	Atlanta, Ga.	.545 (12-22)
1.	Clemson (3/1/62)	Quarter	Raleigh, N.C.	.268 (15-56)	LOWEST 3-POINT PERCENTAGE	=		
2.	North Carolina (3/6/98)	Final	Greensboro, N.C.	.283 (13-46)	1. Maryland (3/10/11)	= 1st Rd.	Greensboro, N.C.	.118 (2-17)
3.	North Carolina (3/9/68)	Final	Charlotte, N.C.	.293 (17-58)	2. Miami (3/13/08)	1st Rd.	Charlotte, N.C.	.133 (2-15)
POI	NTS/HALF				3. Virginia (3/14/19)	Quarter	Charlotte, N.C.	.150 (3-20)
1.	Virginia (3/4/65)	Quarter	Raleigh, N.C.	63				
2.	Virginia (3/8/74)	Semi	Greensboro, N.C.	58	<u>REBOUNDS</u>			
3.	Boston College (3/7/18)	2nd Rd.	Brooklyn, N.Y.	56	1. Clemson (3/3/55)	Quarter	Raleigh, N.C.	67
FFV	VEST POINTS/HALF				2. South Carolina (3/2/61)	Quarter	Raleigh, N.C.	63
1.	Duke (3/8/68)	Semi	Charlotte, N.C.	2	South Carolina (3/5/59) Duke (3/5/55)	Quarter Final	Raleigh, N.C. Raleigh, N.C.	63 63
2.	Duke (3/8/68)	Semi	Charlotte, N.C.	10	Duke (3/3/33)	ı ıılaı	maiorym, N.C.	UJ
3.	Maryland (3/5/82)	Quarter	Greensboro, N.C.	13	FEWEST REBOUNDS			
	North Carolina (3/4/54)	Quarter	Raleigh, N.C.	13	1. Duke (3/8/68)	Semi	Charlotte, N.C.	14
FRF	E THROWS				2. Maryland (3/8/97)	Semi	Greensboro, N.C.	20
1.	Duke (3/2/56)	Semi	Raleigh, N.C.	37	3. North Carolina (3/9/97)	Final	Greensboro, N.C.	21
2.	Duke (3/5/55)	Final	Raleigh, N.C.	33				
3.	Virginia (3/1/79)	Quarter	Greensboro, N.C.	32	REBOUND MARGIN	0	Dolo: N.O.	00
					1. South Carolina (3/2/61) Wake Forest (3/3/56)	Quarter Final	Raleigh, N.C. Raleigh, N.C.	23
					3. North Carolina (3/7/59)	Final	Raleigh, N.C.	23 22
					. 5. 115. at out omita (0/1/55)	uı	110101911, 14.0.	

100	SISTS			
1.	Maryland (3/9/02)	Semi	Charlotte, N.C.	22
••	Clemson (3/11/88)	Quarter	Greensboro, N.C.	22
3.	Florida State (3/13/92)	Quarter	Charlotte, N.C.	21
FEV	VEST ASSISTS			
1.	Duke (3/8/68)	Semi	Charlotte, N.C.	0
2.	South Carolina (3/4/66)	Semi	Raleigh, N.C.	3
3.	Duke (3/5/66)	Final	Raleigh, N.C.	4
BLO	CKED SHOTS			
1.	Georgia Tech (3/14/03)	Quarter	Greensboro, N.C.	10
2.	Maryland (3/5/82)	Quarter	Greensboro, N.C.	6
3.	Miami (3/16/13)	Semi	Greensboro, N.C.	5
	Wake Forest (3/11/05)	Quarter	Washington, D.C.	5 5
	Georgia Tech (3/8/91)	Quarter	Charlotte, N.C.	5
STE	ALS			
1.	Florida State (3/5/98)	Semi	Greensboro, N.C.	13
	Florida State (3/7/96)	1st Rd.	Greensboro, N.C.	13
3.	Maryland (3/3/77)	Quarter	Greensboro, N.C.	12
FOU	L <u>S</u>			
1.	Virginia (3/4/65)	Quarter	Raleigh, N.C.	32
2.	Duke (2/28/80)	Quarter	Greensboro, N.C.	31
3.	Virginia (3/1/79)	Quarter	Greensboro, N.C.	29
	Virginia (3/4/76)	Quarter	Landover, Md.	29
	North Carolina (3/9/68)	Final	Charlotte, N.C.	29
	(-, -, -,		•	

OPPONENT TEAM RECORDS - SINGLE GAME

U	FFUNLINI ILAI	VI NEGO	IDVIIC - CUN	L UAIVIL
POII	NTS			
	Opponent (Date)	Round	Site	Total
1.	Maryland (3/1/78)	Quarter	Greensboro, N.C.	109
2.	Maryland (3/9/74)	Final	Greensboro, N.C.	100
3.	Florida State (3/13/92)	Quarter	Charlotte, N.C.	93
	Duke (3/9/91)	Semi	Charlotte, N.C.	93
FIEL	D GOALS			
1.	Maryland (3/9/74)	Final	Greensboro, N.C.	47
2.	Maryland (3/1/78)	Quarter	Greensboro, N.C.	43
3.	Florida State (3/13/92)	Quarter	Charlotte, N.C.	39
FIEL	D GOAL ATTEMPTS			
1.	Duke (3/5/55)	Final	Raleigh, N.C.	102
2.	Duke (3/2/56)	Semi	Raleigh, N.C.	86
3.	Clemson (3/3/55)	Quarter	Raleigh, N.C.	83
FIEL	D GOAL PERCENTAGE			
1.	Duke (3/10/02)	Final	Charlotte, N.C.	.635 (33-52)
2.	Florida State (3/13/92)	Quarter	Charlotte, N.C.	.639 (39-61)
3.	Duke (3/9/91)	Semi	Charlotte, N.C.	.618 (34-55)
	E THROWS			
1.	Wake Forest (3/4/60)	Semi	Raleigh, N.C.	37
2.	Duke (2/28/80)	Quarter	Greensboro, N.C.	34
3.	Clemson (3/1/56)	Quarter	Raleigh, N.C.	30
FRE	E THROW ATTEMPTS			
1.	Wake Forest (3/4/60)	Semi	Raleigh, N.C.	47
2.	Duke (3/2/56)	Semi	Raleigh, N.C.	41
3.	Duke (2/28/80)	Quarter	Greensboro, N.C.	40
	E THROW PERCENTAGE			
1.	North Carolina (3/11/07)	Final	Tampa, Fla.	.958 (23-24)
2.	South Carolina (3/4/66)	Semi	Raleigh, N.C.	.947 (18-19)
3.	Maryland (3/9/02)	Semi	Charlotte, N.C.	.870 (20-23)
	DINT FIELD GOALS			
1.	Syracuse (3/10/21	2nd Rd.	Greensboro, N.C.	14
2.	Duke (3/12/05)	Semi	Washington, D.C.	11
	Florida State (3/12/04)	Quarter	Greensboro, N.C.	11

3-P	OINT FIELD GOAL ATTEMPT	rs .		
1.	Syracuse (3/10/21)	2nd Rd.	Greensboro, N.C.	29
2.	Florida State (3/7/96)	1st Rd.	Greensboro, N.C.	25
3.	Virginia Tech (3/8/23)	2nd Rd.	Greensboro, N.C.	24
<u>3-P0</u>	DINT FIELD GOAL PERCENTA			
1.	North Carolina (3/11/07)	Final	Tampa, Fla.	.600 (6-10)
2.	Maryland (3/12/09)	1st Rd.	Atlanta, Ga.	.563 (9-16)
3.	Georgia Tech (3/8/96)	Quarter	Greensboro, N.C.	.529 (9-17)
DED	OUNDS			
1.	Clemson (3/1/62)	Quarter	Raleigh, N.C.	59
2.	Duke (3/5/55)	Final	Raleigh, N.C.	58
3.	Virginia (3/3/66)	Quarter	Raleigh, N.C.	55
٥.	Virginia (5/5/66)	Quarter	naleigii, N.G.	33
ASS	ISTS			
1.	Duke (3/10/02)	Final	Charlotte, N.C.	24
2.	Florida State (3/13/92)	Quarter	Charlotte, N.C.	23
3.	Four Times		,	20
<u>TUR</u>	NOVERS			
1.	Maryland (3/1/78)	Quarter	Greensboro, N.C.	32
2.	Virginia (3/4/76)	Quarter	Landover, Md.	29
3.	Virginia (3/3/66)	Quarter	Raleigh, N.C.	24
DI O	cvc			
<u>BLU</u>	<u>CKS</u> Maryland (3/11/00)	Semi	Charlotte, N.C.	0
1.	Clemson (3/10/94)	1st Rd.	Charlotte, N.C.	8
3.	Florida State (3/12/10)	Quarter	Greensboro, N.C.	o 7
ა.	Maryland (3/1/78)	Quarter	Greensboro, N.C.	7
	iviai yiaiiu (3/ i/ 10)	Qual tel	dreensbord, N.C.	1
STE	ALS			
1.	Miami (3/13/08)	1st Rd.	Charlotte, N.C.	11
	Georgia Tech (3/14/03)	Quarter	Charlotte, N.C.	11
	Duke (3/10/02)	Final	Charlotte, N.C.	11
	Maryland (3/9/02)	Semi	Charlotte, N.C.	11
			•	

NC STATE	TEAI	M REC	0RI	DS - TOUR	NAM	ENT
POINTS			FR	EE THROWS ATT	EMPTED	
1. 2007 (4 games)		316	1.	1954 (3 games)		110
2. 1956 (3 games)		255	2.	1956 (3 games)		106
3. 1997 (4 games)		245		1955 (3 games)		106
SCORING AVG (MIN. 2	GAMES)		FR	EE THROW PCT (N	ИIN. 2 GAN	IES)
1. 1974 (2 games)		95.0	1.	2004 (2 games)	.818	(36-44)
2. 1965 (3 games)		91.0	2.	1963 (2 games)	.811	(30-37)
1955 (3 games)		91.0	3.	1991 (2-games)	.804	(37-46)
FIELD GOALS MADE			RE	BOUNDS		
1. 1965 (3 games)		109	1.	1955 (3 games)		185
2. 2007 (4 games)		106	2.	1959 (3 games)		169
3. 1975 (3 games)		100	3.	1956 (3 games)		164
FIELD GOALS ATTEM	PTFN		RE	BOUND AVG (MIN	I. 2 GAMES	:)
1. 1955 (3 games)		236	1.	1955 (3 games)		61.7
2. 1959 (3 games)		215	2.	1959 (3 games)		56.3
3. 1954 (3 games)		213	3.	1956 (3 games)		54.7
FIELD GOAL PCT (MIN	2 CAME	c)	AS	SISTS		
1. 2007 (4 games)		<u>37</u> 106-191)	1.			55
2. 1979 (2 games)		4 (49-90)		2002 (3 games)		55
3. 1974 (2 games)		(81-150)	3.	2013 (3 games)		48
3-POINTERS MADE			TU	IRNOVERS		
1. 2002 (3 games)		30	1.	2007 (4 games)		61
2. 2005 (3 games)		26	2.			50
2003 (3 games)		26	3.			45
3-POINTERS ATTEMF	TED		RI	OCKS		
1. 2005 (3 games)	TED	71	1.	2003 (3 games)		15
2. 1997 (4 games)		70	2.			10
3. 2002 (3 games)		61		2005 (3 games)		10
3. 2002 (3 gaines)		01	4.	-		9
3-POINT FG PCT (MIN	. 2 GAME	s)				
1. 1988 (2 games)	.545	(6-11)	_	EALS		
2. 2002 (3 games)	.492	(30-61)	1.			28
3. 1991 (2 games)	.481	(13-27)	3.	1997 (4 games) 2012 (3 games)		28 26
FREE THROWS MADE	:		3.	2012 (3 gaines)		20
1. 1956 (3 games)	=	81				
2. 2007 (4 games)		80				
3. 1955 (3 games)		79				
. 3			1			
NIC CTATE	בואום	MIDIT	A I I	DECODING	CINIC	VIE .

NC STATE INDIVIDUAL RECORDS - SINGLE GAME

POI	NTS			
Rk.	Name	Opponent	Round	Pts.
1.	David Thompson	Virginia (3/6/75)	Quarter	38
	Tommy Burleson	Maryland (3/9/74)	Final	38
3.	David Thompson	Virginia (3/8/74)	Semi	37
FIEL	.D GOALS			
Rk.	Name	Opponent	Round	FG
1.	Tommy Burleson	Maryland (3/9/74)	Final	18
2.	David Thompson	Virginia (3/8/74)	Semi	16
3.	Larry Worsley	Duke (3/6/65)	Final	14
	Lou Pucillo	South Carolina (3/6/58)	Quarter	14
FIEL	D GOAL ATTEMPTS			
Rk.	Name	Opponent	Round	FGA
1.	Van Williford	Wake Forest (3/6/69)	Quarter	27
2.	David Thompson	Virginia (3/8/74)	Semi	26
3.	Hawkeye Whitney	Duke (2/28/80)	Quarter	24
	David Thompson	Maryland (3/9/74)	Finals	24
	Tommy Burleson	Duke (3/9/72)	Quarter	24

1K.	Name	Opponent	Round	3FGN
١.	Scott Wood	Virginia (3/15/13)	Quarter	-
2.	Scott Wood	Miami (3/16/13)	Semi	(
	Scott Wood	Florida State (3/12/10)	Quarter	(
ŀ.	7 Players Tied	(last T. Smith 2023)	2nd. Rd.	!
-P(OINT FIELD GOAL ATTEN	<u>MPTS</u>		
k.	Name	Opponent	Round	3FG <i>F</i>
	Scott Wood	Virginia (3/15/13)	Quarter	1:
	Ilian Evtimov	Florida State (3/10/05)	1st Rd.	1
	Scott Wood	Miami (3/16/13)	Semi	10
	Scott Wood	Florida State (3/12/10)	Quarter	10
	Cameron Bennerman	Wake Forest (3/10/06)	Quarter	10
	C.C. Harrison	North Carolina (3/6/98)	Quarter	10
	Danny Strong	Florida State (3/7/96)	1st Rd.	1
RF	E THROWS			
	Name	Opponent	Round	FTN
	Julius Hodge	Maryland (3/13/04)	Semi	1
	Tiny Pinder	Virginia (3/1/79)	Quarter	1
	David Thompson	Virginia (3/6/75)	Quarter	1
RE	E THROW ATTEMPTS			
	Name	Opponent	Round	FT/
	Tiny Pinder	Virginia (3/1/79)	Quarter	1
	Kenny Inge	Florida State (3/5/98)	Quarter	1
3.	J.J. Hickson	Miami (3/13/08)	1st Rd.	1
	Julius Hodge	Maryland (3/13/04)	Semi	1
	David Thompson	Virginia (3/6/75)	Quarter	1
	·	v ii giiila (0, 0, 7 0)	Quartor	
	<u>BOUNDS</u> Name	Opponent	Round	Rebs
	John Richter	South Carolina (3/5/59)	Quarter	23
1	Konny Carr			2
	Kenny Carr Ronnie Shavlik	Maryland (3/3/77) Duke (3/5/55)	Quarter Finals	2
	Ronnie Shavlik			
SSA	Ronnie Shavlik	Duke (3/5/55)	Finals	2
488 8k.	Ronnie Shavlik <u>SISTS</u> Name	Duke (3/5/55) Opponent	Finals Round	2 Asts
188 Rk.	Ronnie Shavlik SISTS Name Lorenzo Brown	Duke (3/5/55) Opponent Virginia Tech (3/14/13)	Finals Round 1st Rd.	2 Asts 1
ASS Rk.	Ronnie Shavlik <u>SISTS</u> Name	Duke (3/5/55) Opponent	Finals Round	2 Asts 1 1
ASS Rk.	Ronnie Shavlik SISTS Name Lorenzo Brown Markell Johnson Jarkel Joiner	Duke (3/5/55) Opponent Virginia Tech (3/14/13) Pitt (3/11/20)	Round 1st Rd. 2nd Rd.	2 Asts 1 1
1455 1. 2. 3.	Ronnie Shavlik SISTS Name Lorenzo Brown Markell Johnson Jarkel Joiner	Opponent Virginia Tech (3/14/13) Pitt (3/11/20) Virginia Tech (3/8/23)	Round 1st Rd. 2nd Rd.	Asts 1 1
ASS Rk.	Ronnie Shavlik SISTS Name Lorenzo Brown Markell Johnson Jarkel Joiner	Opponent Virginia Tech (3/14/13) Pitt (3/11/20) Virginia Tech (3/8/23) Opponent	Round 1st Rd. 2nd Rd. 2nd Rd.	Asts 1 1 1 Blks
\SS Rk. - 2. 3. 3. 4.	Ronnie Shavlik SISTS Name Lorenzo Brown Markell Johnson Jarkel Joiner DCKS Name Josh Powell	Opponent Virginia Tech (3/14/13) Pitt (3/11/20) Virginia Tech (3/8/23) Opponent Georgia Tech (3/14/03)	Round 1st Rd. 2nd Rd. 2nd Rd.	Asts 1 1 1 Blks
NSS Rk.	Ronnie Shavlik SISTS Name Lorenzo Brown Markell Johnson Jarkel Joiner DCKS Name	Opponent Virginia Tech (3/14/13) Pitt (3/11/20) Virginia Tech (3/8/23) Opponent	Round 1st Rd. 2nd Rd. 2nd Rd. Round Quarter	Asts 1 1 1 Blks
ASS Rk.	Ronnie Shavlik SISTS Name Lorenzo Brown Markell Johnson Jarkel Joiner DCKS Name Josh Powell Kevin Thompson	Opponent Virginia Tech (3/14/13) Pitt (3/11/20) Virginia Tech (3/8/23) Opponent Georgia Tech (3/14/03) Georgia Tech (3/8/91)	Round 1st Rd. 2nd Rd. 2nd Rd. Round Quarter Quarter	Asts 1 1 1 Blks
Rk. . 2. 3. 3. 3. 4. 4. 4. 4. 4. 4. 4. 4. 4. 4	Ronnie Shavlik SISTS Name Lorenzo Brown Markell Johnson Jarkel Joiner DCKS Name Josh Powell Kevin Thompson Thurl Bailey	Opponent Virginia Tech (3/14/13) Pitt (3/11/20) Virginia Tech (3/8/23) Opponent Georgia Tech (3/14/03) Georgia Tech (3/8/91) Maryland (3/5/82)	Round 1st Rd. 2nd Rd. 2nd Rd. Round Quarter Quarter Quarter	Asts 1 1 1 Blks
ASS Rk. 	Ronnie Shavlik SISTS Name Lorenzo Brown Markell Johnson Jarkel Joiner DCKS Name Josh Powell Kevin Thompson Thurl Bailey SALS Name	Opponent Virginia Tech (3/14/13) Pitt (3/11/20) Virginia Tech (3/8/23) Opponent Georgia Tech (3/14/03) Georgia Tech (3/8/91) Maryland (3/5/82) Opponent	Round 1st Rd. 2nd Rd. 2nd Rd. Round Quarter Quarter	Asts 1 1 1 Blks
ASS Rk. BLO Rk. 	Ronnie Shavlik SISTS Name Lorenzo Brown Markell Johnson Jarkel Joiner DCKS Name Josh Powell Kevin Thompson Thurl Bailey	Opponent Virginia Tech (3/14/13) Pitt (3/11/20) Virginia Tech (3/8/23) Opponent Georgia Tech (3/14/03) Georgia Tech (3/8/91) Maryland (3/5/82) Opponent Virginia (3/10/00)	Round 1st Rd. 2nd Rd. 2nd Rd. Round Quarter Quarter Quarter	Asts 1: 1 1 1: Blks Stis
ASS Rk. 	Ronnie Shavlik SISTS Name Lorenzo Brown Markell Johnson Jarkel Joiner DCKS Name Josh Powell Kevin Thompson Thurl Bailey SALS Name Justin Gainey	Opponent Virginia Tech (3/14/13) Pitt (3/11/20) Virginia Tech (3/8/23) Opponent Georgia Tech (3/14/03) Georgia Tech (3/8/91) Maryland (3/5/82) Opponent Virginia (3/10/00) Florida State (3/5/98)	Round 1st Rd. 2nd Rd. 2nd Rd. Round Quarter Quarter Quarter Quarter Semi	Asts 1 1 1 Blks
ASS Rk. 1. 3. BLO Rk. 1.	Ronnie Shavlik SISTS Name Lorenzo Brown Markell Johnson Jarkel Joiner DCKS Name Josh Powell Kevin Thompson Thurl Bailey EALS Name Justin Gainey C.C. Harrison Lorenzo Brown	Opponent Virginia Tech (3/14/13) Pitt (3/11/20) Virginia Tech (3/8/23) Opponent Georgia Tech (3/14/03) Georgia Tech (3/8/91) Maryland (3/5/82) Opponent Virginia (3/10/00) Florida State (3/5/98) Boston College (3/8/12)	Round 1st Rd. 2nd Rd. 2nd Rd. Round Quarter Quarter Quarter Quarter Semi 1st Rd.	
ASS Rk.	Ronnie Shavlik SISTS Name Lorenzo Brown Markell Johnson Jarkel Joiner DCKS Name Josh Powell Kevin Thompson Thurl Bailey EALS Name Justin Gainey C.C. Harrison	Opponent Virginia Tech (3/14/13) Pitt (3/11/20) Virginia Tech (3/8/23) Opponent Georgia Tech (3/14/03) Georgia Tech (3/8/91) Maryland (3/5/82) Opponent Virginia (3/10/00) Florida State (3/5/98)	Round 1st Rd. 2nd Rd. 2nd Rd. Round Quarter Quarter Quarter Quarter Semi	Asts 1 1 1 Blks
ASS Rk.	Ronnie Shavlik SISTS Name Lorenzo Brown Markell Johnson Jarkel Joiner OCKS Name Josh Powell Kevin Thompson Thurl Bailey SALS Name Justin Gainey C.C. Harrison Lorenzo Brown Javier Gonzalez Ishua Benjamin	Opponent Virginia Tech (3/14/13) Pitt (3/11/20) Virginia Tech (3/8/23) Opponent Georgia Tech (3/14/03) Georgia Tech (3/8/91) Maryland (3/5/82) Opponent Virginia (3/10/00) Florida State (3/5/98) Boston College (3/8/12) Florida State (3/12/10)	Round 1st Rd. 2nd Rd. 2nd Rd. Round Quarter Quarter Quarter Semi 1st Rd. Quarter	Asts 1 1 1 Blks
ASS Rk. BLO Rk. 	Ronnie Shavlik SISTS Name Lorenzo Brown Markell Johnson Jarkel Joiner DCKS Name Josh Powell Kevin Thompson Thurl Bailey EALS Name Justin Gainey C.C. Harrison Lorenzo Brown Javier Gonzalez	Opponent Virginia Tech (3/14/13) Pitt (3/11/20) Virginia Tech (3/8/23) Opponent Georgia Tech (3/14/03) Georgia Tech (3/8/91) Maryland (3/5/82) Opponent Virginia (3/10/00) Florida State (3/5/98) Boston College (3/8/12) Florida State (3/12/10) Duke (3/9/95)	Round 1st Rd. 2nd Rd. 2nd Rd. Round Quarter Quarter Quarter Semi 1st Rd. Quarter	Asts 1 1 1 Blks
STE	Ronnie Shavlik SISTS Name Lorenzo Brown Markell Johnson Jarkel Joiner OCKS Name Josh Powell Kevin Thompson Thurl Bailey SALS Name Justin Gainey C.C. Harrison Lorenzo Brown Javier Gonzalez Ishua Benjamin	Opponent Virginia Tech (3/14/13) Pitt (3/11/20) Virginia Tech (3/8/23) Opponent Georgia Tech (3/14/03) Georgia Tech (3/8/91) Maryland (3/5/82) Opponent Virginia (3/10/00) Florida State (3/5/98) Boston College (3/8/12) Florida State (3/12/10)	Round 1st Rd. 2nd Rd. 2nd Rd. Round Quarter Quarter Quarter Semi 1st Rd. Quarter 1st Rd.	Asts 1 1 1 Blks Stis
ASS Rk. 1. 2. 3. BLO Rk. 1. 2.	Ronnie Shavlik SISTS Name Lorenzo Brown Markell Johnson Jarkel Joiner OCKS Name Josh Powell Kevin Thompson Thurl Bailey SALS Name Justin Gainey C.C. Harrison Lorenzo Brown Javier Gonzalez Ishua Benjamin	Opponent Virginia Tech (3/14/13) Pitt (3/11/20) Virginia Tech (3/8/23) Opponent Georgia Tech (3/14/03) Georgia Tech (3/8/91) Maryland (3/5/82) Opponent Virginia (3/10/00) Florida State (3/5/98) Boston College (3/8/12) Florida State (3/12/10) Duke (3/9/95)	Round 1st Rd. 2nd Rd. 2nd Rd. Round Quarter Quarter Quarter Semi 1st Rd. Quarter 1st Rd. Round	Asts 1 1 1 Blks Stls Stls 5
STE	Ronnie Shavlik SISTS Name Lorenzo Brown Markell Johnson Jarkel Joiner OCKS Name Josh Powell Kevin Thompson Thurl Bailey SALS Name Justin Gainey C.C. Harrison Lorenzo Brown Javier Gonzalez Ishua Benjamin NUTES Name Rick Anheuser Paul Coder	Opponent Virginia Tech (3/14/13) Pitt (3/11/20) Virginia Tech (3/8/23) Opponent Georgia Tech (3/14/03) Georgia Tech (3/8/91) Maryland (3/5/82) Opponent Virginia (3/10/00) Florida State (3/5/98) Boston College (3/8/12) Florida State (3/12/10) Duke (3/9/95) Opponent South Carolina (3/7/70) South Carolina (3/7/70)	Round 1st Rd. 2nd Rd. 2nd Rd. Round Quarter Quarter Quarter Semi 1st Rd. Quarter 1st Rd. Round Finals	2 Asts 1 1 1 1 1
STE	Ronnie Shavlik SISTS Name Lorenzo Brown Markell Johnson Jarkel Joiner OCKS Name Josh Powell Kevin Thompson Thurl Bailey SALS Name Justin Gainey C.C. Harrison Lorenzo Brown Javier Gonzalez Ishua Benjamin SUTES Name Rick Anheuser	Opponent Virginia Tech (3/14/13) Pitt (3/11/20) Virginia Tech (3/8/23) Opponent Georgia Tech (3/14/03) Georgia Tech (3/8/91) Maryland (3/5/82) Opponent Virginia (3/10/00) Florida State (3/5/98) Boston College (3/8/12) Florida State (3/12/10) Duke (3/9/95) Opponent South Carolina (3/7/70)	Round 1st Rd. 2nd Rd. 2nd Rd. Round Quarter Quarter Quarter Semi 1st Rd. Quarter 1st Rd. Round Finals Finals	2 Asts 1: 1 1 1 1 1 1 1 1 1 1 1 1 1 1 1 1 1 1

NC State's Record When At Home15-2
On the Road4-6
Neutral4-1
OT Game
Night Game (after 6 p.m.)
Lead at Halftime20-1
Trail at Halftime3-8
Tied at Halftime
Scores 100+ Points1-0
Scores 90+ Points
Scores 70+ Points
Scores 60+ Points23-8
Scores less than 60 Points0-1
Opponent scores 100+ Points
Opponent scores 90+ Points0-1
Opponent scores 80+ Points
Opponent scores 70+ Points8-7 Opponent scores 60+ Points22-9
Opponent scores less than 60 Points1-0
Games decided by 1 point
Games decided by 5 points or less5-2
Games decided by 6-9 points
Games decided by 10-19 points
Landaudith Fundauden
Leads with 5 minutes to play
Tied with 5 minutes to play
Shoots 50% or better7-0
Shoots between 40-49%
Shoots under 40% 0-5
Opponent shoots 50% or better5-1
Opponent shoots between 40-49%11-7 Opponent shoots under 40%7-1
Shoots 30% or better from 3-point
Shoots under 30% from 3-point5-6
Opponent shoots 30% or better from 3-point 13-5
Opponent shoots under 30% from 3-point 10-4
Shoots 70% or better from the FT line14-4
Shoots between 60-69% from the FT line5-3
Shoots under 60% from the FT line4-2 Opponent shoots 70% or better from the FT line11-9
Opponent shoots between 60-69% from the FT line 6-0
Opponent shoots under 60% from the FT line 6-0
Commits 15 or more turnovers3-0
Commits fewer than 15 turnovers
Forces 15+ turnovers
Has fewer or same number of turnovers22-4
Outrebounds opponent18-3
Outrebounded by opponent4-6
Ties opponents in rebounding1-0
November7-1
December4-3
January6-1
February 5-4 March 1-0
Monday1-0
Tuesday6-3
Wednesday4-1
Thursday2-0
Friday2-2 Saturday
Sunday 1-0

Opponent		Sta	arting Lineups			Result
Austin Peay	Joiner	Smith	Morsell	Clark	Mahorcic	W, 99-50
Campbell	Joiner	Smith	Morsell	Clark	Mahorcic	W, 73-67
FIU	Joiner	Smith	Morsell	Clark	Mahorcic	W, 107-74
Elon	Joiner	Smith	Morsell	Clark	Mahorcic	W, 74-63
vs. Kansas	Joiner	Smith	Morsell	Clark	Mahorcic	L, 74-80
vs. Dayton	Joiner	Smith	Morsell	Clark	Mahorcic	W, 76-64
vs. Butler	Joiner	Smith	Morsell	Clark	Mahorcic	W, 76-61
William & Mary	Joiner	Smith	Morsell	Clark	Burns	W, 85-64
Pitt	Joiner	Smith	Morsell	Clark	Mahorcic	L, 60-68
Coppin State	Joiner	Smith	Morsell	Clark	Mahorcic	W, 94-72
at Miami	Joiner	Smith	Morsell	Clark	Burns	L, 73-80
Furman	Joiner	Smith	Morsell	Clark	Burns	W, 93-72
vs. Vanderbilt	Joiner	Smith	Morsell	Clark	Burns	W, 70-66
Louisville	Joiner	Smith	Morsell	Clark	Burns	W, 76-64
at Clemson	Joiner	Smith	Morsell	Clark	Burns	L, 64-78
Duke	Joiner	Smith	Morsell	Gantt	Dowuona	W, 84-60
at Virginia Tech	Joiner	Smith	Morsell	Gantt	Dowuona	W, 73-69
Miami	Joiner	Smith	Morsell	Gantt	Dowuona	W, 83-81 (OT)
at Georgia Tech	Joiner	Smith	Morsell	Gantt	Burns	W, 78-66
at North Carolina	Joiner	Smith	Morsell	Gantt	Burns	L, 69-80
Notre Dame	Joiner	Smith	Morsell	Gantt	Burns	W, 85-82
at Wake Forest	Joiner	Smith	Morsell	Gantt	Burns	W, 79-77
Florida State	Joiner	Smith	Morsell	Gantt	Burns	W, 94-66
Georgia Tech	Joiner	Smith	Morsell	Gantt	Burns	W,72-64
at Virginia	Joiner	Smith	Morsell	Gantt	Burns	L, 50-63
at Boston College	Joiner	Smith	Morsell	Gantt	Burns	W, 92-62
at Syracuse	Joiner	Smith	Morsell	Gantt	Burns	L, 72-75
North Carolina	Joiner	Smith	Morsell	Gantt	Burns	W, 77-69
Wake Forest	Joiner	Smith	Morsell	Gantt	Burns	W, 90-74
Clemson	Joiner	Smith	Morsell	Gantt	Burns	L, 71-96
at Duke	Joiner	Smith	Morsell	Gantt	Burns	L, 67-71
vs. Virginia Tech	Joiner	Smith	Morsell	Gantt	Burns	W, 97-77

Starting Lineups W-L 9-5 Burns, 0 7-2 Clark, Ju 4-2 Burns, 0 3-0 Downor Burns, Gantt, Joiner, Morsell, Smith Clark, Joiner, Mahorcic, Morsell, Smith Burns, Clark, Joiner, Morsell, Smith Dowuona, Gantt, Joiner, Morsell, Smith

M	larn	in.	of \	/ic	torv/	/Def	eat
W	ıaı u		UI 1	716	LUI V/	DE	cal

	1	2	3	4	5	6	7	8	9	10	11-15	16-19	20-24	25+
Wins	-	1	1	2	-	1	-	2	-	-	5	2	5	4
Losses	_	-	1	1	-	1	1	1	_	-	3	-	-	1

Most First Ha	ılf Poin	ts	Most Second	oints					
NC State 57 vs. FIU (11/15/22)			NC State	50	2x; last vs. FIU (11/15/22)				
Opponents	54	Clemson (2/25/23)	Opponents	51	Virginia Tech (3/8/23)				
Fewest First	Half Po	ints	Fewest Seco	nd Half	f Points				
NC State	20	at Virginia (2/7/23)	NC State	30	2x; last at Virginia (2/7/23)				
Opponents	21	Austin Peay (11/7/22)	Opponents	28	2x; last by Wake Forest (2/22/2				

Largest Margin of Victory **Largest Halftime Lead**

					•
NC State	28	vs. Austin Peay (11/7/22)	NC State	49	vs. Austin Peay (11/7/22)
Opponents	25	Clemson (2/25/23)	Opponents	25	Clemson (12/30/22)

How Scored First	Points	Scored First Point	
Three-Pointer	14	Terquavion Smith	13
Jumper	7	DJ Burns	7
Layup	6	Jack Clark	4
Free Throw	2	Jarkel Joiner	4
Hook Shot	2	Ebenezer Dowuona	1
Dunk	1	Greg Gantt	1
		Dusan Mahorcic	1
		Casey Morsell	1

INDIVIDUAL	POIN	TS-R	EBOUN	IDS-ASSI	ISTS
				_	

	I UII	IIO M	LUUUIIUL	וככוז־ו	51575										
	DJ	Jack	Ebenezer	Greg	Chase	Jarkel	KJ	Dusan	Casey	Alex	Breon	Ernest	Terquavion	Jordan	LJ
	Burns	Clark	Dowuona	Gantt	Graham	Joiner	Keatts	Mahorcic	Morsell	Nunnally	Pass	Ross	Smith	Snell	Thomas
Austin Peay	10-10-0	15-7-2	0-1-0	DNP	3-1-0	18-3-8	0-0-0	8-5-0	10-3-3	0-1-0	0-0-1	6-1-0	26-3-5	3-0-0	0-1-1
Campbell	4-2-2	10-10-3	2-1-0	DNP	DNP	17-6-3	DNP	9-4-0	8-5-0	DNP	2-0-1	2-2-0	19-2-6	DNP	DNP
FIU .	3-4-1	2-0-1	0-2-0	0-3-1	0-1-0	26-3-5	DNP	12-8-1	26-4-0	0-0-0	7-1-4	4-5-0	15-4-6	0-0-0	12-2-2
Elon	4-0-1	21-10-2	DNP	DNP	DNP	7-3-4	DNP	9-13-0	15-7-1	DNP	0-0-0	2-0-0	16-1-5	DNP	0-5-2
vs. Kansas	8-5-0	5-3-0	DNP	DNP	DNP	17-7-0	DNP	4-9-2	21-8-2	DNP	0-1-1	0-0-0	19-3-3	DNP	DNP
vs. Dayton	10-2-1	10-9-1	0-0-0	DNP	0-0-0	27-3-0	0-0-0	9-4-0	8-6-3	0-0-0	DNP	1-1-1	11-3-6	0-0-0	0-1-0
vs. Butler	14-3-1	10-8-0	DNP	DNP	DNP	15-2-3	DNP	13-6-1	8-3-1	DNP	4-0-0	2-3-0	10-5-5	DNP	0-1-2
William & Mary	2-3-1	12-6-1	0-1-0	2-3-0	0-0-0	11-4-6	0-0-0	12-9-3	23-3-0	0-0-0	0-3-0	2-1-0	13-5-7	1-0-0	7-3-0
•	13-6-0	2-9-1		3-4-0	DNP	1-6-2	DNP	9-3-1	9-2-1	DNP	DNP	3-0-0	15-6-4	DNP	5-1-0
Pitt			0-0-0												
Coppin State	6-3-2	3-10-5	1-0-0	DNP	0-1-0	29-5-1	0-1-0	2-5-4	7-5-2	0-0-0	3-2-0	8-1-0	33-5-7	0-0-0	2-2-0
at Miami	16-8-2	3-5-1	0-0-1	0-4-0	DNP	26-4-4	DNP	INJ	7-2-0	DNP	0-0-0	2-5-1	19-4-7	DNP	DNP
Furman	7-5-2	15-4-2	1-5-0	0-2-1	0-0-0	10-4-6	0-0-0	INJ	17-3-0	0-0-0	4-1-0	0-3-0	24-5-5	0-1-0	14-5-0
vs. Vanderbilt	18-9-3	7-8-0	0-1-0	DNP	DNP	12-5-2	DNP	INJ	15-3-1	DNP	0-0-0	2-3-0	16-4-5	DNP	0-3-0
Louisville	17-5-1	14-9-6	2-2-0	DNP	DNP	13-2-2	DNP	INJ	15-6-0	DNP	DNP	0-1-0	14-2-5	DNP	1-2-3
at Clemson	5-6-0	7-11-3	9-2-0	DNP	DNP	6-4-5	DNP	INJ	13-7-0	DNP	0-1-0	3-1-0	21-3-3	DNP	0-1-0
Duke	18-1-1	INJ	4-4-0	4-5-1	0-0-0	21-6-9	0-0-0	INJ	8-10-0	0-0-0	2-0-0	0-2-0	24-2-0	0-0-0	3-4-3
at Virginia Tech	10-3-1	INJ	2-4-0	1-9-1	DNP	21-8-0	DNP	INJ	15-3-2	DNP	0-2-0	0-0-0	22-5-3	DNP	2-3-0
Miami	13-9-7	INJ	2-1-0	7-6-0	DNP	11-3-3	DNP	INJ	8-1-2	DNP	0-0-0	17-9-0	20-3-2	DNP	5-3-0
at Georgia Tech	10-6-3	INJ	DNP	2-5-0	DNP	19-8-3	DNP	INJ	12-9-1	DNP	0-1-0	8-2-3	25-3-5	DNP	2-2-0
at North Carolina		INJ	2-1-0	0-5-0	DNP	18-4-3	DNP	INJ	12-3-0	DNP	0-0-0	7-4-1	12-1-1	DNP	0-4-1
Notre Dame	14-4-3	INJ	7-1-0	0-2-0	DNP	28-6-1	DNP	INJ	11-3-1	DNP	2-3-0	6-3-1	17-3-6	DNP	0-2-1
at Wake Forest	31-9-1	INJ	0-0-0	0-10-1	DNP	17-3-4	DNP	INJ	7-2-0	DNP	0-0-0	3-6-0	16-2-1	DNP	5-4-0
Florida State	15-4-3	INJ	4-4-0	5-6-0	0-0-0	14-5-2	0-0-0	INJ	10-7-2	0-1-0	3-2-0	4-2-0	32-5-3	0-0-0	7-2-0
Georgia Tech	24-8-2	INJ		5-4-0	DNP	5-4-1	DNP	INJ	17-5-1	DNP	0-2-0	16-7-0	5-3-10	DNP	0-1-0
•			0-0-0												
at Virginia	8-6-1	INJ	0-6-0	0-9-0	DNP	5-6-6	DNP	INJ	18-3-1	DNP	0-0-0	0-3-0	19-2-4	DNP	0-0-0
at Boston College		6-4-1	0-1-0	2-4-0	0-0-0	26-6-6	0-0-0	INJ	16-3-1	0-0-0	0-1-0	5-1-0	17-1-6	0-1-0	2-5-0
at Syracuse	15-3-4	15-8-1	2-2-0	0-3-0	DNP	15-10-11	DNP	INJ	9-5-2	DNP	0-1-0	2-1-0	14-7-3	DNP	0-1-0
North Carolina	18-3-1	6-8-2	0-3-0	0-2-0	DNP	29-1-1	DNP	INJ	12-7-1	DNP	DNP	0-3-1	12-4-3	DNP	0-0-0
Wake Forest	21-6-1	7-3-1	0-0-0	2-3-0	DNP	29-4-2	DNP	INJ	10-4-1	DNP	3-0-0	3-4-1	13-4-3	DNP	2-2-1
Clemson	24-6-0	INJ	0-1-0	4-6-0	0-0-0	16-5-4	DNP	INJ	11-2-0	DNP	2-0-0	4-4-0	10-3-5	DNP	0-2-0
at Duke	13-5-2	13-7-0	0-1-0	2-2-0	DNP	26-8-1	DNP	INJ	1-3-1	DNP	4-2-0	0-0-0	8-5-2	DNP	DNP
vs. Virginia Tech	3-1-2	11-1-0	11-5-0	4-2-3	0-0-0	20-7-10	0-0-0	INJ	6-2-1	0-0-0	6-0-0	4-4-0	30-8-3	0-0-0	2-0-0
Points Leader*	Se	eason	Career		Blocks I	eader*	Seas	eon	Career	10_	Rebound	le	Season	Care	er
Terquavion Smit		13	24			r Dowuo			28		k Clark	13	3	7	GI
Jarkel Joiner	"	11	11		Ernest R		11		11		san Maho	rcic	1	5	
DJ Burns		7	7			ion Smith			10		kel Joine		i	3	
Casey Morsell		3	4		DJ Burn		9		9		Burns		2	3	
Jack Clark													_		
			2			Inreall	6		7	liro	n Gantt		1	1	
		2	2		Casey N		6		7		g Gantt sev Morse	ell	1 1	1 1	
Rehounds Leade	r* Se	2			Casey N Jack Cla	ırk	2		2		g Gantt sey Morse	ell	1 1		
Rebounds Leade	er* Se	2 eason	Career		Casey M Jack Cla Dusan N	ırk Nahorcic	2		2	Cas	sey Morse		1	1	er
DJ Burns	er* Se	2 eason 9	Career 9		Casey N Jack Cla Dusan N Greg Ga	rk Nahorcic ntt	2 2 1		2 2 1	Cas					er
DJ Burns Jack Clark	er* Se	2 eason 9 8	Career 9 8		Casey M Jack Cla Dusan M Greg Ga Breon P	ark Nahorcic ntt ass	2 2 1 1		2 2 1 1	Cas 20 +	Rebound		1 Season	1 Care	
DJ Burns Jack Clark Casey Morsell	er* Se	2 eason 9 8 3	Career 9 8 6		Casey N Jack Cla Dusan N Greg Ga	ark Nahorcic ntt ass	2 2 1		2 2 1	Cas 20+ 10+	Rebound Assists	ls	1 Season Season	1 Care Care	
DJ Burns Jack Clark Casey Morsell Greg Gantt		2 eason 9 8 3 5	Career 9 8 6 5		Casey N Jack Cla Dusan N Greg Ga Breon P LJ Thom	ark Mahorcic ntt ass ass	2 2 1 1 1		2 2 1 1	Cas 20+ 10+ Jar	Rebound Assists kel Joine	ls r	1 Season	1 Care	
DJ Burns Jack Clark Casey Morsell Greg Gantt Terquavion Smit	h	2 eason 9 8 3 5 2	Career 9 8 6 5		Casey M Jack Cla Dusan M Greg Ga Breon P LJ Thom	ark Mahorcic ntt ass las	2 2 1 1 1 Seas	son	2 2 1 1 1 Career	Cas 20+ 10+ Jar	Rebound Assists	ls r	1 Season Season	1 Care Care	
DJ Burns Jack Clark Casey Morsell Greg Gantt Terquavion Smit Ebenezer Down	h ona	2 eason 9 8 3 5 2	Career 9 8 6 5 5		Casey M Jack Cla Dusan M Greg Ga Breon P LJ Thom 10+ Poir Jarkel J	ark Mahorcic ntt ass aas ats oiner	2 2 1 1 1 Seas	son 7	2 2 1 1 1 2 Career 95	Cas 20+ 10+ Jar Ter	Rebound Assists kel Joine quavion S	is r Smith	Season Season 2 1	Care Care 2 1	er
DJ Burns Jack Clark Casey Morsell Greg Gantt Terquavion Smit	h ona	2 eason 9 8 3 5 2	Career 9 8 6 5		Casey M Jack Cla Dusan M Greg Ga Breon P LJ Thom 10+ Poir Jarkel J DJ Burn	ark Mahorcic ntt ass aas ats oiner	2 2 1 1 1 Sea s	son 7	2 2 1 1 1 Career	Cas 20+ 10+ Jar Ter Dou	Rebound Assists kel Joine	is r Smith	1 Season Season	1 Care Care	er
DJ Burns Jack Clark Casey Morsell Greg Gantt Terquavion Smit Ebenezer Dowu Dusan Mahorcio	h ona	2 eason 9 8 3 5 2 1 4	Career 9 8 6 5 4 4		Casey M Jack Cla Dusan M Greg Ga Breon P LJ Thom 10+ Poir Jarkel J DJ Burn	ark Mahorcic ntt ass aas oiner s ion Smith	2 2 1 1 1 Sea s	son 7 2	2 2 1 1 1 5 Career 95 75	Cas 20+ 10+ Jar Ter Dou Jac	Rebound Assists kel Joine quavion S	is r Smith	Season Season 2 1 Season	Care Care 2 1 Care	er
DJ Burns Jack Clark Casey Morsell Greg Gantt Terquavion Smit Ebenezer Dowu Dusan Mahorcic Jarkel Joiner	h ona	2 eason 9 8 3 5 2 1 4 3	Career 9 8 6 5 4 4 3		Casey M Jack Cla Dusan M Greg Ga Breon P LJ Thom 10+ Poir Jarkel J DJ Burn Terquav	ark Mahorcic ntt ass as oiner s ion Smith	2 2 1 1 1 Seas 27 22 30	son 7 2)	2 2 1 1 1 1 Career 95 75 53	Cas 20+ 10+ Jar Ter Dou Jac DJ	Rebound Assists kel Joine quavion S uble-Doul k Clark	r Smith bles	Season 2 1 Season 2 1	Care Care 2 1 Care 5	er
DJ Burns Jack Clark Casey Morsell Greg Gantt Terquavion Smit Ebenezer Dowu Dusan Mahorcid Jarkel Joiner Ernest Ross	h ona	2 9 8 3 5 2 1 4 3	Career 9 8 6 5 5 4 4 3 1		Casey M Jack Cla Dusan M Greg Ga Breon P LJ Thom 10+ Poir Jarkel J DJ Burn Terquav Jack Cla Casey M	ark Mahorcic ntt ass as oiner s ion Smith	2 2 1 1 1 Seas 27 22 30	son 7 2 2 1	2 2 1 1 1 2 Career 95 75 53 43	Cas 20+ 10+ Jar Ter Doi Jac DJ Jar	Rebound Assists kel Joine quavion S uble-Doul k Clark Burns	r Smith bles r	Season 2 1 Season 2 2 2 2	Care Care 2 1 Care 5 3	er
DJ Burns Jack Clark Casey Morsell Greg Gantt Terquavion Smit Ebenezer Dowu Dusan Mahorcid Jarkel Joiner Ernest Ross	h ona ;	2 9 8 3 5 2 1 4 3	Career 9 8 6 5 5 4 4 3 1		Casey M Jack Cla Dusan M Greg Ga Breon P LJ Thom 10+ Poir Jarkel J DJ Burn Terquav Jack Cla Casey M Dusan M	ark Mahorcic ntt ass las oiner s ion Smith ark Morsell	2 2 2 1 1 1 1 1 1 1 1 1 1 1 1 1 1 1 1 1	son 7 2 2 1	2 2 1 1 1 Career 95 75 53 43 33 17	Cas 20+ 10+ Jar Ter Doi Jac DJ Jar	Rebound Assists kel Joine quavion S uble-Doul ck Clark Burns kel Joine	r Smith bles r	Season 2 1 Season 2 2 2 2	1 Care 2 1 Care 5 3 3	er
DJ Burns Jack Clark Casey Morsell Greg Gantt Terquavion Smit Ebenezer Down Dusan Mahorcio Jarkel Joiner Ernest Ross LJ Thomas	h ona ;	2 eason 9 8 3 5 2 1 4 3 1	Career 9 8 6 5 4 4 1		Casey M Jack Cla Dusan M Greg Ga Breon P LJ Thom 10+ Poir Jarkel J DJ Burn Terquav Jack Cla Casey M Dusan M	ark Mahorcic ntt ass ias oiner s ion Smith ark Morsell Mahorcic er Dowuo	2 2 2 1 1 1 1 1 1 1 1 1 1 1 1 1 1 1 1 1	son 7 2))	2 2 1 1 1 Career 95 75 53 43 33 17	Cas 20+ 10+ Jar Ter Doi Jac DJ Jar Dus	Rebound Assists kel Joine quavion S uble-Doul ck Clark Burns kel Joine	r Smith bles r proic	Season 2 1 Season 2 2 2 2	1 Care 2 1 Care 5 3 3	er er
DJ Burns Jack Clark Casey Morsell Greg Gantt Terquavion Smit Ebenezer Down Dusan Mahorcio Jarkel Joiner Ernest Ross LJ Thomas Assists Leader*	h ona ;	2 eason 9 8 3 5 2 1 4 3 1 1 eason	Career 9 8 6 5 5 4 4 4 3 3 1 1 1 Career		Casey M Jack Cla Dusan M Greg Ga Breon P LJ Thom 10+ Poir Jarkel J DJ Burn Terquav Jack Cla Casey M Dusan M Ebeneze	ark Mahorcic ntt ass ids oiner s oiner s in Smith ark Morsell Mahorcic er Dowuo	2 2 1 1 1 1 Seas 27 22 30 31 120 33 31	son 7 2))	2 2 1 1 1 Career 95 75 53 43 33 17	Cas 20+ 10+ Jar Doi Jac DJ Jar Dus	Rebound Assists kel Joine quavion S uble-Doul ck Clark Burns kel Joine san Maho	r Smith bles r proic	Season 2 1 Season 2 2 2 2 2 2	Care 2 1 Care 5 3 3 2	er er
DJ Burns Jack Clark Casey Morsell Greg Gantt Terquavion Smit Ebenezer Dowu Dusan Mahorci Jarkel Joiner Ernest Ross LJ Thomas Assists Leader* Terquavion Smit	h ona ;	2 eason 9 8 3 5 2 1 4 3 1 1 eason 21	Career 9 8 6 5 5 4 4 3 1 1 Career 29		Casey M Jack Cla Dusan M Greg Ga Breon P LJ Thom 10+ Poir Jarkel J DJ Burn Terquav Jack Cla Casey M Dusan M Ebeneze Ernest R LJ Thom	ark Mahorcic ntt ass ass its oiner s ion Smith ark Horsell Mahorcic ar Downo ioss as	2 2 1 1 1 20 33 11 20 3 ana 1 20	son 7 2))	2 2 1 1 1 Career 95 75 53 43 33 17 3	Cas 20+ 10+ Jar Dou Jac DJ Jar Dus	Rebound Assists kel Joine quavion S uble-Doul k Clark Burns kel Joine san Maho	r Smith bles r procic	Season 2 1 Season 2 2 2 Season 1	Care 2 1 Care 5 3 2 Care 2	er er
DJ Burns Jack Clark Casey Morsell Greg Gantt Terquavion Smit Ebenezer Dowu Dusan Mahorcic Jarkel Joiner Ernest Ross LJ Thomas Assists Leader* Terquavion Smit Jarkel Joiner	h ona ;	2 eason 9 8 3 5 2 1 4 3 1 1 eason 21	Career 9 8 6 5 5 4 4 3 1 1 1 Career 29 10		Casey M Jack Cla Dusan M Greg Ga Breon P LJ Thom 10+ Poir Jarkel J DJ Burn Terquav Jack Cla Casey M Dusan M Ebeneze Ernest R	ark Mahorcic ntt ass ass its oiner s ion Smith ark Horsell Mahorcic ar Downo ioss as	2 2 1 1 1 20 33 11 20 3 ana 1 20	son 7 2) 	2 2 1 1 1 Career 95 75 53 43 33 17 3	Cas 20+ 10+ Jar Dou Jac DJ Jar Dus	Rebound Assists kel Joine quavion S uble-Doul k Clark Burns kel Joine san Maho	r Smith bles r procic	Season 2 1 Season 2 2 2 2 2 2	Care 2 1 Care 5 3 2 Care 2	er er
DJ Burns Jack Clark Casey Morsell Greg Gantt Terquavion Smit Ebenezer Dowu Dusan Mahorci Jarkel Joiner Ernest Ross LJ Thomas Assists Leader* Terquavion Smit Jarkel Joiner DJ Burns	h ona : Se	2 eason 9 8 3 5 2 1 4 3 1 1 eason 21 10 3	Career 9 8 6 5 5 4 4 3 1 1 Career 29 10 3		Casey M Jack Cla Dusan M Greg Ga Breon P LJ Thom 10+ Poir Jarkel J DJ Burn Terquav Jack Cla Casey M Dusan M Ebeneze Ernest R LJ Thom	ark Mahorcic ntt ass ass its oiner s oin Smith irk lorsell Mahorcic or Downo oss ass	2 2 2 1 1 1 1 1 1 1 1 1 1 1 1 1 1 1 1 1	son 7 2) 	2 2 1 1 1 1 Career 95 75 53 43 33 17 3 2 2 2 Career	Cas 20+ 10+ Jar Dou Jac DJ Jar Dus	Rebound Assists kel Joine quavion S uble-Doul k Clark Burns kel Joine san Maho lle-Doubl kel Joine	r Smith bles r procic	Season 2 1 Season 2 2 2 Season 1	Care 2 1 Care 5 3 2 Care 2	er er
DJ Burns Jack Clark Casey Morsell Greg Gantt Terquavion Smit Ebenezer Dowu Dusan Mahorcic Jarkel Joiner Ernest Ross LJ Thomas Assists Leader* Terquavion Smit Jarkel Joiner DJ Burns Jack Clark	h ona : Se	2 eason 9 8 3 5 2 1 4 3 1 1 eason 21 10 3	Career 9 8 6 5 5 4 4 3 1 1 Career 29 10 3 1		Casey M Jack Cla Dusan M Greg Ga Breon P LJ Thom 10+ Poir Jarkel J DJ Burn Terquav Jack Cla Casey M Dusan M Ebeneze Ernest R LJ Thom	ark Mahorcic ntt ass ass ats oiner s oiner s ion Smith ark Norsell Mahorcic er Dowuo ooss ass	2 2 2 1 1 1 1 1 1 1 1 1 1 1 1 1 1 1 1 1	son 7 2 3 1 1 3 5 5 5 7	2 2 1 1 1 1 Career 95 75 53 43 33 17 3 2 2 2 Career	Cas 20+ 10+ Jar Tere Dou Jac DJ Jar Dus Trip Jar Fre OT)	Rebound Assists kel Joine quavion S uble-Doul k Clark Burns kel Joine san Maho lle-Doubl kel Joine	r Smith bles r procic	Season 2 1 Season 2 2 2 Season 1	Care 2 1 Care 5 3 2 Care 2	er er er
DJ Burns Jack Clark Casey Morsell Greg Gantt Terquavion Smit Ebenezer Dowu Dusan Mahorcic Jarkel Joiner Ernest Ross LJ Thomas Assists Leader* Terquavion Smit Jarkel Joiner DJ Burns Jack Clark Ebenezer Dowu	h ona : Se	2 eason 9 8 3 5 2 1 4 3 1 1 eason 21 10 3	Career 9 8 6 5 5 4 4 3 1 1 Career 29 10 3 1 1		Casey M Jack Cla Dusan M Greg Ga Breon P LJ Thom 10+ Poir Jarkel J DJ Burn Terquav Jack Cla Casey M Dusan M Ebeneze Ernest R LJ Thom	ark Mahorcic ntt ass its oiner s oiner s oin Smith Mahorcic er Downo ioss as oiner ion Smith	2 2 2 1 1 1 1 1 1 1 1 1 1 1 1 1 1 1 1 1	son 7 2)))) son 2	2 2 1 1 1 1 Career 95 75 53 43 33 17 3 2 2 2 Career	Cas 20+ 10+ Jar Tere Dou Jac DJ Jar Dus Trip Jar Fre OT) Bre	Rebound Assists kel Joine quavion S uble-Doul k Burns kel Joine san Maho ble-Doubl kel Joine e Throws	r Smith bles r preic es r	Season 2 1 Season 2 2 2 Season 1 Season 1 1 4 Minutes 2-2	Care 2 1 Care 5 3 2 Care 2 of 2nd H	er er er lalf (&
DJ Burns Jack Clark Casey Morsell Greg Gantt Terquavion Smit Ebenezer Dowu Dusan Mahorci Jarkel Joiner Ernest Ross LJ Thomas Assists Leader* Terquavion Smit Jarkel Joiner DJ Burns Jack Clark Ebenezer Dowu Breon Pass Steals Leader*	h ona : Se h	2 eason 9 8 3 5 2 1 4 3 1 1 eason 21 10 3 1	Career 9 8 6 5 5 4 4 3 1 1 Career 29 10 3 1 1 1 Career		Casey M Jack Cla Dusan M Greg Ga Breon P LJ Thom 10+ Poir Jarkel J DJ Burn Terquav Jack Cla Casey M Dusan M Ebeneze Ernest R LJ Thom 20+ Poir Jarkel J Terquav DJ Burn Jack Cla	ark Mahorcic ntt ass its oiner s ion Smith ark Mahorcic ir Dowuo loss ias its oiner ion Smith s irk	2 2 2 1 1 1 1 1 1 1	son 7 2))) son 2	2 2 1 1 1 1 Career 95 75 53 43 33 17 3 2 2 2 Career 35 23 16 5	Cas 20+ 10+ Jar Terr Dou Jac DJ Jar Dus Trip Jar Fre OT) Bre Jar	Rebound Assists kel Joine quavion S uble-Doul k Burns kel Joine san Maho ble-Doubl kel Joine	r Smith bles r preic es r	Season 2 1 Season 2 2 1 Season 2 2 2 Season 1 I 4 Minutes 2-2 46-50	1 Care 2 1 Care 5 3 3 2 Care 2 of 2nd H	er er laif (&
DJ Burns Jack Clark Casey Morsell Greg Gantt Terquavion Smit Ebenezer Dowur Dusan Mahorcid Jarkel Joiner Ernest Ross LJ Thomas Assists Leader* Terquavion Smit Jarkel Joiner DJ Burns Jack Clark Ebenezer Dowur Breon Pass Steals Leader* Terquavion Smit	h ona : Se h	2 eason 9 8 3 5 2 1 4 3 1 1 eason 21 10 3 1	Career 9 8 6 5 5 4 4 3 1 1 Career 29 10 3 1 1 1 Career 26		Casey M Jack Cla Dusan M Greg Ga Breon P LJ Thom 10+ Poir Jarkel J DJ Burn Terquav Jack Cla Casey M Dusan M Ebeneze Ernest R LJ Thom 20+ Poir Jarkel J Terquav DJ Burn Jack Cla Casey M	ark Mahorcic ntt ntts oiner s oiner s ion Smith Alahorcic or Dowuo loss las uts oiner s oiner s loss las uts oiner s oiner oiner s oiner	2 2 2 1 1 1 1 1 1 1 1 1 1 1 1 1 1 1 1 1	son 7 2))) son 2	2 2 1 1 1 1 Career 95 75 53 43 33 17 3 2 2 2 Career 35 23 16 5 4	Cas 20+ 10+ Jar Terr Doi Jac DJ Jar Dus Trip Jar Fre OT) Bre Jar Jac	Rebound Assists kel Joine quavion S uble-Doul k Clark Burns kel Joine san Maho ble-Doubl kel Joine e Throws kel Joine kel Joine kel Joine	r Smith bles r preic es r	1 Season 2 1 Season 2 2 2 2 Season 1 1 4 Minutes 2-2 46-50 5-6	1 Care 2 1 Care 5 3 3 2 Care 2 of 2nd H 1.00 .920 .833	er er laif (&
DJ Burns Jack Clark Casey Morsell Greg Gantt Terquavion Smit Ebenezer Dowur Dusan Mahorcic Jarkel Joiner Ernest Ross LJ Thomas Assists Leader* Terquavion Smit Jarkel Joiner DJ Burns Jack Clark Ebenezer Dowur Breon Pass Steals Leader* Terquavion Smit Casey Morsell	h ona : Se h	2 eason 9 8 3 5 2 1 4 3 1 1 eason 14 9	Career 9 8 6 5 5 4 4 3 1 1 Career 29 10 3 1 1 1 Career 26 16		Casey M Jack Cla Dusan M Greg Ga Breon P LJ Thom 10+ Poir Jarkel J DJ Burn Terquav Jack Cla Casey M Dusan M Ebeneze Ernest R LJ Thom 20+ Poir Jarkel J Terquav DJ Burn Jack Cla Casey M	ark Mahorcic ntt ass its oiner s ion Smith ark Mahorcic ir Dowuo loss ias its oiner ion Smith s irk	2 2 2 1 1 1 1 1 1 1	son 7 2))) son 2	2 2 1 1 1 1 Career 95 75 53 43 33 17 3 2 2 2 Career 35 23 16 5	Cas 20+ 10+ Jar Terr Dot Jac DJ Jar Dus Trip Jar OT) Bre Jar Jac Ern	Rebound Assists kel Joine quavion S uble-Doul ck Clark Burns kel Joine san Maho le-Doubl kel Joine e Throws kel Joine ck Clark skel Joine	r Smith bles r orcic es r s in Fina	1 Season 2 1 Season 2 2 2 2 Season 1 4 Minutes 2-2 46-50 5-6 10-14	1 Care 2 1 Care 5 3 3 2 Care 2 of 2nd H 1.000 .920 .833 .714	er er laif (&
DJ Burns Jack Clark Casey Morsell Greg Gantt Terquavion Smit Ebenezer Dowu Dusan Mahorci Jarkel Joiner Ernest Ross LJ Thomas Assists Leader* Terquavion Smit Jarkel Joiner DJ Burns Jack Clark Ebenezer Dowu Breon Pass Steals Leader* Terquavion Smit Casey Morsell Jack Clark	h ona : Se h	2 2 3 5 2 1 4 3 1 1 2 2 1 4 3 1 1 2 1 1 2 2 1 4 3 1 1 2 1 1 2 1 1 2 1 1 2 1 1	Career 9 8 6 5 5 4 4 3 1 1 Career 29 10 3 1 1 1 Career 26 16 12		Casey M Jack Cla Dusan M Greg Ga Breon P LJ Thom 10+ Poir Jarkel J DJ Burn Jack Cla Casey M Dusan M Ebeneze Ernest R LJ Thom Jarkel J Terquav DJ Burn Jack Cla Casey M Dusan M	ark Mahorcic ntt ass ass its oiner s oinon Smith irk Horsell Mahorcic ir Dowuo ioss ias its oiner ion Smith s irk Horsell Mahorcic	2 2 2 1 1 1 1 1 1 1	son 7 2))) son 2	2 2 1 1 1 1 Career 95 75 53 43 33 17 3 2 2 2 Career 35 23 16 5 4	Cas 20+ 10+ Jar Terr Dou Jac DJ Jar Dus Fre OT) Bre Jar Jac Ern Terr	Rebound Assists kel Joine quavion S uble-Doul ck Clark Burns kel Joine san Maho le-Doubl kel Joine e Throws kel Joine ck Clark guavion S	r Smith bles r orcic les r s in Fina	1 Season 2 1 Season 2 2 2 2 Season 1 4 Minutes 2-2 46-50 5-6 10-14 15-25	1 Care 2 1 Care 5 3 3 2 Care 2 of 2nd H 1.00 .920 .833 .714	er er lalf (&
DJ Burns Jack Clark Casey Morsell Greg Gantt Terquavion Smit Ebenezer Dowu Dusan Mahorcic Jarkel Joiner Ernest Ross LJ Thomas Assists Leader* Terquavion Smit Jarkel Joiner DJ Burns Jack Clark Ebenezer Dowu Breon Pass Steals Leader* Terquavion Smit Casey Morsell Jack Clark Jarkel Joiner	h ona : Se h	2 eason 9 8 3 5 2 1 4 3 1 1 eason 21 10 3 1	Career 9 8 6 5 5 4 4 4 3 1 1 Career 29 10 3 1 1 1 Career 26 16 12 10		Casey M Jack Cla Dusan M Greg Ga Breon P LJ Thom 10+ Poir Jarkel J DJ Burn Terquav Jack Cla Casey M Dusan M Ebeneze Ernest R LJ Thom 20+ Poir Jarkel J Terquav DJ Burn Jack Cla Casey M Dusan M	ark Mahorcic ntt ass las sits oiner s oiner s oin Smith Mahorcic er Downo loss las oiner s oiner for Smith forsell Mahorcic lorsell Mahorcic for Smith s lorsell Mahorcic	2 2 2 1 1 1 1 1 1 1 1 1 1 1 1 1 1 1 1 1	son 7 2)))) son 2	2 2 1 1 1 1 Career 95 75 53 43 33 17 3 2 2 Career 35 23 16 5 4 1	Cas 20+ 10+ Jar Terr Dous Trip Jar Pre OT) Bre Jar Jac Ern Terr DJ	Rebound Assists kel Joine quavion S Ible-Doul ck Clark Burns kel Joine san Maho ble-Doubl kel Joine e Throws kel Joine ck Clark est Ross quavion S Burns	r Smith bles r orcic les r s in Fina	1 Season 2 1 Season 2 2 2 2 Season 1 4 Minutes 2-2 46-50 5-6 10-14 15-25 10-17	1 Care 2 1 Care 5 3 3 2 Care 2 of 2nd H 1.00 .92C .833 .714 .60C .588	er er laif (&
DJ Burns Jack Clark Casey Morsell Greg Gantt Terquavion Smit Ebenezer Dowur Dusan Mahorcid Jarkel Joiner Ernest Ross LJ Thomas Assists Leader* Terquavion Smit Jarkel Joiner DJ Burns Jack Clark Ebenezer Dowur Breon Pass Steals Leader* Terquavion Smit Casey Morsell Jack Clark Jarkel Joiner DJ Burns	h ona : Se h	2 eason 9 8 3 5 2 1 4 3 1 1 eason 21 10 3 1 12 10 8	Career 9 8 6 5 5 4 4 3 1 1 Career 29 10 3 1 1 1 Career 16 12 10 8		Casey M Jack Cla Dusan M Greg Ga Breon P LJ Thom 10+ Poir Jarkel J DJ Burn Terquav Jack Cla Casey M Dusan M Ebeneze Ernest R LJ Thom 20+ Poir Jarkel J Terquav DJ Burn Jack Cla Casey M Dusan M	ark Alahorcic ntt ass las las oiner s oiner s oin Smith Alahorcic or Downo loss las oiner ion Smith s lorsell Alahorcic lorsell Alahorcic lorsell Alahorcic	2 2 2 1 1 1 1 1 1 1 1 1 1 1 1 1 1 1 1 1	son 7 2 3 3 5 5 5 5 7 7 8 8	2 2 1 1 1 1 Career 95 75 53 43 33 17 3 2 2 2 Career 35 23 16 5 4 1	Cas 20+ 10+ Jar Terr Dous Trip Jar Pre OT) Bre Jar Jac Ern Terr DJ LJ	Rebound Assists kel Joine quavion S Ible-Doul ck Clark Burns kel Joine san Maho ble-Doubl kel Joine e Throws kel Joine ck Clark est Ross quavion S Burns	r Smith bles r orcic les r s in Fina	1 Season 2 1 Season 2 2 2 Season 1 4 Minutes 2-2 46-50 5-6 10-14 15-25 10-17 2-4	Care 2 1 Care 5 3 3 2 Care 2 of 2nd H 1.00 .920 .833 .714 .600 .588	er er lalf (&
DJ Burns Jack Clark Casey Morsell Greg Gantt Terquavion Smit Ebenezer Dowur Dusan Mahorcid Jarkel Joiner Ernest Ross LJ Thomas Assists Leader* Terquavion Smit Jarkel Joiner DJ Burns Jack Clark Ebenezer Dowur Breon Pass Steals Leader* Terquavion Smit Casey Morsell Jack Clark Jarkel Joiner DJ Burns Ebenezer Dowur Casey Morsell Casey Mor	h ona : Se h	2 eason 8 8 3 5 2 1 4 3 1 1 eason 21 10 3 1 eason 14 9 12 10 8 4	Career 9 8 6 5 5 4 4 3 1 1 Career 29 10 3 1 1 1 Career 26 16 12 10 8 8		Casey M Jack Cla Dusan M Greg Ga Breon P LJ Thom 10+ Poir Jarkel J DJ Burn Terquav Jack Cla Casey M Dusan M Ebeneze Ernest R LJ Thom 20+ Poir Jarkel J Terquav DJ Burn Jack Cla Casey M Dusan M	ark Mahorcic ntt ass its oiner s oin Smith Mahorcic or Dowuo loss las its oiner fon Smith s lorsell Mahorcic or Dowuo loss las its oiner ion Smith s lorsell Mahorcic ints oorsell Mahorcic its	2 2 2 1 1 1 1 1 1 1 1 1 1 1 1 1 1 1 1 1	son 7 2 3 3 5 5 5 5 7 7 8 8	2 2 1 1 1 1 Career 95 75 53 43 33 17 3 2 2 2 Career 35 23 16 5 4 1	Cas 20+ 10+ Jar Terr Dou Jac DJ Jar Dus Fre OT) Bre Jar Jac Ern Terr DJ LJ Dus	Rebound Assists kel Joine quavion S Ible-Doul ck Clark Burns kel Joine san Maho ble-Doubl kel Joine c Throws kel Joine ck Clark est Ross quavion S Burns Thomas san Maho	r Smith bles r orcic les r s in Fina	1 Season 2 1 Season 2 2 2 Season 1 4 Minutes 2-2 46-50 5-6 10-14 15-25 10-17 2-4 1-2	1 Care Care 2 1 Care 5 3 3 2 Care 2 of 2nd H 1.00 .920 .833 .714 .600 .588 .500 .500	er er laif (& 0) 1) 3
DJ Burns Jack Clark Casey Morsell Greg Gantt Terquavion Smit Ebenezer Dowur Dusan Mahorcid Jarkel Joiner Ernest Ross LJ Thomas Assists Leader* Terquavion Smit Jarkel Joiner DJ Burns Jack Clark Ebenezer Dowur Breon Pass Steals Leader* Terquavion Smit Casey Morsell Jack Clark Jarkel Joiner DJ Burns	h ona : Se h	2 eason 8 8 3 5 2 1 4 3 1 1 eason 21 10 3 1 14 9 12 10 8 4 5	Career 9 8 6 5 5 4 4 3 1 1 Career 29 10 3 1 1 1 Career 26 16 12 10 8 8 8		Casey M Jack Cla Dusan M Greg Ga Breon P LJ Thom 10+ Poir Jarkel J DJ Burn Terquav Jack Cla Casey M Dusan M Ebeneze Ernest R LJ Thom 20+ Poir Jarkel J Terquav DJ Burn Jack Cla Casey M Dusan M	ark Mahorcic ntt ass its oiner s oin Smith Mahorcic or Dowuo loss las its oiner fon Smith s lorsell Mahorcic or Dowuo loss las its oiner ion Smith s lorsell Mahorcic ints oorsell Mahorcic its	2 2 2 1 1 1 1 1 1 1 1 1 1 1 1 1 1 1 1 1	son 7 2 3 3 5 5 5 5 7 7 8 8	2 2 1 1 1 1 Career 95 75 53 43 33 17 3 2 2 2 Career 35 23 16 5 4 1 1 Career	Cas 20+ 10+ Jar Terr Dou Jar Dus Fre OT) Bre Jar Jac Ern Terr DJ LJ Dus Gre	Rebound Assists kel Joine quavion S Ible-Doul kk Clark Burns kel Joine san Maho le-Doubl kel Joine tk Clark est Ross quavion S Burns Thomas san Maho	r Smith bles r orcic les r r Smith	1 Season 2 1 Season 2 2 2 Season 1 4 Minutes 2-2 46-50 5-6 10-14 15-25 10-17 2-4 1-2 1-2	Care 2 1 Care 5 3 3 2 Care 2 of 2nd H 1.00 .920 .833 .714 .600 .588 .500 .500	er er 0 0 13 14 15 15 16 16 17 17 18 18 18 18 18 18 18 18 18 18 18 18 18
DJ Burns Jack Clark Casey Morsell Greg Gantt Terquavion Smit Ebenezer Dowur Dusan Mahorcic Jarkel Joiner Ernest Ross LJ Thomas Assists Leader* Terquavion Smit Jarkel Joiner DJ Burns Jack Clark Ebenezer Dowur Breon Pass Steals Leader* Terquavion Smit Casey Morsell Jack Clark Jarkel Joiner DJ Burns Frequavion Smit Casey Morsell Jack Clark Jarkel Joiner DJ Burns Ebenezer Dowur Greg Gantt Ernest Ross	h ona : Se h	2 2 8 8 8 5 2 1 4 3 1 1 2 2 1 8 2 1 1 2 2 1 1 2 2 1 3 1 2 4 5 4 5 4 5 4	Career 9 8 6 5 5 4 4 3 1 1 Career 29 10 3 1 1 1 Career 26 16 12 10 8 8 8 5 4		Casey M Jack Cla Dusan M Greg Ga Breon P LJ Thom 10+ Poir Jarkel J DJ Burn Terquav Jack Cla Casey M Dusan M Ebeneze Ernest R LJ Thom 20+ Poir Jarkel J Terquav DJ Burn Jack Cla Casey M Dusan M	ark Alahorcic ntt ass its oiner s ion Smith Alahorcic ir Dowuo loss ias its oiner ion Smith s irk Alahorcic in Dowuo loss ias its oiner ion Smith s irk Iorsell Alahorcic its oin Smith s oiner	2 2 2 1 1 1 1 1 1 1 1 1 1 1 1 1 1 1 1 1	son 7 2 3 3 5 5 5 5 7 7 8 8	2 2 1 1 1 1 Career 95 75 53 43 33 17 3 2 2 2 Career 35 23 16 5 4 1	Cas 20+ 10+ Jar Terr Dou Jar Dus Trip Jar Ar Sere OT) Bre Jar Jac Ern Terr DJ LJ Dus Gre	Rebound Assists kel Joine quavion S Ible-Doul ck Clark Burns kel Joine san Maho ble-Doubl kel Joine c Throws kel Joine ck Clark est Ross quavion S Burns Thomas san Maho	r Smith bles r orcic les r r Smith	1 Season 2 1 Season 2 2 2	1 Care 2 1 Care 5 3 3 2 Care 2 of 2nd H 1.000 .920 .833 .714 .6000 .588 .5000 .5000	er er lalf (& 0)))))
DJ Burns Jack Clark Casey Morsell Greg Gantt Terquavion Smit Ebenezer Dowur Dusan Mahorcic Jarkel Joiner Ernest Ross LJ Thomas Assists Leader* Terquavion Smit Jarkel Joiner DJ Burns Jack Clark Ebenezer Dowur Breon Pass Steals Leader* Terquavion Smit Casey Morsell Jack Clark Jarkel Joiner DJ Burns Casey Morsell Jack Clark Jarkel Joiner DJ Burns Ebenezer Dowur Greg Gantt Ernest Ross LJ Thomas	h bona Se h	2 2 8 8 8 8 8 5 2 1 4 3 1 1 2 1 1 2 1 1 2 1 1 2 1 1	Career 9 8 6 5 5 4 4 3 1 1 Career 29 10 3 1 1 1 Career 26 16 12 10 8 8 8 5 4 3		Casey M Jack Cla Dusan M Greg Ga Breon P LJ Thom 10+ Poir Jarkel J DJ Burn Terquav Jack Cla Casey M Dusan M Ebeneze Ernest R LJ Thom 20+ Poir Jarkel J Terquav DJ Burn Jack Cla Casey M Dusan M	ark Alahorcic ntt ass its oiner s ion Smith Alahorcic ir Dowuo loss ias its oiner ion Smith s irk Alahorcic in Dowuo loss ias its oiner ion Smith s irk Iorsell Alahorcic its oin Smith s oiner	2 2 2 1 1 1 1 1 1 1 1 1 1 1 1 1 1 1 1 1	son 7 2 3 3 5 5 5 5 7 7 8 8	2 2 1 1 1 1 Career 95 75 53 43 33 17 3 2 2 2 Career 35 23 16 5 4 1 1 Career	Cas 20+ 10+ Jar Ter Dou Jar Dus Trip Jar Fre OT) Bre Jar Jac Ern Ter DJ LJ Dus Gre Jor	Rebound Assists kel Joine quavion S Ible-Doul kk Clark Burns kel Joine san Maho le-Doubl kel Joine tk Clark est Ross quavion S Burns Thomas san Maho	r Smith bles r orcic les r s in Fina r	1 Season 2 1 Season 2 2 2 Season 1 4 Minutes 2-2 46-50 5-6 10-14 15-25 10-17 2-4 1-2 1-2	Care 2 1 Care 5 3 3 2 Care 2 of 2nd H 1.00 .920 .833 .714 .600 .588 .500 .500	er er lalf (& 0)))))
DJ Burns Jack Clark Casey Morsell Greg Gantt Terquavion Smit Ebenezer Dowur Dusan Mahorcic Jarkel Joiner Ernest Ross LJ Thomas Assists Leader* Terquavion Smit Jarkel Joiner DJ Burns Jack Clark Ebenezer Dowur Breon Pass Steals Leader* Terquavion Smit Casey Morsell Jack Clark Jarkel Joiner DJ Burns Ebenezer Dowur Greg Gantt Ernest Ross LJ Thomas Dusan Mahorcic	h bona Se h	2 2ason 9 8 3 5 2 1 4 3 1 1 2ason 14 9 12 10 8 4 5 4 3 1	Career 9 8 6 5 5 4 4 4 3 1 1 Career 29 10 3 1 1 1 Career 16 12 10 8 8 8 5 4 3 1		Casey M Jack Cla Dusan M Greg Ga Breon P LJ Thom 10+ Poir Jarkel J DJ Burn Terquav Jack Cla Casey M Dusan M Ebeneze Ernest R LJ Thom 20+ Poir Jarkel J Terquav DJ Burn Jack Cla Casey M Dusan M	ark Alahorcic ntt ass its oiner s ion Smith Alahorcic ir Dowuo loss ias its oiner ion Smith s irk Alahorcic in Dowuo loss ias its oiner ion Smith s irk Iorsell Alahorcic its oin Smith s oiner	2 2 2 1 1 1 1 1 1 1 1 1 1 1 1 1 1 1 1 1	son 7 2 3 3 5 5 5 5 7 7 8 8	2 2 1 1 1 1 Career 95 75 53 43 33 17 3 2 2 2 Career 35 23 16 5 4 1 1 Career	Cas 20+ 10+ Jar Ter Dou Jac DJ Jar Pre OT) Bre Jar Jac Ern Terr DJ Cas Gre Jor Cas	Rebound Assists kel Joine quavion S Ible-Doul kk Clark Burns kel Joine san Maho le-Doubl kel Joine kk Clark es Throws kel Joine kk Clark est Ross quavion S Burns Thomas san Maho g Gantt dan Snell	r Smith bles r orcic les r Smith	1 Season 2 1 Season 2 2 2	1 Care 2 1 Care 5 3 3 2 Care 2 of 2nd H 1.000 .920 .833 .714 .6000 .588 .5000 .5000	er er lalf (& 0)) }
DJ Burns Jack Clark Casey Morsell Greg Gantt Terquavion Smit Ebenezer Dowur Dusan Mahorcic Jarkel Joiner Ernest Ross LJ Thomas Assists Leader* Terquavion Smit Jarkel Joiner DJ Burns Jack Clark Ebenezer Dowur Breon Pass Steals Leader* Terquavion Smit Casey Morsell Jack Clark Jarkel Joiner DJ Burns Casey Morsell Jack Clark Jarkel Joiner DJ Burns Ebenezer Dowur Greg Gantt Ernest Ross LJ Thomas	h bona Se h	2 2 8 8 8 8 8 5 2 1 4 3 1 1 2 1 1 2 1 1 2 1 1 2 1 1	Career 9 8 6 5 5 4 4 3 1 1 Career 29 10 3 1 1 1 Career 26 16 12 10 8 8 8 5 4 3		Casey M Jack Cla Dusan M Greg Ga Breon P LJ Thom 10+ Poir Jarkel J DJ Burn Terquav Jack Cla Casey M Dusan M Ebeneze Ernest R LJ Thom 20+ Poir Jarkel J Terquav DJ Burn Jack Cla Casey M Dusan M	ark Alahorcic ntt ass its oiner s ion Smith Alahorcic ir Dowuo loss ias its oiner ion Smith s irk Alahorcic in Dowuo loss ias its oiner ion Smith s irk Iorsell Alahorcic its oin Smith s oiner	2 2 2 1 1 1 1 1 1 1 1 1 1 1 1 1 1 1 1 1	son 7 2 3 3 5 5 5 5 7 7 8 8	2 2 1 1 1 1 Career 95 75 53 43 33 17 3 2 2 2 Career 35 23 16 5 4 1 1 Career	Cas 20+ 10+ Jar Ter Dou Jac DJ Jar Pre OT) Bre Jar Jac Ern Terr DJ Cas Gre Jor Cas	Rebound Assists kel Joine quavion S Ible-Double kel Joine san Maho le-Double kel Joine e Throws kel Joine skel Joine skel Joine gan Maho ganti dan Snell sey Morse	r Smith bles r orcic les r Smith	1 Season 2 1 Season 2 2 2	1 Care 2 1 Care 5 3 3 2 Care 2 of 2nd H 1.000 .920 .833 .714 .6000 .588 .500 .500 .500 .333	er er lalf (& 0)) }

NC STATE GAM OPPONENT Austin Peay	E-BY-GAM RESULT W, 99-50	E LEADERS POINTS Terquavion Smith - 26	REBOUNDS DJ Burns - 10	ASSISTS Jarkel Joiner - 8	STEALS Jack Clark - 3	BLOCKS Jack Clark -2
	,	·			Casey Morsell - 3	
Campbell	W, 73-67 W, 107-74	Terquavion Smith - 19	Jack Clark - 10	Terquavion Smith - 6	Jack Clark - 5	DJ Burns - 2
FIU	VV, 107-74	Jarkel Joiner - 26 Casey Morsell - 26	Dusan Mahorcic - 8	Terquavion Smith - 6	Terquavion Smith - 6	Ernest Ross - 3
Elon	W, 74-63	Jack Clark - 21	Dusan Mahorcic - 13	Terquavion Smith - 5	Jack Clark - 2	Dusan Mahorcic - 2
vs. Kansas	L, 74-80	Casey Morsell - 21	Dusan Mahorcic - 9	Terquavion Smith - 3	Terquavion Smith - 2 Jarkel Joiner - 2 Dusan Mahorcic - 2	Terquavion Smith - 2
vs. Dayton	W, 76-64	Jarkel Joiner - 27	Jack Clark - 9	Terquavion Smith - 6	Casey Morsell - 2 Jack Clark - 2	Dusan Mahorcic - 2
					Jarkel Joiner - 2 Casey Morsell - 2	
vs. Butler	W. 76-61	Jarkel Joiner - 15	Jack Clark - 8	Terguavion Smith - 5	Jack Clark - 3	Ernest Ross - 2
William & Mary	W, 85-64	Casey Morsell - 23	Dusan Mahorcic - 9	Terquavion Smith - 7	Jack Clark - 3 Jarkel Joiner - 3	Ernest Ross - 2
Pitt Coppin State	<u>L, 60-68</u> W, 94-72	Terquavion Smith - 15 Terquavion Smith - 33	Jack Clark - 9 Jack Clark - 10	Terquavion Smith - 4 Terquavion Smith - 7	Terquavion Smith - 2 Jack Clark - 3	Jack Clark - 2 DJ Burns - 2 Ernest Ross - 2
at Miami	L, 73-80	Jarkel Joiner - 26	DJ Burns - 8	Terquavion Smith - 7	DJ Burns - 1 Jack Clark - 1 Ebenezer Downona - 1	DJ Burns - 2
Furman	W, 93-72	Terquavion Smith - 24	DJ Burns - 5 Ebenezer Dowuona - 5 Terquavion Smith - 5 LJ Thomas - 5	Jarkel Joiner - 6	Terquavion Smith - 1 LJ Thomas - 4	Ernest Ross - 2
vs. Vanderbilt	W, 70-66	DJ Burns - 18	DJ Burns - 9	Terguavion Smith - 5	Terguavion Smith - 3	Ebenezer Dowuona - 2
Louisville	W, 76-64	DJ Burns - 17	Jack Clark - 9	Ĵack Clark - 6	DJ Burns - 1 Jack Clark - 1 Ebenezer Dowuona - 1 Casey Morsell - 1 Terquavion Smith - 1 LJ Thomas - 1	DJ Burns - 1 Ebenezer Dowuona - 1 Casey Morsell - 1
at Clemson	L, 64-78	Terquavion Smith - 21	Jack Clark - 11	Jarkel Joiner - 5	DJ Burns - 1 Jack Clark - 1 Casey Morsell - 1 Ernest Ross - 1	DJ Burns - 1 Casey Morsell - 1 Breon Pass - 1
Duke	W, 84-60	Terquavion Smith - 24	Casey Morsell - 10	Jarkel Joiner - 9	Greg Gantt - 3	DJ Burns - 4
at Virginia Tech	W, 73-69	Terquavion Smith - 22	Greg Gantt - 9	Terquavion Smith - 3	Terquavion Smith - 3 Terquavion Smith - 3	Ebenezer Dowuona - 1 Greg Gantt - 1
Miami	W, 83-81	Terquavion Smith -20	DJ Burns - 9 Ernest Ross - 9	DJ Burns - 7	Casey Morsell - 2 Terquavion Smith - 2	Casey Morsell - 1 DJ Burns - 2 LJ Thomas - 2
at Georgia Tech	W, 78-66	Terquavion Smith - 25	Casey Morsell - 9	Terquavion Smith - 5	Ernest Ross - 2	Casey Morsell - 3
at North Carolina	L, 69-80	DJ Burns - 18	Greg Gantt - 5	Jarkel Joiner - 3	DJ Burns - 1 Ebenezer Dowuona - 1 Greg Gantt - 1 Jarkel Joiner - 1 Ernest Ross - 1	DJ Burns - 1 Ebenezer Dowuona - 1 Ernest Ross - 1
Notre Dame	W, 85-82	Jarkel Joiner - 28	Jarkel Joiner - 6	Terquavion Smith - 6	Terquavion Smith - 3	Ebenezer Dowuona - 3
at Wake Forest	W, 79-77	DJ Burns - 31	Greg Gantt - 10	Jarkel Joiner - 4	DJ Burns - 2	Ebenezer Dowuona - 3
Florida State	W, 94-66	Terquavion Smith - 32	Casey Morsell - 7	DJ Burns - 3 Terguavion Smith - 3	Greg Gantt - 3	Casey Morsell - 1 Ernest Ross - 1
Georgia Tech	W, 72-64	DJ Burns - 24	DJ Burns - 8	Terguavion Smith - 10	Casey Morsell - 3	Ernest Ross - 2
at Virginia	L, 50-63	Terquavion Smith - 19	Greg Gantt - 9	Jarkel Joiner - 6	Terquavion Smith - 2	Ebenezer Dowuona - 5
at Boston College	W, 92-62	Jarkel Joiner - 26	DJ Burns - 10	Jarkel Joiner - 6 Terguavion Smith - 6	Jarkel Joiner - 5	Casey Morsell - 2
at Syracuse	L, 72-75	DJ Burns - 15 Jack Clark - 15	Jarkel Joiner - 10	Jarkel Joiner - 11	Jarkel Joiner - 3	Ernest Ross - 2 Ebenezer Dowuona - 2
North Carolina	W, 77-69	Jarkel Joiner - 15 Jarkel Joiner - 29	Jack Clark - 8	Terquavion Smith - 3	Casey Morsell - 2	Ernest Ross - 2
Wake Forest	W, 90-74	Jarkel Joiner - 29	DJ Burns - 6	Terquavion Smith - 3	Terquavion Smith - 2 DJ Burns - 2 Jack Clark - 2	Ernest Ross - 2
Clemson	L, 71-96	DJ Burns - 24	DJ Burns - 6	Terquavion Smith - 5	Jarkel Joiner - 2 Ebenezer Dowuona - 1 Greg Gantt - 1 Jarkel Joiner - 1 Ernest Ross - 1 Terquavion Smith - 1 LJ Thomas - 1	DJ Burns - 2
at Duke	L, 67-71	Jarkel Joiner - 26	Jarkel Joiner - 8	DJ Burns - 2 Terquavion Smith - 2	DJ Burns - 1 Jack Clark - 1 Jarkel Joiner - 1 Breon Pass - 1	Ebenezer Dowuona - 2
vs. Virginia Tech	W, 97-77	Terquavion Smith - 30	Terquavion Smith - 8	Jarkel Joiner - 10	DJ Burns - 1 Greg Gantt - 1 Jarkel Joiner - 1 Casey Morsell - 1 Terguavion Smith - 1	Ebenezer Dowuona - 2

TEAM GAME-BY-GAME STATS

TEAM GAME-B	Y-GAMI	E STATS															
	DATE	DECILIT	EC-II	DCT	2EC_0	DCT	ET_A	DCT	REBOUNDS	DE	nte	л	TO	DIV	ST	8/18/	PTS. AT
Austin Peay	DATE	RESULT	ГБ-Л 16-52	.308	ЗFG-А 1-8	.125	. FT-Д 17-20	.850	O-D-TOTAL 8-17-25	<u>PF</u> 14	PTS. 50	_A 8		<i>BLK</i> 1	_ 6	_ MIN. 200	HALF 21
at NC State	Nov. 7	W. 99-50	40-65	.61 5	11-28	.393	8-10	.800	9-29-38	20	99	20	14	6	10	200	49
Campbell	110117	11/00 00	25-53	.472	10-19	.526	7-18	.389	8-23-31	22	67	16	16	1	8	200	34
at NC State	Nov. 11	W, 73-67	24-49	.490	4-17	.235	21-32	.656	8-26-34	19	73	14	14	5	12	200	39
FIU			31-58	.534	5-18	.278	7-15	.467	5-23-28	16	74	14	22	4	9	200	32
at NC State	Nov. 15	W, 107-74		.513	15-33	.455	14-17	.824	14-26-40	16	107	21	13	4	17	200	57
Elon			23-59	.390	7-25	.280	10-13	.769	5-32-37	12	63	14	10	2	4	200	27
at NC State	Nov. 19	W, 74-63	29-69	.420	11-33	.333	<u>5-6</u>	.833	9-32-41	13	74	15	7	4 0	<u>6</u> 7	200	37
Kansas vs. NC State	Nov 22	L, 74-80	24-58 24-62	.414 .387	10-21 8-22	.476 . 364	22-29 18-22	.759 .818	10-29-39 12-26-38	17 18	80 74	14 8	13 13	3	9	200 200	39 31
Dayton	1404. 23	L, 74-00	26-53	.491	2-11	.182	10-22	.625	10-18-28	19	64	13	18	0	7	200	32
vs. NC State	Nov. 24	W, 76-64	28-57	.491	6-22	.273	14-19	.737	13-21-34	17	76	12	16	4	7	200	<u>36</u>
Butler			26-62	.419	6-20	.300	3-4	.750	10-26-36	14	61	10	14	5	1	200	22
vs. NC State	Nov. 25	W, 76-61	29-65	.446	5-15	.333	13-16	.813	10-27-37	12	76	13	5	3	8	200	<u>35</u>
William & Mary			22-57	.386	7-19	.368	13-20	.650	11-22-33	17	64	8	17	2	11	200	28
at NC State	Nov. 29	W, 85-64	31-63	.492	12-28	.429	11-19	.579	14-28-42	15	85	18	14	7	11	200	43
Pitt			25-54	.463	6-22	.273	12-15	.800	4-29-33	17	68	10	14	4	5	200	33
at NC State	Dec. 2	L, 60-68	21-60	.350	6-27	.222	12-19	.632	12-27-39	19	60	9	12	2	8	200	28
Coppin State	Dog 6	W 04 72	25-66	.379 . 522	6-27 13-29	.222	16-24	.667 . 563	17-25-42 13-28-41	17	72 94	10 21	14 12	1 7	5 11	200	32 49
at NC State at Miami	рес. в	W, 94-72	36-69 30-66	. 522 .455	6-19	. 448 .316	9-16 14-17	.824	10-28-38	<u>16</u> 11	80	22	6	0	4	200 200	49 34
NC State	Dec 10	L, 73-80	29-64	.453	8-24	.333	7-12	.583	9-25-34	18	73	16	8	5	4	200	43
Furman	Dec. 10	L, 73-00	27-62	.435	9-32	.281	10-17	.588	11-27-38	18	73	18	20	3	11	200	 29
at NC State	Dec. 13	W. 92-73	31-66	.470	12-31	.387	18-24	.750	13-28-41	16	92	16	15	4	17	200	48
Vanderbilt			25-60	.417	6-21	.286	10-14	.714	12-18-30	16	66	7	9	2	4	200	38
vs. NC State	Dec. 17	W, 70-66	24-58	.414	7-22	.318	15-20	.750	13-25-38	17	70	11	7	5	4	200	34
Louisville			23-45	.511	4-8	.500	14-24	.583	6-27-33	18	64	5	19	5	8	200	28
at NC State	Dec. 22	W, 76-64	26-62	.419	10-26	.385	14-21	.667	12-21-33	18	76	17	8	3	6	200	<u>31</u>
at Clemson	_		25-60	.417	6-20	.300	22-24	.917	8-34-42	17	78	13	7	5	3	200	28
NC State	Dec. 30	L, 64-78	21-68	.309	8-31	.258	14-18	.778	14-27-41	22	64		8	3	4	200	<u>21</u>
Duke	1 4	VAV 04 C0	19-48	.396	5-15	.333	17-25	.680	9-29-38	18	60	11	22	2	5	200	22
at NC State at Virginia Tech	Jan. 4	W, 84-60	33-70 24-53	.471 .453	10-26 5-18	.385 .278	8-15 16-21	. 533 .762	13-26-39 6-23-29	20 21	84 69	14 12	<u>6</u> 11	<u>9</u> 4	10 5	200 200	<u>44</u> 22
NC State	Jan. 7	W. 73-69	24-58	.433 . 414	5-16 5-21	.276 .238	20-25	.702 . 800	12-26-38	18	73	7	11	3	7	200	36
Miami	Jan. 1	¥¥, 73-03	29-51	.569	6-15	.400	17-22	.773	4-31-35	17	81	5	17	6	4	225	32
at NC State	Jan. 14	W, 83-81	33-75	.440	5-20	.250	12-20	.600	15-21-36	16	83	14	4	5	9	225	42
at Georgia Tech			28-71	.394	2-21	.095	8-19	.421	18-18-36	18	66	16	10	3	8	200	37
NC State	Jan. 17	W, 78-66	27-53	.509	7-21	.333	17-20	.850	8-31-39	19	78	15	15	7	6	200	42
at North Carolina			20-54	.370	4-18	.222	36-39	.923	11-31-42	16	80	5	7	2	3	200	34
NC State	Jan. 21	L, 69-80	26-62	.419	5-17	.294	12-12	1.000	3-24-27	27	69	7	8	3	5	200	33
Notre Dame		14/ 05 00	28-54	.519	9-21	.429	17-21	.810	8-33-41	18	82	11	15	2	1	200	42
at NC State	Jan. 24	W, 85-82	28-68	.412	6-20	.300	23-27	.852	11-21-32	19	85	13	2	5	9	200	39
at Wake Forest NC State	lon 20	W, 79-77	26-60 32-69	.433 .464	7-21 8-17	.333 . 471	18-22 7-16	.818 . 438	8-29-37 13-29-42	14 21	77 79	13 7	6 5	2 11	2 3	200 200	37 31
Florida State	Jail. 20	VV, 73-77	26-54	.481	3-10	.300	11-18	. 436 .611	7-21-28	20	66	14	13	4	_ 	200	<u>31</u> 27
at NC State	Feh 1	W, 94-66	32-67	.478	12-20	.600	18-23	.783	16-25-41	14	94	10	8	2	8	200	49
Georgia Tech	10011	11,0100	26-59	.441	8-24	.333	4-6	.667	10-27-37	17	64	9	17	5	5	200	35
at NC State	Feb. 4	W, 72-64	26-62	.419	7-21	.333	13-17	.765	12-24-36	10	72	14	9	5	9	200	41
at Virginia			21-47	.447	2-8	.250	19-24	.792	6-25-31	10	63	14	5	3	7	200	34
NC State	Feb. 7	L, 50-63	19-57	.333	8-27	.296	4-7	.571	13-24-37	19	50	12	12	8	4	200	20
at Boston College			26-61	.426	4-14	.286	6-13	.462	13-19-32	9	62	10	17	3	8	200	32
NC State	Feb. 11	W, 92-62	37-67	.552	15-30	.500	3-5	.600	11-27-38	13	92	15	11_	4	12	200	44
at Syracuse	Fab 44	1 70 75	27-62	.435	5-15	.333	16-17	.941	9-27-36	11	75	13	10	3	6	200	35
NC State North Carolina	rep. 14	L, 72-75	30-71 22-62	. 429 .355	9-33 7-21	. 273 .333	3-5 18-24	. 600 .750	15-27-42 18-30-48	19 16	72 69	20 8	12	5	8 1	200 200	31 31
at NC State	Feb 10	W, 77-69	32-02	.355 . 451	7-21 5-18	.333 . 278	8-10	.750 . 800	10-30-48 10-24-34	18	งย 77	9	2	4	7	200 200	31 32
Wake Forest	160.13	¥¥, 11-U3	27-52	. 519	12-30	.400	8-10	.800	4-20-24	15	74	10	14	1	1	200	<u>32</u> 46
at NC State	Feb. 22	W, 90-64	36-62	.581	8-20	.400	10-14	.714	8-23-31	13	90	10	7	4	9	200	52
Clemson		,	34-57	.596	10-19	.526	18-22	.818	7-29-36	20	96	9	11	1	4	200	<u>52</u> 54
at NC State	Feb. 25	L, 71-96	25-60	.417	8-24	.333	13-20	.650	11-19-30	19	71	9	10	3	6	200	29
at Duke			23-55	.418	2-19	.105	23-29	.793	14-30-44	12	71	7	10	3	2	200	33
NC State	Feb. 28	L, 67-71	26-68	.382	8-28	.286	7-8	.875	13-22-35	20	67	6	6	3	4	200	<u> 29</u>
Virginia Tech			26-54	.481	9-24	.375	16-19	.842	6-17-23	13	77	14	12	2	4	200	26
vs. NC State	Mar 8	W, 97-77	39-63	.619	11-24	.458	8-12	.667	9-24-33	19	97	19	8	3	5	200	<u>53</u>

^{* -} Overtime

SPECIALTY SCO	RING 9	STAT	ς										
OI LUINLI I UUU			THE PAINT	p	OINTS (OFF TOS	2ND	CHANC	E POINTS	FAST R	REAK POINTS	BENCH P	OINTS
	ST	OPP	MARGIN	ST	OPP	MARGIN	ST	OPP	MARGIN		PP MARGIN	ST OPP	MARGIN
Austin Peav	50	26	+24	26	5	+21	5	8	-3	25	1 +24	22 15	+7
Campbell	34	26	+8	18	20	-2	10	7	+3	21	6 +15	10 21	-11
FIU	44	46	-2	26	13	+13	19	4	+15		20 +17	26 38	-12
Elon	34	32	+2	10	6	+4	6	6	-	15	9 +6	6 9	-3
vs. Kansas	18	28	-10	16	19	-3	15	19	-4	22	16 +6	8 4	+4
vs. Dayton	38	46	-8	22	17	+5	17	13	+4	10	4 +6	11 12	-1
vs. Butler	40	34	+6	21	6	+15	10	8	+2	12	15 -3	20 0	+20
William & Mary	32	26	+6	25	25	-	11	8	+3	20	13 +7	24 33	-9
Pitt	24	30	-6	13	15	-2	9	4	+5	12	9 +3	24 16	+8
Coppin State	38	32	+6	18	13	+5	19	12	+7	22	15 +7	20 23	-3
at Miami	36	40	-4	4	10	-6	4	4	-	9	21 -12	2 9	-7
Furman	34	32	+2	19	9	+10	13	14	-1	26	15 +11	19 27	-8
vs. Vanderbilt	28	32	-4	5	5	-	9	15	-6	9	2 +7	2 18	-16
Louisville	30	38	-8	13	6	+7	7	6	+1	11	12 -1	3 10	-7_
at Clemson	18	36	-18	10	11	-2	14	13	+1	3	7 -4	12 25	-13
Duke	34	26	+8	31	2	+29	7	5	+2	29	7 +22	23 33	-10
at Virginia Tech	28	36	-8	20	15	+5	13	11	+2	16	8 +8	12 15	-3
Miami	52	36	+16	23	7	+16	16	3	+13		18 -5	35 20	+15
at Georgia Tech	36	42	-6	16	22	-6	4	17	-13	13	13 -	10 18	-8
at North Carolina	22	28	-6	10	9	+1	4	13	-9	15	6 +9	9 1	+8_
Notre Dame	40	34	+6	18	0	+18	10	7	+3	18	9 +9	15 16	-1
at Wake Forest	36	28	+8	7	5	+2	11	13	-2	10	8 +2	8 3	+5
Florida State	34	42	-8	18	8	+10	24	9	+15		<u>16 -10</u>	18 10	+8
Georgia Tech	36	28	+8	11	5	+6	11	7	+4		17 -10	16 0	+16
at Virginia	12	32	-20	4	17	-13	11	6	+5	2	9 -7	0 18	-18
at Boston College	32	40	-8	25	9	+16	10	13	-1	19	6 +13	13 25	-12
at Syracuse	30	34	-4	12	8	+4	16	11	+5		21 -8	19 2	+17
North Carolina	46	26	+20	16	3	+13	11	15	-4	25	7 +18	6 7	-1
Wake Forest	42	30	+12	16	8	+8	7	6	+1	21	9 +12	15 12	+3
Clemson	30	40	-10	8	14	-6	14	8	+6	9	7 +2	6 15	-9
at Duke	22	36	-14	9	12	-3	14	16	-2	14	7 +7	17 10	+7
vs. Virginia Tech	46	32	+14	17	10	+7	15	10	+5	15	5 +10	34 31	+3

IENN	/neeirit	RRFAKNAM	IN PAME.	.DV_CAME

LLND/ DLI IGII I		ST HAL	LF SCORE	SECI		ALF SCORE	F	INAL S			GEST	TIMES	LEAD	TIME LED
	ST	OPP	MARGIN	ST	OPP	MARGIN	ST	OPP	MARGIN	LEAD	DEFICIT	TIED	CHANGES	MIN.
Austin Peay	49	21	+28	50	29	+21	99	50	+49	51	-	1	0	38:48
Campbell	39	34	+5	34	33	+1	73	67	+6	9	3	5	7	29:43
FIU	57	32	+25	50	42	+8	107	74	+33	39	2	1	1	38:08
Elon	37	27	+10	37	36	+1	74	63	+11	13	3	2	3	36:08
vs. Kansas	31	39	-8	43	41	+2	74	80	-6	3	9	10	5	7:35
vs. Dayton	36	32	+4	40	32	+8	76	64	+12	17	10	1	9	23:07
vs. Butler	35	22	+13	41	39	+2	76	61	+15	20	5	3	5	32:53
William & Mary	43	28	+15	42	36	+6	85	64	+21	37	3	2	6	36:03
Pitt	28	33	-5	32	35	-3	60	68	-8	3	12	6	10	12:06
Coppin State	49	32	+17	45	40	+5	94	72	+22	25	-	0	0	39:37
at Miami	43	34	+9	30	46	-16	73	80	-7	16	8	4	3	32:06
<u>Furman</u>	48	29	+19	44	44	-	92	73	+19	30	2	0	1	39:01
vs. Vanderbilt	34	38	-4	36	28	+8	70	66	+4	5	8	7	11	16:47
Louisville	31	28	+3	45	36	+9	76	64	+12	18	5	5	2	26:40
at Clemson	21	28	-7	43	50	-7	64	78	-14	5	17	4	2	4:39
Duke	44	22	+22	40	38	+2	84	60	+24	29	-	0	0	36:44
at Virginia Tech	36	22	+14	37	47	-10	73	69	+4	14	-	0	0	39:45
<u>Miami</u>	42	32	+10	31	31	-10	83	81	+2	10	5	8	18	20:10
at Georgia Tech	42	37	+5	36	29	+7	78	66	+12	16	10	0	1	21:29
at North Carolina	33	34	-1	36	46	-10	69	80	-11	8	13	6	6	6:44
Notre Dame	39	42	-3	46	40	+6	85	82	+3	11	7	8	5	25:28
at Wake Forest	31	37	-6	48	40	+8	79	77	+2	6	10	5	6	11:54
Florida State	49	27	+22	45	39	+6	94	66	+28	33	2	0	11	39:07
Georgia Tech	41	35	+6	31	29	+2	72	64	+8	9	8	4	4	17:15
at Virginia	20	34	-14	30	29	+1	50	63	-13	1	20	2	2	0:43
at Boston College	44	32	+12	48	30	+18	92	62	+30	30	3	0	11	37:06
at Syracuse	31	35	-4	41	40	+1	72	75	-3	9	7	10	4	8:42
North Carolina	32	31	+1	45	38	+7	77	69	+8	12	6	11	12	25:13
Wake Forest	52	46	+6	38	28	+10	90	74	+16	18	6	4	3	27:40
Clemson	29	54	-25	42	42	-	71	96	-25	-	30	0	0	0:00
at Duke	29	33	-4	38	38	-	67	71	-4	3	12	7	4	4:57
vs. Virginia Tech	53	26	+27	44	51	-7	77	97	-20	29	-	0	0	39:39

Single-Game Highs & Lows - NC State vs. Opponents

		igie-daille niglis & Lows - NC		• • •
TEAM HIGHS	NC STATE			NENTS
POINTS		FIU (11/15/22)	96	Clemson (2/25/23)
G MADE		Austin Peay (11/7/22)	34	Clemson (2/25/23)
G ATTEMPTS		FIU (11/15/22)	71	Georgia Tech (1/17/23)
G%		/irginia Tech (39-of-63) (3/8/23)	.596	Clemson (34-of-57) (2/25/23)
G MADE		ast at Boston College (2/11/23)	12	Wake Forest (2/22/23)
G ATTEMPTS		ast at Syracuse (2/14/23)	32	Furman (12/13/22)
-G%	.600 vs. l	Florida State (12-of-20) (2/1/23)	.526	2x; last by Clemson (10-of-19) (2/25/23)
REE THROWS MADE	23 vs. l	Notre Dame (1/24/23)	36	North Carolina (1/21/23)
REE THROW ATTEMPTS	32 vs. (Campbell (11/11/22)	39	North Carolina (1/21/23)
REE THROW %	1.000 at N	orth Carolina (12-of-12) (1/21/23)	.941	Syracuse (16-of-17) (2/14/23)
EBOUNDS	42 3x; l	ast at Syracuse (2/14/23)	48	North Carolina (2/19/23)
FFENSIVE REBOUNDS	16 vs. l	Florida State (2/1/23)	18	2x; last by North Carolina (2/19/23)
SSISTS	21 2x; l	ast vs. Coppin State (12/6/22)	22	Miami (12/10/22)
ΓEALS	17 2x; l	ast vs. Furman (12/13/22)	11	2x; last by Furman (12/13/22)
LOCKED SHOTS		Vake Forest (1/28/23)	6	Miami (1/14/23)
JRNOVERS		Dayton (11/24/22)	22	2x; last by Duke (1/4/23)
ULS		orth Carolina (1/21/23)	22	Campbell (11/11/22)
		(:, = :, = :,		
AM LOWS	NC STATE			NENTS
DINTS	50 at V	irginia (2/7/23)	50	Austin Peay (11/7/22)
MADE	19 at V	irginia (2/7/23)	16	Austin Peay (11/7/22)
ATTEMPTS	49 vs. (Campbell (11/11/22)	45	Louisville (12/22/22)
3 %		lemson (21-of-68) (12/30/22)	.308	Austin Peay (16-of-52) (11/7/22)
G MADE	4 vs. (Campbell (11/11/22)	1	Austin Peay (11/7/22)
G ATTEMPTS		Butler (11/25/22)	8	3x; last by Virginia (2/7/23)
'G %		Pitt (6-of-27) (12/2/22)	.095	Georgia Tech (2-of-21) (1/17/23)
REE THROWS MADE		at Syracuse (2/13/23)	3	Butler (11/25/22)
REE THROW ATTEMPTS		at Syracuse (2/13/23)	4	Butler (11/25/22)
REE THROW %		Vake Forest (7-of-16) (1/28/23)	.389	Campbell (7-of-18) (11/11/22)
EBOUNDS		orth Carolina (1/21/23)	23	Virginia Tech (3/8/23)
FFENSIVE REBOUNDS		orth Carolina (1/21/23)	4	3x; last by Wake Forest (2/22/23)
SSISTS		uke (2/28/23)	4	Louisville (12/22/22)
TEALS		Vake Forest (1/8/23)	1	4x; last by Wake Forest (2/22/23)
LOCKED SHOTS		ast vs. Florida State (2/1/23)	0	3x; last by Miami (12/10/22)
JRNOVERS		ast vs. North Carolina (2/19/23)	4	Miami (12/10/22)
DILS		Georgia Tech (2/4/23)	9	Boston College (2/11/23)
JULO	10 VS. (Jeorgia Tech (2/4/23)	J	Boston Conege (2/11/23)
IDIVIDUAL HIGHS	NC STATE		OPPO	NENTS
OINTS	33	Terquavion Smith, vs. Coppin State (12/6/22)	31	Hunter Tyson, Clemson (12/30/22)
MADE	14	DJ Burns, at Wake Forest (1/28/23)	9	4x; last by Hunter Tyson, Clemson (12/30/22)
ATTEMPTS	26	DJ Burns, at Wake Forest (1/28/23)	18	Chuck Harris, Butler (11/25/22)
3% (min. 5 made)	1.000 (5-5)	D.J. Burns, Jr., vs. Austin Peay (11/7/22)	.875 (7	
G MADE	6	Jarkel Joiner, at Duke (2/28/23)	6	Gradey Dick, Kansas (11/23/22)
G INIADE	•	Terquavion Smith, vs. Florida State (2/1/23)		Gradey Blok, Randas (11/20/22)
		Terquavion Smith, vs. Coppin State (12/6/22)		
		Casey Morsell, vs. William & Mary (11/29/22)		
		, , , , , , , , , , , , , , , , , , , ,		
		Casey Morsell, vs. FIU (11/15/22)		
C ATTEMPTS	10	Jarkel Joiner, vs. FIU (11/15/22)	10	Craday Diak Kanas - (11/09/09)
FG ATTEMPTS	13	Terquavion Smith, at Clemson (12/30/22)	12	Gradey Dick, Kansas (11/23/22)
CO/ /BAIN 2 BAARS!	0E3 (C 3)	Terquavion Smith, vs. Elon (11/19/22)	000 /5	Common Direct Nature Dame 14 (04/00)
G% (MIN. 3 MADE)	.857 (6-7)	Casey Morsell, vs. FIU (11/15/22)	.833 (5	
REE THROWS MADE	11	Terquavion Smith, vs. Notre Dame (1/24/23)	14	RJ Davis, North Carolina (1/21/23)
		Jarkel Joiner, vs. Dayton (11/24/22)		DID 1 11 10 11 11 11 11 11 11 11 11 11 11 1
REE THROW ATTEMPTS	13	Terquavion Smith, vs. Notre Dame (1/24/23)	14	RJ Davis, North Carolina (1/21/23)
		Jarkel Joiner, vs. Dayton (11/24/22)		
% (MIN. 3 MADE)	1.000 (9-9)	Jarkel Joiner, vs. Georgia Tech (1/17/23)	1.000 ((14-14) RJ Davis, North Carolina (1/21/23)
BOUNDS	13	Dusan Mahorcic, vs. Elon (11/19/22)	18	Armando Bacot, North Carolina (1/21/23)
FFENSIVE REBOUNDS	6	Ernest Ross, vs. Miami (1/14/23)	6	3x; last by Dereck Lively II, Duke (2/28/23)
		DJ Burns, vs. Vanderbilt (12/17/22)		
SSISTS	11	Jarkel Joiner, at Syracuse (2/14/23)	9	2x; last by Judah Mintz, Syracuse (2/14/23)
TEALS	6	Terquavion Smith, vs. FIU (11/15/22)	4	Justyn Mutts, Virginia Tech (1/7/23)
LOCKED SHOTS	5	Ebenezer Dowuona, at Virginia (2/7/23)	5	Ja'von Franklin, Georgia Tech (2/4/23)
URNOVERS	8	Terquavion Smith, vs. Dayton (11/24/22)	7	Malachi Smith, Dayton (11/24/22)
	-		•	

NC STATE 99, AUSTIN PEAY 50 GAME 1: NOVEMBER 7, 2022 ◆ PNC ARENA

NC STATE 73, CAMPBELL 67 GAME 2: NOVEMBER II, 2022 ◆ PNC ARENA

MCAA	

NC44

-	Pag-St		Пе	sord: 9-	•													
NO.	Name		Min	FG M-A	3P M-A	FT M-A			nds TOT		uls FD	TΡ	AS	то	ST	Blo	cks BA	+/-
	Sean Durugordon	F	20:36	2-7	0-1	0-0	0	1	1	2	0	4	2	1	0	0	2	-27
12	Shon Robinson	F	33:24	5-9	0-0	3-4	1	2	3	0	4	13	0	3	1	1	0	-47
4	Elijah Hutchins-Everett	C	28:03	3-8	0-1	2-2	0	4	4	3	1	8	0	1	0	0	1	-44
10	Guy Fauntleroy	G	30:11	2-6	0-0	1-1	0	0	0	2	3	5	4	3	2	0	0	-44
41	Cameron Copeland	G	11:09	2-4	1-1	0-0	0	0	0	1	1	5	0	3	1	0	0	-22
2	Elijah Perkins		11:35	0-3	0-1	0-0	1	0	1	1	0	0	1	3	1	0	1	-24
5	Drew Calderon		18:04	0-4	0-1	0-0	1	2	3	0	0	0	0	2	0	0	1	-21
1	Carlos Paez		18:04	1-2	0-1	7-7	0	0	0	2	7	9	1	2	0	0	0	-12
14	Nathan Moore		09:28	0-2	0-0	2-2	1	1	2	1	2	2	0	1	0	0	1	-2
23	Kelechi Okworogwo		12:51	1-3	0-0	1-2	1	2	3	2	1	3	0	0	1	0	0	-3
24	Jalen Ware		03:06	0-1	0-1	1-2	0	0	0	0	1	1	0	0	0	0	0	-1
	Codey Bates		02:09	0-1	0-1	0-0	1	1	2	0	0	0	0	0	0	0	0	0
42	Jacob Roberts		01:20	0-2	0-0	0-0	0	1	1	0	0	0	0	0	0	0	0	2
Геал	n						2	3	5	Γ		0	Γ	1	Γ			
Tota	ls			16-52	1-8	17-20	8	17	25	14	20	50	8	20	6	1	6	-49

Shooling By Period

A FG% 9-23 39:
3PT% 0-3 0.0
FT% 3-4 7:
5FG% 7-29 24:
3PT% 1-5 20.0
FFF% 16-16 872
3PT% 16-3 30.0
3PT% 1-8 12:
FT% 17-20 88

200	boll -47		Ne	eord: 1-	•													
				FG	3P	FT	Re	bou	ınds	Fo	uls	ΤP	AS	τo	от	Blo	cks	+/-
NO.	Name		Min	M-A	M-A	M-A	OR	DR	TOT	PF	FD	IF	ę	2	5	B8	BA	+1-
12	Jesus Carralero	F	30:42	5-9	2-3	1-3	1	6	7	3	4	13	5	4	2	0	1	2
15	Jay Pal	F	15:22	2-2	0-0	0-1	0	2	2	5	2	4	0	2	2	0	0	-3
0	Gediminas Mokseckas	G	32:51	2-5	1-4	0-2	1	0	1	2	4	5	1	1	2	0	0	-1
1	Ricky Clemons	G	37:37	6-10	2-2	4-8	0	6	6	2	4	18	8	1	2	0	1	2
2	Devon Dunn	G	20:03	2-7	2-4	0-0	1	1	2	5	0	6	0	3	0	0	0	-5
30	Anthony Dell'Orso		23:49	3-5	1-1	0-0	0	3	3	2	0	7	0	3	0	1	1	-4
13	Jasin Sinani		10:42	1-4	1-1	0-0	0	1	1	1	1	3	0	0	0	0	1	-6
23	Joshua Lusane		19:08	4-9	1-3	2-2	2	2	4	1	2	11	2	1	0	0	1	-8
20	Juan Reyna		09:46	0-2	0-1	0-2	1	1	2	1	2	0	0	1	0	0	0	-7
Tear	n						2	1	3	П		0		0	П			
Tota	ls			25-53	10-19	7-18	8	23	31	22	19	67	16	16	8	1	5	-6
													7	-			k N	7

П	Shooti	ng By Pe	rlod
19	FG%	13-27	48.1%
П	зрт%	6-10	60.0%
3	FT%	2-7	28.6%
2 ⁿ	FG%	12-26	46.2%
ш	3PT%	4-9	44.4%
ш	FT%	5-11	45.5%
GI	#FG%	25-53	47.2%
ш	3PT%	10-19	52.6%
ш	FT%	7-18	38.9%
<u> </u>	Deed	Dail Rabe	undix II, I

U SI	<u>-10</u>		De	eord: 1-			_			_		_	_	_	_			_
				FG	3P	FT	Re	bou	nds	Fo	uls	TΡ	AS	то	ет	Blo	cks	+/
NO.	Name		Min	M-A	M-A	M-A	OR	DR	TOT	PF	FD	••	~3	2	5	B\$	BA	**
11	Dusan Mahorcic	F	18:21	4-4	0-0	0-0	2	3	5	2	3	8	0	0	0	0	0	15
0	Terquavion Smith	G	32:15	9-15	3-7	5-7	1	2	3	1	5	26	5	1	2	1	0	4
1	Jarkel Joiner	G	28:44	7-10	1-4	3-3	0	3	3	1	2	18	8	3	0	0	0	4
5	Jack Clark	G	28:11	6-11	3-6	0-0	1	6	7	1	0	15	2	1	3	2	0	3
14	Casey Morsell	G	25:07	4-9	2-5	0-0	1	2	3	1	3	10	3	0	3	0	1	4
30	D.J. Burns Jr.		18:02	5-5	0-0	0-0	2	8	10	1	0	10	0	2	1	1	0	3
10	Breon Pass		14:57	0-1	0-1	0-0	0	0	0	5	0	0	1	2	0	0	0	1
24	Ernest Ross		11:44	3-5	0-1	0-0	0	1	1	4	0	6	0	2	1	1	0	1
21	Ebenezer Dowuona		03:46	0-0	0-0	0-0	0	1	1	0	0	0	0	0	0	1	0	-4
4	LJ Thomas		04:41	0-1	0-0	0-0	1	0	1	1	0	0	1	2	0	0	0	-4
12	Chase Graham		04:00	1-2	1-2	0-0	0	1	1	0	1	3	0	0	0	0	0	1
13	KJ Keatts		04:00	0-1	0-1	0-0	0	0	0	1	0	0	0	1	0	0	0	1
20	Alex Nunnally		03:06	0-0	0-0	0-0	0	1	1	2	0	0	0	0	0	0	0	1
22	Jordan Snell		03:06	1-1	1-1	0-0	0	0	0	0	0	3	0	0	0	0	0	1
ear	n						1	1	2			0		0				
ota	is			40-65	11-28	8-10	9	29	38	20	14	99	20	14	10	6	1	4

	Shooti	ng By Pe	orlod
•/-	1st FG%	19-31	61.3%
19	3PT%	5-14	35.7%
47	FT%	6-6	100%
41	2 nd FG%	21-34	61.8%
32	3PT%	6-14	42.9%
49	FT%	2-4	50%
30	GM FG%	40-65	61.5%
10	3PT%	11-28	39.3%
17	FT%	8-10	80.0%
-2	Deed	Dail Rabo	rundix 1. 0
-2			
1			

10 8	★ -73		M	eorsk 24														
				FG	3P	FT	Re	bou	ınds	Fo	uls	ΤP	40	то	от	Blo	cks	+/-
NO.	Name		Min	M-A	M-A	M-A	OR	DR	TOT	PF	FD	IP	AS	10	31	B\$	BA	+/-
11	Dusan Mahorcic	F	19:07	3-6	0-0	3-6	2	2	4	4	3	9	0	2	0	1	0	-5
0	Terquavion Smith	G	40:00	6-12	4-9	3-5	0	2	2	2	3	19	6	4	2	0	0	6
1	Jarkel Joiner	G	36:51	6-13	0-2	5-6	2	4	6	0	4	17	3	1	2	0	0	2
5	Jack Clark	G	31:23	2-7	0-3	6-7	2	8	10	2	7	10	2	0	5	1	0	7
14	Casey Morsell	G	31:06	2-6	0-3	4-6	1	4	5	3	4	8	0	1	0	1	1	1
10	Breon Pass		12:07	1-1	0-0	0-0	0	0	0	2	0	2	1	1	2	0	0	11
30	D.J. Burns Jr.		17:51	2-2	0-0	0-0	0	2	2	3	0	4	2	4	1	2	0	7
24	Ernest Ross		08:37	1-1	0-0	0-2	0	2	2	2	1	2	0	1	0	0	0	-1
21	Ebenezer Dowuona		02:58	1-1	0-0	0-0	0	1	1	1	0	2	0	0	0	0	0	2
Tear	n						1	1	2			0	Г	0	П			
Tota	ils			24-49	4-17	21-32	8	26	34	19	22	73	14	14	12	5	1	6
													R	din	bel	Foul	k:N	ONE

ı.	Shooti	ng By Pe	orlod
-	1st FG%	14-24	58.3%
-5	3PT%	4-10	40.0%
6	FT%	7-11	63.6%
2	2nd FG%	10-25	40.0%
7	3PT%	0-7	0.0%
1	FT%	14-21	66.7%
11	GM FG%	24-49	49.0%
7	3PT%	4-17	23.5%
1	FT%	21-32	65.6%
2	Dead	Dell Rebi	rundik U, O

	AP	ST
Magest lead	O (1#20:00)	61 (2 ^{th)} 6:36)
Best Gooring Run	4(1 [#] 3:02)	14(1 st 10:62)
Load Changes		0
Times Tied		1
Time with Load	00:00	39:40

Points from	AP	ST	Perio	d by I	Period	Scoring
Tumovere	ю	8		1at	2nd	ाठा
Palint	8	8	-	~	~	
Becord Charce	•	5	~	21	29	60
Pack Sreaks	-	26		48	80	88
Bench	16	N	•	P	3	••

	CU	ST	Dair
Piggest lead	3 (1 st 19:40)	8 (2 nd 11:16)	100
Seat Gooring Run	7(1 [#] 8:55)	8(1 ⁴⁸ 1841)	Pat
Load Changes		7	344
Times Tied		5	Par
Time with Load	08:25	28:43	Ber

CU	ST	Period by Period Scoring												
æ	18		1et	and	TOT									
26	34				_									
7	10	60	39	33	€7									
	21		_	-										
21	10	•'	30	~	73									
	*	20 18 28 34 7 10	20 16 26 34 7 10	20 16 1at 28 34 7 10 CU 34	20 16 1et 2nd 28 34 7 10 CU 34 33									

NC STATE 107, FIU 74 GAME 3: NOVEMBER 15, 2022 ◆ PNC ARENA

NC STATE 74, ELON 63 GAME 4: NOVEMBER 19, 2022 ◆ PNC ARENA

ΝC	24								HEN												
mu -	PA		ne.	eord: 3-													•	alen Pi	gmin Siyosa, Au	do Palad	WE , J
				FG	3P	FT	Re	ebou	nds	Fo	uls		AS			Blo	cks	+/-	Shooti	ng By Pe	priod
NO.	. Name		Min	M-A	M-A	M-A	OR	DR	TOT	PF	FD	"	AS	10	31	BS	BA	+/-	1st FG%	12-26	46
0	Nick Guadarrama	F	22:39	2-4	1-2	0-0	0	1	1	3	2	5	2	2	2	0	1	-21	3PT%	4-10	40
44	Seth Pinkney	C	13:52	2-2	0-0	1-2	0	4	4	1	1	5	1	0	1	2	0	-12	FT%	4-7	57
1	Dashon Gittens	G	21:51	3-6	1-2	0-0	0	3	3	2	1	7	1	1	0	1	0	-20	2 nd FG%	19-32	59
2	Denver Jones	G	28:07	7-12	2-7	3-5	0	1	1	0	3	19	1	5	2	0	0	-26	3PT%	1-8	12
3	Javaunte Hawkins	G	21:29	0-2	0-2	0-0	0	1	1	0	0	0	4	2	0	0	0	-24	FT%	3-8	37
4	Arturo Dean		17:45	3-10	0-0	0-0	2	2	4	3	0	6	2	4	2	0	0	-20	GM FG%	31-58	53
21	John Williams Jr.		20:27	6-8	0-1	2-2	1	3	4	2	2	14	2	2	1	1	1	-20	3PT%	5-18	27
33	Mohamed Sanogo		18:12	4-5	0-0	1-5	0	4	4	3	5	9	0	1	1	0	0	-2	FT%	7-15	46
12	Dante Wilcox		07:51	0-0	0-0	0-0	0	0	0	1	0	0	0	1	0	0	0	-24	Dead	Buil Pabe	und
23	Petar Krivokapic		15:10	1-3	1-3	0-1	1	0	1	1	1	3	1	3	0	0	0	-8	l		
11	Jayden Brewer		06:10	3-6	0-1	0-0	0	0	0	0	0	6	0	0	0	0	2	0	l		
24	Jaden Grant		03:25	0-0	0-0	0-0	0	2	2	0	0	0	0	1	0	0	0	6	l		
25	Cameron Wilson		03:02	0-0	0-0	0-0	0	1	1	0	0	0	0	0	0	0	0	6	l		
Tear	m						1	1	2			0		0					l		
Tota	als			31-58	5-18	7-15	5	23	28	16	15	74	14	22	9	4	4	-33	l		
													7	į		Fou		ONE	ī		

8			Shooti	ng By Po	priod
A	+	1 st	FG%	12-26	46.2%
1	-21	Ш	3PT%	4-10	40.0%
)	-12	ш	FT%	4-7	57.1%
)	-20	2 nd	FG%	19-32	59.4%
)	-26		3PT%	1-8	12.5%
)	-24		FT%	3-8	37.5%
)	-20	GM	FG%	31-58	53.4%
1	-20	ш	3PT%	5-18	27.8%
)	-2	Ш	FT%	7-15	46.7%
)	-24	_	Dead	Dail Pabe	rundic 4, 8
)	-8	l			
2	0				
)	6				

MC	'44								B PHC											-	11,3
Hon -	-6		ne.	eord: 1-												Ů.		Ros G	rana, Las Cas	rel, Tom	y Marries
NO.	Name		Min	FG M-A	3P M-A	FT M-A			nds тот			ΤP	AS	то	ST	Blo	cks BA	+/-	Shootii	ng By Pe 9-30	orlod 30.0%
14	Zac Ervin	F	30:48	3-12	0-5	0-0	0	5	5	1	0	6	1	0	0	0	0	-16	зрт%	5-15	33.31
4	Sam Sherry	С	23:24	2-5	1-3	3-3	1	4	5	1	2	8	0	1	0	0	0	-16	FT%	4-5	80%
0	Sean Halloran	G	34:33	4-13	1-6	0-0	0	4	4	1	2	9	6	3	1	0	3	-14	2 nd FG%	14-29	48.3%
3	Max Mackinnon	G	38:51	5-7	1-2	0-0	0	5	5	2	0	11	3	3	1	2	0	-4	3PT%	2-10	20.0%
5	Torrence Watson	G	33:10	6-14	4-8	4-6	2	6	8	0	4	20	1	2	0	0	0	-4	FT%	6-8	75%
2	JaDun Michael		10:32	2-2	0-0	1-2	0	2	2	2	2	5	0	0	0	0	0	-2	GM FG%	23-59	39.0%
30	Andrew Junkin		06:32	0-0	0-0	0-0	0	1	1	3	1	0	1	0	0	0	0	-3	3PT%	7-25	28.0%
33	John Bowen		09:53	0-4	0-1	0-0	1	2	3	1	0	0	0	0	2	0	1	8	FT%	10-13	76.9%
22	LA Pratt		12:17	1-2	0-0	2-2	0	0	0	1	1	4	2	0	0	0	0	-4	Deed	Buil Rube	undix 2
Tean	n						1	3	4			0		1	Г						
Tota	ils			23-59	7-25	10-13	5	32	37	12	12	63	14	10	4	2	4	-11			

min - 1007			word: 5														
		Min	FG M-A	3P M-A	FT M-A						ΤP	AS	то	ST	Blo	CKS BA	+/-
Dusan Mahorcic	F	20:57	4-5	0-0	4-5	3	5	8	1	4	12	1	1	2	0	0	23
Terquavion Smith	G	22:11	6-15	1-8	2-2	1	3	4	3	4	15	6	5	6	1	2	20
Jarkel Joiner	G	28:35	9-15	6-8	2-2	1	2	3	1	2	26	5	0	3	0	0	30
Jack Clark	G	11:26	1-4	0-2	0-0	0	0	0	2	0	2	1	0	0	0	0	7
Casey Morsell	G	27:02	10-13	6-7	0-0	2	2	4	2	0	26	0	1	3	0	1	22
Ernest Ross		18:21	2-3	0-1	0-1	0	5	5	2	1	4	0	0	0	3	0	10
D.J. Burns Jr.		15:38	0-3	0-0	3-4	1	3	4	4	2	3	1	2	0	0	1	16
Breon Pass		19:18	2-6	0-3	3-3	0	1	1	0	2	7	4	3	2	0	0	26
Greg Gantt		11:29	0-0	0-0	0-0	0	3	3	0	0	0	1	1	0	0	0	25
LJ Thomas		12:32	5-7	2-2	0-0	1	1	2	1	1	12	2	0	1	0	0	10
Ebenezer Dowuona		03:25	0-3	0-0	0-0	2	0	2	0	0	0	0	0	0	0	0	-6
Chase Graham		03:02	0-1	0-1	0-0	0	1	1	0	0	0	0	0	0	0	0	-6
Alex Nunnally		03:02	0-1	0-1	0-0	0	0	0	0	0	0	0	0	0	0	0	-6
Jordan Snell		03:02	0-0	0-0	0-0	0	0	0	0	0	0	0	0	0	0	0	-6
n						3	0	3	Г		0		0				
ls			39-76	15-33	14-17	14	26	40	16	16	107	21	13	17	4	4	33
	Terquavion Smith Jarkel Joiner Jarkel Joiner Jack Clark Casey Morsell Ernest Ross D.J. Burns Jr. Breon Pass Greg Gantt LJ Thomas Ebenezer Dowoona Chase Graham Alex Nunnally Jordan Snell	Name Dusan Mahoroic Ferquavion Smith Gustro Joiner Jack Clask Gasey Morsel Gresel Gasey Morsel Gresel Gasey Morsel Greg Gant Li Thomas Chase Graham Akex Nunnally Jordan Snel n	Name Min Dusen Mahoroic F 20:57 Ferquavion Smith G 22:11 Ferquavion Smith G 22:12 Jack Clark G 12:25 Jack Clark G 12:26 Casey Morsell G 27:02 Ernest Ross 15:36 36:26 Specor Pass 19:18 30:18 Greg Gantt 11:23 22 Ebenezer Downona 03:02 7 Chase Graham 03:02 7 Alax Nunnally 03:02 7 Alax Nunnally 03:02 7 The Special Spec	Name	Name Min FA 3 PA Dusen Mahordic F 20.57 4.5 0.0 Terguavion Smith G 2211 6.15 1.8 Terguavion Smith G 2215 6.15 1.6 Jank Glank G 1126 1.4 0.2 Casey Monel G 2702 10-13 6.7 Casey Monel B 2702 10-13 6.7 Lo Burns Jr. 1538 0.3 0.0 Descend Pass 18:18 2.6 0.3 Greg Gard 11:29 0.0 0.0 Li Thomas 12:23 5.7 2.2 Debracer Downona 03:20 0.0 0.1 0.1 Chase Graham Aus Charlam 0.00 0.0 0.1 0.1 Jordan Snell 0.30 0.0 0.0 0.0 0.0 0.0	Name Min FG 3P FT Dusen Mahoroic F2 25.7 4.5 0.0 4.5 Tergrawlon Smith G 22.11 6.15 1.8 2.0 4.5 1.6 0.4 4.5 2.0 4.5 1.6 2.0 2.0 4.5 4.0 2.0 2.0 2.0 2.0 4.0 2.0	Name	Name Min FC 3 PM FR Rebo Dussn Mahorcic F 120.57 45 6.0 4.5 3 5 Tergrawlon Smith G 2211 6.1 4.2 2.0 4.5 3 5 Tergrawlon Smith G 2211 6.1 4.2 2.0 4.2 1 2 Jack Clark G 1128 1.4 6.2 0.2 1 2 Casey Monrell G 1272 10.1 5.7 0.0 2 2 2 Emect Ross 18 18 2.2 1.3 4 1 3 1 1 3 3 0 1 2 2 2 Emect Ross 6 20 0 3 3 0 1 3 0 0 2 2 2 2 1 3 0 0 3 0 0 0 3 0 0 0	Name Min FG 3P FT Rebounded Duss Mahorcic FF 250.57 45 0.0 4.5 3 5 60 10 10 10 10 10 10 10 1 3 1 3 1 3 1 3 4 1 3 1 3 4 1 3 4 1 3 4 1 2 1 2 3 1 4 9.2 0 <	Name	Name Min FC 4 Max Min EVA FC Rebounds Fouls Fouls Dussn Mahorsic F 250.57 4-5 0-0 4-5 3 5 1 4 Tergrawion Smith G 2211 6-1 18-2 2-2 1 3 4 1 4 4-2 0-0 0 <td< td=""><td>Name Min FG 38 / PK FT Rebounde Foul Type Type</td><td> Name</td><td> Name</td><td>Name Min FG 3 by FT Rebounde Fouls TP As TO ST 0 9 Dussn Mahorcic FZ 15 cm 4.5 0.0 4.5 3 5 8 1 4 1 1 1 2 1 2 3 5 8 1 4 1 1 1 2 1 1 3 4 3 5 8 1 4 1 1 2 1 2 3 1 2 2 1 2 3 1 2 2 1 2 3 1 2 2 1 2 3 1 2 2 1 2 3 1 2 2 1 0 0 0 0 2 2 4 2 0 1 3 4 4 2 1 1 3 4 4 2 1 1</td><td> Name</td><td> Name</td></td<>	Name Min FG 38 / PK FT Rebounde Foul Type Type	Name	Name	Name Min FG 3 by FT Rebounde Fouls TP As TO ST 0 9 Dussn Mahorcic FZ 15 cm 4.5 0.0 4.5 3 5 8 1 4 1 1 1 2 1 2 3 5 8 1 4 1 1 1 2 1 1 3 4 3 5 8 1 4 1 1 2 1 2 3 1 2 2 1 2 3 1 2 2 1 2 3 1 2 2 1 2 3 1 2 2 1 2 3 1 2 2 1 0 0 0 0 2 2 4 2 0 1 3 4 4 2 1 1 3 4 4 2 1 1	Name	Name

NO.	Name		Min	FG M-A	3P M-A	FT M-A		bou DR	nds TOT	Fo		ΤP	AS	то	ST	Blo	cks BA	+/-
11	Dusan Mahorcic	F	22:07	4-6	0-0	1-2	3	10	13	2	3	9	0	1	0	2	0	6
0	Terquavion Smith	G	34:49	6-16	4-13	0-0	0	1	1	3	3	16	5	1	2	0	0	9
1	Jarkel Joiner	G	30:08	3-6	1-1	0-0	1	2	3	2	1	7	4	3	1	1	0	12
5	Jack Clark	G	35:25	9-18	3-10	0-0	2	8	10	2	0	21	2	0	2	1	0	21
14	Casey Morsell	G	36:56	6-11	3-6	0-0	1	6	7	2	0	15	1	0	1	0	1	14
30	D.J. Burns Jr.		17:53	1-5	0-0	2-2	0	0	0	2	2	4	1	1	0	0	1	5
4	LJ Thomas		10:08	0-4	0-1	0-0	2	3	5	0	1	0	2	1	0	0	0	-1
10	Breon Pass		07:59	0-1	0-1	0-0	0	0	0	0	0	0	0	0	0	0	0	-1
24	Ernest Ross		04:35	0-2	0-1	2-2	0	0	0	0	1	2	0	0	0	0	0	-10
Tear	n						0	2	2	Г		0		0	Г			
Tota	ils			29-69	11-33	5-6	9	32	41	13	11	74	15	7	6	4	2	11
							Tee	hnik	el Po	ulk			c 2*	434	64	hos	t: 2*	4:0

Shootle	ng By Pe	priod
1st FG%	13-36	36.1%
3PT%	7-19	36.8%
FT%	4-4	100%
2 nd FG%	16-33	48.5%
3PT%	4-14	28.6%
FT%	1-2	50%
GM FG%	29-69	42.0%
3PT%	11-33	33.3%
FT%	5-6	83.3%
Deed	Buil Rubs	undic 0, 0

	FIU	NCSU	Doir
Figure lead	2(1#18:31)	30 (2 rd 3:55)	100
Seet Gooring Run	8(2 ⁴⁴ 12:62)	13(1810-25)	Pel
Leed Changes		1	800
Times Tied		1	
Time with Load	00:36	38:08	

nts from	FÜ	NCSU	Period b	y Pe	riod S	coring
NOTE:	2	26		1et	241	ाठा
M	\$	44		32		74
and Chance	4	18	MU	-	*	/*
t Breaks	20	37	MCSU		-	107
ich 💮	8	26		av.	8	107

	ELON	ST	Points
Figgest lead	3 (14 17:54)	13 (2 ⁴⁴ 17:47)	Points
	7(19 11:20)		Pelni
Leed Changes		3	Decon
Times Tied		2	Past B
Time with Load	00:38	38:05	Bench

from	ELON	ST	ı	Period b	w Pe	riod S	coring
THE STATE OF	8	10	ı		1et	244	TOT
	32	3	ı	ILON	-	-	63
d Chance		•	ı	ELCH!	zı	30	-
irealia	9	16	ı	S T	-	37	74
1	9	•	ı	•,	37	av	/~

NC44 NO State - 74

- en

NO. Name

Seet Gooring Ru

8(2rd 18:01) 6(1^{cd} 0:03)

NC8 31 43 74

KAN 39 41

#3/3 KANSAS 80, NC STATE 74 NC STATE 76, #RV/RV DAYTON 64 GAME 5: NOVEMBER 23, 2022 ◆ IMPERIAL ARENA GAME 6: NOVEMBER 24, 2022 ◆ IMPERIAL ARENA New York 120 PM Source Dunables: EST: Allendances 1,270 NC 214 Icial Baskethall Box Score - Real Deyton at NC State Into Provid - Impail Arms, Parall RE Bask Stowers Ballin & Ali-Official Backscholl Box Secre - Final NC State at Kansas and Preset - Imperial Arms, Par Et Rai Day Marrier Bally 4 Africa NO. Name 2 Toumani Camara 15 DaRon Holmes II 15 DaRon Holmes II 15 Mike Shararyjamts 11 Malachi Smith 24 Kobe Ervis 23 R.J. Blakney 22 Mustapha Amzil 12 Zimi Nwokeji 12 Zimi Nwokeji 24 Brady Uni 50 Ty Locklear 25 Cole Hatkevich 54 Atticus Schuler Team FT Ret MA OR I 1-2 2 5-6 3 0-1 0 3-4 0 0-0 0 0-1 1 1-2 1 0-0 0 0-0 0 0-0 0 0-0 0 0-0 0 0-0 0 0-0 0 0-0 0 FG M-A TP AS TO ST BIOCKS 50.0% 20.0% 20.0% 47.8% 16.7% 81.8% 49.1% 18.2% 62.5% 15-30 1-5 1-5 11-23 1-6 9-11 26-53 2-11 FG% 3PT% FT% OR DR TOT PF FD 0-0 7-8 5-6 2-7 5-15 4 9 2 3 6 7 3 3 5 8 6-11 0-0 2-7 0-2 1-4 5-8 0-0 0-1 0-0 1 4 2 2 0 1 0 100% 41.9% 33.3% 77.8% 0 Terquavion Smith 2 0 0 1 0 0 0 0 0 0 -9 -2 -4 -12 3-10 1-4 4-5 1-2 0-0 0-0 0-0 0-0 0-0 0-2 0-2 0-1 1-1 0-0 0-0 0-0 0-0 Jarkel Joiner G 39:14 6-15 FG% 13-31 3 0 2 2 3 2 1 0 0 1 G 33:02 G 36:33 15:20 0-0 4-4 2-4 5 Jack Clark 14 Casey Morsel 2-6 6-10 3-7 0-1 0-1 3PT% FT% 3 8 5 0 3-9 14-18 FT% 24-62 8-22 18-22 38.79 36.49 81.89 30 D.J. Burns Jr. 06:58 08:26 0-0 0-0 0 1 1 2 0 2 2 2 2 4 62 8-22 18-22 12 26 38 18 17 74 8 13 9 3 0 -6 3 4 7 0 3 3 2-11 10-16 10 18 28 19 17 64 13 18 7 0 4 -12 Technical Pouls:Bench 2nd13:33Coach 2nd13:33 Record: J-C Shooting By Period FG M-A 4-5 4-13 7-12 5-9 3-10 5-7 2 9 11 1 2 3 5 5 0 2 2 2 1 0 3 3 1 1 10 11 3 1 1 2 3 0 0 0 0 1 10 Jalen Wilson 34:49 5-15 1-5 8-12 3PT% FT% 9-14 2-4 64.3% 50% 38.5% 14.3% 80% 41.4% 47.6% 75.9% NO. Name 24 KJ Adams, Jr. 3 Dajuan Harris 4 Gradey Dick 4-7 4-7 7-17 F 24:39 0-0 1-1 6-12 2-3 0-0 0-0 0-0 0-0 5-6 5-5 4-6 0-0 0-0 NO. Name 11 Dusan Mahorcic 0 Terquavion Smith 1 Jarkel Joiner 5 Jack Clark 14 Casey Morsel 10 D.J. Burns Jr. 24 Ernest Ross 1 LJ Thomas 12 Chase Graham 13 KJ Keatts 13 KJ Keatts 20 Alex Nunnally 21 Ebenezer Downor 10-26 1-7 20-25 4-12 2-4 13-27 33.3% 50% 48.1% 20.0% 80% 49.1% 27.3% 73.7% 1-2 1-2 11-13 0-0 0-0 0-0 1-2 0-0 0-0 0-0 0-0 0-0 0-0 2-7 2-5 0-3 2-6 0-0 0-0 0-1 0-0 0-0 0-0 2 2 0 3 0 3 3 6 3 3 1 1 1 0 0 1 0 0 0 0 0 0 0 0 4 3 9 6 2 G 37:08 3PT% FT% FG% 3PT% FT% 2-6 1-3 1-2 0-1 15 Kevin McCulla G 33:45 0 0 0 0 1 0 0 2-10 12-15 Bobby Pettiford Ernest Udeh Jr. Joseph Yesufu 17:51 08:59 05:15 M FG% 3PT% FT% 24-58 10-21 G 38:14 15:00 28-57 6-22 14-19 04:30 10:09 0-0 0-1 0-0 0-0 0-0 0-0 35 Zuby Ejiofor 0-0 0-0 24-58 10-21 22-29 10 29 39 17 17 80 14 13 7 0 3 6 00:33 00:33 NCS KAN NCS KAN 10 19 18 29 0 15 19 22 10 8 4 Jordan Snell Period by Period Scoring 3 2 5 0 5 5 28-57 6-22 14-19 13 21 34 17 17 76 12 16 7 4 0 12 Placent lead 3 (1#18:13) 9 (2# 11:14) Tumovere Peint

| DAY | NCS | | NCS | | NCS |

23:07

o Tied 14:53

| Points from | DAY | NCS | Turntovere | 17 | 22 | Paint | 46 | 36 | Becond Chance | 13 | 17 | Past Streets | 4 | 10 | Besoft | 12 | 11 |

12 11

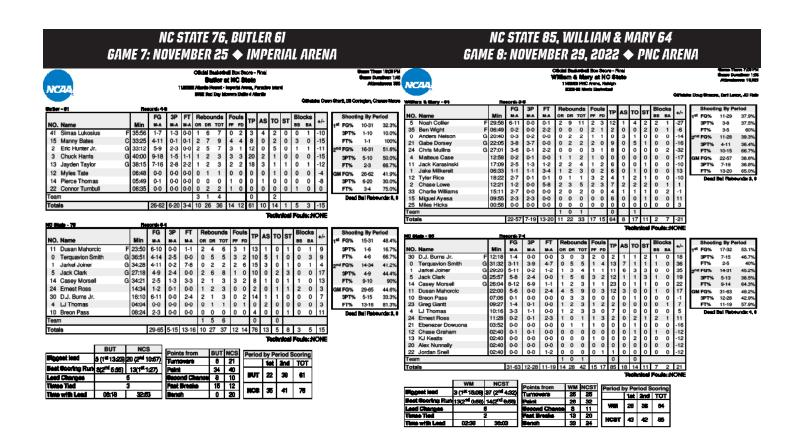
Period by Period Scoring

1et | 2nd | TOT

84

DAY 32 32

NCB 36

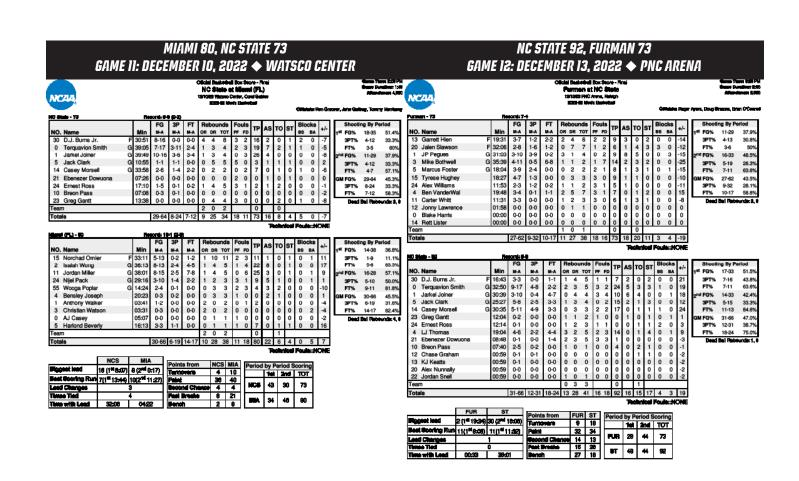


NC STATE 94, COPPIN STATE 72 PITT 68, NC STATE 60 GAME 9: DECEMBER 2, 2022 ◆ PNC ARENA GAME 10: DECEMBER 6, 2022 ◆ REYNOLDS COLISEUM SEPA SE 120 IE/100 ACCALA Philobargh of NC State 19662 PIC Aves, Range 822-8 Note Balletal NC44 FG M-A 0-3 8-17 4-6 3-11 2-4 5-8 0-2 1-7 1-1 0-2 1-3 0-2 Mintergit - O FT M-A 0-0 5-7 5-9 0-0 1-1 5-7 0-0 0-0 0-0 0-0 0-0 3P M-A 0-2 3-4 0-0 1-8 0-2 0-0 0-2 1-4 0-0 0-2 1-3 NO. Name 24 Daniel Titus 3 Sam Sessoms 4 Nendah Tarke 10 Kam'Ron Blue 25 Isalah Gross 1 Justin Steers 13 Alex Rojas 2 Mike Hood 33 Luka Tekavolo 0 Maik Battle 20 Christian Sutton 11 GJ Scott Testin Rebounds Fouls 34.4% 14.3% 57.1% 41.2% 30.8% 80% 37.9% 22.2% 66.7% FG% 3PT% FG% 3PT% FT% FG% 3PT% FG% 3PT% FF% 11-32 2-14 8-14 14-34 4-13 8-10 25-66 6-27 16-24 13-24 54.2 3 5 8 3 4 0 0 0 3 3 0 2 2 3 5 0 9 9 2 1 0 4 4 1 6 0 3 3 2 0 0 3 3 0 0 1 1 2 3 0 G 37:14 G 34:56 G 26:34 G 14:28 3-9 4-5 12-30 4-9 3-5 3PT% FT% 33.31 0 0 0 3 0 0 0 0 4 John Hugley IV 0 Nelly Cummings 3 Greg Elliott 11 Jamarius Burton F 14:09 G 35:28 G 30:15 1-3 1-7 3-6 9-14 0-0 3-3 0-1 0 0 801 40.01 0-0 1-6 1-3 0-1 2-4 0-1 0-0 0 0 0 0 1 1 0 1 2 2 0 0 -12 -19 -9 -5 3 FG% 14:28 21:57 03:58 09:44 06:58 19:23 12:41 3-13 8-10 25-54 6-22 23.1% 80% 46.3% 27.3% 3PT% FT% 6-6 0-0 0-0 0-0 G 37:39 0 4-9 0-1 3-5 23:21 31 Jorge Diaz Graham33 Federiko Federiko 06:02 24:49 0 5 Nate Santos 0 1 1 0 1 1 25-54 6-22 12-15 4 29 33 17 19 68 10 14 5 4 2 8 Totals 40 Stab - 60 Rebounds Fouls OR DR TOT PF FD TP AS TO ST Blocks FG M-A 3-4 5-13 NO. Name 11 Dusan Mahorcic 12 Terquavion Smith 1 Jarkel Joiner 5 Jack Clark 14 Casey Morsel 30 D.J. Burns Jr. 4 LJ Thomas 10 Breon Pass 10 Breon Pass 11 Ebenezer Dowu 12 Chase Graham 13 KJ Keatts 20 Alex Nunnally 22 Jordan Snell Team Totals 3P M-A 0-0 3-8 0-7 1-3 0-0 1-1 1-1 0-0 51.4% 52.6% 42.9% Rebounds OR DR TOT 1 2 3 2 4 6 1 5 6 2 7 9 1 1 2 3 3 6 2 2 4 0 1 1 0 0 0 0 0 0 NO. Name OR DR TOT 2 3 5 2 3 5 2 3 5 4 6 10 2 3 5 1 2 3 0 2 2 0 1 1 1 2 0 0 0 0 0 1 1 0 0 0 0 1 0 1 M-A 3-6 2-2 1-2 NO. Name 11 Dusan Mahorcic 0 Terquavion Smith 1 Jarkel Joiner 3 3 4 3 1 4 3 1 2 0 2 4 2 0 0 0 1 0 BS BA 0 0 0 0 0 1 2 2 0 1 0 0 0 0 0 0 0 0 0 0 # FG% 10-34 29.41 F 20:12 G 28:50 G 35:30 G 31:34 1-3 0-0 6-12 5-7 0-4 1-4 0-0 0-0 1-1 0-0 0-1 0-0 0-0 3-5 2-5 1-2 0-0 0-0 2-2 0-0 1-2 0-0 0-0 0-0 3PT% FT% 10-19 3-7 F 13:23 0 0 0 0 0 0 0 0 0 0 G 32:07 G 38:03 FG% 3PT% FT% 3-7 18-34 3-10 6-9 36-69 13-29 52.9% 30.0% 66.7% 11-26 0-12 FG% 42.31 5 Jack Clark 14 Casey Morsell 30 D.J. Burns Jr. G 26:21 G 39:36 21:54 0-8 4-8 5-10 3PT% FT% 3-12 7-12 25.0% 58.3% 2-2 0-0 3-6 0-0 0-0 1-1 G 33:48 15:12 3-9 3-5 1-1 3-3 1-2 0-0 0-1 0-0 52.2% 44.8% 56.3% 08:16 10:36 09:30 01:40 01:13 M FG% 3PT% FT% 21-60 6-27 12-19 35.0% 23 Greg Gantt 4 LJ Thomas 21 Ebenezer D 1-1 2-2 0-0 13:39 10:14 00:44 63.2% 24 Ernest Ross 1-2 0 2 2 0 0 0 21-60 6-27 12-19 12 27 39 19 17 60 9 12 8 2 4 -8 Period by Period S **Flooret** leed 12 (2nd 10:30) 3 (1^{et} 18:43) | Points from | CSU NCSU | Tumovere | 13 | 18 | Paint | 32 | 38 | Record Chance | 12 | 19 | Pact Breaks | 16 | 22 | Magest lead Best Gooring Ru Period by Period Scoring 0 (1#20:00) 25 (1#8:88) 0 (1#6:12) 12(1#8:68) Beet Gooring Run 8(1⁴⁶0:04) 7(2¹⁴ 13:08) UF 33 35 66 Leed Changes Times Tied CSFU 32 40 72 Leed Changes 28

Three Tled

NCBU

32 60



NC STATE 70, VANDERBILT 66 GAME 13: DECEMBER 17, 2022 ◆ UNITED CENTER

NC STATE 76, LOUISVILLE 64 GAME 14: DECEMBER 22, 2022 ◆ PNC ARENA

м	OSK L	1
	Bearing Self (S.D.	

46 -70		Re	eord: 10	M																
			FG	3P	FT	Re	bou	nds	Fo	uls	-		3		Blo	cks		Shoo	ting By Po	bolte
. Name		Min	M-A	M-A	M-A	OR	DR	TOT	PF	FD	IP	AS	10	81	88	BA	+/-	1st FG%	13-31	41.9%
D.J. Burns Jr.	F	27:51	6-9	0-0	6-6	6	3	9	3	3	18	3	2	0	1	0	13	3PT%	4-13	30.8%
Terquavion Smith	G	36:16	6-20	2-8	2-4	1	3	4	3	4	16	5	2	3	0	0	3	FT%	4-6	66.7%
Jarkel Joiner	G	38:38	3-8	1-1	5-6	1	4	5	2	6	12	2	1	0	1	0	7	2 nd FG%	11-27	40.7%
Jack Clark	G	33:40	2-7	2-6	1-2	2	6	8	1	1	7	0	0	1	1	1	0	3PT%	3-9	33.3%
Casey Morsell	G	36:14	6-10	2-6	1-2	0	3	3	0	1	15	1	1	0	0	0	2	FT%	11-14	78.6%
LJ Thomas		04:34	0-0	0-0	0-0	1	2	3	1	0	0	0	0	0	0	0	-1	GM FG%	24-58	41.4%
Ebenezer Dowuona		07:34	0-1	0-0	0-0	1	0	1	3	0	0	0	0	0	2	0	-3	3PT%	7-22	31.8%
Ernest Ross		11:15	1-3	0-1	0-0	1	2	3	4	1	2	0	1	0	0	1	-1	FT%	15-20	75.0%
Breon Pass		03:58	0-0	0-0	0-0	0	0	0	0	0	0	0	0	0	0	0	0	Dee	d Bail Rabi	sunde: 4. 0
m						0	2	2			0	П	0	Г						
als			24-58	7-22	15-20	13	25	38	17	16	70	11	7	4	5	2	4			
				_		_			_		_	=	_		-					

Locale	Mile - 11		Ne	eord: 2-	H P	9																
				FG	3P	FT	Re	ebou	ınds	Fo	uls			то		Blo	cks	+/-		Shootl	ng By Pe	rlod
NO.	Name		Min	M-A	M-A	M-A	OR	DR	TOT	PF	FD	יין	AS	lio	81	B\$	BA	+/-	18	FG%	10-24	41.75
1	Mike James	F	34:32	5-6	0-1	0-1	0	5	5	5	1	10	0	3	2	2	0	0		3PT%	4-6	66.75
5	Brandon Huntley-Hatfield	F	37:37	5-7	1-1	1-3	3	9	12	1	2	12	1	3	2	0	0	-11		FT%	4-6	66.75
21	Sydney Curry	F	23:19	7-10	0-0	2-5	1	4	5	5	3	16	1	1	0	0	0	9	2 ⁿ	FG%	13-21	61.95
24	Jae'Lyn Withers	F	16:42	0-3	0-0	1-2	1	2	3	2	1	1	0	3	0	1	1	3		3PT%	0-2	0.05
3	El Ellis	G	35:30	2-9	1-2	10-11	1	3	4	0	6	15	2	5	1	1	2	-10		FT%	10-18	55.65
12	JJ Traynor		09:18	0-1	0-0	0-0	0	1	1	1	0	0	0	0	0	0	0	-14	GI	#FG%	23-45	51.15
22	Kamari Lands		19:43	2-7	1-3	0-0	0	1	1	1	1	5	1	3	1	0	0	-21		3PT%	4-8	50.05
4	Roosevelt Wheeler		09:46	0-0	0-0	0-0	0	1	1	0	0	0	0	0	1	0	0	-8		FT%	14-24	58.35
15	Hercy Miller		06:18	2-2	1-1	0-2	0	0	0	0	2	5	0	0	1	0	0	-2	_	Deed	Dail Rabe	undic II.
23	Alexander Payne		02:27	0-0	0-0	0-0	0	0	0	0	0	0	0	0	0	0	0	-8				
0	Devin Ree		02:38	0-0	0-0	0-0	0	0	0	0	1	0	0	0	0	1	0	1				
11	Fabio Basili		02:10	0-0	0-0	0-0	0	1	1	2	0	0	0	0	0	0	0	1				
Tear	m						0	0	0	Г		0		1								
Tota	ils			23-45	4-8	14-24	6	27	33	18	17	64	5	19	8	5	3	-12				
								Te	ohek	41	3	. Wi	hen	141	2/45	Com	n 2°	420				

- F		Tie.	eord: J-														
			FG	3P	FT	Re	bou	ınds	Fo	uls	TD	40	τo	ОТ	Blo	cks	. 1.
Name		Min	M-A	M-A	M-A	OR	DR	TOT	PF	FD	IP	AS	10	31	B\$	BA	+/-
Myles Stute	F	32:06	6-10	4-8	0-1	0	2	2	2	1	16	0	0	1	1	0	-3
Liam Robbins	С	26:15	3-12	0-1	4-5	2	2	4	1	4	10	2	1	0	1	1	-5
Jordan Wright	G	19:29	2-5	0-2	0-0	1	2	3	1	1	4	0	0	0	0	1	2
Ezra Manjon	G	26:37	5-12	0-0	2-2	1	1	2	2	3	12	1	1	1	0	2	-6
Trey Thomas	G	30:32	2-6	2-6	0-0	0	3	3	3	1	6	0	1	0	0	0	5
Colin Smith		17:27	1-3	0-2	2-2	1	2	3	2	2	4	1	0	0	0	0	-5
Quentin Millora-Brown		13:45	1-2	0-0	0-1	1	0	1	4	3	2	0	1	0	0	0	1
Tyrin Lawrence		29:16	5-8	0-1	2-3	1	3	4	0	2	12	3	4	2	0	1	-2
Paul Lewis		04:33	0-2	0-1	0-0	1	1	2	1	0	0	0	0	0	0	0	-7
n						4	2	6			0		1				
ls			25-60	6-21	10-14	12	18	30	16	17	66	7	9	4	2	5	-4
	Jordan Wright Ezra Manjon Trey Thomas Colin Smith Quentin Millora-Brown Tyrin Lawrence Paul Lewis	Name Myles Stute F Liam Robbins C Jordan Wright G Ezra Marijon G Trey Thomas G Colin Smith Quentin Miliora-Brown Tyrin Lawrence Paul Lewis n	Name Min Myles Stute F 32:06 Liam Robbins C 26:15 20:16 Jordan Wright G 19:29 Ezra Manjon G 26:37 Trey Thomas G 30:32 Colin Smith 17:27 Quentin Milliora-Brown 13:45 Tyrin Lawrence 29:16 Paul Lewis 0 4:33 n	Name	Name Min G 3P Myles Stute F 32.06 6.10 4.8 Llaim Robbins C 26:15 3-12 0-1 Jordan Wright G 19:29 2.5 0-2 Erza Manjon G 28:37 5-12 0-0 Trey Thomas G 30:32 2.6 2-6 Colin Smith 17:27 1-3 0-2 Culentin Milora-Brown 13:45 1-2 0-0 Tyrin Lawrence 29:16 5-8 0-1 Paul Lewis 04:33 0-2 U-1	Name	Name	Name Min tha tha </td <td>Name Min Hs 4-4 Hs Hs MeA OR DR TOT Myles Stute F 32:00 6:10 4-8 0:1 0 2 2 Liam Robbins G 26:15 3:12 0:1 4-8 0:1 0 2 2 Jordan Wright G 9:25 2.5 0:0 0:0 1:2 3 2 2:8 0 0:0 1:2 3 1:2 3 2 1:1 1:2 3 0 2:0 1:1 1:2 2 2.4 4 0 0:2 2:1 1:2 3 0 2 2:1 1:2 3 0 2 1:1 1:2 3 0 0 0:2 1:1 1:2 3 0 0 0:0 1:1 1:2 0 0 0:0 1:1 1:2 0 0 0:0 1:1 1:2 0 0 0:0 1:1 0:0 0</td> <td>Name HG but label FT label Rebounds label T 22 label 2 label Rebounds label <</td> <td>Name Mn FG bh. 3P br. FT melour brown Rebourds FP br. PR br. Name FF PB Myles Stute F 52.06 6.10 4.8 0.1 0.2 2 2 2 1 1 2 2 2 1 1 2 2 2 1 1 2 2 3 1 1 2 2 3 1 1 2 2 3 1 1 2 2 3 1 1 2 2 3 1 1 2 2 3 1 1 2 2 3 1 1 2 2 3 1 1 2 2 3 3 3 3 3 3 3 3 3 1 2 2 3 2 2 2 2 2 <td< td=""><td>Name Min Feature Section Feature Rebounds Rebounds Feature Rebounds Feature F</td><td> Name</td><td> Name Min FG 3P FT Rebounds Fouls FF FF Fouls FF Fouls FF FF FF Fouls FF FF FF FF FF FF FF </td><td> Name</td><td> Name</td><td>Name Mn FG 3P FT Rebounds Rebounds FV 80 or m TO ST Blocks Myles Stute F 32:08 6-10 4-8 0-1 0 2 2 1 16 0 0 1 1 0 Liam Rotidines G 19:29 2-5 0-2 0-1 4-5 2 2 4 1 4 10 0 0 1 1 0 0 1 1 0 0 1 1 0 0 1 1 0 0 1 1 0 0 1 1 0 0 1 1 0 0 0 0 0 1 1 1 0 0 0 0 0 0 3 1 1 0 0 0 3 3 1 6 0 0 3 3 1 6 0 1 0 0</td></td<></td>	Name Min Hs 4-4 Hs Hs MeA OR DR TOT Myles Stute F 32:00 6:10 4-8 0:1 0 2 2 Liam Robbins G 26:15 3:12 0:1 4-8 0:1 0 2 2 Jordan Wright G 9:25 2.5 0:0 0:0 1:2 3 2 2:8 0 0:0 1:2 3 1:2 3 2 1:1 1:2 3 0 2:0 1:1 1:2 2 2.4 4 0 0:2 2:1 1:2 3 0 2 2:1 1:2 3 0 2 1:1 1:2 3 0 0 0:2 1:1 1:2 3 0 0 0:0 1:1 1:2 0 0 0:0 1:1 1:2 0 0 0:0 1:1 1:2 0 0 0:0 1:1 0:0 0	Name HG but label FT label Rebounds label T 22 label 2 label Rebounds label <	Name Mn FG bh. 3P br. FT melour brown Rebourds FP br. PR br. Name FF PB Myles Stute F 52.06 6.10 4.8 0.1 0.2 2 2 2 1 1 2 2 2 1 1 2 2 2 1 1 2 2 3 1 1 2 2 3 1 1 2 2 3 1 1 2 2 3 1 1 2 2 3 1 1 2 2 3 1 1 2 2 3 1 1 2 2 3 1 1 2 2 3 3 3 3 3 3 3 3 3 1 2 2 3 2 2 2 2 2 <td< td=""><td>Name Min Feature Section Feature Rebounds Rebounds Feature Rebounds Feature F</td><td> Name</td><td> Name Min FG 3P FT Rebounds Fouls FF FF Fouls FF Fouls FF FF FF Fouls FF FF FF FF FF FF FF </td><td> Name</td><td> Name</td><td>Name Mn FG 3P FT Rebounds Rebounds FV 80 or m TO ST Blocks Myles Stute F 32:08 6-10 4-8 0-1 0 2 2 1 16 0 0 1 1 0 Liam Rotidines G 19:29 2-5 0-2 0-1 4-5 2 2 4 1 4 10 0 0 1 1 0 0 1 1 0 0 1 1 0 0 1 1 0 0 1 1 0 0 1 1 0 0 1 1 0 0 0 0 0 1 1 1 0 0 0 0 0 0 3 1 1 0 0 0 3 3 1 6 0 0 3 3 1 6 0 1 0 0</td></td<>	Name Min Feature Section Feature Rebounds Rebounds Feature Rebounds Feature F	Name	Name Min FG 3P FT Rebounds Fouls FF FF Fouls FF Fouls FF FF FF Fouls FF FF FF FF FF FF FF	Name	Name	Name Mn FG 3P FT Rebounds Rebounds FV 80 or m TO ST Blocks Myles Stute F 32:08 6-10 4-8 0-1 0 2 2 1 16 0 0 1 1 0 Liam Rotidines G 19:29 2-5 0-2 0-1 4-5 2 2 4 1 4 10 0 0 1 1 0 0 1 1 0 0 1 1 0 0 1 1 0 0 1 1 0 0 1 1 0 0 1 1 0 0 0 0 0 1 1 1 0 0 0 0 0 0 3 1 1 0 0 0 3 3 1 6 0 0 3 3 1 6 0 1 0 0

32	43.8%		
2	41.7%	NO S	-77
7	71.4%		
28	39.3%	NO.	Name
9	11.1%	30	D.J. Burns Jr.
7	71.4%	0	Terquavion Smith
60	41.7%	1	Jarkel Joiner
?1	28.6%	5	Jack Clark
14	71.4%		Casey Morsell
*	undik 2, 4	21	Ebenezer Dowuor
		24	Ernest Ross
		4	⊔ Thomas
		Tear	n

08	HD - 77		Ne	eord: 11	(HI) BH														
				FG	3P	FT	Re	bοι	ınds	Fo	uls	TP	40	то	от	Blo	cks	+/-	
NO.	Name		Min	M-A	M-A	M-A	OR	DR	TOT	PF	FD	1.	ę		31	BS	BA	÷	1 st
30	D.J. Burns Jr.	F	33:49	8-10	0-0	1-2	3	2	5	3	2	17	1	3	1	1	1	11	
0	Terquavion Smith	G	32:39	4-14	3-6	3-7	1	1	2	3	5	14	5	2	1	0	1	14	
1	Jarkel Joiner	G	37:17	4-10	1-3	4-5	1	1	2	3	3	13	2	2	0	0	1	8	2 nd
5	Jack Clark	G	36:52	4-11	1-7	5-5	1	8	9	0	3	14	6	0	1	0	0	11	
14	Casey Morsell	G	29:35	5-9	5-7	0-0	2	4	6	5	1	15	0	0	1	1	1	17	
21	Ebenezer Dowuona		06:11	1-3	0-0	0-0	1	1	2	1	1	2	0	0	1	1	0	1	GM
24	Ernest Ross		03:51	0-2	0-2	0-0	0	1	1	0	0	0	0	0	0	0	0	1	
4	LJ Thomas		19:46	0-3	0-1	1-2	1	1	2	3	1	1	3	1	1	0	1	-3	
Геал	m						2	2	4			0		0					_
Tota	als			26-62	10-26	14-21	12	21	33	18	16	76	17	8	6	3	5	12	
												_	_	_	_	_	. 184	240	
															_		,,,,		

	Shoo	ting By Po	rlod
-/-	1st FG%	12-33	36.4%
1	3PT%	4-12	33.3%
4	FT%	3-6	50%
В	2 nd FG%	14-29	48.3%
1	3PT%	6-14	42.9%
7	FT%	11-15	73.3%
	GM FG%	26-62	41.9%
ч	3PT%	10-26	38.5%
3	FT%	14-21	66.7%
┙	Dee	d Buil Rubs	rundik 4, 8
2			

	NCS	VAN
Magest lead	5 (2*4 1240)	8 (2 rd 18:04)
Best Gooring Run	13(2** 12:40)	7(2 nd 19:09
Leed Changes	1	1
Times Tied		,
Time with Load	1897	18:55

NC44

Points from	NCS	VAN	Period by Period Scoring											
Terrovere	6	6		168	2nd	का								
Paket	28	32	MCS	34	_	-								
Decond Charge	•	15	-	34	30	70								
Paul Breaks	8	2	мам	39	28	8								
Senoh	2	18	7/41	30	-	8								

	UL	ST	D.
Magnet lead	(90:9 ³⁶ 1) 3	18 (2 ¹⁶ 13:05)	
Seat Gooring Run	9(1 ⁽⁴⁾ 15:20)	17(214 13:47)	Ĥ
Leed Changes		2	
Times Tied		6	F
Time with Load	08,50	26/40	K

		100			HORINET I	-
ŲL	ST	Perio	d by l	Period	Scoring	
8	13		tet	and	TOT	
30	8	II	-			
8	7	••	28	36	64	
12	11	-	31	45	78	
10	3	•	31	70	/**	

CLEMSON 78, NC STATE 64 GAME 15: DECEMBER 30, 2022 ◆ LITTLEJOHN COLISEUM NC44



GAME 16: JANUARY 4, 2023 ◆ PNC ARENA

NC STATE 84, DUKE 60

	ob - 64		De	eord: 11	нн														-
				FG	3P	FT					uls	TP	AS	то	ST		cks	+/-	IΓ
NO.	Name		Min	M-A	M-A	M-A	OR	DR	TOT	PF	FD		~~		•	BS	BA	*,-	12
30	D.J. Burns Jr.	F	18:49	2-5	0-0	1-2	1	5	6	5	1	5	0	3	1	1	0	-6	11
0	Terquavion Smith	G	33:36	5-21	3-13	8-10	0	3	3	3	8	21	3	1	0	0	2	-16	ш
1	Jarkel Joiner	G	35:56	2-11	0-3	2-2	1	3	4	0	4	6	5	0	0	0	1	-13	2
5	Jack Clark	G	33:07	2-7	1-3	2-3	5	6	11	2	2	7	3	0	1	0	0	-9	ш
14	Casey Morsell	G	36:33	5-13	3-8	0-0	2	5	7	4	1	13	0	1	1	1	1	-12	ш
10	Breon Pass		09:08	0-2	0-2	0-0	0	1	1	1	0	0	0	2	0	1	0	-1	G
21	Ebenezer Dowuona		21:11	4-6	0-0	1-1	1	1	2	4	1	9	0	1	0	0	1	-8	Ш
4	LJ Thomas		04:47	0-2	0-1	0-0	0	1	1	1	0	0	0	0	0	0	0	0	ш
24	Ernest Ross		06:53	1-1	1-1	0-0	0	1	1	2	0	3	0	0	1	0	0	-5	ı –
Tear	n						4	1	5	Π		0	Г	0					l
Tota	ils			21-68	8-31	14-18	14	27	41	22	17	64	11	8	4	3	5	-14	1
							_			-		$\overline{}$	Ξ,	M47	_	_		11.00	:

,	Shootin	ng By Po	bolie	П
1-	1st FG%	7-32	21.9%	þ
6	3PT%	3-14	21.4%	г
6	FT%	4-6	66.7%	ı
3	2 nd FG%	14-36	38.9%	ь
9	3PT%	5-17	29.4%	ı
2	FT%	10-12	83.3%	П
1	GM FG%	21-68	30.9%	ı
8	3PT%	8-31	25.8%	Г
0	FT%	14-18	77.8%	ı
5	Deed	Buil Rubs	undic 3, 0	П
				ı
4				Ŀ
	•			

			eore: 11														
			FG	3P	FT	Re	bou	ınds	Fo	uls	TD	40	то	от	Blo	cks	+/-
Name		Min	M-A	M-A	M-A	OR	DR	TOT	PF	FD	11	ę	1.0	٥.	B8	BA	4/-
Mark Mitchell	F	25:19	3-6	0-0	0-2	4	2	6	0	1	6	3	2	1	1	3	-13
Dereck Lively II	C	12:28	0-1	0-0	1-2	0	3	3	1	1	1	0	2	1	1	0	0
Kyle Filipowski	С	27:29	4-10	0-2	6-8	1	7	8	3	7	14	1	4	0	0	0	-21
Jaylen Blakes	G	17:45	1-3	0-1	0-0	1	1	2	3	0	2	0	3	1	0	1	-12
Jeremy Roach	G	22:58	0-8	0-2	4-4	2	1	3	1	3	4	1	1	1	0	3	-22
Dariq Whitehead		22:52	4-8	4-7	0-0	0	3	3	1	0	12	1	4	1	0	1	-25
Ryan Young		20:25	4-4	0-0	3-5	1	2	3	5	3	11	2	2	0	0	0	-17
Tyrese Proctor		20:41	2-5	0-1	1-2	0	3	3	2	4	5	1	4	0	0	1	-5
Jacob Grandison		14:16	0-1	0-1	2-2	0	1	1	0	1	2	1	0	0	0	0	-8
Jaden Schutt		07:58	1-1	1-1	0-0	0	1	1	0	0	3	0	0	0	0	0	-1
Christian Reeves		04:13	0-1	0-0	0-0	0	1	1	2	0	0	0	0	0	0	0	1
Kale Catchings		03:36	0-0	0-0	0-0	0	1	1	0	0	0	1	0	0	0	0	3
n						0	3	3			0		0	Г			
ils			19-48	5-15	17-25	9	29	38	18	20	60	11	22	5	2	9	-24
												TR	e le	io d	Fou	k:N	ONE
	Mark Mitchell Dereck Lively II Kyle Filipowski Jaylen Blakes Jaremy Roach Dariq Whitehead Ryan Young Tyrese Proctor Jacob Grandison Jaden Schutt Christian Reeves Kale Catchings	Mark Mitchell F Dereck Lively II C Kyle Filipowski C Jaylen Blakes G Jaremy Roach G Dariq Whitehead Ryan Young Tyrese Proctor Jacob Grandison Jaden Schutt Christian Reeves Kale Catchings	Mark Mitchell F 25:19 Dereck Lively II C 12:28 Lyle Filipowski C 27:29 Jaylen Blakes G 17:45 Jaremy Roach G 22:58 Dariq Whitehead 22:52 Ryan Young Tyrese Proctor 20:41 Jacob Grandison Jacho Grandison 14:16 32:50 Jaden Schutt 07:58 Christian Reeves Kale Catchings 03:38 17	Name Min Max Mark Mitchell F 25:19 3-5 Dereck Lively II C 12:28 0-1 Kyle Filipowaki C 27:29 4-10 Jaylen Blates G 17:45 1-3 Jaremy Roach G 22:55 0-8 Dariq Whitehead 22:52 4-8 Ryan Young 20:25 4-4 Tyrese Proctor 20:41 2-5 Jacked Schutt 07:58 1-1 Christian Revers 04:13 0-1 Kale Catchings 03:36 0-0	Name Min Max Examination Mark Mitchell F 25:19 3-6 0-0 Dereck Lively II C 12:28 0-1 0-2 Kyle Filipowald C 27:29 4-10 0-2 Jaylen Blädes G 17:55 1-3 0-1 Jaremy Roach G 22:55 0-8 0-2 Darfq Whithehead 25:52 48 4-7 Ryan Young 20:25 44 0-0 Tyrsee Protor 20:41 25 0-1 Jacob Grandison 14:16 0-1 0-1 Jaden Schutt 07:58 1-1 1-1 Kale Catchings 03:36 0-0 0-0	Name	Name	Name	Name	Mark Mitchell F 25:19 3-6 0-0 0-1 0-1 10 10 10 10	Mark Mitchell F 25:19 3-6 0-7	Name	Name	Mark Mitchell F 25:19 3-6 0-0 0-2 4 2 6 0 1 1 0 0 Mark Mitchell F 25:19 3-6 0-0 0-2 4 2 6 0 1 0 3 1 0 Dereck Lively II	Mark Mitchell F 25:19 3-6 0-0 0-2 0-1	Mark Mitchell F 25:19 3-6 0-7	Mark Mitchell F 25:19 3-6 0-1 0-2

Jen	MM - 76		No	eord: 11	494													
ш0	Name		Min	FG M-A	3P M-A	FT		bou DR		Fo	uls	ΤP	AS	то	ST	Blo	cks BA	+/-
		_		40.00		m. 14	-			-					-	90		
5	Hunter Tyson	F	37:22	9-13	4-5	9-9	2	13	15	2	6	31	0	1	0	0	0	14
22	RJ Godfrey	F	05:07	1-1	0-0	1-2	0	0	0	3	1	3	1	0	0	0	0	8
24	PJ Hall	F	22:51	2-9	1-4	0-0	1	4	5	1	4	5	4	3	0	3	0	-6
1	Chase Hunter	G	35:35	4-12	1-3	3-4	0	2	2	0	2	12	3	1	1	1	1	13
11	Brevin Galloway	G	25:26	0-4	0-3	2-2	0	2	2	2	1	2	1	0	1	0	0	11
4	lan Schieffelin		08:43	3-6	0-0	0-0	0	3	3	0	0	6	0	1	0	0	2	-7
0	Josh Beadle		29:09	2-5	0-1	1-1	0	1	1	4	2	5	1	0	0	1	0	4
2	Dillon Hunter		18:38	1-2	0-1	2-2	0	3	3	2	2	4	2	0	0	0	0	13
10	Ben Middlebrooks		17:09	3-8	0-3	4-4	5	2	7	3	3	10	1	1	1	0	0	20
Tear	n						0	4	4			0		0				
Tota	is			25-60	6-20	22-24	8	34	42	17	21	78	13	7	3	5	3	14
													-	-	-	See d	N:N	w

•	1st FG%	10-33	30.3%	
1	3PT%	2-7	28.6%	ı
	FT%	6-6	100%	ı
3	2 nd FG%	15-27	55.6%	I
3	3PT%	4-13	30.8%	ı
ı	FT%	16-18	88.9%	ı
1	GM FG%	25-60	41.7%	ı
	3PT%	6-20	30.0%	ı
3	FT%	22-24	91.7%	ı
)	Deed	Buil Rubs	unde: 2, 0	ı
				ı
1				ı

			FG	3P	FT	Re	bou	ınds	Fo	uls	TP	AS	TΩ	ет	Blo	cks	+/-
NO.	Name	Min	M-A	M-A	M-A	OR	DR	TOT	PF	FD	IP.	AS	.0	31	BS	BA	+1-
21	Ebenezer Dowuona	23:49	2-5	0-0	0-2	0	4	4	2	3	4	0	0	0	1	1	10
23	Greg Gantt	30:10	2-4	0-2	0-0	2	3	5	2	1	4	1	0	3	2	0	17
0	Terquavion Smith	33:28	8-19	4-8	4-5	2	0	2	1	8	24	0	3	3	1	0	20
1	Jarkel Joiner (35:12	8-18	5-10	0-0	2	4	6	0	2	21	9	0	2	0	1	27
14	Casey Morsell (35:05	4-10	0-4	0-0	4	6	10	2	0	8	0	0	1	1	0	22
4	LJ Thomas	13:21	1-2	1-2	0-0	0	4	4	3	0	3	3	1	1	0	0	9
30	D.J. Burns Jr.	16:11	7-10	0-0	4-8	1	0	1	4	4	18	1	2	0	4	0	14
24	Ernest Ross	05:41	0-0	0-0	0-0	0	2	2	5	0	0	0	0	0	0	0	7
10	Breon Pass	02:27	1-1	0-0	0-0	0	0	0	1	0	2	0	0	0	0	0	-2
12	Chase Graham	01:09	0-0	0-0	0-0	0	0	0	0	0	0	0	0	0	0	0	-1
13	KJ Keatts	01:09	0-0	0-0	0-0	0	0	0	0	0	0	0	0	0	0	0	-1
20	Alex Nunnally	01:09	0-0	0-0	0-0	0	0	0	0	0	0	0	0	0	0	0	-1
22	Jordan Snell	01:09	0-1	0-0	0-0	0	0	0	0	0	0	0	0	0	0	0	-1
Tear	n					2	3	5			0		0				
Tota	ils		33-70	10-26	8-15	13	26	39	20	18	84	14	6	10	9	2	24
												7	-		E/a d		345

	NCS	CU	п
Magest lead	5 (14 13:52)	17 (2** 0:30)	ľ
Seet Gooring Run	9(1 ⁶¹ 13:82)	12(2 ⁴⁴ 0:30)	li
Leed Changes		2	I
Times Tied		4	
Time with Load	04:39	31:27	I

Points from	NCS	CU	Period	by P	eriod S	coring
Tumovere		11		1at	244	TOT
Palint	18	36	MCB	91	43	84
Becond Chance	14	13			~	٠,
Pack Sreaks	0	7	CU	28	80	78
Jenak	12	26	~	~	30	,,,

no with Load	00:00	36-44	Bench	33	23	•,	77	~	84
mee Tied		0	Pack Seedo	7	28		44	-	-
ed Changes		0	Becond Chance	5	7	50	22	38	W U
et Gooring Run	4(1 [#] 8:14)	16(1 [#] 1261)	Palint	26	34		92		_
	0 (1=3000)	28 (277 3:18)	Tumovere	2	31		1et	2nd	TOT
accept lead	2 AVE DE AS		Points from	DU	ST	Perio	d by F	Period !	Scoring
	DU	ST							

NC44

Best Gooring Run 8(1⁴⁴ 18:85) 8(2⁴⁴ 0:47)

NC STATE 73. VIRGINIA TECH 69 NC STATE 83. MIAMI 81 (OT) GAME 17: JANUARY 7, 2023 ◆ CASSELL COLISEUM GAME 18: JANUARY 14, 2023 ◆ PNC ARENA Olicial Baskethell Box Store - Firel MC Stole at Virginia Tech (ATRE Canal Colour, Electron, Va. 1923-III Mats Electron Sami (PL) at NC State 97/485 PHC Aves, Ratigo NC44 March (FL) - 0 FT Rebounds Fouls OR DR TOT PF FD NO. Name 15 Norchad Omier 2 Isalah Wong 11 Jordan Miller 24 Nijel Pack 55 Wooga Poplar 1 Anthony Walker 4 Bensley Joseph 5 Harlond Beverly NO. Name 21 Ebenezer Dowuona 23 Greg Gantt 0 Terquavion Smith 1 Jarkel Joiner 14 Casey Morsell OR DR TOT PF FD 45.5 OR OR TOT PF FD 15 C 2 11 13 4 1 13 0 6 6 2 5 25 15 1 0 1 2 4 13 0 2 2 2 1 0 8 0 2 2 2 0 2 0 3 3 2 2 6 6 0 0 0 0 3 3 3 11 0 3 3 3 1 1 3 56.0% 25.0% 50% 61.9% 75.0% 85.7% 40.0% 33.3% 75% 40.0% 77.3% 4 0 -2 0 1 5 0 1 -6 1 1 -1 0 0 4 0 0 -2 3PT% FT% FG% 4-13 2-3 9-25 2-8 2-4 13-21 F 23:29 1-1 0-0 0-0 0 10 6-9 7-9 4-7 3-10 1-3 3-4 4-5 0-0 2-3 1-1 2-6 0-0 0-1 1-2 1-1 F 37:09 G 38:49 G 28:22 G 35:20 0-2 6-19 6-13 5-8 5-11 G 36:27 G 39:26 G 34:00 G 18:25 9-10 4-5 0-0 0-0 0-1 2-3 1-2 1-2 8-10 8-10 3-3 0-0 0-0 0-0 0-2 2-9 1-4 2-3 0-0 0-1 0-1 3PT% FT% 1-8 18-22 12.5% 81.8% 3PT% FT% 3-4 12-14 TFG% 3PT% FT% 4 FG% 3PT% FT% 30 D.J. Burns Jr. 4 LJ Thomas 24 Ernest Ross 2-5 1-3 3-4 29-51 6-15 17-22 0 0 FT% 24-58 5-21 20-25 41.4% 23.8% 80.0% 16:21 10:18 10:15 Breon Pass 24-58 5-21 20-25 12 26 38 18 21 73 7 11 7 3 40 Slab - 15 FG 3P M-A M-A Aminia Tests - 69 FG 3P M-A M-A NO. Name 21 Ebenezer Downor 23 Greg Gantt 0 Terquavion Smith 18-35 4-6 2-5 11-30 51.4% 66.7% 40% 36.7% BS BA FG% 9-24 1-8 3-4 Min 3 8 2 5 2 5 F 10:25 F 24:34 G 36:50 G 43:00 1-8 3-5 3-5 5-13 F 21:47 0-5 0-1 0-1 1-3 4-6 0-0 0-2 2-4 3-5 0-0 8-8 2-2 0-0 0-0 1-2 Grant Basile 12.5° 75° 21 Grant Basile 25 Justyn Mutts 2 MJ Collins 3 Sean Pedulla 13 Darius Maddox 15 Lynn Kidd 11 John Camden 34 Mylyjael Poteat Team F 38:03 G 28:15 G 40:00 4 FG% 3PT% FT% 4 FG% 3PT% FT% 15-29 51.79 0 0 0 9.1% 66.7% 40.0% 0.0% 66.7% 44.0% 25.0% Jarkel Joiner Casey Morsell 3PT% FT% 1-11 8-12 4-10 13-17 24-53 5-18 16-21 40.0% 76.5% 45.3% 27.8% 76.2% 14 Casey Mors 4 LJ Thomas 24 Ernest Ross 30 D.J. Burns 10 Breon Pass G 36:21 16:49 G 38:03 14:05 13:44 5-12 7-8 0-2 8-12 4-10 0-3 2-3 33-75 5-20 12-20 FT% 3PT% FT% A FG% 3PT% FT% Ernest Ross D.J. Burns Jr. Breon Pass 21:26 12 11 5 4 3 -4 24-53 5-18 16-21 6 23 29 21 18 69 Pack Hokies 20 16 28 38 13 11 16 8 12 16 UM ST 7 23 96 52 3 10 18 13 20 96 Period by Period Scoring 16t 2nd TOT Points from 14 (140:37) 0 (1420:00) 5 (1#17:39) 10 (1#0:23)

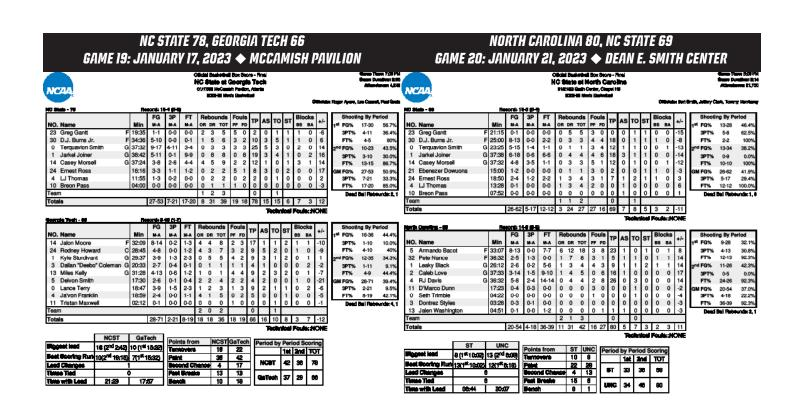
Seet Gooring Ru

Level Chr

36 37 73

22 47 69 **8T 42** 31


5(2⁵⁴ 17:48) 7(1⁶3:04)



NC STATE 85, NOTRE DAME 82 NC STATE 79. WAKE FOREST 77 GAME 21: JANUARY 24, 2023 ◆ PNC ARENA GAME 22: JANUARY 28, 2023 ◆ LJVM COLISEUM Citatal Baskethall Box Secre - ? Motivo Danne all MC Sin UNDUS PHC Franc, Rabigh EXXI-IN Horis Baskethall Cilcial Baskethell Box Secre - Final HC State at Walter Forcast 1988 LIVII Colorum, Window Salan 1988 Mark Baskethel NC44 NC44 rin Came - 62 Fig. Min. MA F 19:16 2-7 G 36:43 7-14 G 36:32 6-8 G 37:13 4-7 G 29:47 4-8 18:15 1-2 22:14 4-9 FT M-A 3P M-A 1-6 0-2 5-6 0-1 3-5 0-1 Rebounds Fouls OR DR TOT PF FD FG% 3PT% FT% 4 FG% 3PT% FT% NO. Name 33.3% 36.4% 25% 63.3% 66.7% 50% 46.4% 47.1% 43.8% NO. Name 14 Nate Laszewski 57.7 13-39 4-11 FG% 3PT% FT% FG% 3PT% FT% 1 3 4 0 7 7 0 4 4 4 6 10 0 5 5 0 3 3 3 7 10 2 7 9 1 1 2 0 3 3 0 2 2 0 0 0 3 3 6 0 0 0 5-11 7-7 13-28 45.5 23 Greg Gantt 30 D.J. Burns Jr. F 25:48 0-2 F 32:26 14-26 13 0 3 2 4 1 2 3 1 1 2 5 0 0 0 0 3 4 3 4 0 1 0 2-4 4-4 2-2 3-5 0-0 4-4 1 JJ Starling 5 Cormac Ryan 10 Marcus Hamme 23 Dane Goodwin 1-4 19-30 4-6 6-12 1009 3-8 1-3 2-3 0-0 0-0 1-2 0-0 0-0 3-4 3-5 1-6 0-0 0-0 0-1 30 D.J. Burns Jr. 0 Terquavion Smith 1 Jarkel Joiner 14 Casey Morsell 21 Ebenezer Downon 24 Ernest Ross 10 Breon Pass 4 0 3 2 -2 -11 -5 6 G 20:50 6-12 6-14 3-9 0-0 1-2 0-1 0 1 0 0 0 0 40000 G 39:11 G 40:00 2 0 1 0 4-10 10-14 07:34 14:12 04:14 FG% 3PT% FT% 28-54 9-21 17-21 51.9% 42.9% 81.0% M FG% 3PT% FT% 3 Trey Wertz 32-69 8-17 Ven-Allen Lubin 2 1 3 0 0 0 1 1 1 2 1 2 1 2 1 3 2 1 4 LJ Thomas 6 0 0 0 42 21 13 79 7 5 3 11 2 2 NO 8640 - NO NO. Name M-A 0-0 0-0 2-9 2-5 2-6 0-0 0-0 0-0 OR DR TOT PF FD FG% Male Poresi - 77 FG 3P 23 Greg Gantt 30 D.J. Burns Jr. 0 Terquavion Smith 1 Jarkel Joiner 14 Casey Morsell 21 Ebenezer Downor 1 1 2 2 0 3 1 5 1 2 1 0 3PT% FT% FG% 0-1 7-15 2-14 9-18 4-10 3-4 3-6 0-0 0-0 0-0 0-0 11-13 8-8 1-2 1-1 0-1 0-0 2-2 2-10 9-11 20.05 4 3 6 3 F 09:54 F 24:25 G 38:39 G 37:57 G 37:53 15:35 37.9% 40.0% 84.6% 48.4% 27.3% 77.8% FG% SPT% FT% 11-29 4-10 11-13 15-31 NO. Name Mir 11 Andrew Carr 33 Matthew Marsh 1 Tyree Appleby 2 Cameron Hildreth F 32:49 C 22:15 G 40:00 G 32:28 3PT% FT% 4-10 14-16 40.09 87.59 3PT% 3-11 FT% 7-9 M FG% 26-60 3PT% 7-21 FT% 18-22 GM FG% 3PT% FT% 41.2% 30.0% 85.2% 28-68 6-20 30 Damari Monsanto 4 Daivien Williamsor 20 Davion Bradford 34 Bobi Klintman 24 Ernest Ross 15:49 05:48 3 G 31:21 16:22 17:02 07:43 43.3% 33.3% 81.8% 4 LJ Thomas 10 Breon Pass 0 0 0 0 0 0 2 2 0 3 3 2 2 2 0 0 0 1 0 0 4 4 1 5 0 0 0 0 28-68 6-20 23-27 11 21 32 19 18 85 13 2 9 5 2 3 ST ND ST 7 (1#1:22) 11 (1#10:43) | Points from | ND | ST | Tumbrete | 0 | 18 | Paint | 34 | 40 | Record Chance | 7 | 10 | Past Breaks | 9 | 18 | Record | 18 | 15 | od by Period Scoring 1et 2nd TOT | Period by Period Scoring | 1st | 2nd | TOT | NCS | 31 | 48 | 79 | Seet Scoring Run 10(1# 7:13) 11(2*** 14:14) 6 (1⁴⁴ 12:25) 10 (2⁵⁴ 18:31) 7 5 30 28 11 13 10 8 8 3 ND 42 40 82 Leed Changes Times Tied Best Gooring Run 9(2** 6:01) 8(1** 10:38)

Laud Cha

nd Chan



#8/9 VIRGINIA 63, #22/22 NC STATE 50 #22/22 NC STATE 92. BOSTON COLLEGE 62 GAME 25: FEBRUARY 7, 2023 ◆ JOHN PAUL JONES ARENA GAME 26: FEBRUARY II, 2023 ◆ CONTE FORUM olei Deskribeli Box Secre - Pinal NC State et Vinginia SJohn Pini Jones Arves, Cleristics pin. vs No. 12 N.C. State Maris Basi pin. vs No. 12 N.C. State Maris Basi NC State at Seaton College MS tinto C. Code Firms, Createst HI, to also Ches Our Puniter 157 NC44 NC44 MO State - 16 47 State - 45 NO. Name 23 Greg Gantt 30 D.J. Burns Jr. 0 Terquavion Smith 1 Jarkel Joiner 14 Casey Morsell 24 Ernest Ross 4 LJ Thomas 21 Ebenezer Dowuon 5 Jack Clark 10 Breon Pass 12 Chase Graham 13 KJ Keatts 20 Alex Nunnally 22 Jordan Snell 3P FT Rebounds Fouls M-A M-A OR DR TOT PF FD FG% 3PT% FT% Id FG% 57.6% 46.2% 0% 52.9% 52.9% 50.0% BS BA NO. Name 23 Greg Gantt 25.8 19-33 6-13 8-31 2-12 3PT% FT% FG% 3PT% FT% 0-1 4-6 7-20 2-14 6-11 F 21:19 G 40 16.79 0 0 1 1 6 3 6 5 1 0 0 0 0 1 0 0 0 0 0 0 0 0 23 Greg Gantt 30 D.J. Burns Jr. 0 Terquavion Smith 1 Jarkel Joiner 14 Casey Morsell 24 Ernest Ross 21 Ebenezer Dowuona 10 Breon Pass 4 LJ Thomas 0 6 1 1 1 1 2 0 0 1 0 2 0 0 1 0 0 0 66.7% 42.3% 40.0% 50% 2-3 11-26 9-15 7-14 24:09 0-0 3-8 5-11 5-8 0-1 0-0 2-2 0-0 0-0 0-0 0-0 0-0 18-34 1 0 0 0 1 5 1 0 5 2 0 1 0 0 1 0 0 0 0 0 0 0 0 0 0 0 0 0 0 G 40:00 G 38:58 G 37:51 0 0 0 0 3PT% FT% 36:25 10-17 5-9 2-3 1-3 0-2 2-2 0-1 0-0 0-0 26 16 5 2 0 6 0 0 6-15 2-4 19-57 8-27 4-7 35:51 0-1 0-4 0-0 FG% 3PT% FT% 33.3% 29.6% 57.1% M FG% 3PT% FT% 18:34 37-67 15-30 16:21 09:03 15:08 ⊔ Thomas 09:19 0 0 0 0 01:15 3 -13 Marinia - 45 Rebounds OR DR TOT 2 3 5 1 2 3 0 2 2 0 3 3 0 2 2 0 6 6 1 3 4 0 0 0 2 4 6 BIOCKS BS BA 0 2 0 0 0 2 0 3 0 1 1 0 2 0 0 0 0 1 1 0 0 0 37-67 15-30 3-5 11 27 38 13 9 92 15 11 12 4 13-25 1-3 7-9 8-22 6-12 2-3 1-4 6-11 0-5 3-5 3-7 0-0 0-0 0-1 0-1 0-0 0-1 0-0 2-5 M-A 6-6 0-0 4-5 3-5 2-2 4-6 0-0 0-0 52.0 Jayden Gardner Ben Vander Plas Kihel Clark Reece Beekman F 32:13 F 19:05 G 35:49 G 33:04 G 22:56 26:30 33.3 77.8 36.4 0 0 0 0 0 1 2 | No. | | No. | No 0 0 0 0 20.09 809 44.79 25.09 79.29 3PT% FT% FG% 3PT% FT% 1-5 12-15 21-47 2-8 19-24 Shoo NO. Name Armaan Franklin Kadin Shedrick Isaac McKneely 21 Kadin Shed 11 Isaac McKr 13 Ryan Dunn 10 Prince Aligbe 12 Quinten Post 0 0 2 3 2 3 1 1 1 6 0 1 2 2 1 2 1 0 0 0 0 0 0 0 0 0 5 5 2 7 1 4 3 0 20 4 5 8 7 7 10 1 0 0 2 0 0 3 1 4 2 4 1 0 0 0 3PT% FT% 1-5 5-7 20.0% 71.4% 40.6% 33.3% 16.7% 42.6% 28.6% 0 0 0 0 0 0 1 1 21010301001 12 Quinten Post 21 Devin McGlockton 11 Makal Ashton-Langf 45 Mason Madsen 00 Chas Kelley III 1 T.J. Bickerstaff 3 Jaeden Zackery 24 GJ Penha 30 Quinn Pemberton 23 Andrew Kenny Team d FG% 3PT% FT% 13-32 3-9 21-47 2-8 19-24 6 25 31 10 19 63 14 5 7 3 M FG% 3PT% FT% 26-61 4-14 NCS UVA NCS UVA 4 17 12 32 11 5 2 8 Period by Period S Magest lead 1 (1#17:53) 20 (2rd 18:37) 1et 2nd TOT 0 0 9(2⁵⁴ 15:01) 8(1⁸ 0:38) HCS 20 30 50 UVA 3 1 4 0 0 0 26-61 4-14 6-13 13 19 32 9 13 62 10 17 8 3 4 -30 37:57

Totals

Piggest lead

Best Gooring Ru

Me with Load 37:08

NCSU

30 E₄₀045) 3 (1₄₆1948)

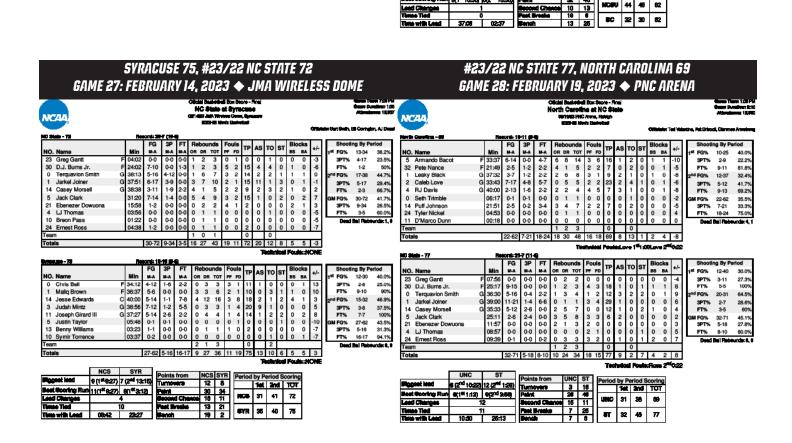
n 801*18:30 602** 10:3

Points from NCSU BC Turnovers 25 8 Paint 32 40

1et 2ed TOT

NCSU 44 48 82

BC 32



#RV/24 NC STATE 90, WAKE FOREST 74 GAME 29: FEBRUARY 22, 2023 ◆ PNC ARENA

CLEMSON 96, #RV/24 NC STATE 71 GAME 30: FEBRUARY 25, 2023 ◆ PNC ARENA

NC44	

*	Poresi - 74		Пе	eord: 13	4164													
				FG	3P	FT	Re	bou	nds	Fo	uls	TP	AS	-	от	Blo	cks	4/
NO.	Name		Min	M-A	M-A	M-A	OR	DR	TOT	PF	FD	-	ę	2	31	BS	BA	**
11	Andrew Carr	F	35:32	5-10	1-5	2-2	1	2	3	2	3	13	0	1	0	1	1	-11
33	Matthew Marsh	С	26:10	4-5	0-0	0-0	2	5	7	3	0	8	1	0	0	0	0	-7
1	Tyree Appleby	G	37:47	6-13	4-10	3-4	0	3	3	1	7	19	4	4	1	0	2	-1
2	Cameron Hildreth	G	31:03	5-8	1-2	2-2	0	5	5	2	2	13	2	3	0	0	0	-8
30	Damari Monsanto	G	16:51	3-4	3-4	0-0	0	1	1	0	0	9	1	2	0	0	0	-3
25	Zach Keller		05:17	0-1	0-1	1-2	0	0	0	2	1	1	0	0	0	0	1	2
34	Bobi Klintman		20:31	1-4	1-3	0-0	0	1	1	4	0	3	1	3	0	0	0	-1
4	Daivien Williamson		24:14	3-6	2-5	0-0	0	2	2	0	0	8	1	0	0	0	0	-11
20	Davion Bradford		02:35	0-1	0-0	0-0	0	0	0	1	0	0	0	0	0	0	0	-6
Геал	n						1	1	2	П		0		1	Г			Т
Tota	ls			27-52	12-30	8-10	4	20	24	15	13	74	10	14	1	1	4	-1

17-26 9-15 3-4 10-26	65.4% 60.0% 75% 38.5%
3-4	75%
10-26	38.5%
3-15	20.0%
5-6	83.3%
27-52	51.9%
12-30	40.0%
8-10	80.0%
	ounder 0, 0
	5-6 27-52 12-30 8-10

Gen	een - 84		Te.	eord: 21	H (13H													
				FG	3P	F	Re	bou	nds	Fo	uls	ΤP	AS	τ0		Blo	cks	+/-
NO.	Name		Min	M-A	M-A	M-A	OR	DR	TOT	PF	FD	"	AS	ľ	31	88	BA	+/-
4	Ian Schieffelin	F	25:21	3-6	0-1	0-0	3	1	4	4	1	6	0	2	0	0	1	7
5	Hunter Tyson	F	35:12	4-7	2-4	2-2	0	11	11	1	1	12	2	1	0	0	0	26
24	PJ Hall	F	21:25	9-11	2-3	0-1	1	4	5	3	3	20	1	0	0	1	0	22
1	Chase Hunter	G	28:03	5-13	2-5	3-5	0	2	2	2	4	15	3	2	2	0	0	13
11	Brevin Galloway	G	35:07	7-9	4-5	10-10	0	2	2	3	5	28	3	1	1	0	0	27
22	RJ Godfrey		17:56	3-7	0-1	0-0	2	3	5	0	0	6	0	0	0	0	2	13
2	Dillon Hunter		16:50	1-1	0-0	1-2	0	1	1	2	1	3	0	3	1	0	0	13
10	Ben Middlebrooks		08:01	1-1	0-0	2-2	0	3	3	4	1	4	0	0	0	0	0	8
0	Josh Beadle		09:53	1-2	0-0	0-0	0	1	1	0	1	2	0	2	0	0	0	-6
21	Chauncey Wiggins		02:12	0-0	0-0	0-0	0	0	0	1	0	0	0	0	0	0	0	2
Tear	n						1	1	2			0		0	П			
Tota	ls			34-57	10-19	18-22	7	29	36	20	17	96	9	11	4	1	3	25
							T			ğ	es.	VR0	n 15	5:30	Bchi		2"	5:26

Shooti	ng By Pe	rlod
1st FG%	18-29	62.1%
3PT%	8-14	57.1%
FT%	10-11	90.9%
2 nd FG%	16-28	57.1%
3PT%	2-5	40.0%
FT%	8-11	72.7%
GM FG%	34-57	59.6%
3PT%	10-19	52.6%
FT%	18-22	81.8%
Dead	Dail Rabo	undix 1, 0

-	<u> </u>			ort Z			ъ.	h		E-	le					DI.	al.a	
				FG	3P	FT	Re	bou	nds	Fo	uls	TP	AS	TO	ST	Blo	cks	+/-
NO.	Name		Min	M-A	M-A	M-A	OR	DR	TOT	PF	FD				٠.	B\$	BA	**
23	Greg Gantt	F	12:32	1-1	0-0	0-0	2	1	3	2	0	2	0	0	0	1	0	3
30	D.J. Burns Jr.	F	32:05	8-11	0-0	5-7	0	6	6	0	6	21	1	2	2	0	0	25
0	Terquavion Smith	G	24:48	5-14	1-5	2-3	1	3	4	2	3	13	3	1	1	0	0	8
1	Jarkel Joiner	G	36:28	12-20	3-7	2-2	1	3	4	1	2	29	2	1	2	0	0	20
14	Casey Morsell	G	36:31	4-7	2-5	0-0	0	4	4	3	0	10	1	1	1	1	0	21
5	Jack Clark		14:04	3-6	1-2	0-0	2	1	3	1	0	7	1	0	2	0	1	6
4	LJ Thomas		13:26	1-1	0-0	0-0	0	2	2	2	1	2	1	1	0	0	0	-1
21	Ebenezer Dowuona		07:55	0-0	0-0	0-0	0	0	0	1	1	0	0	1	0	0	0	-9
24	Ernest Ross		16:27	1-1	0-0	1-2	1	3	4	1	2	3	1	0	1	2	0	9
10	Breon Pass		05:44	1-1	1-1	0-0	0	0	0	0	0	3	0	0	0	0	0	-2
Tear	n						1	0	1			0		0	Г			_
Tota	is			36-62	8-20	10-14	8	23	31	13	15	90	10	7	9	4	1	16
													_			-	a::N	=

1.	Shooti	ng By Po	orlod	
	1st FG%	21-31	67.7%	
3	3PT%	2-7	28.6%	
25	FT%	8-9	88.9%	
в	2nd FG%	15-31	48.4%	
0	3PT%	6-13	46.2%	
1	FT%	2-5	40%	
6	GM FG%	36-62	58.1%	
1	3PT%	8-20	40.0%	
9	FT%	10-14	71.4%	
9	Dead	Dail Rabe	rundic 2, 8	
2				
╗				
A				

									_			.,-	,,,	****				***
NU 8	-71		Re	eord: 2	H (12	7)												
				FG	3P	FT	Re	bou	ınds	Fo	uls	3	AS	τ0		Blo	cks	4/-
NO.	Name		Min	M-A	M-A	M-A	OR	DR	TOT	PF	FD	IP	AS	10	31	B\$	BA	+/-
23	Greg Gantt	F	23:59	1-2	0-0	2-2	3	3	6	3	3	4	0	2	1	0	0	-16
30	D.J. Burns Jr.	F	30:50	11-18	0-0	2-6	2	4	6	3	9	24	0	2	0	2	0	-21
0	Terquavion Smith	G	28:21	3-15	2-9	2-2	0	3	3	4	2	10	5	0	1	0	0	-13
1	Jarkel Joiner	G	36:46	4-14	3-8	5-5	0	5	5	1	2	16	4	3	1	0	0	-25
14	Casey Morsell	G	35:29	3-6	3-6	2-2	1	1	2	1	1	11	0	2	0	0	0	-21
24	Ernest Ross		16:01	2-3	0-0	0-0	3	1	4	5	0	4	0	0	1	1	1	-9
21	Ebenezer Dowuona		09:10	0-0	0-0	0-0	0	1	1	1	0	0	0	0	1	0	0	-4
4	LJ Thomas		16:06	0-0	0-0	0-3	1	1	2	0	2	0	0	1	1	0	0	-14
10	Breon Pass		02:12	1-1	0-0	0-0	0	0	0	0	0	2	0	0	0	0	0	0
12	Chase Graham		01:06	0-1	0-1	0-0	0	0	0	0	0	0	0	0	0	0	0	-2
Tear	n						1	0	1			0		0	Г			
Tota	ils			25-60	8-24	13-20	11	19	30	19	19	71	9	10	6	3	1	-25
							_	_	activ	_		_	$\overline{}$.	-	ta.o
										-				44 1				4

ı	Shooti	ng By Pe	rlod
W-	1st FG%	12-32	37.5%
16	3PT%	4-15	26.7%
21	FT%	1-3	33.3%
13	2 nd FG%	13-28	46.4%
25	3PT%	4-9	44.4%
21	FT%	12-17	70.6%
9	GM FG%	25-60	41.7%
4	3PT%	8-24	33.3%
14	FT%	13-20	65.0%
0	Dead	Ball Rabo	under 2, 0
2			

	WF	ST
Magnet lead	6 (1 ⁴ 14:12)	18 (2** 1:38)
Seat Gooring Run	5(1 ⁴⁴ 18:57)	6(1 ⁸⁶ 6:00)
Leed Changes		3
Times Tied		4
Three with Local	08:42	27740

oints from	WF	ST	Perio	d by F	eriod :	Scoring
umeyere	4	10		141	244	TOT
aint .	30	42				
lecond Chance	•	7	197	48	26	74
het Breaks	•	Σ			-	90
leneb	12	16	-	02	30	ᇓ

	CU	ST	Б
Regest lead	30 (2 ¹⁴⁾ 9:09)	O (14, 30:02)	Ħ
leet Gooring Run	10(141124)	6(2 ⁴⁴ 13:04)	Ī
and Changes		Ī	
twee Tied	0	1	
less with Load	30 A3	00:00	

			-		(1 T	O) CHEE	1-4
nts from	CU	ST	Perio	d by F	Period :	Scoring	ı
YIOWOTO .	14	8		160	2nd	ਾਹਾ	
ni	\$	30	cu	54	42	-	
chance	8	14	~		-	88	
t Breeke	7	9	81		42	71	
noh	15	•	••	20	~	"	

#RV/RV DUKE 71, #RV/RV NC STATE 67 GAME 31: FEBRUARY 28, 2023 ◆ CAMERON INDOOR STADIUM

NC STATE 97, VIRGINIA TECH 77 GAME 32: MARCH 8, 2023 ◆ GREENSBORO COLISEUM



NC State at Duke

NC44

Official Basketball Box Score - Final Virginia Tech at NC State

| Record: 22-0 (12-8) | FT | Rebounds | Fouls | To | Ref | To | Re NO. Name 23 Greg Gantt
30 D.J. Burns Jr.
0 Terquavion Smith
1 Jarkel Joiner
14 Casey Morsell
10 Breon Pass
5 Jack Clark 5 Jack Clark 21 Ebenezer Dowuona 24 Ernest Ross

	Shooti	ng By Pe	eriod
1 st I	G%	13-32	40.6%
:	BPT%	2-13	15.4%
	T%	1-1	100%
2 nd I	G%	13-36	36.1%
:	BPT%	6-15	40.0%
	-T%	6-7	85.7%
GMI	G%	26-68	38.2%
	BPT%	8-28	28.6%
	-T%	7-8	87.5%
	Dead	Ball Rebo	unds: 0, 0

irgir	ia Tech - 77		Red	cord: 19	-14																
				FG	3P	FT	Re	bou	nds	Fo	uls	TP	AS	Τ0	СТ	Blo	cks		Shoo	ting By Pe	eriod
NO.	Name		Min	M-A	M-A	M-A	OR	DR	TOT	PF	FD	IP	AS	10	31	BS	ВА	+/-	1st FG%	8-25	32.0%
21	Grant Basile	F	25:10	4-7	0-2	3-4	0	1	1	4	З	11	1	1	1	0	1	-23	3PT%	1-8	12.5%
25	Justyn Mutts	F	22:41	6-10	0-1	3-4	2	3	5	3	6	15	3	4	0	1	1	-12	FT%	9-10	90%
0	Hunter Cattoor	G	32:15	3-10	1-6	2-2	0	2	2	2	2	9	1	2	1	0	0	-20	2 nd FG%	18-29	62.1%
2	MJ Collins	G	32:54	1-4	0-1	0-0	0	1	1	0	0	2	2	0	1	0	0	-18	3PT%	8-16	50.0%
3	Sean Pedulla (G	33:06	3-10	3-6	0-0	0	3	3	2	1	9	4	3	0	0	1	-19	FT%	7-9	77.8%
34	Mylyjael Poteat		11:11	1-1	0-0	6-7	1	2	3	2	6	8	2	0	0	0	0	3	GM FG%	26-54	48.1%
1	Rodney Rice		18:34	5-7	5-7	2-2	0	3	3	0	1	17	0	1	1	0	0	-3	3PT%	9-24	37.5%
15	Lynn Kidd		20:33	3-4	0-0	0-0	0	2	2	0	0	6	1	0	0	1	0	-9	FT%	16-19	84.2%
11	John Camden		02:21	0-1	0-1	0-0	0	0	0	0	0	0	0	0	0	0	0	-2	Dea	d Ball Rebo	unds: 1, 0
10	Camden Johnson		00:25	0-0	0-0	0-0	0	0	0	0	0	0	0	0	0	0	0	1			
14	Owyn Dawyot		00:25	0-0	0-0	0-0	0	0	0	0	0	0	0	0	0	0	0	1			
33	Michael Ward		00:25	0-0	0-0	0-0	0	0	0	0	0	0	0	0	0	0	0	1			
ear	n						3	0	3			0		1							
ota	ls			26-54	9-24	16-19	6	17	23	13	19	77	14	12	4	2	3	-20			

+/-	151	FG%	8-25	32.0%
-23		3PT%	1-8	12.5%
-12		FT%	9-10	90%
-20	2 ⁿ	FG%	18-29	62.1%
-18		3PT%	8-16	50.0%
-19		FT%	7-9	77.8%
3	GN	IFG%	26-54	48.1%
-3		3PT%	9-24	37.5%
-9		FT%	16-19	84.2%
-2	_	Dead	Ball Rebo	unds: 1, 0

Duke	- 71	Re	cord: 22	-8 (13-	6)															
			FG	3P	FT	Re	bou	nds	Fo	uls	ΤP	AS	Τ0	СТ	Blo	cks	+/-	Shooti	ng By Pe	riod
NO.	Name	Min	M-A	M-A	M-A	OR	DR	TOT	PF	FD	IP	AS	10	31	BS	BA	+/-	1 st FG%	10-26	38.5%
25	Mark Mitchell F	33:58	3-6	1-3	5-6	1	4	5	1	4	12	0	3	0	0	0	-1	3PT%	1-9	11.1%
1	Dereck Lively II C	29:29	3-4	0-1	0-0	6	6	12	3	0	6	2	0	0	2	0	-1	FT%	12-17	70.6%
30	Kyle Filipowski C	32:13	2-11	0-3	7-9	5	9	14	4	5	11	1	2	1	0	1	10	2 nd FG%	13-29	44.8%
3	Jeremy Roach G	36:51	9-19	0-5	2-2	0	1	1	2	3	20	2	2	1	0	2	8	3PT%	1-10	10.0%
5	Tyrese Proctor G	32:07	2-8	0-3	8-9	0	3	3	0	5	12	1	2	0	0	0	2	FT%	11-12	91.7%
0	Dariq Whitehead	17:15	2-2	1-1	1-3	0	2	2	0	1	6	0	1	0	0	0	-3	GM FG%	23-55	41.8%
13	Jacob Grandison	07:36	0-3	0-3	0-0	0	0	0	0	0	0	0	0	0	0	0	0	3PT%	2-19	10.5%
15	Ryan Young	10:31	2-2	0-0	0-0	2	4	6	2	1	4	1	0	0	1	0	5	FT%	23-29	79.3%
Tear	n					0	1	1			0		0		•			Dead	Ball Rebo	unds: 2, 0
Tota	ls	23-55	2-19	23-29	14	30	44	12	19	71	7	10	2	3	3	4				
	Technical Fouls::NONE																			

1st FG%	10-26	38.5%								
3PT%	1-9	11.1%								
FT%	12-17	70.6%								
2 nd FG%	13-29	44.8%								
3PT%	1-10	10.0%								
FT%	11-12	91.7%								
GM FG%	23-55	41.8%								
3PT%	2-19	10.5%								
FT%	23-29	79.3%								
Dead Ball Rebounds: 2, 0										

NC State - 97 Record: 23-9																		
				FG	3P	FT	Re	bou	ınds	Fo	uls	TP	AS	то	ет	Blo	cks	+/-
NO.	Name		Min	M-A	M-A	M-A	OR	DR	TOT	PF	FD	11-	AS	10	31	BS	BA	+/-
23	Greg Gantt	F	13:35	2-2	0-0	0-0	2	0	2	1	0	4	3	0	1	0	0	22
30	D.J. Burns Jr.	F	15:25	1-2	0-0	1-2	1	0	1	4	4	3	2	4	1	1	0	7
0	Terquavion Smith	G	37:39	11-13	5-7	3-5	1	7	8	1	4	30	3	1	1	0	0	18
1	Jarkel Joiner	G	33:41	8-15	2-4	2-2	0	7	7	1	2	20	10	0	1	0	1	19
14	Casey Morsell	G	36:03	2-7	1-5	1-2	1	1	2	0	2	6	1	0	1	0	0	23
5	Jack Clark		18:43	5-8	1-4	0-0	0	1	1	5	0	11	0	0	0	0	0	-2
21	Ebenezer Dowuona		23:33	5-7	0-0	1-1	2	3	5	4	1	11	0	1	0	2	0	13
10	Breon Pass		08:26	2-4	2-3	0-0	0	0	0	1	0	6	0	0	0	0	0	-1
24	Ernest Ross		08:54	2-4	0-1	0-0	1	3	4	2	0	4	0	2	0	0	1	3
4	LJ Thomas		02:21	1-1	0-0	0-0	0	0	0	0	0	2	0	0	0	0	0	2
12	Chase Graham		00:25	0-0	0-0	0-0	0	0	0	0	0	0	0	0	0	0	0	-1
13	KJ Keatts		00:25	0-0	0-0	0-0	0	0	0	0	0	0	0	0	0	0	0	-1
20	Alex Nunnally		00:25	0-0	0-0	0-0	0	0	0	0	0	0	0	0	0	0	0	-1
22	Jordan Snell		00:25	0-0	0-0	0-0	0	0	0	0	0	0	0	0	0	0	0	-1
Tear	Team 1 2 3 0 0																	
Totals 39-63 11-24						8-12	9	24	33	19	13	97	19	8	5	3	2	20
	Technical Fouls::NONE																	


	Shooti	ng By Pe	riod							
1 st	FG%	21-33	63.6%							
	3PT%	7-13	53.8%							
	FT%	4-8	50%							
2 nd	FG%	18-30	60.0%							
	3PT%	4-11	36.4%							
	FT%	4-4	100%							
GM	FG%	39-63	61.9%							
	3PT%	11-24	45.8%							
	FT%	8-12	66.7%							
Dead Ball Rebounds: 2, 0										

	State	Duke
Biggest lead	3 (1 st 13:47)	12 (2 nd 8:39)
Best Scoring Run	8(2 nd 13:36)	9(1st 5:59)
Lead Changes		4
Times Tied		7
Time with Lead	04:57	30:20

oints from State Duke Period by Period Scor							
urnovers	9	12			1st	2nd	TOT
aint	22	36	1				
econd Chance	14	16	1	State	29	38	67
ast Breaks	14	7	1	Duke	33	38	71
ench	17	10	1	Duke	33	30	71

	VT	NCS	E
Biggest lead	0 (1 st 20:00)	29 (2 nd 19:41)	
Best Scoring Run	7(2 nd 3:47)	14(2 nd 19:41)	F
Lead Changes		0	5
Times Tied		0	F
Time with Lead	00:00	39:39	E

Г	NCS	Period by Period Sc						
)	17			1st	2nd	TC		
2	46				i	7		
)	15		VI	26	51	/		
	15		NCC	3	44	9		
	34		NOS	55	44	n		
	2) 17 2 46) 15 15	17 2 46 1 15 15) 17 2 46) 15 VT	0 17 1st VT 26 15 NCS 53	15 NCS 53 44		



THE KEATTS FILE

NC STATE

(2017 - pres.) RECORD: 113-77 (55-58 ACC)

2018

Regular season ACC finish: tie for third place NCAA Tournament bid

UNC WILMINGTON

(2014 - 2017) RECORD: 72-28 (41-13 CAA) 2016, 2017

CAA Regular Season & Tournament Champions 2015

CAA Regular Season Champions

LOUISVILLE

Assistant Coach (2011 - 2014) RECORD: 96-21

2014

AAC Regular Season & Tournament Champions

NCAA Sweet 16 2012

Big East Tournament Champions

NCAA Final Four

HARGRAVE MILITARY ACADEMY

(1999 - 2001 & 2003 - 2011) RECORD: 263-17

2010

National Prep Final Four **2009**

National Prep Runner-Up

2008 National Prep Champions

2007

National Prep Final Four **2006**

National Prep Runner-Up **2005** National Prep Runner-Up

2004

National Prep Champions

ead Coach

- Hired by NC State on March 17, 2017 as the 20th head coach in program history.
- · Led the team to averages of over 80 points per game in his first two seasons. 2018-19 team averaged 80.1 points per game and scored second-most points in a single season in program history with 2,882.
- · Winning percentage of 56% in conference play is the best for an NC State coach in the first two years of his career since Press Maravich went 19-9 from 1964-66.
- Led the team to five wins over ranked opponents and an 11-7 record in the ACC to finish in a tie for third place in his debut season in 2017-18.
- Finished the 2017-18 season with 21 wins, tying Everett Case for the most regular season wins by a first year head coach in program history.
- First coach in Colonial Athletic Association history to win Coach of the Year in back-to-back seasons (2015, 2016).
- · Won two national prep championships (2004, 2008) as head coach at Hargrave Military Academy.
- · Coached 14 players that have gone on to the NBA.

KEATTS YEAR-BY-YEAR AS A HEAD COACH												
VFAR	YEAR SCHOOL RECORD CONF. CONF. FINISH POSTSEASON											
2014-15	UNC Wilmington	18-14	12-6	T - 1st	CIT - First Round							
2015-16	UNC Wilmington	25-8	14-4	T-lst	NCAA - First Round							
2016-17	UNC Wilmington	29-6	15-3	lst	NCAA - First Round							
2017-18	NC State	21-12	11-7	T - 3rd	NCAA - First Round							
2018-19	NC State	24-12	9-9	8th	NIT - Quarterfinals							
2019-20	NC State	20-12	10-10	5th								
2020-21	NC State	14-11	9-8	9th	NIT - Quarterfinals							
2021-22	NC State	11-21	4-16	15th								
2022-23	NC State	23-9	12-8	6th								
TOTALS	9 seasons	185-105	96-71									

	KFΔTT	S' RECORD ve	. DIVISION I TO	FΔMG	
TEAM	RECORD	PCT.		1-0	1.000
Alcorn State	1-0	1.000	Miami _	4-3	.571
Appalachian State	1-0	1.000	Middle Tennessee	0-1	.000
Arizona	1-0	1.000	Minnesota	0-1	.000
Auburn	1-1	.500	Mount St. Mary's	1-0	1.000
Austin Peay	1-0	1.000	Nebraska	1-0	1.000
Bethune-Cookman	1-0	1.000	North Carolina	3-9	.250
Boston College	6-3	.667	North Florida	1-0	1.000
Bryant	1-0	1.000	Northeastern	6-2	.750
Bucknell	1-0	1.000	Northern Iowa	0-1	.000
Butler	1-0	1.000	Notre Dame	4-3	.571
Campbell	4-1	.800	Ohio	0-1	.000
Central Connecticut	1-0	1.000	Old Dominion	0-1	.000
Charleston Southern	2-0	1.000	Oklahoma State	0-1	.000
The Citadel	1-0	1.000	Penn State	2-0	1.000
Clemson	4-8	.333	Pitt	7-2	.778
Colgate	1-0	1.000	Presbyterian	1-0	1.000
College of Charleston	8-1	.889	Purdue	0-1	.000
Colorado State	0-1	.000	Radford	1-1	.500
Coppin State	1-0	1.000	Richmond	0-1	.000
Davidson	1-1	.500	Robert Morris	1-0	1.000
Davton	1-0	1.000	Saint Louis	0-1	.000
Delaware	6-1	.857	Saint Peter's	1-0	1.000
Detroit Mercy	1-0	1.000	Sam Houston State	0-1	.000
Drexel	5-1	.833		0-1	.000
Duke	3-6	.333	South Carolina State	1-0	1.000
East Carolina	2-1	.667	St. Bonaventure	1-0	1.000
East Tennessee State	2-0	1.000		1-0	1.000
Eastern Kentucky	2-0	1.000	Syracuse	3-5	.375
Elon	5-2	.714	Tennessee	0-1	.000
Evansville	1-0	1.000	Texas Southern	1-0	1.000
FIU	2-0	1.000	Toledo	1-0	1.000
Florida State	2-0 2-5	.286	Towson	5-1	.833
Furman	2-5 0-1	.200	UMass Lowell	1-0	1.000
	0-1	.000.	UMKC	2-0	1.000
Georgetown				2-0 1-0	1.000
Georgia Tech	3-4	.429	UNCG	1-0 2-1	.667
Harvard	1-0	1.000		2-1 1-0	
Hofstra	6-2	.750	USC Upstate		1.000
Jacksonville	1-0	1.000	Utah Valley	1-0	1.000
James Madison	6-0	1.000	Vanderbilt	2-0	1.000
Kansas	0-1	.000	Virginia _	3-5	.375
Liberty	1-0	1.000	Virginia Tech	3-4	.429
Lipscomb	0-1	.000	VMI _	2-0	1.000
Little Rock_	1-0	1.000	Wake Forest	9-3	.750
Louisiana Tech	1-0	1.000	Western Carolina	1-0	1.000
Louisville	3-4	.429	Western Michigan	2-0	1.000
Loyola Maryland	1-0	1.000	William & Mary	4-4	.500
Maine	1-0	1.000	Wisconsin	1-1	.500
Maryland Eastern Shore	1-0	1.000	Wright State	0-1	.000
Memphis	0-1	.000			
•					



TERQUAVION SMITH

GUARD · SOPHOMORE · 6-4 · 165 LBS. GREENVILLE. N.C. FARMVILLE CENTRAL

SEASON STATS

PPG	RPG	APG	S	PG F	G% 3FG%
17.7	3.6	4.3	1.5	38.	34.2

NOTING SMITH

- Second Team All-ACC selection
- Named to Wooden Award Late Season Top-20 Watch List, Oscar Robertson Award midseason watch list, the Naismith Men's POY Midseason Team and
- one of the top-10 candidates for the 2023 Jerry West Award.

 Through games of Saturday, March 4 ranks 3rd in the ACC in scoring (17.3), 5th in three-pointers made (2.74), 7th in steals (1.5), 8th in assists (4.4) and 9th in assist-to-turnover ratio (1.99)

- Stn in assist-to-turnover ratio (1.99)

 Became S6th player in program history to score 1000 points in their career, scored 1000th point in 58th career game (2/11 at Boston College)

 Passed out a career-high 10 assists in win over Georgia Tech on 2/4

 Scored 32 points in win over Florida State on 2/1 ... Tied season-high 39 points on win over Cappin State on 12/6, 12-of-21 FGs, 6-12 on 3FG, tied career-high with seven assists against the Eagles

 Had career-best six steals in win over FII on 11/15 ... six steals are the most by an NC State player in the Kevin Keatts era
- Hit 100th career three-pointer in game vs. Campbell on 11/11 in 34th career game ... is fastest player in program history to 100 career three-pointers
- Wooden Award Preseason Top 50 Watch List
- Preseason All-ACC First-Team selection
- Opened sophomore campaign with team-best 26 points on 9-of-15 shooting in win over Austin Peay on 11/7 ... Added five assists (one short of career-high in win)
- Named to ACC All-Rookie Team and ACC Honorable Mention last season
- Led the ACC in three-pointers made in all games (96) and ACC-only games (73) last season. Was the first freshman to lead the ACC in three-pointers made since Duke's J.J. Redick did in the 2002-03 season.
- Named ACC Freshman of the Week three times last season.

 Named ACC Freshman of the Week three times last season.

- Scored 34 points on 10-of-21 shooting and 11-of-13 shooting at the foul line at North Carolina on 1/29. The 34 points are the second-most by a freshman in program history (35 by Ernie Myers on 1/26/83 vs. Duke), tied for the 11th-most by a freshman in ACC history and the most ever by a freshman at the Dean Smith Center.
- Ranked as No. 77 overall recruit in the nation by 247Sports, No. 3 prospect in the state of North Carolina by 247Sports Led Farmville Central to three-straight North Carolina Class 2A State Championships. FC went 76-2 in his last three years of HS

2022-23 GAME-BY-GAME STATS

Date Opponent	ST	MIN	FG-FGA	Pct.	3FG-FGA	Pct.	FT-FTA	Pct.	O-D-T	PF	Α	TO	BLK	STL	PTS
11/7 Austin Peay	*	33	9-15	.600	3-7	.429	5-7	.714	1-2-3	1	5	1	1	2	<u> 26</u>
11/11 Campbell	*	40	6-12	.500	4-9	.444	3-5	.600	0-5-5	2	6	4	0	2	19
11/15 FIU	*	23	6-15	.400	1-8	.125	2-2	1.000	1-3-4	3	6	5	1	6	15
11/19 Elon	*	35	6-16	.375	4-13	.308	0-0	.000	0-1-1	3	5	1	0	2	<u>16</u>
11/23 vs. Kansas	*	35	5-15	.333	2-7	.286	7-8	.875	1-2-3	5	3	4	2	1	19
11/24 vs. Dayton	*	37	4-13	.308	2-7	.286	1-2	.500	0-3-3	4	6	8	0	1_	11
11/25 vs. Butler	*	37	4-14	.286	2-5	.400	0-0	.000	0-5-5	3	5	1	0	0	10
11/29 William & Mary	*	31	3-11	.273	3-9	.333	4-7	.571	0-5-5	1	7	1	1	1	13
<u>12/2 Pitt</u>	*	32	5-13	.385	3-8	.375	2-2	1.000	2-4-6	4	4	2	0	2	15
12/6 Coppin State	*	29	12-21	.571	6-12	.500	3-5	.600	2-3-5	2	7	2	0	2	33
12/10 at Miami	*	39	7-17	.412	3-11	.273	2-4	.500	1-3-4	2	7	2	1	1	19
12/13 Furman	*	33	9-17	.529	4-8	.500	2-2	1.000	2-3-5	3	5	3	1	3	24
12/17 vs. Vanderbilt	*	36	6-20	.300	2-8	.250	2-4	.500	1-3-4	3	5	2	0	3	<u>16</u>
12/22 Louisville	*	33	4-14	.286	3-6	.500	3-7	.429	1-1-2	3	5	2	0	1	14 21
12/30 at Clemson	*	34	5-21	.238	3-13	.231	8-10	.800	0-3-3	3	3	1	0	0	21
<u>1/4 Duke</u>	*	34	8-19	.421	4-8	.500	4-5	.800	2-0-2	1	0	3	1	3	24
1/7 at Virginia Tech	*	39	6-19	.316	2-9	.222	8-10	.800	1-4-5	1	3	2	0	3	55
1/14 Miami	*	37	7-20	.350	2-9	.222	4-7	.571	0-3-3	4	2	1	0	2	50
1/17 at Georgia Tech	*	38	9-17	.529	4-11	.364	3-4	.750	0-3-3	3	5	3	2	0	25
1/21 at North Carolina	*	23	5-15	.333	1-4	.250	1-1	1.000	0-1-1	3	1	1	0	0	12
1/24 Notre Dame	*	38	2-14	.143	2-9	.222	11-13	.846	0-3-3	1	6	1	1	3	17
1/28 at Wake Forest	*	21	6-12	.500	3-4	.750	1-3	.333	1-1-2	4	1	1	0	0	16
<u>2/1 Florida State </u>	*	33	10-24	.417	6-10	.600	6-9	.667	2-3-5	2	3	2	0	0	32 5
2/4 Georgia Tech	*	40	2-11	.182	1-7	.143	0-0	.000	0-3-3	0	10	4	0	2	<u> </u>
2/7 at Virginia	*	40	7-20	.350	3-11	.273	2-4	.500	0-5-5	1	4	1	0	2	19
2/11 at Boston College	*	35	7-14	.500	3-8	.375	0-0	.000	0-1-1	0	6	3	0	0	17
2/14 at Syracuse	*	38	5-16	.313	4-12	.333	0-0	.000	1-6-7	3	2	2	1	1	14
2/19 North Carolina	*	37	5-16	.313	0-4	.000	2-2	1.000	1-3-4	1	3	2	0	2	12
2/22 Wake Forest	*	25	5-14	.357	1-5	.200	2-3	.667	1-3-4	2	3	1	0	1	13
2/25 Clemson	*	29	3-15	.200	2-9	.222	2-2	1.000	0-3-3	4	5	0	0	1	10
<u>2/28 at Duke</u>	*	27	2-9	.222	2-5	.400	2-2	1.000	0-5-5	3	2	2	0	0	8
3/8 vs. Virginia Tech	*	38	11-13	.846	5-7	.714	3-5	.600	1-7-8	1	3	1	0	1	30

SMITH'S SINGLE-GAME RESTS

SMITH'S	SINGLE-GAME BESIS
POINTS	
Season	33, vs. Coppin State (12/6/22)
Career:	34, at North Carolina (1/29/22)
ACC	34, at North Carolina (1/29/22)
REBOUNDS	
	8, vs. Virginia Tech (3/8/23)
	11, vs. Nebraska (12/1/21)
ACC	
FG MADE	
Season	12, vs. Coppin State (12/6/22)
Career	12 (2x), last vs. Coppin State (12/6/22)
ACC	11 (2x), last vs. Virginia Tech (3/8/23)
FG ATTEMPTED	
Season	24, vs. Florida State (2/1/23)
Career	24 (2x), last vs. Florida State (2/1/23)
ACC	24, vs. Florida State (2/1/23)
3FG MADE	
Season	6 (2x), last vs. Florida State (2/1/23)
	7 (2x), last vs. Syracuse (2/2/22)
ACC	7 (2x), last vs. Syracuse (2/2/22)
3FG ATTEMPTED	
Season	13 (2x), last vs. Clemson (12/30/22)
Career	15, vs. Syracuse (2/2/22)
ACC	15, vs. Syracuse (2/2/22)
FT MADE	
Season	11, vs. Notre Dame (1/24/23)
Career	11 (2x), last vs. Notre Dame (1/24/23)
ACC	11 (2x), last vs. Notre Dame (1/24/23)
FT ATTEMPTED	
	13, vs. Notre Dame (1/24/23)
	13 (2x), last vs. Notre Dame (1/24/23)
ACC	13 (2x), last vs. Notre Dame (1/24/23)
ASSISTS	
	10, vs. Georgia Tech (2/4/23)
Career	10, vs. Georgia Tech (2/4/23)
ACC	10, vs. Georgia Tech (2/4/23)
STEALS	
	6, vs. FIU (11/15/22)
Career	
ACC	4, at North Carolina (1/29/22)
BLOCKS	
	2 (2v) lost at Coorgia Took (1/17/22)

MISCELLANEOUS CAREER STATS

..2 (2x), last at Georgia Tech (1/17/23) ..2 (3x), last at Georgia Tech (1/17/23) ..2 (2x), last at Georgia Tech (1/17/23)

40 (3x), last at Virginia (2/7/23)

Season

Career.

MINUTES

Season....

Career.

l	Games with 10+ points	53
l	Games with 20+ points	23
l	Games with 10+ rebounds	1
l	Games with 3+ assists	37
l	Games with 2+ steals	27
l	Games with 2+ blocks	3
l	Double-Doubles	0
l	Games led NCSU in points	25
l	Games led NCSU in rebounds	4
l	Games led NCSU in assists	29
l	Games led NCSU in steals	25
	Games led NCSU in blocks	10

						SMITH'S	G CARI	EER STAT	T S									
Year	GP-GS	Min	Avg	FG-FGA	Pct	3FG-FGA	Pct	FT-FTA	Pct	Off-Def	Tot-Avg	PF-FO	Α	TO	Blk	Stl	Pts	Avg
2021-22	32-25	1011	31.6	182-457	.398	96-260	.369	60-86	.698	30-102	132-4.1	69-1	67	54	15	42	520	16.3
2022-23	32-32	1078	33.7	191-502	.380	90-263	.342	95-135	.704	22-94	116-3.6	76-1	138	69	12	48	567	17.7
TOTALS	64-57	2089	32.6	373-959	.389	186-523	.356	155-221	.701	52-196	248-3.9	145-2	205	123	27	90	1087	17.0



JARKEL JOINER

GUARD • GRADUATE • 6-1 • 180 LBS. OXFORD, MISS. OXFORD (OLE MISS)

SEASON STATS

PPG	RPG	APG	FG%			3FG%	FT%				
17.3	4.8	3.7	4	13.9	3	6.4	8	5.4			

NOTING JOINER

- Second Team All-ACC selection
- Through games of Saturday, March 4 ranks 4th in the ACC in scoring (17.3) and free throw percentge (85.2%), fifth in assist-to-turnover ratio (2.25), 13th in assists (3.5) and steals (1.3)
- Posted second consecutive 29 point game vs. Wake Forest on 2/22
- Named Co-ACC Player of the Week on Monday, Feb. 20 for his efforts at Syracuse and vs. North Carolina
- Scored 20 of season-high tying 29 points in win over North Carolina on 2/19 ... Made final seven FG attempts in the game
- Registered first career triple-double and fifth in program history with 15 point, career-high 11 assists and 10 rebounds at Syracuse on 2/14
- Scored 26 points on 10-of-17 shooting and added 6 rebounds, 6 assists and a season-high 5 steals in win over Boston College on 2/11
- Scored 28 points on 9-of-18 shooting and was 8-of-8 at the foul line in win over Notre Dame on 1/24
- Passed out a then career-high nine assists with no turnovers and added 21 points in win over 16th-ranked Duke on 1/4
- Scored 26 points on on 10-16 FGs, 3-6 3FG, vs. Miami on 12/10 Scored 29 points on 11-17 FGs, 5-7 3FG, in win over Coppin State on 12/6
- Named ACC Player of the Week on Monday, Nov. 28 for his efforts in the Pack's three games at the Battle 4 Atlantis. He averaged 19.7 points, 3.0 rebounds and 1.7 steals per game in the three contests. He scored 41 of his 59 points in the second half of the three games.

- 3.0 rebounds and L/ steals per game in the three contests. He scored 41 of nis 39 points in the second name of the Pack's win over Dayton on 11/24

 Scored 20 of his 27 points in the second half of the Pack's win over Dayton on 11/24

 Led team (along with Casey Morsell) with 26 points on 9-of-15 shooting, including 6-of-8 from long range, in win over FIU on 11/15

 Made NC State debut on 11/7 against Austin Peay and hal 18 points on 7-of-10 shooting and a career-high 8 assists in the win.
- Averaged 13.2 points per game at Ole Miss last season ... was the Rebels leading scorer ... had a 2.55 assist-to-turnover ratio

2022-23 GAME-BY-GAME STATS

HOUL HO Officia	<i>D</i> 1 C	,, ii.i -	UITII	•											
Date Opponent	ST	MIN	FG-FGA	Pct.	3FG-FGA	Pct.	FT-FTA	Pct.	O-D-T	PF	Α	TO	BLK	STL	PTS
11/7 Austin Peay	*	28	7-10	.700	1-4	.250	3-3	1.000	0-3-3	1	8	3	0	0	18
11/11 Campbell	*	37	6-13	.462	0-2	.000	5-6	.833	2-4-6	0	3	1	0	2	17
11/15 FIU	*	29	9-15	.600	6-8	.750	2-2	1.000	1-2-3	1	5	0	0	3	26
11/19 Elon	*	30	3-6	.500	1-1	1.000	0-0	.000	1-2-3	2	4	3	1	1	7
11/23 vs. Kansas	*	39	6-15	.400	0-2	.000	5-6	.833	1-6-7	1	0	2	0	2	17
11/24 vs. Dayton	*	32	7-12	.583	2-5	.400	11-13	.846	0-3-3	2	0	0	0	2	27
11/25 vs. Butler	*	35	4-11	.364	0-2	.000	7-8	.875	0-2-2	2	3	0	0	1	<u>15</u>
11/29 William & Mary	*	29	5-11	.455	0-2	.000	1-2	.500	1-3-4	1	6	3	0	3	11
12/2 Pitt	*	38	0-12	.000	0-7	.000	1-2	.500	1-5-6	1	2	5	0	1	1
12/6 Coppin State	*	36	11-17	.647	5-7	.714	2-5	.400	0-5-5	2	1	2	0	2	29
12/10 at Miami	*	40	10-16	.625	3-6	.500	3-4	.750	1-3-4	0	4	0	0	0	26
12/13 Furman	*	31	3-10	.300	0-4	.000	4-7	.571	0-4-4	3	6	4	0	0	10
12/17 vs. Vanderbilt	*	39	3-8	.375	1-1	1.000	5-6	.833	1-4-5	2	2	1	1	0	12
12/22 Louisville	*	37	4-10	.400	1-3	.333	4-5	.800	1-1-2	3	2	2	0	0	13
12/30 at Clemson	*	36	2-11	.182	0-3	.000	5-5	1.000	1-3-4	0	5	0	0	0	6
1/4 Duke	*	36	8-18	.444	5-10	.500	0-0	.000	2-4-6	0	9	0	0	2	21
1/7 at Virginia Tech	*	28	6-13	.462	1-4	.250	8-10	.800	2-6-8	3	0	0	0	1	21
1/14 Miami	*	43	4-14	.286	1-5	.200	5-5	1.000	1-2-3	2	3	0	0	1	11
1/17 at Georgia Tech	*	39	5-11	.455	0-1	.000	9-9	1.000	0-8-8	0	3	4	0	1	19
1/21 at North Carolina	*	38	6-18	.333	0-6	.000	6-6	1.000	0-4-4	4	3	1	0	1	18
1/24 Notre Dame	*	38	9-18	.500	2-5	.400	8-8	1.000	1-5-6	2	1	1	0	11	28
1/28 at Wake Forest	*	39	6-14	.429	3-5	.600	2-3	.667	0-3-3	3	4	1	1	1	17
2/1 Florida State	*	33	5-12	.417	3-5	.600	1-1	1.000	1-4-5	1	2	1	0	2	14
2/4 Georgia Tech	*	38	1-6	.167	1-5	.200	2-2	1.000	0-4-4	1	1	2	0	2	5
2/7 at Virginia	*	39	2-14	.143	1-7	.143	0-0	.000	2-4-6	1	6	1	0	0	5
2/11 at Boston College	*	36	10-17	.588	5-11	.455	1-1	1.000	0-6-6	0	6	5	0	5	26
2/14 at Syracuse	*	38	6-17	.353	3-9	.333	0-0	.000	3-7-10	2	11	1	0	3	15
2/19 North Carolina	*	39	11-21	.524	1-4	.250	6-6	1.000	0-1-1	3	1	0	0	0	29
2/22 Wake Forest	*	37	12-20	.600	3-7	.429	5-5	1.000	1-3-4	1	2	1	0	2	29
2/25 Clemson	*	37	4-14	.286	3-8	.375	5-5	1.000	0-5-5	1	4	3	0	1	16
2/28 at Duke	*	40	9-18	.500	6-12	.500	5-5	1.000	1-7-8	3	1	1	0	1	26

ININER'S SINGLE-CAME REC

JOINER'S SI	NGLE-GAME BESTS
POINTS	
Season29 (3x), last vs. Wake Forest (2/22/23)
Career	34, at Cal Baptist (1/24/19)
	34, at Cal Baptist (1/24/19)
DEDOUNDO	
REBOUNDS Season	10, at Syracuse (2/14/23)
Career	11, vs. Cal Poly (12/18/18)
Conference	10 (2x), last at Syracuse (2/14/23)
	, , , , , , , , , , , , , , , , , , , ,
FG MADE	12, vs. Wake Forest (2/22/23)
FG ATTEMPTED	01 11 0 11 (01201001
	21, vs. North Carolina (2/19/23)
	23, at Cal Baptist (1/24/19) 23, at Cal Baptist (1/24/19)
GUIII EI EI IGE	E3, at tal baptist (1/E4/13)
3FG MADE	
Career	
Conference	
3FG ATTEMPTED	
	12, at Duke (2/28/23)
	12, at Duke (2/28/23)
Conference	12, at Duke (2/28/23)
FT MADE	
	11, vs. Dayton (11/24/22)
	12, at Lamar (11/19/17)
Conference	9, vs. Georgia Tech (1/17/23)
FT ATTEMPTED	
	13, vs. Dayton (11/24/22)
	13, vs. Dayton (11/24/22)
Conference	10, at Virginia Tech (1/7/23)
ASSISTS	
	11, at Syracuse (2/14/23)
	11, at Syracuse (2/14/23)
	11, at Syracuse (2/14/23)
CTEALC	
Sassan	5, at Boston College (2/11/23)
Career	5, at Buston Conege (2/11/23) 6, at Georgia (1/30/21)
Conference	6, at Georgia (1/30/21)
	3
BLOCKS Cooper	(2v) lost at Waka Farast (1/20/22)
5eason1	(3x), last at Wake Forest (1/28/23) 2, at Mississippi State (1/19/21)
Conference	2, at Mississippi State (1/19/21) 2, at Mississippi State (1/19/21)
555101100	
MINUTES	## ## ## ## ### ### ### ### ### ### ##
Season	43, vs. Miami (1/14/23)
	43, vs. Miami (1/14/23)

MISCELLANEOUS CAREER STATS

.43. vs. Miami (1/14/23)

Games with 10+ points	95
Games with 20+ points	35
Games with 10+ rebounds	3
Games with 3+ assists	38
Games with 2+ steals	39
Games with 2+ blocks	1
Double-Doubles	3
Games led NCSU in points	10
Games led NCSU in rebounds	3
Games led NCSU in assists	10
Games led NCSU in steals	10
Games led NCSU in blocks	0

						JOINER'S	S CAR	EER STA	TS									
Year	GP-GS	Min	Avg	FG-FGA	Pct	3FG-FGA	Pct	FT-FTA	Pct	Off-Def	Tot-Avg	PF-FO	Α	TO	Blk	Stl	Pts	Avg
2017-18 (at CSU Bakersfie	ld) 30-27	841	28.0	106-280	.379	32-112	.286	69-77	.896	28-75	103-3.4	54-0	22	28	1	15	313	10.4
2018-19 (at CSU Bakersfie	eld) 34-34	1094	32.2	208-461	.451	50-135	.370	66-93	.710	40-81	121-3.6	71-0	49	43	3	37	532	15.7
2020-21 (at Ole Miss)	28-24	859	30.7	115-295	.390	23-88	.261	82-97	.845	9-64	73-2.6	44-0	47	44	4	30	335	12.0
2021-22 (at Ole Miss)	22-17	684	31.1	102-249	.410	35-103	.340	52-63	.825	7-58	65-3.0	44-1	51	50	1	26	291	13.2
2022-23 (at NC State)	32-32	1148	35.9	192-437	.439	60-165	.364	111-130	.854	25-130	155-4.8	49-0	118	48	3	42	555	17.3
Totals	146-134	4627	31.7	723-1722	.420	200-603	.332	380-460	.826	109-408	517-3.5	260-1	287	183	12	150	2026	13.9



3 ISAIAH MIRANDA

FORWARD • FRESHMAN • 7-1 • 205 LBS. PAWTUCKET, R.I. SOUTHERN CALIFORNIA ACADEMY

SEASON STATS



NOTING MIRANDA

- Joined NC State on Dec. 15
- Consensus four-star recruit and top-60 player in Class of 2022
- Ranked No. 30 overall prospect in country by Rivals, No. 40 by On3, No. 47 by 247Sports and No. 55 by ESPN
- Attended Southern California Academy in Los Angeles for a post-grad year before deciding to reclassify to Class of 2022
- Played senior season at Springfield Commonwealth Academy (Springfield, Mass.) ... Averaged 20 points and 12 rebounds per game and helped lead SCA to AAA Power 5 Conference Championship Game
- Attended The Phelps School in Malvern, Pa., for two years and William E. Tolman High School in Pawtucket, R.I., as a freshman
- Played AAU basketball for Rhode Island Elite.

2022-23 GAME-BY-GAME STATS

Date	: Upponent	51	INITIN	FG-FGA	PCt.	3FG-FGA	PCT. FI-FIA PCT.	U-D-1	PF A	IU	RFK	SIL	PIS
12/17	vs. Vanderbilt						DID NOT PLAY						
12/22	2 Louisville						DID NOT PLAY						
12/30	O at Clemson						DID NOT PLAY						
1/4	Duke						DID NOT PLAY						
1/7	at Virginia Tech						DID NOT PLAY						
1/14	Miami						DID NOT PLAY						
1/17	at Georgia Tech						DID NOT PLAY						
1/21	at North Carolina						DID NOT PLAY						
1/24	Notre Dame						DID NOT PLAY						
1/28	at Wake Forest						DID NOT PLAY						
2/1	Florida State						DID NOT PLAY						
2/4	Georgia Tech						DID NOT PLAY						
2/7	at Virginia						DID NOT PLAY						
2/11	at Boston College						DID NOT PLAY						
2/14	at Syracuse						DID NOT PLAY						
2/19	North Carolina						DID NOT PLAY						
2/22	Wake Forest						DID NOT PLAY						
2/25	Clemson						DID NOT PLAY						
2/28	at Duke						DID NOT PLAY						
3/8	vs. Virginia Tech						DID NOT PLAY						
	-						·						

MIRANDA'S SINGLE-GAME BESTS

- 1	
į	POINTS Season
ı	ACC
	REBOUNDS Season
i	ACC
į	FG MADE SeasonACC
	FG ATTEMPTED Season
ı	ACC
-	3FG MADE

3FG ATTEMPTED

Season.....ACC.....

FT MADE

ACC..

Season ACC

FT ATTEMPTED

Geason......

ASSISTS

Season.....ACC.....

STEALS

Season.....ACC.....

BLOCKS

Season.....

MINUTES

Season.....

MISCELLANEOUS CAREER STATS

MIRANDA'S CAREER STATS

Year GP-GS Min Avg FG-FGA Pct 3FG-FGA Pct FT-FTA Pct Off-Def Tot-Avg PF-FO A TO Blk Stl Pts Avg

2022-23



4 LJ Thomas

GUARD • FRESHMAN • 6-2 • 205 LBS. PLANT CITY, FLA. BULL DURHAM PREP (N.C.)

SEASON STATS

OLITO									
PPG	RPG	APG	FG%	3FG%	FT%				
2.5	2.2	0.6	48.2	47.4	66.7				

NOTING THOMAS

- Scored 14 points on 4-of-6 FG, including 2-2 from 3, and added five rebounds and four steals in win over Furman on 12/13
- Scored first career points and finished with 12 total in win over FIU on 11/15 ... Shot 5-of-7, including 2-2 from three, in win over Panthers
- Made collegiate debut on 11/7 against Austin Peay, playing 5 minutes in the win
- Ranked as a four-star prospect by ESPN
- Ranked as No. 138 overall prospect in the country by 247Sports
- Attended Bull City Prep in Durham, N.C. for senior season ... Averaged 18.5 points, 4.2 assists and 3.5 rebounds per game while shooting 44 percent from the field in the 2020-21 season
- Played junior season at Camp Jewell House Academy in Conyers, Ga. and freshman and sophomore seasons for Columbia High School in Decatur, Ga.

2022-23 GAME-BY-GAME STATS

Date Opponent	ST	MIN	FG-FGA	Pct.	3FG-FGA	Pct.	FT-FTA	Pct.	O-D-T	PF	Α	TO	BLK	STL	PTS
11/7 Austin Peay		5	0-1	.000	0-0	.000	0-0	.000	1-0-1	1	1	2	0	0	0
11/11 Campbell							ID NOT PL	.AY							
11/15 FIU		12	5-7	.714	2-2	1.000	0-0	.000	1-1-2	1	2	0	0	1	12
11/19 Elon		10	0-4	.000	0-1	.000	0-0	.000	2-3-5	0	2	1	0	0	0
11/23 vs. Kansas							ID NOT PL	.AY							
11/24 vs. Dayton		10	0-1	.000	0-1	.000	0-0	.000	0-1-1	1	0	0	1	0	0
11/25 vs. Butler		4	0-0	.000	0-0	.000	0-0	.000	0-1-1	0	2	0	0	0	0
11/29 William & Mary		10	3-3	1.000	1-1	1.000	0-0	.000	1-2-3	3	0	0	0	0	7
12/2 Pitt		10	2-2	1.000	1-1	1.000	0-0	.000	0-1-1	0	0	0	0	1	5
12/6 Coppin State		8	1-1	1.000	0-0	.000	0-0	.000	0-2-2	1	0	0	0	0	2
12/10 at Miami							ID NOT PL	.AY							
12/13 Furman		19	4-6	.667	2-2	1.000	4-4	1.000	3-2-5	2	0	1	0	4	14
12/17 vs. Vanderbilt		5	0-0	.000	0-0	.000	0-0	.000	1-2-3	1	0	0	0	0	0
12/22 Louisville		19	0-3	.000	0-1	.000	1-2	.500	1-1-2	3	3	1	0	1	<u>l</u>
12/30 at Clemson		4	0-2	.000	0-1	.000	0-0	.000	0-1-1	1	0	0	0	0	0
<u>1/4 Duke</u>		14	1-2	.500	1-2	.500	0-0	.000	0-4-4	3	3	1	0	1	3
1/7 at Virginia Tech		10	1-2	.500	0-1	.000	0-0	.000	1-2-3	0	0	1	0	0	2
1/14 Miami		17	1-3	.333	1-1	1.000	2-2	1.000	0-3-3	1	0	1	2	1	5
1/17 at Georgia Tech		11	1-3	.333	0-2	.000	0-0	.000	0-5-5	0	0	1	0	0	2
1/21 at North Carolina		13	0-1	.000	0-0	.000	0-0	.000	1-3-4	2	1	0	0	0	0
1/24 Notre Dame		6	0-0	.000	0-0	.000	0-0	.000	0-5-5	1	1	0	0	2	0
1/28 at Wake Forest		15	2-3	.667	1-1	1.000	0-0	.000	1-3-4	2	0	0	0	0	<u>5</u>
2/1 Florida State		12	3-5	.600	0-1	.000	1-1	1.000	0-5-5	0	0	0	0	0	7
2/4 Georgia Tech		7	0-2	.000	0-1	.000	0-0	.000	1-0-1	1	0	0	0	0	0
2/7 at Virginia		1	0-0	.000	0-0	.000	0-0	.000	0-0-0	0	0	0	0	0	0
2/11 at Boston College		9	1-3	.333	0-0	.000	0-0	.000	4-1-5	1	0	1	0	1	2
2/14 at Syracuse		4	0-0	.000	0-0	.000	0-0	.000	0-1-1	0	0	1	0	0	0
2/19 North Carolina		9	0-0	.000	0-0	.000	0-0	.000	0-0-0	2	0	0	0	1	0
2/22 Wake Forest		14	1-1	1.000	0-0	.000	0-0	.000	0-5-5	2	1	1	0	0	2
2/25 Clemson		16	0-0	.000	0-0	.000	0-3	.000	1-1-2	0	0	1	0	1	0
2/28 at Duke							ID NOT PL	.AY							
3/4 vs. Virginia Tech		2	1-1	1.000	0-0	.000	0-0	.000	0-0-0	0	0	0	0	0	2

THOMAS' SINGLE-GAME BESTS

<u>POINTS</u>	
Season14, vs. Furman (12/13/2	55)
ACC	
710011111111111111111111111111111111111	,
REBOUNDS	
Season	วา
ACC5, at Boston College (2/11/2	(J)
FG MADE	
Season	[2]
ACC3, vs. Florida State (2/1/2	23)
FG ATTEMPTED	
Season	22)
ACC 5, vs. Florida State (2/1/2	23)
3FG MADE	
Season2 (2x), last vs. Furman (12/13/2	22)
ACC1 (4x), last at Wake Forest (1/28/2	31
3FG ATTEMPTED	
Season2 (3x), last vs. Duke [1/4/2	וצי
ACC2 (2x), last at Georgia Tech (1/17/2	3)
Addi (EX), last at deorgia real (1/11/1	.0)
FT MADE	
Season4, vs. Furman (12/13/2	າລາ
ACC2. vs. Miami (1/14/2	
AUU	:0)
FT ATTEMPTED	
	ากา
Season4, vs. Furman (12/13/2	
ACC3, vs. Clemson (2/25/2	23)
ASSISTS	
Season3 (2x), last vs. Duke (1/4/2	
ACC3 (2x), last vs. Duke (1/4/2	23)
<u>STEALS</u>	
Season4, vs. Furman (12/13/2	
ACC2, vs. Notre Dame (1/24/2	23)
BLOCKS	
Season	23)
ACC2. vs. Miami (1/14/2	
,	-
MINUTES	
Season	5)
ACC	25)
7.0010, V3. E0013VIIIC (IE/EE/E	

MISCELLANEOUS CAREER STATS

Games with 10+ points	2
Games with 20+ points	0
Games with 10+ rebounds	0
Games with 3+ assists	2
Games with 2+ steals	2
Games with 2+ blocks	1
Double-Doubles	0
Games led NCSU in points	0
Games led NCSU in rebounds	0
Games led NCSU in assists	0
Games led NCSU in steals	3
Games led NCSU in blocks	1

THOMAS' CAREER STATS																		
Year	GP-GS	Min	Avg	FG-FGA	Pct	3FG-FGA	Pct	FT-FTA	Pct	Off-Def	Tot-Avg	PF-FO	Α	TO	Blk	Stl	Pts	Avg
2022-23	28-0	277	9.9	27-56	.482	9-19	.474	8-12	.667	19-43	62-2.2	29-0	16	13	3	14	71	2.5



5 JACK CLARK

GUARD • GRADUATE • 6-8 • 200 LBS. CHELTENHAM PA. CHELTENHAM (LA SALLE)

SEASON STATS

02/10	•	•							
PPG	,	RPG	SPE		FG%	J,	3FG%		FT%
9.2		6.7	1.6	4	14.3	2	8.4	Æ	4.0

- Made return to lineup on 2/11 at Boston College after missing previous 10 games due to injury suffered at end of Clemson game on 12/30
- Scored 6 points, knocking down both three-point attempts and added four rebounds and an assist in 10 minutes at Boston College
- Stuffed stat sheet with 14 points, 9 rebounds and a career-high 6 assists in win over Louisville on 12/22
- Posted a double-double with 10 points/10 rebounds and added a career-high 5 steals in win over Campbell on 11/11
- Made NC State debut on 11/7 vs. Austin Peay and had 15 points, 7 rebounds, 3 steals and a career-high tying 2 blocks
- Averaged 12.0 points per game last season at La Salle
- Scored career-high 30 points on 13-of-19 shooting at Duquesne on 3/5/22

Date Opponent	ST	MIN	FG-FGA	Pct.	3FG-FGA	Pct.	FT-FTA	Pct.	O-D-T	PF	Α	TO	BLK	STL	PTS
11/7 Austin Peay	*	28	6-11	.545	3-6	.500	0-0	.000	1-6-7	1	2	1	2	3	15
11/11 Campbell	*	32	2-7	.286	0-3	.000	6-7	.857	2-8-10	2	2	0	1	5	10
11/15 FIU	*	11	1-4	.250	0-2	.000	0-0	.000	0-0-0	2	1	0	0	0	2
11/19 Elon	*	35	9-18	.500	3-10	.300	0-0	.000	2-8-10	2	2	0	1	2	21
11/23 vs. Kansas	*	33	2-6	.333	1-4	.250	0-0	.000	0-3-3	3	0	2	0	0	<u>5</u>
11/24 vs. Dayton	*	34	5-9	.556	0-3	.000	0-0	.000	3-6-9	4	1	0	1	2	10
11/25 vs. Butler	*	27	4-9	.444	2-4	.500	0-0	.000	2-6-8	1	0	2	0	3	10
11/29 William & Mary	*	26	5-8	.625	2-4	.500	0-0	.000	1-5-6	3	1	1	1	3	12
12/2 Pitt	*	26	0-8	.000	0-7	.000	2-2	1.000	2-7-9	3	1	0	2	1	2
12/6 Coppin State	*	32	1-7	.143	0-4	.000	1-2	.500	4-6-10	2	5	1	0	3	3
12/10 at Miami	*	11	1-1	1.000	1-1	1.000	0-0	.000	0-5-5	5	1	1	0	1	3
12/13 Furman	*	25	5-8	.625	2-5	.400	3-3	1.000	1-3-4	0	2	1	0	3	15
12/17 vs. Vanderbilt	*	34	2-7	.286	2-6	.333	1-2	.500	2-6-8	1	0	0	1	1	7
12/22 Louisville	*	37	4-11	.364	1-7	.143	5-5	1.000	1-8-9	0	6	0	0	1	14
12/30 at Clemson	*	33	2-7	.286	1-3	.333	2-3	.667	5-6-11	2	3	0	0	1	7
<u>1/4 Duke</u>	DID NOT PLAY - INJURED														
1/7 at Virginia Tech						DID	NOT PLAY	- INJURE	D						
1/14 Miami						DID	NOT PLAY	- INJURE	<u>D</u>						
1/17 at Georgia Tech						DID	NOT PLAY	- INJURE	D						
1/21 at North Carolina							NOT PLAY								
1/24 Notre Dame						DID	NOT PLAY	- INJURE	D						
1/28 at Wake Forest						DID	NOT PLAY	- INJURE	D						
2/1 Florida State							NOT PLAY								
2/4 Georgia Tech						DID	NOT PLAY	- INJURE	D						
2/7 at Virginia							NOT PLAY	- INJURE							
2/11 at Boston College		10	2-2	1.000	5-5	1.000	0-0	.000	2-2-4	1	1	0	0	0	6
2/14 at Syracuse		31	7-14	.500	1-4	.250	0-0	.000	5-4-9	3	1	0	0	2	<u>15</u>
2/19 North Carolina		25	2-6	.333	2-4	.500	0-0	.000	3-5-8	3	2	0	0	0	6
2/22 Wake Forest		14	3-6	.500	1-2	.500	0-0	.000	2-1-3	1	1	0	0	2	7
2/25 Clemson						DID	NOT PLAY	- INJURE	D						
2/28 at Duke		24	6-10	.600	0-3	.000	1-1	1.000	5-2-7	3	0	0	0	1	13
3/8 vs. Virginia Tech		19	5-8	.625	1-4	.250	0-0	.000	0-1-1	5	0	0	0	0	11

CLARK'S SINGLE-GAME BESTS

UL/INN J J	INOLL UNPIL DESIS
POINTS	
Season	21, vs. Elon (11/9/22)
Career	30, at Duguesne (3/5/22)
	30, at Duquesne (3/5/22)
REBOUNDS	
Season	11, vs. Clemson (12/30/22)
	13 (2x), last vs. St. Joseph's (3/9/22)
Conference	13, vs. St. Joseph's (3/9/22)
FG MADE	
	9, vs. Elon (11/9/22)
	13, at Duquesne (3/5/22)
0a. 6a	10, at buquesile (0/5/LL)
Lonterence	13, at Duquesne (3/5/22)
FG ATTEMPTED	
Season	18, vs. Elon (11/9/22)
Career	20, vs. St. Joseph's (3/9/22)
	, (3/0/22)
3FG MADE	0 (0.) 1 51 (33/30/00)
5eason	
Conference	5, at St. Joseph's (1/17/22)
3FG ATTEMPTED	
Season	10, vs. Elon (11/9/22)
	14, at Davidson (1/29/22)
Conference	14, at Davidson (1/29/22)
FT MADE	
 Season	6, vs. Campbell (11/11/22)
Career	
	5 (4x), last vs. Louisville (12/22/22)
FT ATTEMPTED	
	7, vs. Campbell (11/11/22)
	12, vs. Bucknell (12/4/18)
	7107
DOI 11 61 61 166	, at Ulviass (E/13/EE)
<u>ASSISTS</u>	
	6, vs. Louisville (12/22/22)
	6, vs. Louisville (12/22/22)
Conference	6, vs. Louisville (12/22/22)
STEALS	
 Season	5, vs. Campbell (11/11/22)
Career	5, vs. Campbell (11/11/22)
BLOCKS	
Caroor	2 (3x), last vs. Pitt (12/2/22)
uai 551 Ponforence	
0011101 61166	L (LA), Idal Va. I III (1E/E/EE)
MINUTES	07 (30/00/00)
	37, vs. Louisville (12/22/22)
Career	42, at Delaware (11/17/21)
Conterence	38 (4x), last vs. Dayton (2/26/22)

MISCELLANEOUS CAREER STATS

Games with 10+ points	44
Games with 20+ points	5
Games with 10+ rebounds	8
Games with 3+ assists	14
Games with 2+ steals	28
Games with 2+ blocks	3
Double-Doubles	5
Games led NCSU in points	2
Games led NCSU in rebounds	7
Games led NCSU in assists	1
Games led NCSU in steals	12
Games led NCSU in blocks	2

	CLARK'S CAREER STATS																	
Year	GP-GS	Min	Avg	FG-FGA	Pct	3FG-FGA	Pct	FT-FTA	Pct	Off-Def	Tot-Avg	PF-F0	Α	TO	Blk	Stl	Pts	Avg
2018-19 (at La Salle)	9-1	242	26.9	28-68	.412	16-39	.410	23-30	.767	13-26	39-4.3	50-0	10	10	2	9	95	10.6
2020-21 (at La Salle)	24-19	619	25.8	91-231	.394	32-116	.276	23-29	.793	28-96	124-5.2	53-1	28	47	7	55	237	9.9
2021-22 (at La Salle)	30-23	912	30.4	133-346	.384	48-161	.298	47-59	.797	51-124	175-5.8	58-1	49	57	7	35	361	12.0
2022-23 at NC State)	21-15	547	26.0	74-167	.443	25-88	.284	21-25	.840	43-98	141-6.7	47-2	32	9	9	34	194	9.2
Totals	84-58	2320	27.6	326-812	.401	121-404	.300	114-143	.797	135-344	479-5.7	178-4	119	123	24	100	887	10.6



IO BREON PASS

ST MIN FG-FGA Pct. 3FG-FGA Pct. FT-FTA Pct. O-D-T PF A TO BLK STL PTS

GUARD • SOPHOMORE • 6-0 • 175 LBS. REIDSVILLE N.C. REIDSVILLE

PPG RPG APG FG% 3FG% FT%

1.5 0.8 0.3 37.2 25.0 100

NOTING PASS

Date Opponent

- Scored six points, making a career-best two three-pointers in win over Virginia Tech on 3/8
- Had career-high 4 assists and tied career-best with 7 points in win over FIU on 11/15
- All-ACC Academic Men's Basketball Team member
- Appeared in 25 games last season ... Averaged 2.2 points and 1.4 rebounds per game
- Played season-high 23 minutes in 4 OT win over Nebraska on 12/1 ... Scored 3 points and grabbed a season-high seven rebounds while also recording his only block of the season in win over Cornhuskers
- Scored season-high seven points in win over Central Connecticut on 11/16
- Scored five points in four ACC games ... Had two assists in four games.
- One of the top dual-sport athletes in the class of 2021
- Had Power-5 offers to play college football and basketball
- Ranked as a four-star prospect by 247Sports ... No. 125 overall prospect and No. 6 prospect in the state of North Carolina by 247Sports
- Named 2021 North Carolina High School Athletic Association Male Athlete of the Year

2022-23 GAME-BY-GAME STATS

bato opponione or				0.0.0.									٠	
11/7 Austin Peay	15	0-1	.000	0-1	.000	0-0	.000	0-0-0	5	1	2	0	0	0
11/11 Campbell	12	1-1	1.000	0-0	.000	0-0	.000	0-0-0	2	1	1	0	2	2
11/15 FIU	19	2-6	.333	0-3	.000	3-3	1.000	0-1-1	0	4	3	0	2	7
<u>11/19 Elon</u>	8	0-1	.000	0-1	.000	0-0	.000	0-0-0	0	0	0	0	0	0
11/23 vs. Kansas	9	0-1	.000	0-0	.000	0-0	.000	0-1-1	0	1	1	0	1	0
<u>11/24 vs. Dayton</u>					D	ID NOT PL	.AY							
<u>11/25 vs. Butler</u>	8	2-3	.667	0-0	.000	0-0	.000	0-0-0	0	0	0	0	1	4
11/29 William & Mary	7	0-1	.000	0-0	.000	0-0	.000	0-3-3	0	0	1	0	0	0
<u>12/2 Pitt</u>					D	ID NOT PL	.AY							
12/6 Coppin State	10	1-2	.500	1-1	1.000	0-0	.000	1-1-2	0	0	1	0	0	3
<u>12/10 at Miami</u>	7	0-3	.000	0-1	.000	0-0	.000	0-0-0	0	0	0	0	0	0
<u>12/13 Furman</u>	8	2-5	.400	0-2	.000	0-0	.000	1-0-1	0	0	2	0	1	4
12/17 vs. Vanderbilt	4	0-0	.000	0-0	.000	0-0	.000	0-0-0	0	0	0	0	0	0
12/22 Louisville					D	ID NOT PL	.AY							
12/30 at Clemson	9	0-2	.000	0-2	.000	0-0	.000	0-1-1	1	0	2	1	0	0
<u>1/4 Duke</u>	2	1-1	1.000	0-0	.000	0-0	.000	0-0-0	1	0	0	0	0	2
1/7 at Virginia Tech	7	0-1	.000	0-1	.000	0-0	.000	0-2-2	1	0	0	0	0	0
<u>1/14 Miami</u>	2	0-0	.000	0-0	.000	0-0	.000	0-0-0	0	0	0	0	0	0
1/17 at Georgia Tech	4	0-0	.000	0-0	.000	0-0	.000	0-1-1	1	0	0	0	0	0
1/21 at North Carolina	8	0-0	.000	0-0	.000	0-0	.000	0-0-0	0	1	0	0	0	0
1/24 Notre Dame	14	0-0	.000	0-0	.000	5-5	1.000	0-3-3	2	0	0	0	1	2
1/28 at Wake Forest	4	0-1	.000	0-1	.000	0-0	.000	0-0-0	0	0	0	0	0	0
2/1 Florida State	6	1-2	.500	1-1	1.000	0-0	.000	0-2-2	0	0	1	0	0	3
2/4 Georgia Tech	4	0-0	.000	0-0	.000	0-0	.000	1-1-2	0	0	0	0	1	0
2/7 at Virginia	2	0-0	.000	0-0	.000	0-0	.000	0-0-0	0	0	0	0	0	0
2/11 at Boston College	1	0-1	.000	0-0	.000	0-0	.000	0-1-1	0	0	0	0	1	0
2/14 at Syracuse	1	0-0	.000	0-0	.000	0-0	.000	0-1-1	0	0	0	0	0	0
2/19 North Carolina					D	<u>ID NOT PL</u>	.AY							
2/22 Wake Forest	6	1-1	1.000	1-1	1.000	0-0	.000	0-0-0	0	0	0	0	0	3
2/25 Clemson	2	1-1	1.000	0-0	.000	0-0	.000	0-0-0	0	0	0	0	0	2
<u>2/28 at Duke</u>	15	2-5	.400	0-2	.000	0-0	.000	2-0-2	0	0	0	0	1	4
3/8 vs. Virginia Tech	9	2-4	.500	2-3	.667	0-0	.000	0-0-0	1	0	0	0	0	6
						пло	וים ים:	DEED	GT	ПТС	?			

PASS' SINGLE-GAME BESTS

I NOO OING	TE-ANME RESIS
POINTS	
Season	7, vs. FIU (11/15/2
Career:	7 (2x), last vs. FIU (11/15/22
ACC	6, vs. Virginia Tech (3/8/23
REBOUNDS	
	2x), last vs. Notre Dame (1/24/23
	7. vs. Nebraska (12/1/2
	4, vs. Florida State (1/1/2
FG MADE	
	5x), last vs. Virginia Tech (3/8/2
	s. Central Connecticut (11/16/2)
	5x), last vs. Virginia Tech (3/8/23
FG ATTEMPTED	
	6, vs. FIU (11/15/2
	7. vs. Nebraska (12/1/2)
	5, at Duke (2/28/23
MUU	
3FG MADE	0 Vinninin T1: (0/0/0/
58920	
Lareer	
AUU	
3FG ATTEMPTED	
Season3 (2x), last vs. Virginia Tech (3/8/23
	4, vs. Nebraska (12/1/2
AUU	3, vs. Virginia Tech (3/8/23
FT MADE	
	3, vs. FIU (11/15/2
Career	3, vs. FIU (11/15/2)
ACC2 (4x), last vs. Notre Dame (1/24/23
FT ATTEMPTED	
Season	3, vs. FIU (11/15/2
Career	3, vs. FIU (11/15/2
ACC2 (5x), last vs. Notre Dame (1/24/23
<u>ASSISTS</u>	
Season	4, vs. FIU (11/15/2
Career	4, vs. FIU (11/15/28
ACC	2 (4x), last vs. Syracuse (2/2/2
STEALS	
Season	2 (2x), last vs. FIU (11/15/2
Career	2 (2x), last vs. FIU (11/15/2
	1 (6x), last at Duke (2/28/2
BLOCKS	
	1, at Clemson (12/30/2
Career	1 (2x), last at Clemson (12/30/2


MISCELLANEOUS CAREER STATS

MINUTES

Career.

Games with 10+ points0
Games with 20+ points0
Games with 10+ rebounds0
Games with 3+ assists1
Games with 2+ steals2
Games with 2+ blocks0
Double-Doubles0
Games led NCSU in points0
Games led NCSU in rebounds0
Games led NCSU in assists1
Games led NCSU in steals1
Games led NCSU in blocks1

						PASS'	CAREE	R STAT	5									
Year	GP-GS	Min	Avg	FG-FGA	Pct	3FG-FGA	Pct	FT-FTA	Pct	Off-Def	Tot-Avg	PF-FO	Α	TO	Blk	Stl	Pts	Avg
2021-22	25-0	555	8.9	18-50	.360	8-28	.286	12-14	.857	5-29	34-1.4	28-0	16	12	1	5	56	2.2
2022-23	28-0	203	7.3	16-43	.372	5-20	.250	5-5	1.000	5-18	23-0.8	14-1	8	14	1	11	42	1.5
TOTALS	53-0	425	8.0	34-93	.366	13-48	.271	17-19	.895	10-47	57-1.1	42-1	24	26	5	16	98	1.8



DUSAN MAHORCIC

FORWARD • GRADUATE • 6-10 • 235 LBS. BELGRADE, SERBIA NOTRE DAME COLLEGE PREP (ILL.) (UTAH)

SEASON STATS

PPG	RPG	BPG	FG%	3FG%
8.7	6.6	0.7	64.3	-

N.N.T DE A TO BIK STI DTS

NOTING MAHORCIC

- Suffered dislocated right patella in second half of win over Coppin State on Dec. 6. Out indefinitely
- -Through games of Wednesday, Dec. 7-ranked 8th in the ACC in offensive rebounding (2.6) and 13th in rebounding (6.6)
- Grabbed 13 rebounds and added nine points and a career-high tying 2 blocks in win over Elon on 11/19
- Made NC State debut on 11/7 against Austin Peay and had 8 points (4-4 FGs) and 5 rebounds in 18 minutes in the start
- Appeared in 13 games, making two starts at Utah last season ... Averaged 5.5 points and 4.1 rebounds per game
- Played 2020-21 season at Illinois State ... Averaged 9.9 points and 7.2 rebounds per game for Redbirds
- NC State is his fifth school in five years ... Signed with Lewis College out of high school, transferred to Moberly Area Community College for sophomore season, played at Illinois State as a junior, Utah as a senior and now playing graduate season at NC State.

SEC-ECV Det

ET-ETA Det

2022-23 GAME-BY-GAME STATS

Date Opponent	ST	MIN	FG-FGA	Pct.	3FG-FGA	Pct.	FT-FTA	Pct.	O-D-T	PF	Α	TO	BLK	STL	PTS
11/7 Austin Peay	*	18	4-4	1.000	0-0	.000	0-0	.000	2-3-5	2	0	0	0	0	8
11/11 Campbell	*	19	3-6	.500	0-0	.000	3-6	.500	2-2-4	4	0	2	1	0	9
<u>11/15 FIU</u>	*	21	4-5	.800	0-0	.000	4-5	.800	3-5-8	1	1	1	0	2	12
11/19 Elon	*	23	4-6	.667	0-0	.000	1-2	.500	3-10-13	2	0	1	2	0	9
11/23 vs. Kansas	*	24	2-7	.286	0-0	.000	0-0	.000	5-4-9	2	2	1	0	2	4
11/24 vs. Dayton	*	25	4-5	.800	0-0	.000	1-2	.500	2-2-4	2	0	2	2	0	9
<u>11/25 vs. Butler</u>	*	23	6-10	.600	0-0	.000	1-1	1.000	2-4-6	3	1	0	0	1	13
11/29 William & Mary		55	5-6	.833	0-0	.000	2-4	.500	4-5-9	0	3	0	1	0	12
12/2 Pitt	*	14	3-4	.750	0-0	.000	3-6	.500	1-2-3	3	1	1	0	1	9
12/6 Coppin State	*	20	1-3	.333	0-0	.000	0-0	.000	2-3-5	0	4	4	1	0	2
12/10 at Miami						DID	NOT PLAY -	INJURE	D						
12/13 Furman						DID	NOT PLAY -	INJURE	D						
12/17 vs. Vanderbilt						DID	NOT PLAY -	INJURE	D						
12/22 Louisville						DID	NOT PLAY -	INJURE	D						
12/30 at Clemson						DID	NOT PLAY -	INJURE	D						
<u>1/4 Duke</u>		DID NOT PLAY - INJURED													
1/7 at Virginia Tech		DID NOT PLAY - INJURED													
<u>1/14 Miami</u>						DID	NOT PLAY -	INJURE	D						
1/17 at Georgia Tech						DID	NOT PLAY -	INJURE	D						
1/21 at North Carolina						DID	NOT PLAY -	INJURE	D						
1/24 Notre Dame						DID	NOT PLAY -	INJURE	D						
1/28 at Wake Forest						DID	NOT PLAY -	INJURE	D						
2/1 Florida State						DID	NOT PLAY -	INJURE	D						
2/4 Georgia Tech							NOT PLAY -								
2/7 at Virginia						DID	NOT PLAY -	INJURE	D						
2/11 at Boston College						DID	NOT PLAY -	INJURE	D						
2/14 at Syracuse							NOT PLAY -								
2/19 North Carolina						DID	NOT PLAY -	INJURE	D						
2/22 Wake Forest						DID	NOT PLAY -	INJURE	D						
2/25 Clemson						DID	NOT PLAY -	INJURE	D						
2/28 at Duke						DID	NOT PLAY -	INJURE	D						
3/8 vs. Virginia Tech						DID	NOT PLAY -	INJURE	D						

MAHORCIC'S SINGLE-GAME RESTS

MAHUKGIG	'S SINGLE-GAME BESIS
POINTS	
Season	13, vs. Butler (11/25/22)
Career	20, vs. Northern Iowa (2/27/21)
	20, vs. Northern Iowa (2/27/21)
001116161166	
REBOUNDS	10 5 (31/30/00)
	13, vs. Elon (11/19/22)
Career	15, vs. Missouri State (2/7/21)
Conference	15, vs. Missouri State (2/7/21)
FG MADE	
	6, vs. Butler (11/25/22)
	7 (3x), last vs. Northern Iowa (3/4/21)
Conterence	7 (2x), last vs. Northern Iowa (3/4/21)
FG ATTEMPTED	
	10, vs. Butler (11/25/22)
Career	13, at Arizona (1/15/22)
	13, at Arizona (1/15/22)
3FG MADE	
Lunierence	1, at Evansville (1/10/21)
3FG ATTEMPTED	
	1, at Evansville (1/10/21)
Conference	1, at Evansville (1/10/21)
FT MADE	
	4, vs. FIU (11/15/22)
Career	6. vs. Washington State (1/8/22)
JUING 61166	
FT ATTEMPTED	0 (0)
	3 (3x), last vs. Abilene Christian (11/9/21)
Conference	
ASSISTS	
 Geason	4, vs. Coppin State (12/6/22)
Career	4, vs. Coppin State (12/6/22)
	2 (7x), last vs. USC (1/22/22)
STEALS	
	2 (2x), last vs. Kansas (11/23/22)
	4, vs. Indiana State (1/16/21) 4, vs. Indiana State (1/16/21)
	4, vs. mulana state (1/16/21)
BLOCKS	B 51 (1-1-1
	2, vs. Elon (11/19/22)
	2 (2x), last vs. Elon (11/19/22)
Conference	2, vs. Indiana State (1/16/21)
MINUTES	
	25, vs. Dayton (11/24/22)
	32, vs. Northern Iowa (2/27/21)
	32, vs. Northern Iowa (2/27/21)
	,

MISCELLANEOUS CAREER STATS

Games with 10+ points	17
Games with 20+ points	1
Games with 10+ rebounds	5
Games with 3+ assists	2
Games with 2+ steals	6
Games with 2+ blocks	3
Double-Doubles	2
Games led NCSU in points	0
Games led NCSU in rebounds	4
Games led NCSU in assists	0
Games led NCSU in steals	1
Games led NCSU in blocks	2

	MAHORCIC'S CAREER STATS																	
Year	GP-GS	Min	Avg	FG-FGA	Pct	3FG-FGA	Pct	FT-FTA	Pct	Off-Def	Tot-Avg	PF-F0	Α	TO	Blk	Stl	Pts	Avg
2020-21 (at Illinois State)	22-16	536	24.4	88-149	.591	1-1	1.000	40-80	.500	59-99	158-7.2	42-0	23	45	7	18	217	9.9
2021-22 (at Utah)	13-2	187	14.4	24-57	.421	0-0	.000	23-31	.742	13-40	53-4.1	24-0	14	14	4	3	71	5.5
2022-23 at NC State)	10-9	209	20.9	36-56	64.3	0-0	.000	15-26	.577	26-40	66-6.6	19-0	12	12	7	6	87	8.7
Totals	45-27	932	20.7	148-262	.565	1-1	1.000	78-137	.569	98-179	277-6.2	85-0	49	71	18	27	375	8.3



12 CHASE GRAHAM

GUARD • SENIOR • 6-1 • 180 LBS. RALEIGH, N.C. ATHENS DRIVE

SEASON STATS



NOTING GRAHAM

- NC State is 34-3 in games that Graham has made an appearance in
- Registered first career block with transition block in final minute of game vs. William & Mary on 11/29
- Put up five points in one minute in the Pack's win vs. Wake Forest on 3/6/20, including a steal that led to an easy lay-in.
- Played on varsity for two seasons at Athens Drive.
- Averaged 9.5 points per game as a senior to help lead the team to an 18-8 record and a berth in the North Carolina 4A Boys Basketball Championship.
- Named Student-Athlete of the Year in 2017-18.
- 2019 Raleigh Sports club Scholarship Recipient.

2022-23 GAME-BY-GAME STATS

Date Opponent	ST	MIN	FG-FGA	Pct.	3FG-FGA	Pct.	FT-FTA	Pct.	O-D-T	PF	Α	TO	BLK	STL	PTS
11/7 Austin Peay		4	1-2	.500	1-2	.500	0-0	.000	0-1-1	0	0	0	0	0	3
11/11 Campbell							<u>DID NOT PL</u>								
<u>11/15 FIU</u>		3	0-1	.000	0-1	.000	0-0	.000	0-1-1	0	0	0	0	0	0
<u>11/19 Elon</u>							<u>DID NOT PL</u>								
11/23 vs. Kansas							<u>DID NOT PL</u>								
<u>11/24 vs. Dayton</u>		1	0-0	.000	0-0	.000	0-0	.000	0-0-0	0	0	0	0	0	0
<u>11/25 vs. Butler</u>							<u>DID NOT PL</u>								
11/29 William & Mary		3	0-1	.000	0-1	.000	0-0	.000	0-0-0	0_	0	1	1	0	0
<u>12/2 Pitt</u>							<u>DID NOT PL</u>								
12/6 Coppin State		11	0-1	.000	0-1	.000	0-0	.000	0-1-1	0_	0	0	0	11	0
<u>12/10 at Miami</u>							<u>DID NOT PL</u>								
<u>12/13 Furman</u>		1	0-1	.000	0-1	.000	0-0	.000	0-0-0	0_	0	1	0	11	0
12/17 vs. Vanderbilt							<u>DID NOT PL</u>								
12/22 Louisville							<u>DID NOT PL</u>	AY							
12/30 at Clemson							<u>DID NOT PL</u>								
<u>1/4 Duke</u>		1	0-0	.000	0-0	.000	0-0	.000	0-0-0	0	0	0	0	0	0
<u>1/7 at Virginia Tech</u>							<u>DID NOT PL</u>								
<u>1/14 Miami</u>							<u>DID NOT PL</u>								
<u>1/17 at Georgia Tech</u>							<u>DID NOT PL</u>	AY							
<u>1/21 at North Carolina</u>							<u>DID NOT PL</u>								
1/24 Notre Dame							DID NOT PL								
1/28 at Wake Forest							<u>DID NOT PL</u>								
<u>2/1 Florida State</u>		11	0-0	.000	0-0	.000	0-0	.000	0-0-0	0_	0	0	0	0	0
2/4 Georgia Tech							<u>DID NOT PL</u>								
<u>2/7 at Virginia</u>							<u>DID NOT PL</u>								
<u>2/11 at Boston College</u>		11	0-0	.000	0-0	.000	0-0	.000	0-0-0	0	0	1	0	0	0
2/14 at Syracuse							<u>DID NOT PL</u>	AY							
2/19 North Carolina							<u>DID NOT PL</u>								
2/22 Wake Forest							<u>DID NOT PL</u>								
2/25 Clemson		11	0-1	.000	0-1	.000	0-0	.000	0-0-0	0	0	0	0	0	0
<u>2/28 at Duke</u>							DID NOT PL								
3/8 vs. Virginia Tech		0	0-0	.000	0-0	.000	0-0	.000	0-0-0	0	0	0	0	0	0

GRAHAM'S SINGLE-GAME BESTS

POINTS Season 3, vs. Austin Peay (11/7/22 Career 5, vs. Wake Forest (3/6/20 ACC 5, vs. wake Forest (3/6/20
REBOUNDS Season 1 (3x), last vs. Coppin State (12/6/22 Career 1 (4x), last vs. Coppin State (12/6/22
FG MADE Season
FG ATTEMPTED Season
3FG MADE Season 1, vs. Austin Peay (11/7/22 Career 1 (5x), last vs. Austin Peay (11/7/22 ACC 1 (2x), last at Wake Forest (2/20/21
Season
FT MADE Season2, vs. Charleston Southern (11/25/20 ACC
FT ATTEMPTED Season
ASSISTS Season

Career

STEALS

INITIAO I EO	
Season	4, vs. Austin Peay (11/7/22)
Career	4 (2x), last vs. Austin Peay (11/7/22)
ACC	
	3

MISCELLANEOUS CAREER STATS

Games with 10+ points0
Games with 20+ points0
Games with 10+ rebounds0
Games with 3+ assists0
Games with 2+ steals
Games with 2+ blocks0
Double-Doubles0
Games led NCSU in points0
Games led NCSU in rebounds0
Games led NCSU in assists0
Games led NCSU in steals0
Games led NCSU in blocks0

	GRAHAM'S CAREER STATS																	
Year	GP-GS	Min	Avg	FG-FGA	Pct	3FG-FGA	Pct	FT-FTA	Pct	Off-Def	Tot-Avg	PF-F0	Α	TO	Blk	Stl	Pts	Avg
2019-20	13-0	19	1.5	3-7	.429	2-5	.400	0-1	.000	0-1	1-0.1	1-0	0	5	0	2	8	0.6
2020-21	6-0	11	1.8	2-6	.333	2-5	.400	5-5	1.000	0-0	0-0.0	1-0	0	0	0	0	8	1.3
2021-22	7-0	7	1.0	0-5	.000	0-4	.000	0-0	.000	0-0	0-0.0	2-0	0	2	0	1	0	0.0
2022-23	11-0	17	1.5	1-7	.143	1-7	.143	0-0	.000	0-3	3-0.3	0-0	0	3	1	2	3	0.3
TOTALS	37-0	54	1.5	6-25	.240	5-21	.238	2-3	.667	0-4	4-0.1	4-0	0	7	1	5	19	0.5



KJ KEATTS

GUARD • FRESHMAN • 5-10 • 155 LBS. CARY, N.C. **GRACE CHRISTIAN SCHOOL**

SFASON STATS

ULTIU	
PPG	RPG
0.0	0.1

NOTING KEATTS

- Made collegiate debut on 11/7 against Austin Peay and played four minutes
- Attended Grace Christian School for junior and senior season, playing varisty both seasons
- Helped lead Grace Christian to 19 wins as a senior and 14 wins as a junior in a COVID-shortened season ... Was named Most Improved Player on the team following junior year
- Attended Broughton High School as a freshman and sophomore.

2022-23 GAME-BY-GAME STATS

Date Opponent	ST	MIN	FG-FGA	Pct	3FG-FGA	Pct	FT-FTA	Pct	0-D-T	PF	Α	TO	BLK	STL	PTS
11/7 Austin Peav	٠.	4	0-1	.000	0-1	.000	0-0	.000	0-0-0	1	0	1	0	0	0
11/11 Campbell			01	.000	01		DID NOT PL		000						
11/15 FIU							DID NOT PL								
11/19 Elon							DID NOT PL								
11/23 vs. Kansas							DID NOT PL								
11/24 vs. Dayton		1	0-0	.000	0-0	.000	0-0	.000	0-0-0	0	0	0	0	0	0
11/25 vs. Butler							DID NOT PL	AY							
11/29 William & Mary		3	0-0	.000	0-0	.000	0-0	.000	0-0-0	1	0	2	0	0	0
12/2 Pitt							DID NOT PL	AY							
12/6 Coppin State		1	0-0	.000	0-0	.000	0-0	.000	0-1-1	0	0	0	0	0	0
12/10 at Miami							DID NOT PL	AY							
12/13 Furman		1	0-1	.000	0-0	.000	0-0	.000	0-0-0	0	0	0	0	0	0
12/17 vs. Vanderbilt							DID NOT PL	AY							
12/22 Louisville							<u>DID NOT PL</u>	AY							
12/30 at Clemson							DID NOT PL	AY							
<u>1/4 Duke</u>		11	0-0	.000	0-0	.000	0-0	.000	0-0-0	0	0	0	0	0	0
<u>1/7 at Virginia Tech</u>							DID NOT PL								
<u>1/14 Miami</u>							<u>DID NOT PL</u>	AY							
<u>1/17 at Georgia Tech</u>							<u>DID NOT PL</u>								
<u>1/21 at North Carolina</u>							<u>DID NOT PL</u>								
<u>1/24 Notre Dame</u>							<u>DID NOT PL</u>								
1/28 at Wake Forest							DID NOT PL								
2/1 Florida State		1	0-0	.000	0-0	.000	0-0	.000	0-0-0	_0_	0	0	0	0	0
2/4 Georgia Tech							<u>DID NOT PL</u>								
2/7 at Virginia							<u>DID NOT PL</u>								
2/11 at Boston College		11	0-0	.000	0-0	.000	0-0	.000	0-0-0	0	0	0	0	0	0
2/14 at Syracuse							DID NOT PL								
2/19 North Carolina							<u>DID NOT PL</u>								
2/22 Wake Forest							DID NOT PL								
2/25 Clemson							DID NOT PL								
2/28 at Duke							<u>DID NOT PL</u>				_				
3/8 vs. Virginia Tech		0	0-0	.000	0-0	.000	0-0	.000	0-0-0	0	0	0	0	0	0

KEATTS' SINGLE-GAME BESTS

KEMITO SINGE	E Official Debit
POINTS	
Season	
ACC	
REBOUNDS	
Season	1. vs. Coppin State (12/6/22
ACC	
FG MADE	
Season	
ACC	
FG ATTEMPTED	
Season1 (2	2x), last vs. Furman (12/13/22
ACC	
3FG MADE	
Season	
ACC	
3FG ATTEMPTED	
Season	1. vs. Austin Peav (11/7/22
ACC	
FT MADE	
Season	
ACC	
FT ATTEMPTED	
Season	
ACC	
<u>ASSISTS</u>	
Season	
ACC	
STEALS	
Season	
ACC	
<u>BLOCKS</u>	
Season	
ACC	
<u>MINUTES</u>	
Season	4, vs. Austin Peay (11/7/22
ACC1 (3x), las	at at Boston College (2/11/23

MISCELLANEOUS CAREER STATS

ı	
l	Games with 10+ points
l	Games with 20+ points
l	Games with 10+ rebounds
l	Games with 3+ assists
l	Games with 2+ steals
l	Games with 2+ blocks
l	Double-Doubles
l	Games led NCSU in points
l	Games led NCSU in rebounds
l	
l	Games led NCSU in assists
l	Games led NCSU in steals
l	Games led NCSU in blocks

	KEATTS' CAREER STATS																	
Year	GP-GS	Min	Avg	FG-FGA	Pct	3FG-FGA	Pct	FT-FTA	Pct	Off-Def	Tot-Avg	PF-F0	Α	TO	Blk	Stl	Pts	Avg
2022-23	8-0	12	1.5	0-5	.000	0-1	.000	0-0	.000	0-1	1-0.1	2-0	0	3	0	0	0	0.0



A CASEY MORSELL

GUARD • SENIOR • 6-3 • 200 LBS. FT. WASHINGTON, MD. ST. JOHN'S COLLEGE (VIRGINIA)

SEASON STATS

	02/10	•	•							
	PPG		RPO	3	AP	G	FG%	3FG ¹	%	FT%
1				7					7	<u> </u>
Æ.	2.0		4.3	/ /	1.0	/ /	6.4	41.1	7 5	78.0 A
Ō				7						

NOTING MORSELL

- Through games of Saturday, March 4 3rd in the ACC in three-point field goal percentage (41.7) and 10th three-point field goals per game (2.42)
- In 53 career games at UVA, only had three games with multiple three-pointers made. Has now played in 62 games in an NC State uniform and has made multiple three-pointers in 33 of 62 games with the Pack
- Scored 16 points, hitting 5 three-pointers, and added two steals and two blocks in win at Boston College on 2/11
- Scored 18 points at Virginia on 2/7, his most points scored against an ACC opponent in his career
- Grabbed a career-high 10 rebounds in win over 16th-ranked Duke on 1/4
- Scored career-high 26 points on 10-of-13 shooting and also hit a career-high 6 three-pointers in the win over FIU on 11/15
- -Tied career-best with 6 three-pointers made, scoring 23 points in win over William 8 Mary on 11/29
- Opened season with 10 points and a career-high tying 3 assists and 3 steals in win over Austin Peay on 11/7
- Last season was first at NC State, after playing first two collegiate seasons at Virginia ... started 20 of 30 games and averaged 7.2 points per contest
- Scored a then career-high 22 points on 6-of-9 shooting in win over Colgate.
- Named the 2019 Gatorade Player of the Year and USA Today Player of the Year for Washington, D.C.

2022-23 GAME-BY-GAME STATS

Date Opponent	ST	MIN	FG-FGA	Pct.	3FG-FGA	Pct.	FT-FTA	Pct.	O-D-T	PF	Α	TO	BLK	STL	PTS
11/7 Austin Peay	*	25	4-9	.444	2-5	.400	0-0	.000	1-2-3	1	3	0	0	3	10
11/11 Campbell	*	31	2-6	.333	0-3	.000	4-6	.667	1-4-5	3	0	1	1	0	8
<u>11/15 FIU</u>	*	27	10-13	.769	6-7	.857	0-0	.000	2-2-4	2	0	1	0	3	26
11/19 Elon	*	37	6-11	.545	3-6	.500	0-0	.000	1-6-7	2	1	0	0	1	<u>15</u>
11/23 vs. Kansas	*	37	6-10	.600	5-8	.625	4-4	1.000	3-5-8	2	2	0	1	2	21
11/24 vs. Dayton	*	38	3-10	.300	2-6	.333	0-0	.000	3-3-6	2	3	1	0	2	10
11/25 vs. Butler	*	35	2-5	.400	1-3	.333	3-3	1.000	2-1-3	3	1	0	1	1_	8
11/29 William & Mary	*	26	8-12	.667	6-9	.667	1-1	1.000	1-2-3	1	0	1	0	1	23
12/2 Pitt	*	39	4-8	.500	1-3	.333	0-0	.000	1-1-2	2	1	1	0	1_	9
12/6 Coppin State	*	33	3-9	.333	1-4	.250	0-0	.000	2-3-5	3	2	0	1	2	7
12/10 at Miami	*	34	2-6	.333	1-4	.250	2-2	1.000	0-5-5	0	0	1	1	0	7
12/13 Furman	*	31	5-11	.455	4-9	.444	3-3	1.000	0-3-3	2	0	1	1	1	17
12/17 vs. Vanderbilt	*	36	6-10	.600	2-6	.333	1-2	.500	0-3-3	0	1	1	0	0	<u>15</u>
12/22 Louisville	*	30	5-9	.556	5-7	.714	0-0	.000	2-4-6	5	0	0	1	1_	<u>15</u>
12/30 at Clemson	*	37	5-13	.385	3-8	.375	0-0	.000	2-5-7	4	0	1	1	1_	13
<u>1/4 Duke</u>	*	35	4-10	.400	0-4	.000	0-0	.000	4-6-10	2	0	0	1	1	8
1/7 at Virginia Tech	*	36	5-8	.625	2-3	.667	3-3	1.000	1-2-3	4	2	3	1	1	15
<u>1/14 Miami</u>	*	36	3-8	.375	1-5	.200	1-2	.500	0-1-1	0	2	0	0	2	8
1/17 at Georgia Tech	*	37	3-8	.375	2-6	.333	4-4	1.000	4-5-9	2	1	0	3	1	12
1/21 at North Carolina	*	37	4-8	.500	3-5	.600	1-1	1.000	0-3-3	5	0	1	0	0	12
1/24 Notre Dame	*	38	4-10	.400	2-6	.333	1-2	.500	1-2-3	2	1	0	0	0	11
1/28 at Wake Forest	*	40	3-9	.333	1-6	.167	0-0	.000	0-5-5	4	0	0	2	0	7
2/1 Florida State	*	33	4-8	.500	1-2	.500	1-1	1.000	2-5-7	3	2	1	1	2	10
2/4 Georgia Tech	*	33	6-9	.667	4-7	.571	1-3	.333	1-4-5	3	1	1	1	3	17
2/7 at Virginia	*	38	6-11	.545	4-9	.444	2-3	.667	0-3-3	5	1	1	0	0	18
2/11 at Boston College	*	36	5-9	.556	5-8	.625	1-2	.500	1-2-3	1	1	0	2	2	<u>16</u>
2/14 at Syracuse	*	39	3-11	.273	1-9	.111	2-2	1.000	4-1-5	2	2	3	1	2	9
2/19 North Carolina	*	35	5-12	.417	2-6	.333	0-0	.000	2-5-7	0	1	0	1	2	12
2/22 Wake Forest	*	36	4-7	.571	2-5	.400	0-0	.000	0-4-4	3	1	1	1	1	10
2/25 Clemson	*	35	3-6	.500	3-6	.500	2-2	1.000	1-1-2	1	0	2	0	0	11
2/28 at Duke	*	39	0-8	.000	0-5	.000	1-2	.500	2-1-3	4	1	0	0	0	1
3/8 vs. Virginia Tech	*	36	2-7	.286	1-5	.200	1-2	.500	1-1-2	0	1	0	0	1	6

MORSELL'S SINGLE-GAME BESTS

	INULE-UNME DES 15
POINTS	
	26, vs. FIU (11/15/22)
	26, vs. FIU (11/15/22)
	18, at Virginia (2/7/23)
	-
REBOUNDS	
Season	10, vs. Duke (1/4/23)
Career	10, vs. Duke (1/4/23)
ACC	10, vs. Duke (1/4/23)
FG MADE	
	10, vs. FIU (11/15/22)
	10, vs. FIU (11/15/22)
ACC	6 (3x), last at Virginia (2/7/23)
FG ATTEMPTED	0 (0-) 1+-+ 01 (10/00/00)
56920111	3 (2x), last at Clemson (12/30/22)
	14, vs. Notre Dame (2/5/22)
ALL	14, vs. Notre Dame (2/5/22)
3FG MADE	
	last vs. William & Mary (11/29/22)
Carpor & (2v)	last vs. William & Mary (11/29/22)
), last at Boston College (2/11/23)
AGG 3 (EX), last at buston conege (E/11/E3)
3FG ATTEMPTED	
Season	9 (4x), last at Syracuse (2/14/23)
Career	9 (4x), last at Syracuse (2/14/23)
ACC.	9 (2x), last at Syracuse (2/14/23)
7.00	(27,) 1451 41 5}.45400 (2,1 1,25)
FT MADE	
Season 4 (3x), last at Georgia Tech (1/17/23)
Career	8, vs. Colgate (11/13/21)
ACC	4, at Georgia Tech (1/17/23)
	, 3
FT ATTEMPTED	-
Season	6, vs. Campbell (11//11/22)
Season	6, vs. Campbell (11//11/22)
Season	6, vs. Campbell (11//11/22)
SeasonCareer4	6, vs. Campbell (11//11/22)
Season	6, vs. Campbell (11//11/22) 10, vs. Colgate (11/13/21) (3x), last at Georgia Tech (1/17/23)
Season	

MISCELLANEOUS CAREER STATS

Games with 10+ points	32
Games with 20+ points	4
Games with 10+ rebounds	1
Games with 3+ assists	4
Games with 2+ steals	25
Games with 2+ blocks	3
Double-Doubles	0
Games led NCSU in points	4
Games led NCSU in rebounds	5
Games led NCSU in assists	0
Games led NCSU in steals	14
Games led NCSU in blocks	7

	MORSELL'S CAREER STATS																	
Year	GP-GS	Min	Avg	FG-FGA	Pct	3FG-FGA	Pct	FT-FTA	Pct	Off-Def	Tot-Avg	PF-F0	Α	TO	Blk	Stl	Pts	Avg
2019-20 (at Virginia)	30-13	654	21.8	46-166	.277	15-85	.176	12-14	.857	8-43	51-1.7	49-0	55	26	5	18	119	4.0
2020-21 (at Virginia)	23-3	345	15.0	42-106	.396	10-38	.263	7-11	.636	6-25	31-1.3	24-0	14	13	6	8	101	4.4
2021-22 (at NC State)	30-20	729	23.8	72-204	.353	35-100	.350	37-56	.661	32-75	107-3.6	54-1	23	19	2	32	216	7.2
2022-23 (at NC State)	32-32	1115	34.8	135-291	.464	76-185	.411	39-50	.780	45-94	139-4.3	73-3	31	22	22	37	385	12.0
TOTALS	115-68	2843	24.7	295-767	.386	136-408	.333	95-131	.725	91-237	328-2.9	200-4	90	80	35	95	821	7.1



20 ALEX NUNNALLY

GUARD • SOPHOMORE • 6-2 • 180 LBS. CARY, N.C. CARY ACADEMY

SEASON STATS

02710	•												
PPG	RPG		APG	FG%	6	3FG%	6	FT9	%				
0.0		0.2	0.0	0.0		0.0		-					

NOTING NUNNALLY

- Made program-debut on 11/9/21 against Bucknell
- Originally signed with Division III Juniata College out of high school
- Enrolled in NC State for Fall 2021 semester
- Four-year varsity player for head coach Lason Perkins at Cary Academy
- As a senior was team captain and averaged 15.1 points, 5.0 rebounds and 2.3 assists per game
- Hit 81 three-pointers to overtake Trey Murphy III (2021 NBA First Round Draft Selection) for most single-season three-pointers in program history

2022-23 GAME-BY-GAME STATS

			•												
Date Opponent	ST	MIN	FG-FGA	Pct.	3FG-FGA	Pct.	FT-FTA	Pct.	O-D-T	PF	Α	TO	BLK	STL	PTS
11/7 Austin Peay		3	0-0	.000	0-0	.000	0-0	.000	0-1-1	2	0	0	0	0	0
11/11 Campbell							ID NOT PL	AY							
11/15 FIU		3	0-1	.000	0-1	.000	0-0	.000	0-0-0	0	0	0	0	0	0
11/19 Elon							ID NOT PL	AY							
11/23 vs. Kansas							ID NOT PL	AY							
11/24 vs. Dayton		1	0-0	.000	0-0	.000	0-0	.000	0-0-0	0	0	0	0	0	0
11/25 vs. Butler							ID NOT PL	AY							
11/29 William & Mary		3	0-0	.000	0-0	.000	0-0	.000	0-0-0	0	0	0	0	0	0
12/2 Pitt							ID NOT PL	AY							
12/6 Coppin State		1	0-0	.000	0-0	.000	0-0	.000	0-0-0	0	0	0	0	0	0
12/10 at Miami							ID NOT PL	AY							
12/13 Furman		1	0-0	.000	0-0	.000	0-0	.000	0-0-0	0	0	0	0	0	0
12/17 vs. Vanderbilt							ID NOT PL	AY							
12/22 Louisville							ID NOT PL	AY							
12/30 at Clemson							ID NOT PL	AY							
<u>1/4 Duke</u>		1	0-0	.000	0-0	.000	0-0	.000	0-0-0	0	0	0_	0	00	0
1/7 at Virginia Tech							IID NOT PL								
<u>1/14 Miami</u>							IID NOT PL								
1/17 at Georgia Tech							IID NOT PL								
<u>1/21 at North Carolina</u>							IID NOT PL	AY							
<u>1/24 Notre Dame</u>							IID NOT PL								
1/28 at Wake Forest							IID NOT PL								
<u>2/1 Florida State</u>		1	0-0	.000	0-0	.000	0-0	.000	0-0-0	0	0	0	0	0	0
2/4 Georgia Tech							IID NOT PL								
<u>2/7 at Virginia</u>							IID NOT PL								
<u>2/11 at Boston College</u>		1	0-0	.000	0-0	.000	0-0	.000	0-0-0	0	0	0	0	0	0
2/14 at Syracuse							IID NOT PL	AY							
2/19 North Carolina							ID NOT PL	AY							
2/22 Wake Forest							ID NOT PL	AY							
2/25 Clemson							ID NOT PL								
<u>2/28</u> at Duke							ID NOT PL	AY							
3/8 vs. Virginia Tech		0	0-0	.000	0-0	.000	0-0	.000	0-0-0	0	0	0	0	0	0
							VIINNA	IIVic	CARE	141	CI	/41/			

NUNNALLY'S SINGLE-GAME BESTS

POINTS Season
REBOUNDS Season
FG MADE Season

FG ATTEMPTED
Season
Career

3FG MADE
Season
Career
400

3FG ATTEMPTED
Season
Career
ACC

FT MADE
Season

FT ATTEMPTED
Season
Carper

ASSISTS
Season
ACC

SIEALS
Season
Career
ACC
AUU

BLUCKS
Season
Career
ACC
AUG

MINUTES Season3 (3x), last vs. William & Mary (11/29/22)
Career 3 (3x), last vs. William & Mary (11/29/22)
ACC1 (5x), last at Boston College (2/11/23)

MISCELLANEOUS CAREER STATS

П		
	Games with 10+ points	
	Games with 10+ rebounds	
	Games with 3+ assists	
	Games with 2+ steals	
	Games with 2+ blocks	
	Double-Doubles	. 0
	Games led NCSU in points	. 0
	Games led NCSU in rebounds	
	Games led NCSU in assists	. 0
	Games led NCSU in steals	.0
	Games led NCSU in blocks	.0

					N	UNNALL	y's ca	REER S	TATS									
Year	GP-GS	Min	Avg	FG-FGA	Pct	3FG-FGA	Pct	FT-FTA	Pct	Off-Def	Tot-Avg	PF-FO	Α	TO	Blk	Stl	Pts	Avg
2021-22	6-0	5	0.9	0-0	.000	0-0	.000	0-0	.000	0-0	0-0.0	0-0	0	0	0	0	0	0.0
2022-23	10-0	15	1.5	0-1	.000	0-1	.000	0-0	.000	0-2	2-0.2	2-0	0	0	0	0	0	0.0
TOTALS	16-0	20	1.3	0-1	.000	0-1	.000	0-0	.000	0-2	2-0.1	2-0	0	0	0	0	0	0.0



21 EBENEZER DOWUONA

FORWARD • JUNIOR • 6-11 • 225 LBS. ACCRA, GHANA THE HERITAGE SCHOOL

SEASON STATS

OLITO	U II							
PPG		RPG	BPG		FG%	3FG%	6	FT%
1.8		1.8	0.9	7	46.7	-		46.7

NOTING DOWUONA

- Scored career-high 11 points on 5-of-7 shooting and added five rebounds and two blocks in win over Virginia Tech on 3/8
- Blocked season-high five shots at Virginia on 2/7
- Made first start of season on 1/4, playing 24 minutes and scoring 4 points and grabbing 4 rebounds in win over 16th-ranked Duke on 1/4
- Appeared in 31 games and made 27 starts last season ... Averaged 4.1 points, 4.1 rebounds and 1.7 blocks per game ... Shot 55.9 percent from the field
- Led team with 54 blocked shots and second on the team with 63 offensive rebounds ... Ranked fourth in the ACC in blocks per game (1.74) and 14th in the league in offensive rebounding per game (2.0)
- Posted eight blocks in four overtime win over Nebraska on 12/1 which tied for the most by an ACC player in the 21-22 season and are the fourth-most in a single game in program history
- Appeared in nine games as a true freshman. Averaged 0.6 points and 0.9 rebounds per game
- Ranked as a four-star recruit and the No. 20 center in the 2020 class by ESPN
- Played on varsity team at The Heritage School in Newnan, Ga., starting in eighth grade
- Older brother, Emmanuel spent three seasons at Purdue and is now a redshirt senior at Tennessee State.

2022-23 GAME-BY-GAME STATS

Date Opponent	ST	MIN	FG-FGA	Pct.	3FG-FGA	Pct.	FT-FTA	Pct.	O-D-T	PF	Α	TO	BLK	STL	PTS
11/7 Austin Peay		4	0-0	.000	0-0	.000	0-0	.000	0-1-1	0	0	0	1	0	0
11/11 Campbell		3	1-1	1.000	0-0	.000	0-0	.000	0-1-1	1	0	0	0	0	2
11/15 FIU		3	0-3	.000	0-0	.000	0-0	.000	5-0-5	0	0	0	0	0	0
11/19 Elon							DID NOT PL								
11/23 vs. Kansas						[<u> DID NOT PL</u>	.AY							
11/24 vs. Dayton		1	0-0	.000	0-0	.000	0-0	.000	0-0-0	0	0	0	0	0	0
<u>11/25 vs. Butler</u>							DID NOT PL								
11/29 William & Mary		4	0-0	.000	0-0	.000	0-0	.000	0-1-1	1_	0	1_	0	0	0
<u>12/2 Pitt</u>		1	0-0	.000	0-0	.000	0-0	.000	0-0-0	1_	0	0	0	0	0
12/6 Coppin State		2	0-0	.000	0-0	000	1-2	.500	0-0-0	0	0	0	0	0	<u> </u>
<u>12/10 at Miami</u>		7	0-0	.000	0-0	.000	0-0	.000	0-0-0	2	1	0	0	1	0
<u>12/13 Furman</u>		8	0-1	.000	0-0	.000	1-4	.250	2-3-5	3	0	0	0	0	<u> </u>
12/17 vs. Vanderbilt		7	0-1	.000	0-0	.000	0-0	.000	1-0-1	3	0	0	2	0	0
12/22 Louisville		6	1-3	.333	0-0	.000	0-0	.000	1-1-2	1	0	0	11	1	2
12/30 at Clemson		22	4-6	.667	0-0	.000	1-1	1.000	1-1-2	4	0	1_	0	0	9
<u>1/4 Duke</u>	*	24	2-5	.400	0-0	.000	0-2	.000	0-4-4	2	0	0	11	0	4
1/7 at Virginia Tech	*	24	1-l	1.000	0-0	.000	0-0	.000	1-3-4	1_	0	0	1	0	2
<u>1/14 Miami</u>	*	10	1-2	.500	0-0	.000	0-0	.000	1-0-1	3	0	0	0	00	2
1/17 at Georgia Tech							DID NOT PL								
1/21 at North Carolina		16	1-2	.500	0-0	.000	0-0	.000	0-1-1	3	0	0	11	1	2
1/24 Notre Dame		15	3-4	.750	0-0	.000	1-1	1.000	1-0-1	3	0	0	3	1	7
1/28 at Wake Forest		8	0-0	.000	0-0	.000	0-0	.000	0-0-0	0	0	0	3	0	0
<u>2/1 Florida State</u>		18	1-1	1.000	0-0	.000	2-4	.500	2-2-4	2	0	0	0	0	4
<u>2/4 Georgia Tech</u>		4	0-0	.000	0-0	.000	0-0	.000	0-0-0	_1_	0	0	1	0	0
<u>2/7 at Virginia</u>		17	0-4	.000	0-0	.000	0-0	.000	4-2-6	2	0	2	5	0	0
<u>2/11 at Boston College</u>		15	0-2	.000	0-0	.000	0-0	.000	0-1-1	0	0	0	0	0	0
2/14 at Syracuse		16	1-2	.500	0-0	.000	0-0	.000	0-5-5	4	0	0	2	0	2
2/19 North Carolina		12	0-0	.000	0-0	.000	0-0	.000	2-1-3	2	0	0	0	0	0
2/22 Wake Forest		8	0-0	.000	0-0	.000	0-0	.000	0-0-0	1_	0	1	0	0	0
2/25 Clemson		9	0-0	.000	0-0	.000	0-0	.000	0-1-1	1	0	0	0	1	0
2/28 at Duke		9	0-0	.000	0-0	.000	0-0	.000	0-1-1	2	0	0	2	0	0
3/8 vs. Virginia Tech		24	5-7	.714	0-0	.000	1-1	1.000	2-3-5	4	0	1	2	0	11

DOWUONA'S SINGLE-GAME BESTS

DOMOUNN 3 SINGLE-GNME DESIS
POINTS
Season
Career
ACC
REBOUNDS
Season
Career
ACC9 at Duke (1/15/22)
FG MADE
Season
ACC5 (2x), last vs. Virginia Tech (3/8/23)
FG ATTEMPTED
Season
Career
ACC
700
3FG MADE
Season
Career
ACC
3FG ATTEMPTED
Season
Career
Career ACC.
Career
Career
Career
Career
Career ACC FT MADE Season 2, vs. Florida State [2/1/23] Career 4 (2x), last at Miami (12/29/21) ACC 4, at Miami (12/29/21)
Career
Career ACC
Career
Career ACC
Career
Career ACC
Career ACC
Career ACC. FT MADE Season2, vs. Florida State (2/1/23) Career4 (2x), last at Miami (12/29/21) ACC4, at Miami (12/29/21) FT ATTEMPTED Season4 (2x), last vs. Florida State (2/1/23) Career6, vs. Colgate (11/13/21) ACC4 (3x), last vs. Florida State (2/1/23) ASSISTS
Career ACC. FT MADE Season 2, vs. Florida State (2/1/23) Career 4 (2x), last at Miami (12/29/21) ACC. 4, at Miami (12/29/21) FT ATTEMPTED Season 4 (2x), last vs. Florida State (2/1/23) Career 6, vs. Colgate (11/13/21) ACC. 4 (3x), last vs. Florida State (2/1/23) ASSISTS Season 1, at Miami (12/10/22) Career 2, vs. Boston College (2/23/22)
Career ACC. FT MADE Season
Career ACC. FT MADE Season2, vs. Florida State (2/1/23) Career4 (2x), last at Miami (12/29/21) ACC4, at Miami (12/29/21) FT ATTEMPTED Season4 (2x), last vs. Florida State (2/1/23) Career6, vs. Colgate (11/13/21) ACC4 (3x), last vs. Florida State (2/1/23) ASSISTS Season1, at Miami (12/10/22) Career2, vs. Boston College (2/23/22) ACC2, vs. Boston College (2/23/22) STEALS Season1 (4x), last vs. Notre Dame (1/24/23)
Career ACC. FT MADE Season
Career ACC. FT MADE Season2, vs. Florida State (2/1/23) Career4 (2x), last at Miami (12/29/21) ACC4, at Miami (12/29/21) FT ATTEMPTED Season4 (2x), last vs. Florida State (2/1/23) Career6, vs. Colgate (11/13/21) ACC4 (3x), last vs. Florida State (2/1/23) ASSISTS Season1, at Miami (12/10/22) Career2, vs. Boston College (2/23/22) ACC2, vs. Boston College (2/23/22) STEALS Season1 (4x), last vs. Notre Dame (1/24/23)
Career ACC. FT MADE Season .2, vs. Florida State (2/1/23) Career .4 (2x), last at Miami (12/29/21) ACC. .4, at Miami (12/29/21) FT ATTEMPTED Season .4 (2x), last vs. Florida State (2/1/23) Career .6, vs. Colgate (11/13/21) ACC. .4 (3x), last vs. Florida State (2/1/23) ASSISTS .1, at Miami (12/10/22) Career .2, vs. Boston College (2/23/22) ACC. .2, vs. Boston College (2/23/22) SEASON .1 (4x), last vs. Notre Dame (1/24/23) Career .3, vs. Oklahoma State (11/17/21) ACC. .1 (7x), last vs. Notre Dame (1/24/23)
Career ACC
Career ACC. FT MADE Season
Career ACC

MISCELLANEOUS CAREER STATS

......24 (3x), last vs. Virginia Tech (3/8/23)46, vs. Nebraska (12/1/21) ...33 (2x), last vs. Boston College (2/23/22)

MINUTES

Career

Games with 10+ points3
Games with 20+ points0
Games with 10+ rebounds0
Games with 3+ assists0
Games with 2+ steals2
Games with 2+ blocks20
Double-Doubles0
Games led NCSU in points0
Games led NCSU in rebounds1
Games led NCSU in assists1
Games led NCSU in steals7
Games led NCSU in blocks27

					D	OWUON	a's ca	REER S	TATS									
Year	GP-GS	Min	Avg	FG-FGA	Pct	3FG-FGA	Pct	FT-FTA	Pct	Off-Def	Tot-Avg	PF-F0	Α	TO	Blk	Stl	Pts	Avg
2020-21	9-0	48	5.3	2-8	.250	0-0	.000	1-2	.500	2-6	8-0.9	8-0	0	1	2	0	5	0.6
2021-22	31-27	759	24.5	52-93	.559	0-0	.000	24-36	.667	63-63	126-4.1	98-7	6	15	54	12	128	4.1
2022-23	28-3	297	10.6	21-45	.467	0-0	.000	7-15	.467	20-29	49-1.8	47-0	1	6	25	5	49	1.8
TOTALS	68-30	1104	16.2	75-146	.514	0-0	.000	32-53	.604	85-98	183-2.7	153-7	7	55	81	17	182	2.7



22 JORDAN SNELL

GUARD • FRESHMAN • 6-2 • 165 LBS. CARY, N.C. PANTHER CREEK

SEASON STATS



NOTING SNELL

- Made collegiate debut on 11/7 against Austin Peay and made three-pointer
- Attended Panther Creek High School in Cary for final two years of high school
- Averaged 12 points, four assists and two rebounds per game as a senior at Panther Creek ... Helped lead the Catamounts to a 23-8 record and to the school's first ever NCHSAA 4A State Championship game appearance ... Named First-Team All-Conference
- Son of Steve Snell, the director of operations for men's basketball at NC State, and Ann Snell ... Mother was a 2019 inductee into the Rio Grande Hall of Fame for her basketball career ... Cousins with NBA players Stephen and Seth Curry
- Born in New Orleans, La., but grew up all over the country, including Denver, Colo., San Jose, Calif., and Pickerington, Ohio.

2022-23 GAME-BY-GAME STATS

Date Opponent ST MIN F6-F6A Pct. SF6-F6A Pct. SF7-F1A Pct. Dec. Dec.	Date Opponent	ST	MIN	EC-ECV	Dot	SEC-EGV	Dot	ET-ETA	Dot	0-D-T	PF	Α	TO	BLK	STL	PTS
11/11 Campbell	• • • • • • • • • • • • • • • • • • • •	31									• •	• • •				
11/15 FTU			<u> </u>	1-1	1.000	1-1				0-0-0	<u> </u>	<u>U</u>		U	U	
11/19 Elon			3	n-n	nnn	Π-N				N-N-N	n	n	n	Π	n	
11/23 vs. Kansas			U	00	.000	0.0				000						
11/24 vs. Dayton																
11/25 vs. Butler			1	n-n	nnn	n-n				N-N-N	n	n	n	n	n	
11/29 William 6 Mary 3					.000					000						
12/2 Pitt			3	N-N	.nnn	N-N				N-N-N	Π	n	Π	n	Π	1
1								ID NOT PL	AY							
1			1	0-0	.000	0-0				0-0-0	0	0	1	1	0	0
12/17 vs. Vanderbit	12/10 at Miami							ID NOT PL	AY							
12/22 Louisville	12/13 Furman		1	0-0	.000	0-0	.000	0-0	.000	1-0-1	0	0	0	0	0	0
12/30 at Clemson	12/17 vs. Vanderbilt							ID NOT PL	AY							
1/4 Duke 1 0-1 .000 0-0 .000 0-0-0 .000 0-0-0 0<	12/22 Louisville							ID NOT PL	AY							
1	12/30 at Clemson							ID NOT PL	AY							
Miami	<u>1/4 Duke</u>		1	0-1	.000	0-0	.000	0-0	.000	0-0-0	0	0	0	0	0	0
1/17 at Georgia Tech	1/7 at Virginia Tech							ID NOT PL	AY							
1/21 at North Carolina DID NOT PLAY 1/24 Notre Dame DID NOT PLAY 1/28 at Wake Forest DID NOT PLAY 2/1 Florida State 1 0-1 .000 0-0 .000 0-0-0 <	<u>1/14 Miami</u>							IID NOT PL	AY							
1/24 Notre Dame DID NOT PLAY 1/28 at Wake Forest DID NOT PLAY 2/1 Florida State 1 0-1 .000 0-0 .000 0-0-0 0	1/17 at Georgia Tech							IID NOT PL	AY							
1/28 at Wake Forest	1/21 at North Carolina							ID NOT PL	AY							
2/1 Florida State 1 0-1 .000 0-0 .000 0-0-0 0 <t< td=""><td></td><td></td><td></td><td></td><td></td><td></td><td></td><td>ID NOT PL</td><td>AY</td><td></td><td></td><td></td><td></td><td></td><td></td><td></td></t<>								ID NOT PL	AY							
2/4 Georgia Tech DID NOT PLAY 2/7 at Virginia DID NOT PLAY 2/11 at Boston College 1 0-0 .000 0-0 .000 0-1-1 0 0 0 0 0 2/14 at Syracuse DID NOT PLAY V																
2/7 at Virginia DID NOT PLAY 2/11 at Boston College 1 0-0 .000 0-0 .000 0-1-1 0			1	0-1	.000	0-0				0-0-0	0_	0	0	0	0	0
2/11 at Boston College 1 0-0 .000 0-0 .000 0-1-1 0 0 0 0 2/14 at Syracuse DID NOT PLAY 2/19 North Carolina DID NOT PLAY 2/22 Wake Forest DID NOT PLAY 2/25 Clemson DID NOT PLAY 2/28 at Duke DID NOT PLAY																
2/14 at Syracuse DID NOT PLAY 2/19 North Carolina DID NOT PLAY 2/22 Wake Forest DID NOT PLAY 2/25 Clemson DID NOT PLAY 2/28 at Duke DID NOT PLAY									AY							
2/19 North Carolina DID NOT PLAY 2/22 Wake Forest DID NOT PLAY 2/25 Clemson DID NOT PLAY 2/28 at Duke DID NOT PLAY			1	0-0	.000	0-0				0-1-1	0_	0	0	0	0	0
2/22 Wake Forest DID NOT PLAY 2/25 Clemson DID NOT PLAY 2/28 at Duke DID NOT PLAY																
2/25 Clemson DID NOT PLAY 2/28 at Duke DID NOT PLAY																
2/28 at Duke DID NOT PLAY																
·																
3/8 vs. Virginia Tech 0 0-0 .000 0-0 .000 0-0 .000 0-0-0 0 0 0																
	3/8 vs. Virginia Tech		0	0-0	.000	0-0	.000	0-0	.000	0-0-0	0	0	0	0	0	0

SNELL'S SINGLE-GAME BESTS

POINTS	
DEDOUMDO	
REBOUNDS	l (2x), last at Boston College (2/11/23)
A00	
FG MADE	
	1, vs. Austin Peay (11/7/22)
ACC	
FG ATTEMPTED	
	1 (3x), last vs. Florida State (2/1/23)
	(-, -,,
3FG MADE	
	1, vs. Austin Peay (11/7/22)
AUU	
3FG ATTEMPTED	
	1. vs. Austin Peav (11/7/22)
ACC	
FT MADE	1, vs. William & Mary (11/29/22)
7100	
FT ATTEMPTED	
	2, vs. William & Mary (11/29/22)
ACC	
ASSISTS	
STEALS	
MUU	
BLOCKS	
	1, vs. Coppin State (12/6/22)
MINUTES	
	(3x), last vs. William & Mary (11/29/22)
ACC	l (3x), last at Boston College (2/11/23)

MISCELLANEOUS CAREER STATS

Games with 10+ points
Games with 20+ points
Games with 10+ rebounds
Games with 3+ assists
Games with 2+ steals
Games with 2+ blocks
Double-Doubles
Games led NCSU in points
Games led NCSU in rebounds
Games led NCSU in assists
Games led NCSU in steals
Games led NCSU in blocks

						SNELL'S	S CARE	ER STA	TS									
Year	GP-GS	Min	Avg	FG-FGA	Pct	3FG-FGA	Pct	FT-FTA	Pct	Off-Def	Tot-Avg	PF-FO	Α	TO	Blk	Stl	Pts	Avg
2022-23	10-0	15	1.5	1-3	.333	1-1	1.000	1-2	.500	1-1	2-0.2	0-0	0	1	1	0	4	0.4



23 GREG GANTT

FORWARD • REDSHIRT JUNIOR • 6-8 • 215 LBS. FAYETTEVILLE, N.C. TRINITY CHRISTIAN SCHOOL (PROVIDENCE)

еглепи етлте

	JENJ	UI	IJIN	IJ								
	PPG		RPG		APG		FG%		3FG%		FT%	
				7		7 /		77				Į
1	2.0	7	4.5		0.4		12.9	72	8.6 A		71.4	
	0.0		7.0		0.4					4		
									_ /			

NOTING GANTT

- Made first start of NC State career in win over 16th-ranked Duke on 1/4 ... was first start since 3/10/21 when he was at Providence
- Played 30 minutes, scoring four points, grabbing 5 rebounds and tied career-highs with 3 steals and 2 blocks
- In seven starts is averaging 2.0 points, 6.0 rebounds (1.9 offensive rebounds) and 0.9 steals per game.
- Grabbed career-high 10 rebounds in win at Wake Forest on 1/28
- Tied then career-high with 9 rebounds in win at Virginia Tech on 1/4
- Scored first points in an NC State uniform on jumper vs. William & Mary on 11/29
- Made NC State debut on 11/15 vs. FIU, grabbed 3 rebounds and had an assist in 12 minutes of action
- Was on roster last season, but was injured and did not play in any games for NC State
- Transfer from Providence after playing freshman and sophomore seasons there
- Appeared in 26 games, making seven starts at Providence last season. Averaged 4.0 points, 3.1 rebounds and 1.7 assists per game.
- Made 5 starts and played in 27 games as a true freshman at Providence. Averaged 2.6 points and 2.3 assists per game.

2022-23 GAME-BY-GAME STATS

Date Opponent	ST	MIN	FG-FGA	Pct.	3FG-FGA		FT-FTA		0-D-T	PF	Α	TO	BLK	STL	PTS
11/7 Austin Peay							DID NOT PL								
11/11 Campbell							DID NOT PL	.AY							
11/15 FIU		12	0-0	.000	0-0	.000	0-0	.000	0-3-3	0	1	1	0	0	0
11/19 Elon							DID NOT PL	.AY							
11/23 vs. Kansas						[<u> DID NOT PL</u>	.AY							
11/24 vs. Dayton							DID NOT PL	.AY							
11/25 vs. Butler						[DID NOT PL	.AY							
11/29 William & Mary		9	1-4	.250	0-1	.000	0-0	.000	1-2-3	1	0	0	0	0	2
12/2 Pitt		14	1-1	1.000	1-1	1.000	0-0	.000	2-2-4	3	1	2	0	1	5
12/6 Coppin State							OID NOT PL	.AY							
12/10 at Miami		14	0-0	.000	0-0	.000	0-0	.000	0-4-4	3	0	2	1	0	0
12/13 Furman		12	0-2	.000	0-0	.000	0-0	.000	1-1-2	1	1	0	0	1	0
12/17 vs. Vanderbilt						[OID NOT PL	.AY							
12/22 Louisville							DID NOT PL	.AY							
12/30 at Clemson						[OID NOT PL	.AY							
1/4 Duke	*	30	2-4	.500	0-2	.000	0-0	.000	2-3-5	5	1	0	2	3	4
1/7 at Virginia Tech	*	37	0-2	.000	0-2	.000	1-2	.500	4-5-9	4	1	1	1	2	1
1/14 Miami	*	24	3-5	.600	0-0	.000	1-1	1.000	1-5-6	2	0	0	1	1	7
1/17 at Georgia Tech	*	20	1-1	1.000	0-0	.000	0-0	.000	2-3-5	5	0	1	1	11	2
<u>1/21 at North Carolina</u>	*	21	0-1	.000	0-0	.000	0-0	.000	0-5-5	3	0	1	0	1	0
1/24 Notre Dame	*	10	0-1	.000	0-0	.000	0-0	.000	1-1-2	5	0	0	0	0	0
1/28 at Wake Forest	*	26	0-2	.000	0-0	.000	0-0	.000	3-7-10	3	1	1	1	0	0
2/1 Florida State	*	27	2-5	.400	1-1	1.000	0-0	.000	3-3-6	1	0	1	0	3	5
2/4 Georgia Tech	*	15	2-5	.400	0-0	.000	1-2	.500	2-2-4	2	0	0	1	11	5
2/7 at Virginia	*	23	0-1	.000	0-0	.000	0-0	.000	1-8-9	3	0	0	1	11	0
<u>2/11 at Boston College</u>	*	19	1-1	1.000	0-0	.000	0-0	.000	0-4-4	4	0	0	0	2	2
2/14 at Syracuse	*	4	0-0	.000	0-0	.000	0-0	.000	1-2-3	0	0	1	0	0	0
2/19 North Carolina	*	8	0-0	.000	0-0	.000	0-0	.000	0-5-5	0	0	0	00	0	0
2/22 Wake Forest	*	12	1-1	1.000	0-0	.000	0-0	.000	2-1-3	2	0	0	1	0	2
2/25 Clemson	*	24	1-2	.500	0-0	.000	5-5	1.000	3-3-6	3	0	2	0	1	4
2/28 at Duke	*	11	1-2	.500	0-0	.000	0-0	.000	0-5-5	2	0	0	0	0	2
3/8 vs. Virginia Tech	*	13	2-2	1.000	0-0	.000	0-0	.000	2-0-2	1	3	0	0	1	4

GANTT'S SINGLE-GAME BESTS

POINTS
Season7, vs. Miami (1/14/23
Career 9 (3x), last vs. Creighton (1/2/21
Conference9, vs. Creighton (1/2/21
REBOUNDS
Season10, at Wake Forest (1/28/23
Career 10, at Wake Forest (1/28/23
Conference10, at Wake Forest (1/28/23
FG MADE
Season3, vs. Miami (1/14/23
Career
FG ATTEMPTED
Season 5 (3x), last vs. Georgia Tech (2/4/23
Career
Conference8, vs. DePaul (12/27/20
SEG MADE
Season
Career2, vs. Creighton (1/2/21 Conference2, vs. Creighton (1/2/21
•
<u>3FG ATTEMPTED</u>
Season2 (2x), last at Virginia Tech (1/7/23 Career4, at Creighton (1/18/20
Conference
FT MADE
Season2, vs. Clemson (2/25/23
Season
Season2, vs. Clemson (2/25/23
Season
Season 2, vs. Clemson (2/25/23 Career 5, at Seton Hall (1/22/20 Conference 5, at Seton Hall (1/22/20 FT ATTEMPTED Season 2 (3x), last vs. Clemson (2/25/23
Season 2, vs. Clemson (2/25/23 Career 5, at Seton Hall (1/22/20 Conference 5, at Seton Hall (1/22/20 FT ATTEMPTED Season Season 2 (3x), last vs. Clemson (2/25/23 Career 6, at Seton Hall (1/22/20
Season 2, vs. Clemson (2/25/23 Career 5, at Seton Hall (1/22/20 Conference 5, at Seton Hall (1/22/20 FT ATTEMPTED Season 2 (3x), last vs. Clemson (2/25/23 Career 6, at Seton Hall (1/22/20 Conference 6, at Seton Hall (1/22/20
Season 2, vs. Clemson (2/25/23 Career 5, at Seton Hall (1/22/20 Conference 5, at Seton Hall (1/22/20 FT ATTEMPTED Season Season 2 (3x), last vs. Clemson (2/25/23 Career 6, at Seton Hall (1/22/20 Conference 6, at Seton Hall (1/22/20
Season 2, vs. Clemson (2/25/23 Career 5, at Seton Hall (1/22/20 Conference 5, at Seton Hall (1/22/20 FT ATTEMPTED Season Season 2 (3x), last vs. Clemson (2/25/23 Career 6, at Seton Hall (1/22/20 Conference 6, at Seton Hall (1/22/20
Season 2, vs. Clemson (2/25/23 Career 5, at Seton Hall (1/22/20 Conference 5, at Seton Hall (1/22/20 FT ATTEMPTED Season 2 (3x), last vs. Clemson (2/25/23 Career 6, at Seton Hall (1/22/20 Conference 6, at Seton Hall (1/22/20
Season

MISCELLANEOUS CAREER STATS

Games with 10+ points	0
Games with 20+ points	0
Games with 10+ rebounds	1
Games with 3+ assists	7
Games with 2+ steals	11
Games with 2+ blocks	3
Double-Doubles	0
Games led NCSU in points	0
Games led NCSU in rebounds	4
Games led NCSU in assists	0
Games led NCSU in steals	5
Games led NCSU in blocks	1

	GANTT'S CAREER STATS																	
Year	GP-GS	Min	Avg	FG-FGA	Pct	3FG-FGA	Pct	FT-FTA	Pct	Off-Def	Tot-Avg	PF-FO	Α	TO	Blk	Stl	Pts	Avg
2019-20 (at Providence)	27-5	335	12.4	25-58	.431	6-20	.300	13-19	.684	26-36	62-2.3	46-0	9	50	7	19	69	2.6
2020-21 (at Providence)	26-7	557	21.4	39-94	.315	8-35	.229	18-26	.692	21-60	81-3.1	57-2	43	26	8	16	104	4.0
2021-22 (at NC State)								ID NOT PLA	ΑY									
2022-23 (at NC State)	22-17	385	17.5	18-42	.429	2-7	.286	5-7	.714	31-68	99-4.5	46-1	8	12	10	19	43	2.0
Totals	75-29	1277	17.0	82-194	.423	16-62	.258	36-52	.692	78-164	242-3.2	149-3	60	58	25	54	216	2.9



24 ERNEST ROSS

FORWARD • SOPHOMORE • 6-9 • 195 LBS. ALACHUA, FLA. SANTA FE

SEASON STATS



NOTING ROSS

- Posted career-highs in points (17) and rebounds (9) in win over #16 Miami on 1/14
- Scored 16 points, grabbed 7 rebounds and had team-high two blocks in win over Georgia Tech on 2/4
- Scored a then career-high 8 points on 3-3 FG, 2-2 FT in win over Coppin State on 12/6
- Blocked a career-best 3 shots in win over FIU on 11/15
- Scored a then career-high 6 points and added 1 block and 1 steal in season-opener vs. Austin Peay on 11/7
- Appeared in 14 games last season ... Had season cut short with a fractured right ankle in the middle of January ... Averaged 1.6 points and 1.6 rebounds per game
- Had played double-digit minutes in four of the last 6 games prior to season-ending injury
- Played season-high 18 minutes and scored four points, grabbed five rebounds and had season-high two blocks in win at Louisville on 1/12.
- Consensus four-star recruit in Class of 2021
- Ranked as the No. 58 overall recruit in the nation by 247Sports No. 68 by ESPN and No. 87 by Rivals
- Averaged 17.9 points, 10.3 rebounds and 2.7 blocks per game as a senior
- Led Santa Fe high school to a 20-6 record and state runner-up finish in Florida High School Athletic Association Class 4A

2022-23 GAME-BY-GAME STATS

Date Deponent ST MIN FG-FGA Pct. ST6-FA Pct. FT-FTA Pct. D-D-T PF A TO BLK ST1 PTS III/ Austin Peay 12 3-5 600 0-1 0.00 0-0 0.00 0-0 0.00 0-2 2.00 0-2 2 0 1 0 0 0 2 1 1 0 0 0 2 1 1 1 0 0 0 2 1 1 1 0 0 0 2 1 1 1 0 0 0 2 1 1 1 0 0 0 2 1 1 1 0 0 0 2 1 1 1 0 0 0 2 1 1 1 0 0 0 2 1 1 1 0 0 0 0 2 1 1 1 1 0 0 0 0 0 0	DODD DO OMILE	DI C	,,,,,,	UITH	•											
11/11 Campbell	Date Opponent	ST	MIN	FG-FGA	Pct.	3FG-FGA	Pct.	FT-FTA	Pct.	O-D-T	PF	Α	TO	BLK	STL	PTS
11/15 FTU	11/7 Austin Peay		12	3-5	.600	0-1	.000	0-0	.000	0-1-1	4	0	2	1	1	<u>6</u>
11/19 Elon	11/11 Campbell		8	1-1	1.000	0-0	.000	0-2	.000	0-5-5	2	0	1	0	0	2
11/23 vs. Kansas	11/15 FIU		18	2-3	.667	0-1	.000	0-1	.000	0-4-4	2	0	0	3	0	
11/24 vs. Dayton	11/19 Elon		2	0-2	.000	0-1	.000	2-2	1.000	0-0-0	0	0	0	0	0	2
11/25 vs. Butler 14 1-2 .500 0-1 .000 0-0 .000 1-2-3 0 0 1 2 1 2 11/29 William 6 Mary 11 0-2 .000 0-1 .000 2-3 .667 1-0-1 1 0 2 2 1 2 12/2 Pitt 4 1-2 .500 0-0 .000 1-1 1.000 0-0-0 1 0 0 0 0 12/10 at Miami 17 1-5 .200 0-1 .000 0-2 .000 1-4-5 3 1 2 0 0 2 1 2 1 0 0 2 1 0	11/23 vs. Kansas		7	0-1	.000	0-1	.000	0-0	.000	0-0-0	1	0	0	0	0	0
11/29 William 6 Mary 11 0-2 .000 0-1 .000 2-3 .667 1-0-1 1 0 2 2 1 2 12/2 Pitt 4 1-2 .500 0-0 .000 1-1 1.000 0-0-0 1 0 0 0 0 3 3 12/6 Coppin State 11 3-3 1.000 0-0 .000 2-2 1.000 0-1-1 2 0 0 2 1 8 12/10 at Miami 17 1-5 .200 0-1 .000 0-2 .000 1-4-5 3 1 2 0 0 2 1 8 12/13 Eurman 12 0-1 .000 0-0 .000 0-0 .000 1-2-3 1 0 1 2 1 0 0 2 12/13 Eurman 12 0-1 .000 0-0 .000 0-0 .000 1-2-3 1 0 1 2 1 0 12/17 Vs. Vanderbilt 12 1-3 .333 0-1 .000 0-0 .000 0-1-1 0 0 0 0 0 0 12/23 1 0 0 0 0 0 12/23 1 0 0 0 0 12/23 1 0 0 0 0 0 12/23 1 0 0 0 0 0 0 12/23 1 0 0 0 0 0 0 12/23 1 0 0 0 0 0 12/23 1 0 0 0 0 0 0 12/23 1 0 0 0 0 0 0 0 0 0	11/24 vs. Dayton		5	0-0	.000	0-0	.000	1-2	.500	1-0-1	1	1	0	0	0	1
12/2 Pitt	11/25 vs. Butler		14	1-2	.500	0-1	.000	0-0	.000	1-2-3	0	0	1	2	1	2
12/6 Coppin State 11 3-3 1.000 0-0 .000 2-2 1.000 0-11 2 0 0 2 1 8 12/10 at Miami 17 1-5 .200 0-1 .000 0-2 .000 1-4-5 3 1 2 0 0 2 12/13 Furman 12 0-1 .000 0-0 .000 0-0 .000 1-2-3 1 0 1 2 1 0 12/17 vs. Vanderbilt 12 1-3 .333 0-1 .000 0-0 .000 0-1-2 3 4 0 1 0 0 2 12/22 Louisville 4 0-2 .000 0-2 .000 0-0 .000 0-1-1 0 0 0 0 0 0 12/30 at Clemson 7 1-1 1.000 1-1 1.000 0-0 .000 0-1-1 2 0 0 0 0 0 1 3 1/4 Duke 5 0-0 .000 0-0 .000 0-0 .000 0-1-1 2 0 0 0 0 0 0 0 1/4 1 0 0 0 0 0 0 0 0 0	11/29 William & Mary		11	0-2	.000	0-1	.000	2-3	.667	1-0-1	1	0	2	2	1	2
12/10 at Miami 17	12/2 Pitt		4	1-2	.500	0-0	.000	1-1	1.000	0-0-0	1	0	0	0	0	3
12/13 Furman 12 0-1 .000 0-0 .000 0-0 .000 1-2-3 1 0 1 2 1 0 12/17 vs. Vanderbilt 12 1-3 .333 0-1 .000 0-0 .000 1-2-3 4 0 1 0 0 2 12/22 Louisville 4 0-2 .000 0-2 .000 0-0 .000 0-1-1 0 0 0 0 12/30 at Clemson 7 1-1 1.000 1-1 1.000 0-0 .000 0-1-1 2 0 0 0 0 1/4 Duke 5 0-0 .000 0-1 .000 0-0 .000 0-2-2 5 0 0 0 0 1/7 at Virginia Tech 3 0-1 .000 0-1 .000 0-0 .000 0-0-0 0 0 0 0 0 0 0 0 0 <th< td=""><td>12/6 Coppin State</td><td></td><td>11</td><td>3-3</td><td>1.000</td><td>0-0</td><td>.000</td><td>5-5</td><td>1.000</td><td>0-1-1</td><td>2</td><td>0</td><td>0</td><td>2</td><td>1</td><td>8</td></th<>	12/6 Coppin State		11	3-3	1.000	0-0	.000	5-5	1.000	0-1-1	2	0	0	2	1	8
12/17 vs. Vanderbilt	12/10 at Miami		17	1-5	.200	0-1	.000	0-2	.000	1-4-5	3	1	2	0	0	2
12/22 Louisville	12/13 Furman		12	0-1	.000	0-0	.000	0-0	.000	1-2-3	1	0	1	2	1	0
12/30 at Clemson 7 1-1 1.000 1-1 1.000 0-0 .000 0-1-1 2 0 0 0 1 3 1/4 Duke 5 0-0 .000 0-0 .000 0-0 .000 0-2-2 5 0 0 0 0 1/7 at Virginia Tech 3 0-1 .000 0-0 .000 0-0-0 0	12/17 vs. Vanderbilt		12	1-3	.333	0-1	.000	0-0	.000	1-2-3	4	0	1	0	0	2
1/4 Duke 5 0-0 .000 0-0 .000 0-2 2 5 0 0 0 0 1/7 at Virginia Tech 3 0-1 .000 0-1 .000 0-0 .000 0-0-0 0	12/22 Louisville		4	0-2	.000	0-2	.000	0-0	.000	0-1-1	0	0	0	0	0	0
1/7 at Virginia Tech 3 0-1 .000 0-1 .000 0-0 .000 0-0-0 0	12/30 at Clemson		7	1-1	1.000	1-1	1.000	0-0	.000	0-1-1	2	0	0	0	1	3
1/14 Miami 22 8-10 800 0-0 .000 1-5 .200 6-3-9 1 0 0 0 1 1 1 1 1 1	<u>1/4 Duke</u>		5	0-0	.000	0-0	.000	0-0	.000	0-5-5	5	0	0	0	0	0
1/17 at Georgia Tech 16 3-3 1.000 1-1 1.000 1-2 5.500 0-2-2 5 3 0 0 2 8	1/7 at Virginia Tech			0-1	.000	0-1	.000	0-0	.000	0-0-0	0	0	0	0	0	0
1/21 at North Carolina 19 2-4 .500 1-2 .500 2-2 1.000 1-3-4 3 1 2 1 1 7	1/14 Miami		22	8-10	.800	0-0	.000	1-5	.200	6-3-9	1	0	0	0	1	17
1/24 Notre Dame 16 3-6 .500 0-0 .000 0-1 .000 1-2-3 4 1 0 1 0 6 1/28 at Wake Forest 14 1-2 .500 0-0 .000 1-2 .500 3-3-6 1 0 0 2 0 3 2/1 Florida State 15 1-3 .333 0-0 .000 2-2 1.000 1-1-2 1 0 1 0 4 2/4 Georgia Tech 23 4-8 .500 1-1 1.000 7-7 1.000 4-3-7 1 0 1 2 0 16 2/7 at Virginia 19 0-1 .000 0-0 .000 0-0 .000 1-2-3 3 0 1 1 0 2/11 at Boston College 11 2-3 .667 0-1 .000 1-2 .500 0-1-1 3 0 0	1/17 at Georgia Tech		16	3-3	1.000	1-1	1.000	1-2	.500	0-2-2	5	3	0	0	2	8
1/28 at Wake Forest 14 1-2 .500 0-0 .000 1-2 .500 3-3-6 1 0 0 2 0 3 2/1 Florida State 15 1-3 .333 0-0 .000 2-2 1.000 1-1-2 1 0 1 1 0 4 2/4 Georgia Tech 23 4-8 .500 1-1 1.000 7-7 1.000 4-3-7 1 0 1 2 0 16 2/7 at Virginia 19 0-1 .000 0-0 .000 0-0 .000 1-2-3 3 0 1 1 0 2/11 at Boston College 11 2-3 .667 0-1 .000 1-2 .500 0-1-1 3 0 0 2 0 5 2/14 at Syracuse 5 1-2 .500 0-0 .000 0-0 .000 0-1 .00 0	1/21 at North Carolina		19	2-4	.500	1-2	.500	5-5	1.000	1-3-4	3	1	2	1	1	7
2/1 Florida State 15 1-3 .333 0-0 .000 2-2 1.000 1-1-2 1 0 1 1 0 4 2/4 Georgia Tech 23 4-8 .500 1-1 1.000 7-7 1.000 4-3-7 1 0 1 2 0 16 2/7 at Virginia 19 0-1 .000 0-0 .000 0-0 .000 1-2-3 3 0 1 1 1 0 2/11 at Boston College 11 2-3 .667 0-1 .000 1-2 .500 0-1-1 3 0 0 2 0 5 2/14 at Syracuse 5 1-2 .500 0-0 .000 0-0 .000 0-1 .00 0 .0 .0 0 0 0 0 0 0 0 0 0 0 0 0 0 0 0 0 <td>1/24 Notre Dame</td> <td></td> <td>16</td> <td>3-6</td> <td>.500</td> <td>0-0</td> <td>.000</td> <td>0-1</td> <td>.000</td> <td>1-2-3</td> <td>4</td> <td>1</td> <td>0</td> <td>1</td> <td>0</td> <td></td>	1/24 Notre Dame		16	3-6	.500	0-0	.000	0-1	.000	1-2-3	4	1	0	1	0	
2/4 Georgia Tech 23 4-8 .500 1-1 1.000 7-7 1.000 4-3-7 1 0 1 2 0 16 2/7 at Virginia 19 0-1 .000 0-0 .000 0-0 .000 1-2-3 3 0 1 1 1 0 2/11 at Boston College 11 2-3 .667 0-1 .000 1-2 .500 0-1-1 3 0 0 2 0 5 2/14 at Syracuse 5 1-2 .500 0-0 .000 0-0 .000 0-1-1 0 0 0 0 2 2 0 5 2/19 North Carolina 10 0-1 .000 0-0 .000 0-2 .000 0-3-3 3 1 0 2 1 0 2/22 Wake Forest 16 1-1 1.000 0-0 .000 0-2 .500	1/28 at Wake Forest		14	1-2	.500	0-0	.000	1-2	.500	3-3-6	1	0	0	2	0	3
2/7 at Virginia 19 0-1 .000 0-0 .000 0-0 .000 1-23 3 0 1 1 1 0 2/11 at Boston College 11 2-3 .667 0-1 .000 1-2 .500 0-1-1 3 0 0 2 0 5 2/14 at Syracuse 5 1-2 .500 0-0 .000 0-0 .000 0-1-1 0<	2/1 Florida State		15	1-3	.333	0-0	.000	2-2	1.000	1-1-2	1	0	1	1	0	4
2/11 at Boston College 11 2-3 .667 0-1 .000 1-2 .500 0-1-1 3 0 0 2 0 5 2/14 at Syracuse 5 1-2 .500 0-0 .000 0-0 .000 0-1-1 0	2/4 Georgia Tech		23	4-8	.500	1-1	1.000	7-7	1.000	4-3-7	1	0	1	2	0	16
2/14 at Syracuse 5 1-2 .500 0-0 .000 0-0 .000 0-1-1 0 0 0 0 2 2/19 North Carolina 10 0-1 .000 0-0 .000 0-2 .000 0-3-3 3 1 0 2 1 0 2/22 Wake Forest 16 1-1 1.000 0-0 .000 1-2 .500 1-3-4 1 1 0 2 1 3 2/25 Clemson 16 2-3 .667 0-0 .000 0-0 .000 3-1-4 5 0 0 1 4 2/28 at Duke 4 0-1 .000 0-1 .000 0-0 .000 0-0-0 0	2/7 at Virginia		19	0-1	.000	0-0	.000	0-0	.000	1-2-3	3	0	1	1	1	
2/19 North Carolina 10 0-1 .000 0-0 .000 0-2 .000 0-3-3 3 1 0 2 1 0 2/22 Wake Forest 16 1-1 1.000 0-0 .000 1-2 .500 1-3-4 1 1 0 2 1 3 2/25 Clemson 16 2-3 .667 0-0 .000 0-0 .000 3-1-4 5 0 0 1 4 2/28 at Duke 4 0-1 .000 0-1 .000 0-0 .000 0-0-0 0	2/11 at Boston College		11	2-3	.667	0-1	.000	1-2	.500	0-1-1	3	0	0	2	0	<u>5</u>
2/22 Wake Forest 16 1-1 1.000 0-0 .000 1-2 .500 1-3-4 1 1 0 2 1 3 2/25 Clemson 16 2-3 .667 0-0 .000 0-0 .000 3-1-4 5 0 0 1 1 4 2/28 at Duke 4 0-1 .000 0-1 .000 0-0 .000 0-0-0 0 0 0 0 0 0	2/14 at Syracuse		5	1-2	.500	0-0	.000	0-0	.000	0-1-1	0	0	0	0	0	2
2/25 Clemson 16 2-3 .667 0-0 .000 0-0 .000 3-1-4 5 0 0 1 1 4 2/28 at Duke 4 0-1 .000 0-1 .000 0-0 .000 0-0-0 0 0 0 0 0	2/19 North Carolina		10	0-1	.000	0-0	.000	0-2	.000	0-3-3	3	1	0	2	1	0
2/28 at Duke 4 0-1 .000 0-1 .000 0-0 .000 0-0-0 0 0 1 0 0	2/22 Wake Forest		16	1-1	1.000	0-0	.000	1-2	.500	1-3-4	1	1	0	2	1	3
	2/25 Clemson		16	2-3	.667	0-0	.000	0-0	.000	3-1-4	5	0	0	1	1	4
3/8 vs. Virginia Tech 9 2-4 .500 0-1 .000 0-0 .000 1-3-4 2 0 2 0 0 4	<u>2/28 at Duke</u>		4	0-1	.000	0-1	.000	0-0	.000	0-0-0	0	0	1	0	0	0
	3/8 vs. Virginia Tech		9	2-4	.500	0-1	.000	0-0	.000	1-3-4	2	0	2	0	0	4

ROSS' SINGLE-GAME BESTS

	RUSS' SINGLE-GAME BESIS
	POINTS
	Season
	Career
	ACC17, vs. Miami (1/14/23)
	REBOUNDS
	Season
	Career
	ACC
	FG MADE
l	Season
	Career
	ACC
	FG ATTEMPTED
	Season
	Career
	ACC
	3FG MADE
	Season
	Career
	ACC1 (4x), last vs. bedryla lech (2/4/25)
	3FG ATTEMPTED
	Season
	Career
	AGGE, AC NOTE GATOLINA (1/E1/E3)
	FT MADE
	Season
	Career
	Acc
	<u>FT ATTEMPTED</u>
	Season
	Career
	Acc
	ASSISTS
	Season
	ACC3, at Georgia Tech (1/17/23)
	Accounting to the control of the con
	STEALS
	Season
	Career
	Autoeuryld letil (1/11/25)
	BLOCKS
	Season
	Career
	AUGE (JAJ, IdSt VS. Wake FUIESt (E/EE/ES)
	MINUTES

MISCELLANEOUS CAREER STATS

Career.

...23, vs. Georgia Tech (2/4/23) ...23, vs. Georgia Tech (2/4/23) ...23, vs. Georgia Tech (2/4/23)

ı		
	Games with 10+ points	2
	Games with 20+ points	0
	Games with 10+ rebounds	0
	Games with 3+ assists	1
	Games with 2+ steals	1
	Games with 2+ blocks	9
	Double-Doubles	0
	Games led NCSU in points	0
	Games led NCSU in rebounds	1
	Games led NCSU in assists	0
	Games led NCSU in steals	4
	Games led NCSU in blocks	12
ı	1	

	ROSS' CAREER STATS																	
Year	GP-GS	Min	Avg	FG-FGA	Pct	3FG-FGA	Pct	FT-FTA	Pct	Off-Def	Tot-Avg	PF-FO	Α	TO	Blk	Stl	Pts	Avg
2021-22	14-0	99	7.1	9-19	.474	0-4	.000	5-10	.500	11-12	23-1.6	15-0	0	5	6	3	23	1.6
2022-23	32-0	370	11.6	44-86	.512	4-19	.211	24-42	.571	28-54	82-2.6	62-3	9	18	27	14	116	3.6
TOTALS	46-0	469	10.2	53-105	.505	4-23	.174	29-52	.558	39-66	105-2.3	77-3	9	23	33	17	139	3.0



FORWARD • GRADUATE • 6-9 • 275 LBS. ROCK HILL, S.C. YORK PREPARATORY ACADEMY

SEASON STATS



NOTING BURNS

- Honorable Mention All-ACC Selection
- Through games of Saturday, March 4, ranks 3rd in the ACC in field goal percentage at 57.6%
- In 22 games since Dusan Mahorcic was hurt, is averaging 15.3 points per game on 57.7% shooting and 5.5 rebounds per game
- Posted his second double-double of the season with 18 points and 10 rebounds in win over Boston College on 2/11
- Scored career-high 31 points in win at Wake Forest on 1/28 ... Scored 23 of his 31 points in the second half ... Tied career-high with two steals ... 14 made field goals were a career-best and are tied for the most by an ACC player this season
- Passed out a career-high seven assists along with scoring 13 points and grabbing nine rebounds in win over #16 Miami on 1/14
- Tied season-high with 18 points and had a career-high 4 blocks in win over 16th-ranked Duke on 1/4.
- Scored 14 of his season-high 18 points in second half of win over Vanderbilt on 12/17 ... Added team-high 9 rebounds
- Scored a then season-high 16 points and grabbed team-best eight rebounds vs. Miami on 12/10 ... Miami game was 101st career-game and in the game against the Hurricanes played a career-high 31 minutes.
- Made NC State debut on 11/7 against Austin Peay and had 10 points (5-5 FGs) and 10 rebounds for his second career double-double
- Named Big South Conference Player of the Year last season at Winthrop
- Big South All-Conference First Team ... Voted to the NABC All-District First Team ... Named to the 2021-22 Lou Henson Player of the Year Mid-Season Watchlist
- Set career-highs in points per game (15.0), rebounds per game (4.5), and field goal percentage (.626)
- Led Big South in field goal percentage and was sixth in points per game
- .626 field goal percentage ranked 9th in the NCAA

2022-23 GAME-BY-GAME STATS

Date Opponent	ST	MIN	FG-FGA	Pct.	3FG-FGA	Pct.	FT-FTA	Pct.	0-D-T	PF	Α	TO	BLK	STL	PTS
11/7 Austin Peay		18	5-5	1.000	0-0	.000	0-0	.000	2-8-10	1	0	2	1	1	10
11/11 Campbell		18	2-2	1.000	0-0	.000	0-0	.000	0-2-2	3	2	4	2	1	4
11/15 FIU		16	0-3	.000	0-0	.000	3-4	.750	1-3-4	4	1	2	0	0	3
11/19 Elon		17	1-5	.200	0-0	.000	2-2	1.000	0-0-0	2	1	1	0	0	4
11/23 vs. Kansas		16	3-7	.429	0-0	.000	2-4	.500	1-4-5	3	0	1	0	1	8
11/24 vs. Dayton		14	5-7	.714	0-0	.000	0-0	.000	1-1-2	1	1	0	0	0	10
<u>11/25 vs. Butler</u>		17	6-11	.545	0-0	.000	2-4	.500	2-1-3	0	1	1	0	0	14
11/29 William & Mary	*	13	1-4	.250	0-0	.000	0-0	.000	3-0-3	2	1	1	11	2	2
12/2 Pitt		22	5-10	.500	0-0	.000	3-6	.500	3-3-6	2	0	2	0	0	13
12/6 Coppin State		15	3-5	.600	0-0	.000	0-0	.000	1-2-3	4	2	1	2	0	6
12/10 at Miami	*	31	8-16	.500	0-0	.000	0-0	.000	4-4-8	3	2	0	2	11	16
12/13 Furman	*	17	3-3	1.000	0-0	.000	1-1	1.000	1-4-5	1	2	0	0	2	7
12/17 vs. Vanderbilt	*	27	6-9	.667	0-0	.000	6-6	1.000	6-3-9	3	3	2	11	0	18
12/22 Louisville	*	34	8-10	.800	0-0	.000	1-2	.500	3-2-5	3	1	3	1	1	17
12/30 at Clemson	*	18	2-5	.400	0-0	.000	1-2	.500	1-5-6	5	0	3	1	1	5
1/4 Duke		16	7-10	.700	0-0	.000	4-8	.500	1-0-1	4	1	2	4	0	18
1/7 at Virginia Tech		16	5-11	.455	0-0	.000	0-0	.000	1-2-3	4	1	4	0	0	10
<u>1/14 Miami</u>		34	6-13	.462	0-0	.000	1-1	1.000	5-4-9	3	7	2	2	1	13
1/17 at Georgia Tech	*	35	5-10	.500	0-0	.000	0-1	.000	1-5-6	3	3	5	1	11	10
1/21 at North Carolina	*	25	8-13	.615	0-0	.000	5-5	1.000	0-3-3	4	0	1	1	1	18
1/24 Notre Dame	*	25	7-15	.467	0-0	.000	0-0	.000	2-2-4	2	3	0	0	1	14
1/28 at Wake Forest	*	33	14-26	.538	0-0	.000	3-8	.375	2-7-9	4	1	2	2	2	31
2/1 Florida State	*	19	5-6	.833	0-0	.000	5-5	1.000	3-1-4	4	3	0	0	1	15
2/4 Georgia Tech	*	36	11-21	.524	0-0	.000	2-3	.667	2-6-8	1	2	1	0	0	24
2/7 at Virginia	*	21	4-6	.667	0-0	.000	0-0	.000	3-3-6	4	1	6	1	0	8
2/11 at Boston College	*	24	9-15	.600	0-0	.000	0-0	.000	4-6-10	3	1	1	0	1	18
2/14 at Syracuse	*	24	7-10	.700	0-0	.000	1-3	.333	1-2-3	5	4	4	1	0	15
2/19 North Carolina	*	25	9-15	.600	0-0	.000	0-0	.000	1-2-3	4	1	0	11	1	18
2/22 Wake Forest	*	32	8-11	.727	0-0	.000	5-7	.714	0-6-6	0	1	2	0	2	21
2/25 Clemson	*	31	11-18	.611	0-0	.000	2-6	.333	2-4-6	3	0	2	2	0	24
<u>2/28 at Duke</u>	*	31	6-15	.400	0-0	.000	1-1	1.000	2-3-5	3	2	2	1	1	13
3/8 vs. Virginia Tech	*	16	1-2	.500	0-0	.000	1-2	.500	1-0-1	4	2	4	1	1	3

RURNS' SINGLE-GAME RESTS

DUKNJ JINULE	-UNIVIE DESTS
POINTS	
Season3	31 at Wake Forest (1/28/23)
Career	31 at Wake Forest (1/28/23)
Conference	31. at Wake Forest (1/28/23)
	,
REBOUNDS	
Season10 (2x), last	at Boston College (2/11/23)
Career11, vs. C	harleston Southern (2/26/22)
Conference11, vs. C	harleston Southern (2/26/22)
FG MADE	
Season1	4, at Wake Forest (1/28/23)
Career1	
Conference1	4, at Wake Forest (1/28/23)
FG ATTEMPTED	
Season2	
Career2	
Conference2	6, at Wake Forest (1/28/23)
3FG MADE	
Season	
Career	
Conference	
3FG ATTEMPTED	
Season	
Career1 (8	Sv) last vs. Hartford (12/1/21)
Conference	1 of Cordnor-Wohb (2/12/21)
Guillerence	1, at baruner webb (E/13/E0)
FT MADE	
Season	6 vs Vanderhilt (12/17/22)
Career	
Conference	v) last ve High Point (3/1/21)
CONTROL CITE CONTROL (E.	x), last vs. riigii i oiiit (o/1/L1)
FT ATTEMPTED	
Season	st at Wake Forest (1/28/23)
Career	
Conference	
	5, 10, 54, 41, 5
ASSISTS	
Season	7. vs. Miami (1/14/23)
Career	
Conference	7, vs. Miami (1/14/23)
STEALS	
Season 2 (4x), las	
Career 2 (13x), las	
Conference2 (8x), las	st vs. Wake Forest (2/22/23)
BLOCKS	
Season	
Career	4, vs. Duke (1/4/23)

MISCELLANEOUS CAREER STATS

Conference4, vs. Duke (1/4/23)

......36, vs. Georgia Tech (2/4/23)

MINUTES

Games with 10+ points	73
Games with 20+ points	15
Games with 10+ rebounds	3
Games with 3+ assists	13
Games with 2+ steals	12
Games with 2+ blocks	15
Double-Doubles	3
Games led NCSU in points	7
Games led NCSU in rebounds	7
Games led NCSU in assists	3
Games led NCSU in steals	7
Games led NCSU in blocks	9

	BURNS' CAREER STATS																	
Year	GP-GS	Min	Avg	FG-FGA	Pct	3FG-FGA	Pct	FT-FTA	Pct	Off-Def	Tot-Avg	PF-FO	Α	TO	Blk	Stl	Pts	Avg
2019-20 (at Winthrop)	33-16	576	17.5	175-300	.583	0-3	.000	44-77	.571	55-80	135-4.1	81-3	41	76	23	17	394	11.9
2020-21 (at Winthrop)	25-24	394	15.8	114-196	.582	0-1	.000	25-41	.610	29-55	84-3.4	51-1	14	25	12	15	253	10.1
2021-22 (at Winthrop)	32-27	668	20.9	214-342	.626	0-2	.000	53-82	.646	48-95	143-4.5	94-5	34	65	12	15	481	15.0
2022-23 (at NC State)	32-18	736	23.0	181-319	.567	0-0	.000	48-78	.615	60-98	158-4.9	92-2	50	61	28	23	410	12.8
TOTALS	122-86	2374	19.5	684-1157	.591	0-6	.000	165-271	.609	192-328	520-4.3	318-11	139	227	75	70	1538	12.6



2022-23 NC State Men's Basketball Combined Team Statistics All games

Page 1/1 as of Mar 09, 2023

Game Records

Record	Overall	Home	Away	Neutral
ALL GAMES	23-9	15-2	4-6	4-1
CONFERENCE	12-8	8-2	4-6	0-0
NON-CONFERENCE	11-1	7-0	0-0	4-1

Score by Periods

l	Team	1st	2nd	ОТ	тот
	NC State	1228	1288	10	2526
	Opponents	1036	1212	8	2256

Team Box Score

	Name				Tota	Total		nt	F-Thr	ow		Reb	ounds									
NO.	Player	GP-GS	MIN	AVG	FG-FGA	FG%	3FG-3FGA	3FG%	FT-FTA	FT%	OFF	DEF	TOT	AVG	PF	DQ	Α	то	BLK	STL	PTS	AVG
0	SMITH, Terquavion	32-32	1076:20	33.6	191-502	.380	90-263	.342	95-135	.704	22	94	116	3.6	76	1	138	69	12	48	567	17.7
1	JOINER, Jarkel	32-32	1145:54	35.8	192-437	.439	60-165	.364	111-130	.854	25	130	155	4.8	49	0	118	48	3	42	555	17.3
30	BURNS JR., D.J.	32-20	736:11	23.0	181-319	.567	0-0	.000	48-78	.615	60	98	158	4.9	92	2	50	61	28	23	410	12.8
14	MORSELL, Casey	32-32	1116:57	34.9	135-291	.464	76-185	.411	39-50	.780	45	94	139	4.3	73	3	31	22	22	37	385	12.0
5	CLARK, Jack	21-15	548:50	26.1	74-167	.443	25-88	.284	21-25	.840	43	98	141	6.7	47	2	32	9	9	34	194	9.2
11	MAHORCIC, Dusan	10-9	209:03	20.9	36-56	.643	0-0	.000	15-26	.577	26	40	66	6.6	19	0	12	12	7	6	87	8.7
24	ROSS, Ernest	32-0	370:08	11.6	44-86	.512	4-19	.211	24-42	.571	28	54	82	2.6	62	3	9	18	27	14	116	3.6
4	THOMAS, LJ	28-0	279:57	10.0	27-56	.482	9-19	.474	8-12	.667	19	43	62	2.2	29	0	16	13	3	14	71	2.5
23	GANTT, Greg	22-17	386:18	17.6	18-42	.429	2-7	.286	5-7	.714	31	68	99	4.5	46	1	8	12	10	19	43	2.0
21	DOWUONA, Ebenezer	28-3	294:03	10.5	21-45	.467	0-0	.000	7-15	.467	20	29	49	1.8	47	0	1	6	25	5	49	1.8
10	PASS, Breon	28-0	201:57	7.2	16-43	.372	5-20	.250	5-5	1.000	5	18	23	0.8	14	1	8	14	1	11	42	1.5
22	SNELL, Jordan	10-0	14:53	1.5	1-3	.333	1-1	1.000	1-2	.500	1	1	2	0.2	0	0	0	1	1	0	4	0.4
12	GRAHAM, Chase	11-0	16:53	1.5	1-7	.143	1-7	.143	0-0	.000	0	3	3	0.3	0	0	0	3	1	2	3	0.3
20	NUNNALLY, Alex	10-0	14:53	1.5	0-1	.000	0-1	.000	0-0	.000	0	2	2	0.2	2	0	0	0	0	0	0	0.0
13	KEATTS, KJ	9-0	12:45	1.4	0-2	.000	0-1	.000	0-0	.000	0	1	1	0.1	2	0	0	3	0	0	0	0.0
Tea	ım										44	39	83					11				
Tot	:al	32	6425		937-2057	.456	273-776	.352	379-527	.719	369	812	1181	36.9	558	13	423	302	149	255	2526	78.9
Op	ponents	32	6425		805-1819	.443	191-604	.316	455-622	.732	293	817	1110	34.7	508	9	362	428	86	163	2256	70.5

Team Statistics

	NCSU	OPF
Scoring	2526	2256
Points per game	78.9	70.5
Scoring margin	+8.4	-
Field goals-att	937-2057	805-1819
Field goal pct	.456	.443
3 point fg-att	273-776	191-604
3-point FG pct	.352	.316
3-pt FG made per game	8.5	6.0
Free throws-att	379-527	455-622
Free throw pct	.719	.732
F-Throws made per game	11.8	14.2
Rebounds	1181	1110
Rebounds per game	36.9	34.7
Rebounding margin	+2.2	-
Assists	423	362
Assists per game	13.2	11.3
Turnovers	302	428
Turnovers per game	9.4	13.4
Turnover margin	+3.9	-
Assist/turnover ratio	1.4	0.8
Steals	255	163
Steals per game	8.0	5.1
Blocks	149	86
Blocks per game	4.7	2.7
Winning streak	1	-
Home win streak	0	-
Attendance	225307	105963
Home games-Avg/Game	17-13253	10-10596
Neutral site-Avg/Game	-	5-5107

Team Results

Date	Opponent		Score	Att.
11/07/2022	Austin Peay	W	99-50	11109
11/11/2022	Campbell	W	73-67	12977
11/15/2022	FIU	W	107-74	9543
11/19/2022	Elon	W	74-63	11351
11/23/2022	vs Kansas	L	74-80	1275
11/24/2022	vs Dayton	W	76-64	613
11/25/2022	vs Butler	w	76-61	385
11/29/2022	William & Mary	W	85-64	10029
12/02/2022	Pittsburgh	L	60-68	12798
12/06/2022	Coppin St.	W	94-72	5500
12/10/2022	at Miami (FL)	L	73-80	4880
12/13/2022	Furman	W	92-73	9996
12/17/2022	vs Vanderbilt	W	70-66	5578
12/22/2022	Louisville	W	76-64	12446
12/30/2022	at Clemson	L	64-78	5969
01/04/2023	Duke	W	84-60	15188
01/07/2023	at Virginia Tech	W	73-69	8925
01/14/2023	Miami (FL)	Wot	83-81	16819
01/17/2023	at Georgia Tech	W	78-66	4242
01/21/2023	at North Carolina	L	69-80	21750
01/24/2023	Notre Dame	w	85-82	15144
01/28/2023	at Wake Forest	W	79-77	11092
02/01/2023	Florida St.	w	94-66	12206
02/04/2023	Georgia Tech	W	72-64	15473
02/07/2023	at Virginia	L	50-63	14070
02/11/2023	at Boston College	W	92-62	6764
02/14/2023	at Syracuse	L	72-75	18957
02/19/2023	North Carolina	W	77-69	19500
02/22/2023	Wake Forest	W	90-74	15728
02/25/2023	Clemson	L	71-96	19500
02/28/2023	at Duke	L	67-71	9314
03/08/2023	vs Virginia Tech	w	97-77	17685





2022-23 NC State Men's Basketball Combined Team Statistics In Conference games

Page 1/1 as of Mar 09, 2023

Game Records

Record	Overall	Home	Away	Neutral
ALL GAMES	12-8	8-2	4-6	0-0
CONFERENCE	12-8	8-2	4-6	0-0
NON-CONFERENCE	0-0	0-0	0-0	0-0

Score by Periods

	Team	1st	2nd	ОТ	тот
l	NC State	717	782	10	1509
	Opponents	676	761	8	1445

	Team	Box	Sco	re
--	------	-----	-----	----

Na	Player				Total		3-Poi	nt	F-Thr	ow		Rebo	ounds	,								
NO.	Player	GP-GS	MIN	AVG	FG-FGA	FG%	3FG-3FGA	3FG%	FT-FTA	FT%	OFF	DEF	TOT	AVG	PF	DQ	Α	то	BLK	STL	PTS	AVG
1	JOINER, Jarkel	20-20	747:16	37.4	120-294	.408	42-123	.341	64-70	.914	18	85	103	5.2	31	0	70	29	1	25	346	17.3
0	SMITH, Terquavion	20-20	670:11	33.5	110-320	.344	52-163	.319	63-88	.716	13	55	68	3.4	45	0	75	36	6	24	335	16.8
30	BURNS JR., D.J.	20-16	532:47	26.6	145-256	.566	0-0	.000	31-55	.564	41	70	111	5.6	64	2	34	42	20	15	321	16.1
14	MORSELL, Casey	20-20	724:55	36.2	78-178	.438	43-114	.377	22-29	.759	28	59	87	4.4	52	3	17	16	17	20	221	11.1
11	MAHORCIC, Dusan	1-1	13:23	13.4	3-4	.750	0-0	.000	3-6	.500	1	2	3	3.0	3	0	1	1	0	1	9	9.0
5	CLARK, Jack	9-4	211:48	23.5	27-65	.415	9-33	.273	10-11	.909	25	40	65	7.2	21	1	16	1	2	9	73	8.1
24	ROSS, Ernest	20-0	246:21	12.3	31-59	.525	4-11	.364	17-30	.567	22	36	58	2.9	42	3	8	8	15	9	83	4.2
23	GANTT, Greg	18-16	339:43	18.9	15-34	.441	2-6	.333	5-7	.714	27	62	89	4.9	43	1	3	11	10	17	37	2.1
4	THOMAS, LJ	18-0	193:52	10.8	13-32	.406	4-12	.333	4-8	.500	10	29	39	2.2	19	0	9	9	2	9	34	1.9
21	DOWUONA, Ebenezer	19-3	237:54	12.5	15-32	.469	0-0	.000	4-8	.500	13	20	33	1.7	35	0	1	4	20	5	34	1.8
10	PASS, Breon	17-0	94:07	5.5	6-18	.333	2-9	.222	2-2	1.000	3	12	15	0.9	6	0	1	3	1	4	16	0.9
22	SNELL, Jordan	3-0	02:54	1.0	0-2	.000	0-0	.000	0-0	.000	0	1	1	0.3	0	0	0	0	0	0	0	0.0
20	NUNNALLY, Alex	3-0	02:54	1.0	0-0	.000	0-0	.000	0-0	.000	0	1	1	0.3	0	0	0	0	0	0	0	0.0
12	GRAHAM, Chase	4-0	04:00	1.0	0-1	.000	0-1	.000	0-0	.000	0	0	0	0.0	0	0	0	1	0	0	0	0.0
13	KEATTS, KJ	3-0	02:54	1.0	0-0	.000	0-0	.000	0-0	.000	0	0	0	0.0	0	0	0	0	0	0	0	0.0
Tea	im										31	20	51					3				
Tot	tal	20	4025		563-1295	.435	158-472	.335	225-314	.717	232	492	724	36.2	361	10	235	164	94	138	1509	75.5
Op	ponents	20	4025		509-1125	.452	113-359	.315	314-413	.760	180	540	720	36.0	314	5	216	243	62	86	1445	72.3

Team Statistics

	NCSU	OPP
Scoring	1509	1445
Points per game	75.5	72.3
Scoring margin	+3.2	-
Field goals-att	563-1295	509-1125
Field goal pct	.435	.452
3 point fg-att	158-472	113-359
3-point FG pct	.335	.315
3-pt FG made per game	7.9	5.7
Free throws-att	225-314	314-413
Free throw pct	.717	.760
F-Throws made per game	11.3	15.7
Rebounds	724	720
Rebounds per game	36.2	36.0
Rebounding margin	+0.2	-
Assists	235	216
Assists per game	11.8	10.8
Turnovers	164	243
Turnovers per game	8.2	12.2
Turnover margin	+4.0	-
Assist/turnover ratio	1.4	0.9
Steals	138	86
Steals per game	6.9	4.3
Blocks	94	62
Blocks per game	4.7	3.1
Winning streak	0	-
Home win streak	0	-
Attendance	154802	105963
Home games-Avg/Game	10-15480	10-10596
Neutral site-Avg/Game	-	0-0

Team Results

Date	Opponent		Score	Att.
12/02/2022	Pittsburgh	L	60-68	12798
12/10/2022	at Miami (FL)	L	73-80	4880
12/22/2022	Louisville	w	76-64	12446
12/30/2022	at Clemson	L	64-78	5969
01/04/2023	Duke	w	84-60	15188
01/07/2023	at Virginia Tech	W	73-69	8925
01/14/2023	Miami (FL)	Wot	83-81	16819
01/17/2023	at Georgia Tech	W	78-66	4242
01/21/2023	at North Carolina	L	69-80	21750
01/24/2023	Notre Dame	w	85-82	15144
01/28/2023	at Wake Forest	w	79-77	11092
02/01/2023	Florida St.	w	94-66	12206
02/04/2023	Georgia Tech	w	72-64	15473
02/07/2023	at Virginia	L	50-63	14070
02/11/2023	at Boston College	w	92-62	6764
02/14/2023	at Syracuse	L	72-75	18957
02/19/2023	North Carolina	w	77-69	19500
02/22/2023	Wake Forest	W	90-74	15728
02/25/2023	Clemson	L	71-96	19500
02/28/2023	at Duke	L	67-71	9314



2022-23 NC STATE MEN'S BASKETBALL TV ROSTER



Terquavion Smith
G · 6-4 · 165 · SO
Greenville, NC



Jarkel Joiner G · 6-1 · 180 · GR Oxford, MS



Isaiah Miranda F · 7-1 · 205 · FR Pawtucket, RI



LJ Thomas
G · 6-2 · 205 · FR
Plant City, FL



Jack Clark G · 6-8 · 200 · GR Cheltenham, PA



Breon Pass
G · 6-1 · 175 · SO
Reidsville, NC



Dusan Mahorcic F · 6-10 · 235 · GR Belgrade, Serbia



Chase Graham G · 6-1 · 180 · SR Raleigh, NC



KJ Keatts G · 5-10 · 155 · FR Cary, NC



Casey Morsell
G · 6-3 · 200 · SR
Ft. Washington, MD



Alex Nunnally
G · 6-2 · 180 · SO
Cary, NC



Ebenezer Dowuona F · 6-11 · 225 · JR Accra, Ghana



Jordan Snell G · 6-2 · 165 · FR Cary, NC



Greg Gantt F · 6-8 · 210 · R-JR Fayetteville, NC



Ernest Ross F · 6-9 · 195 · SO Alachua, FL



30 DJ Burns F · 6-9 · 275 · GR Rock Hill, SC



Kevin Keatts Head Coach Sixth Season



Joel Justus Assistant Coach First Season



Kareem Richardson Assistant Coach First Season



Levi WatkinsAssistant Coach
First Season