# **WOLD STATE MEN'S BASKETBALL**

2 NATIONAL CHAMPIONSHIPS 27 NCAA TOURNAMENT APPEARANCES 17 CONFERENCE CHAMPIONSHIPS 20 ALL AMERICANS

# 🔘 🄰 😗 @PACKMENSBBALL

CLEMSON TIGERS (20-8. 12-5)

Record at Clemson: 238-174 (13th Year)

Overall Record: 405-259 (21st Year)

Head Coach: Brad Brownell

# GAME #30 - SATURDAY, FEB. 25 | 12 PM | PNC ARENA



VS

# #RV/24 NC STATE WOLFPACK (22-7, 12-6)

Head Coach: **Kevin Keatts** Record at NC State: **112-75 (6th Year)** Overall Record: **184-103 (9th Year)** 

# PACK TRACKS

NC State ran its home win streak to 10 games, including eight straight home wins over ACC opponents, with a 90-74 win over Wake Forest Wednesday evening. The Pack shot 67.7 percent in the opening 20 minutes to take a 52-46 lead into the break. The Demon Deacons scored the first basket of the second half, but could never get any closer as NC State stretched the lead out to as many as 18 points in the second half. Jarkel Joiner and DJ Burns combined for 50 points as the duo shot 64.5 percent (20-of-31) from the field. Joiner tied his season-high with 29 points, his second straight game scoring 29 points. The Oxford, Miss., native scored 18 of his 29 points in the first half. Burns scored 21 points, shooting 8-of-11 from the field. Graduate guard Jarkel Joiner - who was named Co-ACC Player of the Week on Monday - has upped his play in the Pack's last four games. He started this stretch off with 26 points, six rebounds and six assists in the win over Boston College on Feb. 11. On Feb. 14, he posted the first triple-double of this career and fifth in NC State history. The Oxford, Miss., native finished with 15 points, a career-high 11 assists and 10 rebounds. In the win over North Carolina last Sunday, he tied his season-high with 29 points. Over the last four games, Joiner is averaging 24.8 points on 52.0 percent shooting, 5.3 rebounds, 5.0 assists and 2.5 steals per game. DJ Burns continued his strong play with his 21-point performance against the Demon Deacons. Over the last eight games, Burns is averaging 18.8 points and shooting 60.9 percent (67-of-110) from the field. Burns leads the ACC in field goal percentage in conference games, shooting 57.4 percent shooting.

# **PROJECTED NC STATE STARTERS**

		<b>VION S</b> So. ■ Gre		
PTS	AST	ST	MPG	
17.9	4.4	I.6	33.9	
		<b>JOINE</b> Gr. <b>–</b> Oxfo		
PTS	REB	AST	MPG	
17.0	4.7	3.6	35.7	
14 C	ASEY N 3 = 200 =	<b>IORSE</b> Sr. ■ Ft. W	<b>LL</b> ashington,	Md.
PTS	REB	FG%	MPG	
12.7	4.6	48.1	34.7	
<b>23 G</b> 6-8	<b>REG G</b> 3 <b>=</b> 210 <b>=</b>	<b>ANTT</b> R-Jr. ■ Fa	yetteville	0
PTS	REB	ST	MPG	
I.7	4.7	0.9	17.8	
<b>30</b> <sup>D</sup>	J BUR ∂ ■ 275 ■	<b>NS</b> Gr. ■ Rocl	Hill, S.C.	7
PTS	REB	FG%	MPG	
12.8	5.0	57.4	22.7	

<u>(based on last game)</u>

**SMITH:** 3rd in ACC in scoring/ranks 4th in 3PT made & steals/8th in assists ... Season-high 33 points vs. Coppin State on 12/6 ... Leads team in in points, assists and steals ... Preseason All-ACC First-Team Selection ... Averaged 16.3 points per game last season ... Upped average to 18.3 points per game in ACC-only games ... Made ACC-best 96 three-pointers.

JOINER: 4th in the ACC in assist-turnover ratio/6th in scoring ... Named ACC POW on 11/28 and 2/20 ... 29 points in win over UNC on 2/19 ... triple-double on 2/14 at Syracuse ... Grad transfer from Ole Miss ... Led Rebels in scoring at 13.2 points per game last season ... played FR/SO seasons at CSU Bakersfield ... 1st-Team All-WAC as S0 ... Career-high 34 points vs. Cal Baptist.

**MORSELL:** 3rd ACC in 3PT% (42.6) and 8th 3PT made per game (2.48) ... Career-high 26 points on career-best 6 threes in win over FIU on 11/15 ... Appeared in 30 games, making 20 starts last season ... Avg. 7.2 points & 3.6 rebounds per game ... Ranked 3rd on the team with 35 three-pointers ... Played FR & S0 seasons at Virginia ... Originally a 4-star, top-75 recruit in Class of 2019.

**GANTT:** Made first start of the season on 1/4 vs. Duke ... Grabbed career-high 10 rebounds in win over Wake Forest on 1/28 ... Tied career-high in steals (3) and blocks (2) in win over Duke on 1/4 ... Was on roster last season, but redshirted due to injuries ... In 2020-21 season, started 7 of 26 games at Providence ... Averaged 4.0 points, 3.1 rebounds and 1.7 assists per game.

**BURNS:** Ranks 3rd in ACC in FG % ... Scored career-high 31 points in win over Wake Forest on 1/28 ... Scored in double figures in 9 of last 10 games ... Double-double in NC State debut (10pts/10reb) vs. Austin Peay on 11/7 ... Transfer from Winthrop ... Big South Conference Player of the Year last season ... Avg. 15 pts/4.5 rebs per game ... Shot 62.6% on FGs ... FG% ranked 9th in

# *2022-23 NC STATE SCHEDULE*

RECOR	D	2	2-7			
ACC			12-6			
Non-Co	nference		<u>10-1</u>			
<u>Home</u>			<u>15-1</u>			
<u>Neutral</u>			3-1			
Road			4-5			
Novembe	r (7-1)					
Nov. 7	Austin Peay	W	, 99-50			
Nov. 11	Campbell	W	, 73-67			
Nov. 15	FIU	W,	107-74			
Nov. 19	Elon	Ŵ	, 74-63			
Nov. 23	vs. #3/3 Kansas-1		,74-80			
Nov. 24	vs. rv/rv Dayton-1		76-64			
Nov. 25	vs. Butler-1		,76-61			
Nov. 29	William & Mary		, 85-64			
Decembe	r (4-3)					
Dec. 2	Pitt	1	, 60-68			
Dec. 6	Coppin State		, 94-72			
Dec. 10	at rv/rv Miami		, 73-80			
Dec. 13	Furman		, 92-73			
Dec. 17	vs. Vanderbilt-2		, 70-66			
Dec. 22	Louisville		, 76-64			
Dec. 30	at Clemson		, 64-78			
January (	6-1)					
Jan. 4	#16/14 Duke	W	, 84-60			
Jan. 7	at #rv/rv Virginia Tech		, 73-69			
Jan. 14	#16 /15 Miami	W, 83-				
Jan. 17	at Georgia Tech		. 78-66			
Jan. 21	at #rv/rv North Carolina		, 69-80			
Jan. 24	Notre Dame		, 85-82			
Jan. 24	at #rv/rv Wake Forest		, 79-77			
Jan. 20		VV	, 13-11			
February		1.47	04.00			
Feb. 1	Florida State		, 94-66			
Feb. 4	Georgia Tech		, 72-64			
Feb. 7	at #8/9 Virginia		, 50-63			
Feb. 11	at Boston College		, 92-62			
Feb. 14	at Syracuse		, 72-75			
Feb. 19	North Carolina		, 77-69			
Feb. 22	Wake Forest		, 90-74			
Feb. 25	Clemson	RSN	12:00			
Feb. 28	at Duke	ESPN	7:00			
March (0-						
Mar 7-11	ACC Tournament	TBD	TBD			
	1 - Battle 4 Atlantis (Paradise Island, Bahamas) 2 - Legends of Basketball Showcase (Chicago, III.)					

#### RSN

Non	
Play-by-Play	Evan Lepler
Analyst	Mike Gminski

# RADIO (WOLFPACK SPORTS NETWORK)

Play-by-Play	Gary Hahn
Analyst	Tony Haynes

# **NC STATE COMMUNICATIONS**

Director/MBB Cor	itact	Craig Hammel
Email/Cell	cwhamme2@ncsu.	edu/317-292-0858
Twitter		@Hammel_Craig

# **OUICK FACTS**

Location	Raleigh, N.C.
Founded	March 7, 1887
Enrollment:	
Nickname:	Wolfpack
Mascot:	Mr. and Ms. WUF
School Colors:	.Red (PMS 186) and White
Conference:	Atlantic Coast
Chancellor:	Dr. Randy Woodson
Athletics Director:	Boo Corrigan
Athletics Dept. Phone:	919-515-2101
<b>Basketball Office Phone:</b>	919-515-3134
Ticket Office Phone:	919-865-1510

# PNC ARENA

Capacity:	
Record at PNC Arena:	
<b>Record at PNC Arena (under Keatts):</b>	66-26 (.717)

# **MEDIA INFORMATION**

Credentials are issued to working members of the media only. Requests should be made online via NC State's application link (https://forms.gle/uefPdwFHcNpQmF228).

Any questions can be sent to Craig Hammel, Director of Athletics Communications.

Head coach Kevin Keatts and select players will regularly conduct media availabilities throughout the season. Email Craig if you'd like to be added to the NC State men's basketball distribution list.

# ACC COACHES WEEKLY ZOOM

ACC head basketball coaches will be featured on nine Monday zooms during the 2022-23 season. The season's first teleconference will take place with all 15 coaches on Monday, January 9, 2023. Each coach will have 10 minutes to make an opening statement and answer questions. Email Andy Fledderjohann (afledder@theacc. org) to receive the weekly zoom link.

Kevin Keatts' ACC Zoom Schedule Monday, Jan. 9 - 10:50 a.m.

Monday, Jan. 16 - 10:50 a.m. Monday, Jan. 23 - 10:40 a.m. Monday, Jan. 30 - 10:50 a.m. Monday, Feb. 6 - 10:40 a.m. Monday, Feb. 13 - 12:10 p.m. Monday, Feb. 20 - 10:40 a.m. Monday, Feb. 27 - 10:40 a.m.

# ATHLETICS COMMUNICATION STAFF



Craig Hammel (Primary) Email: cwhamme2@ncsu.edu Cell: 317-292-0858 Twitter: @Hammel Craig



# NC STATE NUMERICAL ROSTER

No.	Name	Pos.	Class	Ht.	Wt.	Hometown/High School (Previous College)
0	Terquavion Smith	G	So.	6-4	165	Greenville, N.C./Farmville Central
1	Jarkel Joiner	G	Gr.	6-1	180	Abbeville, Miss./Oxford (Ole Miss)
3	Isaiah Miranda	F	Fr.	7-1	205	Pawtucket, R.I./Southern California Academy
4	LJ Thomas	G	Fr.	6-2	205	Plant City, Fla./Bull Durham Prep (N.C.)
5	Jack Clark	G	Gr.	6-8	200	Cheltenham, Pa./Cheltenham (La Salle)
10	Breon Pass	G	So.	6-0	175	Reidsville, N.C./Reidsville
11	Dusan Mahorcic	F	Gr.	6-10	235	Belgrade, Serbia/Notre Dame College Prep (III.) (Utah)
12	Chase Graham	G	Sr.	6-1	180	Raleigh, N.C./Athens Drive
13	KJ Keatts	G	Fr.	5-10	155	Cary, N.C./Grace Christian School
14	Casey Morsell	G	Sr.	6-3	200	Ft. Washington, Md./St. John's College (Virginia)
20	Alex Nunnally	G	So.	6-2	180	Cary, N.C./Cary Academy
21	Ebenezer Dowuona	F	Jr.	6-11	225	Accra, Ghana/The Heritage School (Ga.)
22	Jordan Snell	G	Fr.	6-2	165	Cary, N.C./Panther Creek
23	Greg Gantt	F	R-Jr.	6-8	210	Fayetteville, N.C./Trinity Christian School (Providence)
24	Ernest Ross	F	So.	6-9	195	Alachua, Fla./Santa Fe
30	DJ Burns	F	Gr.	6-9	275	Rock Hill, S.C./York Preparatory Academy (Winthrop)

# **COACHING STAFF**

Head Coach: Kevin Keatts, 6th Season (Marshall '11) Assistant Coach: Joel Justus, 1st Season (UNC-Wilmington '04) Assistant Coach: Kareem Richardson, 1st Season (Evansville '97) Assistant Coach: Levi Watkins, 1st Season (NC State '05) Strength and Conditioning Coach: Pat Murphy, 6th Season (UNC-Wilmington '04) Director of Operations: Steve Snell, 3rd Season (Radford '88) Director of Player Personnel: Anthony Wright, 6th Season (Maine '99) Director of Scouting/Quality Control: John Janovsky, 1st Season (Pittsburgh '04) Video Coordinator: Jackson Hayzlett, 2nd Season (Bowling Green '14) Assistant Director of Operations: Chris Zupko, 3rd Season (Roanoke College '95) Assistant Athletic Trainer: Ron Cooper, 4th Season (Daemen College '13)

# **PRONUNCIATION GUIDE:**

Ebenezer Dowuona (DUH-WANNA) Dusan Mahorcic (DUE-SHAWN MUH-HOR-CHICH) Alex Nunnally (NONE-UH-LEE) Terguavion (TUR-KWAY-VEE-AHN) Smith

# RETURNEES (8)

Ebenezer Dowuona Greg Gantt Chase Graham **Casey Morsell** Alex Nunnally Breon Pass Ernest Ross **Terguavion Smith** 

# NEWCOMERS (8)

DJ Burns Jack Clark Jarkel Joiner KJ Keatts Dusan Mahorcic Isaiah Miranda Jordan Snell I.J Thomas

# **GAME NOTES**



# ACC 2022-22 DDECEACON DOLL

huu gugg-gj pkejehjun p	ULL
School (First-place votes in parentheses)	Points
1. North Carolina (90)	1504
2. Duke (2)	1339
3. Virginia (6)	1310
4. Miami (2)	1138
5. Florida State	1064
6. Notre Dame	971
7. Virginia Tech (1)	921
8. Syracuse	700
9. Wake Forest	672
10. NC State	548
11. Clemson	528
12. Louisville	477
13. Boston College	368
14. Pitt	320
15. Georgia Tech	260

## 2022-23 PRESEASON ALL-ACC FIRST TEAM

Name,School	Votes
Armando Bacot, North Carolina	100
Isaiah Wong, Miami	81
Caleb Love, North Carolina	58
Terquavion Smith, NC State	46
Jeremy Roach, Duke	35

#### PRESEASON ALL-ACC SECOND TEAM

Name,School	Votes
Jayden Gardner, Virginia	32
Dereck Lively II, Duke	19
Justyn Mutts, Virginia Tech	18
PJ Hall, Clemson	17
RJ Davis, North Carolina	14

#### ACC PRESEASON PLAYER OF YEAR

Armando Bacot, North Carolina, 82 Isaiah Wong, Miami, 5 Caleb Love, North Carolina, 4 Jeremy Roach, Duke, 3 PJ Hall, Clemson, 2 RJ Davis, North Carolina, 2 Terquavion Smith, NC State, 1 Hunter Cattoor, Virginia Tech, 1 Dariq Whitehead, Duke, 1

#### ACC PRESEASON FRESHMAN OF YEAR

Dereck Lively II, Duke, 57 Dariq Whitehead, Duke, 25 Tyrese Proctor, Duke, 5 Mark Mitchell, Duke, 3 Tyler Nickel, North Carolina, 2 Jalen Washington, North Carolina, 2 JJ Starling, Notre Dame, 2 Kyle Filipowski, Duke, 2 Prince Aligbe, Boston College, 1 Isaac McKneely, Virginia, 1 Seth Trimble, North Carolina, 1

# SATURDAY STORYLINES

Protecting its home court: NC State enters Saturday with a 15-1 home record. Since the inception of the ACC (1953-54 season), the Pack has only had seven seasons with one home loss or less. The last NC State team to only lose one home game was the 2012-13 team that went 16-1.

The Pack has won eight consecutive ACC home games this season. It's the longest ACC home win streak in the same season in program history. The 1972-73 and 1973-74 NC State teams both went undefeated in home ACC games but there were only six home games in the league schedule in those seasons. Most recently, the 2012-13 team went 8-1 in ACC home games. That NC State team won its first four ACC home games, dropped a one-point contest, 79-78, to 14th-ranked Miami on 2/2/13 and then won its remaining four home games, NC State's 7-1 home record in ACC play this season is the best for NC State since head coach Kevin Keatts' 2017-18 team went 7-2 in home ACC games.

The Pack's 22 wins are the most regular season wins for NC State since the 1987-88 team entered the ACC Tournament with a 23-6 record.

■ NC State's 12 ACC wins this season are tied for the most in a single season in program history. The Pack has previously won 12 ACC games four times. The 1972-73 and 1973-74 teams went 12-0 in ACC action while the 1954-55 and 1958-59 teams went 12-2 in ACC play. A win on Saturday would give NC State its most ACC wins ever in a single season and would clinch that the Pack finish at least six games over .500 in league play. The last time NC State finished six games over .500 in ACC action was when the 2003-04 team went 11-5

The Pack has scored 88 points in the paint in its last two outings (46 vs. North Carolina and 42 vs. Wake Forest). NC State is 20-2 this season when it scores 30 or more points in the paint and just 2-5 if it is held under 30 points in the paint. In the first meeting against the Tigers, Clemson doubled the Pack's points in the paint, outscoring NC State, 36-18, in the paint. It's the second-fewest paint points for NC State this season and the second largest margin the Pack has been outscored in the paint (Virginia held NC State to just 12 paint points, outscoring the Pack, 32-12, in the paint). NC State is 14-0 this season when it has more paint points than its opponent, but is 8-7 when its opponent scores more points in the paint.

Jarkel Joiner has made 40 of his last 41 free throws. For the season, Joiner is shooting 84.3 percent from the foul line and has improved that mark to 90.5% (57-of-63) in ACC games. The Oxford, Miss., native has been even better this season in clutch moments. In the final four minutes of regulation or in overtime, Joiner is shooting 91.7% (44-of-48) from the foul line.

NC State leads the ACC and ranks fourth in NCAA DI in fast break points, averaging 15.9 per game. The Pack had 46 fast break points in its last two wins over North Carolina and Wake Forest. In the earlier meeting this season against Clemson, NC State was limited to just three fast break points (second-fewest this season: 2 vs. Virginia). The Pack is 19-4 this season if it has double-digit fast break points, but just 3-3 if it has less than 10 fast break points.

NC State continues to rank among the nation's leaders in fewest turnovers per game. The Pack averages just 9.6 turnovers per game to rank fifth in NCAA DI. Twice this season NC State has had just two turnovers in a game. In the Pack's last two games, North Carolina and Wake Forest each only had one steal. NC State is 21-2 this season when it has the same number or fewer turnovers than its opponent.

The Pack ranks second in the ACC and 22nd in NCAA DI in blocked shots per game despite not having a single player rank in the top-15 in the ACC in blocks. Ernest Ross lead the team with 26 blocks, but DJ Burns (24), Casey Morsell (22) and Ebenezer Dowuona (21) are right behind him.

In the Pack's wins this season it averages almost double the amount of points off turnovers than in losses. In NC State's 22 wins, it averages to turn opponent's turnovers into 18.4 points. In its seven losses, it only averages 9.3 points off turnovers. NC State is 13-0 this season when it has at least 18 points off of opponent turnovers.

# NC STATE - CLEMSON SERIES

Saturday will be the 163rd all-time meeting between the two programs with NC State leading the series, 104-58.

- NC State is 51-15 all-time against the Tigers in Raleigh.
- Clemson has won four consecutive meetings in the series.

Kevin Keatts has a 4-6 record against Clemson as head coach of NC State, but is 3-1 against the Tigers at PNC Arena.

■ Last Meeting (12/30/22): NC State shot a season-low 30.9 percent in falling to Clemson, 78-64. Terquavion Smith led the Pack with 21 points, including 16 in the second half. Casey Morsell was the only other NC State player to finish in double figures with 13. He scored 10 of his 13 points in the opening half. Jack Clark led NC State with 11 rebounds, but was injured late in the game and missed the Pack's next 10 games, not returning until Feb. 11 at Boston College. DJ Burns had five points, fouling out in just 19 minutes. The five points are the fewest by Burns against an ACC opponent this season.

# DUSAN MAHORCIC OUT INDEFINITELY

Graduate forward Dusan Mahorcic suffered a dislocated right patella in the Dec. 6 win over Coppin State. He had surgery and is out indefinitely. Mahorcic started nine of 10 games for the Pack this season and is averaging 8.7 points and 6.6 rebounds per game. His 64.3 percent field goal shooting leads the team and his 26 offensive rebounds were the most on the team and eighth-most in the ACC at the time of his injury.

# <u>JOINER POSTS FIFTH TRIPLE-DOUBLE IN PROGRAM HISTORY</u>

Graduate guard Jarkel Joiner recorded his first career triple-double and the fifth in program history on Tuesday night at Syracuse. Joiner scored 15 points, passed out a career-high 11 assists and had a season-high 10 rebounds. Tri

ip	le-D	)oubl	es in	NC	State	History	/

Jarkel Joiner	at Syracuse (2/14/23)	15 points, 10 rebounds, 11 assists
Markell Johnson	vs. The Citadel (12/22/19)	11 points, 10 rebounds, 10 assists
Dennis Smith, Jr.	vs. Syracuse (2/1/17)	13 points, 11 rebounds, 15 assists
Dennis Smith, Jr.	vs. Virginia Tech (1/4/17)	27 points, 11 rebounds, 11 assists
Julius Hodge	vs. North Carolina A&T (12/14/02)	11 points, 12 rebounds, 10 assists



NC STATE PLAYER		
(Stats from all stops in		career)
Scoring	Games	Points
Jarkel Joiner DJ Burns	143 119	1964 1498
Terguavion Smith	61	1039
Jack Clark	82	863
Casey Morsell	112	803
Dusan Mahorcic	45	375
Greg Gantt Ebenezer Dowuona	72 65	206 171
Ernest Ross	43	131
Breon Pass	50	86
LJ Thomas	26	69
Chase Graham	35	19
Jordan Snell Alex Nunnally	9 15	4
KJ Keatts	8	0
Rebounds	Games	Rebounds
DJ Burns	119	508
Jarkel Joiner Jack Clark	143 82	497 471
Casey Morsell	112	321
Dusan Mahorcic	45	277
Greg Gantt	72	232
Terquavion Smith	61	232
Ebenezer Dowuona Ernest Ross	65 43	176 97
LJ Thomas	26	60
Breon Pass	50	55
Chase Graham	35	4
Jordan Snell	9	2
Alex Nunnally KJ Keatts	15 8	2
	U	
Assists	Games	Assists
Jarkel Joiner	143	272
Terquavion Smith	61 119	196 135
DJ Burns Jack Clark	82	135
Casey Morsell	112	88
Greg Gantt	72	57
Dusan Mahorcic	45	49
Breon Pass LJ Thomas	50 26	24 16
Ernest Ross	43	9
Ebenezer Dowuona	65	7
Chase Graham	35	0
Alex Nunnally	15	0
Jordan Snell KJ Keatts	9 8	0
	0	0
Steals	Games	Steals
Jarkel Joiner	143	147
Jack Clark Casey Morsell	82 112	99 94
Terguavion Smith	61	88
DJ Burns	119	68
Greg Gantt	72	52
Dusan Mahorcic	45	27
Ebenezer Dowuona Breon Pass	65 50	16 15
Ernest Ross	43	16
LJ Thomas	26	13
Chase Graham	35	5
Alex Nunnally	15	0
Jordan Snell KJ Keatts	9 8	0 0
	U	0
Blocks	Games	Blocks
Ebenezer Dowuona	65	77
DJ Burns Casey Morsell	119 112	71 35
Ernest Ross	43	30
Terguavion Smith	61	27
Jack Clark	82	25
Greg Gantt	72	25
Dusan Mahorcic	45 143	18 12
Jarkel Joiner LJ Thomas	26	3
Breon Pass	50	2
Chase Graham	35	1
Jordan Snoll	Q	1

Jordan Snell

Alex Nunnally

KJ Keatts

9

15

8

1

0

0

# SMITH 4TH-FASTEST ACC PLAYER TO 1000 POINTS IN LAST 25 YEARS

■ Sophomore guard Terquavion Smith is the fourth fastest ACC player to 1,000 career points in the last 25 years. Smith scored his 1,000th career point in his 58th career game (2/11 at Boston College). In the last 25 years the only ACC players to reach 1,000 career points in less games than Smith are a trio of North Carolina players. Tyler Hansbrough scored his 1,000th career point in his 54th game while Rashad McCants and Joseph Forte made it in 56 games.

			NC State	e Career	<b>Scoring List</b>
Rk	Name	Year	GP	<b>Points</b>	
50.	Courtney Fells	2006-09	111	1,060	
51.	Curtis Marshall	1992-96	116	1,052	
	Lakista McCuller	1992-95	111	1,052	
53.	Sidney Lowe	1980-83	120	1,048	
54.	Terquavion Smith	2021-pres.	61	1.039	

# SMITH CLIMBING NC STATE CAREER/SINGLE-SEASON THREE-POINT CHART

■ Sophomore guard Terquavion Smith has moved into 10th place on the program's all-time career threepoint chart. He moved into 10th place in his 58th career game.

		r	VC State	Career Tl	hree-Pointers
Rk	Name	Year	GP	3PTFG	
7.	Lakista McCuller	1991-95	111	197	
8.	Tom Gugliotta	1988-92	112	183	
9.	Curtis Marshall	1991-96	116	179	
10.	<b>Terquavion Smith</b>	2021-pres.	61	177	

■ Smith also has moved into a tie for 10th on the single-season three-pointers made list. Smith hit 96 as a freshman which rank third on the program's single-season list. Rodney Monroe (three times) and Scott Wood (twice) are the only other players in program history who currently have multiple seasons on the program's top-10 chart.

		NC Sta	te Sing	le Seasoi	n Three-Pointers
Rk	Name	Year	GP	3PTFG	
7.	Rodney Monroe	1988-89	31	85	
8.	Rodney Monroe	1989-90	30	84	
9.	Maverick Rowan	2015-16	33	81	
	Terquavion Smith	2022-23	29	81	

# BURNS MAKING MOST OF OPPORTUNITY

DJ Burns has been so dominant in ACC play that it is forgotten that it was Dusan Mahorcic, not DJ Burns that started nine of the first 10 games for NC State this season. Mahorcic dislocated his right patella in the Pack's 10th game of the season (12/6 vs. Coppin State) and since that game Burns has taken off.

	Minutes	Points	FG%	Rebounds	Assists
First 10 Games of Season	16.6	7.4	52.5 (31-59)	3.8 (38)	0.9 (9)
Since Mahorcic was injured (19 Games)	25.4	15.6	58.7 (132-225)	5.7 (108)	1.9 (37)

# MORSELL REINVENTING HIMSELF AS DEADEYE SHOOTER

Senior guard Casey Morsell came to the Pack after two seasons at Virginia. In two years with the Cavaliers, Morsell shot 20.3 percent from three-point range, making 25 treys in 53 career games at Virginia.
 In his first season at NC State, Morsell improved to 35 percent, hitting 35-of-100 threes.

This year, Morsell ranks third in the ACC in three-point percentage at 42.6 percent and is eighth in the conference in three-pointers made per game with an average of 2.48 an outing.

Morsell has made more three-pointers this season (72) than he made in his first three collegiate years combined (60).

■ In 53 career games at UVA, only had three games with multiple three-pointers made. Has now played in 59 games in an NC State uniform and has made multiple three-pointers in 32 of 59 games with the Pack.

# JOINER SAVING HIS BEST FOR LAST

■ Graduate guard Jarkel Joiner has made the most of his fifth and final season of college basketball. The Oxford, Miss., native is averaging career-bests in points (17.0), rebounds (4.7) and assists (3.6) this season. He has already made more free throws this season and had more steals than he has in any prior season and is just two three-pointers away from making the most he has ever made in a single season Joiner has played in 143 career games and has scored 1,964 points, grabbed 497 rebounds and passed out 272 assists.

# JANUARY TO REMEMBER

NC State finished the month of January with a 6-1 (.857) record. It's the best winning percentage in the month of January for NC State since the 1988-89 NC State team went 8-1 (.889) in January 1989.
 NC State also won its first two games in February to extend its streak to eight wins in its last nine ACC games. The last time the Pack had that much success in a nine-game conference stretch was when the 1973-74 team went 12-0 in the ACC on its way to a 30-1 record and the National Championship.

# 2021-22 ACC AWARDS

# 2021-22 ALL-ACC TEAM

#### FIRST TEAM Name,School Points Armando Bacot, North Carolina 380 Alondes Williams, Wake Forest 373 Paolo Banchero, Duke 372 Kameron McGusty, Miami 315 Buddy Boeheim, Syracuse 241 SECOND TEAM Name,School **Points** Keve Aluma, Virginia Tech 192 Dereon Seabron, NC State 166 Wendell Moore Jr., Duke 161 Blake Wesley, Notre Dame 148 Jake LaRavia, Wake Forest 147 THIRD TEAM Name,School Points Dane Goodwin, Notre Dame 131 Mark Williams, Duke 119 Isaiah Wong, Miami 119 Jayden Gardner, Virginia 106 Michael Devoe, Georgia Tech 105 HONORABLE MENTION Points Name,School Caleb Love, North Carolina 84 PJ Hall, Clemson 72 John Hugley, Pitt 54 Charlie Moore, Miami 42 Brady Manek, North Carolina 38 Kihei Clark, Virginia 22 AJ Griffin, Duke 22 Paul Atkinson Jr., Notre Dame 20 Terquavion Smith, NC State 15 Reece Beekman, Virginia 15 ALL-DEFENSIVE TEAM Name,School Votes Mark Williams, Duke 77 Reece Beekman, Virginia 69 Leaky Black, North Carolina 55 Charlie Moore, Miami 45 Wendell Moore Jr., Duke 33 ALL-ROOKIE TEAM Name,School Vo<u>tes</u> Paolo Banchero, Duke 77 Terquavion Smith, NC State 73 Blake Wesley, Notre Dame 72 AJ Griffin, Duke 66 Trevor Keels, Duke 50 ACC PLAYER OF YEAR Alondes Williams, Wake Forest

ACC ROOKIE OF THE YEAR Paolo Banchero, Duke

COACH OF THE YEAR Steve Forbes, Wake Forest

**DEFENSIVE PLAYER OF THE YEAR** Mark Williams, Duke

MOST IMPROVED PLAYER Dereon Seabron, NC State

**SIXTH MAN OF THE YEAR** Matthew Cleveland, Florida State

# **REPLACE THE LEADING SCORER? NOTHING NEW FOR KEATTS**

NC State lost its leading scorer from the previous season as Dereon Seabron and his team-best 17.3 points per game is now in the NBA. The loss of the previous season's leading scorer is nothing new for Keatts though, since he became head coach of the Pack in the spring of 2017 he has to replace the team's leading scorer each season.

-	Replacing Leading Score	r under Keatts
Season	Previous Season Leading Scorer	Leading Scorer That Season
2017-18	Dennis Smith, Jr. (18.1)	Allerik Freeman (16.1)
2018-19	Allerik Freeman (16.1)	Torin Dorn (14.0)
2019-20	Torin Dorn (14.0)	C.J. Bryce (13.3)
2020-21	C.J. Bryce (13.3)	Devon Daniels (16.5)
2021-22	Devon Daniels (16.5)	Dereon Seabron (17.3)
2022-23	Dereon Seabron (17.3)	?

■ As a program, NC State has not had a player repeat as scoring leader since C.J. Leslie led the team in scoring in the 2011-12 and 2012-13 seasons.

• One small caveat, while Dereon Seabron did lead the team in scoring last season at 17.3 points per game, Terquavion Smith led the team in scoring in ACC games. The freshman averaged 18.3 points per game in 20 conference games last season while Seabron averaged 16.0 points per game in league competition.

# **TERQUAVION SMITH NAMED TO FIRST-TEAM PRESEASON ALL-ACC**

■ NC State sophomore guard Terquavion Smith received 46 votes, the fourth-most of any ACC player, to make the preseason All-ACC First Team.

Smith averaged 16.3 points per game last season and led the ACC with 96 three-pointers made. He upped his scoring average to 18.3 points in ACC-only contests last season to rank second in the conference in scoring in league contests.

■ The Greenville, N.C., native is the first NC State player to make the preseason All-ACC First Team since C.J. Leslie was named Preseason ACC Player of the Year prior to the 2012-13 season.

# PACK PICKED 10TH IN THE PRESEASON ACC POLL

NC State was picked to finish 10th in the preseason ACC poll that was released a week after the league's annual ACC Tipoff Event. It's the second-worst preseason slot for the Pack in the Kevin Keatts era, but hope is not lost. The only other time NC State was picked in double digits in the preseason poll under Keatts was in 2017-18. That season, the Pack was selected 12th in the preseason poll, but went 11-7 in the ACC and finished in a tie for third place.

# PACK GOT OLD

■ After last season ended, Kevin Keatts knew one thing immediately that he wanted to change about next year's team ... he wanted to get older. The Pack went out and did that. NC State signed four transfers, all who are college graduates. DJ Burns (Winthrop), Jack Clark (La Salle), Jarkel Joiner (Ole Miss) and Dusan Mahorcic (Utah) all transferred to NC State in the offseason. Last season, the Pack's eight player rotation for a majority of the season was six underclassmen and just two veterans in junior Casey Morsell and senior Jericole Hellems. The Pack's starting lineup in its final game of last season consisted on a senior, junior, two sophomores and a freshman. In NC State's exhibition contest on Wednesday, the Pack's starting lineup was three graduate transfers (Clark, Joiner, Mahorcic), a senior (Morsell) and a sophomore (Smith).

# **NO SHORTAGE OF SCORERS**

NC State only returned one double-digit scorer from last season's team (Terquavion Smith - 16.3 ppg.), but added three players in DJ Burns (15.0 ppg., at Winthrop), Jack Clark (12.0 ppg., at La Salle) and Jarkel Joiner (13.2 ppg., at Ole Miss) who averaged double digits in scoring last season.

The Pack is one of four ACC teams that has four players on its team that averaged double figures last season. Miami, Boston College and Virginia also have four players that averaged in double-digits last season.

# FOUR 30-POINT SCORERS

■ 30-point games are notable enough that NC State lists every 30-point performance in the program's history in the media guide. This year the Pack has four players that have scored 30 or points in a game in their career.

- Terquavion Smith had two 30-point performances last season; 34 at UNC (1/29/22) and 30 at Florida State (3/5/22).
- DJ Burns scored 30 points last season against Mary Baldwin (11/9/21)
- Jack Clark scored 30 points last season vs. Duquesne (3/5/22)
- Jarkel Joiner scored 34 points while a member of the CSU Bakersfield team against

• NC State and Miami are the only teams in the ACC that have four players that have had 30-point performances in their career.

# TOP BENCH SCORING PERFORMANCES UNDER KEVIN KEATTS

Opponents I	Bench Pts	Result	but t
1. USC Upstate (12/22/18)	62	W, 98-71	scor
2. Pitt (1/12/19)	54	W, 86-80	was
3. Maryland Eastern Shore (11/10/18)	) 50	W, 94-49	🔳 Ke
4. The Citadel (12/22/19)	45	W, 83-63	seas
Loyola Maryland (12/28/18)	45	W, 97-64	
6. Western Carolina (12/5/18)	44	W, 100-67	
7. North Carolina (1/8/19)	43	L, 82-90	
8. Saint Peter's (11/20/18)	42	W, 85-57	
9. UNC Asheville (11/13/18)	41	W, 100-49	
Louisville (3/3/18)	41	W, 76-69	
			PA
			■ In
			once
			in 20
			marg
			its o
			113 0
			DE
			■ In
			seco
			turne

# IMPORTANCE OF A DEEP BENCH

Injuries last season robbed the Pack of one of its biggest advantages NC State has enjoyed during the Kevin Keatts era ... scoring off the bench. Keatts first four teams at NC State all averaged over 20 points off the bench, but that number dropped to just 12.7 points per game last season. Coming into last season, NC State had outscored the opponent's bench by 850 points in the first four seasons under Keatts. Last season, NC State's bench was outscored by 231 points.

■ Kevin Keatts teams have accounted for 11 of top-21 NC State bench scoring performances since 1999-2000 season, including the top-3. (see chart to left for best bench performances under Keatts).

	NC State	Bench Scoring	
Season	NC State Bench	Opponent Bench	Margin
2017-18	720 (21.8)	523 (15.8)	+197 (+6.0)
2018-19	1,043 (29.0)	574 (15.9)	+469 (+13.1)
2019-20	661 (20.7)	521 (16.3)	+140 (+4.4)
2020-21	526 (21.0)	482 (19.3)	+44 (+1.8)
2021-22	407 (12.7)	638 (19.9)	-231 (-7.2)

# PACK HAS BEEN ONE OF ACC'S BEST UNDER KEATTS IN TURNOVER MARGIN

■ In five seasons with Kevin Keatts, NC State has finished second three times, third place once and fourth place once in the ACC in turnover margin. The Pack had a +2.64 turnover margin in 2017-18 and a +3.08 turnover margin in 2018-19. Last season, despite its record, NC State still finished in second place in the conference in turnover margin at +2.66. In the Kevin Keatts era, NC State is 95-43 (68.9%) when it has the same or fewer turnovers than its opponent and just 17-31 when it has more turnovers than its opponent.

# **DEFENSIVE PRESSURE UNDER KEATTS**

■ In the first two seasons under Kevin Keatts, the Pack led the ACC in forcing opponent turnovers and ranked second in the ACC in Keatts fourth season. In his third and fifth seasons, the Pack ranked fifth in forcing opponent turnovers. In his first season with NC State in 2017-18, the Pack forced 487 opponent turnovers, an average of 14.8 per game. In 2018-19, NC State forced 560 turnovers, an average of 15.6 per game. The 560 opponent turnovers are the third-most forced turnovers in program history. In the Kevin Keatts era, NC State is 60-19 (75.9%) when it forces an opponent into 15 or more turnovers.

	Associated Press T	op-25 (Week	( 16)	USA	A Today Coaches Po	oll Top-25 (W	eek 16)	NC State in the Polls		Polls
RK	Team	Record	Pts.	RK	Team	Record	Pts.		AP	USA Today
1.	Houston (48)	25-2	1534	1.	Houston (24)	25-2	791	Preseason	-	-
2.	Alabama (7)	23-4	1448	2.	Alabama (6)	23-4	753	Week 2	-	-
3.	Kansas (7)	22-5	1409	3.	UCLA	23-4	716	Week 3	-	-
4.	UCLA	23-4	1363	4.	Kansas (1)	22-5	693	Week 4	-	-
5.	Purdue	24-4	1294	5.	Purdue	24-4	669	Week 5	-	-
6.	Virginia	21-4	1228	6.	Virginia (1)	21-4	638	Week 6	-	-
7.	Arizona	24-4	1213	7.	Arizona	24-4	607	Week 7	-	-
8.	Texas	21-6	1083	8.	Texas	21-6	588	Week 8	-	-
9.	Baylor	20-7	1013	9.	Marquette	21-6	515	Week 9	-	-
10.	Marquette	21-6	968	10.	Baylor	20-7	512	Week 10	RV	-
11.	Tennessee	20-7	887	11.	Miami	22-5	437	Week 11	RV	RV
12.	Gonzaga	23-5	856	12.	Gonzaga	23-5	431	Week 12	RV	RV
13.	Miami	22-5	833	13.	Tennessee	20-7	398	Week 13	RV	RV
14.	Kansas State	20-7	666	14.	Saint Mary's	24-5	349	Week 14	22	22
15.	Saint Mary's	24-5	650	15.	Xavier	20-7	309	Week 15	23	22
16.	Xavier	20-7	563	16.	Kansas State	20-7	299	Week 16	RV	24
17.	Indiana	19-8	539	17.	Indiana	19-8	288			
18.	UConn	20-7	440	18.	Providence	20-7	226			
19.	Creighton	18-9	361	19.	Creighton	18-9	225			
20.	Providence	20-7	350	20.	San Diego State	21-5	180			
21.	Northwestern	20-7	349	21.	Iowa State	17-9	174			
22.	San Diego State	21-5	336	22.	Northwestern	20-7	148			
23.	Iowa State	17-9	309	23.	UConn	20-7	128			
24.	TCU	18-9	162	24.	NC State	21-7	93			
25.	Texas A&M	20-7	125	25.	Texas A&M	20-7	87			

NC STATE IN ACC RANKINGS		TERQUAVION SMITH SHOOTING PROWESS
(Through 2/22/23)		Terquavion Smith enters his sophomore season as one of the top three-point shooters in college basketball.
		■ He led the ACC in three-pointers per game last season at 3.0 per game, knocking down 96 in 32 games. He
Individual		was one of just three power conference players in the NCAA to average three or more three-pointers per game last season. His 96 three-pointers were the second-most by a freshman in NCAA DI last season.
Scoring 3. Terquavion Smith	17.9	■ Smith became the first ACC player to lead the league in three-pointers made as a freshman since Duke's J.J.
6. Jarkel Joiner	17.9	Redick led the conference in the 2002-03 season.
	17.0	Smith upped his shooting in league play, hitting 73 three-pointers in 20 ACC regular season games, an
Rebounding		average of 3.65 made threes per game. Smith hit 13 more three-pointers in ACC play than second place Buddy
9. Jack Clark	7.0	Boeheim of Syracuse. Smith's 96 three-pointers are the third-most in a single-season in program history.
Offensive Rebounding	0.00	SMITH THE PASSER?
13. Jack Clark	2.00	After putting his name in the NBA Draft after last season, one of the things scouts told him they wanted to
Field Goal Percentage		see was Smith's ability to create for others. The Greenville, N.C., native has shown that ability in the preseason.
3. DJ Burns	57.4	Smith had seven assists in the Pack's secret scrimmage against Davidson on Oct. 22 and passed out six assists
15. Jarkel Joiner	43.8	against Lees-McRae in the exhibition contest on Nov. 2. Smith's best assist game last season with six at Pitt.
Free Throw Percentage		<u>BREON PASS PRIMED TO BREAK THROUGH</u>
8. Jarkel Joiner	84.3	Many coaches have said that a player makes their biggest improvement from their freshman to sophomore
		seasons. The thinking behind that is they've now spent a year in a collegiate program and have been around
<b>Three-Point Field Goals Per Game</b> 4. Terguavion Smith	2.79	older players that have shown and taught them what it takes to be successful in a college program. In Breon Pass' case, this past year marked the first time in his life that he was solely focused on basketball.
8. Casey Morsell	2.75	Pass was a two-sport start at Reidsville (N.C.) high school. He was a four-star recruit in both basketball and
	2.40	football and had numerous Power-5 offers to play wide receiver in college. He was named the 2021 N.C. High
Three-Point Field Goals Percentage		School Athletic Association Male Athlete of the Year for his prowess in both sports.
3. Casey Morsell	42.6	Pass played his last official football game on May 8, 2021 when he caught five passes for 88 yards and two
22. Jarkel Joiner	34.8	touchdowns to be named Most Outstanding Offensive Player as he helped lead Reidsville to the 2A State
25. Terquavion Smith	33.5	Championship. ■ Since May 8, 2021, it has been all basketball for Pass. He appeared in just 25 games and averaged 2.2 points
Assists		last season, but Pass has shown significant improvement in the offseason and has set himself up to likely be the
8. Terguavion Smith	4.4	first guard off the bench for NC State.
13. Jarkel Joiner	3.6	
		GANTT AND ROSS HEALTHY FOR THE PACK
Assist/Turnover Ratio		It was a tough season last year for two frontcourt players that figure to have big roles for the Pack frontcourt
4. Jarkel Joiner	2.34	this season.
9. Terquavion Smith	1.94	After two years at Providence, Greg Gantt transferred to NC State in the summer of 2021, but the Fayetteville, N.C., native could never get healthy and missed the entire 2021-22 season with injury.
Steals		Ernest Ross was a freshman last season, who was coming on in early January, he played pivotal minutes late
2. Jack Clark	1.74	in the Pack's road wins at Virginia Tech and at Louisville, but was lost for the season with a broken ankle he
4. Terquavion Smith	1.59	suffered between the Pack's win at Louisville and its game at Duke.
13. Jarkel Joiner	1.34	The duo is back though and both showed flashes of what they can be in the Pack's exhibition win over
		Lees-McRae on Nov. 2. Gantt had two dunks while Ross scored 12 points on 6-of-7 shooting and added seven rebounds, including five offensive boards.
Minutes Played	25.7	
4. Jarkel Joiner 7. Casey Morsell	35.7 34.7	NEW FACES ON THE BENCH
14. Terguavion Smith	33.9	NC State head coach Kevin Keatts has an entirely new coaching staff on the bench with him this season. The
		Pack replaced all three assistant coaches from last season.
Team		Levi Watkins: The former Pack player and staff member returned to NC State this offseason as an assistant
Category Rank		coach. Watkins played at NC State from 2001-05 and immediately joined the coaching staff at the conclusion of his career. He was a video coordinator for three years and director of operations for four years at NC State
Scoring Offense 2nd Scoring Defense 5th	79.0	before leaving the Pack to become an assistant coach at Buffalo, Arizona State and Ole Miss.
Scoring Defense 5th Scoring Margin 1st	69.4 <b>+9.6</b>	Kareem Richardson: The former Kansas City head coach is the only assistant coach that has worked with
Free Throw % 13th	72.1	Keatts before. Richardson and Keatts were both assistant coaches at Louisville for the 2012-13 season. Rich-
Field Goal % 6th	45.4	ardson was the head coach at Kansas City from 2013-19 and was an assistant coach at Clemson last season.
Field Goal % Defense 9th	43.7	■ Joel Justus: The North Carolina native joined the Pack in June as an assistant coach. Justus grew up in
3-Point FG Made/Game 4th	8.5	Winston-Salem and played collegiately for UNCW. A long-time assistant coach at Kentucky, Justus comes to NC State after one season as an assistant coach at Arizona State.
3-Point FG % 9th	35.1	
Offensive Rebounds/Game 3rd Rebounding Margin 4th	11.6 +2.6	
Defensive Rebound % 6th	+2.0	PACK TO HONOR 40TH ANNIVERSARY OF 83 CHAMPIONSHIP
Offensive Rebound % 3rd	31.2	NC State will honor the 40th anniversary of the 1983 National Championship team throughout the 2022-
Blocked Shots 2nd	4.8	23 men's basketball season.
Assists 10th	13.4	The Pack will wear special Adidas 1983 throwback uniforms for NC State's annual Heritage Game at
Steals 1st	8.3	Reynolds Coliseum on Tuesday, Dec. 6 against Coppin State and on Wednesday, Feb. 22 when the Pack
Turnovers 3rd	9.6	hosts Wake Forest at PNC Arena. The game in February against Wake Forest will serve as a reunion for
Forcing Turnovers 1st Turnover Margin 1st	13.6 +4.0	the members of the 1983 championship team. The Feb. 22 date was chosen by members of the 1983 team
iainovoi maigili 15t	77.0	as it allowed the most former players to be able to attend.



+4.0 as it allowed the most former players to be able to attend.

3rd

1.40

Assist/Turnover Ratio

# **GAME NOTES**

NC State's Record When
At Home 15-1
On the Road4-5
Neutral
Day Game
Night Game (after 6 p.m.)15-3
Lead at Halftime19-1
Trail at Halftime
Tied at Halftime
Scores 100+ Points
Scores 90+ Points
Scores 70+ Points
Scores 60+ Points
Scores less than 60 Points0-1
Opponent scores 100+ Points
Opponent scores 90+ Points
Opponent scores 80+ Points2-3 Opponent scores 70+ Points7-5
Opponent scores 60+ Points
Opponent scores less than 60 Points
Games decided by 1 point
Games decided by 1 point Games decided by 5 points or less
Games decided by 6-9 points
Games decided by 10-19 points
Games decided by more than 20 points
Leads with 5 minutes to play20-0
Trails with 5 minutes to play1-5
Tied with 5 minutes to play1-2
Shoots 50% or better6-0
Shoots between 40-49%
Shoots under 40%0-4
Opponent shoots 50% or better
Opponent shoots between 40-49%         10-6           Opponent shoots under 40%         7-1
Shoots 30% or better from 3-point
Shoots under 30% from 3-point5-5 Opponent shoots 30% or better from 3-point12-4
Opponent shoots under 30% from 3-point
Shoots 70% or better from the FT line
Shoots under 60% from the FT line
Opponent shoots 70% or better from the FT line 10-7
Opponent shoots between 60-69% from the FT line 6-0
Opponent shoots under 60% from the FT line
Commits 15 or more turnovers3-0
Commits fewer than 15 turnovers
Forces 15+ turnovers12-0 Forces fewer than 15 turnovers9-7
Has fewer or same number of turnovers
Outrebounds opponent
Outrebounded by opponent4-4 Ties opponents in rebounding1-0
November
December
February
March
Monday
Tuesday
Wednesday
Thursday
Friday2-2 Saturday
Saturday
,

Opponent		Sta	arting Lineups			Resul
Austin Peay	Joiner	Smith	Morsell	Clark	Mahorcic	W, 99-50
Campbell	Joiner	Smith	Morsell	Clark	Mahorcic	W, 73-67
FIU	Joiner	Smith	Morsell	Clark	Mahorcic	W, 107-74
Elon	Joiner	Smith	Morsell	Clark	Mahorcic	W, 74-6
vs. Kansas	Joiner	Smith	Morsell	Clark	Mahorcic	L, 74-8
vs. Dayton	Joiner	Smith	Morsell	Clark	Mahorcic	W, 76-6
vs. Butler	Joiner	Smith	Morsell	Clark	Mahorcic	W, 76-6
William & Mary	Joiner	Smith	Morsell	Clark	Burns	W, 85-64
Pitt	Joiner	Smith	Morsell	Clark	Mahorcic	L, 60-6
Coppin State	Joiner	Smith	Morsell	Clark	Mahorcic	W, 94-7
at Miami	Joiner	Smith	Morsell	Clark	Burns	L, 73-8
Furman	Joiner	Smith	Morsell	Clark	Burns	W, 93-7
/s. Vanderbilt	Joiner	Smith	Morsell	Clark	Burns	W, 70-6
ouisville	Joiner	Smith	Morsell	Clark	Burns	W, 76-6
at Clemson	Joiner	Smith	Morsell	Clark	Burns	L, 64-7
Duke	Joiner	Smith	Morsell	Gantt	Dowuona	W, 84-6
at Virginia Tech	Joiner	Smith	Morsell	Gantt	Dowuona	W, 73-6
Viami	Joiner	Smith	Morsell	Gantt	Dowuona	W, 83-81 (OT
at Georgia Tech	Joiner	Smith	Morsell	Gantt	Burns	W, 78-6
at North Carolina	Joiner	Smith	Morsell	Gantt	Burns	L, 69-8
Notre Dame	Joiner	Smith	Morsell	Gantt	Burns	W, 85-8
at Wake Forest	Joiner	Smith	Morsell	Gantt	Burns	W, 79-7
Florida State	Joiner	Smith	Morsell	Gantt	Burns	W, 94-6
Georgia Tech	Joiner	Smith	Morsell	Gantt	Burns	W,72-6
at Virginia	Joiner	Smith	Morsell	Gantt	Burns	L, 50-6
at Boston College	Joiner	Smith	Morsell	Gantt	Burns	W, 92-6
at Syracuse	Joiner	Smith	Morsell	Gantt	Burns	L, 72-7
North Carolina	Joiner	Smith	Morsell	Gantt	Burns	W, 77-6
Wake Forest	Joiner	Smith	Morsell	Gantt	Burns	W, 90-7

Starting Lineups W-L

Burns, Gantt, Joiner, Morsell, Smith Clark, Joiner, Mahorcic, Morsell, Smith Burns, Clark, Joiner, Morsell, Smith Dowuona, Gantt, Joiner, Morsell, Smith

8-3 7-2 4-2 3-0

Margin of	f Victo	ry/Def	eat										
1	2	3	4	5	6	7	8	9	10	11-15	16-19	20-24	25+
Wins -	· 1	1	2	-	1	-	2	-	-	5	2	4	4
Losses -	· -	1	-	-	1	1	1	-	-	3	-	-	-
Most First I	lalf Poi	nts						Most	Secon	d Half Po	ints		
NC State	57	vs. I	=IU (11,	/15/22)				NC St	tate	50	2x; last v	rs. FIU (11	/15/22)
Opponents	46	Wal	ke Fore	st (2/2	2/23)			Орро	nents	50	Clemson	(12/30/22	2)
Fewest Firs	t Half P	oints						Fewe	st Sec	ond Half	Points		
NC State	20	at V	irginia	(2/7/23	3)			NC St	tate	30	2x; last a	t Virginia	(2/7/23)
Opponents	21	Aus	tin Pea	iy (11/7	7/22)			Орро	nents	28	2x; last b	oy Wake F	orest (2/22/23)
Largest Hal	ftime Le	ad						Large	st Ma	rgin of Vi	ctory		
NC State	28	vs. /	Austin	Peay (	11/7/22	2)		NC S	tate	49	vs. Austi	n Peay (1	1/7/22)
Opponents	14	Virg	inia (2/	7/23)				Орро	nents	14	Clemson	(12/30/22	2)
How Score	d First P	oints						Score	ed Firs	t Point			
Three-Poin	ter	12						Terqu	avion	Smith	12		
Layup		6						DJ Bi	urns		6		
Jumper		6						Jack	0.0		4		
Free Throw		2							l Joine		3		
Hook Shot		2								owuona	1		
Dunk		1							Gantt		1		
								2 4 0 4	n Mah v Mors	0.0.0	1		

# INDIVIDUAL POINTS-REBOUNDS-ASSISTS

INDIVIDUAL	- ruin	I J-NE	DUUNUJ	njji	313										
	DJ	Jack	Ebenezer	Greg	Chase	Jarkel	KJ	Dusan	Casey	Alex	Breon	Ernest	Terquavion	Jordan	LJ
	Burns	Clark	Dowuona	Gantt	Graham	Joiner	Keatts	Mahorcic	Morsell	Nunnally	Pass	Ross	Smith	Snell	<u>Thomas</u>
Austin Peay	10-10-0	15-7-2	0-1-0	DNP	3-1-0	18-3-8	0-0-0	8-5-0	10-3-3	0-1-0	0-0-1	6-1-0	26-3-5	3-0-0	0-1-1
Campbell	4-2-2	10-10-3	2-1-0	DNP	DNP	17-6-3	DNP	9-4-0	8-5-0	DNP	2-0-1	2-2-0	19-2-6	DNP	DNP
FIU	3-4-1	2-0-1	0-2-0	0-3-1	0-1-0	26-3-5	DNP	12-8-1	26-4-0	0-0-0	7-1-4	4-5-0	15-4-6	0-0-0	12-2-2
Elon	4-0-1	21-10-2	DNP	DNP	DNP	7-3-4	DNP	9-13-0	15-7-1	DNP	0-0-0	2-0-0	16-1-5	DNP	0-5-2
vs. Kansas	8-5-0	5-3-0	DNP	DNP	DNP	17-7-0	DNP	4-9-2	21-8-2	DNP	0-1-1	0-0-0	19-3-3	DNP	DNP
vs. Dayton	10-2-1	10-9-1	0-0-0	DNP	0-0-0	27-3-0	0-0-0	9-4-0	8-6-3	0-0-0	DNP	1-1-1	11-3-6	0-0-0	0-1-0
vs. Butler	14-3-1	10-8-0	DNP	DNP	DNP	15-2-3	DNP	13-6-1	8-3-1	DNP	4-0-0	2-3-0	10-5-5	DNP	0-1-2
William & Mary	2-3-1	12-6-1	0-1-0	2-3-0	0-0-0	11-4-6	0-0-0	12-9-3	23-3-0	0-0-0	0-3-0	2-1-0	13-5-7	1-0-0	7-3-0
Pitt	13-6-0	2-9-1	0-0-0	3-4-0	DNP	1-6-2	DNP	9-3-1	9-2-1	DNP	DNP	3-0-0	15-6-4	DNP	5-1-0
Coppin State	6-3-2	3-10-5	1-0-0	DNP	0-1-0	29-5-1	0-1-0	2-5-4	7-5-2	0-0-0	3-2-0	8-1-0	33-5-7	0-0-0	2-2-0
at Miami	16-8-2	3-5-1	0-0-1	0-4-0	DNP	26-4-4	DNP	INJ	7-2-0	DNP	0-0-0	2-5-1	19-4-7	DNP	DNP
Furman	7-5-2	15-4-2	1-5-0	0-2-1	0-0-0	10-4-6	0-0-0	INJ	17-3-0	0-0-0	4-1-0	0-3-0	24-5-5	0-1-0	14-5-0
vs. Vanderbilt	18-9-3	7-8-0	0-1-0	DNP	DNP	12-5-2	DNP	INJ	15-3-1	DNP	0-0-0	2-3-0	16-4-5	DNP	0-3-0
Louisville	17-5-1	14-9-6	2-2-0	DNP	DNP	13-2-2	DNP	INJ	15-6-0	DNP	DNP	0-1-0	14-2-5	DNP	1-2-3
at Clemson	5-6-0	7-11-3	9-2-0	DNP	DNP	6-4-5	DNP	INJ	13-7-0	DNP	0-1-0	3-1-0	21-3-3	DNP	0-1-0
Duke	18-1-1	INJ	4-4-0	4-5-1	0-0-0	21-6-9	0-0-0	INJ	8-10-0	0-0-0	2-0-0	0-2-0	24-2-0	0-0-0	3-4-3
at Virginia Tech	10-3-1	INJ	2-4-0	1-9-1	DNP	21-8-0	DNP	INJ	15-3-2	DNP	0-2-0	0-0-0	22-5-3	DNP	2-3-0
Miami	13-9-7	INJ	2-1-0	7-6-0	DNP	11-3-3	DNP	INJ	8-1-2	DNP	0-0-0	17-9-0	20-3-2	DNP	5-3-0
at Georgia Tech	10-6-3	INJ	DNP	2-5-0	DNP	19-8-3	DNP	INJ	12-9-1	DNP	0-1-0	8-2-3	25-3-5	DNP	2-2-0
at North Carolina	18-3-0	INJ	2-1-0	0-5-0	DNP	18-4-3	DNP	INJ	12-3-0	DNP	0-0-0	7-4-1	12-1-1	DNP	0-4-1
Notre Dame	14-4-3	INJ	7-1-0	0-2-0	DNP	28-6-1	DNP	INJ	11-3-1	DNP	2-3-0	6-3-1	17-3-6	DNP	0-2-1
at Wake Forest	31-9-1	INJ	0-0-0	0-10-1	DNP	17-3-4	DNP	INJ	7-2-0	DNP	0-0-0	3-6-0	16-2-1	DNP	5-4-0
Florida State	15-4-3	INJ	4-4-0	5-6-0	0-0-0	14-5-2	0-0-0	INJ	10-7-2	0-1-0	3-2-0	4-2-0	32-5-3	0-0-0	7-2-0
Georgia Tech	24-8-2	INJ	0-0-0	5-4-0	DNP	5-4-1	DNP	INJ	17-5-1	DNP	0-2-0	16-7-0	5-3-10	DNP	0-1-0
at Virginia	8-6-1	INJ	0-6-0	0-9-0	DNP	5-6-6	DNP	INJ	18-3-1	DNP	0-0-0	0-3-0	19-2-4	DNP	0-0-0
at Boston College	18-10-1	6-4-1	0-1-0	2-4-0	0-0-0	26-6-6	0-0-0	INJ	16-3-1	0-0-0	0-1-0	5-1-0	17-1-6	0-1-0	2-5-0
at Syracuse	15-3-4	15-8-1	2-2-0	0-3-0	DNP	15-10-11	DNP	INJ	9-5-2	DNP	0-1-0	2-1-0	14-7-3	DNP	0-1-0
North Carolina	18-3-1	6-8-2	0-3-0	0-2-0	DNP	29-1-1	DNP	INJ	12-7-1	DNP	DNP	0-3-1	12-4-3	DNP	0-0-0
Wake Forest	21-6-1	7-3-1	0-0-0	2-3-0	DNP	29-4-2	DNP	INJ	10-4-1	DNP	3-0-0	3-4-1	13-4-3	DNP	2-2-1

Points Leader*	Season	Career	Blocks Leader*	Season	Career	10+ Rebounds	Season	Career
Terquavion Smith	12	23	Ebenezer Dowuona	8	26	Jack Clark	3	7
Jarkel Joiner	10	10	Ernest Ross	11	11	Dusan Mahorcic	1	5
DJ Burns	6	6	Terguavion Smith	1	10	Jarkel Joiner	1	3
Casey Morsell	3	4	DJ Burns	8	8	DJ Burns	2	3
Jack Clark	2	2	Casey Morsell	6	7	Greg Gantt	1	1
			Jack Clark	2	2	Casey Morsell	1	1
Rebounds Leader*	Season	Career	Dusan Mahorcic	2	2			
DJ Burns	8	8	Greg Gantt	1	1	20+ Rebounds	Season	Career
Jack Clark	8	8	Breon Pass	1	1			
Casev Morsell	3	6	LJ Thomas	1	1	10+ Assists	Season	Career
Ebenezer Dowuona	1	4		•		Jarkel Joiner	1	1
Greg Gantt	4	4	10+ Points	Season	Career	Terquavion Smith	1	1
Dusan Mahorcic	4	4	Jarkel Joiner	24	92	forquation official	•	
Terguavion Smith	1	4	DJ Burns	20	73	Double-Doubles	Season	Career
Jarkel Joiner	2	2	Terguavion Smith	28	51	Jack Clark	2	5
Ernest Ross	1	1	Jack Clark	9	41	DJ Burns	2	3
LJ Thomas	1	1	Casey Morsell	19	32	Dusan Mahorcic	2	2
	1		Dusan Mahorcic	3	17	Jarkel Joiner	1	2
Assists Leader*	Season	Career	Ebenezer Dowuona	5	2	Sarkersonner	1	2
Terquavion Smith	19	27	Ernest Ross	2	2	Triple-Doubles	Season	Career
Jarkel Joiner	9	9	LJ Thomas	2	2	Jarkel Joiner	3645011	2
	2	2	LJ IIIUIIIdS	2	Z	Jarker Julier	I	Z
DJ Burns Jack Clark	2 1	2	20+ Points	Season	Career	Free Throws in Fina		of 2nd Holf /9
	I	1	Jarkel Joiner			OT)	14 winutes	or zhu nair (o
Ebenezer Dowuona		1		10	33	- /		4 000
Breon Pass		I	Terquavion Smith	9	22	Breon Pass	2-2	1.000
	•	•	DJ Burns	3	15	LJ Thomas	2-2	1.000
								017
Steals Leader*	Season	Career	Jack Clark	I	5	Jarkel Joiner	44-48	.917
<b>Terquavion Smith</b>	12	24	Casey Morsell	3	5	Jarkel Joiner Jack Clark	44-48 5-6	.917 .833
Terquavion Smith Casey Morsell	12 8	24 15		3		Jack Clark	5-6	.833
Terquavion Smith Casey Morsell Jack Clark	12 8 11	24 15 11	Casey Morsell Dusan Mahorcic	-	4 1	Jack Clark Ernest Ross	5-6 10-14	.833 .714
Terquavion Smith Casey Morsell Jack Clark Ebenezer Dowuona	12 8 11 3	24 15 11 7	Casey Morsell Dusan Mahorcic 30+ Points	Season	4 1 Career	Jack Clark Ernest Ross Terquavion Smith	5-6 10-14 15-25	.833 .714 .600
Terquavion Smith Casey Morsell Jack Clark Ebenezer Dowuona Jarkel Joiner	12 8 11 3 7	24 15 11 7 7	Casey Morsell Dusan Mahorcic <b>30+ Points</b> Terquavion Smith	-	4 1 Career 4	Jack Clark Ernest Ross Terquavion Smith DJ Burns	5-6 10-14 15-25 10-17	.833 .714 .600 .588
Terquavion Smith Casey Morsell Jack Clark Ebenezer Dowuona Jarkel Joiner DJ Burns	12 8 11 3 7 6	24 15 11 7 7 6	Casey Morsell Dusan Mahorcic <b>30+ Points</b> Terquavion Smith DJ Burns	Season	4 1 <b>Career</b> 4 2	Jack Clark Ernest Ross Terquavion Smith DJ Burns Dusan Mahorcic	5-6 10-14 15-25 10-17 1-2	.833 .714 .600 .588 .500
Terquavion Smith Casey Morsell Jack Clark Ebenezer Dowuona Jarkel Joiner DJ Burns Greg Gantt	12 8 11 3 7 6 3	24 15 11 7 6 3	Casey Morsell Dusan Mahorcic <b>30+ Points</b> Terquavion Smith DJ Burns Jarkel Joiner	Season	4 1 Career 4	Jack Clark Ernest Ross Terquavion Smith DJ Burns Dusan Mahorcic Greg Gantt	5-6 10-14 15-25 10-17 1-2 1-2	.833 .714 .600 .588 .500 .500
Terquavion Smith Casey Morsell Jack Clark Ebenezer Dowuona Jarkel Joiner DJ Burns Greg Gantt Ernest Ross	12 8 11 3 7 6 3 3	24 15 11 7 6 3 3	Casey Morsell Dusan Mahorcic <b>30+ Points</b> Terquavion Smith DJ Burns	Season	4 1 <b>Career</b> 4 2	Jack Clark Ernest Ross Terquavion Smith DJ Burns Dusan Mahorcic	5-6 10-14 15-25 10-17 1-2 1-2 1-2 1-2	.833 .714 .600 .588 .500
Terquavion Smith Casey Morsell Jack Clark Ebenezer Dowuona Jarkel Joiner DJ Burns Greg Gantt	12 8 11 3 7 6 3	24 15 11 7 6 3	Casey Morsell Dusan Mahorcic <b>30+ Points</b> Terquavion Smith DJ Burns Jarkel Joiner	Season	4 1 <b>Career</b> 4 2	Jack Clark Ernest Ross Terquavion Smith DJ Burns Dusan Mahorcic Greg Gantt	5-6 10-14 15-25 10-17 1-2 1-2	.833 .714 .600 .588 .500 .500

#### NC STATE GAME-BY-GAME LEADERS **OPPONENT** RESULT REBOUNDS ASSISTS STEALS BLOCKS POINTS **Austin Peay** W, 99-50 Terquavion Smith - 26 Jack Clark - 3 Jack Clark -2 DJ Burns - 10 Jarkel Joiner - 8 Casey Morsell - 3 W, 73-67 DJ Burns - 2 **Terquavion Smith - 19 Campbell** Jack Clark - 10 **Terguavion Smith - 6** Jack Clark - 5 W, 107-74 Jarkel Joiner - 26 Dusan Mahorcic - 8 Terquavion Smith - 6 **Terquavion Smith - 6** Ernest Ross - 3 FIU Casey Morsell - 26 W, 74-63 Elon Jack Clark - 21 Dusan Mahorcic - 13 Terquavion Smith - 5 Jack Clark - 2 Dusan Mahorcic - 2 Terquavion Smith - 2 Dusan Mahorcic - 9 Terquavion Smith - 3 vs. Kansas L, 74-80 Casey Morsell - 21 Jarkel Joiner - 2 **Terguavion Smith - 2** Dusan Mahorcic - 2 Casey Morsell - 2 vs. Dayton W, 76-64 Jarkel Joiner - 27 Jack Clark - 9 **Terquavion Smith - 6** Jack Clark - 2 Dusan Mahorcic - 2 Jarkel Joiner - 2 Casey Morsell - 2 vs. Butler W, 76-61 Jarkel Joiner - 15 Jack Clark - 8 Terquavion Smith - 5 <u> Jack Clark - 3</u> Ernest Ross - 2 William & Mary W, 85-64 Casey Morsell - 23 Terguavion Smith - 7 Jack Clark - 3 Ernest Ross - 2 Dusan Mahorcic - 9 Jarkel Joiner - 3 L, 60-68 Terquavion Smith - 15 Jack Clark - 9 Terquavion Smith - 4 Terquavion Smith - 2 Jack Clark - 2 Pitt **Coppin State** W, 94-72 Terquavion Smith - 33 Jack Clark - 10 Terquavion Smith - 7 Jack Clark - 3 DJ Burns - 2 Ernest Ross - 2 at Miami L, 73-80 Jarkel Joiner - 26 DJ Burns - 8 **Terguavion Smith - 7** DJ Burns - 1 DJ Burns - 2 Jack Clark - 1 Ebenezer Dowuona - 1 Terquavion Smith - 1 DJ Burns - 5 Jarkel Joiner - 6 Ernest Ross - 2 Furman W, 93-72 **Terguavion Smith - 24** LJ Thomas - 4 Ebenezer Dowuona - 5 **Terguavion Smith - 5** LJ Thomas - 5 W, 70-66 DJ Burns - 18 DJ Burns - 9 Terquavion Smith - 3 Ebenezer Dowuona - 2 vs. Vanderbilt Terquavion Smith - 5 Louisville W, 76-64 DJ Burns - 17 Jack Clark - 9 Jack Clark - 6 DJ Burns - 1 DJ Burns - 1 Jack Clark - 1 Ebenezer Dowuona - 1 Casey Morsell - 1 Ebenezer Dowuona - 1 Casey Morsell - 1 Terquavion Smith - 1 . LJ Thomas - 1 at Clemson L, 64-78 **Terguavion Smith - 21** Jack Clark - 11 Jarkel Joiner - 5 DJ Burns - 1 DJ Burns - 1 Jack Clark - 1 Casey Morsell - 1 Casey Morsell - 1 Breon Pass - 1 Ernest Ross - 1 Duke W, 84-60 Terguavion Smith - 24 Casey Morsell - 10 Jarkel Joiner - 9 Greg Gantt - 3 DJ Burns - 4 **Terquavion Smith - 3** at Virginia Tech Ebenezer Dowuona - 1 W, 73-69 **Terguavion Smith - 22** Greg Gantt - 9 Terquavion Smith - 3 Terquavion Smith - 3 Greg Gantt - 1 Casey Morsell - 1 Miami W, 83-81 **Terquavion Smith -20** DJ Burns - 9 DJ Burns - 7 Casey Morsell - 2 DJ Burns - 2 Terquavion Smith - 2 Ernest Ross - 9 LJ Thomas - 2 Terquavion Smith - 25 Casey Morsell - 3 at Georgia Tech W, 78-66 Casey Morsell - 9 **Terguavion Smith - 5** Ernest Ross - 2 Greg Gantt - 5 DJ Burns - 1 at North Carolina L, 69-80 DJ Burns - 18 Jarkel Joiner - 3 DJ Burns - 1 Ebenezer Dowuona - 1 Ebenezer Dowuona - 1 Greg Gantt - 1 Ernest Ross - 1 Jarkel Joiner - 1 Ernest Ross - 1 **Notre Dame** W, 85-82 Jarkel Joiner - 28 <u> Jarkel Joiner - 6</u> Terquavion Smith - 6 Terquavion Smith - 3 Ebenezer Dowuona - 3 Jarkel Joiner - 4 Ebenezer Dowuona - 3 at Wake Forest W, 79-77 DJ Burns - 31 Greg Gantt - 10 DJ Burns - 2 Terguavion Smith - 32 Casey Morsell - 1 **Florida State** W, 94-66 Casey Morsell - 7 DJ Burns - 3 Greg Gantt - 3 . <u>Ernest Ross - 1</u> Terquavion Smith - 3 **Georgia Tech** W, 72-64 DJ Burns - 24 DJ Burns - 8 Terquavion Smith - 10 Casey Morsell - 3 Ernest Ross - 2 at Virginia L, 50-63 **Terquavion Smith - 19** Greg Gantt - 9 <u> Jarkel Joiner - 6</u> Terquavion Smith - 2 Ebenezer Dowuona - 5 at Boston College W, 92-62 Jarkel Joiner - 26 DJ Burns - 10 Jarkel Joiner - 6 Jarkel Joiner - 5 Casey Morsell - 2 **Terguavion Smith - 6** Ernest Ross - 2 L, 72-75 DJ Burns - 15 Jarkel Joiner - 10 Jarkel Joiner - 3 Ebenezer Dowuona - 2 at Syracuse Jarkel Joiner - 11 Jack Clark - 15 Jarkel Joiner - 15 Casey Morsell - 2 **North Carolina** W, 77-69 Jarkel Joiner - 29 Jack Clark - 8 **Terguavion Smith - 3** Ernest Ross - 2 Terquavion Smith - 2 Wake Forest W, 90-74 Ernest Ross - 2 Jarkel Joiner - 29 DJ Burns - 6 **Terguavion Smith - 3** DJ Burns - 2 Jack Clark - 2 <u> Jarkel Joiner - 2</u>

# **GAME NOTES**

# TEAM GAME-BY-GAME STATS

DATE         RESULT         F6-A         PCT         37-2         28         0         11-25         17-20         48         0         8         0         1         6         200         21           Austin Perry         16-52         308         1-12         510         308         5-234         10         16         6         000         21         6         4         6         10         200         4         6         10         200         4         6         10         200         23         4         10         200         32         4         10         24         200         32         3         14         10         2         200         32         4         10         24         200         32         34         10         24         200         32         34         10         24         200         32         33         54         33         52-37         12         14         10         1         10         200         32         34         17         200         33         33         54         33         15-33         17         16         14         5         16         30         32	IEAM GAME-B	Y-6/1M1	E 51A15							DEDOUNDO								DT0 47
Austin Pray         16:52         308         1:48         1:25         1:72         8:30         9:10         8:00         9:23         20         1         6         10         200         9         20         14         5:00         9:23         20         14         16         1         8:20         9:23         20         14         14         14         16         1         8:20         3:43          110         20.0         14		NATE	RFSIIIT	FG-A	PCT	3FG-A	PCT	FT-A	PCT		PF	PTS	Д	тп	RI K	ST	MIN	
at NC State Nov. 2. W. 54-00 4. 4. 55. 4. 7. 2. 10-19 5. 56. 17. 2. 393 6. 10 800 9. 22.38 20 99 2. 07 16 16 16 18 200 34 4. 14 5. 12 200 39 21 10 19 5. 16 16 10 12 11 14 5. 12 200 39 21 10 15. 16 16 10 12 11 14 15 12 200 39 21 15. 16 16 16 10 12 14 15 12 200 39 21 15. 16 16 16 10 12 14 15 12 200 39 21 15. 16 16 16 10 12 14 15 12 200 39 21 15. 16 16 16 10 12 14 15 12 200 39 21 15. 16 16 16 10 12 14 15 12 200 39 21 15. 16 16 16 10 12 14 15 12 200 39 21 15. 16 16 16 10 12 14 15 12 200 39 21 15. 16 16 16 10 12 14 15 12 200 37 21 15. 16 16 16 10 12 14 15 12 200 37 21 15. 16 16 16 10 12 14 15 12 15. 16 16 16 17 24 16 15 15. 23. 16 15 15. 23. 16 15 16 16 17 2 16 16 17 24 16 15 15. 23. 16 15 12 25. 25 16 16 16 17 12 10 12 15 10 10 12 15 17 12 16 17 12 10 12 15 10 12 15 17 12 16 17 12 10 12 15 10 12 15 17 12 16 17 12 10 12 15 10 12 15 17 12 10 12 15 10 12 15 17 12 10 12 15 17 11 1200 13 16 16 17 12 120 12 12 12 12 12 12 12 12 12 12 12 12 12	Austin Peav																	
Campbell         25.3         472         10.1         526         71.8         838         6-23.3         12         67         16         16         1         8         200         39           FIU         31.58         534         518         278         715         467         523.28         16         74         14         144         12         4         9         200         32           FIU         71.74         376         15.33         353         56         333         74         15         74         6         2         4         2         4         2         4         2         4         2         4         2         4         70         2         4         74         15         7         4         6         2         73         14         14         18         3         3         3         3         3         3         3         3         3         3         3         3         3         3         16         18         18         10         1         3         8         0         3         3         3         3         16         18         13         18         0 <td></td> <td>Nov. 7</td> <td>W. 99-50</td> <td></td>		Nov. 7	W. 99-50															
at NC State       Nov. 11       W.7.3-67       24-49       490       4.17       235       7.12       266       26.2-34       19       7.3       14       14       5       12       200       32         at NC State       Nov. 15       W.107-74       39-76       5.33       4.55       14.17       260       10.13       7.65       5.32       7.17       80       5.22       7.12       63       14       10       7.4       6.20       7.7       7.6       6.20       7.7       7.6       6.20       7.7       7.6       6.20       7.7       7.6       6.20       7.7       7.6       6.20       7.0       7.8       6.20       7.7       7.6       6.20       7.7       7.6       7.6       7.6       7.6       7.6       7.7       7.6       7.7       7.6       7.7       7.6       7.7       7.6       7.7       7.6 <td></td> <td></td> <td>,</td> <td></td>			,															
FU       State       State      State       State       Sta		Nov. 11	W, 73-67			4-17						73	14		5			
Eion         State         Nov. 19. W/164         2459         3.90         7.25         200         11-3         7.96         5-22-27         12         6.3         7.4         15         7.4         16         9.2         4.4         10.0         2         4.4         10.0         2         4.6         2000         37           Kansas         War. 25         1.476         24.92         7.59         10.292.33         17         8.0         14         13         3         9.2000         31           Sunct         Kansas         War. 24         W.7640         42.67         34.4         12.62.33         17         16.12         17         76         12         16         4         7.200         32           Burlar         War. 24         W.7640         42.67         31.83         31.316         31.917         76         13         8.6         17         2         16         13         14         11         10.14         5         8         8         14         11         10.22         12.33         116         6         17         2         10         14         1         5         8         10.14         11         1         1	FIU												14			9	200	
at NC State       Nov. 19. W, 74-63       24-59. 4/20       11-33       333       5-58       433       9-32-41       13.       9       10       10       0       7       200       39         vs. NC State       Nv. 72       L/7+80       24-52       387       12/2       381       12/2       13.       13       0       7       200       31         vs. NC State       Nv. 72       L/7+80       24-57       491       6-212       11.       12/2       13.       13.       13.       0       7       200       32         vs. NC State       Nv. 75-61       24-55       446       5-15       333       13-16       813       10-27.3       12       14       15       1       200       22         vs. NC State       Nv. 75       M/2-564       4463       6-22       223       12.1       13.       0       12.2       8       200       33       33       14.4       1       200       20.3         vs. NC State       Dec. 1       L/7-3-80       463       6-12       22.2       16.24       10.27.3       10       10       12.2       8       200       33         VTI       Dec. 1       L/7	at NC State	Nov. 15	W, 107-74	39-76		15-33		14-17	.824	14-26-40	16	107	21	13	4	17	200	
Kansas         24-58         414         10-21         A76         22-29         759         10-23-39         17         81         12         13         3         9         70         200         31           Dayton         28-53         491         2-11         182         10-16         625         10-18-28         19         16         4         13         18         0         7         200         32           Row XZ         Nov ZZ         Nov ZZ         A91         6-22         300         34         750         10-26-36         14         1         1         15         3         200         35           Butler         Nov ZZ         W156-8         16.63         392         12-95         16.50         11-22.33         17         16         14         7         11         200         23           W1184         Mov ZZ         W125-64         316.63         322         12.71         10         14         4         5         200         32           V1184         Dec. Z         16.90         21.90         14.24         45         200         33         32.41         12.20         16         20         32         <	Elon			23-59	.390	7-25	.280	10-13	.769	5-32-37	12	63	14	10	2	4	200	27
vs. NC State         No. 23         L74-80         24-52         387         812         12-26-38         18         9         48         13         3         9         200         31           vs. NC State         No. 24         W7.6-64         28-57         .491         .527         13         .757         10         16	at NC State	Nov. 19	W, 74-63	29-69	.420	11-33	.333	5-6	.833	9-32-41	13	74	15	7	4	6	200	37
Daytom         SNC State         Nov.2 W, PC64         28-53         491         6-24         10-16         625         10-16-28         10         64-8         13         18         0         7         200         32           Burler         28-62         449         6-20         300         3-4         750         10-26-36         14         61         10         14         5         1         200         22           William & Mary         22-57         336         17-19         338         13-10         579         14-28-27         18         14         7         2         11         200         23           William & Mary         22-57         34         630         6-27         222         12-15         800         429-33         17         64         8         17         2         11         200         33           RIN State         Dec. 2         Dec. 40-68         27-60         32-9         448         16-28         19         660         9         12         2         8         200         33           RIN State         Dec. 1         27-60         32-24         31         12-238         18         73         182	Kansas			24-58	.414	10-21	.476	22-29	.759	10-29-39	17	80	14	13	0	7	200	
vs. NC State         Nv. 24         V, 76-64         28-57         491         6-22         273         14-19         .730         12-26-36         14         61         10         14         5         1         200         36           vs. NC State         Nv. 25         V, 76-61         29-65         446         5-15         333         17-6         13         5         3         8         700         12-26-33         17         64         8         17         2         3         8         12-23         12         3         16         650         12-23-33         17         64         8         17         2         8         200         23           at NC State         Dec. 2         L60-68         379         6-27         222         12-19         653         13-22-41         18         94         21         12         7         11         200         43           Oppin State         Dec. 6         V,9472         36-6         322         18         17         78         18         73         16         8         5         4         200         43           Vanderbilt         Dec. 10         V,2-33         31-6         200 <td>vs. NC State</td> <td>Nov. 23</td> <td>L, 74-80</td> <td>24-62</td> <td>.387</td> <td>8-22</td> <td>.364</td> <td>18-22</td> <td>.818</td> <td>12-26-38</td> <td>18</td> <td>74</td> <td>8</td> <td>13</td> <td>3</td> <td>9</td> <td>200</td> <td>31</td>	vs. NC State	Nov. 23	L, 74-80	24-62	.387	8-22	.364	18-22	.818	12-26-38	18	74	8	13	3	9	200	31
Butter         22-62         All         6-20         300         3-4         750         10-26-36         4         61         10         14         5         1         200         22           William & Mary         at NC State         Nov, 29, W, 56-64         3-56         3-719         388         13-20         650         11-22-33         17         64         8         17         2         11         200         28           William & Mary         at NC State         Dec, 2         L(6-68         1-60         390         6-27         222         12-15         800         14-2         5         200         33           At NC State         Dec, 2         L(6-68         1-60         390         6-27         222         12-18         800         14-4         4         5         200         32           Coppin State         Dec, 6         W, 94-72         566         379         32-244         10-27-38         18         20         3         11         200         24         200         34           KO State         Dec, 1         W, 92-73         31-66         470         12-33         137         18-24-11         18         22         6	Dayton			26-53	.491	2-11	.182	10-16	.625	10-18-28	19	64	13	18	0	7	200	
vs. NC State         Nv. 25         V/.76-51         29-65         446         5-15         333         13-16         813         10-27-37         17         76         13         5         3         8         200         35           at NC State         Nv. 29         V/.85-64         31-63         492         12-23         428         11-19         579         14-26-42         15         85         18         14         7         11         200         43           Pitt         25-54         448         6-27         222         12-18         680         12-22-8         10         14         4         7         11         200         43           Coppin State         Dec. 6         W.94-72         36-69         522         13-20         448         9-16         553         13-22-41         16         94         21         12         7         11         200         43           Viratter         Dec.10         L,73-80         2546         437         33         716         243         18         73         16         94         21         12         7         11         20         4         200         43           At M	vs. NC State	Nov. 24	W, 76-64	28-57	.491	6-22	.273	14-19	.737	13-21-34	17	76	12	16	4	7	200	36
William & Mary         22-57         386         7-19         388         13-22         650         11-22-34         15         85         14         7         1         200         48           RIN C State         Dec. 2         Lose 34         49         7         22         12-23         15         86         10         14         4         5         200         33           RIN C State         Dec. 2         Lose 34         66         72         222         12-16         830         12-27-33         18         60         9         12         2         8         200         28           Copin State         Dec. 6         Lose 34         6         7.29         22         6.24         66         7         7.25-24         18         7.3         18         02         2         6         4         200         48           MC State         Dec. 10         Ly3-80         27-64         435         9-32         281         10-17         588         11-27-30         18         76         6         6         7         9         2         4         200         38           Furman         Z7-62         435         6.47	Butler			26-62	.419	6-20	.300	3-4	.750	10-26-36	14	61	10	14	5	1	200	22
at NG State       Nv. 29       VK. 85-64       31-53       492       12-28       429       11-19       579       14-28-42       15       85       18       14       7       11       200       43         prit       25-66       376       6-27       222       12-15       800       4-29-33       17       68       9       12       2       8       200       28         coppin State       25-66       376       6-27       222       12-44       667       17-54-2       17       7       10       14       15       200       32         at NG State       Dec. 10       L, 73-80       29-64       .453       6-24       .333       7-12       583       12-23       18       73       16       8       5       4       200       34         furman       27-62       .453       6-24       .333       7-12       583       12-27-33       18       74       17       75       42       200       34         vanderbitt       25-60       .471       6-21       .288       10-14       .744       12-27-33       18       76       13       75       4       200       34	vs. NC State	Nov. 25	W, 76-61	29-65	.446	5-15	.333	13-16	.813	10-27-37	12	76	13	5	3	8	200	35
Prit       25-54       483       6-22       273       12-15       800       4-29-33       17       68       10       14       4       5       200       33         Coppin State       26-66       379       6-27       222       12-19       633       12-27-38       19       66       9       12       7       1       7       0       14       1       5       200       32         at NC State       Dec. 0       W.9472       38-66       453       8-24       333       7.12       583       9-25-34       18       73       16       8       5       4       200       44         NC State       Dec. 13       W.9273       31-66       470       12-31       387       18-24       750       13-25-41       16       5       4       200       3       11       200       48       200       34         vanderbit       Dec. 17       W.10-66       24-58       414       7.22       318       65-27-33       18       66       7       9       2       4       200       34         vanderbit       Dusitio       Dec. 32       Li 7-86       30       67-73       18       67<	William & Mary			22-57	.386	7-19	.368	13-20	.650	11-22-33	17	64	8	17	2	11	200	28
et NC State       Dec, 2       L, 66-68       21-60       350       6-27       222       12-19       632       12-72-38       19       60       9       12       2       8       200       28         coppin State       Dec. 6       W, 94-72       36-69       592       13-29       448       9-16       563       13-28-41       16       94       21       12       7       11       200       49         at MC State       Dec. 10       L, 73-80       29-64       453       8-24       333       71       16       8       5       4       200       34         Furman       27-62       455       9-32       281       10-17       588       11-27-38       18       74       16       66       7       9       2       4       200       34         Vanderbilt       25-60       417       6-21       286       10-17       714       12-18-33       18       64       5       18       200       33         Vanderbilt       25-60       417       6-20       300       22-24       17       78       13       7       5       3       200       34       21-21       286       <	at NC State	Nov. 29	W, 85-64	31-63	.492	12-28	.429	11-19	.579	14-28-42	15	85	18		7	11	200	
Coppin State         Dec. 6         W.9472         36-68         522         13-28         14         16         17-25         10         14         1         5         200         32           at Miami         30-66         455         6-19         316         14-17         824         10-28-38         11         80         22         6         0         4         200         33           NC State         Dec. 10         L 73-80         28-64         453         8-24         333         7-12         583         9-25-34         18         73         18         20         3         11         200         43           Vanderbilt         27-62         450         9-32         281         10-17         588         9-25-34         18         70         3         4         200         33           Vanderbilt         20-64         476         48-50         144         744         453         66-27-33         18         64         5         19         5         8         200         23           vanderbilt         20-56         417         620         300         22-44         917         8-34-2         17         78         13	Pitt			25-54	.463	6-22	.273	12-15	.800	4-29-33	17	68	10	14	4	5	200	
at Nic State Dec. 1 W. 9472 36-59 522 13-29 448 9-16 563 13-28-16 16 94 21 12 7 11 200 49 at Miami 30-66 455 6-19 316 14-17 824 10-28-38 11 80 22 6 0 4 200 43 Furman 27-52 435 9-32 281 10-17 588 9-25-34 18 73 16 8 5 4 200 43 Furman 27-52 435 9-32 281 10-17 588 11-27-38 18 73 16 8 20 3 11 200 29 at NC State Dec. 1 W. 92-73 147 6-21 224 350 13-28-41 16 92 16 15 4 17 200 49 Vanderbilt 26-50 417 6-21 224 350 13-28-41 16 92 16 15 4 17 200 49 Vanderbilt 26-60 417 6-21 224 358 11 2-27 33 18 6 45 19 5 8 20 3 Louisville 26-60 417 6-21 300 22-44 917 8-24 47 17 0 11 7 5 4 200 38 at NC State Dec. 1 W. 70-66 24-58 414 6-22 300 22-44 917 8-34-42 17 78 13 7 5 3 200 28 At NC State Dec. 2 W. 76-64 26-62 419 10-26 385 11-22 38 17 26 680 9-29-38 18 60 11 22 5 5 8 200 22 at NC State Dec. 3 0, 64-78 21-18 39 6 5-15 33 17-25 680 9-29-38 18 60 11 22 5 5 20 72 at Virginia Tech 19-48 396 5-15 33 17-25 680 9-22-38 18 60 11 22 1 1 4 5 200 22 at NC State Jan. 4 W. 84-60 33-70 471 10-26 385 8-15 533 13-26-39 20 84 14 6 9 10 200 44 at Virginia Tech 24-53 453 5-16 274 16-27 43 31 8-64 5 19 5 200 22 at NC State Jan. 4 W. 84-60 33-70 471 10-26 385 8-15 533 13-26-39 20 84 14 6 9 10 200 44 at Clemson 24-56 61-15 400 17-22 772 680 9-23-29 21 69 12 11 4 5 200 22 at NC State Jan. 7 W. 73-69 24-56 419 5-15 400 12-22 73 43-1-35 17 8 1 5 17 6 4 225 32 at NC State Jan. 7 W. 73-69 24-56 19 9-72 1333 17-22 600 15-21-36 16 83 14 4 5 9 225 42 at North Carlor 28-15 569 7-21 334 17-20 600 15-21-36 16 83 14 4 5 9 225 42 at North Carlor 28-45 199 5-17 294 12-21 1000 3-24-27 27 69 7 8 15 15 7 6 200 32 at Wake Forest Jan. 2 W. 79-73 24-64 741 2-24 818 8-293 11-31-42 16 80 5 7 2 3 200 33 at Wake Forest Jan. 2 W. 79-73 24-64 411 2-41 22 61 9 21 12 4 4 4 2 5 9 200 33 at Wake Forest Jan. 2 W. 79-73 26-64 411 3-17 2.41 22 40 66 13 13-24 21 9 7 5 11 3 200 31 at NC State Jan. 2 W. 79-77 26-64 417 71 71-64 438 13-29-37 14 77 13 6 2 2 2 20 23 at Wake Forest Jan. 2 W. 79-77 26-64 417 721 33 18-22 818 8-29-37 14 77 13 6 2 2 2 200 37 AC State Jan. 2	at NC State	Dec. 2	L, 60-68	21-60	.350	6-27	.222	12-19	.632	12-27-39	19	60	9	12	2	8	200	28
at Miami 30-66 455 6-19 316 14-17 824 10-28-38 11 80 22 6 0 4 200 34 200 23 at NC State Dec. 13 V. 92-73 31-66 470 12-31 387 18-24 .750 13-25-34 18 73 16 20 3 11 200 23 at NC State Dec. 13 V. 92-73 31-66 470 12-31 387 18-24 .750 13-25-34 16 92 16 15 4 17 200 48 23 at NC State Dec. 17 V. 70-66 24-58 414 7-22 318 15-20 .750 13-25-38 17 70 11 7 5 4 200 34 20 34 20 34 20 34 20 34 20 35 20 20 35 20	Coppin State			25-66	.379	6-27	.222	16-24	.667	17-25-42	17	72	10	14	1	5	200	
NC State       Dec. 10       L 73-80       29-64       4433       9-32       281       10-17       583       1-127-38       18       73       16       8       5       4       200       433         Furman       21-02       31-66       470       12-31       387       18-24       750       13-26-41       16       65       4       17       200       48         Vanderbilt       25-60       417       6-21       226       10-14       .714       12-18-30       16       66       7       9       2       4       200       38         vs.NC State       Dec. 17       W.70-66       26-62       .419       10-26       38       14-21       6503       6-712-21-33       18       66       5       19       5       8       200       28         NC State       Dec. 30       L 64-78       21-68       .909       8-31       .258       14-18       .776       14-274-11       22       64       11       8       3       4       200       21         Duke       .61-8       .90       3-75       .680       9-29-38       18       60       11       20       3       300       22 </td <td>at NC State</td> <td>Dec. 6</td> <td>W, 94-72</td> <td>36-69</td> <td></td> <td>13-29</td> <td></td> <td>9-16</td> <td>.563</td> <td>13-28-41</td> <td>16</td> <td></td> <td></td> <td>12</td> <td>7</td> <td>11</td> <td></td> <td></td>	at NC State	Dec. 6	W, 94-72	36-69		13-29		9-16	.563	13-28-41	16			12	7	11		
Furman         27-62         435         9-32         281         10-17         588         11-27-38         18         73         18         20         3         11         200         29           at NC State         Dec. 13         W.92-73         31-66         470         12-31         387         18-24         750         13-28-41         16         92         16         15         4         17         200         48           Vanderbitt         Dec. 13         W.92-63         24-58         11         44         500         14-24         536         6-27-33         18         64         17         200         28           at NC State         Dec. 22         W.76-64         26-62         419         10-26         385         14-21         667         12-21-33         18         76         17         8         3         4         200         21           Uske         Dec. 30         L 64-78         21-68         399         8-31         17-25         630         9-29-38         18         60         11         8         3         4         200         22           Uske         Jan. 7         W.84-60         33-70         471<				30-66	.455	6-19	.316	14-17	.824	10-28-38	11	80	22	6	0	4	200	34
at NC State       Dec. 13       W, 92-73       31-66       470       12-31       387       18-24       .750       13-28-41       16       92       16       15       4       17       200       48         Vanderbilt       vs. NC State       Dec. 17       W, 70-66       24-58       .417       .222       .318       15-20       .750       13-25-38       17       70       11       7       5       4       .200       .38         Louisville       23-45       .511       4-86       .500       14-24       .583       .627-7.33       18       64       5       19       5       8       .200       .28         at NC State       Dec. 22       W, 76-64       .417       6-20       .300       22-24       .917       .834.42       .17       78       13       .7       5       .3       .200       .21         Duke       Jan. 4       W, 84-60       .370       .411       10-26       .385       .815       .533       .12-26-38       18       60       11       22       .5       .200       .22       .200       .22       .200       .22       .200       .22       .200       .21       .210       .210 </td <td>NC State</td> <td>Dec. 10</td> <td>L, 73-80</td> <td>29-64</td> <td>.453</td> <td>8-24</td> <td>.333</td> <td>7-12</td> <td>.583</td> <td>9-25-34</td> <td>18</td> <td></td> <td>16</td> <td>8</td> <td>5</td> <td>4</td> <td>200</td> <td></td>	NC State	Dec. 10	L, 73-80	29-64	.453	8-24	.333	7-12	.583	9-25-34	18		16	8	5	4	200	
Vanderbilt       25-60       417       6-21       286       10-14       714       714       718       12-18-30       16       66       7       9       2       4       200       38         vs. NC State       Dec. 17       W, 70-66       24-48       511       4-8       500       14-22       318       64-5       19       5       8       200       28         at NC State       Dec. 22       W, 76-64       26-62       419       10-26       385       14-21       .667       12-21-33       18       64       5       19       5       8       200       28         at Clemson       25-60       4.17       6-20       300       22-24       17       8-34       17       8       3       6       200       22       200       22         NC State       Jan. 4       W.84-60       396       5-15       .333       17-25       .680       9-29-38       18       76       11       7       5       200       22       22       5       200       22       23       21       14       4       5       9       20       22       23       21       13       7       11       3	Furman			27-62	.435	9-32	.281	10-17	.588	11-27-38	18	73	18	20	3	11	200	
ys. Nc State         Dec. 17         W, 70-66         24-88         414         7-22         318         15-20         750         13-25-38         17         70         11         7         5         4         200         34           Louisville         Dec. 22         W, 76-64         26-62         419         10-26         385         14-24         .583         6-27-33         18         64         5         3         200         28           at Clemson         25-60         A17         6-20         300         22-24         .917         8         3         6         200         21           Duke         19-48         396         5-15         333         17-25         533         12-383         18         60         11         8         3         4         200         22         5         200         22           th C State         Jan. 4         W, 84-60         33-70         471         12-26         6-23-29         21         69         12         11         4         5         9         220         22         12         18         15         17         6         4         20         20         22         12	at NC State	Dec. 13	W, 92-73	31-66	.470	12-31	.387	18-24	.750	13-28-41	16	92	16	15	4	17	200	48
Louisville       23-45       511       4-8       500       14-24       563       6-27-33       18       64       5       19       5       8       200       28         at NC State       Dec. 22       W, 76-64       26-62       419       10-26       385       14-21       .667       12-21-33       18       76       17       8       3       6       200       21         NC State       Dec. 30       L 64-78       21-68       309       8-31       258       14-18       .778       18       74       1       8       3       4       200       21         Duke       Jan. 4       W, 84-60       33-70       .471       10-26       385       81-5       533       13-26-39       20       84       14       6       9       10       200       44         At NG State       Jan. 7       W, 78-69       24-58       .414       521       .621       .623       13       12-21       .633       13-26-39       20       84       14       5       200       22       12       11       3       7       11       3       7       201       200       22       13       21       11	Vanderbilt			25-60	.417	6-21	.286	10-14	.714	12-18-30	16	66	7	9	2	4	200	38
at NC State       Dec. 22       W, 76-64       26-62       419       10-26       385       14-21       667       12-21-33       18       76       17       8       3       6       200       31         at Clemson	vs. NC State	Dec. 17	W, 70-66	24-58	.414	7-22	.318		.750	13-25-38	17	70	11		5	4	200	
at Clemson Dec. 30 L 64-78 21-68 309 8-31 258 14-18 778 14-27-41 22 64 11 8 3 4 20 21 Duke 19-48 309 8-31 258 14-18 778 14-27-41 22 64 11 8 3 4 20 21 Duke 19-48 309 8-31 258 14-18 778 14-27-41 22 64 11 8 3 4 20 21 at NC State Jan. 4 W, 84-60 37.0 471 10-26 385 8-15 5.33 17-26-39 20 84 14 6 9 10 20 44 tVirginia Tech An 7 W, 73-69 24-58 414 5-21 238 20-25 800 12-26-38 18 73 7 11 3 7 200 36 Miami 29-51 569 6-15 400 17-22 7.72 6.60 12-26-38 18 73 7 11 3 7 200 36 Miami 29-51 569 6-15 400 17-22 7.73 4-31-35 17 81 5 17 6 4 2 225 32 at NC State Jan. 1 W, 83-81 33-75 440 5-20 250 12-20 600 15-21-36 16 83 14 4 5 9 225 42 at Georgia Tech 28-71 334 2-21 0.95 8-19 421 18-18-36 18 66 16 10 3 8 200 37 NC State Jan. 17 W, 78-66 27-53 5.99 7-21 333 17-20 850 8-31-39 19 78 15 15 7 6 2 200 37 NC State Jan. 17 W, 78-66 27-53 5.99 7-21 333 17-20 850 8-31-39 19 78 15 15 7 6 2.00 34 NC State Jan. 21 L 69-80 26-62 419 5-17 294 12-12 1.000 3-24-27 27 69 7 8 3 5 200 33 Notro Cante Jan. 21 L 69-80 26-62 419 5-17 294 12-12 1.000 3-24-27 27 69 7 8 3 5 200 33 Notro Dama 28 W, 79-77 32-69 464 8-17 471 7-16 4.38 13-29-42 21 79 7 5 11 3 200 31 at Wake Forest Jan. 24 W, 85-82 28-68 411 6-20 300 23-77 852 11-2132 19 85 13 2 5 9 200 39 at Wake Forest 20-54 418 3-10 300 11-8 611 7-21-8 20 66 14 13 4 4 200 27 at NC State Feb. 1 W, 94-66 32-67 478 12-20 600 18-23 78 31 6-25-31 14 77 13 6 2 0 2 2 000 39 at Wake Forest 20-54 319 9-21 333 18-72 7852 11-21-82 19 66 14 13 4 4 200 27 at NC State Feb. 1 W, 94-66 32-67 478 12-20 600 18-23 78 31 6-25-31 14 9 5 3 7 2 00 37 NC State Feb. 1 W, 94-66 32-67 478 12-20 600 18-23 78 31 6-25-31 14 9 10 8 2 8 200 49 Georgia Tech 26-54 418 3-10 300 11-18 6.11 7-21-82 00 66 14 13 4 4 200 27 at NC State Feb. 1 W, 94-66 32-67 478 12-20 600 18-23 78 31 6-25-41 14 94 10 8 2 8 200 49 Georgia Tech 26-54 441 8-10 300 11-18 6.11 7-21-82 10 66 14 13 4 4 200 27 at NC State Feb. 1 W, 92-62 37-67 552 15-30 500 3-5 600 11-27-37 11 6 4 9 17 5 5 2 00 35 NC State Feb. 1 W, 72-63 32-7 755 15 33 16-17 341 9-274 19 50 12 12 8 4 200 41 at	Louisville			23-45	.511		.500	14-24	.583	6-27-33	18	64	5	19	5	8	200	28
NC State       Dec. 30       L, 64-78       21-68       .309       8-31       .258       14-18       .778       14-27-41       22       64       11       8       3       4       200       21         Duke       19-48       .396       5-15       .333       17-25       .680       9-29-38       18       60       11       2       2       5       .000       42         at WC State       Jan. 4       W.84-60       33-70       .431       .521       .238       .821       .235       .600       12-26-38       18       7       11       3       7       200       .44         Miami       29-51       .569       6-15       .400       17-22       .773       4.31-35       17       81       5       17       6       4       .225       .32         at Georgia Fech       Jan. 17       W.78-66       27-53       .509       7-21       .333       17-20       .850       8-31-39       19       78       15       15       7       6       .200       .42         at Georgia Fech       Jan. 21       V.78-66       27-53       .509       7-21       .333       17-20       .850       8-31-39	at NC State	Dec. 22	W, 76-64	26-62	.419	10-26	.385	14-21	.667	12-21-33	18	76	17	8	3	6	200	31
Duke       19-48       .396       5-15       .333       17-25       .680       9-29-38       18       60       11       22       2       5       200       22         at NC State       Jan. 4       W. 84-60       33-70       .471       10-26       .385       8-15       .533       13-26-39       20       84       14       6       9       10       200       42         NC State       Jan. 7       W. 73-69       24-58       .414       5-21       .238       20-25       .800       12-26-38       18       73       7       11       3       7       200       36         Miami       29-51       .569       6-15       .400       17-22       .600       15-21-36       6       81       73       7       11       3       7       200       36         at NC State       Jan. 17       W. 78-66       27-53       .509       7-21       .333       17-20       .600       32-31       19       78       15       15       7       6       200       33         NC State       Jan. 21       V. 78-66       27-53       .509       7-21       .333       17-21       .800       3-33-1	at Clemson			25-60	.417	6-20	.300	22-24	.917	8-34-42	17	78	13	7	5	3	200	
at NC State       Jan. 4       W, 84-60       33-70       471       10-26       385       8-15       .533       13-26-39       20       84       14       6       9       10       200       44         at Virginia Tech       24-53       453       5-18       2.78       16-21       .762       6-23-29       21       69       12       11       4       5       200       22         Miami       29-51       .569       6-15       .400       17-22       .773       4-31-35       17       81       5       17       6       4       225       32         at KO State       Jan. 17       W, 83-81       33-75       .440       5-20       .250       12-20       .600       15-21-36       16       83       14       4       5       9       .225       42         at Georgia Tech       28.71       .394       2-21       .905       8-19       .421       18-18-36       18       66       16       10       3       8       .200       37         MC State       Jan. 21       L, 69-80       26-52       .419       5-17       .293       11-3142       16       80       5       7       2 <td>NC State</td> <td>Dec. 30</td> <td>L, 64-78</td> <td>21-68</td> <td></td> <td>8-31</td> <td>.258</td> <td></td> <td>.778</td> <td></td> <td>22</td> <td>64</td> <td>11</td> <td>-</td> <td>3</td> <td></td> <td>200</td> <td></td>	NC State	Dec. 30	L, 64-78	21-68		8-31	.258		.778		22	64	11	-	3		200	
at Virginia Tech       24-53       453       5-18       278       16-21       .762       6-23-29       21       69       12       11       4       5       200       22         NC State       Jan. 7       W, 73-69       24-58       414       5-21       238       20-25       800       12-26-38       18       73       7       11       3       7       200       36         Miami       29-51       569       615       400       17-22       .773       4-31-35       16       83       14       4       5       9       225       42         at Georgia Tech       28-71       .394       2-21       .095       8-13       .421       18-18-36       18       66       16       10       3       8       200       37         MC State       Jan. 17       W, 78-66       27-53       .509       7-21       .333       17-20       .850       8-31-39       19       78       5       5       200       .34         Notre Dame       28-54       .519       9-21       .429       17-21       .810       8-329-37       14       77       18       2       2       2       200       .39				19-48		5-15							11	22	2	5	200	
NC State       Jan. 7       W, 73-69       24-58       .414       5-21       .238       20-25       .800       12-26-38       18       73       7       11       3       7       200       36         Miami       29-51       .569       6-15       .400       17-22       .773       4-31-35       17       81       5       17       6       4       225       32         at Georgia Tech       .28-71       .394       2-21       .095       8-19       .421       18-18-36       18       66       16       10       3       8       200       37         NC State       Jan. 17       W, 78-66       27-53       .509       7-21       .333       17-20       .850       8-31-39       19       78       15       15       7       6       200       42         at North Carolina       Jan. 21       L 69-80       26-62       .419       7.11       .333       17-20       .850       8-31-39       19       78       15       15       7       6       200       42         At NC State       Jan. 24       W, 85-82       28-68       .412       6-20       .300       17-21       .810       8-33-41	at NC State	Jan. 4	W, 84-60	33-70		10-26					20		14		9	10	200	
Miami       29-51       5.69       6-15       .400       17-22       .773       4-31-35       17       81       5       17       6       4       225       32         at MC State       Jan. 14       W, 83-81       33-75       .440       5-20       .250       12-20       .600       15-21-36       16       83       14       4       5       9       225       42         at Georgia Tech       Jan. 17       W, 78-66       27-53       .509       7-21       .333       17-20       .850       8-31-39       19       78       15       15       7       6       4       225       320         MC State       Jan. 17       W, 78-66       27-53       .509       7-21       .333       17-20       .850       8-31-39       19       78       15       15       7       6       200       32         NC State       Jan. 24       W, 85-82       26-62       .419       5-17       .294       17-12       .1000       32-42       17       71       3       6       2       2       200       33         NC State       Jan. 24       W, 85-82       28-68       .412       6-20       .300 <th< td=""><td>at Virginia Tech</td><td></td><td></td><td>24-53</td><td>.453</td><td>5-18</td><td></td><td>16-21</td><td>.762</td><td>6-23-29</td><td>21</td><td></td><td>12</td><td></td><td>4</td><td>5</td><td>200</td><td></td></th<>	at Virginia Tech			24-53	.453	5-18		16-21	.762	6-23-29	21		12		4	5	200	
at NC State       Jan. 14       W, 83-81       33-75       .440       5-20       .250       12-20       .600       15-21-36       16       83       14       4       5       9       225       42         at Georgia Tech       28-71       .394       2-21       .095       8-19       .421       18-18-36       18       66       16       10       3       8       200       37         NC State       Jan. 17       W, 78-66       27-53       .509       7-21       .333       17-20       .850       8-31-39       19       78       15       7       6       200       32       200       34         NC State       Jan. 21       L, 69-80       26-62       .419       5-17       .294       12-12       1.000       3-24-27       27       69       7       8       3       5       200       33         Notre Dame       Jan. 24       W, 85-82       28-68       .412       .600       23-27       852       11-21-32       19       85       13       2       5       9       200       33         at NC State       Jan. 28       W, 79-77       32-69       .464       8-17       .471       .716 <td>NC State</td> <td>Jan. 7</td> <td>W, 73-69</td> <td>24-58</td> <td></td> <td>5-21</td> <td></td> <td>20-25</td> <td></td> <td>12-26-38</td> <td>18</td> <td></td> <td></td> <td></td> <td></td> <td>· ·</td> <td></td> <td></td>	NC State	Jan. 7	W, 73-69	24-58		5-21		20-25		12-26-38	18					· ·		
at Georgia Tech       28-71       .394       2-21       .095       8-19       .421       18-18-36       18       66       16       10       3       8       200       37         NC State       Jan. 17       W, 78-66       27-53       509       7-21       .333       17-20       .850       8-31-39       19       78       15       15       7       6       200       42         at North Carolina       20-54       .370       4-18       .222       36-39       .923       11-31-42       16       80       5       7       2       3       200       33         Notre Dame       28-54       .519       9-21       .429       17-21       .810       8-33-41       18       82       11       15       2       1       200       42         at Wake Forest       Jan. 24       W, 85-82       28-68       .412       6-20       .300       23-27       .852       11-21-32       19       85       13       2       5       9       200       33         at Wake Forest       Jan. 28       W, 79-77       32-69       .646       8-17       .471       7-16       .438       13-22-42       17       7 <td></td>																		
NC State       Jan. 17       W, 78-66       27-53       .509       7-21       .333       17-20       .850       8-31-39       19       78       15       15       7       6       200       42         at North Carolina       20-54       .370       4.18       .222       36-39       .923       11.31-42       16       80       5       7       2       3       200       34         Notre Dame       Jan. 24       W, 85-82       28-54       .519       9-21       .429       17.21       .810       8-33.41       18       82       11       15       2       1       200       42         at NC State       Jan. 24       W, 85-82       28-68       .412       6-20       .300       23-27       .852       11-21-32       19       85       13       2       5       9       200       39         at WC State       Jan. 28       W, 79-77       32-69       .464       8-17       .471       7-16       .438       13-29-42       21       79       7       5       11       3       200       31         Florida State       Feb. 1       W, 94-66       32-67       .478       12-20       600       1		Jan. 14	W, 83-81		-										-			
at North Carolina       20-54       .370       4-18       .222       36-39       .923       11-31-42       16       80       5       7       2       3       200       34         NC State       Jan. 21       L, 69-80       26-62       .419       5-17       .294       12-12       1.000       3-24-27       27       69       7       8       3       5       200       33         Notre Dame       28-54       .519       9-21       .294       17-21       .810       8-33-41       18       82       11       15       2       1       200       42         at NC State       Jan. 24       W, 85-82       28-68       .412       6-20       .300       23-27       .852       11-21-32       19       85       13       2       5       9       200       39         at Wake Forest       Jan. 28       W, 79-77       32-69       .464       8-17       .471       .7-16       .438       13-29-42       21       79       7       5       11       3       200       31         Beorgia Tech       Jan. 28       W, 94-66       32-67       .478       12-20       .600       18-23       .783       16-																		
NC State       Jan. 21       L 69-80       26-62       .419       5-17       .294       12-12       1.000       3-24-27       27       69       7       8       3       5       200       33         Notre Dame       28-54       .519       9-21       .429       17-21       .810       8-33-41       18       82       11       15       2       1       200       42         at Wake Forest       26-60       .433       7-21       .303       18-22       .818       8-29-37       14       77       13       6       2       2       200       33         NC State       Jan. 28       W, 79-77       32-69       .464       8-17       .471       .716       .438       13-29-42       21       79       7       5       11       3       200       31         Horida State       26-54       .481       3-10       .300       11-18       .611       7-21-28       20       66       14       13       4       4       200       21         at NC State       Feb. 1       W, 94-66       32-67       .478       12-20       .600       18-23       .783       16-25-41       14       94       10		Jan. 17	W, 78-66															
Notre Dame       28-54       .519       9-21       .429       17-21       .810       8-33-41       18       82       11       15       2       1       200       42         at NC State       Jan. 24       W, 85-82       28-68       .412       6-20       .300       23-27       .852       11-21-32       19       85       13       2       5       9       200       39         at NC State       Jan. 28       W, 79-77       26-60       .433       7-21       .303       18-22       .818       8-29-37       14       77       13       6       2       2       200       37         NC State       Jan. 28       W, 79-77       26-64       .481       3.10       .300       11-18       611       7-21-28       20       66       64       4       4       200       27         at NC State       Feb. 1       W, 94-66       32-67       .478       12-20       .600       18-23       .783       16-25-41       14       94       10       8       2       8       200       20       37         deorgia Tech       26-59       .441       8-24       .333       13-17       .755       12-24-36			_											-				
at NC StateJan. 24W, 85-8228-68.4126-20.30023-27.85211-21-3219851325920039at Wake Forest26-60.4337-21.33318-22.8188-29-3714771362220037NC StateJan. 28W, 79-7732-69.4648-17.4717-16.43813-29-4221797511320031Florida State26-54.4813-10.30011-18.6117-21-28206614134420027at NC StateFeb.1W. 94-6632-67.47812-20.60018-23.78316-25-4114941082820049Georgia Tech26-59.4418-24.33313-17.76512-24-3610721495920041at Virginia21-47.4472-8.25019-24.7926-25-3110631453720034NC StateFeb.7L, 50-6319-57.3338-27.2964-7.57113-24-37195012128420020at Virginia21-47.4472-8.5003-5.60011-27-381392151141220044 <td< td=""><td></td><td>Jan. 21</td><td>L, 69-80</td><td></td><td></td><td></td><td></td><td></td><td></td><td></td><td></td><td></td><td></td><td></td><td></td><td></td><td></td><td></td></td<>		Jan. 21	L, 69-80															
at Wake Forest       26-60       .433       7-21       .333       18-22       .818       8-29-37       14       77       13       6       2       2       200       37         NC State       Jan. 28       W, 79-77       32-69       .464       8-17       .471       7-16       .438       13-29-42       21       79       7       5       11       3       200       31         Florida State       26-54       .481       3-10       .300       11-18       .611       7-21-28       20       66       14       13       4       4       200       27         at NC State       Feb. 1       W, 94-66       32-67       .478       12-20       .600       18-23       .783       16-25-41       14       94       10       8       2       8       200       49         Georgia Tech       26-59       .441       8-24       .333       13-17       .765       12-24-36       10       72       14       9       5       9       200       41         at Virginia       21-47       .447       2-8       .250       19-24       .792       6-25-31       10       63       14       5       3																-		
NC State       Jan. 28       W, 79-77       32-69       .464       8-17       .471       7-16       .438       13-29-42       21       79       7       5       11       3       200       31         Florida State       26-54       .481       3-10       .300       11-18       .611       7-21-28       20       66       14       13       4       4       200       27         at NC State       Feb. 1       W, 94-66       32-67       .478       12-20       .600       18-23       .783       16-25-41       14       94       10       8       2       8       200       49         Georgia Tech       26-59       .441       8-24       .333       4-6       .667       10-27-37       17       64       9       17       5       5       200       35         at NC State       Feb. 4       W, 72-64       26-62       .419       7-21       .333       13-17       .765       12-24-36       10       72       14       9       5       9       200       41         at Virginia       21-47       .447       2-8       .250       19-24       .792       6-25-31       10       63       1		Jan. 24	W, 85-82					-										
Florida State       26-54       481       3-10       .300       11-18       .611       7-21-28       20       66       14       13       4       4       200       27         at NC State       Feb. 1       W, 94-66       32-67       .478       12-20       .600       18-23       .783       16-25-41       14       94       10       8       2       8       200       49         Georgia Tech       26-59       .441       8-24       .333       4-6       .667       10-27-37       17       64       9       17       5       5       200       35         at NC State       Feb. 4       W, 72-64       26-62       .419       7-21       .333       13-17       .765       12-24-36       10       72       14       9       5       9       200       41         at Virginia       21-47       .447       2-8       .250       19-24       .792       6-25-31       10       63       14       5       3       7       200       34         NC State       Feb. 7       L, 50-63       19-57       .333       8-27       .296       4-7       .571       13-24-37       19       50       12 </td <td></td>																		
at NC State       Feb. 1       W, 94-66       32-67       .478       12-20       .600       18-23       .783       16-25-41       14       94       10       8       2       8       200       49         Georgia Tech       26-59       .441       8-24       .333       4-6       .667       10-27-37       17       64       9       17       5       5       200       35         at NC State       Feb. 4       W, 72-64       26-62       .419       7-21       .333       13-17       .765       12-24-36       10       72       14       9       5       9       200       41         at Virginia       21-47       .447       2.8       .250       19-24       .792       6-25-31       10       63       14       5       3       7       200       34         NC State       Feb. 7       L, 50-63       19-57       .333       8-27       .296       4-7       .571       13-24-37       19       50       12       12       8       4       200       20         at Syracuse       26-61       .426       .414       .286       6-13       .462       13-19-32       9       62       10 <td></td> <td>Jan. 28</td> <td>W, 79-77</td> <td></td>		Jan. 28	W, 79-77															
Georgia Tech       26-59       .441       8-24       .333       4-6       .667       10-27-37       17       64       9       17       5       5       200       35         at NC State       Feb. 4       W, 72-64       26-62       .419       7-21       .333       13-17       .765       12-24-36       10       72       14       9       5       9       200       41         at Virginia       21-47       .447       2-8       .250       19-24       .792       6-25-31       10       63       14       5       3       7       200       34         NC State       Feb. 7       L, 50-63       19-57       .333       8-27       .296       4-7       .571       13-24-37       19       50       12       12       8       4       200       20         at Boston College       26-61       .426       4-14       .286       6-13       .462       13-19-32       9       62       10       17       3       8       200       32         NC State       Feb. 14       V, 92-62       37-67       .552       15-30       .500       3-5       .600       11-27-38       13       92       15<																		
at NC State       Feb. 4       W, 72-64       26-62       .419       7-21       .333       13-17       .765       12-24-36       10       72       14       9       5       9       200       41         at Virginia       21-47       .447       2-8       .250       19-24       .792       6-25-31       10       63       14       5       3       7       200       34         NC State       Feb. 7       L, 50-63       19-57       .333       8-27       .296       4-7       .571       13-24-37       19       50       12       12       8       4       200       20         at Boston College       26-61       .426       4-14       .286       6-13       .462       13-19-32       9       62       10       17       3       8       200       32         NC State       Feb.11       W, 92-62       37-67       .552       15-30       .500       3-5       .600       11-27-38       13       92       15       11       4       12       200       44         at Syracuse       27-62       .435       5-15       .333       16-17       .941       9-27-36       11       75       13		Feb. 1	W, 94-66															
at Virginia       21-47       .447       2-8       .250       19-24       .792       6-25-31       10       63       14       5       3       7       200       34         NC State       Feb. 7       L, 50-63       19-57       .333       8-27       .296       4-7       .571       13-24-37       19       50       12       12       8       4       200       20         at Boston College       26-61       .426       4-14       .286       6-13       .462       13-19-32       9       62       10       17       3       8       200       32         NC State       Feb. 11       W, 92-62       37-67       .552       15-30       .500       3-5       .600       11-27-38       13       92       15       11       4       12       200       44         at Syracuse       27-62       .435       5-15       .333       16-17       .941       9-27-36       11       75       13       10       3       6       200       35         NC State       Feb. 14       L, 72-75       30-71       .429       9-33       .273       3-5       .600       15-27-42       19       72       20 </td <td>0</td> <td></td>	0																	
NC State       Feb. 7       L, 50-63       19-57       .333       8-27       .296       4-7       .571       13-24-37       19       50       12       12       8       4       200       20         at Boston College       26-61       .426       4-14       .286       6-13       .462       13-19-32       9       62       10       17       3       8       200       32         NC State       Feb. 11       W, 92-62       37-67       .552       15-30       .500       3-55       .600       11-27-38       13       92       15       11       4       12       200       44         at Syracuse       27-62       .435       5-15       .333       16-17       .941       9-27-36       11       75       13       10       3       6       200       35         NC State       Feb. 14       L, 72-75       30-71       .429       9-33       .273       3-5       .600       15-27-42       19       72       20       12       5       8       200       31         North Carolina       22-62       .355       7-21       .333       18-24       .750       18-30-48       16       69       <		Feb. 4	VV, 72-64															
at Boston College       26-61       .426       4-14       .286       6-13       .462       13-19-32       9       62       10       17       3       8       200       32         NC State       Feb. 11       W, 92-62       37-67       .552       15-30       .500       3-5       .600       11-27-38       13       92       15       11       4       12       200       44         at Syracuse       27-62       .435       5-15       .333       16-17       .941       9-27-36       11       75       13       10       3       6       200       35         NC State       Feb. 14       L, 72-75       30-71       .429       9-33       .273       3-5       .600       15-27-42       19       72       20       12       5       8       200       31         North Carolina       22-62       .355       7-21       .333       18-24       .750       18-30-48       16       69       8       13       2       1       200       31         at NC State       Feb. 19       W, 77-69       32-71       .451       5-18       .278       8-10       .800       10-24-34       18       77																		
NC State         Feb. 11         W, 92-62         37-67         .552         15-30         .500         3-5         .600         11-27-38         13         92         15         11         4         12         200         44           at Syracuse         27-62         .435         5-15         .333         16-17         .941         9-27-36         11         75         13         10         3         6         200         35           NC State         Feb. 14         L, 72-75         30-71         .429         9-33         .273         3-5         .600         15-27-42         19         72         20         12         5         8         200         31           North Carolina         22-62         .355         7-21         .333         18-24         .750         18-30-48         16         69         8         13         2         1         200         31           at NC State         Feb. 19         W, 77-69         32-71         .451         5-18         .278         8-10         .800         10-24-34         18         77         9         2         4         7         200         32           Wake Forest         27-52		Feb. /	L, 50-63															
at Syracuse27-62.4355-15.33316-17.9419-27-36117513103620035NC StateFeb. 14L, 72-7530-71.4299-33.2733-5.60015-27-42197220125820031North Carolina22-62.3557-21.33318-24.75018-30-4816698132120031at NC StateFeb. 19W, 77-6932-71.4515-18.2788-10.80010-24-341877924720032Wake Forest27-52.51912-30.4008-10.8004-20-2415741014120046																		
NC Śtate         Feb. 14         L, 72-75         30-71         .429         9-33         .273         3-5         .600         15-27-42         19         72         20         12         5         8         200         31           North Carolina         22-62         .355         7-21         .333         18-24         .750         18-30-48         16         69         8         13         2         1         200         31           at NC State         Feb. 19         W, 77-69         32-71         .451         5-18         .278         8-10         .800         10-24-34         18         77         9         2         4         7         200         32           Wake Forest         27-52         .519         12-30         .400         8-10         .800         4-20-24         15         74         10         14         1         200         46		Feb. 11	VV, 92-62															
North Carolina       22-62       .355       7-21       .333       18-24       .750       18-30-48       16       69       8       13       2       1       200       31         at NC State       Feb. 19       W, 77-69       32-71       .451       5-18       .278       8-10       .800       10-24-34       18       77       9       2       4       7       200       32         Wake Forest       27-52       .519       12-30       .400       8-10       .800       4-20-24       15       74       10       14       1       200       46																		
at NC StateFeb. 19W, 77-6932-71.4515-18.2788-10.80010-24-341877924720032Wake Forest27-52.51912-30.4008-10.8004-20-2415741014120046		Feb. 14	L, 72-75															
Wake Forest         27-52         .519         12-30         .400         8-10         .800         4-20-24         15         74         10         14         1         200         46																		
		Feb. 19	W, 77-69													-		
<u>at NU State red. 22 W, 90-64 36-62 .581 8-20 .400 10-14 .714 8-23-31 13 90 10 7 4 </u> 9 200 52																		
	at NU State	Feb. 22	vv, 90-64	36-62	.581	8-20	.400	10-14	./14	8-23-31	13	90	10	1	4	y	200	<u>52</u>

\* - Overtime

# SPECIALTY SCORING STATS

	POIN	TS IN 1	- The paint	Р	OINTS (	IFF TOS	2ND I	CHANC	E POINTS	FAST	BREA	K POINTS	BENCH P	OINTS
	ST	OPP	MARGIN	ST	OPP	MARGIN	ST	OPP	MARGIN	ST .	OPP	MARGIN	ST OPP	MARGIN
Austin Peay	50	26	+24	26	5	+21	5	8	-3	25	1	+24	22 15	+7
Campbell	34	26	+8	18	20	-2	10	7	+3	21	6	+15	10 21	-11
FIU	44	46	-2	26	13	+13	19	4	+15	37	20	+17	26 38	-12
Elon	34	32	+2	10	6	+4	6	6	-	15	9	+6	69	-3
vs. Kansas	18	28	-10	16	19	-3	15	19	-4	22	16	+6	84	+4
<u>vs. Dayton</u>	38	46	-8	22	17	+5	17	13	+4	10	4	+6	11 12	-1
vs. Butler	40	34	+6	21	6	+15	10	8	+2	12	15	-3	20 0	+20
William & Mary	32	26	+6	25	25	-	11	8	+3	20	13	+7	24 33	-9
Pitt	24	30	-6	13	15	-2	9	4	+5	12	9	+3	24 16	+8
Coppin State	38	32	+6	18	13	+5	19	12	+7	22	15	+7	20 23	-3
at Miami	36	40	-4	4	10	-6	4	4	-	9	21	-12	29	-7
Furman	34	32	+2	19	9	+10	13	14	-1	26	15	+11	19 27	-8
<u>vs. Vanderbilt</u>	28	32	-4	5	5	-	9	15	-6	9	2	+7	2 18	-16
Louisville	30	38	-8	13	6	+7	7	6	+1	11	12	-1	3 10	-7
at Clemson	18	36	-18	10	11	-2	14	13	+1	3	7	-4	12 25	-13
Duke	34	26	+8	31	2	+29	7	5	+2	29	7	+22	23 33	-10
<u>at Virginia Tech</u>	28	36	-8	20	15	+5	13	11	+2	16	8	+8	12 15	-3
Miami	52	36	+16	23	7	+16	16	3	+13	13	18	-5	35 20	+15
<u>at Georgia Tech</u>	36	42	-6	16	22	-6	4	17	-13	13	13	-	10 18	-8
<u>at North Carolina</u>	22	28	-6	10	9	+1	4	13	-9	15	6	+9	9 1	+8
Notre Dame	40	34	+6	18	0	+18	10	7	+3	18	9	+9	15 16	-1
at Wake Forest	36	28	+8	7	5	+2	11	13	-2	10	8	+2	83	+5
Florida State	34	42	-8	18	8	+10	24	9	+15	6	16	-10	18 10	+8
<u>Georgia Tech</u>	36	28	+8	11	5	+6	11	7	+4	7	17	-10	16 0	+16
<u>at Virginia</u>	12	32	-20	4	17	-13	11	6	+5	2	9	-7	0 18	-18
at Boston College	32	40	-8	25	9	+16	10	13	-1	19	6	+13	13 25	-12
at Syracuse	30	34	-4	12	8	+4	16	11	+5	13	21	-8	19 2	+17
North Carolina	46	26	+20	16	3	+13	11	15	-4	25	7	+18	67	-1
Wake Forest	42	30	+12	16	8	+8	7	6	+1	21	9	+12	15 12	+3

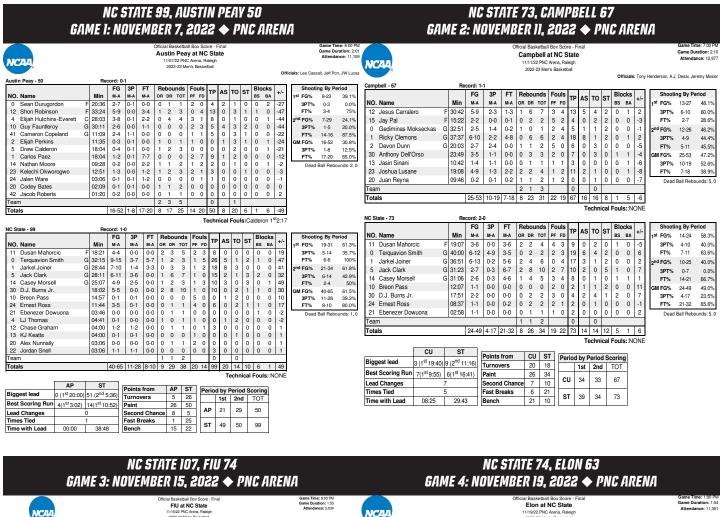
# LEAD/DEFICIT BREAKDOWN GAME-BY-GAME

	FIRS	ST HAL	F SCORE	SECC	ND H/	ALF SCORE	F	INAL S	<b>SCORE</b>	LAR	RGEST	TIMES	LEAD	TIME LED
	ST	OPP	MARGIN	ST	OPP	MARGIN	ST	OPP	MARGIN	LEAD	DEFICIT	TIED	CHANGES	MIN.
Austin Peay	49	21	+28	50	29	+21	99	50	+49	51	-	1	0	38:48
Campbell	39	34	+5	34	33	+1	73	67	+6	9	3	5	7	29:43
FIU	57	32	+25	50	42	+8	107	74	+33	39	2	1	1	38:08
Elon	37	27	+10	37	36	+1	74	63	+11	13	3	2	3	36:08
<u>vs. Kansas</u>	31	39	-8	43	41	+2	74	80	-6	3	9	10	5	7:35
vs. Dayton	36	32	+4	40	32	+8	76	64	+12	17	10	1	9	23:07
vs. Butler	35	22	+13	41	39	+2	76	61	+15	20	5	3	5	32:53
William & Mary	43	28	+15	42	36	+6	85	64	+21	37	3	2	6	36:03
Pitt	28	33	-5	32	35	-3	60	68	-8	3	12	6	10	12:06
Coppin State	49	32	+17	45	40	+5	94	72	+22	25	-	0	0	39:37
at Miami	43	34	+9	30	46	-16	73	80	-7	16	8	4	3	32:06
Furman	48	29	+19	44	44	-	92	73	+19	30	2	0	1	39:01
<u>vs. Vanderbilt</u>	34	38	-4	36	28	+8	70	66	+4	5	8	7	11	16:47
Louisville	31	28	+3	45	36	+9	76	64	+12	18	5	5	2	26:40
at Clemson	21	28	-7	43	50	-7	64	78	-14	5	17	4	2	4:39
Duke	44	22	+22	40	38	+2	84	60	+24	29	-	0	0	36:44
<u>at Virginia Tech</u>	36	22	+14	37	47	-10	73	69	+4	14	-	0	0	39:45
Miami	42	32	+10	31	31	-10	83	81	+2	10	5	8	18	20:10
<u>at Georgia Tech</u>	42	37	+5	36	29	+7	78	66	+12	16	10	0	1	21:29
<u>at North Carolina</u>	33	34	-1	36	46	-10	69	80	-11	8	13	6	6	6:44
Notre Dame	39	42	-3	46	40	+6	85	82	+3	11	7	8	5	25:28
at Wake Forest	31	37	-6	48	40	+8	79	77	+2	6	10	5	6	11:54
Florida State	49	27	+22	45	39	+6	94	66	+28	33	2	0	1	39:07
<u>Georgia Tech</u>	41	35	+6	31	29	+2	72	64	+8	9	8	4	4	17:15
<u>at Virginia</u>	20	34	-14	30	29	+1	50	63	-13	1	20	2	2	0:43
at Boston College	44	32	+12	48	30	+18	92	62	+30	30	3	0	1	37:06
at Syracuse	31	35	-4	41	40	+1	72	75	-3	9	7	10	4	8:42
North Carolina	32	31	+1	45	38	+7	77	69	+8	12	6	11	12	25:13
Wake Forest	52	46	+6	38	28	+10	90	74	+16	18	6	4	3	27:40

# Single-Game Highs & Lows - NC State vs. Opponents

TEANA ULOUD		- J	0000	
TEAM HIGHS	NC STA			DNENTS
POINTS		vs. FIU (11/15/22)	82	Notre Dame (1/24/23)
FG MADE		vs. Austin Peay (11/7/22)	31	FIU (11/15/22)
FG ATTEMPTS		vs. FIU (11/15/22)	71	Georgia Tech (1/17/23)
FG%		vs. Austin Peay (40-of-65) (11/7/22)	.569	Miami (29-of-51) (1/14/23)
3FG MADE		2x; last at Boston College (2/11/23)	12	Wake Forest (2/22/23)
3FG ATTEMPTS		3x; last at Syracuse (2/14/23)	32	Furman (12/13/22)
3FG%		vs. Florida State (12-of-20) (2/1/23)	.526	Campbell (10-of-19) (11/11/22)
FREE THROWS MADE		vs. Notre Dame (1/24/23)	36	North Carolina (1/21/23)
FREE THROW ATTEMPTS	32	vs. Campbell (11/11/22)	39	North Carolina (1/21/23)
FREE THROW %	1.000	at North Carolina (12-of-12) (1/21/23)	.941	Syracuse (16-of-17) (2/14/23)
REBOUNDS	42 3	3x; last at Syracuse (2/14/23)	48	North Carolina (2/19/23)
<b>OFFENSIVE REBOUNDS</b>	16	vs. Florida State (2/1/23)	18	2x; last by North Carolina (2/19/23)
ASSISTS	21	2x; last vs. Coppin State (12/6/22)	22	Miami (12/10/22)
STEALS		2x; last vs. Furman (12/13/22)	11	2x; last by Furman (12/13/22)
BLOCKED SHOTS	11 ;	at Wake Forest (1/28/23)	6	Miami (1/14/23)
TURNOVERS		vs. Dayton (11/24/22)	22	2x; last by Duke (1/4/23)
FOULS		at North Carolina (1/21/23)	22	Campbell (11/11/22)
				campson (11, 11, 22,
TEAM LOWS	NC STA	TE	0990	DNENTS
POINTS		at Virginia (2/7/23)	50	Austin Peay (11/7/22)
FG MADE		at Virginia (2/7/23)	16	Austin Peay (11/7/22)
FG ATTEMPTS		vs. Campbell (11/11/22)	45	Louisville (12/22/22)
FG%		at Clemson (21-of-68) (12/30/22)	.308	Austin Peay (16-of-52) (11/7/22)
3FG MADE		vs. Campbell (11/11/22)	1	Austin Peay (11/7/22)
			8	3x; last by Virginia (2/7/23)
3FG ATTEMPTS		vs. Butler (11/25/22)		
3FG%		vs. Pitt (6-of-27) (12/2/22)	.095	Georgia Tech (2-of-21) (1/17/23)
FREE THROWS MADE		2x; at Syracuse (2/13/23)	3	Butler (11/25/22)
FREE THROW ATTEMPTS		2x; at Syracuse (2/13/23)	4	Butler (11/25/22)
FREE THROW %		at Wake Forest (7-of-16) (1/28/23)	.389	Campbell (7-of-18) (11/11/22)
REBOUNDS		at North Carolina (1/21/23)	24	Wake Forest (2/22/23)
OFFENSIVE REBOUNDS		at North Carolina (1/21/23)	4	3x; last by Wake Forest (2/22/23)
ASSISTS		3x; last at Wake Forest (1/28/23)	4	Louisville (12/22/22)
STEALS		at Wake Forest (1/8/23)	1	4x; last by Wake Forest (2/22/23)
BLOCKED SHOTS		2x; last vs. Florida State (2/1/23)	0	3x; last by Miami (12/10/22)
TURNOVERS		2x; last vs. North Carolina (2/19/23)	4	Miami (12/10/22)
FOULS	10	vs. Georgia Tech (2/4/23)	9	Boston College (2/11/23)
INDIVIDUAL HIGHS	NC STAT			DNENTS
POINTS	33	Terquavion Smith, vs. Coppin State (12/6/22)	31	Hunter Tyson, Clemson (12/30/22)
FG MADE	14	DJ Burns, at Wake Forest (1/28/23)	9	4x; last by Hunter Tyson, Clemson (12/30/22)
FG ATTEMPTS	26	DJ Burns, at Wake Forest (1/28/23)	18	Chuck Harris, Butler (11/25/22)
FG% (min. 5 made)	1.000 (5-		.875 (7	
3FG MADE	6	Terquavion Smith, vs. Florida State (2/1/23)	6	Gradey Dick, Kansas (11/23/22)
		Terquavion Smith, vs. Coppin State (12/6/22)		
		Casey Morsell, vs. William & Mary (11/29/22)		
		Casey Morsell, vs. FIU (11/15/22)		
		Jarkel Joiner, vs. FIU (11/15/22)		
3FG ATTEMPTS	13	Terquavion Smith, at Clemson (12/30/22)	12	Gradey Dick, Kansas (11/23/22)
		Terguavion Smith, vs. Elon (11/19/22)		
3FG% (MIN. 3 MADE)	.857 (6-7	) Casey Morsell, vs. FIU (11/15/22)	.833 (5	5-6) Cormac Ryan, Notre Dame (1/24/23)
FREE THROWS MADE	11	Terquavion Smith, vs. Notre Dame (1/24/23)	14	RJ Davis, North Carolina (1/21/23)
		Jarkel Joiner, vs. Dayton (11/24/22)		
FREE THROW ATTEMPTS	13	Terquavion Smith, vs. Notre Dame (1/24/23)	14	RJ Davis, North Carolina (1/21/23)
		Jarkel Joiner, vs. Dayton (11/24/22)		
FT% (MIN. 3 MADE)	1.000 (9-		1 000	(14-14) RJ Davis, North Carolina (1/21/23)
REBOUNDS	13	Dusan Mahorcic, vs. Elon (11/19/22)	1.000	Armando Bacot, North Carolina (1/21/23)
OFFENSIVE REBOUNDS	6	Ernest Ross, vs. Miami (1/14/23)	6	2x; last by Armando Bacot, North Carolina (1/21/23)
OTTENSIVE REDUCINDS	U	DJ Burns, vs. Vanderbilt (12/17/22)	U	2x, iast by Armanuo Bacot, North Carolina (2/19/23)
ACCIETE	11		0	2vi leat by Judah Mintz Oversion (2/11/22)
ASSISTS	11	Jarkel Joiner, at Syracuse (2/14/23)	9	2x; last by Judah Mintz, Syracuse (2/14/23)
STEALS	6	Terquavion Smith, vs. FIU (11/15/22)	4	Justyn Mutts, Virginia Tech (1/7/23)
BLOCKED SHOTS	5	Ebenezer Dowuona, at Virginia (2/7/23)	5	Ja'von Franklin, Georgia Tech (2/4/23)
TURNOVERS	8	Terquavion Smith, vs. Dayton (11/24/22)	7	Malachi Smith, Dayton (11/24/22)

# **GAME NOTES**



				FG	3P	FT	Re	bou	nds	Fo	uls	тр		то	<b>0</b> T	Blo	cks	,	Shooti	ng By Pe	riod
NO.	Name		Min	M-A	M-A	M-A	OR	DR	тот	PF	FD	IP	AS	10	51	BS	BA	+/-	1 <sup>st</sup> FG%	12-26	46.2
0	Nick Guadarrama	F	22:39	2-4	1-2	0-0	0	1	1	3	2	5	2	2	2	0	1	-21	3PT%	4-10	40.09
44	Seth Pinkney	C	13:52	2-2	0-0	1-2	0	4	4	1	1	5	1	0	1	2	0	-12	FT%	4-7	57.1
1	Dashon Gittens	G	21:51	3-6	1-2	0-0	0	з	3	2	1	7	1	1	0	1	0	-20	2 <sup>nd</sup> FG%	19-32	59.4
2	Denver Jones	G	28:07	7-12	2-7	3-5	0	1	1	0	3	19	1	5	2	0	0	-26	3PT%	1-8	12.5
3	Javaunte Hawkins	G	21:29	0-2	0-2	0-0	0	1	1	0	0	0	4	2	0	0	0	-24	FT%	3-8	37.5
4	Arturo Dean		17:45	3-10	0-0	0-0	2	2	4	3	0	6	2	4	2	0	0	-20	GM FG%	31-58	53.4
21	John Williams Jr.		20:27	6-8	0-1	2-2	1	3	4	2	2	14	2	2	1	1	1	-20	3PT%	5-18	27.8
33	Mohamed Sanogo		18:12	4-5	0-0	1-5	0	4	4	3	5	9	0	1	1	0	0	-2	FT%	7-15	46.7
12	Dante Wilcox		07:51	0-0	0-0	0-0	0	0	0	1	0	0	0	1	0	0	0	-24	Dead	Ball Rebo	unds: 4
23	Petar Krivokapic		15:10	1-3	1-3	0-1	1	0	1	1	1	3	1	3	0	0	0	-8			
11	Jayden Brewer		06:10	3-6	0-1	0-0	0	0	0	0	0	6	0	0	0	0	2	0			
24	Jaden Grant		03:25	0-0	0-0	0-0	0	2	2	0	0	0	0	1	0	0	0	6			
25	Cameron Wilson		03:02	0-0	0-0	0-0	0	1	1	0	0	0	0	0	0	0	0	6			
Tean	n						1	1	2			0		0							
Tota	ls			31-58	5-18	7-15	5	23	28	16	15	74	14	22	9	4	4	-33			

				FG	3P	FT	Re	bou	inds	Fo	uls	TP	AS	70	07	Blo	cks	,	5	Shooti	ng By Pe	ri
NO.	Name		Min	M-A	M-A	M-A	OR	DR	тот	PF	FD	IP	AS	10	51	BS	BA	+/-	1 <sup>st</sup> F	•G%	20-37	
11	Dusan Mahorcic	F	20:57	4-5	0-0	4-5	3	5	8	1	4	12	1	1	2	0	0	23	3	BPT%	10-19	
0	Terquavion Smith	G	22:11	6-15	1-8	2-2	1	3	4	3	4	15	6	5	6	1	2	20	F	т%	7-8	
1	Jarkel Joiner	G	28:35	9-15	6-8	2-2	1	2	3	1	2	26	5	0	3	0	0	30	2 <sup>nd</sup> F	G%	19-39	
5	Jack Clark	G	11:26	1-4	0-2	0-0	0	0	0	2	0	2	1	0	0	0	0	7	3	BPT%	5-14	
14	Casey Morsell	G	27:02	10-13	6-7	0-0	2	2	4	2	0	26	0	1	3	0	1	22	F	<b>T%</b>	7-9	
24	Ernest Ross		18:21	2-3	0-1	0-1	0	5	5	2	1	4	0	0	0	3	0	10	GM F	G%	39-76	
30	D.J. Burns Jr.		15:38	0-3	0-0	3-4	1	3	4	4	2	3	1	2	0	0	1	16	3	BPT%	15-33	
10	Breon Pass		19:18	2-6	0-3	3-3	0	1	1	0	2	7	4	3	2	0	0	26	F	T%	14-17	
23	Greg Gantt		11:29	0-0	0-0	0-0	0	3	3	0	0	0	1	1	0	0	0	25		Dead	Ball Rebo	ur
4	LJ Thomas		12:32	5-7	2-2	0-0	1	1	2	1	1	12	2	0	1	0	0	10				
21	Ebenezer Dowuona		03:25	0-3	0-0	0-0	2	0	2	0	0	0	0	0	0	0	0	-6				
12	Chase Graham		03:02	0-1	0-1	0-0	0	1	1	0	0	0	0	0	0	0	0	-6				
20	Alex Nunnally		03:02	0-1	0-1	0-0	0	0	0	0	0	0	0	0	0	0	0	-6				
22	Jordan Snell		03:02	0-0	0-0	0-0	0	0	0	0	0	0	0	0	0	0	0	-6				
Tear	n						3	0	3			0		0								
Tota	lls			39-76	15-33	14-17	14	26	40	16	16	107	21	13	17	4	4	33				
												Tech	niaa	Ee	كيمار	Sanith	. + Sl-	6.10				

	FIU	NCSU							
	-		Points from	FIU	NCSU	Period b	V Po	riod S	coring
	/	39 (2 <sup>nd</sup> 3:55)	runnovers	13	26		<u> </u>	2nd	TOT
Best Scoring Run	8(2 <sup>nd</sup> 12:52)	13(1 <sup>st</sup> 10:25)	Paint	46	44				
Lead Changes		1	Second Chance	4	19	FIU	32	42	74
Times Tied		1	Fast Breaks	20	37	NCSU	57	50	107
Time with Lead	00:35	38:08	Bench	38	26	NCSU	57	50	107

NC	TAA.					0		Elc 1/19/	sketba In at 22 PNC -23 Me	NC Area	Sta na, Ra	ite sleigh	inal			Off	icials	: Ron G	roove	r, Lee Cas	Game Du Attenda	me: 1:00 P iration: 1:5 ince: 11,35 iy Morrisse
lon	- 63		Re	cord: 1-	<u> </u>														_			
				FG	3P	FT			Inds		uls	ΤР	٨S	то	ST	Blo	cks	+/-			ng By Pe	riod
NO.	. Name		Min	M-A	M-A	M-A			TOT	PF	FD		~0		۰.	BS	BA		1 <sup>st</sup>	FG%	9-30	30.0%
14	Zac Ervin	F	30:48	3-12	0-5	0-0	0	5	5	1	0	6	1	0	0	0	0	-16		3PT%	5-15	33.3%
4	Sam Sherry	С	23:24	2-5	1-3	3-3	1	4	5	1	2	8	0	1	0	0	0	-16		FT%	4-5	80%
0	Sean Halloran	G	34:33	4-13	1-6	0-0	0	4	4	1	2	9	6	3	1	0	3	-14	2 <sup>n</sup>	d FG%	14-29	48.3%
3	Max Mackinnon	G	38:51	5-7	1-2	0-0	0	5	5	2	0	11	3	3	1	2	0	-4		3PT%	2-10	20.0%
5	Torrence Watson	G	33:10	6-14	4-8	4-6	2	6	8	0	4	20	1	2	0	0	0	-4		FT%	6-8	75%
2	JaDun Michael		10:32	2-2	0-0	1-2	0	2	2	2	2	5	0	0	0	0	0	-2	GI	/ FG%	23-59	39.0%
30	Andrew Junkin		06:32	0-0	0-0	0-0	0	1	1	3	1	0	1	0	0	0	0	-3		3PT%	7-25	28.0%
33	John Bowen		09:53	0-4	0-1	0-0	1	2	3	1	0	0	0	0	2	0	1	8		FT%	10-13	76.9%
22	LA Pratt		12:17	1-2	0-0	2-2	0	0	0	1	1	4	2	0	0	0	0	-4		Dead	Ball Rebo	unds:2,
Tea	m						1	3	4			0		1								
Tota	als			23-59	7-25	10-13	5	32	37	12	12	63	14	10	4	2	4	-11				
IC S	tate - 74		Re	cord: 4-	D						Tecł	nnica	al Fo	uls:I	Mac	kinno	n 2 <sup>n</sup>	<sup>d</sup> 4:04				
				FG	3P	FT	Re	bou	nds	Fo	uls	ΤР	AS	то	<b>ст</b>	Blo	cks			Shooti	ng By Pe	riod
NO.	Name		Min	M-A	M-A	M-A	OR	DR	тот	PF	FD	11	AS	10	51	BS	BA	+/-	1 <sup>st</sup>	FG%	13-36	36.1%
11	Dusan Mahorcic	F	22:07	4-6	0-0	1-2	3	10	13	2	3	9	0	1	0	2	0	6		3PT%	7-19	36.8%
0	Terquavion Smith	G	34:49	6-16	4-13	0-0	0	1	1	3	3	16	5	1	2	0	0	9		FT%	4-4	100%
1	Jarkel Joiner	G	30:08	3-6	1-1	0-0	1	2	3	2	1	7	4	3	1	1	0	12	2 <sup>n</sup>	d FG%	16-33	48.5%

							Tool	hnio	al Fo		Mol	:	~ 200	110.4	014-		:- on	d a.o.a			
Tota	als			29-69	11-33	5-6	9	32	41	13	11	74	15	7	6	4	2	11			
Tear	m						0	2	2			0		0							
24	Ernest Ross		04:35	0-2	0-1	2-2	0	0	0	0	1	2	0	0	0	0	0	-10	Dead	Ball Rebo	unds: 0, 0
10	Breon Pass		07:59	0-1	0-1	0-0	0	0	0	0	0	0	0	0	0	0	0	-1	FT%	5-6	83.3%
4	LJ Thomas		10:08	0-4	0-1	0-0	2	з	5	0	1	0	2	1	0	0	0	-1	3PT%	11-33	33.3%
30	D.J. Burns Jr.		17:53	1-5	0-0	2-2	0	0	0	2	2	4	1	1	0	0	1	5	GM FG%	29-69	42.0%
14	Casey Morsell	G	36:56	6-11	3-6	0-0	1	6	7	2	0	15	1	0	1	0	1	14	FT%	1-2	50%
5	Jack Clark	G	35:25	9-18	3-10	0-0	2	8	10	2	0	21	2	0	2	1	0	21	3PT%	4-14	28.6%
1	Jarkel Joiner	G	30:08	3-6	1-1	0-0	1	2	3	2	1	7	4	3	1	1	0	12	2nd FG%	16-33	48.5%
0	Terquavion Smith	G	34:49	6-16	4-13	0-0	0	1	1	3	з	16	5	1	2	0	0	9	FT%	4-4	100%

	ELON	ST							
		-	Points from	ELON	ST	Period b	v Pe	riod S	coring
Biggest lead	3 (1 <sup>st</sup> 17:54)	13 (2 <sup>nd</sup> 17:47)	Turnovers	6	10		1st	2nd	TOT
Best Scoring Run	7(1st 11:28)	12(1st 12:25)	Paint	32	34				
Lead Changes		3	Second Chance	6	6	ELON	27	36	63
Times Tied		2	Fast Breaks	9	15	ST	37	37	74
Time with Lead	00:38	36:08	Bench	9	6	51	37	3/	74

54.1% 52.6% 87.5% 48.7% 35.7% 51.3% 45.5% 82.4%

GAMI	#3/ 5: Nov		23, 2	022	•	IMP		. Al				l.	GAME (				ER		02	?◆	IM			IREN/		
			Official Baskett NC Stat			al				Game Dur	: 12:00 PM ation: 2:05							ficial Basket Daytor	at NC	State					Game Du	me: 4:00 PM uration: 2:0 ndance: 61
NCAA			Atlantis Resort -							Attenda	nce: 1,275	NCAA				11		lantis Resort 122 Bad Boy I				ind			Atten	iluance. 61
e			2022 Bad Boy M	lowers Batt	le 4 Atlantis	8		Official	Is: Tony Padilla, B	ert Smith. 1	fodd Austin												Officials: Gar	y Maxwell, Larry	Spaulding, Ch	hance Moor
NC State - 74	Record:	4-1										Dayton - 64		Rec	FG	3P	FT	Rebound	s Fou	le l			Blocks	Sho	oting By Pe	ariod
	FG		Rebounds			STOS	Blocks	+/-	Shootin	g By Per		NO. Name		Min		M-A		OR DR TO		D TP	AS T	) ST	BS BA +	1 <sup>st</sup> FG9		50.0%
NO. Name	Min M-A		OR DR TO				BS BA	+/-	1 <sup>st</sup> FG%	11-31	35.5%	2 Toumani Cam		F 35:28		0-4	1-2	2 5 7			3 1	1		3PT		20.0%
11 Dusan Mahorcic	F 24:40 2-7		5 4 9	2 2			2 0 0	6	3PT%	5-13	38.5%	15 DaRon Holme		F 32:52		0-0		3 3 6	2		0 3			2 FT%		20%
0 Terquavion Smith	G 35:47 5-15		1 2 3	5 6			1 2 0	1	FT%	4-4	100%	55 Mike Sharavja 11 Malachi Smith		F 27:14 G 32:07		1-1 0-2		0 1 1	1		0 0			2 <sup>nd</sup> FG9		47.8%
1 Jarkel Joiner	G 39:14 6-15		1 6 7	1 4			2 0 0	-9	2 <sup>nd</sup> FG%	13-31	41.9%	24 Kobe Elvis		G 34:23		0-2	0-0	0 1 1	4		4 1	2	0 0 -			16.7% 81.8%
5 Jack Clark	G 33:02 2-6		0 3 3				0 0 0	-2	3PT%	3-9	33.3%	23 R.J. Blakney		24:37		0-1	0-1	1 1 2	2		0 0		0 0 -1			49.1%
14 Casey Morsell	G 36:33 6-10		3 5 8	2 2			2 1 0	-4	FT%	14-18	77.8%	22 Mustapha Am	ızil	07:43		1-1	1-2	1 1 2			0 2		0 0 -		% 2-11	18.2%
30 D.J. Burns Jr.	15:20 3-7							-12		24-62	38.7%	12 Zimi Nwokeji		02:51		0-0	0-0	0 1 1			0 0		0 0 -3		10-16	62.5%
24 Ernest Ross 10 Breon Pass	06:58 0-1	0-1 0-0	0 0 0	1 0	0		0 0 0	-4 -6	3PT%	8-22	36.4%	21 Richard Amae 42 Brady Uhl	etule	00:33		0-0		0 0 0			0 0		0 0 0		ad Ball Rebo	ounds: 2, 1
	08:26 0-1	0-0 0-0	0 1 1	0 1	0	2	1 0 0	-6	FT%	18-22	81.8%	42 Brady Uni 50 Ty Locklear		00:33		0-0		0 0 0			0 0					
Team					•	-			Dead E	all Rebou	unds: 1, 0	52 Cole Hatkevic	:h	00:33		0-0		0 0 0				0	0 0 0			
Totals	24-6	2 8-22 18-22					9 3 0	-6				54 Atticus Schule		00:33	0-0	0-0	0-0	0 0 0	0	0 0	0 0	0	0 0 0			
			Technic	cal Fouls	s:Bench	2 <sup>nd</sup> 13:3	3Coach 2 <sup>nd</sup>	13:33				Team						3 4 7	'	0	3	1				
Kansas - 80	Record:	5-0										Totals			26-53	2-11	10-16	10 18 2	3 19	7 64	13 1	3 7	0 4 -1	2		
	FG					AS TO	ST Blocks	-/-		g By Per								Techn	ical Fo	uls:Amz	il 2 <sup>nd</sup> 1	2:09Co	bach 2 <sup>nd</sup> 10:	06		
NO. Name	Min M-A		-				BS BA			14-32	43.8%	NC State - 76		Rec	ord: 5-1				-	. – –	_	-				
10 Jalen Wilson	F 34:49 5-15						2 0 0	3	3PT% FT%	9-14 2-4	64.3% 50%	NO. Name		Min	FG M-A	3P M-A	FT M-A	Rebound			AS T	о ѕт	Blocks BS BA +	- 1 <sup>st</sup> FG <sup>o</sup>	oting By Pe 5 15-30	50.0%
24 KJ Adams, Jr.	F 24:39 4-7 G 35:20 4-7						0 0 0	-3				11 Dusan Mahor	cic	F 24:27		0-0	1-2			3 9	0 2	2 0		5 3PT		33.3%
3 Dajuan Harris	G 35:20 4-7 G 34:50 7-17						3 0 0		2 <sup>nd</sup> FG%	10-26	38.5%	0 Terguavion Sr		G 37:08		2-7	1-2	0 3 3		5 11		3 1		) FT%		50%
4 Gradey Dick 15 Kevin McCullar	G 33:45 2-6			3 1				4	3PT%	1-7	14.3%	1 Jarkel Joiner		G 32:50		2-5	11-13	0 3 3		7 27	0 0		0 0 7		13-27	48.1%
0 Bobby Pettiford				2 3				4	FT%	20-25	80%	5 Jack Clark		G 34:57		0-3	0-0	3 6		0 10		2		5 <b>3PT</b>	% 2-10	20.0%
23 Ernest Udeh Jr.							0 0 1	6	GM FG% 3PT%	24-58	41.4%	14 Casey Morse		G 38:14		2-6	0-0	3 3 (		1 8		2	0 0 1			80%
23 Ernest üden Jr. 1 Joseph Yesufu	08:59 1-2 05:15 0-1	0-0 0-0					0 0 0	0	3P1% FT%	10-21	47.6%	30 D.J. Burns Jr. 24 Ernest Boss		15:00		0-0	0-0	1 1 1	2 1	0 10		0 0		GM FG		49.1%
35 Zuby Eijofor	05.15 0-1						0 0 0	-		22-29	75.9%	24 Ernest Ross 4 LJ Thomas		04:30		0-0	0-0	0 1	1	1 1 0 0	1 0	0 0		4 3PT 6 FT%		27.3% 73.7%
Team	04.32 040	0-0 0-0	3 1 4		0	0 0	0 0 0	5	Dead E	all Rebou	inds: 5, 0	12 Chase Graha	m	00:33		0-0	0-0	0 0 1		0 0		0	0 0		ad Ball Rebo	
	015	8 10-21 22-2	-		•	14 40	7 0 3					13 KJ Keatts		00:33	0-0	0-0	0-0	0 0	0 0	0 0		0 0	0 0			
Totals	24-5	8 10-21 22-2	29 10 29 3	59 I/ I	7 80	14 13		_				20 Alex Nunnally		00:33		0-0	0-0	0 0		0 0		0 (	0 0			
						Technic	al Fouls::	IONE				21 Ebenezer Dov	vuona	00:33		0-0	0-0	0 0		0 0		0 0	0 0			
NCS	KAN	Points from	NCS I									22 Jordan Snell		00:33	0-0	0-0	0-0	0 0 0		0 0		0	0 0 0	)		
Biggest lead 3 (1st 18)	3) 9 (2 <sup>nd</sup> 11:14)	Turnovers		19 P			Scoring					Team			00.57	0.00	11.10	3 2 1		0	10 1		4 0 4	-		
Best Scoring Run 8(2 <sup>nd</sup> 18:	/ 1 /	Paint		28		1st 2nd	I TOT					Totals			28-57	0-22	14-19	13 21 3	4 17			6 7	4 0 1			
Lead Changes	5	Paint Second Cha		19	NCS	31 43	74													Techr	nical F	ouls:S	mith 2 <sup>nd</sup> 15:	15		
Times Tied	10	Fast Breaks		16			+						DAY	NC	-	Point	ts from	DAY	NCS	Perio	d by P	eriod <sup>e</sup>	Scoring			
Times fied Time with Lead 07:35	25:52	Fast Breaks Bench	s 22 8	4	KAN	39 41	80					Biggest lead	10 (1 <sup>st</sup> 11:58		,	Turn	overs	17	22		1st	2nd	TOT			
Time with Lead 07:35	25:52	Derich	8	4								Best Scoring Run	7(2 <sup>nd</sup> 7:06)		10:46)	Paint		46	38	DAY		32	64			
												Lead Changes		9	1	Saco	nd Ch	ance 13	17	DAY						
														9								-	÷.			
												Times Tied	14:53	1 23:0			Breaks		10	NCS	36	40	76			

<text><text><text><text><text></text></text></text></text></text>				TATE 70											, WILL						
<text></text>		GAME 7:	NOVE	MBER 2	5 🔶 IM	PERIA	IL ARE	NA			GAM	IE 8: I	NOVL	MB	ER 29,	202	?♦	PNC	AREN	IA 🛛	
Nume         Image: Property and the prope	VCAA		1	Butler	at NC State	radise Island		Game Du Atte	uration: 1:45 ndance: 385	NCAA					illiam & Ma 11/29/22 PNC	ry at NC S			Official	G	Same Time: 7:0 Same Duration: Attendance: 11 Bart Lenox, JD
Name         Min         As         Name         Min		<b>B</b>					Officials: C	wen Shortt, Bill Covington, C	hance Moore	William & Mary - 64											
No. Name         Min         us         ka         ka        ka        ka <t< th=""><th>utier - 61</th><th></th><th></th><th>FT Rebounds</th><th>Fouls</th><th></th><th>Blocks</th><th>Shooting By P</th><th>eriod</th><th>NO. Name</th><th></th><th></th><th></th><th></th><th></th><th></th><th>AS T</th><th></th><th></th><th></th><th>g By Period 11-29 37.9</th></t<>	utier - 61			FT Rebounds	Fouls		Blocks	Shooting By P	eriod	NO. Name							AS T				g By Period 11-29 37.9
41       Sinda Luñalus       1       35.56       17       1       1       0       2       3       4       2       0       1       1       0       1       0       0       1       0       0       1       0       0       0       1       0       0       1       0       0       0       1       0	NO. Name				TP	AS TO ST															3-8 37.5
15       Marry Bales       C 3325       4-11       0       1       2       0       0       1 <th1< th="">       1</th1<>	41 Simas Lukosius	F 35:56	1-7 1-3	0-0 1 6 7	0 2 3	4 2 0	0 1 -10	) 3PT% 1-10	10.0%												3-5 60
2       Encl. hunder Jur       G       3312       5       9       0       1       1       1       0       0       1       0	15 Manny Bates	C 33:25	4-11 0-1	0-1 2 7 9	4 4 8	0 2 0	3 0 -15	FT% 1-1	100%												11-28 39. 4-11 36
3 Cluck Harins G       64000       918       15       11       12       3       3       20       2       1       0       0       1       12       1	2 Eric Hunter Jr.	G 33:12	5-9 2-3	0-0 2 5 7	3 1 12				51.6%												4-11 36.4 10-15 66.7
13       Jayden Trylor       G       83       5       7.6       2.8       2.2       1       2.8       2.8       1.1       1.0       0       1.1       1.0       0	3 Chuck Harris		9-18 1-5	1-1 1 2 3	3 3 20	2 1 0	0 0 -15								1 1 2	1 0 0					22-57 38.6
12. m/pscala       0x3 0 0 0 0 0 0 0 0 0 0 0 0 0 0 0 0 0 0	13 Javden Tavlor		7-16 2-8	2-2 1 2 3				FT% 2-3		11 Jack Karasin	ski	17:09 2	2-5 1-3	1-2	2 2 4	1 2 6	0 0	1 0	0 -10		7-19 36.8
14       Percent formas       0.549       0.1       0.0       0       1       0       0       1       0       0       1       0       0       1       0       0       1       0       0       1       0       0       1       0       0       1       0       0       1       0       0       1       0       0       1       0       0       1       0       0       1       0 <td>12 Myles Tate</td> <td>06:48</td> <td>0-0 0-0</td> <td>0-0 0 1 1</td> <td>0 0 0</td> <td>0 1 0</td> <td>0 0 -4</td> <td>GM FG% 26-62</td> <td>41.9%</td> <td></td> <td>1</td> <td></td> <td></td> <td></td> <td></td> <td>~ - ~</td> <td></td> <td></td> <td></td> <td>FT%</td> <td>13-20 65.0</td>	12 Myles Tate	06:48	0-0 0-0	0-0 0 1 1	0 0 0	0 1 0	0 0 -4	GM FG% 26-62	41.9%		1					~ - ~				FT%	13-20 65.0
22       Contro Turbull       0635       0.0       0.0       0 <td></td> <td></td> <td>0-1 0-0</td> <td>0-0 0 0 0</td> <td>1 0 0</td> <td></td> <td>Dead B</td> <td>all Rebounds:</td>			0-1 0-0	0-0 0 0 0	1 0 0															Dead B	all Rebounds:
Team       3       1       0       2	22 Connor Turnbull	06:35	0-0 0-0	0-0 0 2 2	1 0 0	0 0 0	1 0 0	FT% 3-4	75.0%												
Totals         26-62         62-03         10         26         86         14         12         61         10         14         1         5         3         15           C State - 76         Record: 6-1           Technical Pouls::NONE           No. Name         Nin         FOU         97         8         10         0         1         12         3         17         16         8         17         11         2         3         13         1         0         1         0         1         0        0	leam -			3 1 4	0	2	11	Dead Ball Beb	ounds:0.0												
C State - 76         Record: 61         Technical Fouls:NONE           C State - 76         Record: 61         FG         BP         FT         Rebounds         Fouls         Totals         22.57         7:19         12.02         12.2         17.15         64         17.11         2.1         7.15         16.0         17.15         16.0         17.15         16.0         17.15         16.0         17.15         16.0         17.15         16.0         17.15         16.0         17.15         16.0         17.15         16.0         17.15         16.0         17.15         16.0         17.15         16.0         17.15         16.0         17.15         16.0         17.15         16.0         17.15         16.0         17.15         17.15         16.0         17.15         17.1	otals	2	6-62 6-20	3-4 10 26 36	14 12 61	10 14 1	5 3 -15	5													
LC State - 76       Record: 6-1       It is 1       Construction       Record: 6-1       Recor					1	-				Team		- · · · · ·			1 0 1	0	1	1			
No. Name         Min         Max         Max         Max         No. Name         Min         Max         <	0.01-1- 70	<b>D</b>				recinica	Fours. NON	L		Totals		22	2-57 7-19	13-20	11 22 33	17 15 64	8 1	7 11 2	7 -21		
NO. Name         Nin         A         A         o	C State - 76			ET Deheum	de Feule		Bleeke	Cheating By D	arlad								Tecl	nnical Foul	s::NONE		
11       Diam Maborici       F       23250       610       0       0       1       0       1       0       1       0       1       0       1       0       1       0       1       0       1       0       1       0       1       0       1       0       1       0       1       0       1       0       1       0       1       0       1       0       1       0       1       0       0       0       0       0       0       0       0       0       0       0       1       0       0       0       0       0       0       0       0       0       0	No. Namo				TP	AS TO ST	T			NC State - 85							_				
0       Terquavion Smith       G       36.51       4.14       2.5       0.0       0       5       5       3       2       10       0       3       9       10       10       0       3       9       10       10       0       1       0       1       0       1       0       1       0       1       0       1       0       1       0       1       0       1       0       1       0       1       0       1       0       0       1       0       0       1       0       0       1       0       0       1       0				-	-	1 0 1				NO No							AST				
1       Jarkel Joiner       G       34/28       4-11       0       2       2       6       5       3       0       1       0       1       4       1       0       1       1       0       1       0       1       4       1       0       1       0       1       4       1       0       1       0       1       4       1       0       0       2       2       6       1       1       1       0																	1.				17-32 53. 7-15 46.
Inductor       Control       Contro       Control       Control																					2-5 40.
14       Casey Morsell       G       34       1       3       2       8       1       0       1       1       1       0       1       1       0       1       0       1       0       1       0       1       0       1       0       1       0       1       0       1       0       1       0       0       1       0       0       1       0       0       1       0       0       1       0       0       1       0       0       1       0							• • •	-										3 3 0			14-31 45.2
24       Enset Roos       1434       12       0       1       1       2       0       1       1       2       0       0       1       1       2       0       0       1       1       2       0       0       1       1       2       0       0       1       1       2       0       0       1       1       2       0       0       1       1       2       0       0       1       1       2       0       0       0       0       1       1       2       0       1       1       2       0       0       0       0       1       0								0.170 40												3PT%	5-13 38.5
30 D.J. Burns Jr.       16:10       6-11       0.0       2.4       2       1       3       0       2       1       1       0 <td< td=""><td></td><td></td><td></td><td></td><td></td><td></td><td></td><td></td><td></td><td></td><td></td><td></td><td></td><td></td><td></td><td></td><td></td><td></td><td></td><td></td><td>9-14 64.3</td></td<>																					9-14 64.3
4 Linomas       0404       0.0       0.0       0.1       1       0       1       0       1       0       1       0       1       0       1       0       1       0       1       0       1       0       1       0       1       0       1       0       1       0       1       1       0       1       1       0       1       1       1       0       0       1       1       1       0       1       1       1       0       1       1       1       0       1       1       1       0       1       1       0       0       1       1       0       0       1       0       1       1       0       0       1       0       1       1       0       0       1       1       0       0       1       1       0											cic										31-63 49.2
10       Brean       08:24       2.3       0.0       0.0       0       1       0       1       0       1       0       0       0       0       0       0       1       0       0       1       0       0       1       0       0       1       0       0       1       0       0       1       0       0       1       0       0       1       0					• • - • •																12-28 42.1 11-19 57.1
But         NCS         But         NCS         But         State         Constraint																					all Rebounds:
Points from         BUT         NCS           Bagest lead         5 (1*1323)         20 (2*0 10.57)           Paint         34         40           Second Changes         5           Fine with Lead         06:18         32:53           Burn         0.5         1           New With Lead         06:18         32:53		00.24	2-3 0-0				0 0 11	Dead Ball Reb	ounds:3,0											Dead B	all neooullus.
Technical Fouls::NONE         Technical Fouls::NONE         Biggest lead       Colspan="6">Colspan="6">Colspan="6">Colspan="6">Colspan="6">Colspan="6">Colspan="6">Colspan="6">Colspan="6"Cols			0.05 5.45		-	-															
BUT         NCS           Biggest lead         5 (1*11323) 20 (2nd 10.57)         Turnovers         6 (21)         1 st         2nd         Turnovers         6 (21)         1 st         2nd         Turnovers         6 (21)         1 st         2nd         7 st         1 st         2nd         2nd         1 st         2nd         2nd         2nd         2nd	otais	2	9-65 5-15	13-16 10 27 3	3/ 12 14 /6			-			m										
But         NCS         Points from         BUT         NCS           agested ad         5 (1°1323)         20 (2°10 (057))         10         0						Technica	I Fouls::NON	E													
Biggest lead       5 (1*1323)       20 (2rd 10.57)       Turnovers       6 (2)       Period by Period Scoring         Beet Scoring Run       8(2rd 55)       13(4*127)       Fait       Add	В	UT NCS																			
Bases Scoring Run       Bg/2rd 555       Tigt 1277       Failure 3       Totals	Biggest lead 5 (1st	13-23) 20 (2nd 10-										02.40 0	-0 0-0	1-2					0 -12		
Vest Scoring Run         Ist(1+2)         Paint         34         40         BUT         22         39         61           imes Tied         5         5         6cond Chance         8         10         12 <td><b>33</b></td> <td>, (</td> <td>/ 10/110</td> <td></td> <td></td> <td>1st 2nd</td> <td>TOT</td> <td></td> <td></td> <td></td> <td></td> <td>31</td> <td>1-63 12-2</td> <td>8 11-19</td> <td></td> <td>÷</td> <td></td> <td></td> <td>2 21</td> <td></td> <td></td>	<b>33</b>	, (	/ 10/110			1st 2nd	TOT					31	1-63 12-2	8 11-19		÷			2 21		
Center         Second Chance         8         10         Images         Second Chance         8         10         Past Breaks         Images         Past Breaks         Past Breaks         Past Breaks         Images         Images <td> (</td> <td> /</td> <td></td> <td></td> <td></td> <td>22 39</td> <td>61</td> <td></td>	(	/				22 39	61														
Immes fred         3         Fast breaks         15         12         NCS         35         41         76           Biggest lead         3 (1 <sup>s1</sup> 15:08)         37 (2 <sup>c2</sup> 4.32)         Turnovers         25         25         14         76           Best breaks         0 6:18         32:53         9         0         20         15         41         76           Best breaks         13:22 <sup>s1</sup> 0:20         9         15         14         76           Time with Lead         0:6:18         32:53         9         14         76         9         15         14         76           Best Scoring Run 13(2 <sup>s1</sup> 0.58)         14(2 <sup>s1</sup> 0.58)         14(2 <sup>s1</sup> 0.58)         14(2 <sup>s1</sup> 0.58)         14(2 <sup>s1</sup> 0.58)         14         76         14         76		-			10						WM	NCST									
Imme with Lead         Ub:18         32:53         Bench         0         20         1st         2nd         ToT           Best Scoring Run [12/2*0.56]         1/1*0.56]         1/2*0.56]						35 41	76			Biggest lead											
Lead Changes         6         Second Chance         8         11         WM         28         36         64           Times Tied         2         Fast Breaks         13         20         NCST         42         42         95	ime with Lead 06	32:53	Benc	n 0	20					55	- ( /	- ( -	/				1st	2nd TO	Т		
Lead Changes         b         Second Changes         1           Times Tied         2         Fast Breaks         13         20											-(						<b>A</b> 28	36 64			
																20			_		
Time with Lead 02:38 36:03 Bench 33 24 100 12 00										Times fied	02:38	2 36:03					<b>ST</b> 43	42 85	5		

# **GAME NOTES**

# PITT 68, NC STATE 60 GAME 9: DECEMBER 2, 2022 ◆ PNC ARENA

# NC STATE 94, COPPIN STATE 72 GAME 10: DECEMBER 6, 2022 ◆ REYNOLDS COLISEUM

		Official Basketball I	Box Score - Final		Game Time: 7:00 PM			Official Basketball Bo		Game Time: 7:00 PM
		Pittsburgh a	at NC State		Game Duration: 1:59 Attendance: 12.798			Coppin St. at		Game Duration: 2:01 Attendance: 5,500
NC44		12/02/22 PNC A			Attendance: 12,798	NCAA		12/06/22 PNC Are 2022-23 Men's B		
a a a a a a a a a a a a a a a a a a a		2022-23 Men's	's Basketball			a		LOLL-LO MUITO L		entine, Bill Covington, Jr., Clare Aubry
				Officials: Bert	Smith, Ron Groover, Tommy Morrissey	Coppin St 72	Record: 4-7			
Pittsburgh - 68	Record: 6-3 (1-	.,					FG 3P		UIS TP AS TO ST Blocks +/-	Shooting By Period
	FG 31			Blocks +/-	Shooting By Period	NO. Name	Min M-A M-A		FD BS BA	1st FG% 11-32 34.4%
NO. Name	Min M-A M-		PF FD	BS BA	1 <sup>st</sup> FG% 13-24 54.2%		10:02 0-3 0-2 37:14 8-17 3-4		1 0 0 2 0 0 1 -27 5 24 9 3 0 0 2 -17	3PT% 2-14 14.3% FT% 8-14 57.1%
2 Blake Hinson	F 26:20 4-9 2-		3 4 13 0 1 0		3PT% 3-9 33.3%		34:56 4-6 0-0		5 13 1 4 2 0 0 -27	2 <sup>nd</sup> FG% 14-34 41.2%
4 John Hugley IV	F 14:09 1-3 0-		3 3 2 0 3 0		FT% 4-5 80%		26:34 3-11 1-8		0 7 0 1 0 0 0 -12	3PT% 4-13 30.8%
0 Nelly Cummings	G 35:28 1-7 1-		3 5 6 4 1 1	0 0 12	2nd FG% 12-30 40.0%		14:28 2-4 0-2	1-1 2 0 2 1	1 5 0 0 2 0 0 -19	FT% 8-10 80%
3 Greg Elliott	G 30:15 3-6 1-		2 1 7 1 3 2		3PT% 3-13 23.1%	1 Justin Steers	21:57 5-8 0-0	5-7 1 5 6 5	4 15 0 1 0 1 3 9	GM FG% 25-66 37.9%
11 Jamarius Burton	G 37:39 9-14 0-		1 6 24 4 2 2	0 0 7	FT% 8-10 80%	13 Alex Rojas	03:58 0-2 0-2		0 0 0 0 0 0 -9	3PT% 6-27 22.2%
22 Nike Sibande	23:21 4-9 2-	4 0-0 0 3 3	2 0 10 1 0 0	0 1 -1	GM FG% 25-54 46.3%	2 Mike Hood	09:44 1-7 1-4		0 3 0 2 1 0 0 -5	FT% 16-24 66.7%
31 Jorge Diaz Graham	06:02 0-1 0-		0 0 0 0 2 0	1 0 -1	3PT% 6-22 27.3%	33 Luka Tekavcic	06:58 1-1 0-0		0 2 0 0 0 0 0 3	Dead Ball Rebounds: 4, 0
33 Federiko Federiko	24:49 3-5 0-	0 0.0 1 1 2	3 0 6 0 1 0	1 0 9	FT% 12-15 80.0%	0 Malik Battle 20 Christian Sutton	19:23 0-2 0-2 12:41 1-3 1-3		0 0 0 0 0 0 0 1 0 3 0 1 0 0 0 -4	
5 Nate Santos	01:57 0-0 0-	0 0.0 0 1 1	0 0 0 0 0	0 0 4	Dead Ball Rebounds: 1, 0	11 CJ Scott	02:05 0-2 0-0		0 0 0 0 0 0 1 -3	
Team		0 1 1	0 1			Team	02.00 0-2 0-0	3 1 4		
Totals	25-54 6-2	22 12-15 4 29 33	17 19 68 10 14 5	4 2 8		Totals	25-66 6-27		16 72 10 14 5 1 7 -22	
			Technical	Fouls::NONE					Technical Fouls:Gross 1 <sup>st</sup> 16:26	
NC State - 60	Record: 7-2 (0-	-1)	1001111001	- outonic		NC State - 94	Record: 8-2			
No State - 00	FG 3	· · · · · · · · · · · · · · · · · · ·	Fouls	Blocks	Shooting By Period		FG 3F	P FT Rebounds Fo	TP AS TO ST Blocks +/-	Shooting By Period
NO. Name	Min M-A M-		PF FD TP AS TO ST	BS BA +/-	1 <sup>st</sup> FG% 10-34 29.4%	NO. Name	Min M-A M-		FD BS BA	1st FG% 18-35 51.4%
11 Dusan Mahorcic	F 13:23 3-4 0-		3 3 9 1 1 1	0 0 6	3PT% 3-15 20.0%		20:12 1-3 0-		1 2 4 4 0 1 1 14	3PT% 10-19 52.6%
0 Terguavion Smith	G 32:07 5-13 3-		4 3 15 4 2 2		FT% 5-7 71.4%		28:50 12-21 6-1		5 33 7 2 2 0 0 26	FT% 3-7 42.9%
1 Jarkel Joiner	G 38:03 0-12 0-		1 4 1 2 5 1	0 1 -9			35:30 11-17 5- 31:34 1-7 0-		5 29 1 2 2 0 0 23 2 3 5 1 3 0 0 15	2 <sup>nd</sup> FG% 18-34 52.9%
5 Jack Clark	G 26:21 0-8 0-		3 1 2 1 0 1	2 2 0	-		33:48 3-9 1-		0 7 2 0 2 1 0 11	3PT% 3-10 30.0% FT% 6-9 66.7%
14 Casey Morsell	G 39:36 4-8 1-		2 0 9 1 1 1	0 1 -9	3PT% 3-12 25.0% FT% 7-12 58.3%	30 D.J. Burns Jr.	15:12 3-5 0-		2 6 2 1 0 2 0 -4	GM FG% 36-69 52.2%
30 D.J. Burns Jr.	21:54 5-10 0-		2 4 13 0 2 0			4 LJ Thomas	08:16 1-1 0-		0 2 0 0 0 0 0 -5	3PT% 13-29 44.8%
23 Greg Gantt	13:39 1-1 1-		2 0 3 0 1 1	0 0 -8	GM FG% 21-60 35.0% 3PT% 6-27 22.2%	24 Ernest Ross	10:36 3-3 0-		1 8 0 0 1 2 0 17	FT% 9-16 56.3%
4 LJ Thomas	10:14 2-2 1-		0 0 5 0 0 1		FT% 12-19 63.2%	10 Breon Pass	09:30 1-2 1-		0 3 0 1 0 0 0 4	Dead Ball Rebounds: 2, 0
21 Ebenezer Dowuona	00:44 0-0 0-		1 0 0 0 0 0			21 Ebenezer Dowuona	01:40 0-0 0-		1 1 0 0 0 0 5	
24 Ernest Ross	03:59 1-2 0-			0 0 1	Dead Ball Rebounds: 5, 0	12 Chase Graham 13 KJ Keatts	01:13 0-1 0-		0 0 0 0 1 0 0 1	
	03.59 1-2 0-	0 2 2	1 2 3 0 0 0	0 0 -5		20 Alex Nunnally	01:13 0-0 0-			
Team			0 0			22 Jordan Snell	01:13 0-0 0-			
Totals	21-60 6-2	27 12-19 12 27 39				Team		1 0 1	0 0	
						Totals			17 94 21 12 11 7 1 22	
			Technical	Fouls::NONE		lotais	36-69 13-3	29 9-16 13 28 41 16	17 34 21 12 11 7 1 22	
UP	NCSU					Totais	36-69 13-	29 9-16 13 28 41 16	Technical Fouls::NONE	
	PC		CSU Period by Period	Scoring		CSU	NCSU		Technical Fouls::NONE	
Biggest lead 12 (2 <sup>nd</sup> 1)	0:30) 3 (1 <sup>st</sup> 18:43) Tu	urnovers 15 1	13 Period by Period	Scoring			NCSU Point	ts from CSU NCSU	Technical Fouls::NONE Period by Period Scoring	
Biggest lead         12 (2 <sup>nd</sup> 1)           Best Scoring Run         6(1 <sup>st</sup> 0)	0:30) 3 (1 <sup>st</sup> 18:43) 04) 7(2 <sup>nd</sup> 13:08) Pc	aint 30 2	CSU     Period by Period       13     1st       24     UD	I Scoring Id TOT		CSU Biggest lead 0 (1 <sup>st</sup> 20:00) 2	NCSU 25 (1 <sup>st</sup> 8:58) Turne	ts from CSU NCSU overs 13 18	Technical Fouls::NONE Period by Period Scoring 1st 2nd TOT	
Biggest lead         12 (2 <sup>nd</sup> 1)           Best Scoring Run         6(1 <sup>st</sup> 0):0           Lead Changes         6	PC           0:30)         3 (1 <sup>st</sup> 18:43)           04)         7(2 <sup>nd</sup> 13:08)           10         See	aint 30 2 econd Chance 4	Period by Period           13           24           9	I Scoring Id TOT		CSU	NCSU 25 (1 <sup>st</sup> 8:58) 12(1 <sup>st</sup> 8:58) Paint	ts from CSU NCSU overs 13 18	Technical Fouls::NONE Period by Period Scoring	
Biggest lead         12 (2 <sup>nd</sup> 10)           Best Scoring Run         6(1 <sup>st</sup> 0)	0:30) 3 (1 <sup>st</sup> 18:43) 04) 7(2 <sup>nd</sup> 13:08) Pa 10 Se 6 Fa	aint 30 2 econd Chance 4 stars Breaks 9 1	CSU     Period by Period       13     1st       24     UD	I Scoring Id TOT 5 68		CSU           Biggest lead         0 (1 <sup>st</sup> 20:00) 2           Best Scoring Run         8(1 <sup>st</sup> 6:12) 1	NCSU         Point           25 (1 <sup>st</sup> 8:58)         Turno           12(1 <sup>st</sup> 8:58)         Paint           Second         Second	ts from CSU NCSU overs 13 18 t 32 38	Technical Fouls::NONE Period by Period Scoring 1st 2nd TOT	

# MIAMI 80, NC STATE 73 GAME II: DECEMBER 10, 2022 🗢 WATSCO CENTER

# NC STATE 92, FURMAN 73 GAME 12: DECEMBER 13, 2022 ◆ PNC ARENA

	Official Basketball Box Score - Final	Game Time: 2:00 PM			Official Basketball Box Score - Fir	nal	Game Time: 6:30 PM
	NC State at Miami (FL)	Game Duration: 1:49 Attendance: 4,880			Furman at NC State		Game Duration: 2:06 Attendance: 9.996
NCAA	12/10/22 Watsco Center, Coral Gables	Attendance: 4,000	NCAA		12/13/22 PNC Arena, Raleigh		Attendance: 5,550
(e	2022-23 Men's Basketball	oover, John Gaffney, Tommy Morrissey	a		2022-23 Men's Basketball	Officiales Bonor Au	ers, Doug Sirmons, Brian O'Connell
NC State - 73	Record: 8-3 (0-2)	oover, John Ganney, Tommy Morrissey	Furman - 73	Record: 7-4		Officials. Hoge Ay	ers, boug armons, bran o conner
No State - 15	EG 2D ET Bohoundo Foulo Blooko	Shooting By Period		FG 3P	FT Rebounds Fouls	Blocks	Shooting By Period
NO. Name	Min M-A M-A M-A OR DR TOT PF FD TP AS TO ST BOOKS +/-	1 <sup>st</sup> FG% 18-35 51.4%	NO. Name	Min M-A M-A	M-A OR DR TOT PF FD	AS TO ST BIOCKS +/-	st FG% 11-29 37.9%
30 D.J. Burns Jr.	F 30:51 8-16 0-0 0-0 4 4 8 3 2 16 2 0 1 2 0 -7	3PT% 4-12 33.3%	13 Garrett Hien	F 19:31 3-7 1-2	2-2 2 4 6 2 2 9	3 0 2 0 0 -14	3PT% 4-13 30.8%
0 Terguavion Smith	G 39:05 7-17 3-11 2-4 1 3 4 2 3 19 7 2 1 1 0 -5	FT% 3-5 60%	20 Jalen Slawson	F 32:06 2-8 1-6	1-2 0 7 7 1 2 6	1 4 3 3 0 -12	FT% 3-6 50%
1 Jarkel Joiner	G 39:49 10-16 3-6 3-4 1 3 4 0 3 26 4 0 0 0 0 -8	2nd FG% 11-29 37.9%	1 JP Pegues	G 31:03 3-10 3-9	0-2 3 1 4 0 2 9	8 5 0 0 3 -15	nd FG% 16-33 48.5%
5 Jack Clark	G 10:55 1-1 1-1 0-0 0 5 5 5 0 3 1 1 1 0 0 2	3PT% 4-12 33.3%	3 Mike Bothwell	G 35:39 4-11 0-5	6-8 1 1 2 1 7 14	2 3 2 0 0 -25	3PT% 5-19 26.3%
14 Casey Morsell	G 33:58 2-6 1-4 2-2 0 2 2 0 2 7 0 1 0 1 0 -6	FT% 4-7 57.1%	5 Marcus Foster	G 18:04 3-9 2-4	0-0 0 2 2 2 1 8	1 3 1 0 1 -15	FT% 7-11 63.6%
21 Ebenezer Dowuona	07:26 0-0 0-0 0-0 0 0 2 0 0 1 0 1 0 0 0	GM FG% 29-64 45.3%	15 Tyrese Hughey	18:27 4-7 1-3	0-0 0 3 3 3 0 9	1 1 0 0 0 -10	GM FG% 27-62 43.5%
24 Ernest Ross	17:10 1-5 0-1 0-2 1 4 5 3 1 2 1 2 0 0 0 -1	3PT% 8-24 33.3%	24 Alex Williams	11:53 2-3 1-2	0.2 1 1 2 3 1 5	1 0 0 0 0 -11	3PT% 9-32 28.1%
10 Breon Pass	07:08 0-3 0-1 0-0 0 0 0 0 0 0 0 0 0 0 0 0 -2	FT% 7-12 58.3%	4 Ben VanderWal	19:48 3-4 0-1	1-1 2 5 7 3 1 7	0 1 2 0 0 15	FT% 10-17 58.8%
23 Greg Gantt	13:38 0-0 0-0 0-0 0 4 4 3 0 0 0 2 0 1 0 -8	Dead Ball Rebounds: 3.0	11 Carter Whitt	11:31 3-3 0-0	0-0 1 2 3 3 0 6	1 3 1 0 0 -8	Dead Ball Rebounds: 3, 0
Team	202 0 0		12 Jonny Lawrence	01:58 0-0 0-0	0-0 0 1 1 0 0 0	0 0 0 0 0 0	
Totals	29-64 8-24 7-12 9 25 34 18 11 73 16 8 4 5 0 -7		0 Blake Harris	00:00 0-0 0-0	0-0 0 0 0 0 0 0	0 0 0 0 0	
	Technical Fouls::NONE	1	14 Rett Lister	00:00 0-0 0-0	0-0 0 0 0 0 0 0	0 0 0 0 0	
		-	Team		1 0 1 0	0	
Miami (FL) - 80	Record: 10-1 (2-0) FG 3P FT Rebounds Fouls		Totals	27-62 9-32	10-17 11 27 38 18 16 73	18 20 11 3 4 -19	
NO. Name	TPLAS TO ST	Shooting By Period 1 <sup>st</sup> FG% 14-38 36.8%				Technical Fouls::NONE	
		• • • • • • • • • • • • • • • • • • • •	NC State - 92	Record: 9-3			
15 Norchad Omier	F 33:11 5-13 0-2 1-2 1 10 11 2 3 11 1 0 1 0 1 11 G 36:13 8-13 2-4 4-5 1 4 5 1 4 22 8 0 1 0 0 17	3PT% 1-9 11.1%	NC State - 32	FG 3P	FT Rebounds Fouls	Blocks	Shooting By Period
2 Isaiah Wong 11 Jordan Miller		FT% 5-6 83.3%	NO. Name	Min M-A M-A	M-A OR DR TOT PF FD	AS TO ST BS BA +/-	st FG% 17-33 51.5%
24 Nijel Pack	G 38:01 8-15 2-5 7-8 1 4 5 0 6 25 3 0 1 0 1 9 G 29:16 3-10 1-4 2-2 1 2 3 3 1 9 5 1 0 0 1 1	2 <sup>nd</sup> FG% 16-28 57.1%		F 16:43 3-3 0-0	1-1 1 4 5 1 1 7	2 0 2 0 0 21	3PT% 7-16 43.8%
55 Wooga Poplar	G 14:24 2-4 0-1 0-0 0 3 3 2 3 4 3 2 0 0 0 -10	3PT% 5-10 50.0%		G 32:50 9-17 4-8	2-2 2 3 5 3 2 24	5 3 3 1 0 19	FT% 7-11 63.6%
		FT% 9-11 81.8%		G 30:39 3-10 0-4	4-7 0 4 4 3 4 10		nd FG% 14-33 42.4%
4 Bensley Joseph		GM FG% 30-66 45.5%		G 25:27 5-8 2-5	3-3 1 3 4 0 2 15		
1 Anthony Walker 3 Christian Watson	03:41 1-2 0-0 0-0 2 0 2 0 1 2 0 0 0 0 0 -4 03:31 0-3 0-0 0-0 2 0 2 0 0 0 0 0 0 0 2 -4	3PT% 6-19 31.6%		G 30:35 5-11 4-9	3-3 0 3 3 2 2 17	0 1 1 1 0 24	3PT% 5-15 33.3% FT% 11-13 84.6%
		FT% 14-17 82.4%	23 Greg Gantt	12:04 0-2 0-0	0.0 1 1 2 1 0 0		GM FG% 31-66 47.0%
0 AJ Casey		Dead Ball Rebounds: 4, 0	24 Ernest Ross	12:14 0-1 0-0	0.0 1 2 3 1 1 0	0 1 1 2 0 3	3PT% 12-31 38.7%
5 Harlond Beverly	16:13 3-3 1-1 0-0 0 1 1 1 0 7 0 1 1 0 0 16 2 0 2 0 1 1		4 LJ Thomas	19:04 4-6 2-2	4-4 3 2 5 2 3 14	0 1 4 0 1 9	FT% 18-24 75.0%
Team			21 Ebenezer Dowuona	08:48 0-1 0-0	1-4 2 3 5 3 3 1	0 0 0 0 0 -3	Dead Ball Rebounds: 1. 0
Totals	30-66 6-19 14-17 10 28 38 11 18 80 22 6 4 0 5 7	1	10 Breon Pass	07:40 2-5 0-2	0.0 1 0 1 0 0 4	0 2 1 0 0 -1	Dead bail Nebbunds. 1, 0
	Technical Fouls::NONE		12 Chase Graham	00:59 0-1 0-1		0 1 1 0 0 -2	
NCS	MIA Internet and		13 KJ Keatts	00:59 0-1 0-0	0.0 0 0 0 0 0 0	0 0 0 0 0 -2	
Biggest lead 16 (1st 8	1:07) 8 (2 <sup>nd</sup> 0:17) Turpovere 4 10		20 Alex Nunnally	00:59 0-0 0-0	0.0 0 0 0 0 0 0	0 0 0 0 0 -2	
			22 Jordan Snell	00:59 0-0 0-0	0.0 1 0 1 0 0 0	0 0 0 0 0 -2	
Best Scoring Run 7(1st 13:			Team		0 3 3 0		
Lead Changes	3 Second Chance 4 4		Totals	31-66 12-31	18-24 13 28 41 16 18 92	16 15 17 4 3 19	
Times Tied	4 Fast Breaks 9 21 MIA 34 46 80		Totala	01-00 12-01	10.24 10 20 41 10 10 32	Technical Fouls::NONE	
Time with Lead 32:06	6 04:22 Bench 2 9 MIA 34 46 80					Technical Fouls::NONE	
			FUR	ST	ts from FUR ST Period	by Period Scoring	
			Biggest lead 2 (1st 19:34)		overs 9 19	1st 2nd TOT	
			Best Scoring Run 11(1st 8:06)	) 11(1 <sup>st</sup> 11:52) Paint	32 34		
			Lead Changes		nd Chance 14 13 FUR	29 44 73	
			Times Tied		Breake 15 26		
			Time with Lead 00:33	39:01 Benc		48 44 92	
			00.35	Dene	2. 13		

# **GAME NOTES**

#### NC STATE 76. LOUISVILLE 64 NC STATE 70, VANDERBILT 66 GAME 13: DECEMBER 17, 2022 ◆ UNITED CENTER GAME 14: DECEMBER 22, 2022 ◆ PNC ARENA Game Time: 9:30 PM Game Duration: 1:50 Attendance: 5,570 Game Time: 7:00 PM Game Duration: 2:03 Attendance: 12,446 NC State at Vanderbilt Louisville at NC State NC44 22 United Center 22-23 Men's Bas NCAA 2/22/22 PNC Arena, R 2022-23 Men's Baske vers, Bert Smith, Cl NC State - 70 ord: 10-3 Louisville - 64 Record: 2-11 (0-3) FG M-A 5-6 5-7 FG M-A Rebounds OR DR TOT Shooting By Period FT M-A Rebounds OR DR TOT PF FD TP AS TO ST Blocks BS BA Shooting By Period 3P M-A FT M-A Fouls PF FD Blocks 3P M-A TF AS TO ST 13-31 4-13 4-6 NO. Nam Min BS BA EG% 41.9 NO. Nam Min EG% 10-24 41.7 No No No BS 0 3 2 2 1 3 2 0 1 3 0 0 0 3 0 1 2 5 1 1 0 0 0 0 0 0 1 0 0 0 1 0 0 0 1 0 1 0 0 0 0 1 0 0 0 0 1 30 D.J. Burns Jr. 0 Terquavion Smith 1 Jarkel Joiner F 27:51 G 36:16 G 38:38 G 33:40 6-9 6-20 3-8 2-7 3PT% FT% 30.89 66.79 0-1 1-3 2-5 1-2 10-11 3PT% FT% 66.7% 66.7% 1 Mike James 5 Brandon Huntley-Hatfield F 34:32 F 37:37 4-6 4-6 0-0 2-8 1-1 2-6 2-6 0-0 0-0 0-0 0-1 0-0 6-6 2-4 5-6 1-2 1-2 3 5 2 0 1 0 0 0 0 0 05 39 9 4 0-1 1-1 5 12 0 3 3 0 5 2 0 1 1 0 0 0 0 0 12 16 1 15 0 5 0 5 0 0 0 0 0 0 0 r170 4-b 65.7% rd FG% 13-21 61.9% 3PT% 0-2 0.0% FT% 10-18 55.6% M FG% 23-45 51.1% 3PT% 4-8 50.0% FT% 14-24 58.3% Daag Rell Babungter 5.0 0.0% 2 6 1 1 0 1 1 0 3 0 4 1 0 0 7-10 0 1 g 5 8 12 7 15 0 0 2 0 FG% 11-27 40.79 21 Sydney Curry 24 Jae'Lyn Withers F 23:19 F 16:42 0-0 0-0 1 4 1 2 5 3 3 2<sup>nd</sup> FG% 13-21 3PT% 0-2 FT% 10-18 GM FG% 23-45 3PT% 4-8 FT% 14-24 5 Jack Clark 3-9 11-14 24-58 7-22 15-20 40.7 % 33.3% 78.6% 41.4% 31.8% 3 2 6 1 0-3 24 Jae'Lyn Withers 3 El Ellis 12 JJ Traynor 22 Kamari Lands 4 Roosevelt Wheele 15 Hercy Miller 23 Alexander Payne 0 Devin Ree 11 Fabio Basili Team 5 Jack Clark 14 Casey Morsell 4 LJ Thomas 21 Ebenezer Dowu 24 Ernest Ross 10 Breon Pass 6 0 G 36:14 6-10 0 3 3 3 G 35:30 2-9 0-1 2-7 0-0 2-2 0-0 0-0 1-2 0-0 1-3 0-0 1-1 0-0 0-0 4 1 1 0 0 0 1 2 0 0 0 0 35:30 09:18 19:43 09:46 06:18 02:27 0-0 0-1 1-3 0-0 0-0 0-0 0-0 0-0 04:34 1 2 -1-07:34 0 1 3 -2 -8 -2 -8 2 0 2 0 1 75.0% 03:58 0 Dead Ball Re Dead Ball Rel Team 0 0 2 2 11 7 4 5 2 4 Totals 24-58 7-22 15-20 13 25 38 17 16 02:38 0 02:10 0-0 0-0 2 0 1 0 Technical Fouls::NONE 0 0 0 0 1 23-45 4-8 14-24 6 27 33 18 17 64 5 19 8 5 3 -12 Vanderbilt - 66 FG M-A 6-10 Totals **ЗР** м-а 4-8 OR DR TOT Fouls 08 DR TOT PF FD 0 2 2 2 1 2 2 4 1 4 1 2 3 1 1 AS TO ST TF NO. Name 10 Myles Stute Min 32:06 M-A 0-1 Technical Fouls: BS BA FG% 3PT% 14-32 5-12 43.8 0 2 0 1 0 1 0 3 0 41.79 71.49 NC State - 76 Record: 11-3 (1-2) 1 1 0 1 0 0 1 0 0 0 0 0 0 0 2 0 0 0 2 0 0 0 0-1 4-5 FG M-A 8-10 4-14 4-10 Shooting By Period FG% 12-33 36 3PT% 4-12 33 FT% 3-6 5 21 Liam Robbins C 26:15 3-12 1 FT% 5-7 10 4 12 6 4 2 12 3P M-A FT M-A Rebounds Fouls OR DR TOT PF FD G 26:15 G 19:29 G 26:37 G 30:32 17:27 13:45 29:16 04:02 TP AS TO ST Liam Roopins Jordan Wright Sezra Manjon Trey Thomas Colin Smith Quentin Millora-Brown O Twith Lowpage FT% 3PT% FT% M FG% 3PT% FT% 11-28 1-9 5-7 25-60 6-21 39.3% 11.1% 71.4% 41.7% 28.6% 36.49 33.39 509 2-5 5-12 2-6 1-3 1-2 5-8 0-2 0-0 2-6 0-2 0-0 0-1 0-1 0-0 2-2 0-0 2-2 0-1 2-3 NO. Nam Min BS BA 1 1 0 1 3 2 3 3 1 1 2 3 3 1 2 2 4 3 0 2 30 D.J. Burns Jr. 0 Terquavion Smith F 33:49 G 32:39 0-0 3-6 1-3 1-7 5-7 0-0 0-2 0-1 2 0 0 0 1-2 3-7 4-5 5-5 0-0 0-0 0-0 1-2 5 2 9 6 2 2 3 3 3 3 0 3 5 7 1 7 0 0 3 7 3 2 3 1 1 2 1 0 1 3 2 0 3 5 0 48.3% Jarkel Joiner G 37:17 G 36:52 FG% 14-29 1 Jarkel Joiner 5 Jack Clark 14 Casey Morsell 21 Ebenezer Dowuona 24 Ernest Ross 4 LJ Thomas 4-10 4-11 5-9 1-3 0-2 3PT% FT% M FG% 3PT% FT% 6-14 11-15 26-62 10-26 14-21 42.9% 73.3% 41.9% 38.5% 66.7% 8 4 1 1 3 14 0 0 1 G 29:35 06:11 03:51 10-14 0 Tyrin Lawrence 71.4% 3 Paul Lewis 04:33 0-2 0-0 0 0 0 19:46 0-3 2 Totals 25-60 6-21 10-14 12 18 30 16 17 66 7 9 4 2 5 -4 2 2 4 0 0 0 26-62 10-26 14-21 12 21 33 18 16 76 17 8 6 3 5 12 Team Dead Ball Re Totals NCS VAN NCS VAN Points from Period by Period Scoring 1st 2nd TOT Technical Fouls: Smith 1st 12:45 Biggest lead 5 (2<sup>nd</sup> 12:40) 8 (2<sup>nd</sup> 19:04) Turnovers55Paint2832Second Chance915 Turnovers Paint UL ST Best Scoring Run 13(2<sup>nd</sup> 12:40) 7(2<sup>nd</sup> 19:04) UL ST Points from Period by Period Sc NCS 34 36 70 Lead Changes Biggest lead 5 (1st 9:09) 18 (2nd 13:06) Turnovers 6 13 Paint 38 30 Second Chance 6 7 Fast Breaks 12 11 1st 2nd TOT Fast Breaks Times Tie 9 Best Scoring Run 9(1st 15:20) 17(2nd 13:47) VAN 38 28 66 UL 28 36 64 2 18 Time with Lead 16:47 18:55 Bench Lead Changes

Times Tied

Time with Lead 08:56

# CLEMSON 78, NC STATE 64 GAME 15: DECEMBER 30, 2022 ♦ LITTLEJOHN COLISEUM

# NC STATE 84, DUKE 60 GAME 16: JANUARY 4, 2023 ♦ PNC ARENA

10 3

Bench

26:40

ST 31 45 76

				(	Official Ba	skethal	Box Sci	ore - Fir	nal					Gar	me Time: 4	:00 PM							0	official B	asketha	II Box Sci	nre - F	inal					Game T	ime: 7:00 PM
							t Clen								ne Duratio											NC St							Game D	uration: 2:06
NCAA					12/30/22 L				n					A	ttendance	5,969	M	744								Arena, R							Attend	lance: 15,188
a a					2023	2-23 Mer	's Baske	tball								-	Y C	2						202	22-23 Me	n's Baske	ball							
NC State - 64		cord: 1										Official	s: Roger Ayer	s, Lee Ca	ssell, Doug	Shows	Duke					1-4 (2-2)								(	Officials: T	ed Valentine, M	ike Roberts	, Keith Kimble
NC State - 64	He	FG	3P	FT	Paha	unds	Foulo	<u> </u>			Plo	cks	C 1	ooting D	By Period		Duke	- 60		не	FG	1-4 (2-2) 3P	FT	Daha		Fouls	-			Bloc		Chee	ting By P	ariad
NO. Name	Min	M-A	M-A	M-A	OR DR		PF FD	TP	AS 1	TO ST	BS	BA +/	- 1 <sup>st</sup> FG			1.9%	NO	. Name		Min	M-A	M-A	FI M-A		R TOT	PF FD	ΤР	AS 1	TO S	T	KS +/-	1 <sup>st</sup> FG%	7-24	29.2%
30 D.J. Burns Jr.	F 18:49		0-0	1-2	1 5		5 1	5	0	3 1	1	0 -6				1.9%		Mark Mitchell		25:19	3-6	0-0	0-2	4 2		0 1	6	3	2 1	-	3 -13	3PT%		33.3%
0 Terguavion Smith	G 33:36		3-13	8-10	0 3	3	3 8	21		1 0	0	2 -1				6.7%		Dereck Lively II		23.19	0-1	0-0	1-2	0 3		1 1	1		2 1		0 0	5P1%	6-9	66.7%
1 Jarkel Joiner	G 35:56		0-3	2-2	1 3	4	0 4	6		0 0	0	1 -1				B.9%		Kyle Filipowski		27:29	4-10		6-8	1 7		3 7	14	1	4 0		0 -21	2 <sup>nd</sup> FG%		50.0%
5 Jack Clark	G 33:07	2-7	1-3	2-3	5 6	11	2 2	7		0 1	0	0 -9		T% 5-		9.4%		Jaylen Blakes		a 17:45	1-3	0-1	0-0	1 1	2	3 0	2	0	3 1	0	1 -12	2 1 G //		33.3%
14 Casey Morsell	G 36:33			0-0	2 5	7	4 1	13	0	1 1	1	1 -1				3.3%		Jeremy Roach		22:58	0-8	0-2	4-4	2 1	3	1 3	4	1	1 1		3 -22	FT%	11-16	
10 Breon Pass	09:08		0-2	0-0	0 1	1	1 0	0	0	2 0	1	0 -1				0.9%		Darig Whitehead		22:52	4-8	4-7	0-0	0 3	3	1 0	12	1	4 1	0	1 -25	GM FG%		39.6%
21 Ebenezer Dowuona	21:11	4-6	0-0	1-1	1 1	2	4 1	9		1 0	0	1 -8		T% 8-		5.8%	15	Ryan Young		20:25	4-4	0-0	3-5	1 2	3	5 3	11	2	2 0	0 0	0 -17	3PT%	5-15	33.3%
4 LJ Thomas	04:47	0-2	0-1	0-0	0 1	1	1 0	0	0	0 0	0	0 0	FT	% 14	-18 77	7.8%	5	Tyrese Proctor		20:41	2-5	0-1	1-2	0 3	3	2 4	5	1	4 0	0 0	1 -5	FT%	17-25	68.0%
24 Ernest Ross	06:53	1-1	1-1	0-0	0 1	1	2 0	3	0	0 1	0	0 -5		ead Ball	Rebound:	s:3,0	13	Jacob Grandison		14:16	0-1	0-1	2-2	0 1	1	0 1	2	1	0 0	0 0	8- 0	Dea	d Ball Reb	ounds: 2.0
Team					4 1	5		0		0							14	Jaden Schutt		07:58	1-1	1-1	0-0	0 1	1	0 0	3	0	0 0	0 0	0 -1			
Totals		21-68	8-31	14-18	14 27	41	22 17	64	11	8 4	3	5 -1-	4				21	Christian Reeves		04:13	0-1	0-0	0-0	0 1	1	2 0	0		0 0		0 1			
					Tec	hnica	Eoule	·Coac	h 2 <sup>nd</sup>	17:48	Moree	ell 2 <sup>nd</sup> 1:2	24				12	Kale Catchings		03:36	0-0	0-0	0-0	0 1	1	0 0	0	1	0 0	0	0 3			
Clemson - 78		ecord: 1	1 2 /2 /		160	mica	i i ouia	.00ac	112	17.40	10130	511 2 1.2					Tear	m						0 3	3		0		0					
Clemson - 78		FG	3P	, FT	Poho	undo	Fouls	1 1			PL	ocks	Sh	ooting E	By Period		Tota	als			19-48	5-15	17-25	9 2	9 38	18 20	60	11 :	22 5	5 2	9 -24			
NO. Name	Min	M-A	M-A	M-A	OR DR		PF FD		AS 1	IO ST		BA +/	1 <sup>st</sup> FG	-	•	0.3%												Tee	chnica	al Fouls	::NONE			
5 Hunter Tyson	F 37:22			9-9	2 13		2 6	31	0	1 0	-	0 14		T% 2		3.6%	NC S	tate - 84		Re	cord: 12	2-4 (2-3)	)											
22 RJ Godfrey	F 05:07	1-1	0-0	1-2	0 0	0	3 1	3		0 0		0 8				00%					FG	3P	FT	Rebo	ounds	Fouls				- Blog	ks .	Shoo	ting By P	Period
24 PJ Hall	F 22:51	2-9	1-4	0-0	1 4	5	1 4	5		3 0		0 -6				5.6%	NO.	. Name		Min	M-A	M-A	M-A		в тот	PF FD	TP	AS	TO S	BS		1 <sup>st</sup> FG%	18-39	46.2%
1 Chase Hunter	G 35:35			3-4	0 2		0 2	12	3	1 1	1	1 13		T% 4-		0.8%	21	Ebenezer Dowuon	na F	23:49	2-5	0-0	0-2	0 4	4	2 3	4	0	0 0	) 1	1 10	3PT%	6-15	40.0%
11 Brevin Galloway	G 25:26		0-3	2-2	0 2		2 1	2		0 1	0	0 1				3.9%	23	Greg Gantt	F	30:10	2-4	0-2	0-0	2 3	3 5	2 1	4	1	0 3	3 2	0 17	FT%	2-2	100%
4 Ian Schieffelin	08:43	3-6	0-0	0-0	0 3	3	0 0	6	0	1 0	0	2 -7				1.7%	0	Terquavion Smith	G	33:28	8-19	4-8	4-5	2 (	) 2	1 8	24	0	3 3	3 1	0 20	2 <sup>nd</sup> FG%	15-31	48.4%
0 Josh Beadle	29:09		0-1	1-1	0 1	1	4 2	5	1	0 0	1	0 4		T% 6-		0.0%	1	Jarkel Joiner	G	35:12	8-18	5-10	0-0	2 4	4 6	0 2	21	9	0 2	2 0	1 27	3PT%	4-11	36.4%
2 Dillon Hunter	18:38	1-2	0-1	2-2	0 3	3	2 2	4	2	0 0	0	0 13	3 FT	% 22	-24 91	1.7%		Casey Morsell	G	a 35:05	4-10	0-4	0-0	4 6	5 10	2 0	8	0	0 1	1 1	0 22	FT%	6-13	46.2%
10 Ben Middlebrooks	17:09	3-8	0-3	4-4	5 2	7	3 3	10	1	1 1	0	0 20	) [	ead Ball	Rebound:	s:2.0	4	LJ Thomas		13:21	1-2	1-2	0-0	0 4	4	3 0	3	3	1 1	1 0	0 9	GM FG%	33-70	47.1%
Team					0 4	4		0		0								D.J. Burns Jr.		16:11	7-10	0-0	4-8	1 (		4 4	18		2 (		0 14	3PT%	10-26	38.5%
Totals		25-60	6-20	22-24	8 34	42	17 21	78	13	7 3	5	3 14	1					Ernest Ross		05:41	0-0	0-0	0-0	0 2		5 0	0		0 0		0 7	FT%	8-15	53.3%
									Tec	hnica	I Fou	Is::NON	IF					Breon Pass		02:27	1-1	0-0	0-0	0 0		1 0	2		0 0		0 -2	Dea	d Ball Reb	ounds: 2, 0
NCS	CL												-					Chase Graham		01:09	0-0	0-0	0-0	0 0	0 (	0 0	0		0 0		0 -1			
			Point	s from		CI CI	JPe	eriod I	oy Pe	riod S	Scorin	q						KJ Keatts		01:09	0-0	0-0		0 0		0 0	0		0 0		0 -1			
Biggest lead 5 (1st 13:5			Turno	overs	9	9 11	1		1st	2nd	TOT	Ē.						Alex Nunnally		01:09	0-0	0-0		0 0		0 0	0		0 0		• •			
Best Scoring Run 9(1st 13:55	2) 12(2 <sup>nd</sup>	0:30)	Paint		18				21	43	64							Jordan Snell		01:09	0-1	0-0	0-0	0 0		0 0	0		0 0	0 0	0 -1			
Lead Changes	2		Seco	nd Cha	ince 14	4 13	3	ICS	21	43	64						Tear					1					•			-1	- 1			
Times Tied	4		Fast I	Breaks	C	) 7		CU	28	50	78						Tota	als			33-70	10-26	5 8-15	13 2	6 39	20 18	84		_	_				
Time with Lead 04:39	31:2	7	Benc	h	13	2 25	5	.0	20	30	/0																	Tee	chnica	al Fouls	::NONE			
																			DU	ST	1	Points	from	Г	U S	T		D.		Scoring				
																	Bigg	gest lead 0 (1	st 20:00) 2	29 (2 <sup>nd</sup> 3		Turno			2 3				2nd		-			
																	Best	t Scoring Run 4(1	st 5:14)	15(1 <sup>st</sup> 12		Paint			26 3	4					1			
																	_	d Changes	0			Secon	d Cha			7 0	U	22	38	60	1			
																		es Tied	0	)		Fast B			7 2	<u>م</u>	_			L	1			
																	_		00:00	36:4		Bench		3		3	т	44	40	84	1			

# **GAME NOTES**

NC STATE 83, MIAMI 81 (OT)

NORTH CAROLINA 80. NC STATE 69

# NC STATE 73, VIRGINIA TECH 69 GAME 17: JANIJARV 7, 2023 📥 CASSELL COLISEIIM

NC STATE 78. GEORGIA TECH 66

GAM	E 17: JAI	NUARY				SELL (	COLI		G	AME 18	: JA						NC	C ARE	NA		
NCAA		c	NC Stat	e at Virgi	Score - Final inia Tech Blacksburg, Va. sketball			Game Time: 7:30 PM Game Duration: 1:56 Attendance: 8,925							C State Raleigh					Game D	ne: 12:00 PM uration: 2:21 ance: 16,819
						Offic	ials: Bert Sr	mith, Tommy Morrissey, Jemel Spearmar					LULL LU	man a bua	(Gtotal		Official	Is: Bill Covingto	on Jr., Raymie Sty	ons, Claren	ce Armstrong
NC State - 73		: 13-4 (3-3)							Miami (FL) - 81	Reco	ord: 14-3 (										
NO. Name	F Min M	A M-A M-A		nds Fou TOT PF	TP AS	TO ST BI	BA +/-	Shooting By Period 1 <sup>st</sup> FG% 15-33 45.5%	NO. Name	Min	FG 3 M-A M-		Rebound OR DR T		TP	AS TO		Blocks BS BA +	1 <sup>st</sup> FG%	ting By P 14-25	eriod 56.0%
21 Ebenezer Dowuona	F 23:29 1					0 0 1	0 10		15 Norchad Omier		6-9 0-			13 4	1 13	1 4	0		2 3PT%	2-8	25.0%
23 Greg Gantt	F 37:09 0-			9 4	2 1 1	1 2 1	0 8	FT% 2-3 66.7%	2 Isaiah Wong		7-9 2-				5 25	1 3		0 1 5		2-4	50%
0 Terquavion Smith	G 38:49 6-					2 3 0	2 4	2	11 Jordan Miller		4-7 1-		1 0	1 2	4 13	2 1			6 2 <sup>nd</sup> FG%	13-21	61.9%
1 Jarkel Joiner	G 28:22 6-					0 1 0	1 2		24 Nijel Pack		3-10 2-				8 0	1 1	0	1 1 -			75.0%
14 Casey Morsell	G 35:20 5- 16:21 5-			3 4		3 1 1 4 0 0	1 6 0 -6	FT% 18-22 81.8%	55 Wooga Poplar	G 18:25	1-3 0-				0 2	0 1	0	1 1 -		12-14	85.7%
30 D.J. Burns Jr. 4 J.J Thomas	16:21 5-			3 4	1 10 1 1 2 0			Gill G / G L4 00 41.470	1 Anthony Walker		3-4 0-				2 6	0 0		0 0 4		2-5	40.0%
4 LJ Thomas 24 Ernest Ross	02:51 0-			0 0		1 0 0 0 0 0	0 -1	3PT% 5-21 23.8% FT% 20-25 80.0%	4 Bensley Joseph 5 Harlond Beverly	26:28 19:40	4-5 1-	2 2-3		3 1	3 11	0 3		0 0 -		1-3 3-4	33.3% 75%
10 Breon Pass	07:24 0			2 1		0 0 0		FT% 20-25 80.0% Dead Ball Rebounds: 3.0	Team	19:40	1-4 0-	2 1-2		5	1 3	2	1	0 1 -	GM FG%	3-4 29-51	75% 56.9%
Team	07.24	1 0 1 0 0	1 0	1		0	011	Dead Ball Rebounds: 3, 0	Totals	1	0. 51 6	15 17-22		•	6 81	5 17	4	6 5 -			40.0%
Totals	24	58 5-21 20-2		38 18	-	-	4 4	-	Totals	4	5-51 0-	13 17-22	4 31 3	55 17	0 01	-		ouls::NON	-	17-22	77.3%
Totala	24	30 3-21 20-2	12 20	00 10		hnical Fou										Techn	icai F	-ouis::NOP			ounds: 2.0
Virginia Tooh - 69	Pacare	11.5 (1.4)							NC State - 83	Reco	ord: 14-4 (										
Virginia Tech - 69		: 11-5 (1-4)	Rebou	nde Foi	ule	BI	ocke	Shooting By Period			FG 3	P FT	Rebound		TP	AS TO	ST	Blocks		ting By P	
	F	G 3P FT			TP AS		ocks +/-	Shooting By Period	NO. Name	Min	FG 3 M-A M-	P FT	OR DR T	OT PF F	D		ST	BS BA	1 <sup>st</sup> FG%	18-35	51.4%
NO. Name	F Min M	G 3P FT A M-A M-A	OR DR	nds Fou TOT PF	TP AS	TO ST BI	ва +/-	1 <sup>st</sup> FG% 9-24 37.5%	NO. Name 21 Ebenezer Dowuona	Min F 10:25	FG 3 M-A M- 1-2 0-	P FT A M-A 0 0-0	OR DR T	DT PF F	D 2	0 0	0	вз ва <sup>+</sup> 0 0 -1	- 1 <sup>st</sup> FG% 0 3PT%	18-35 4-6	51.4% 66.7%
NO. Name 21 Grant Basile	F 21:47	G 3P FT A M-A M-A 8 0-5 2-4	OR DR	TOT PF 3 4	FD TP AS 2 4 1	1 0 1	ва <sup>+/-</sup> З З	1 <sup>st</sup> FG% 9-24 37.5% 3PT% 1-8 12.5%	NO. Name 21 Ebenezer Dowuona 23 Greg Gantt	Min F 10:25 F 24:34	FG 3 M-A M- 1-2 0- 3-5 0-	P FT A M-A 0 0-0 0 1-1	OR DR T 1 0 1 5	DT PF F 1 3 0 6 2	D 2 1 7	0 0 0 0	0 1	BS BA +	1 <sup>st</sup> FG%           0         3PT%           3         FT%	18-35 4-6 2-5	51.4% 66.7% 40%
NO. Name	F 21:47 1- F 38:03 3-	G 3P FT A M-A M-A 8 0-5 2-4 5 0-1 3-5	0R DR 0 3 3 5	TOT PF	FD TP AS 2 4 1 4 9 3	1 0 1	ва <sup>+/-</sup> З З	1 <sup>st</sup> FG% 9-24 37.5% 3PT% 1-8 12.5% FT% 3-4 75%	NO. Name 21 Ebenezer Dowuona 23 Greg Gantt 0 Terquavion Smith	Min F 10:25 F 24:34 G 36:50	FG 3 M-A M- 1-2 0- 3-5 0- 7-20 2-	P FT A M-A 0 0-0 0 1-1 9 4-7	OR DR T 1 0 1 5 0 3	DT PF F 1 3 0 6 2 3 4 4	D 2 1 7 4 20	0 0 0 0 2 1	0 1 2	BS BA + 0 -1 -1 -1 -1 -1 -1 -1 -1 -1 -1 -1 -1 -1	1 <sup>st</sup> FG%           0         3PT%           3         FT%           7         2 <sup>nd</sup> FG%	18-35 4-6 2-5 11-30	51.4% 66.7% 40% 36.7%
NO. Name 21 Grant Basile 25 Justyn Mutts	F 21:47 1- F 38:03 3-	3         3P         FT           A         M-A         M-A           8         0-5         2-4           5         0-1         3-5           5         0-1         0-0	OR DR 0 3 3 5 1 1 1	TOT PF 3 4 8 4	FD         TP         AS           2         4         1           4         9         3           0         6         3	1 0 1 5 4 2	BA +/- 3 3 0 -4	1 <sup>st</sup> FG%         9-24         37.5%           3PT%         1-8         12.5%           FT%         3-4         75%           2 <sup>nd</sup> FG%         15-29         51.7%	NO. Name 21 Ebenezer Dowuona 23 Greg Gantt 0 Terquavion Smith 1 Jarkel Joiner	Min F 10:25 F 24:34 G 36:50 G 43:00	FG 3 M-A M- 1-2 0- 3-5 0- 7-20 2- 4-14 1-	P FT A M-A 0 0-0 0 1-1 9 4-7 5 2-2	OR DR T 1 0 1 5 0 3 1 2	DT PF F 1 3 0 6 2 3 4 4 3 2 3	<b>TP</b> <b>D</b> 2 1 7 4 20 3 11	0 0 0 0 2 1 3 0	0 1 2 1	BS BA + 1 0 0 -1 1 1 -4 0 1 -7 0 1 2	1st         FG%           0         3PT%           3         FT%           7         2 <sup>nd</sup> FG%           2         3PT%	18-35 4-6 2-5 11-30 1-11	51.4% 66.7% 40% 36.7% 9.1%
NO. Name 21 Grant Basile 25 Justyn Mutts 2 MJ Collins	F 21:47 1- F 38:03 3- G 28:15 3-	G         3P         FT           A         M-A         M-A           8         0-5         2-4           5         0-1         3-5           5         0-1         0-0           13         1-3         8-8	OR DR 0 3 3 5 1 1 4 1 4	TOT         PF           3         4           8         4           2         0	FD         TP         AS           2         4         1           4         9         3           0         6         3           7         19         4	0 ST BS 1 0 1 5 4 2 0 0 0	BA +/- 3 3 0 -4 0 0	1 <sup>st</sup> FG%         9:24         37.5%           3PT%         1-8         12.5%           FT%         3-4         75%           2 <sup>nd</sup> FG%         15-29         51.7%           3PT%         4-10         40.0%	NO. Name           21         Ebenezer Dowuona           23         Greg Gantt           0         Terquavion Smith           1         Jarkel Joiner           14         Casey Morsell	Min F 10:25 F 24:34 G 36:50 G 43:00 G 36:21	FG 3 M-A M- 1-2 0- 3-5 0- 7-20 2- 4-14 1- 3-8 1-	P FT A M-A 0 0-0 0 1-1 9 4-7 5 2-2 5 1-2	OR DR T 1 0 1 5 0 3 1 2 0 1	DT         PF         F           1         3         0           6         2         0           3         4         4           3         2         3           1         0         4	TP 2 1 7 4 20 3 11 2 8	0 0 0 0 2 1 3 0 2 0	0 1 2 1 2	BS         BA         +           0         0         -1           1         1         -           0         1         -           0         1         -           0         1         2           0         1         2           0         1         9	1st FG%           0         3PT%           3         FT%           7         2 <sup>nd</sup> FG%           8         SPT%           9         FT%	18-35 4-6 2-5 11-30 1-11 8-12	51.4% 66.7% 40% 36.7% 9.1% 66.7%
NO. Name 21 Grant Basile 25 Justyn Mutts 2 MJ Collins 3 Sean Pedulla	Min         M           F         21:47         1           F         38:03         3           G         28:15         3           G         40:00         5	3         3P         FT           A         M-A         M-A           8         0-5         2-4           5         0-1         3-5           5         0-1         0-0           13         1-3         8-8           12         4-6         2-2	OR DR 0 3 3 5 1 1 4 1 4 0 2	TOT         PF           3         4           8         4           2         0           5         4	FD         TP         AS           2         4         1           4         9         3           0         6         3           7         19         4           1         16         1	O         ST         BS           1         0         1           5         4         2           0         0         0           4         1         0	BA +/- 3 3 0 -4 0 0 0 -4	1 <sup>st</sup> FG%         9-24         37.5%           3PT%         1-8         12.5%           FT%         3-4         75%           2 <sup>nd</sup> FG%         15-29         51.7%           3PT%         4-10         40.0%           FT%         13-17         76.5%	NO. Name           21         Ebenezer Dowuona           23         Greg Gantt           0         Terquavion Smith           1         Jarkel Joiner           14         Casey Morsell           4         LJ Thomas	Min F 10:25 F 24:34 G 36:50 G 43:00 G 36:21 16:49	FG         3           M-A         M           1-2         0-           3-5         0-           7-20         2-           4-14         1-           3-8         1-           1-3         1-	P FT A M-A 0 0-0 0 1-1 9 4-7 5 2-2 5 1-2 1 2-2	OR DR T 1 0 1 5 0 3 1 2 0 1 0 3	DT         PF         F           1         3         1           6         2         3           3         4         4           3         2         3           1         0         2           3         1         0           3         1         1	TP 2 1 7 4 20 3 11 2 8 1 5	0 0 0 0 2 1 3 0 2 0 0 1	0 1 2 1 2 1	BS         BA         +           0         0         -1           1         1         -           0         1         -           0         1         -           0         1         -           0         1         -           0         1         -           0         1         -           2         1         2	1st         FG%           0         3PT%           3         FT%           7         2 <sup>nd</sup> FG%           2         3PT%           4         SPT%           5         FT%           6         SPT%           7         2 <sup>nd</sup> FG%           8         SPT%           9         FT%           9         FT%           10         FT%           10         FT%	18-35 4-6 2-5 11-30 1-11 8-12 4-10	51.4% 66.7% 40% 36.7% 9.1% 66.7% 40.0%
NO. Name 21 Grant Basile 25 Justyn Mutts 2 MJ Collins 3 Sean Pedulla 13 Darius Maddox	F 21:47 1. F 38:03 3. G 28:15 3. G 40:00 5. G 38:03 5.	3         3P         FT           A         M-A         M-A           8         0-5         2-4           5         0-1         3-5           5         0-1         0-0           13         1-3         8-8           12         4-6         2-2           8         0-0         0-0           2         0-2         0-0	OR         DR           0         3           3         5           1         1           4         0           2         0           1         4           0         1           4         0           1         4           0         1           4         0           1         4	TOT         PF           3         4           8         4           2         0           5         4           2         4	FD         TP         AS           2         4         1           4         9         3           0         6         3           7         19         4           1         16         1           1         14         0	O         ST         BS           1         0         1           5         4         2           0         0         0           4         1         0           0         0         1	BA +/- 3 3 0 -4 0 0 0 -4 0 -5	1st FG%         9-24         37.5%           3PT%         1-8         12.5%           FT%         3-4         75%           2nd FG%         15-29         51.7%           3PT%         4-10         40.0%           FT%         13.17         76.5%           GM FG%         24-53         45.3%	NO. Name           21         Ebenezer Dowuona           23         Greg Gantt           0         Terquavion Smith           1         Jarkel Joiner           14         Casey Morsell           4         LJ Thomas           24         Ernest Ross	Min F 10:25 F 24:34 G 36:50 G 43:00 G 36:21 16:49 21:26	FG         3           M-A         M-           1-2         0-           3-5         0-           7-20         2-           4-14         1-           3-8         1-           1-3         1-           8-10         0-	P         FT           A         M-A           0         0-0           0         1-1           9         4-7           5         2-2           5         1-2           1         2-2           0         1-5	OR DR T 1 0 1 5 0 3 1 2 0 1 0 3 6 3	DT         PF         F           1         3         1           6         2         3           3         4         4           3         2         3           1         0         3           3         1         3           9         1         4	TP 2 2 1 7 4 20 3 11 2 8 1 5 4 17 4 20 3 11 7 4 20 3 11 7 4 20 3 11 7 4 20 3 11 7 4 20 3 11 7 4 20 3 11 7 4 20 3 11 7 4 20 3 11 7 4 20 3 11 7 4 20 3 11 7 4 20 3 11 7 4 20 3 11 7 4 20 3 11 2 8 11 5 11 7 11 7 11 7 11 7 11 7 11 11	0 0 0 0 2 1 3 0 2 0 0 1 0 0	0 1 2 1 2 1 1 1	BS         BA         +/           0         0         -1           1         1         -           0         1         -           0         1         -           0         1         -           0         1         2           0         1         2           0         1         2           0         1         3           0         1         3	1st         FG%           0         3PT%           3         FT%           7         2 <sup>nd</sup> FG%           8         3PT%           9         FT%           9         SPT%           9         SPT%	18-35 4-6 2-5 11-30 1-11 8-12 4-10 0-3	51.4% 66.7% 40% 36.7% 9.1% 66.7% 40.0% 0.0%
NO. Name 21 Grant Basile 25 Justyn Mutts 2 MJ Collins 3 Sean Pedulla 13 Darius Maddox 15 Lynn Kidd	Min         F           F         21:47         1.           F         38:03         3.           G         28:15         3.           G         40:00         5-           G         38:03         5-           14:05         7-	G         3P         FT           A         M-A         M-A           8         0-5         2-4           5         0-1         3-5           5         0-1         0-0           13         1-3         8-8           12         4-6         2-2           8         0-0         0-0           2         0-2         0-0	OR         DR           0         3           3         5           1         1           4         0         2           0         1         4           0         1         4           0         1         4           0         1         4           0         1         0           1         0         1           1         0         1	TOT         PF           3         4           8         4           2         0           5         4           2         4           5         2           1         1           0         2	FD         TP         AS           2         4         1           4         9         3           0         6         3           7         19         4           1         16         1           1         14         0           1         0         0           2         1         0	O         SI         BS           1         0         1           5         4         2           0         0         0           4         1         0           0         0         1           1         0         0           0         0         1           0         0         0           0         0         0           0         0         0	BA +/- 3 3 0 -4 0 0 0 -4 0 -5 0 -3 0 -4	1st FG%         9-24         37.5%           3PT%         1.8         12.5%           FT%         3.4         75%           2nd FG%         15.29         51.7%           3PT%         4.10         40.0%           FT%         13.17         76.5%           GM FG%         24-53         45.3%           3PT%         5.18         57.8%	No. Name           21         Ebenezer Dowuona           23         Greg Gantt           0         Terquavion Smith           1         Jarkel Joiner           14         Casey Morsell           4         Li Thomas           24         Ernest Ross           30         D.J. Burns Jr.	Min F 10:25 F 24:34 G 36:50 G 43:00 G 36:21 16:49 21:26 33:35	FG         3           M-A         M-           1-2         0-           3-5         0-           7-20         2-           4-14         1-           3-8         1-           1-3         1-           8-10         0-           6-13         0-	P         FT           A         M-A           0         0-0           0         1-1           9         4-7           5         2-2           5         1-2           1         2-2           0         1-5           0         1-1	OR DR T           1         0           1         5           0         3           1         2           0         1           0         3           1         2           0         1           0         3           6         3           5         4	DT         PF         F           1         3         4           6         2         3           3         4         4           3         2         3           1         0         2           3         1         0           3         1         7           9         1         4           9         3         2	TP           0         2           1         7           4         20           3         11           2         8           1         5           4         17           2         13	0 0 0 0 2 1 3 0 2 0 0 1 0 0 7 2	0 1 2 1 2 1 1 1 1	BS         BA         +//           0         0         -1           1         1         -           0         1         -           0         1         -           0         1         -           0         1         2           0         1         2           0         1         2           0         1         3           2         0         1	1st         FG%           0         3PT%           3         FT%           7         2 <sup>nd</sup> FG%           8         3PT%           9         FT%           9         FT%           9         FT%           9         FT%           10         FT%	18-35 4-6 2-5 11-30 1-11 8-12 4-10 0-3 2-3	51.4% 66.7% 40% 36.7% 9.1% 66.7% 40.0% 0.0% 66.7%
NO. Name 21 Grant Basile 25 Justyn Mutts 2 MJ Collins 3 Sean Pedulla 13 Darius Maddox 15 Lynn Kidd 11 John Camden	Min         F           F         21:47         1.           F         38:03         5           G         28:05         7           14:05         7         13:44         0           06:03         0         0         0	G         3P         FT           A         M-A         M-A           8         0-5         2-4           5         0-1         3-5           5         0-1         3-5           13         1-3         8-8           12         4-6         2-2           8         0-0         0-0           0         0-2         0-2           0         0-0         1-2	OR DR         DR         DR           0         3         5           1         1         4           0         2         1         4           0         1         4         1         4           0         1         4         1         4           0         1         4         1         4           0         1         4         0         1           0         0         1         3         3	TOT         PF           3         4           8         4           2         0           5         4           2         4           5         2           1         1           0         2           3         4	FD         TP         AS           2         4         1           4         9         3           0         6         3           7         19         4           1         16         1           1         14         0           1         0         0           2         1         0	O         SI         BS           1         0         1           5         4         2           0         0         0           4         1         0           0         0         1           1         0         0           0         0         1           0         0         0           0         0         0           0         0         0           0         0         0           0         0         0	BA +/- 3 3 0 -4 0 0 0 -4 0 -5 0 -3 0 -4	1st FG%         9-24         37.5%           3PT%         1-8         12.5%           FT%         3-4         75%           2nd FG%         15.29         51.7%           3PT%         4-10         40.0%           FT%         13.17         76.5%           GM FG%         24-53         45.3%           3PT%         5-18         27.8%	NO. Name           21         Ebenezer Dowuona           23         Greg Gantt           0         Terquavion Smith           1         Jarkel Joiner           14         Casey Morsell           4         LJ Thomas           24         Ernest Ross	Min F 10:25 F 24:34 G 36:50 G 43:00 G 36:21 16:49 21:26 33:35	FG         3           M-A         M-           1-2         0-           3-5         0-           7-20         2-           4-14         1-           3-8         1-           1-3         1-           8-10         0-	P         FT           A         M-A           0         0-0           0         1-1           9         4-7           5         2-2           5         1-2           1         2-2           0         1-5           0         1-1	OR DR T           1         0           1         5           0         3           1         2           0         1           0         3           1         2           0         1           0         3           6         3           5         4	DT         PF         F           1         3         4           6         2         3           3         4         4           3         2         3           1         0         2           3         1         0           3         1         7           9         1         4           9         3         2	TP           0         2           1         7           4         20           3         11           2         8           1         5           4         17           2         13	0 0 0 0 2 1 3 0 2 0 0 1 0 0 7 2	0 1 2 1 2 1 1 1 1	BS         BA         +/           0         0         -1           1         1         -           0         1         -           0         1         -           0         1         -           0         1         2           0         1         2           0         1         2           0         1         3           0         1         3	1st         FG%           0         3PT%           3         FT%           7         2 <sup>nd</sup> FG%           8         3PT%           9         FT%           9         FT%           9         FT%           9         FT%           10         FT%	18-35 4-6 2-5 11-30 1-11 8-12 4-10 0-3 2-3 33-75	51.4% 66.7% 40% 36.7% 9.1% 66.7% 40.0% 0.0%
NO. Name 21 Grant Basile 25 Justyn Mutts 2 MJ Collins 3 Sean Pedulla 13 Darius Maddox 15 Lynn Kidd 11 John Camden 34 Mylyjael Poteat	Min         F           F         21:47         1.           F         38:03         5           G         28:05         7           14:05         7         13:44         0           06:03         0         0         0	G         3P         FT           A         M-A         M-A           8         0-5         2-4           5         0-1         3-5           5         0-1         0-0           13         1-3         8-8           12         4-6         2-2           8         0-0         0-0           2         0-2         0-0	OR DR         DR         DR           0         3         5           1         1         4           0         2         1         4           0         1         4         1         4           0         1         4         1         4           0         1         4         1         4           0         1         4         0         1           0         0         1         3         3	TOT         PF           3         4           8         4           2         0           5         4           2         4           5         2           1         1           0         2           3         4	FD         TP         AS           2         4         1           4         9         3           0         6         3           7         19         4           1         16         1           1         14         0           1         0         0           2         1         0	O         SI         BS           1         0         1           5         4         2           0         0         0           4         1         0           0         0         1           1         0         0           0         0         1           0         0         0           0         0         0           0         0         0           0         0         0           0         0         0	BA +/- 3 3 0 -4 0 0 0 -4 0 -5 0 -3 0 -4 0 -3 0 -3	141         FG%         9-24         37.5%           3PT%         1-8         12.5%           FT%         3-4         75%           2nd FG%         15-29         51.7%           3PT%         4-10         40.0%           FT%         14-11         76.5%           GM FG%         24-53         45.3%           3PT%         5-18         27.8%           FT%         16-21         76.2%           Dead Ball Rebounds: 2.1         0.248	NO. Name 21 Ebenezer Dowuona 23 Greg Gantt 0 Terquavion Smith 1 Jarkel Joiner 14 Casey Morsell 4 LJ Thomas 24 Ernest Ross 30 D.J. Burns Jr. 10 Broon Pass	Min F 10:25 F 24:34 G 36:50 G 43:00 G 36:21 16:49 21:26 33:35 02:00	FG         3           M-A         M-           1-2         0-           3-5         0-           7-20         2-           4-14         1-           3-8         1-           1-3         1-           8-10         0-           6-13         0-           0-0         0-	P         FT           A         M·A           0         0-0           0         1-1           9         4-7           5         2-2           5         1-2           1         2-2           0         1-5           0         1-1           0         0-0	OR         DR         T           1         0         1           1         5         0           1         2         3           1         2         3           0         1         2           0         1         3           6         3         3           5         4         3           0         0         1	DT         PF         F           1         3         4           6         2         3           3         4         4           3         2         3           1         0         2           3         1         0           3         1         7           9         1         4           9         3         2	TP           0         2           1         7           4         20           3         11           2         8           1         5           4         17           2         13           0         0	0 0 2 1 3 0 2 0 0 1 0 1 0 0 7 2 0 0	ST 0 1 2 1 2 1 1 1 1 0	BS         BA         +//           0         0         -1           1         1         -           0         1         -           0         1         -           0         1         -           0         1         2           0         1         2           0         1         3           2         0         1           0         0         0	1st FG%           0         3PT%           3         FT%           7         2 <sup>nd</sup> FG%           8         ST%           9         FT%           9         ST%           9         ST%	18-35 4-6 2-5 11-30 1-11 8-12 4-10 0-3 2-3 33-75	51.4% 66.7% 40% 36.7% 9.1% 66.7% 40.0% 66.7% 44.0%
NO. Name 21 Grant Basile 25 Justyn Mutts 2 MJ Collins 3 Sean Pedulla 13 Darius Maddox 15 Lynn Kidd 11 John Camden 34 Mylyjael Poteat Team	Min         F           F         21:47         1.           F         38:03         5           G         28:05         7           14:05         7         13:44         0           06:03         0         0         0	G         3P         FT           A         M-A         M-A           8         0-5         2-4           5         0-1         3-5           5         0-1         3-5           13         1-3         8-8           12         4-6         2-2           8         0-0         0-0           0         0-2         0-2           0         0-0         1-2	OR DR         DR         DR           0         3         5           1         1         4           0         2         1         4           0         1         4         1         4           0         1         4         1         4           0         1         4         1         4           0         1         4         0         1           0         0         1         3         3	TOT         PF           3         4           8         4           2         0           5         4           2         4           5         2           1         1           0         2           3         4	FD         TP         AS           2         4         1           4         9         3           0         6         3           7         19         4           1         16         0           1         10         0           2         1         0           1         0         0           2         1         0           1         0         1           1         0         1           1         0         1           1         0         1           1         0         1           1         0         1           1         0         1           1         0         1           1         0         1           1         0         1           1         0         1           1         0         1           1         0         1           1         0         1           1         0         1           1         0         1           1         0         1 </th <th>O         SI         BS           1         0         1           5         4         2           0         0         0           4         1         0           0         0         1           1         0         0           0         0         1           0         0         0           0         0         0           0         0         0           0         0         0           0         0         0</th> <th>BA +/- 3 3 0 -4 0 0 -4 0 -5 0 -3 0 -4 0 -3 -3 -4 -4</th> <th>141         FG%         9.24         37.5%           3PT%         1.8         12.5%           FT%         1.8         12.5%           FT%         3.4         75%           2nd FG%         15.29         51.7%           3PT%         4.0         40.0%           FT%         13.17         76.5%           GM FG%         24-53         45.3%           3PT%         51.8         2.78%           Dead Ball Rebounds: 2, 1         76.2%</th> <th>No. Name           21         Ebenezer Dowuona           23         Greg Gantt           0         Terquavion Smith           1         Jarkel Joiner           14         Casey Morsell           4         Line Worsell           4         Line Stress           30         D.J. Burns Jr.           10         Breon Pass           Team         Team</th> <th>Min F 10:25 F 24:34 G 36:50 G 43:00 G 36:21 16:49 21:26 33:35 02:00</th> <th>FG         3           M-A         M-           1-2         0-           3-5         0-           7-20         2-           4-14         1-           3-8         1-           1-3         1-           8-10         0-           6-13         0-           0-0         0-</th> <th>P         FT           A         M-A           0         0-0           0         1-1           9         4-7           5         2-2           5         1-2           1         2-2           0         1-5           0         1-1</th> <th>OR         DR         T           1         0         1           1         5         0           1         2         3           1         2         3           0         1         2           0         1         3           6         3         3           5         4         3           0         0         1</th> <th>DT         PF         F           1         3         1           6         2         3           3         4         4           3         2         3           1         0         2           3         1         0           3         1         7           9         1         4           9         3         2           0         0         0           1         1         1</th> <th>TP           0         2           1         7           4         20           3         11           2         8           1         5           4         17           2         13           0         0</th> <th>0         0           0         0           2         1           3         0           2         0           0         1           0         0           7         2           0         0           14         4</th> <th>ST 0 1 2 1 2 1 1 1 1 0 9</th> <th>BS         BA         +/           0         0         -1           1         1         -           0         1         -           0         1         -           0         1         -           0         1         -           0         1         2           0         1         3           2         0         1           0         0         0           5         6         2</th> <th>1st FG%           0         3PT%           3         FT%           7         2nd FG%           8         SPT%           9         FT%           9         FT%           9         FT%           9         SPT%           9         FT%           9         SPT%           9         SPT%           9         FT%           9         FT%           9         FT%</th> <th>18-35 4-6 2-5 11-30 1-11 8-12 4-10 0-3 2-3 33-75 5-20 12-20</th> <th>51.4% 66.7% 40% 36.7% 9.1% 66.7% 40.0% 0.0% 66.7% 44.0% 25.0%</th>	O         SI         BS           1         0         1           5         4         2           0         0         0           4         1         0           0         0         1           1         0         0           0         0         1           0         0         0           0         0         0           0         0         0           0         0         0           0         0         0	BA +/- 3 3 0 -4 0 0 -4 0 -5 0 -3 0 -4 0 -3 -3 -4 -4	141         FG%         9.24         37.5%           3PT%         1.8         12.5%           FT%         1.8         12.5%           FT%         3.4         75%           2nd FG%         15.29         51.7%           3PT%         4.0         40.0%           FT%         13.17         76.5%           GM FG%         24-53         45.3%           3PT%         51.8         2.78%           Dead Ball Rebounds: 2, 1         76.2%	No. Name           21         Ebenezer Dowuona           23         Greg Gantt           0         Terquavion Smith           1         Jarkel Joiner           14         Casey Morsell           4         Line Worsell           4         Line Stress           30         D.J. Burns Jr.           10         Breon Pass           Team         Team	Min F 10:25 F 24:34 G 36:50 G 43:00 G 36:21 16:49 21:26 33:35 02:00	FG         3           M-A         M-           1-2         0-           3-5         0-           7-20         2-           4-14         1-           3-8         1-           1-3         1-           8-10         0-           6-13         0-           0-0         0-	P         FT           A         M-A           0         0-0           0         1-1           9         4-7           5         2-2           5         1-2           1         2-2           0         1-5           0         1-1	OR         DR         T           1         0         1           1         5         0           1         2         3           1         2         3           0         1         2           0         1         3           6         3         3           5         4         3           0         0         1	DT         PF         F           1         3         1           6         2         3           3         4         4           3         2         3           1         0         2           3         1         0           3         1         7           9         1         4           9         3         2           0         0         0           1         1         1	TP           0         2           1         7           4         20           3         11           2         8           1         5           4         17           2         13           0         0	0         0           0         0           2         1           3         0           2         0           0         1           0         0           7         2           0         0           14         4	ST 0 1 2 1 2 1 1 1 1 0 9	BS         BA         +/           0         0         -1           1         1         -           0         1         -           0         1         -           0         1         -           0         1         -           0         1         2           0         1         3           2         0         1           0         0         0           5         6         2	1st FG%           0         3PT%           3         FT%           7         2nd FG%           8         SPT%           9         FT%           9         FT%           9         FT%           9         SPT%           9         FT%           9         SPT%           9         SPT%           9         FT%           9         FT%           9         FT%	18-35 4-6 2-5 11-30 1-11 8-12 4-10 0-3 2-3 33-75 5-20 12-20	51.4% 66.7% 40% 36.7% 9.1% 66.7% 40.0% 0.0% 66.7% 44.0% 25.0%
NO. Name 21 Grant Basile 25 Justyn Mutts 2 MJ Collins 3 Sean Pedulla 13 Darius Maddox 15 Lynn Kidd 11 John Camden 34 Mylyjael Poteat Team	Min         M           F         21:47         1           F         38:03         3           G         28:15         3           G         28:15         3           G         36:03         5           13:03         3         5           36:03         5         -           13:44         0         0           06:03         0         -	3         3P         FT           A         M-A         M-J           8         0-5         2-4           5         0-1         3-5           5         0-1         3-5           13         1-3         8-8           12         4-6         2-2           8         0-0         0-0           0         0-0         1-2           53         5-18         16-2	OR DR         OR DR           0         3           3         5           1         1           4         0           2         0           1         4           0         2           1         4           0         1           1         4           0         2           0         1           0         0           0         0           0         3           21         6	TOT         PF           3         4           8         4           2         0           5         4           2         4           5         2           1         1           0         2           3         2           29         21	FD         TP         AS           2         4         1           4         9         3           0         6         3           7         19         4           1         16         1           1         14         0           1         0         0           2         1         0           1         16         1           1         69         12	O         SI         BS           1         0         1           5         4         2           0         0         0           4         1         0           0         0         1           1         0         0           0         0         0	BA +/- 3 3 3 0 -4 0 0 -4 0 -5 0 -3 0 -4 0 -3 3 -4 ds::NONE	141         FG%         9.24         37.5%           3PT%         1.8         12.5%           FT%         1.8         12.5%           FT%         3.4         75%           2nd FG%         15.29         51.7%           3PT%         4.0         40.0%           FT%         13.17         76.5%           GM FG%         24-53         45.3%           3PT%         51.8         2.78%           Dead Ball Rebounds: 2, 1         76.2%	No. Name           21         Ebenezer Dowuona           23         Greg Gantt           1         Jarkel Joiner           1         Jarkel Joiner           14         La Thomas           24         Ernest Ross           30         D.J Burns Jr.           10         Breon Pass           Team         Totals	Min F 10:25 F 24:34 G 36:50 G 43:00 G 36:21 16:49 21:26 33:35 02:00	FG         3           M-A         M-           1-2         0-           3-5         0-           7-20         2-           4-14         1-           3-8         1-           1-3         1-           8-10         0-           6-13         0-           0-0         0-	P         FT           A         M·A           0         0-0           0         1-1           9         4-7           5         2-2           5         1-2           1         2-2           0         1-5           0         1-1           0         0-0	OR         DR         TI           1         0         3           1         5         4           0         3         3           1         2         3           0         3         3           6         3         3           5         4         9           0         0         1           1         0         3           5         4         9           1         0         1           1         0         1	DT         PF         F           1         3         0           6         2         2           3         4         4           3         2         1           3         1         0           3         1         2           9         1         4           9         3         2           10         0         1           9         3         2           11         0         2           12         0         0           11         0         1	TP           0         2           1         7           4         20           3         11           2         8           1         5           4         17           2         13           0         0	0         0           0         0           2         1           3         0           2         0           0         1           0         0           7         2           0         0           14         4	ST 0 1 2 1 2 1 1 1 1 0 9	BS         BA         +//           0         0         -1           1         1         -           0         1         -           0         1         -           0         1         -           0         1         2           0         1         2           0         1         3           2         0         1           0         0         0	1st FG%           0         3PT%           3         FT%           7         2nd FG%           8         SPT%           9         FT%           9         FT%           9         FT%           9         SPT%           9         FT%           9         SPT%           9         SPT%           9         FT%           9         FT%           9         FT%	18-35 4-6 2-5 11-30 1-11 8-12 4-10 0-3 2-3 33-75 5-20 12-20	51.4% 66.7% 40% 36.7% 9.1% 66.7% 40.0% 0.0% 66.7% 44.0% 25.0% 60.0%
NO. Name I Grant Basile J Grant Basile S Justyn Mutts Sean Pedulla Sean Pedulla Darius Maddox J Lynn Kidd J John Camden J John Camden Team Totals Pacl	Min         M           F         21:47         1.           F         33:03         3.           G         28:15         3.           G         40:00         5-           14:05         7-           13:44         0.           06:03         0.	3         3P         FT           A         M-A         M-A           8         0-5         2-4           5         0-1         3-5           5         0-1         3-6           1/3         1-3         8-8           1/2         4-6         2-2           8         0-0         0-0           0         0-0         1-2           5/3         5-18         16-2           5/3         5-18         16-2	OR DR         DA           0         3         5           1         1         1           1         4         0         2           1         4         0         1           0         1         4         0         1           0         1         4         0         1           0         0         3         3         1           1         6         23         3         1           1         6         23         3         1	TOT         PF           3         4           8         4           2         0           5         4           2         4           5         2           1         1           0         2           3         2           29         21	FD         TP         AS           2         4         1           4         9         3           0         6         3           7         19         4           1         16         1           1         10         0           2         1         0           1         16         1           1         0         0           18         69         12           Tec           Period by F	O         ST         BS           1         0         1           5         4         2           0         0         0           4         1         0           0         0         1           1         0         0           0         0         0	BA +/- 3 3 3 0 -4 0 0 -5 0 -3 0 -4 0 -3 -3 -4 -5 -3 -4 -5 -5 -3 -4 -5 -5 -5 -3 -4 -5 -5 -5 -5 -5 -5 -5 -5 -5 -5	141         FG%         9.24         37.5%           3PT%         1.8         12.5%           FT%         1.8         12.5%           FT%         3.4         75%           2nd FG%         15.29         51.7%           3PT%         4.0         40.0%           FT%         13.17         76.5%           GM FG%         24-53         45.3%           3PT%         51.8         2.78%           Dead Ball Rebounds: 2, 1         76.2%	No. Name 21 Ebenezer Dowuona 23 Greg Gantt 1 Jarkel Joiner 14 Casey Morsell 4 LJ Thomas 24 Ernest Ross 30 D.J. Burns Jr. 10 Breon Pass Team Totals UM	Min           F         10:25           F         24:34           G         36:50           G         36:21           16:49         21:26           33:35         02:00	FG         3           M-A         M-           1-2         0-           3-5         0-           7-20         2-           4-14         1-           3-8         1-           1-3         1-           8-10         0-           6-13         0-           0-0         0-           33-75         5-2	P         FT           A         M-A           0         0-0           0         1-1           9         4-7           5         2-2           5         1-2           1         2-2           0         1-5           0         1-1           0         0-0           20         12-20           12-20         12-20	OR         DR         TI           1         0         1           0         3         1           1         2         3           1         2         3           1         2         3           1         2         3           6         3         3           5         4         9           0         0         1           1         0         1           15         21         3	DT         PF         F           1         3         0           6         2         2           3         4         4           3         2         3           1         0         2           3         1         2           9         1         4           9         3         2           1         0         2           1         0         2           1         0         1           9         3         2           1         0         0           1         0         0           1         0         0           1         0         0           1         0         0           1         0         0           1         0         0           1         0         0           1         0         0           1         0         0           1         0         0           1         0         0           1         0         0           1         0         0	TP           0         2           1         7           4         20           3         11           2         8           1         5           4         17           2         13           0         0           7         83	0         0           0         0           2         1           3         0           2         0           0         1           0         0           7         2           0         0           14         4	0 1 2 1 2 1 1 1 1 0 9 1 1 0	BS         BA         +/           0         0         -1           1         1         -/           0         1         -/           0         1         -/           0         1         -/           0         1         2           0         1         2           0         1         3           2         0         1           3         0         1           5         6         2           Fouls::NON	1st FG%           0         3PT%           3         FT%           7         2nd FG%           8         SPT%           9         FT%           9         FT%           9         FT%           9         SPT%           9         FT%           9         SPT%           9         SPT%           9         FT%           9         FT%           9         FT%	18-35 4-6 2-5 11-30 1-11 8-12 4-10 0-3 2-3 33-75 5-20 12-20	51.4% 66.7% 40% 36.7% 9.1% 66.7% 40.0% 0.0% 66.7% 44.0% 25.0% 60.0%
No. Name           21         Grant Basile           25         Justyn Mutts           2         MJ Collins           3         Saan Pedulla           13         Darius Maddox           15         Lynn Kidd           11         John Camden           34         Mylyjael Poteat           Team         Totals           Biggest lead         14 (1*10)	Min         F           F         21:47         #           F         28:15         3           G         28:15         3           G         40:00         5-           G         38:03         5-           14:05         7-         13:44         0           06:03         0         24            Hokies         :37)0         (1st 20:00)	a         3P         FT           A         M-A         M-A           8         0-5         2-4           5         0-1         3-5           5         0-1         3-5           5         0-1         3-5           12         4-6         2-2           8         0-0         0-0           2         0-2         0-0           0         0-0         1-2           53         5-18         16-2           9         Points from         Turnovers	OR DR         DA           0         3           3         5           1         1           1         1           1         4           0         2           1         4           0         1           1         4           0         1           1         4           0         1           1         6           21         6           20         20	TOT         PF           3         4           8         4           2         0           5         4           2         4           5         2           1         1           0         2           3         29           29         21           Hokies           15	FD         TP         AS           2         4         1           4         9         3           0         6         3           7         19         4           1         16         1           1         10         0           2         1         0           1         16         1           1         0         0           18         69         12           Tec           Period by F	O         SI         BS           1         0         1           5         4         2           0         0         0           4         1         0           0         0         1           1         0         0           0         0         0	BA +/- 3 3 3 0 -4 0 0 -5 0 -3 0 -4 0 -3 -3 -4 -5 -3 -4 -5 -5 -3 -4 -5 -5 -5 -3 -4 -5 -5 -5 -5 -5 -5 -5 -5 -5 -5	141         FG%         9.24         37.5%           3PT%         1.8         12.5%           FT%         1.8         12.5%           FT%         3.4         75%           2nd FG%         15.29         51.7%           3PT%         4.0         40.0%           FT%         13.17         76.5%           GM FG%         24-53         45.3%           3PT%         51.8         2.78%           Dead Ball Rebounds: 2, 1         76.2%	No. Name           21         Ebenezer Dowuona           23         Greg Gantt           0         Terquavion Smith           1         Jarkel Joiner           14         Casey Morsell           4         LJ Thomas           24         Ernest Ross           0         D.J. Burns Jr.           10         Breon Pass           Team         Totals	Min           F         10:25           F         24:34           G         36:50           G         36:21           16:49         21:26           33:35         02:00           \$         33:35           02:00         \$	FG 3 M-A M- 1-2 0- 3-5 0- 7-20 2- 4-14 1- 3-8 1- 1-3 1- 8-10 0- 6-13 0- 0-0 0- 33-75 5-3 Poin 33) Turn	P FT A M-A 0 0-0 0 1-1 9 4-7 5 2-2 5 1-2 1 2-2 0 1-5 0 1-1 0 0-0 12-20 12-20 12-20 hts from	OR         DR         TT           1         0         1         5           0         3         3         1         2           0         1         2         3         1           0         3         3         3         3           0         1         2         3         3           5         4         9         0         0           1         0         15         21         3           15         21         3         3           UM         7         7         3	DT         PF         F	D         TP           0         2           1         7           4         20           3         11           2         8           1         5           4         17           2         13           0         0           7         83	0 0 0 0 2 1 3 0 2 0 0 1 0 0 7 2 0 0 14 4 Techn	0 1 2 1 2 1 1 1 1 0 9 iical F	BS         BA         +/           0         0         -1           1         1         -/           0         1         -           0         1         -           0         1         2           0         1         2           0         1         2           0         1         3           2         0         1           0         0         0           5         6         2           Fouls::NON         Tring	1st FG%           0         3PT%           3         FT%           7         2nd FG%           8         SPT%           9         FT%           9         FT%           9         FT%           9         SPT%           9         FT%           9         SPT%           9         SPT%           9         FT%           9         FT%           9         FT%	18-35 4-6 2-5 11-30 1-11 8-12 4-10 0-3 2-3 33-75 5-20 12-20	51.4% 66.7% 40% 36.7% 9.1% 66.7% 40.0% 0.0% 66.7% 44.0% 25.0% 60.0%
No. Name           21         Grant Basile           25         Justyn Mutts           2         MJ Collins           3         Sean Pedulla           13         Darius Maddox           15         Lynn Kidd           11         John Camden           34         Mylyjael Poteat           Team         Totals           Biggest lead         14 (1 <sup>st</sup> (2           Best Scoring Run, 8(1 <sup>st</sup> 16         14	Min         F           F         21:47         #           F         28:15         3           G         28:15         3           G         40:00         5-           G         38:03         5-           14:05         7-         13:44         0           06:03         0         24            Hokies         :37)0         (1st 20:00)	a         3P         FT           A         M-A         M-A           A         M-A         M-A           A         M-A         M-A           A         M-A         M-A           5         0-1         0.5         2-4           5         0-1         3-5         5-1         3-6           12         4-6         2-2         0-0         0-0         1-2           53         5-18         16-2         5-3         5-18         16-2           Points from         Turnovers         Paint         10-1         10-1	OR DR         DA           0         0         3           3         5         1         1           3         1         1         4           0         0         2         1           1         4         0         1         4           0         1         4         0         1           1         0         1         4         0         1           1         0         1         4         0         1           1         0         1         4         0         1           1         0         1         4         0         1           1         0         1         4         0         1           2         0         0         3         3           1         6         23         3         3           1         2         2         2         3	TOT         PF           3         4           8         4           2         0           5         4           2         4           5         2           1         1           0         2           3         29           29         21           Hokies           15         36	FD         TP         AS           2         4         1           4         9         3           0         6         3           7         19         4           1         16         1           1         10         0           2         1         0           1         16         1           1         0         0           18         69         12           Tec           Period by F	O         ST         BS           1         0         1           5         4         2           0         0         0           1         0         0           0         0         0	BA +/- 3 3 3 0 -4 0 0 -5 0 -3 0 -4 0 -3 -3 -4 -5 -3 -4 -5 -5 -3 -4 -5 -5 -5 -3 -4 -5 -5 -5 -5 -5 -5 -5 -5 -5 -5	141         FG%         9.24         37.5%           3PT%         1.8         12.5%           FT%         1.8         12.5%           FT%         3.4         75%           2nd FG%         15.29         51.7%           3PT%         4.0         40.0%           FT%         13.17         76.5%           GM FG%         24-53         45.3%           3PT%         51.8         2.78%           Dead Ball Rebounds: 2, 1         76.2%	No. Name           21         Ebenezer Dowuona           23         Greg Gantt           0         Terquavion Smith           1         Jarkel Joiner           14         Casey Morsell           4         LJ Thomas           24         Ernest Ross           30         D.J. Burns Jr.           10         Breon Pass           Team         Totals           UM           Biggest lead         5 (1*17)           Best Scoring Run β(2 <sup>rd</sup> 17)         Β(2 <sup>rd</sup> 17)	Min           F         10:25           F         24:34           G         36:50           G         36:21           16:49         21:26           33:35         02:00           \$         21:26           33:35         02:00           \$         33:35           02:00         \$	FG 3 M-A M- 1-2 0- 3-5 0- 7-20 2- 4-14 1- 3-8 1- 1-3 1- 8-10 0- 6-13 0- 0-0 0- 33-75 5-2 33-75 5-2 Poin 33-75 5-2 7-20 2- 4-14 1- 3-8 1- 1-3	P         FT           A         M-A           0         0-0           0         1-1           9         4-7           5         2-2           5         1-2           1         2-2           0         1-5           0         1-5           0         0-0           20         12-20           1ts from         novers           nt         1	OR         DR         T           1         0         1         5           0         3         3         1           1         2         0         1           0         3         3         5           5         4         9         0           0         0         0         1           15         21         3         3           15         21         3         3           7         36         36         3	DT         PF         F	D         TP           0         2           1         7           4         20           3         11           2         8           1         5           4         17           2         13           0         0           7         83           Veriod b	0 0 0 0 2 1 3 0 0 1 0 0 7 2 0 0 14 4 Techn y Perioc	0 1 2 1 2 1 1 1 1 1 0 9 9 0 0 1 1 1 1 0 9 9 0 0 1 1 2 1 1 2 1 1 2 1 1 2 1 1 2 1 1 2 1 1 1 1 2 1	BS         BA         +           0         0         -1           1         1         -           0         1         -           0         1         -           0         1         -           0         1         2           0         1         2           0         1         3           2         0         1           5         6         2           Fouls::NON	1st FG%           0         3PT%           3         FT%           7         2nd FG%           8         SPT%           9         FT%           9         FT%           9         FT%           9         SPT%           9         FT%           9         SPT%           9         SPT%           9         FT%           9         FT%           9         FT%	18-35 4-6 2-5 11-30 1-11 8-12 4-10 0-3 2-3 33-75 5-20 12-20	51.4% 66.7% 40% 36.7% 66.7% 40.0% 0.0% 66.7% 44.0% 25.0% 60.0%
No. Name           21         Grant Basile           25         Justyn Mutts           2         MJ Collins           3         Saan Pedulla           13         Darius Maddox           15         Lynn Kidd           11         John Camden           34         Mylyjael Poteat           Team         Totals           Biggest lead         14 (1*10)	Min         F           F 21:47         1.           F 38:03         3.           G 28:15         3.           G 40:00         5-           14:05         7.           13:44         0.           06:03         0.           24         4000           \$	a         3P         FT           A         M-A         M-A           8         0-5         2-4           5         0-1         3-5           5         0-1         3-5           5         0-1         3-5           12         4-6         2-2           8         0-0         0-0           2         0-2         0-0           0         0-0         1-2           53         5-18         16-2           9         Points from         Turnovers	OR         DR         DR           0         3         5           1         1         1           1         1         1           1         1         1           1         1         4           0         2         1           1         4         0         1           2         0         1         4           0         0         3           1         6         23           1         6         23           1         6         23           1         7         7           2         8         28           ance         13         3	TOT         PF           3         4           8         4           2         0           5         4           2         4           5         2           1         1           0         2           3         2           2         4           5         2           1         1           0         2           3         29           21         15           36         11	FD         TP         AS           2         4         1           4         9         3           0         6         3           7         19         4           1         16         1           1         16         1           2         1         0           2         1         0           2         1         0           2         1         0           0         1         12           18         69         12           Tector           Period by P           Pack	O         ST         BS           1         0         1           5         4         2           0         0         0           0         0         0           0         0         1           1         0         0           0         0         0	BA +/- 3 3 0 -4 0 0 0 -4 0 -5 0 -3 0 -4 0 -3 0 -4 0 -3 3 -4 is::NONE	141         FG%         9.24         37.5%           3PT%         1.8         12.5%           FT%         1.8         12.5%           FT%         3.4         75%           2nd FG%         15.29         51.7%           3PT%         4.0         40.0%           FT%         13.17         76.5%           GM FG%         24-53         45.3%           3PT%         51.8         2.78%           Dead Ball Rebounds: 2, 1         76.2%	No. Name           21         Ebenezer Dowuona           23         Greg Gantt           1         Jarkel Joiner           14         Casey Morsell           14         Lay Morsell           4         Linbmas           24         Ernest Ross           30         D.J. Burns Jr.           10         Breon Pass           Team         Totals           Biggest lead         5 (1*17)           Best Scoring Run B(2 <sup>rd</sup> 17)         Lead Changes	Min           F         10.25           F         24.34           G         36.50           G         43.00           G         36.21           16.49         21.26           33.35         0.200           33.35         0.200           33.35         10.11 <sup>st</sup> 0.2           13         10.11 <sup>st</sup> 1.02           18         18	FG         3           M-A         M-           1-2         0.           3-5         0.           7-20         2.           4-14         1.           3-8         1.           1-3         1.           8-10         0.           6-13         0.0           0-0         0.           33-75         5-4           23)         Point           23)         Pair           Sec         Sec	P         FT           A         M-A           0         0-0           0         1-1           9         4-7           5         2-2           5         2-2           1         2-2           0         1-5           0         1-1           0         0-0           20         12-20           12-20         12-20           15         0-0	OR         DR         T           1         0         1         1           1         0         3         1           0         3         1         2         1           0         1         0         3         1         1           0         3         5         4         1         0         1         1         0         1         1         0         1	DT         PF         F	D         TP           0         2           1         7           4         20           3         11           2         8           1         5           4         17           2         13           0         0           7         83           Veriod b           Ist	0 0 0 0 2 1 3 0 0 1 0 0 7 2 0 0 14 4 Techn y Perioc	0 1 2 1 2 1 1 1 1 1 0 9 9 0 0 1 1 1 1 0 9 9 0 0 1 1 2 1 1 2 1 1 2 1 1 2 1 1 2 1 1 2 1 1 1 1 2 1	BS         BA         +/           0         0         -1           1         1         -/           0         1         -           0         1         -           0         1         2           0         1         2           0         1         2           0         1         3           2         0         1           0         0         0           5         6         2           Fouls::NON         Tring	1st         FG%           0         3PT%           3         FT%           7         2 <sup>nd</sup> FG%           8         3PT%           9         FT%           9         FT%           9         FT%           9         SPT%           9         FT%           9         GM FG%           9         FT%           9         FT%	18-35 4-6 2-5 11-30 1-11 8-12 4-10 0-3 2-3 33-75 5-20 12-20	51.4% 66.7% 40% 36.7% 66.7% 40.0% 0.0% 66.7% 44.0% 25.0% 60.0%
NO. Name           21         Grant Basile           25         Justyn Mutts           2         MJ Collins           3         Sean Pedulla           13         Darius Maddox           15         Lynn Kidd           11         John Camden           34         Mylyjael Poteat           Team         Totals           Biggest lead         14 (1 <sup>stil</sup> C           Best Scoring Run 8(1 <sup>stil</sup> 16         Lead Changes	Min         F           F 21:47         1           F 38:03         5           G 28:53         3           G 40:00         5-           13:405         7           13:44         0           06:03         0           24         24           K         Hokies           :37)         0           :55)         8(2 <sup>nd</sup> 0:47)           0         0	3         3P         FT           A         M-A         M-A           A         M-A         M-A           B         0-5         2-4           5         0-1         0-5           5         0-1         0-6           3         1-3         8-6           8         0-0         0-0           2         4-6         2-2           0         0-0         1-2           53         5-18         16-2           Points from         Turnovers           Paint         Second Ch	OR         DR         DR           0         3         5           1         1         1           1         1         4           0         2         0           1         4         0         1           2         0         1         4           0         0         1           1         4         0         1           0         0         3         3           1         6         23         3           1         6         23         3           1         6         23         3           2         2         28         3           3         3         5         3	TOT         PF           3         4           8         4           2         0           5         4           2         4           5         2           1         1           0         2           3         29           29         21           Hokies           15         36	FD         TP         AS           2         4         1           4         9         3           0         6         3           7         19         4           1         16         1           1         14         0           2         1         0           2         1         0           2         1         0           18         69         12           Tect	O         ST         BS           1         0         1           5         4         2           0         0         0           0         0         0           0         0         1           1         0         0           0         0         0	BA         +/-           3         3           0         -4           0         0           0         -4           0         -5           0         -5           0         -4           0         -5           0         -4           0         -5           0         -4           0         -3           3         -4           0         -3           3         -4           D         -3           3         -4           D         -3	141         FG%         9.24         37.5%           3PT%         1.8         12.5%           FT%         1.8         12.5%           FT%         3.4         75%           2nd FG%         15.29         51.7%           3PT%         4.0         40.0%           FT%         13.17         76.5%           GM FG%         24-53         45.3%           3PT%         51.8         2.78%           Dead Ball Rebounds: 2, 1         76.2%	No. Name           21         Ebenezer Dowuona           23         Greg Gantt           0         Terquavion Smith           1         Jarkel Joiner           14         Casey Morsell           4         LJ Thomas           24         Ernest Ross           30         D.J. Burns Jr.           10         Breon Pass           Team         Totals           UM           Biggest lead         5 (1*17)           Best Scoring Run β(2 <sup>rd</sup> 17)         Β(2 <sup>rd</sup> 17)	Min           F         10.25           F         24.34           G         65.00           G         43.00           G         36.21           16.49         21.26           33.35         0.200           2         2           33.35         10 (1st 0.2           7:33)         10 (1st 0.2           18         8	FG         3           M-A         M-           1-2         0.           3-5         0.           7-20         2.           4-14         1.           3-8         1.           1-3         1.           8-10         0.           6-13         0.0           0-0         0.           33-75         5-4           23)         Point           23)         Pair           Sec         Sec	P         FT           A         M-A           0         0-0           0         1-1           9         4-7           5         2-2           5         1-2           1         2-2           0         1-5           0         1-5           0         1-5           0         1-5           0         1-2           12         20           12-20         12-20           novers         1t           noord Cha         t Breaks	OR         DR         T           1         0         1         5           0         3         3         1           1         2         0         1           0         3         3         5           5         4         9         0           0         0         0         1           15         21         3         3           15         21         3         3           7         36         36         3	DT         PF         F	D         TP           0         2           1         7           4         20           3         11           2         8           1         5           4         17           2         13           0         0           7         83           Veriod b	0 0 0 0 2 1 3 0 2 0 0 1 0 0 7 2 0 0 14 4 Techn ov Period 2nd C 41	0         1           2         1           1         2           1         1           1         1           1         1           9         iccal F           d Scoo         0           71         1           8         1	BS         BA         +           0         0         -1           1         1         -           0         1         -           0         1         -           0         1         -           0         1         2           0         1         2           0         1         3           2         0         1           5         6         2           Fouls::NON	1st         FG%           0         3PT%           3         FT%           7         2 <sup>nd</sup> FG%           8         3PT%           9         FT%           9         FT%           9         FT%           9         SPT%           9         FT%           9         GM FG%           9         FT%           9         FT%	18-35 4-6 2-5 11-30 1-11 8-12 4-10 0-3 2-3 33-75 5-20 12-20	51.4% 66.7% 40% 36.7% 66.7% 40.0% 0.0% 66.7% 44.0% 25.0% 60.0%

#### GAME 19: JANUARY 17, 2023 ♦ MCCAMISH PAVILION GAME 20: JANUARY 21, 2023 🔶 DEAN E. SMITH CENTER Utticial Basketball Box Score - Final NC State at Georgia Tech 01/17/23 McCamish Pavilion, Atlanta 2022-23 Men's Basketball Game Time: 5:00 PM Game Duration: 2:14 Attendance: 21.750 NC State at North Carolina NC44 NC44 1/21/23 Smith Center, Chape 2022-23 Men's Basketball Officia Roger Avers, Lee ( Of t Smith, Jeffery Clark NC State - 78 Record: 15-4 (5-3 NC State - 69 15-5 (5 Rebounds Fouls OR DR TOT PF FD 0 5 5 3 0 FG 3P M-A M-A TP AS TO ST Blocks FG 3P M-A M-A 5 0-1 0-0 TP AS TO ST Blocks FT Sh FT M-A Rehounds Fouls By P a By Period Rebounds Fouls OR DR TOT PF F0 2 3 5 5 0 1 5 6 3 2 0 3 3 3 3 0 8 8 0 8 4 5 9 2 2 0 2 2 5 1 0 2 2 0 2 0 1 1 0 2 0 1 2 3 1 M-A 1-1 5-10 9-17 NO. Name 23 Greg Gantt 30 D.J. Burns Jr. FG% 3PT% FT% FG% 3PT% FT% 46.4% 62.5% 100% NO. Name Min 17-30 4-11 4-5 Min M-A 13-28 5-8 2-2 0 1 3 5 5 3 3 4 1 0 3 0 0 1 0 0 B3 BA 1 1 0 1 1 0 2 0 1 0 2 0 1 0 2 1 0 2 1 0 2 1 0 2 1 0 2 1 0 2 1 0 0 0 0 0 23 Greg Gantt 30 D.J. Burns Jr. 0-0 0-0 4-11 F 19:35 F 34:36 G 37:32 0-0 0-1 3-4 0-0 0-0 1-4 0 1 0 1 1 1 3 1 0 1 0 0 1 2 1 0 1 0 1 0 1 1 0 0 1 0 0 0 1 1 1 1 1 1 0 0 0 0 0 0 0 0 2 10 25 19 12 8 2 0 0 18 12 18 12 2 7 0 0 0 36.4% 80% F 21:15 0-1 F 25:00 8-13 0-0 0 5 5 0 3 3 0 1 0 2-2 4 -8 F 25:00 G 23:25 G 37:38 G 37:32 15:00 18:50 13:28 07:52 4 4 3 4 4 6 5 1 3 0 3 1 2 0 01 0 Terguavion Smith FG% 10-23 43.5% 0 Terguavion Smith 5-15 1-1 ond FG% 13-34 38.2% 2<sup>nd</sup> FG% 13-34 3PT% 0-9 FT% 10-10 GM FG% 26-62 3PT% 5-17 FT% 12-12 3PT% FT% MFG% 3PT% FT% 0 1 0 4 0 3 0 1 3-10 13-15 27-53 7-21 43.3% 30.0% 86.7% 50.9% 33.3% 6-18 4-8 1-2 2-4 0-1 6-6 1-1 0-0 2-2 0-0 0.0% 100% 41.9% 29.4% 1 Jarkel Joiner 16 14 Jarkel Joiner 0-6 3-5 0-0 1-2 0-0 0-0 0 1 0 0 -1-4 3 1 4 4 0 1 Jarkel Joiner 14 Casey Morsell 21 Ebenezer Dowu 24 Ernest Ross 4 LJ Thomas 10 Breon Pass 14 Casey Morsell 24 Ernest Ross 4 LJ Thomas 10 Breon Pass 1 3 1 2 0 0 17 0 0 0 2 0 0 0 -3 1 -12 0 -3 0 3 0 6 0 1 3 3 17-20 85.0% 100.0% 0 0 Team 3 1 07:52 0-0 0-0 0 0 1 7 8 5 3 Totals 27-53 7-21 17-20 8 31 39 19 18 78 15 15 6 7 3 12 Team Total: 2 27 26-62 5-17 12-12 2 -11 Georgia Tech - 66 conditi-R10 (1-7) FG 3P FT Rebounds Fouls MA MA MA OR DR TOT FF FD 8-14 0-2 1-3 4 4 8 2 8-14 0-2 1-3 4 4 8 2 3 44 0-2 1-3 4 4 8 2 3 2 3-9 1-3 2-3 0.5 5 4 2 2-7 0-4 0-1 0 1 1 1 4-13 0-6 1-2 1 0 1 4 4 2-6 0-1 0-4 2 2 4 2 3-9 1-5 2.3 1 2 1 3 1 2-4 0-0 1-1 4 1 5 0 2 0-1 0-0 0 0 0 0 0 0 0</t Technical Foul :NONE orth Carolina - 80 Shoo FG% TP AS TO ST NO. Name Min 44.49 FG M-A 8-13 16-36 F٦ BS BA 3P M-A 0-0 1-3 0-2 1-5 2-4 0-3 Rebounds Fouls Blocks Shooting By Period AS TO ST TF NO. Name Min OR DR TOT PF FD 6 12 18 3 8 1 7 8 3 1 1 3 4 4 3 1 4 5 0 6 0 4 4 2 8 0 0 0 3 0 14 Jalon Moore 32:09 1 2 1 0 3 0 1 0 1 0 2 0 2 0 2 0 1 1 3PT% FT% 1-10 4-10 10.09 M-A 7-7 BS BA FG% 9-28 4-13 32.19 1 5 1 2 2 2 0 0 1 1 Solution 3PT% FT% FG% 30.8% 92.3% 42.3% 0.0% 92.3% 24 Rodney Howard C 28:45 -9 1 40% 33:07 23 0 9 4 9 4 9 5 0 1 2 0 0 0 24 Rodney Howard 1 Kyle Sturdivant 3 Dallan "Deebo" Co 13 Miles Kelly 5 Deivon Smith 0 Lance Terry 4 Ja'von Franklin 11 Tristan Maxwell Team 12-35 1-11 4-9 34.3% 9.1% 44.4% F 33:07 F 36:32 G 26:12 G 37:33 G 36:32 17:23 2-5 2-6 3-14 5-8 0-4 12-13 11-26 G 29:37 FG% 0-0 5-6 9-10 14-14 0-0 0-0 0-0 0 0 1 0 G 29:37 G 20:33 G 31:28 17:30 18:47 18:59 5 9 16 26 0 0 0 1 3PT% FT% 2 1 0 2 0 -2 -7 -21 -6 -5 1 0 0 0 0 0 0 0 3 1 0 0 0 0 3PT% 0-5 FT% 24-26 28-71 2-21 NFG% 3PT% 39.4% 9.5% GM FG% 3PT% FT% -4 -5 20-54 4-18 37.0% 22.2% 0-0 0-1 FT% 8-19 42.1% 0 Seth Trimble 3 Dontrez Styles 04:22 0-0 0-3 0 0 0 0 0 0 0 0 0 0 02:12 0-1 0-0 0-0 0 0 0 0 0 -1 03:28 0 0 36.30 92.39 0 2 0 1 0 0 1 36 18 19 66 16 10 8 3 13 Jalen Washington 04:51 0-1 0-0 1-2 0 0 Team Totals 71 2-21 8-19 18 18 7 -12 Technical Fouls::NONE Totals 20-54 4-18 36-39 11 31 42 16 27 80 5 7 3 2 3 11 Tech NCST GaTech Points from NCST GaTech Period Scoring 1st 2nd TOT ST UNC Biggest lead 16 (2<sup>nd</sup> 2:42) 10 (1<sup>st</sup> 15:32) ST UNC 10 9 22 28 4 13 16 22 36 42 4 17 13 13 Turnovers Paint Points from Period by Period Scoring 1st 2nd TOT Biggest lead Best Scoring Run 10(2<sup>nd</sup> 19:15) 7(1<sup>st</sup> 15:32) 8 (1st 10:02) 13 (2nd 6:09) Turnovers Paint 42 36 78 NCST Best Scoring Run 13(1<sup>st</sup> 10:02) 12(1<sup>st</sup> 6:19) Second Chance Lead Changes ST 33 36 69 13 18 Second Chance Times Tier Fast Breaks Lead Changes GaTech 37 29 66 15 6 9 1 Time with Lead 21.29 17.57 Bench 10 Times Tie Fast Breaks UNC 34 46 80

Time with Lead

06:44

30:07

Team Totals

Totals

erty, AJ Des

33.3%

#### NC STATE 85, NOTRE DAME 82 NC STATE 79, WAKE FOREST 77 GAME 21: JANUARY 24, 2023 ◆ PNC ARENA GAME 22: JANUARY 28, 2023 ◆ LJVM COLISEUM NC State at Wake Forest Game Duration: 2:00 Attendance: 11.092 Game Dur Attendar Notre Dame at NC State NC44 NCAA 01/24/23 PNC Arena, R: 2022-23 Men's Baskel 01/28/23 LJVM Coliseum, Winsto 2022-23 Men's Basketba ~~ 011 NC State - 79 lotre Dame Resourd: 75-67-0 Min MA MA DR For I FP AS TO ST Blocks 82548 0-2 0-0 0-0 3 7 10 3 0 1 1 1 1 1 1 1 1 0 1 0 1 0 1 0 1 0 0 1 0 0 1 0 0 1 0 0 1 0 0 1 0 0 1 0 0 1 0 0 1 0 0 1 0 0 0 1 0 TP AS TO ST Blocks ng By Pe FG 3P FT Rebounds Fouls M-A M-A OR DR TOT PF FD Rebounds Fouls Shooting By Pe iod +/-Min NO. Name +/-1<sup>st</sup> FG% 13-39 13 3PT% 4-11 4 FT% 1-4 0 2<sup>nd</sup> FG% 19-30 3 3PT% 4-6 NO. Name BS BA FG% 15-26 57.79 PF F0 R R0 R R BS BA 4 2 7 0 2 0 0 0 0 1 1 18 3 3 3 0 0 1 4 4 19 2 1 0 0 1 3 6 11 4 1 0 0 1 4 1 11 2 0 0 1 4 1 5 1 0 0 1 4 1 1 2 0 0 1 4 1 1 2 0 0 1 0 2 6 1 5 1 0 0 2 1 0 0 1 0 2 1 0 No. Name 14 Nate Laszewski 1 JJ Starling 5 Cormac Ryan 10 Marcus Hammond 23 Dane Goodwin 3 Trey Wertz 2 Ven-Allen Lubin F 19:16 G 36:43 G 36:32 G 37:13 G 29:47 18:15 M-A M-A M-A 2-7 1-6 2-4 7-14 0-2 4-4 6-8 5-6 2-2 4-7 0-1 3-5 4-8 3-5 0-0 1-2 0-1 4-4 4-8 0-0 2-2 1 3 4 0 7 7 0 4 4 4 6 10 0 5 5 0 3 3 0 1 0 2 2 1 0 0 0 1 1 1 23 Greg Gantt 30 D.J. Burns Jr. 0 Terquavion Smith 1 Jarkel Joiner 3PT% FT% 5-11 7-7 45.5% 4 7 5 -10 3 -10 100% 13-28 4-10 10-14 28-54 2<sup>nd</sup> FG% 3PT% FT% GM FG% 46.4% % 9-21 6 17-21 ad Ball Rel 22:14 4 5 1 -14 3PT% FT% 2 1 3 0 0 8 33 41 18 19 82 11 15 1 2 28-54 9-21 17-21 8 5 -3

NC State - 85 
 INSECUT: 15-6 (6-4)

 Image
 Spectra
 Pictra
 Rebounds
 Fouls

 Min
 MA
 MA
 MA
 OR
 DR
 TOT
 FP
 FD

 10
 0.95.4
 0-1
 0.0
 0.0
 0.1
 1
 1
 2
 2
 1

 G
 38.39
 2-14
 2.9
 11-13
 0
 3
 3
 1
 6

 G
 37.57
 9-18
 2.5
 8.4
 1
 5
 6
 2
 1
 5
 6
 2
 1
 5
 6
 2
 1
 3
 2
 2
 1
 5
 6
 2
 1
 5
 6
 2
 1
 5
 6
 2
 2
 1
 1
 1
 1
 1
 1
 1
 1
 1
 1
 1
 1
 1
 1
 1
 1
 1
 1
 1
 1
 1
 1
 1
 1
 1
 1
 <td 
 AS
 TO
 ST
 Blocks BS
 BS
 EA

 0
 0
 0
 0
 0
 0
 1

 14
 3
 0
 1
 0
 0
 0
 1

 17
 6
 1
 3
 1
 0
 0
 1
 1

 17
 0
 1
 1
 0
 0
 1
 1
 0

 28
 1
 1
 1
 0
 0
 0
 1
 1

 7
 0
 0
 1
 3
 0
 6
 1
 0
 0
 1
 1

 6
 1
 0
 0
 1
 1
 3
 0
 6
 1
 0
 0
 1
 1
 1
 1
 1
 1
 1
 1
 1
 1
 1
 1
 1
 1
 1
 1
 1
 1
 1
 1
 1
 1
 1
 1
 1
 1
 1
 Shooting By FG% 3PT% FT% 14-36 2-10 9-11 NO. Name 23 Greg Gantt 0 14 17 28 11 7 6 0 2 0 23 Greg Gantt 30 D.J. Burns Jr. 0 Terquavion Smith 1 Jarkel Joiner 14 Casey Morsell -1 2 6 -4 4 14 9 FT% 9-11 dFG% 14-32 3PT% 4-10 FT% 14-16 21 Ebenezer Dowuona 24 Ernest Ross GM FG% 3PT% FT% 28-68 6-20 23-27 Ball Rel 4 LJ Thomas 10 Breon Pass 14:00 0-0 0-0 2-2 3

#### 28-68 6-20 23-27 11 21 32 19 18 85 13 2 9 5 2 3 Technical Foule: NON

NC STATE 94, FLORIDA STATE 66

GAME 23: FEBRUARY 1, 2023 ◆ PNC ARENA

	ND	ST	Points from	ND	ST	-			
Biggest lead	7 (4514.00)	11 (1 <sup>st</sup> 10:43)		ND	-	Perio	d by F	Period	Scoring
		· · · ·	Turnovera	0	18		1st	2nd	TOT
Best Scoring Run	10(1 <sup>st</sup> 7:13)	11(2 <sup>nd</sup> 14:14)	Paint	34	40		40	10	
Lead Changes		5	Second Chance	7	10	ND	42	40	82
Times Tied		8	Fast Breaks	9	18	ST	39	46	85
Time with Lead	10:13	25:28	Bench	16	15	51	39	40	60

57	.7%	NO.	Name			MIN	M-A	M-A	M-A	он	DH	101	PF	FD					BS	BA		1 <sup>st</sup> FG%	13-39	33.3%
	.5%	23	Greg Gantt		F	25:48	0-2	0-0	0-0	3	7	10	3	0	0	1	1	0	1	0	13	3PT%	4-11	36.4%
00%	5	30	D.J. Burns Jr.		F	32:26	14-26	0-0	3-8	2	7	9	4	6	31	1	2	2	2	1	4	FT%	1-4	25%
.4%		0	Terquavion Si	mith	G	20:50	6-12	3-4	1-3	1	1	2	4	2	16	1	1	0	0	0	0	2nd FG%	19-30	63.3%
.0%		1	Jarkel Joiner		G	39:11	6-14	3-5	2-3	0	3	3	3	2	17	4	1	1	1	1	3	3PT%	4-6	66.7%
.4%	I	14	Casey Morse	8	G	40:00	3-9	1-6	0-0	0	2	2	4	2	7	0	0	0	2	0	2	FT%	6-12	50%
.9%		21	Ebenezer Dov	wuona		07:34	0-0	0-0	0-0	0	0	0	0	0	0	0	0	0	3	0	-2	GM FG%	32-69	46.4%
.9%	L	24	Ernest Ross			14:12	1-2	0-0	1-2	3	3	6	1	1	3	0	0	0	2	0	-11	3PT%	8-17	47.1%
.0%		10	Breon Pass			04:14	0-1	0-1	0-0	0	0	0	0	0	0	0	0	0	0	0	-5	FT%	7-16	43.8%
: 1.0		4	LJ Thomas			15:45	2-3	1-1	0-0	1	3	4	2	0	5	0	0	0	0	0	6	Dead	Ball Rebo	unds: 4,
		Tear	n							3	3	6			0		0							
		Tota	lls				32-69	8-17	7-16	13	29	42	21	13	79	7	5	3	11	2	2			
														Т	echn	ical	Fou	s:Bu	ims .	Jr. 1 <sup>s</sup>	<sup>t</sup> 0:56			
.9%		Wake	Forest - 77			Rec	cord: 14	-8 (6-5	0															
.0%							FG	3P	FT	B	eboi	unds	Fo	uls					Blo	ocks		Shoot	ing By Pe	riod
.8%		NO.	Name			Min	M-A	M-A	M-A			тот		FD		AS	то	ST	BS	BA	+/-	1 <sup>st</sup> FG%	11-29	37.9%
.8%		11	Andrew Carr		F	32:49	4-4	2-2	4-5	3	6	9	3	6	14	0	1	0	2	0	4	3PT%	4-10	40.0%
.0%		33	Matthew Mars	sh	С	22:15	4-4	0-0	0-0	2	6	8	3	0	8	1	0	0	0	0	-6	FT%	11-13	84.6%
.5%		1	Tyree Appleby	y	G	40:00	4-12	1-6	9-11	0	0	0	0	8	18	7	1	0	0	1	-2	2nd FG%	15-31	48.4%
.2%		2	Cameron Hild	, Ireth	G	32:28	5-15	0-2	2-2	0	5	5	3	2	12	2	3	0	0	6	-9	- 3PT%	3-11	27.3%
.0%		30	Damari Mons	anto	G	31:21	8-15	3-7	3-4	1	3	4	2	3	22	1	0	1	0	0	8	FT%	7-9	77.8%
.2%		4	Daivien Willian	mson		16:22	1-6	1-3	0-0	0	3	3	1	0	3	1	1	0	0	1	0	GM FG%	26-60	43.3%
:0,0		20	Davion Bradfo	ord		17:02	0-1	0-0	0-0	0	4	4	1	0	0	0	0	0	0	1	1	3PT%	7-21	33.3%
		34	Bobi Klintman	1		07:43	0-3	0-1	0-0	1	1	2	1	1	0	1	0	1	0	2	-6	FT%	18-22	81.8%
		Tear	n							1	1	2			0		0					Dead	Ball Rebo	unds: 1,
		Tota	ls				26-60	7-21	18-22	8	29	37	14	20	77	13	6	2	2	11	-2			
														Те	chni	cal F	oul	s:Mo	nsar	ito 1 <sup>s</sup>	<sup>t</sup> 0:56			
				NCS	T	WFU	1																	
		Biac	est lead	6 (1 <sup>st</sup> 12:28	10		-	-	ts fror	n		CS V		F	Perio									
		5.	Scoring Run		-	B(1 <sup>st</sup> 10	,	Turn Pain	overs			7	5 28	╎┝		1:	st	2nd	TC	)T				
			d Changes	9(2 5:01)	6	5(110	1.36)		u Ind Ch	and			20 13		NCS	3	1	48	79	Э				
			as Tied		5				Break		-	0	8	╎┝		+-	_			_				
			e with Lead	11.54	Ť	24.4	0	Rend		-		8	3	11	WFU	1 3	7	40	7	7				

Bench

8 3

# NC STATE 72. GEORGIA TECH 64 GAME 24: FEBRUARY 4, 2023 ◆ PNC ARENA

Time with Lead 11:54 24:40

				ball Box Score	Engl			Game	Time: 9:00 PM					Official Basketb	all Roy Coord	Final				Game Tim	ne: 1:00 PM
				it. at NC Store				Game	Duration: 1:58					Georgia Te						Game Dur	ation: 2:00
				NC Arena. Rale				Atten	dance: 12,206						IC Arena, Rale					Attendar	nce: 15,473
NCAA				Ven's Basketba						NCAA					fen's Basketba						
						Officials:	Bert Smith	, Clarence Armstrong, Ju	ustin Porterfield									Officials: Re	n Groover, Mark S	chnur, Jemel	l Spearman
Florida St 66	Record: 7-16 (5	i-7)								Georgia Tech - 64	Recon	rd: 8-15 (1	1-12)								
	FG 3P	FT	Rebounds	s Fouls	TP AS TO	ST Block	S.	Shooting By	Period			FG 3	P FT	Rebounds	Fouls _	PAS	TO ST	Blocks	, Shooti	ng By Per	riod
NO. Name	Min M-A M-A	A M-A	OR DR TO	T PF FD	IP AS TO	SI BS E	A +/-	1st FG% 11-27	7 40.7%	NO. Name	Min	M-A M	-A M-A	OR DR TOT	PF FD	PAS	10 51	BS BA	1 <sup>st</sup> FG%	14-30	46.7%
3 Cameron Corhen	F 26:44 7-10 0-1	1 2-3	3 3 6	5 2	16 0 5	0 0	) -21	3PT% 0-3	0.0%	4 Ja'von Franklin	F 36:36 7	7-12 0-	0 2-3	2 6 8	5 2 1	6 5	3 1	5 1 -	1 3PT%	5-12	41.7%
1 Jalen Warley	G 29:14 3-7 0-0	0-0	1 2 3	2 0	6 2 1	0 0	-19	FT% 5-5	100%	0 Lance Terry 0	G 38:14 4	4-9 1-	4 1-1	2 0 2	0 3 1	0 0	4 0	0 1 -	7 FT%	2-3	66.7%
4 Caleb Mills	G 28:18 2-6 0-0	5-5	0 2 2	1 5	9 6 1	2 2	0 -14	2 <sup>nd</sup> FG% 15-27	7 55.6%	1 Kyle Sturdivant	G 37:56 5	5-10 3-	6 0-0	0 4 4	3 1 1	3 4	3 2	0 0 -	8 2nd FG%	12-29	41.4%
22 Darin Green Jr.	G 25:20 5-10 3-6	6 0-0	0 1 1	3 1	13 0 0	1 0	0 -11	3PT% 3-7	42.9%	3 Dallan "Deebo" Coleman	G 36:58 3	3-10 1-	-5 1-2	1 4 5	4 2 8	3 0	2 2	0 1 -	6 3PT%	3-12	25.0%
35 Matthew Cleveland	G 31:23 5-11 0-1	2-5	1 2 3	0 3	12 1 2	0 0	-31	FT% 6-13	46.2%	13 Miles Kelly	G 36:21 7	7-14 3-	8 0-0	0 9 9	4 1 1	7 0	2 0	0 1	FT%	2-3	66.7%
11 Baba Miller	23:39 1-2 0-0	0-1	1 3 4	3 1	2 3 2	1 0	-19	GM FG% 26-54	48.1%	11 Tristan Maxwell	03:40 0	0-1 0-	0-0 0-0	1 0 1	0 0 0	0 0	1 0	0 0 -	7 GM FG%	26-59	44.1%
0 Chandler Jackson	13:21 1-2 0-0	0-2	0 1 1	4 1	2 1 1	0 1	-16	3PT% 3-10	30.0%	14 Jalon Moore	02:35 0	0-1 0-	1 0-0	0 0 0	0 1 0	0 0	1 0	0 0 -	1 3PT%	8-24	33.3%
12 Tom House	05:36 0-1 0-1		0 0 0	0 0	0 0 0	0 0	) -5	FT% 11-18		23 Jordan Meka		0-1 0-	-0 0-0	1 2 3	1 0 0	0 0	0 0	0 1 -	7 FT%	4-6	66.7%
5 De'Ante Green	11:38 2-4 0-0	2-2	0 3 3	2 1	6 1 1	0 1		Dead Ball Re	bounds:3.0	5 Deivon Smith	04:16 0	0-1 0-	0 0-0	0 1 1	0 0 0	0 0	0 0	0 0 -	4 Dead	Ball Rebou	unds: 1.0
51 Sola Adebisi	01:38 0-0 0-0	0-0	0 0 0	0 0	0 0 0	0 0	) 1	2 340 241110		Team	-11-		1.1.1	3 1 4		2	1	4			, .
40 Isaac Spainhour	01:03 0-1 0-1	0-0	0 0 0	0 0	0 0 0	0 0	) 1			Totals	26	6-59 8-3	24 4-6	10 27 37		4 9	17 5	55-	8		
41 R.J. Morris	01:03 0-0 0-0	0-0	0 0 0	0 0	0 0 0	0 0	) 1			Totalo	2.	0 00 0	21 10	10 27 07	10 10 0			I Fouls::NOI			
42 Cleveland Yates	01:03 0-0 0-0	0-0	0 1 1	0 0	0 0 0	0 0	) 1										rechnica	I FOUIS::NUI	NE		
Team			1 3 4		0 0					NC State - 72		rd: 19-5 (9									
			-		-							FG 3F	FT	Rebounds	Fouls			Blocks	Shooti	ng By Per	riod
Totals	26-54 3-1	0 11-18	7 21 28	3 20 14 6	66 14 13	4 4	-28									TP AS	S TO ST	+	-		
Totals	26-54 3-1	0 11-18	7 21 28	8 20 14 0			2 -28			NO. Name		M-A M-J	A M-A	OR DR TO	T PF FD			BS BA	1 <sup>st</sup> FG%	17-33	51.5%
		1	7 21 28	3 20 14 0		4 4 iical Fouls	_			23 Greg Gantt	F 14:18 2	M-A M-A	A M-A	OR DR TO	2 1	5 0	0 1	BS BA +	/- 1 <sup>st</sup> FG% 5 3PT%	17-33 4-11	51.5% 36.4%
	Record: 18-5 (8	1-4)				ical Fouls	:NONE		Desite d	23 Greg Gantt 30 D.J. Burns Jr.	F 14:18 2 F 36:47 11	M-A M-A 2-5 0-0 1-21 0-0	A M-A 0 1-2 0 2-3	OR DR TO 2 2 4 2 6 8	2 1 1 4	5 0 24 2	0 1	BS BA +	<sup>/-</sup> 1 <sup>st</sup> FG% 5 3PT% 8 FT%	17-33 4-11 3-3	51.5% 36.4% 100%
NC State - 94	Record: 18-5 (8	PFT	Rebound	ds Fouls		ical Fouls	NONE	Shooting By		23       Greg Gantt         30       D.J. Burns Jr.         0       Terquavion Smith	F 14:18 2 F 36:47 11 G 40:00 2-	I-A M-A 2-5 0-0 1-21 0-0 -11 1-5	A M-A 0 1-2 0 2-3 7 0-0	OR DR TO 2 2 4 2 6 8 0 3 3	T PF FD 2 1 1 4 2 0 2	5 0 24 2 5 10	0 1 1 0 4 2	BS BA + 1 1 - 0 2 3 0 0 8	1 <sup>st</sup> FG%           5         3PT%           8         FT%           2 <sup>nd</sup> FG%	17-33 4-11 3-3 9-29	51.5% 36.4% 100% 31.0%
NC State - 94 NO. Name	Record: 18-5 (8 FG 3F Min M-A M-	1-4) P FT A M-A	Rebound OR DR TO	ds Fouls ot PF FD	Techr	ST Bloc BS	:NONE	1 <sup>st</sup> FG% 17-37	7 45.9%	23       Greg Gantt         30       D.J. Burns Jr.         0       Terquavion Smith         1       Jarkel Joiner	F 14:18 2 F 36:47 11 G 40:00 2- G 37:42 1	IF-A         M-J           2-5         0-0           1-21         0-0           -11         1-5           1-6         1-5	M-A           0         1-2           0         2-3           7         0-0           5         2-2	OR DR TO 2 2 4 2 6 8 0 3 3 0 4 4	r PF FD 2 1 1 4 2 0 2 1 3	5 0 24 2	0 1 1 0 0 4 2 2 2	BS BA + 1 1 - 0 2 3 0 0 8 0 0 9	1 <sup>st</sup> FG%           5         3PT%           6         FT%           8         2 <sup>nd</sup> FG%           9         3PT%	17-33 4-11 3-3 9-29 3-10	51.5% 36.4% 100% 31.0% 30.0%
NC State - 94 NO. Name 23 Greg Gantt	Record: 18-5 (8 FG 3F Min M-A M- F 26:38 2-5 1-	<b>P FT</b> <b>A M-A</b> 1 0-0	Rebound OR DR TO 3 3 6	ds Fouls ot PF FD 6 1 1	Techr TP AS TC 5 0 1	ST Bloc BS 3 0	:NONE <b>ks</b> <b>+/-</b> 1 18	1 <sup>st</sup> FG% 17-37 3PT% 9-13	7 45.9% 69.2%	23     Greg Gantt       30     D.J. Burns Jr.       0     Terquavion Smith       1     Jarkel Joiner       14     Casey Morsell	F 14:18 2 F 36:47 11 G 40:00 2- G 37:42 1 G 33:31 6	II-A         N-J           2-5         0-0           1-21         0-0           -111         1-5           1-6         1-5           5-9         4-5	M-A           0         1-2           0         2-3           7         0-0           5         2-2           7         1-3	OR         DR         TO           2         2         4           2         6         8           0         3         3           0         4         4           1         4         5	r pr rD 2 1 1 4 2 0 2 1 3 3 2	5 0 24 2 5 10 5 1 17 1	0 1 1 0 0 4 2 2 2 1 3	BS         BA         +           1         1         -           0         2         3           0         0         8           0         0         8           1         0         2           1         1         -           0         0         8           1         0         1	1 <sup>st</sup> FG%           5           5           8           2 <sup>nd</sup> FG%           9           6	17-33 4-11 3-3 9-29 3-10 10-14	51.5% 36.4% 100% 31.0% 30.0% 71.4%
NC State - 94 NO. Name 23 Greg Gantt 30 D.J. Burns Jr.	Record: 18-5 (8           FG         3F           Min         M-A         M-           F         26:38         2-5         1-           F         18:58         5-6         0-	FT A M-A 1 0-0 0 5-5	Rebound or DR TO 3 3 6 3 1 4	ds Fouls ot PF FD 6 1 1 4 4 3	Techr TP AS TC 5 0 1 15 3 0	ST Bloc BS 3 0 1 0	:NONE <b>ks</b> <b>+/-</b> 1 18 0 25	1 <sup>st</sup> FG% 17-37 3PT% 9-13 FT% 6-8	7 45.9% 69.2% 75%	23     Greg Gantt       30     D.J. Burns Jr.       0     Terquavion Smith       1     Jarkel Joiner       14     Casey Morsell       4     LJ Thomas	F 14:18 2 F 36:47 11 G 40:00 2- G 37:42 1 G 33:31 6 07:42 0	M-A         M-J           2-5         0-0           1-21         0-0           -11         1-7           1-6         1-5           5-9         4-7           0-2         0-1	M-A           0         1-2           0         2-3           7         0-0           5         2-2           7         1-3           1         0-0	OR         DR         TO           2         2         4           2         6         8           0         3         3           0         4         4           1         4         5           1         0         1	r pr rD 2 1 1 4 2 0 2 1 3 3 2 1 0	5 0 24 2 5 10 5 1 17 1 0 0	0 1 1 0 4 2 2 2 1 3 0 0	BS         BA         +           1         1         -           0         2         3           0         0         8           0         0         8           1         0         1           1         1         1           0         0         8           0         0         9           1         0         1	1st         FG%           5         3PT%           8         FT%           9         2 <sup>nd</sup> FG%           9         3PT%           6         FT%           5         GM FG%	17-33 4-11 3-3 9-29 3-10 10-14 26-62	51.5% 36.4% 100% 31.0% 30.0% 71.4% 41.9%
NC State - 94 NO. Name 23 Greg Gantt 30 D.J. Burns Jr. 0 Terquavion Smith	Record: 18-5 (8 FG 3F Min M-A M- F 26:38 2-5 1- F 18:58 5-6 0- G 33:05 10:24 6-1	<b>FT</b> <b>A</b> M-A 1 0-0 0 5-5 10 6-9	Rebound OR DR TO 3 3 6 3 1 4	ds Fouls ot PF FD 6 1 1	Techr TP AS TC 5 0 1 15 3 0 32 3 2	ST Bloc BS 3 0 1 0 0 0	:NONE <b>ks</b> <b>+/-</b> 1 18 0 25 0 29	1 <sup>st</sup> FG% 17-37 3PT% 9-13 FT% 6-8 2 <sup>nd</sup> FG% 15-30	7 45.9% 69.2% 75% 0 50.0%	23         Greg Gantt           30         D.J. Burns Jr.           0         Terquavion Smith         ()           1         Jarkel Joiner         ()           14         Casey Morsell         ()           4         LJ Thomas         24           24         Ernest Ross         ()	F 14:18 2 F 36:47 11 G 40:00 2- G 37:42 1 G 33:31 6 07:42 0 23:13 4	M-A         M-J           2-5         0-0           1-21         0-0           -111         1-5           1-6         1-5           5-9         4-7           0-2         0-1           4-8         1-1	M-A           0         1-2           0         2-3           7         0-0           5         2-2           7         1-3           1         0-0           1         7.7	OR         DR         TO           2         2         4           2         6         8           0         3         3           0         4         4           1         4         5           1         0         1           4         3         7	PF         FD           2         1           1         4           0         2           1         3           3         2           1         0           1         5	5 0 24 2 5 10 5 1 17 1 0 0 16 0	0 1 1 0 0 4 2 2 2 1 3 0 0 1 0	BS         BA         +           1         1         -           0         2         3           0         0         8           0         0         8           1         0         1           1         0         1           0         1         -1           2         1         1	1st         FG%           3PT%         3PT%           3         FT%           3         2nd FG%           3         3PT%           6         FT%           5         GM FG%           8         3PT%	17-33 4-11 3-3 9-29 3-10 10-14 26-62 7-21	51.5% 36.4% 100% 31.0% 30.0% 71.4% 41.9% 33.3%
NC State - 94 NO. Name 23 Greg Gantt 30 D.J. Burns Jr. 0 Terquavion Smith 1 Jarkel Joiner	Record: 18-5 (8 FG 3F Min M-A M- F 26:38 2-5 1- F 18:58 5-6 0-4 G 33:05 10-24 6-1 G 33:25 5-12 3-	<b>P FT</b> <b>A M-A</b> 1 0-0 0 5-5 10 6-9 5 1-1	Rebound           OR         DR         TO           3         3         6           3         1         4           2         3         5           1         4         5	ds Fouls ot PF FD 6 1 1 4 4 3 5 2 7 5 1 1	Techn           TP         AS         TC           5         0         1           15         3         0           32         3         2           14         2         1	ST         Bloc BS           3         0           1         0           0         2	:NONE ks +/- 1 18 0 25 0 29 1 28	1 <sup>st</sup> FG% 17-37 3PT% 9-13 FT% 6-8 2 <sup>nd</sup> FG% 15-30 3PT% 3-7	7 45.9% 69.2% 75% 0 50.0% 42.9%	23         Greg Gantt           30         D.J. Burns Jr.           0         Terquavion Smith         (0)           1         Jarkel Joiner         (1)           14         Casey Morsell         (1)           4         LJ Thomas         (2)           24         Ernest Ross         (1)           10         Broon Pass         (2)	F 14:18 2 F 36:47 11 G 40:00 2- G 37:42 1 G 33:31 6 07:42 0 23:13 4 03:34 0	M-A         M-J           2-5         0-0           1-21         0-0           -111         1-5           1-6         1-5           5-9         4-5           0-2         0-1           1-8         1-1           0-0         0-0	M-A           0         1-2           0         2-3           7         0-0           5         2-2           7         1-3           1         0-0           1         7-7           0         0-0	OR         DR         TO'           2         2         4           2         6         8           0         3         3           0         4         4           1         4         5           1         0         1           4         3         7           1         1         2	PF         FD           2         1           1         4           0         2           1         3           3         2           1         0           1         5           0         0	5 0 24 2 5 10 5 1 17 1 0 0 16 0 0 0	0 1 1 0 0 4 2 2 2 1 3 0 0 1 0 0 1	BS         BA         +           1         1         -           0         2         3           0         0         8           0         0         8           1         0         1           1         1         -           0         0         8           1         0         1           0         1         -1           2         1         1           0         0         -	1st         FG%           3PT%         3PT%           8         2nd         FG%           9         3PT%         FT%           6         FT%         FT%           5         GM FG%         SPT%           8         3PT%         FT%	17-33 4-11 3-3 9-29 3-10 10-14 26-62 7-21 13-17	51.5% 36.4% 100% 31.0% 30.0% 71.4% 41.9% 33.3% 76.5%
NC State - 94 NO. Name 23 Greg Gantt 30 D.J. Burns Jr. 0 Terquavion Smith 1 Jarkel Joiner 14 Casey Morseil	Record: 18-5 (8           FG         37           Min         M-A         M-           F         26:38         2-5         1-           F         18:58         5-6         0-           G         33:05         10-24         6-1           G         33:25         5-12         3-           G         33:23         4-8         1-	Image: Point of the second s	Rebound or DR TO 3 3 6 3 1 4	ds Fouls ot PF FD 6 1 1 4 4 3	Techn           TP         AS         TC           5         0         1           15         3         0           32         3         2           14         2         1           10         2         1	ST         Bloc BS           3         0           1         0           0         2           2         1	ks         +/-           1         18           0         25           0         29           1         28           0         22	1st         FG%         17-37           3PT%         9-13           FT%         6-8           2 <sup>nd</sup> FG%         15-30           3PT%         3-7           FT%         12-15	7 45.9% 69.2% 75% 0 50.0% 42.9% 5 80%	23     Greg Gantt       30     D.J. Burns Jr.       0     Terquavion Smith       1     Jarkel Joiner       14     Casey Morsell       14     Casey Morsell       24     LJ Thomas       24     Ernest Ross       10     Breen Pass       21     Ebenezer Dowuona	F 14:18 2 F 36:47 11 G 40:00 2- G 37:42 1 G 33:31 6 07:42 0 23:13 4 03:34 0	M-A         M-J           2-5         0-0           1-21         0-0           -111         1-5           1-6         1-5           5-9         4-7           0-2         0-1           4-8         1-1	M-A           0         1-2           0         2-3           7         0-0           5         2-2           7         1-3           1         0-0           1         7-7           0         0-0	OR         DR         TO           2         2         4           2         6         8           0         3         3           0         4         4           1         4         5           1         0         1           4         3         7           1         1         2           0         0         0	PF         FD           2         1           1         4           0         2           1         3           3         2           1         0           1         5           0         0           1         5           0         0           1         0	5 0 24 2 5 10 5 1 17 1 0 0 16 0 0 0 0 0	0 1 1 0 4 2 2 2 1 3 0 0 1 0 0 1 0 1 0 0	BS         BA         +           1         1         -           0         2         3           0         0         8           0         0         8           1         0         1           1         0         1           0         1         -1           2         1         1	1st         FG%           3PT%         3PT%           8         2nd         FG%           9         3PT%         FT%           6         FT%         FT%           5         GM FG%         SPT%           8         3PT%         FT%	17-33 4-11 3-3 9-29 3-10 10-14 26-62 7-21	51.5% 36.4% 100% 31.0% 30.0% 71.4% 41.9% 33.3% 76.5%
NC State - 94 NO. Name 23 Greg Gantt 30 D.J. Burns Jr. 0 Terquavion Smith 1 Jarkel Joiner 14 Casey Morsell 24 Ernest Ross	Record: 18-5 (8           FG         FG         S           Min         M-A         M-           F         2638         2-5         1-           F         18:58         5-6         0-         G         33:05         10-24         6-1           G         33:25         5-12         3-         G         33:23         4-8         1-           15:12         1-3         0-         1-         1-         1-         1-	FT         M-A           1         0-0           0         5-5           10         6-9           5         1-1           2         1-1           0         2-2	Rebound           OR         DR         TO           3         3         6           3         1         4           2         3         5           1         4         5           2         5         7           1         1         2	ds Fouls or pf fD 6 1 1 4 4 3 5 2 7 5 1 1 7 3 2 2 1 2	Techn           TP         AS         TC           5         0         1           15         3         0           32         3         2           14         2         1           10         2         1           4         0         1	ST         Bloc BS           3         0           1         0           0         2           2         1           0         1	ks         +/-           1         18           0         25           0         29           1         28           0         22           0         14	1st         FG%         17-37           3PT%         9-13           FT%         6-8           2 <sup>nd</sup> FG%         15-30           3PT%         3-7           FT%         12-15           GM         FG%         32-67	7 45.9% 69.2% 75% 0 50.0% 42.9% 5 80% 7 47.8%	23 Greg Gantt 30 D.J. Burns Jr. 0 Terquavion Smith 1 Jarkel Joiner 14 Casey Morsell 4 LU Thomas 24 Ernest Ross 10 Breon Pass 21 Ebenezer Dowuona Team	F         14:18         2           F         36:47         11           G         40:00         2           G         37:42         1           G         33:31         6           07:42         0         23:13         4           03:34         0         03:13         0	M-A         M-J           2-5         0-0           1-21         0-0           -11         1-5           1-6         1-5           5-9         4-7           0-2         0-7           1-8         1-7           0-0         0-0           0-0         0-0	A         M-A           0         1-2           0         2-3           7         0-0           5         2-2           7         1-3           1         0-0           1         7-7           0         0-0           0         0-0	OR         DR         TO           2         2         4           2         6         8           0         3         3           0         4         4           1         4         5           1         0         1           4         3         7           1         1         2           0         0         0           1         1         2	PF         FD           2         1           1         4           0         2           1         3           3         2           1         0           1         5           0         0           1         5           0         0           1         0	5 0 24 2 5 10 5 1 17 1 0 0 16 0 0 0 0 0 0 0	0 1 1 0 4 2 2 2 1 3 0 0 1 0 0 1 0 1 0 0	BS         BA         +           1         1         -           0         2         3           0         0         8           0         0         8           1         0         1           1         0         1         -1           2         1         1         0         0           1         0         0         5         -1	1st FG%           3PT%           FT%           2nd FG%           3PT%           FT%           5           GM FG%           3PT%           FT%           5           GM FG%           3PT%           FT%           Dead	17-33 4-11 3-3 9-29 3-10 10-14 26-62 7-21 13-17	51.5% 36.4% 100% 31.0% 30.0% 71.4% 41.9% 33.3% 76.5%
NC State - 94 NO. Name 23 Greg Gantt 30 D.J. Burns Jr. 0 Tarquavion Smäh 1 Jarkel Joiner 14 Casey Morsell 24 Ernest Ross 4 LJ Thomas	Record:         18-5 (8)           Min         MA         MA           F         26:38         2-5         1-           F         18:58         5-6         0         0           G         33:05         10-24         6-         G           G         33:25         5-12         3-         G           G         32:23         4-8         1-         15:12         1-3           11:148         3-5         0-         11:48         3-5         0-	B-4)         FT           A         M-A           1         0-0           0         5-5           10         6-9           5         1-1           2         1-1           0         2-2           1         1-1	Rebound           OR         DR         TO           3         3         6           3         1         4           2         3         5           1         4         5           2         5         7           1         1         2           0         2         2	ds         Fouls           OT         PF         FD           6         1         1           4         4         3           5         2         7           5         1         1           7         3         2           2         1         2           2         0         1	Techn           TP         AS         TC           5         0         1           15         3         0           32         3         2           14         2         1           10         2         1           4         0         1           7         0         0	ST         Bloc BS           3         0           1         0           2         0           2         1           0         1	ks         +/-           1         18           0         25           0         29           1         28           0         22           0         14           1         8	1st         FG%         17-37           3PT%         9-13           FT%         6-8           2 <sup>nd</sup> FG%         15-30           3PT%         3-7           FT%         12-15           GM         FG%         32-67           3PT%         12-20	7 45.9% 69.2% 75% 0 50.0% 42.9% 5 80% 7 47.8% 0 60.0%	23     Greg Gantt       30     D.J. Burns Jr.       0     Terquavion Smith       1     Jarkel Joiner       14     Casey Morsell       14     Casey Morsell       24     LJ Thomas       24     Ernest Ross       10     Breen Pass       21     Ebenezer Dowuona	F         14:18         2           F         36:47         11           G         40:00         2           G         37:42         1           G         33:31         6           07:42         0         23:13         4           03:34         0         03:13         0	M-A         M-J           2-5         0-0           1-21         0-0           -11         1-5           1-6         1-5           5-9         4-7           0-2         0-7           1-8         1-7           0-0         0-0           0-0         0-0	A         M-A           0         1-2           0         2-3           7         0-0           5         2-2           7         1-3           1         0-0           1         7-7           0         0-0           0         0-0	OR         DR         TO           2         2         4           2         6         8           0         3         3           0         4         4           1         4         5           1         0         1           4         3         7           1         1         2           0         0         0	PF         FD           2         1           1         4           0         2           1         3           3         2           1         0           1         5           0         0           1         5           0         0           1         0	5 0 24 2 5 10 5 1 17 1 0 0 16 0 0 0 0 0	0 1 1 0 4 2 2 2 1 3 0 0 1 0 0 1 0 1 0 0	BS         BA         +           1         1         -           0         2         3           0         0         8           0         0         8           1         0         1           1         0         1         -1           2         1         1         0         0           1         0         0         5         -1	1st FG%           3PT%           FT%           2nd FG%           3PT%           FT%           5           GM FG%           3PT%           FT%           5           GM FG%           3PT%           FT%           Dead	17-33 4-11 3-3 9-29 3-10 10-14 26-62 7-21 13-17	51.5% 36.4% 100% 31.0% 30.0% 71.4% 41.9% 33.3% 76.5%
NC State - 94 NO. Name 23 Greg Gant 30 D.J. Burns Jr. 0 Terquavion Smith 1 Jarkel Joiner 14 Casey Morseil 24 Ernest Ross 4 LJ Thomas 21 Ebenezer Dowuona	Record: 18-5 (8)           FG         35           Min         MA         M.           F 26:38         2-5         1           F 18:58         5-6         0           G 33:25         5-12         3           G 33:25         5-12         3           G 33:25         10-24         6-1           I5:12         1.3         0           11:48         3-5         0           18:09         1-1         0	H4)         FT           A         M-A           1         0-0           0         5-5           10         6-9           5         1-1           2         1-1           0         2-2           1         1-1           0         2-2           1         1-1           0         2-4	Rebound           OR         DR         TO           3         3         6           3         1         4           2         3         5           1         4         5           2         5         7           1         1         2           0         2         2           2         2         2	ds         Fouls           OT         PF         FD           6         1         1           4         4         3           5         2         7           5         1         1           7         3         2           2         1         2           2         0         1           4         2         3	Techn           TP         AS         TC           5         0         1           15         3         0           32         3         2           14         2         1           4         0         1           7         0         0           4         0         0	ST         Bloc BS           3         0           1         0           2         0           2         1           0         1           0         0           2         0           2         1           0         1           0         0           0         0	ks         +/-           1         18           0         25           0         29           1         28           0         22           0         14           1         8           0         0	1st         FG%         17-37           3PT%         9-13           FT%         6-8           2nd         FG%         15-30           3PT%         3-7           FT%         12-15           GM FG%         32-67           3PT%         12-20           FT%         18-23           FT%         18-23	7 45.9% 69.2% 75% 0 50.0% 42.9% 5 80% 7 47.8% 0 60.0% 3 78.3%	23 Greg Gantt 30 D.J. Burns Jr. 0 Terquavion Smith 1 Jarkel Joiner 14 Casey Morsell 4 LU Thomas 24 Ernest Ross 10 Breon Pass 21 Ebenezer Dowuona Team	F         14:18         2           F         36:47         11           G         40:00         2           G         37:42         1           G         33:31         6           07:42         0         23:13         4           03:34         0         03:13         0	M-A         M-J           2-5         0-0           1-21         0-0           -11         1-5           1-6         1-5           5-9         4-7           0-2         0-7           1-8         1-7           0-0         0-0           0-0         0-0	A         M-A           0         1-2           0         2-3           7         0-0           5         2-2           7         1-3           1         0-0           1         7-7           0         0-0           0         0-0	OR         DR         TO           2         2         4           2         6         8           0         3         3           0         4         4           1         4         5           1         0         1           4         3         7           1         1         2           0         0         0           1         1         2	PF         FD           2         1           1         4           0         2           1         3           3         2           1         0           1         5           0         0           1         5           0         0           1         0	5 0 24 2 5 10 5 1 17 1 0 0 16 0 0 0 0 0 0 0 72 14	0 1 1 0 4 2 2 2 1 3 0 0 1 0 0 1 0 0 1 0 0 1 0 0 1 0 0 1 9 9	BS         BA         +           1         1         -           0         2         3           0         0         8           0         0         8           1         0         1           1         0         1         -1           2         1         1         0         0           1         0         0         5         -1	1st         FG%           5         3PT%           6         FT%           7         FG%           6         FT%           7         FG%           6         FT%           7         GM FG%           8         3PT%           6         FT%           7         GM FG%           8         3PT%           6         FT%           7         Dead	17-33 4-11 3-3 9-29 3-10 10-14 26-62 7-21 13-17	51.5% 36.4% 100% 31.0% 30.0% 71.4% 41.9% 33.3% 76.5%
NC State - 94           NO. Name           23 Greg Gantt           30 D.J. Burns Jr.           0 Terquavion Smith           1 Jarkel Joiner           14 Casey Morsell           24 Ernest Ross           4 Ll Thomas           21 Ebenezer Dowuona           10 Breon Pass	FG         33           Min         MA         M.           F         26:38         2.5         1           F         18:58         5-6         0.3           G         33:25         5-12         3-           G         3:23         5-512         3-           G         3:23         1-13         0-           11:48         3-5         0-         18:09         1-1           05:10         1-12         1-         2-         1-	H4) P FT A M-A 1 0-0 5-5 1-1 2 1-1 0 2-2 1 1-1 0 2-4 1 0-0	Rebound           OR         DR         TG           3         3         6           3         1         4           2         3         5           1         4         5           1         1         2           0         2         2           0         2         2           0         2         2           0         2         2	ds         Fouls           ot         PF         FD           6         1         1           4         4         3           5         2         7           5         1         1           7         3         2           2         1         2           2         0         1           4         2         3           2         0         0	TP         AS         TC           5         0         1           15         3         0           32         3         2           14         2         1           4         0         1           7         0         0           4         0         0           3         0         1	ST         Bloc BS           3         0           1         0           0         0           2         0           2         1           0         1           0         0           2         0           0         1           0         0           0         0           0         0	ks         +/-           1         18           0         25           0         29           1         28           0         22           0         14           1         8           0         0	1st         FG%         17-37           3PT%         9-13           FT%         6-8           2 <sup>nd</sup> FG%         15-30           3PT%         3-7           FT%         12-15           GM         FG%         32-67           3PT%         12-20	7 45.9% 69.2% 75% 0 50.0% 42.9% 5 80% 7 47.8% 0 60.0% 3 78.3%	23 Greg Gantt 20 D.J. Burns Jr. 0 Terquavion Smith 1 Jarkel Johner 1 Gankel Johner 1 Larkel Johner 1 Larkel Johner 2 Libenezer Dowuona 10 Breon Pass 21 Ebenezer Dowuona 10 Totals	F 14:18 2 F 36:47 11 G 40:00 2- G 37:42 1 G 33:31 6 07:42 0 23:13 4 03:34 0 03:13 0	MA         M-J           2-5         0-(1-21)         0-(1-21)           1-21         0-(1-21)         0-(1-21)           1-11         1-7         1-6           1-5         9         4-7           0-2         0-7         0-7           1-8         1-7           0-0         0-(0-0)           0-0         0-(0-0)           0-6         6-62	A         M-A           0         1-2           0         2-3           7         0-0           5         2-2           7         1-3           1         0-0           1         7-7           0         0-0           0         0-0           1         7-7           0         0-0           1         13-17	OR         DR         TO           2         2         4           2         6         8           0         3         3           0         4         4           1         4         5           1         0         1           4         3         7           1         1         2           0         0         0           1         1         2           0         0         0           1         1         2           1         2         36	r         PF         FD           2         1         1         4         2           1         4         2         1         3         3         2         1         3         3         2         1         1         0         1         5         0         0         1         5         0         0         1         0         1         0         1         0         1         0         1         0         1         0         1         0         1         0         1         0         1         0         1         0         1         1         0         1         0         1         0         1         0         1         0         1         0         1	5 0 24 2 5 10 5 1 17 1 0 0 16 0 0 0 0 0 0 0 72 14	0 1 1 0 4 2 2 2 1 3 0 0 1 0 0 1 0 0 4 9 9 Technica	BS         BA         +           1         1         -           0         2         3           0         0         8           0         0         8           1         0         1           2         1         1           0         0         -           1         0         1           2         1         1           0         0         -           1         0         5           5         5         8           I Fouls::NOT         -	1st         FG%           5         3PT%           6         FT%           7         FG%           6         FT%           7         FG%           6         FT%           7         GM FG%           8         3PT%           6         FT%           7         GM FG%           8         3PT%           6         FT%           7         Dead	17-33 4-11 3-3 9-29 3-10 10-14 26-62 7-21 13-17	51.5% 36.4% 100% 31.0% 30.0% 71.4% 41.9% 33.3% 76.5%
NC State - 94 NO. Name 23 Greg Gant 30 D.J. Burns Jr. 0 Terquavion Smith 1 Jarkel Joiner 14 Casey Morsell 24 Ernest Ross 4 LU Thomas 21 Ebenezer Dowuona 10 Breon Pass 12 Chase Graham	Record: 18-5 (6           FG         33           Min         M-A         M-           F 26:38         2-5         1.           F 18:58         5-6         0.           G 33:25         5-12         3.           G 33:25         5-12         3.           G 33:23         4-8         1.           15:12         1.3         0.           11:48         3-5         0.           18:09         1-1         0.           0:03         0.0         0.	H4) P FT A M-A 1 0-0 5-5 1-1 2 1-1 0 2-2 1 1-1 0 2-4 1 0-0 0 0-0	Rebound           OR         DR         TG           3         3         6           2         3         5           1         4         5           2         5         7           1         1         2           0         2         2           0         2         2           0         0         0	ds         Fouls           OT         PF         FD           6         1         1           4         4         3           5         2         7           5         1         1           7         3         2           2         1         2           2         0         1           4         2         0           0         0         0	Techn           TP         AS         TC           5         0         1           15         3         0           32         3         2           14         2         1           10         2         1           4         0         1           7         0         0           3         0         1           0         0         0	ST         Bloc           3         0           1         0           2         0           2         1           0         1           0         0           2         0           2         1           0         0           0         0           0         0           0         0           0         0           0         0	ks         +/-           1         18           0         25           0         29           1         28           0         22           0         14           1         8           0         0           0         0           0         0           0         -1	1st         FG%         17-37           3PT%         9-13           FT%         6-8           2nd         FG%         15-30           3PT%         3-7           FT%         12-15           GM FG%         32-67           3PT%         12-20           FT%         18-23           FT%         18-23	7 45.9% 69.2% 75% 0 50.0% 42.9% 5 80% 7 47.8% 0 60.0% 3 78.3%	23         Grag Gantt           30         D.J., Burns Jr.           0         Tarquavion Smith           1         Jarkel Jöiner           14         Casey Morsell           24         Ernest Ross           10         Breno Pass           21         Ebenezer Dowuona           Team         Totals	F 14:18 2 F 36:47 11 G 40:00 2- G 37:42 1 G 33:31 6 07:42 0 23:13 4 03:34 0 03:13 0 24 ST	MA         M-J           2-5         0-(1-21)         0-(1-21)           1-21         0-(1-21)         0-(1-21)           1-11         1-7         1-7           1-6         1-5         5-9           3-9         4-7         0-(2-2)           1-8         1-7         0-0           0-0         0-(0-0)         0-(0-0)           0-0         0-(0-0)         0-(0-0)           0-0         0-(0-0)         0-(0-0)           0-0         0-(0-0)         0-(0-0)           0-0         0-(0-0)         0-(0-0)           0-0         0-(0-0)         0-(0-0)           0-0         0-(0-0)         0-(0-0)           0-0         0-(0-0)         0-(0-0)           0-0         0-(0-0)         0-(0-0)           0-0         0-(0-0)         0-(0-0)           0-0         0-(0-0)         0-(0-0)           0-0         0-(0-0)         0-(0-0)           0-0         0-(0-0)         0-(0-0)           0-0         0-(0-0)         0-(0-0)           0-0         0-(0-0)         0-(0-0)           0-0         0-(0-0)         0-(0-0)           0-0 </td <td>A         M-A           0         1-2           0         2-3           7         0-0           5         2-2           7         1-3           1         0-0           1         7-7           0         0-0           0         0-0           1         13-17</td> <td>OR         DR         TO           2         2         4           2         6         8           0         3         3           0         4         4           1         4         5           1         0         1           4         3         7           1         1         2           0         0         0           1         1         2           7         12         24           8         7</td> <td>T         PF         FD           2         1         4         2           1         3         2         1           1         3         2         1           1         0         0         1         5           0         0         1         0         1           i         10         1         5         1           i         10         1         7         1           i         10         17         1</td> <td>5 0 24 2 5 10 5 1 17 1 0 0 16 0 0 0 0 0 0 0 72 14</td> <td>0 1 1 0 4 2 2 2 1 3 0 0 1 0 0 1 0 0 1 0 0 1 0 0 1 0 0 1 9 9</td> <td>BS         BA         +           1         1         -           0         2         3           0         0         8           0         0         8           1         0         1           2         1         1           0         0         -           1         0         1           2         1         1           0         0         -           1         0         5           5         5         8           I Fouls::NOT         -</td> <td>1st         FG%           5         3PT%           6         FT%           7         FG%           6         FT%           7         FG%           6         FT%           7         GM FG%           8         3PT%           6         FT%           7         GM FG%           8         3PT%           6         FT%           7         Dead</td> <td>17-33 4-11 3-3 9-29 3-10 10-14 26-62 7-21 13-17</td> <td>51.5% 36.4% 100% 31.0% 30.0% 71.4% 41.9% 33.3% 76.5%</td>	A         M-A           0         1-2           0         2-3           7         0-0           5         2-2           7         1-3           1         0-0           1         7-7           0         0-0           0         0-0           1         13-17	OR         DR         TO           2         2         4           2         6         8           0         3         3           0         4         4           1         4         5           1         0         1           4         3         7           1         1         2           0         0         0           1         1         2           7         12         24           8         7	T         PF         FD           2         1         4         2           1         3         2         1           1         3         2         1           1         0         0         1         5           0         0         1         0         1           i         10         1         5         1           i         10         1         7         1           i         10         17         1	5 0 24 2 5 10 5 1 17 1 0 0 16 0 0 0 0 0 0 0 72 14	0 1 1 0 4 2 2 2 1 3 0 0 1 0 0 1 0 0 1 0 0 1 0 0 1 0 0 1 9 9	BS         BA         +           1         1         -           0         2         3           0         0         8           0         0         8           1         0         1           2         1         1           0         0         -           1         0         1           2         1         1           0         0         -           1         0         5           5         5         8           I Fouls::NOT         -	1st         FG%           5         3PT%           6         FT%           7         FG%           6         FT%           7         FG%           6         FT%           7         GM FG%           8         3PT%           6         FT%           7         GM FG%           8         3PT%           6         FT%           7         Dead	17-33 4-11 3-3 9-29 3-10 10-14 26-62 7-21 13-17	51.5% 36.4% 100% 31.0% 30.0% 71.4% 41.9% 33.3% 76.5%
NC State - 94 NO. Name 23 Greg Gantt 30 D.J. Burns Jr. 0 Terquavion Smith 1 Jarkel Joiner 14 Casey Morsell 24 Ernest Ross 4 LJ Thomas 21 Ebenezer Dowuona 10 Broon Pass 12 Chase Graham 13 KJ Keatts	Record: 18-5 (8           FG         33           Min         M-A         M           F         26:38         2.5         1           F         16:38         5.6         0-           G         33:25         5:12         3.           G         33:23         4.8         1.           15:12         13.         0-           18:09         1-1         0-           05:10         1.2         1           01:03         0-0         0-           01:03         0.0         0-	H4)           P         FT           A         M-A           1         0-0           0         5-5           10         6-9           5         1-1           2         1-1           0         2-2           1         1-1           0         2-24           1         0-00           0         2-40           1         0-00           0         0-00	Rebound           OR DR TG           3         3           2         3           1         4           2         5           1         1           0         2           2         2           0         2           0         0           0         0	ds         Fouls           OT         PF         FD           6         1         1           4         4         3           5         2         7           7         3         2           2         1         2           2         1         2           2         0         1           4         2         3           2         0         0           0         0         0           0         0         0	TP         AS         TC           5         0         1         1           15         3         0         2           32         3         2         1           10         2         1         4         0           10         2         1         4         0         1           7         0         0         0         0         0           3         0         1         0         1         1           0         0         0         0         0         0	ST         Bloc           3         0           1         0           2         1           0         1           0         0           2         1           0         1           0         0           2         0           2         1           0         0           0         0           0         0           0         0           0         0           0         0	ks         +/-           1         18           0         25           0         29           1         28           0         22           0         14           1         8           0         0           0         0           0         0           0         -1	1st         FG%         17-37           3PT%         9-13           FT%         6-8           2nd         FG%         15-30           3PT%         3-7           FT%         12-15           GM FG%         32-67           3PT%         12-20           FT%         18-23           FT%         18-23	7 45.9% 69.2% 75% 0 50.0% 42.9% 5 80% 7 47.8% 0 60.0% 3 78.3%	23         Grag Gantt           30         D.J. Burns Jr.           0         Terquavion Smith           1         Jarkel Joiner           14         Casey Morsell           14         Casey Morsell           14         Casey Morsell           10         Brenor Pass           24         Ernest Ross           10         Brenor Pass           Totals         GT           Biggest lead         8 (1 <sup>st</sup> 12:06)	F 14:18 2 F 36:47 11 G 40:00 2- G 37:42 1 G 33:31 6 07:42 0 23:13 4 03:34 0 03:13 0 26 ST 9 (2 <sup>nd</sup> 18:20	MA         M-J           22-5         0-(1-21)           1-21         0-(0-1)           1-11         1-7           1-6         1-5           3-9         4-7           3-9         4-7           3-9         4-7           3-9         0-0           0-0         0-0           0-0         0-0           6-62         7-2           00)         Tur	A         M-A           0         1-2           0         2-3           7         0-0           5         2-2           7         1-3           1         0-0           1         7-7           0         0-0           0         0-0           1         7-7           0         0-0           1         13-17	OR         DR         TO           2         2         4           2         6         8           0         3         3           0         4         4           1         4         5           1         0         1           4         3         7           1         1         2           0         0         0           1         1         2           7         12         24           6         5	T         PF         FD           2         1         1         4         2           0         2         1         3         3         2           1         0         2         1         3         3         2           1         0         1         5         0         0         1         0           1         0         1         0         1         0         1         0           5         10         17         7         7         7         7           ST         11         11         Per         11         1 <td< td=""><td>5 0 24 2 5 10 5 1 17 1 0 0 16 0 0 0 0 0 0 0 72 14</td><td>0 1 1 0 2 2 1 3 0 0 1 0 0 1 0 1 0 0 1 0 0 1 0 0 1 0 0 1 1 0 0 1 1 0 0 1 1 0 0 4 2 2 2 1 3 0 0 0 1 0 0 1 1 0 0 4 2 2 2 1 3 0 0 0 1 0 1 0 1 0 1 0 1 0 1 0 1</td><td>BS         BA         +           1         1         -           0         2         3           0         0         8           0         0         8           1         0         1           2         1         1           0         0         -           1         0         1           2         1         1           0         0         -           1         0         5           5         5         8           I Fouls::NOT         -</td><td>1st         FG%           5         3PT%           6         FT%           7         FG%           6         FT%           7         FG%           6         FT%           7         GM FG%           8         3PT%           6         FT%           7         GM FG%           8         3PT%           6         FT%           7         Dead</td><td>17-33 4-11 3-3 9-29 3-10 10-14 26-62 7-21 13-17</td><td>51.5% 36.4% 100% 31.0% 30.0% 71.4% 41.9% 33.3% 76.5%</td></td<>	5 0 24 2 5 10 5 1 17 1 0 0 16 0 0 0 0 0 0 0 72 14	0 1 1 0 2 2 1 3 0 0 1 0 0 1 0 1 0 0 1 0 0 1 0 0 1 0 0 1 1 0 0 1 1 0 0 1 1 0 0 4 2 2 2 1 3 0 0 0 1 0 0 1 1 0 0 4 2 2 2 1 3 0 0 0 1 0 1 0 1 0 1 0 1 0 1 0 1	BS         BA         +           1         1         -           0         2         3           0         0         8           0         0         8           1         0         1           2         1         1           0         0         -           1         0         1           2         1         1           0         0         -           1         0         5           5         5         8           I Fouls::NOT         -	1st         FG%           5         3PT%           6         FT%           7         FG%           6         FT%           7         FG%           6         FT%           7         GM FG%           8         3PT%           6         FT%           7         GM FG%           8         3PT%           6         FT%           7         Dead	17-33 4-11 3-3 9-29 3-10 10-14 26-62 7-21 13-17	51.5% 36.4% 100% 31.0% 30.0% 71.4% 41.9% 33.3% 76.5%
NC State - 94 NO. Name 23 Greg Gantt 30 D.J. Burns Jr. 0 Terquavion Smith 1 Jarkel Joiner 14 Casey Morsell 24 Ernest Ross 4 Lu Thomas 21 Ebenezer Dowuona 10 Bron Pass 12 Chase Graham 13 KJ Keatts 20 Alex Nunnally	Record: 18-5 (8           FG         37           Min         M-A         M           F         26:38         2-5         1-           F         16:58         5-6         0         3:05         1-024         6-1           G         3:3:25         5-12         3         0-         11:48         3-5         0-           11:48         3-5         0         11:48         3-5         0-         11:48         3-5         0-         11:48         3-5         0-         11:48         3-5         0-         11:512         1-         0-         05:10         1-2         1         0-         05:10         1-2         1         0-         0-         01:03         0-0         0-         01:03         0-0         0-         01:03         0-0         0-         01:03         0-0         0-         01:03         0-0         0-         01:03         0-0         0-         01:03         0-0         0-         01:03         0-0         0-         01:03         0-0         0-         0-         0-         0-         0-         0-         0-         0-         0-         0-         0-         0- <td< td=""><td>Heat         FT           A         M-A           1         0-0           0         5-5           10         6-9           5         1-1           0         2-2           1         1-1           0         2-2           1         1-1           0         2-4           1         0-0           0         0-0           0         0-0           0         0-0           0         0-0</td><td>Rebound           OR         DR         TC           3         3         4           2         3         5           1         4         5           1         1         2           2         2         4           0         2         2           0         2         2           0         0         0           0         0         0           0         1         1</td><td>ds         Fouls           or         PF         F0           6         1         1           4         4         3           5         2         7           5         1         1           7         3         2           2         0         1           4         2         3           2         0         0           0         0         0           0         0         0           1         0         0</td><td>TP         AS         TC           5         0         1           15         3         0           32         3         2           14         2         1           10         2         1           4         0         1           7         0         0           4         0         0           3         0         1           0         0         0           0         0         0           0         0         0</td><td>ST         Bloc           3         0           1         0           2         0           2         1           0         1           0         0           2         0           2         1           0         0           0         0           0         0           0         0           0         0           0         0           0         0           0         0</td><td>ks         +/-           1         18           0         25           1         28           0         29           0         128           0         22           0         14           1         8           0         0           0         0           0         -1           0         -1</td><td>1st         FG%         17-37           3PT%         9-13           FT%         6-8           2nd         FG%         15-30           3PT%         3-7           FT%         12-15           GM FG%         32-67           3PT%         12-20           FT%         18-23           FT%         18-23</td><td>7 45.9% 69.2% 75% 0 50.0% 42.9% 5 80% 7 47.8% 0 60.0% 3 78.3%</td><td>23         Grag Gantt           30         D.J., Burns Jr.           0         Tarquavion Smith           1         Jarkel Jöiner           14         Casey Morsell           24         Ernest Ross           10         Breno Pass           21         Ebenezer Dowuona           Team         Totals</td><td>F 14:18 2 F 36:47 11 G 40:00 2- G 37:42 1 G 33:31 6 07:42 0 23:13 4 03:34 0 03:13 0 26 ST 9 (2<sup>nd</sup> 18:20</td><td>MA         M-J           44.4         M-J           22-5         0-0           1-21         0-0           1-11         1-7           1-6         1-8           5-9         4-7           3-9</td></td<> <td>A M-A 0 1-2 0 2-3 7 0-0 5 2-2 7 1-3 1 0-0 1 7-7 0 0-0 0 0-0 0 0-0 1 1 13-17 I 13-17 I 13-17 I I 13-17 I I I I I I I I I I I I I I I I I I I</td> <td>OR         DR         TO'           2         2         4           2         6         8           0         3         3         0           4         4         1         4         5           1         0         1         4         3           7         1         1         2         0         0           1         1         2         2         36           7         1         1         2         3         7           1         1         2         0         0         0         1           1         1         2         2         36         3         3         3           1         1         2         2         36         3&lt;</td> <td>T         PF         FD           2         1         1         4         2           0         2         1         3         2         1           1         3         2         1         0         2         1           1         0         2         1         3         2         1         0           1         0         0         1         5         0         0         1         0           1         10         1         0         1         0         1         0         1         0         1         0         1         0         1         0         1         0         1         0         1         0         1         0         1         0         1</td> <td>5 0 24 2 5 10 5 1 17 1 0 0 16 0 0 0 0 0 0 0 72 14 72 14 151</td> <td>0 1 1 0 2 2 2 1 3 0 0 1 2 2 1 3 0 0 1 0 0 1 0 1 0 0 1 0 0 4 9 9 Technica Veriod t 2nd</td> <td>BS         BA         +           1         1         -         -           0         0         2         -           0         0         8         -           0         0         8         -         -           1         0         1         -         -         -           1         0         0         5         5         8         -           I         Fouls::NOI         -         -         -         -         -           Scoring         TOT         -         -         -         -         -         -</td> <td>1st         FG%           5         3PT%           6         FT%           7         FG%           6         FT%           7         FG%           6         FT%           7         GM FG%           8         3PT%           6         FT%           7         GM FG%           8         3PT%           6         FT%           7         Dead</td> <td>17-33 4-11 3-3 9-29 3-10 10-14 26-62 7-21 13-17</td> <td>51.5% 36.4% 100% 31.0% 30.0% 71.4% 41.9% 33.3% 76.5%</td>	Heat         FT           A         M-A           1         0-0           0         5-5           10         6-9           5         1-1           0         2-2           1         1-1           0         2-2           1         1-1           0         2-4           1         0-0           0         0-0           0         0-0           0         0-0           0         0-0	Rebound           OR         DR         TC           3         3         4           2         3         5           1         4         5           1         1         2           2         2         4           0         2         2           0         2         2           0         0         0           0         0         0           0         1         1	ds         Fouls           or         PF         F0           6         1         1           4         4         3           5         2         7           5         1         1           7         3         2           2         0         1           4         2         3           2         0         0           0         0         0           0         0         0           1         0         0	TP         AS         TC           5         0         1           15         3         0           32         3         2           14         2         1           10         2         1           4         0         1           7         0         0           4         0         0           3         0         1           0         0         0           0         0         0           0         0         0	ST         Bloc           3         0           1         0           2         0           2         1           0         1           0         0           2         0           2         1           0         0           0         0           0         0           0         0           0         0           0         0           0         0           0         0	ks         +/-           1         18           0         25           1         28           0         29           0         128           0         22           0         14           1         8           0         0           0         0           0         -1           0         -1	1st         FG%         17-37           3PT%         9-13           FT%         6-8           2nd         FG%         15-30           3PT%         3-7           FT%         12-15           GM FG%         32-67           3PT%         12-20           FT%         18-23           FT%         18-23	7 45.9% 69.2% 75% 0 50.0% 42.9% 5 80% 7 47.8% 0 60.0% 3 78.3%	23         Grag Gantt           30         D.J., Burns Jr.           0         Tarquavion Smith           1         Jarkel Jöiner           14         Casey Morsell           24         Ernest Ross           10         Breno Pass           21         Ebenezer Dowuona           Team         Totals	F 14:18 2 F 36:47 11 G 40:00 2- G 37:42 1 G 33:31 6 07:42 0 23:13 4 03:34 0 03:13 0 26 ST 9 (2 <sup>nd</sup> 18:20	MA         M-J           44.4         M-J           22-5         0-0           1-21         0-0           1-11         1-7           1-6         1-8           5-9         4-7           3-9	A M-A 0 1-2 0 2-3 7 0-0 5 2-2 7 1-3 1 0-0 1 7-7 0 0-0 0 0-0 0 0-0 1 1 13-17 I 13-17 I 13-17 I I 13-17 I I I I I I I I I I I I I I I I I I I	OR         DR         TO'           2         2         4           2         6         8           0         3         3         0           4         4         1         4         5           1         0         1         4         3           7         1         1         2         0         0           1         1         2         2         36           7         1         1         2         3         7           1         1         2         0         0         0         1           1         1         2         2         36         3         3         3           1         1         2         2         36         3<	T         PF         FD           2         1         1         4         2           0         2         1         3         2         1           1         3         2         1         0         2         1           1         0         2         1         3         2         1         0           1         0         0         1         5         0         0         1         0           1         10         1         0         1         0         1         0         1         0         1         0         1         0         1         0         1         0         1         0         1         0         1         0         1         0         1	5 0 24 2 5 10 5 1 17 1 0 0 16 0 0 0 0 0 0 0 72 14 72 14 151	0 1 1 0 2 2 2 1 3 0 0 1 2 2 1 3 0 0 1 0 0 1 0 1 0 0 1 0 0 4 9 9 Technica Veriod t 2nd	BS         BA         +           1         1         -         -           0         0         2         -           0         0         8         -           0         0         8         -         -           1         0         1         -         -         -           1         0         0         5         5         8         -           I         Fouls::NOI         -         -         -         -         -           Scoring         TOT         -         -         -         -         -         -	1st         FG%           5         3PT%           6         FT%           7         FG%           6         FT%           7         FG%           6         FT%           7         GM FG%           8         3PT%           6         FT%           7         GM FG%           8         3PT%           6         FT%           7         Dead	17-33 4-11 3-3 9-29 3-10 10-14 26-62 7-21 13-17	51.5% 36.4% 100% 31.0% 30.0% 71.4% 41.9% 33.3% 76.5%
NC State - 94 NO. Name 23 Greg Gantt 30 D.J. Burns Jr. 0 Terquavion Smith 1 Jarkel Joiner 14 Casey Morsell 24 Ernest Ross 4 LJ Thomas 21 Ebenezer Dowuona 10 Breon Pass 12 Chase Graham 13 KJ Keatts 20 Alex Nunnalily 22 Jordan Snell	Record: 18-5 (8           FG         33           Min         M-A         M           F         26:38         2.5         1           F         16:38         5.6         0-           G         33:25         5:12         3.           G         33:23         4.8         1.           15:12         13.         0-           18:09         1-1         0-           05:10         1.2         1           01:03         0-0         0-           01:03         0.0         0-	Heat         FT           A         M-A           1         0-0           0         5-5           10         6-9           5         1-1           0         2-2           1         1-1           0         2-2           1         1-1           0         2-4           1         0-0           0         0-0           0         0-0           0         0-0           0         0-0	Rebound           08         DR         TC           3         3         C         S           1         4         S         T           2         3         S         T           1         4         S         T           2         5         T         T         T           0         2         2         Z         T           0         2         2         Z         T           0         2         2         Z         T           0         0         C         C         C           0         0         C         C         C           0         0         C         C         C           0         0         C         C         C	ds         Fouls           or         PF         F0           6         1         1           4         4         3           5         2         7           5         1         1           7         3         2           2         1         2           4         2         3           2         0         0           0         0         0           0         0         0           1         0         0           0         0         0	TP         AS         TC           5         0         1           15         3         0           32         3         2           14         2         1           10         2         1           4         0         1           7         0         0           4         0         0           0         0         0           0         0         0           0         0         0           0         0         0           0         0         0           0         0         0	ST         Bloc           3         0           1         0           2         0           2         1           0         1           0         0           2         0           2         1           0         0           0         0           0         0           0         0           0         0           0         0           0         0           0         0	ks         +/-           1         18           0         25           0         29           1         28           0         22           0         14           1         8           0         0           0         0           0         0           0         -1	1st         FG%         17-37           3PT%         9-13           FT%         6-8           2nd         FG%         15-30           3PT%         3-7           FT%         12-15           GM FG%         32-67           3PT%         12-20           FT%         18-23           FT%         18-23	7 45.9% 69.2% 75% 0 50.0% 42.9% 5 80% 7 47.8% 0 60.0% 3 78.3%	22         Greg Gantt           30         D.J. Burns Jr.           0         Terquavion Smith           1         Jarkel Johner           14         Casey Morsell           24         Ernest Ross           10         Breno Pass           21         Ebenezer Dowuona           Tetals         GT           Biggest lead         g (1 <sup>e1</sup> 12:06)           Best Scoring Run         g(2 <sup>e2</sup> 4:2:06)	F 14:18 2 F 36:47 11 G 40:00 2- G 37:42 1 G 33:31 6 07:42 0 23:13 4 03:34 0 03:13 0 26 ST 9 (2 <sup>nd</sup> 18:20	MA         M-J           44.4         M-J           22-5         0-0           1-21         0-0           1-11         1-7           1-6         1-8           5-9         4-7           3-9 <td>A M-A 0 1-2 0 2-3 7 0-0 5 2-2 7 1-3 1 0-0 1 7-7 0 0-0 0 0-0 0 0-0 1 13-17 1 13-17 movers</td> <td>OR         DR         TO'           2         2         4           2         6         8           0         3         3         0           4         4         1         4         5           1         0         1         4         3           7         1         1         2         0         0           1         1         2         2         36           7         1         1         2         3         7           1         1         2         0         0         0         1           1         1         2         2         36         3         3         3           1         1         2         2         36         3&lt;</td> <td>T         PF         FD           2         1         1         4         2           0         2         1         3         3         2           1         0         2         1         3         3         2           1         0         1         5         0         0         1         0           1         0         1         0         1         0         1         0           5         10         17         7         7         7         7           ST         11         11         Per         11         <td< td=""><td>5 0 24 2 5 10 5 1 17 1 0 0 16 0 0 0 0 0 0 0 72 14 7 15 10 15</td><td>0 1 1 0 2 2 2 1 3 0 0 1 2 2 1 3 0 0 1 0 0 1 0 1 0 0 1 0 0 4 9 9 Technica Veriod t 2nd</td><td>BS         BA         +           1         1         -           0         2         2           0         0         2           1         0         1           0         0         2           1         0         1           0         1         -1           2         1         1           0         0         -1           1         0         0           1         0         5           5         5         8           I Fouls::NOI         Scoring</td><td>1st         FG%           5         3PT%           6         FT%           7         FG%           6         FT%           7         FG%           6         FT%           7         GM FG%           8         3PT%           6         FT%           7         GM FG%           8         3PT%           6         FT%           7         Dead</td><td>17-33 4-11 3-3 9-29 3-10 10-14 26-62 7-21 13-17</td><td>51.5% 36.4% 100% 31.0% 30.0% 71.4% 41.9% 33.3% 76.5%</td></td<></td>	A M-A 0 1-2 0 2-3 7 0-0 5 2-2 7 1-3 1 0-0 1 7-7 0 0-0 0 0-0 0 0-0 1 13-17 1 13-17 movers	OR         DR         TO'           2         2         4           2         6         8           0         3         3         0           4         4         1         4         5           1         0         1         4         3           7         1         1         2         0         0           1         1         2         2         36           7         1         1         2         3         7           1         1         2         0         0         0         1           1         1         2         2         36         3         3         3           1         1         2         2         36         3<	T         PF         FD           2         1         1         4         2           0         2         1         3         3         2           1         0         2         1         3         3         2           1         0         1         5         0         0         1         0           1         0         1         0         1         0         1         0           5         10         17         7         7         7         7           ST         11         11         Per         11         1 <td< td=""><td>5 0 24 2 5 10 5 1 17 1 0 0 16 0 0 0 0 0 0 0 72 14 7 15 10 15</td><td>0 1 1 0 2 2 2 1 3 0 0 1 2 2 1 3 0 0 1 0 0 1 0 1 0 0 1 0 0 4 9 9 Technica Veriod t 2nd</td><td>BS         BA         +           1         1         -           0         2         2           0         0         2           1         0         1           0         0         2           1         0         1           0         1         -1           2         1         1           0         0         -1           1         0         0           1         0         5           5         5         8           I Fouls::NOI         Scoring</td><td>1st         FG%           5         3PT%           6         FT%           7         FG%           6         FT%           7         FG%           6         FT%           7         GM FG%           8         3PT%           6         FT%           7         GM FG%           8         3PT%           6         FT%           7         Dead</td><td>17-33 4-11 3-3 9-29 3-10 10-14 26-62 7-21 13-17</td><td>51.5% 36.4% 100% 31.0% 30.0% 71.4% 41.9% 33.3% 76.5%</td></td<>	5 0 24 2 5 10 5 1 17 1 0 0 16 0 0 0 0 0 0 0 72 14 7 15 10 15	0 1 1 0 2 2 2 1 3 0 0 1 2 2 1 3 0 0 1 0 0 1 0 1 0 0 1 0 0 4 9 9 Technica Veriod t 2nd	BS         BA         +           1         1         -           0         2         2           0         0         2           1         0         1           0         0         2           1         0         1           0         1         -1           2         1         1           0         0         -1           1         0         0           1         0         5           5         5         8           I Fouls::NOI         Scoring	1st         FG%           5         3PT%           6         FT%           7         FG%           6         FT%           7         FG%           6         FT%           7         GM FG%           8         3PT%           6         FT%           7         GM FG%           8         3PT%           6         FT%           7         Dead	17-33 4-11 3-3 9-29 3-10 10-14 26-62 7-21 13-17	51.5% 36.4% 100% 31.0% 30.0% 71.4% 41.9% 33.3% 76.5%
NC State - 94 NO. Name 23 Greg Gantt 30 D.J. Burns Jr. 0 Terquavion Smith 1 Jarkel Joiner 14 Casey Morsell 24 Ernest Ross 4 LJ Thomas 21 Ebenezer Dowuona 10 Breon Pass 12 Chase Graham 13 KJ Keatts 20 Alex Nunnally 22 Jordan Snell Team	Record: 18-5 (8           FG         33           F         63.38         2-5         1-           F         18:58         5-6         0-           G         33:05         10-24         6-           G         33:25         12-3         3-           G         33:23         4-8         1-           15:12         1-3         0-         11:48         3-5         0-           18:09         1-1         0-         0-         0:01:03         0-0         0-           01:03         0-0         0-         01:03         0-0         0-         01:03         0-0         0-         01:03         0-1         0-         01:03         0-1         0-         01:03         0-1         0-         01:03         0-1         0-         0-         01:03         0-1         0-         0-         01:03         0-1         0-         0-         0-         01:03         0-1         0-         0-         0-         0-         0-         0-         0-         0-         0-         0-         0-         0-         0-         0-         0-         0-         0-         0-         0-	H-4)         FT           A         M-A           1         0-0           0         5-5           10         6-9           5         1-1           2         1           1         1-1           0         2-2           1         1-1           0         2-24           1         0-0           0         0-0           0         0-0           0         0-0           0         0-0           0         0-0	Rebound           OR         DR         TG           3         3         6           2         3         5           1         4         5           2         5         7           1         1         2           0         2         2           0         2         2           0         0         0           0         0         0           0         1         7           0         2         2           0         0         0           0         1         7           0         2         1	ds         Fouls           or         PF         FD           1         1         4         3           5         2         7           5         1         1           7         3         2           2         1         2           2         0         1           4         2         3           2         0         0           0         0         0           1         0         0           0         0         0           3	Techn           5         0         1           15         3         0           32         3         2           14         2         1           10         2         1           4         0         1           7         0         0           4         0         1           0         0         0           0         0         0           0         0         0           0         0         0           0         0         0           0         0         0           0         0         0	ST         Bioc           3         0           1         0           2         0           2         1           0         1           0         0           2         0           2         1           0         0           0         0           0         0           0         0           0         0           0         0           0         0           0         0	ks         +/-           1         18           0         25           0         29           1         28           0         22           0         14           1         8           0         0           0         0           0         -1           0         -1           1         -1	1st         FG%         17-37           3PT%         9-13           FT%         6-8           2nd         FG%         15-30           3PT%         3-7           FT%         12-15           GM FG%         32-67           3PT%         12-20           FT%         18-23           FT%         18-23	7 45.9% 69.2% 75% 0 50.0% 42.9% 5 80% 7 47.8% 0 60.0% 3 78.3%	23         Grag Gantt           30         D.J. Burns Jr.           0         Terquavion Smith           1         Jarkel Joiner           14         Casey Morsel           0         Edit Morsel           24         Ernest Ross           10         Breon Pass           21         Ebenezer Dowuona           Team         Totals           Biggest lead         8 (1 <sup>et</sup> 12:06)           Best Scoring Run         8(2 <sup>nd</sup> 9:51)           Lead Changes         12	F 14:18 2 F 36:47 11 G 40:00 2- G 37:42 1 G 33:31 6 07:42 0 03:13 4 03:34 0 03:13 0 26 ST 9 (2 <sup>nd</sup> 18:21 12(2 <sup>nd</sup> 19:22	MA         MJ           MA         MJ           1-21         0-0           1-11         1-7           1-6         1-5           5-9         4-7           0-2         0-7           4-8         1-7           0-0         0-0           0-0         0-0           0-0         0-0           0-0         0-0           0-0         0-0           0-0         0-0           0-0         0-0           0-0         0-0           0-0         0-0           0-0         0-0           0-0         0-0           0-0         0-0           0-0         0-0           0-0         0-0           0-0         0-0           0-0         0-0           0-0         0-0      0-0         0-0           0-0         0-0           0-0         0-0           0-0         0-0           0-0         0-0           0-0         0-0           0-0         0-0           0-0         0-0           0-0         0-0<	A M-A 0 1-2 0 2-3 7 0-0 5 2-2 7 1-3 1 0-0 1 7-7 0 0-0 0 0-0 0 0-0 1 1 13-17 I 13-17 I 13-17 I I 13-17 I I I I I I I I I I I I I I I I I I I	OR         DR         TO'           2         2         4           2         6         8           0         3         3           0         4         4           1         0         1           4         3         7           1         0         1         2           7         12         24         36           7         12         24         36           0         0         0         0         1           1         1         1         2         7           12         24         36         36           ance         7         1         1         2	T         PF         FD           2         1         4           1         4         2           1         3         2           1         3         2           1         3         2           1         3         2           1         0         1           5         0         0           1         0         1           5         0         0           1         0         1           5         0         0           1         0         1           5         0         0           1         0         1           6         10         17           36         11         61           7         7         61	5 0 24 2 5 10 5 1 17 1 0 0 16 0 0 0 0 0 0 0 0 0 0 0 0 0 14 1st 1st 35	0 1 1 0 4 2 2 2 1 3 0 0 1 0 0 1 0 0 1 0 0 1 0 0 4 9 9 Fechnica / Period t 2nd 29	BS         BA         +           1         1         -           0         2         2           0         0         2           0         0         8           1         0         1           1         0         1           1         0         1           2         1         1           0         0         1           1         0         1           1         0         1           1         0         1           5         5         8           I Fouls::NOI         Scoring           TOT         64	1st         FG%           5         3PT%           6         FT%           7         FG%           6         FT%           7         FG%           6         FT%           7         GM FG%           8         3PT%           6         FT%           7         GM FG%           8         3PT%           6         FT%           7         Dead	17-33 4-11 3-3 9-29 3-10 10-14 26-62 7-21 13-17	51.5% 36.4% 100% 31.0% 30.0% 71.4% 41.9% 33.3% 76.5%
NC State - 94 NO. Name 23 Greg Gantt 30 D.J. Burns Jr. 0 Terquavion Smith 1 Jarkel Joiner 14 Casey Morsell 24 Ernest Ross 4 LJ Thomas 21 Ebenezer Dowuona 10 Breon Pass 12 Chase Graham 13 KJ Keatts 20 Alex Nunnalily 22 Jordan Snell	Record: 18-5 (8           FG         37           Min         M-A         M           F         26:38         2-5         1-           F         16:58         5-6         0         3:05         1-024         6-1           G         3:3:25         5-12         3         0-         11:48         3-5         0-           11:48         3-5         0         11:48         3-5         0-         11:48         3-5         0-         11:48         3-5         0-         11:48         3-5         0-         11:512         1-         0-         05:10         1-2         1         0-         05:10         1-2         1         0-         0-         01:03         0-0         0-         01:03         0-0         0-         01:03         0-0         0-         01:03         0-0         0-         01:03         0-0         0-         01:03         0-0         0-         01:03         0-0         0-         01:03         0-0         0-         01:03         0-0         0-         0-         0-         0-         0-         0-         0-         0-         0-         0-         0-         0- <td< td=""><td>H-4)         FT           A         M-A           1         0-0           0         5-5           10         6-9           5         1-1           2         1           1         1-1           0         2-2           1         1-1           0         2-24           1         0-0           0         0-0           0         0-0           0         0-0           0         0-0           0         0-0</td><td>Rebound           OR         DR         TG           3         3         6           2         3         5           1         4         5           2         5         7           1         1         2           0         2         2           0         2         2           0         0         0           0         0         0           0         1         7           0         2         2           0         0         0           0         1         7           0         2         1</td><td>ds         Fouls           or         PF         FD           1         1         4         3           5         2         7           5         1         1           7         3         2           2         1         2           2         0         1           4         2         3           2         0         0           0         0         0           1         0         0           0         0         0           3        </td><td>Techn           5         0         1           15         3         0           32         3         2           14         2         1           10         2         1           4         0         1           7         0         0           4         0         1           0         0         0           0         0         0           0         0         0           0         0         0           0         0         0           0         0         0           0         0         0</td><td>ST         Bioc           3         0           1         0           2         0           2         1           0         1           0         0           2         0           2         1           0         0           0         0           0         0           0         0           0         0           0         0           0         0</td><td>ks         +/-           1         18           0         25           1         28           0         29           0         128           0         22           0         14           1         8           0         0           0         0           0         -1           0         -1</td><td>1st         FG%         17-37           3PT%         9-13           FT%         6-8           2nd         FG%         15-30           3PT%         3-7           FT%         12-15           GM FG%         32-67           3PT%         12-20           FT%         18-23           FT%         18-23</td><td>7 45.9% 69.2% 75% 0 50.0% 42.9% 5 80% 7 47.8% 0 60.0% 3 78.3%</td><td>23         Grag Gantt           30         D.J. Burns Jr.           0         Tarquavion Smith           1         Jarkel Joiner           14         Casey Morsell           24         Ernest Ross           10         Breno Pass           21         Ebenezer Dowuona           Team         Totals           Biggest lead         8 (1<sup>eii</sup> 12:06)           Best Scoring Run (8/2<sup>nd</sup> 9:51)         Lead Changes</td><td>F 14:18 2 F 36:47 11 G 40:00 2- G 37:42 1 G 33:31 6 07:42 0 03:34 0 03:34 0 03:31 3 0 03:13 0 9 (2<sup>nd</sup> 18:20 12(2<sup>nd</sup> 19:2) 4</td><td>MA         MJ           MA         MJ           1-21         0-0           1-11         1-7           1-6         1-5           5-9         4-7           0-2         0-7           4-8         1-7           0-0         0-0           0-0         0-0           0-0         0-0           0-0         0-0           0-0         0-0           0-0         0-0           0-0         0-0           0-0         0-0           0-0         0-0           0-0         0-0           0-0         0-0           0-0         0-0           0-0         0-0           0-0         0-0           0-0         0-0           0-0         0-0           0-0         0-0      0-0         0-0           0-0         0-0           0-0         0-0           0-0         0-0           0-0         0-0           0-0         0-0           0-0         0-0           0-0         0-0           0-0         0-0&lt;</td><td>M.A.         M.A.           0         1-2           0         2-3           7         0-0           5         2-2           7         1-3           1         0-0           1         7-7           0         0-0           0         0-0           1         13-17           nts from         novers           nt         cond Ch           st Break         Strake</td><td>OR         DR         TO'           2         2         4           2         6         8           0         3         3           0         4         4           1         0         1           4         3         7           1         0         1         2           7         12         24         36           7         12         24         36           0         0         0         0         1           1         1         1         2         7           12         24         36         36           ance         7         1         1         2</td><td>T         PF         FD           2         1         1         4         2           0         2         1         3         3         2           1         3         3         2         1         0         1         5         0         0         1         0         1         5         0         0         1         0         1         0         1         0         1</td><td>5 0 24 2 5 10 5 1 17 1 0 0 16 0 0 0 0 0 0 0 0 0 0 0 0 0 14 1st 1st 35</td><td>0 1 1 0 4 2 2 2 1 3 0 0 1 0 0 1 0 0 1 0 0 1 1 0 0 0 1 0 0 0 1 0 0 1 1 0 0 0 1 0 0 0 0</td><td>BS         BA         +           1         1         -         -           0         0         2         -           0         0         8         -           0         0         8         -           1         0         1         -         -           2         1         1         0         -           1         0         5         5         8           I Fouls::NOI         -         -         -           Scoring         -         -         -</td><td>1st         FG%           5         3PT%           6         FT%           7         FG%           6         FT%           7         FG%           6         FT%           7         GM FG%           8         3PT%           6         FT%           7         GM FG%           8         3PT%           6         FT%           7         Dead</td><td>17-33 4-11 3-3 9-29 3-10 10-14 26-62 7-21 13-17</td><td>51.5% 36.4% 100% 31.0% 30.0% 71.4% 41.9% 33.3% 76.5%</td></td<>	H-4)         FT           A         M-A           1         0-0           0         5-5           10         6-9           5         1-1           2         1           1         1-1           0         2-2           1         1-1           0         2-24           1         0-0           0         0-0           0         0-0           0         0-0           0         0-0           0         0-0	Rebound           OR         DR         TG           3         3         6           2         3         5           1         4         5           2         5         7           1         1         2           0         2         2           0         2         2           0         0         0           0         0         0           0         1         7           0         2         2           0         0         0           0         1         7           0         2         1	ds         Fouls           or         PF         FD           1         1         4         3           5         2         7           5         1         1           7         3         2           2         1         2           2         0         1           4         2         3           2         0         0           0         0         0           1         0         0           0         0         0           3	Techn           5         0         1           15         3         0           32         3         2           14         2         1           10         2         1           4         0         1           7         0         0           4         0         1           0         0         0           0         0         0           0         0         0           0         0         0           0         0         0           0         0         0           0         0         0	ST         Bioc           3         0           1         0           2         0           2         1           0         1           0         0           2         0           2         1           0         0           0         0           0         0           0         0           0         0           0         0           0         0	ks         +/-           1         18           0         25           1         28           0         29           0         128           0         22           0         14           1         8           0         0           0         0           0         -1           0         -1	1st         FG%         17-37           3PT%         9-13           FT%         6-8           2nd         FG%         15-30           3PT%         3-7           FT%         12-15           GM FG%         32-67           3PT%         12-20           FT%         18-23           FT%         18-23	7 45.9% 69.2% 75% 0 50.0% 42.9% 5 80% 7 47.8% 0 60.0% 3 78.3%	23         Grag Gantt           30         D.J. Burns Jr.           0         Tarquavion Smith           1         Jarkel Joiner           14         Casey Morsell           24         Ernest Ross           10         Breno Pass           21         Ebenezer Dowuona           Team         Totals           Biggest lead         8 (1 <sup>eii</sup> 12:06)           Best Scoring Run (8/2 <sup>nd</sup> 9:51)         Lead Changes	F 14:18 2 F 36:47 11 G 40:00 2- G 37:42 1 G 33:31 6 07:42 0 03:34 0 03:34 0 03:31 3 0 03:13 0 9 (2 <sup>nd</sup> 18:20 12(2 <sup>nd</sup> 19:2) 4	MA         MJ           MA         MJ           1-21         0-0           1-11         1-7           1-6         1-5           5-9         4-7           0-2         0-7           4-8         1-7           0-0         0-0           0-0         0-0           0-0         0-0           0-0         0-0           0-0         0-0           0-0         0-0           0-0         0-0           0-0         0-0           0-0         0-0           0-0         0-0           0-0         0-0           0-0         0-0           0-0         0-0           0-0         0-0           0-0         0-0           0-0         0-0           0-0         0-0      0-0         0-0           0-0         0-0           0-0         0-0           0-0         0-0           0-0         0-0           0-0         0-0           0-0         0-0           0-0         0-0           0-0         0-0<	M.A.         M.A.           0         1-2           0         2-3           7         0-0           5         2-2           7         1-3           1         0-0           1         7-7           0         0-0           0         0-0           1         13-17           nts from         novers           nt         cond Ch           st Break         Strake	OR         DR         TO'           2         2         4           2         6         8           0         3         3           0         4         4           1         0         1           4         3         7           1         0         1         2           7         12         24         36           7         12         24         36           0         0         0         0         1           1         1         1         2         7           12         24         36         36           ance         7         1         1         2	T         PF         FD           2         1         1         4         2           0         2         1         3         3         2           1         3         3         2         1         0         1         5         0         0         1         0         1         5         0         0         1         0         1         0         1         0         1	5 0 24 2 5 10 5 1 17 1 0 0 16 0 0 0 0 0 0 0 0 0 0 0 0 0 14 1st 1st 35	0 1 1 0 4 2 2 2 1 3 0 0 1 0 0 1 0 0 1 0 0 1 1 0 0 0 1 0 0 0 1 0 0 1 1 0 0 0 1 0 0 0 0	BS         BA         +           1         1         -         -           0         0         2         -           0         0         8         -           0         0         8         -           1         0         1         -         -           2         1         1         0         -           1         0         5         5         8           I Fouls::NOI         -         -         -           Scoring         -         -         -	1st         FG%           5         3PT%           6         FT%           7         FG%           6         FT%           7         FG%           6         FT%           7         GM FG%           8         3PT%           6         FT%           7         GM FG%           8         3PT%           6         FT%           7         Dead	17-33 4-11 3-3 9-29 3-10 10-14 26-62 7-21 13-17	51.5% 36.4% 100% 31.0% 30.0% 71.4% 41.9% 33.3% 76.5%

	FSU	ST							
Biggest lead	et	and a set	Points from	FSU	ST	Period	by P	eriod S	Scoring
Biggest lead	2 (1** 19:29)	33 (2 <sup>nd</sup> 3:03)	Turnovers	8	18		1st	2nd	TOT
Best Scoring Run	8(1st 1:05)	18(1st 10:47)	Paint	42	34				
Lead Changes		1	Second Chance	9	24	FSU	27	39	66
Times Tied		0	Fast Breaks	16	6	ST	49	45	94
Time with Lead	00:22	39:07	Bench	10	18	51	49	45	94

# **GAME NOTES**

# #8/9 VIRGINIA 63, #22/22 NC STATE 50 GAME 25: FEBRUARY 7, 2023 ◆ JOHN PAUL JONES ARENA

																																came im	
				C	fficial Ba											Time: 9:00 Pl Juration: 1:5								ficial Bask									ration: 1:47
							e at Vi									iance: 14,07								Silvio O. C									lance: 6,764
NC44					/23 John F rginia vs M												NC	744					02/11/23	SIVI0 0. C	@BCMI		thut mil	, Mass.					
e				NO. 0 V	rgina vs r	140.22	N.O. 314	le ment	5 Daski	studii		or	ficials: F	loger Ayers, J	amie Luckie	Jeffrev Clar									0 - 0					Officials: Chuck	Jones, Tommy	Morrissey,	Greg Evans
NC State - 50	Bec	ord: 19-	6 (9-5)													,,		ate - 92		Re	cord: 20	-6 (10-5	0										
		FG			Rebour	nds	Fouls					Block		Shoo	ting By F	Period					FG	3P	FT	Rebour	nds F	ouls _			E	Blocks	Shooti	ng By Pe	eriod
NO. Name	Min	M-A			RDR		PF FC		AS	то		BS B/		1 <sup>st</sup> FG%		25.8%	NO.	Name		Min	M-A	M-A	M-A	OR DR	TOT P	FD	rp A	s то	ST	S BA +/-	1 <sup>st</sup> FG%	19-33	57.6%
23 Greg Gantt	F 23:46	0-1	0-0	0-0	18	9	3 0	0	0	0	1	1 1	-3	3PT9		16.7%	23	Greg Gantt		F 19:52	1-1	0-0	0-0	0 4	4 4	0	2 (	) 0	2	0 15	3PT%	6-13	46.2%
30 D.J. Burns Jr.	F 21:19	4-6				6	4 0		1		0	1 0		FT%	2-3	66.7%		D.J. Burns J	Jr.	F 24:09	9-15	0-0	0-0	4 6	10 3		18 1	1	1 1		FT%	0-0	0%
0 Terguavion Smith	G 40:00				02	2	1 6	19	4			0 2				42.3%	0	Terguavion \$	Smith	G 34:50	7-14	3-8	0-0	0 1	1 0		17 6	5 3	0		2nd FG%	18-34	52.9%
1 Jarkel Joiner	G 38:58	2-14	1-7			6	1 1	5	6			0 0				40.0%	1	Jarkel Joine	er	G 36:25	10-17	5-11	1-1	0 6	6 0	3 2	26 6	5 5	5 1	0 23	3PT%	9-17	52.9%
14 Casey Morsell	G 37:51	6-11			0 3	3	5 2		1			0 0	-13	FT%	2-4	40.0%	14	Casey Mors	sell	G 35:51	5-9	5-8	1-2	1 2	3 1		16 1	0	2		FT%	3-5	60%
24 Ernest Ross	18:34	0-1				3	3 1	0	0			1 0		GM FG%		33.3%		Ernest Ross		11:16	2-3	0-1	1-2	0 1	1 3		5 0	0 0	0 :		GM FG%	37-67	55.2%
21 Ebenezer Dowuona	16:21	0-4			4 2	6	2 0		0			5 0		3PT		29.6%	4	LJ Thomas		09:03	1-3	0-0	0-0	4 1	5 1		2 0	) 1	1 0		3PT%	15-30	50.0%
10 Breon Pass	02:20	0-0	0-0			0	0 0		0			0 0		FT%	4-7	57.1%		Ebenezer De	owuona	15:08	0-2	0-0	0-0	0 1	1 0	1	0 0	0 0	0	0 0 10	FT%	3-5	60.0%
4 LJ Thomas	00:51	0-0	0-0		0 0	0	0 0		0			0 0				ounds: 3. 0	5	Jack Clark		09:19	2-2	2-2	0-0	2 2	4 1	0	6 1	0	0 1		Dead	Ball Rebo	unde: 2.0
Team	00.01	0.0	0.0		2 0	2	0 0	0	0	0	0	0 0		Dec	to ball net	Jounus: 3, t	10	Breon Pass		01:15	0-1	0-0	0-0	0 1	1 0	0	0 0	0 0	1 1		Doud	Dunnicoo	2011005. 2., 0
Totals		10.57	0.07		3 24		10.10	÷	12	-	4	8 3	-13				12	Chase Grah	nam	00:43	0-0	0-0	0-0	0 0	0 0	0	0 0	) 1	0	0 1			
Totais		19-57	0-27	4-7	3 24	3/	19 10	00	_	_	_		_				13	KJ Keatts		00:43	0-0	0-0	0-0	0 0	0 0	0	0 0	0	0	0 1			
									т	echni	cal F	ouls:	NONE					Alex Nunnal	llv	00:43	0-0	0-0		0 0	0 0		0 0	0 0	0	0 1			
Virginia - 63	Rec	ord: 18-																Jordan Snell		00:43	0-0	0-0		0 1				0 0	0				
				FT	Rebou			s	AS	то	ет	Block	s +/-	Shoo	oting By F	Period	Tear							0 1	1		0	0					
NO. Name	Min	M-A	M-A	M-A	OR DR	тот	PF F	D	AS	10	31	BS B	A +/*	1 <sup>st</sup> FG%	13-25	52.0%	Tota	le			37-67	15,30	3.5	11 27	38 11	3 9 9	2 1	5 11	12 .	4 3 30			
<ol> <li>Jayden Gardner</li> </ol>	F 32:13	6-12	0-0	6-6	2 3	5	0 3	3 18	1	0	1	0 2	2 15	3PT9	6 1-3	33.3%	1012	13			57-07	13-30	0-0	11 27	50 10	5 5 5	_		_				
5 Ben Vander Plas	F 19:05	2-3	0-1	0-0	1 2	3	2 '	1 4	0	0		0 0	) -3	FT%	7-9	77.8%												recnni	cal Fe	ouls::NONE			
0 Kihei Clark	G 35:49	1-4	0-1	4-5	0 2	2	0 3	3 6	6	3	2	0 2	2 14	2 <sup>nd</sup> FG%	8-22	36.4%	Bosto	n College - 62	2	Re	cord: 12						_						
2 Reece Beekman	G 33:04			3-5	0 3	3	3 5					0 3	3 13	3PT	6 1-5	20.0%					FG			Reboun		ouls T	PA	s то		locks +/-		ng By Pe	
4 Armaan Franklin	G 22:56	0-5	0-1	2-2	0 2	2	1 1	1 2	1			0 .	1	FT%	12-15	80%		Name		Min	M-A			OR DR 1		FD			в	5 BA	1 <sup>st</sup> FG%	13-29	44.8%
21 Kadin Shedrick	26:30	3-5	0-0	4-6	0 6	6	3 6	5 10	0	0	0	1 (	) 16	GM FG%	21-47	44.7%		Prince Aligb		F 18:53	0-3				0 2		0 0		0 0		3PT%	1-5	20.0%
11 Isaac McKneely	28:11		2-5	0-0	1 3	4	1 (	8 0	2	0	1	2 (	) 11	3PT9	6 2-8	25.0%		Quinten Pos		F 31:06	9-11				5 1		20 1	0	0 0		FT%	5-7	71.4%
13 Ryan Dunn	02:12	0-0	0-0	0-0	0 0	0	0 0	0 0	0	1	0	0 (	) -2	FT%	19-24	79.2%		Devin McGlo		F 16:48	2-6				5 0		4 1	0	0 0		2 <sup>nd</sup> FG%	13-32	40.6%
Team					2 4	6		0		0				Dea	d Ball Reb	ounds: 1, 0		Makai Ashto		G 27:57	2-8		1-2		2 1		5 3	3	1 1		3PT%	3-9	33.3%
Totals		21-47	2-8 1	9-24	6 25	31	10 1	9 63	14	5	7	3 8	3 13					Mason Made		G 30:25	3-11		0-0		7 0		8 1	1	1 (		FT%	1-6	16.7%
									Т	echni	ical F	ouls:	NONE					Chas Kelley		23:11	3-6			0 1	1 3		7 1	4	3 (		GM FG%	26-61	42.6%
NCS	UVA																	T.J. Bickerst		15:14	3-6	~ ~			4 0		7 1	2	1 0		3PT%	4-14	28.6%
			Points	s from	I N	ICS	UVA	Perio	od by	Peri	od Se	coring	1					Jaeden Zack		21:33	4-8	1-1		· -	3 1		0 1	4	1 (		FT%	6-13	46.2%
	53) 20 (2 <sup>nd</sup> 1	3:37)	Turno	overs		4	17			st 2		TOT	-					Armani Migh	nty	10:30	0-1		1-2	1 0	1 0		1 1	1	0 1	0 -12	Dead	Ball Rebo	ounds: 2, 0
Best Scoring Run 6(2nd 15:0	01) 8(1 <sup>st</sup> 0:	39)	Paint			12	32		_		-	-						CJ Penha		02:30	0-0				0 0		0 0		1 1				
Lead Changes	2	ć	Secon	nd Ch	ance	11	6	NC	<b>s</b> 2	0 3	30	50						Quinn Pemb		01:10	0-1				0 1		0 0		0 0				
Times Tied	2		Fast E	Break	3	2	9		-									Andrew Ken	iny	00:43	0-0	0-0					0 0		0 0	0 -1			
Time with Lead 00:43	37:5	7	Bench	h		0	18	UV	A 3	4 2	29	63					Tear								4		0	0					
								L					-				Tota	ls			26-61	4-14	6-13	13 19	32 9	13 6	52 10	) 17	8 3	4 -30			
																												Techni	cal Fe	uls::NONE			
																			NCSU	BC						_							
																	Bigg	est lead	30 (2 <sup>nd</sup> 0:4	a) a (4514)		Points	-		SU BC		riod I	oy Peri	od Sc	oring			
																						Turnov	/ers	25				1st	2nd	TOT			
																			n 8(1 <sup>st</sup> 16:35	i) 5(2 <sup>nd</sup> 10		Paint		32			csu	44	48	92			
																		I Changes		1		Second					030		-0	9 <u>2</u>			
																	Time	es Tied		0		Fast Br	reaks	19			BC	32	30	62			
																		es ned with Lead	37:06	0 02:3		Fast Bi Bench		19			вс	32	30	62			

# SYRACUSE 75, #23/22 NC STATE 72 GAME 27: FEBRUARY 14, 2023 ◆ JMA WIRELESS DOME

# #23/22 NC STATE 77, NORTH CAROLINA 69 GAME 28: FEBRUARY 19, 2023 ◆ PNC ARENA

#22/22 NC STATE 92, BOSTON COLLEGE 62

GAME 26: FEBRUARY 11, 2023 ◆ CONTE FORUM

			-	Official Baske	athall Box	Score - F	Final					Game Time:	:00 PM					Of	icial Basketba	II Box Sc	ore - Fi	nel				Game Ti	me: 1:00 P
				NC Stat								Game Duratio	n: 1:55						orth Caroli								ration: 2:1
NCAA			(	02/14/23 JMA \								Attendance	18,957	NCAA					02/19/23 PN			110				Attenda	ance: 19,50
NC44					3 Men's Bas		10030							NC44					2022-23 M								
										Officia	Is: Bert Smith,	Bill Covington, A	l Desai										c	fficials: Ted V	alentine, Pat Dris	coll, Clarenc	e Armstron
NC State - 72		rd: 20-7												North Carolina - 69	Re		5-11 (8-8)										
				Rebound		IS TP	AS T	TO ST	Blocks	+/-		ing By Perior				FG			Rebounds			1 24		Blocks	Shoo	ting By Pe	eriod
NO. Name				OR DR TO		FD .	-		BS BA		1 <sup>st</sup> FG%	13-34 3	.2%	NO. Name	Min	M-A			OR DR TOT	PF FC		~ .		S BA	1 <sup>st</sup> FG%	10-25	40.0%
23 Greg Gantt			0-0 0-0	1 2 3		1 0	0	1 0	0 0	-3	3PT%		.5%	5 Armando Bacot	F 33:37	6-14			6 8 14	3 6	16		2 0	1 1 -10	3PT%	2-9	22.2%
30 D.J. Burns Jr.			0-0 1-3	1 2 3				4 0	1 0	-6	FT%	1-2	50%	32 Pete Nance	F 21:49	2-5			4 1 5	2 2	7	0	2 0	0 1 -5	FT%	9-11	81.8%
0 Terquavion Smith			-12 0-0	1 6 7		2 14		2 1	1 1	0	2nd FG%	17-38 4	.7%	1 Leaky Black	G 37:32	3-7			2 6 8	3 1	9	2	1 0	1 0 -8	2nd FG%	12-37	32.4%
1 Jarkel Joiner	G 37:51 6	6-17 3	3-9 0-0	3 7 10	0 2	1 15	11	1 3	0 1	-1	3PT%	5-17 2	.4%	2 Caleb Love	G 33:43	7-17	4-8	5-7	0 5 5	2 2	23	2	4 1	0 1 -6	3PT%	5-12	41.7%
14 Casey Morsell	G 38:38 3	3-11 1	1-9 2-2	4 1 5	2 2	2 9	2	3 2	1 0	2	FT%	2-3 6	i.7%	4 RJ Davis	G 40:00	2-13	1-6	2-2	2 2 4	4 5	7	3	1 0	0 1 -8	FT%	9-13	69.2%
5 Jack Clark	31:20 7	7-14 1	1-4 0-0	5 4 9	3 2	2 15	1	0 2	0 2	7	GM FG%	30-72 4	.7%	0 Seth Trimble	06:17	0-1	0-1	0-0	0 1 1	0 0	0	0	1 0	0 0 -2	GM EG%	22-62	35.5%
21 Ebenezer Dowuona	15:58	1-2 (	0-0 0-0	0 2 2	4	1 2	0	0 0	2 1	3	3PT%	9-34 2	.5%	14 Puff Johnson	21:51	2-5	0-2	3-4	347	2 2	7	0	2 0	0 -5	3PT%		33.3%
4 LJ Thomas	03:56	0-0 0	0-0 0-0	0 1 1	0 0	0 0	0	1 0	0 0	-5	FT%	3-5 6	.0%	24 Tyler Nickel	04:53	0-0	0-0	0-0	0 1 1	0 0	0	0	0 0	0 4	FT%	18-24	75.0%
10 Breon Pass	01:22	0-0 0	0-0 0-0	0 1 1	0 0	0 0	0	0 0	0 0	-5	Dead	Ball Rebound	.1.0	11 D'Marco Dunn	00:18	0-0	0-0	0-0	0 0 0	0 0	0			0 0 0		d Ball Rebo	unde: 4.1
24 Ernest Ross	04:38	1-2 (	0-0 0-0	0 1 1	0 0	0 2	0	0 0	0 0	-7	Doub	Dan nooding		Team	00.10	00			1 2 3	000	0		0		Deal	o ball Hebu	Julius. 4, 1
Team				1 0 1	-	0		0						Totals		22-62	7-21 1	8-24	-	16 18	8 69	8	13 1	2 4 -8			
Totals	3	0-72 9	-34 3-5	16 27 4	3 19 1	11 72	20 1	12 8	5 5	-3				Totalo		LL UL		0.21		-			<u> </u>				
						_	Te	chnical	Fouls::N	ONE									Ie	cnnica	Foul	S:LOV	9 1541:091	ove 2 <sup>nd</sup> 0:2	2		
Syracuse - 75	Pacor	rd: 16-10	1/0-61					0111100		0.12				NC State - 77	Re		1-7 (11-6)			-							
ylacuae - 15			P FT	Reboun	de Foi	ıle	T		Blocks		Shooti	ing By Period				FG	3P		Rebounds			AS	OST	Blocks +/-		ting By Pe	
NO. Name			A MA	OR DR T			AS	TO ST	BS BA	+/-	1 <sup>st</sup> FG%		.0%	NO. Name	Min	M-A			OR DR TOT	PF FD	-	-		BS BA	1 <sup>st</sup> FG%	12-40	30.0%
0 Chris Bell			-6 2-2		3 3	1 11	1	0 0	0 1	13	3PT%		.0%	23 Greg Gantt	F 07:56	0-0			022	0 0	0			0 0 -4	3PT%		27.3%
1 Malig Brown			-0 0-0		6 2	1 10		3 1	1 0	10	5P1%		90%	30 D.J. Burns Jr.	F 25:17	9-15		0-0	123	4 3	18		0 1	1 1 8	FT%	5-5	100%
14 Jesse Edwards			-1 7-8		16 3	8 18		1 2	4 1	3	2 <sup>nd</sup> FG%			0 Terquavion Smith	G 36:30	5-16		2-2	134	1 2	12			0 1 9	2nd FG%	20-31	64.5%
3 Judah Mintz			-2 5-5		3 1	4 20		1 0	0 0	5			.9%	1 Jarkel Joiner	G 39:00	11-21			0 1 1	3 4	29			0 0 6	3PT%	2-7	28.6%
			-2 5-5		3 1						3PT%		.5%	14 Casey Morsell	G 35:33	5-12			257	0 0	12		0 2	1 0 4	FT%	3-5	60%
11 Joseph Girard III				• •	4 1	4 14 1 0		2 2 0 1	0 2	8	FT%		00%	5 Jack Clark	25:11	2-6			358	3 3	6			0 0 2		32-71	45.1%
5 Justin Taylor			-1 0-0	0 0					0 0	-10 -7	GM FG%		.5%	21 Ebenezer Dowuon		0-0			213	2 0	0			0 0 3		5-18	27.8%
13 Benny Williams				• •				0 0	0 0	-7	3PT%		.3%	4 LJ Thomas	08:57	0-0			0 0 0	2 1	0			0 0 5	FT%	8-10	80.0%
10 Symir Torrence	03:37 0	0-2 0-	-0 0-0		0 0	• •	-	1 0	0 1	-/	FT%		.1%	24 Ernest Ross	09:39	0-1	0-0	0-2	033	3 2	0	1	0 1	2 0 7	Dear	d Ball Rebo	ounds:0,0
Team					3	0		2			Dead	Ball Rebound	8:0,0	Team					123		0		0		1		
	27	/-62 5-	16 16-17	9 27 3	36 11	19 75								Totals		32-71	5-18	8-10	0 24 34	18 15	77	9	2 7	4 2 8			
Totals							Ter	chnical	Fouls::N	ONE											Tec	hnica	I Foule:E	oss 2 <sup>nd</sup> 0:2	2		
Totals	i														UNC ST	_					100	mica	110013.1	033 2 0.2	-		
	SYR	1 ==																									
NCS	SYR		nts from	NCS		Period											Points	from	UNC	ST	Doriod	by D	ariad Sa	oring			
NCS Biggest lead 9 (1 <sup>st</sup> 9:27	7) 7 (2 <sup>nd</sup> 13:15	) Tur	novers	12	8			eriod So 2nd							nd 10:22) 12 (2 <sup>nd</sup>		Points Turnov		UNC 3	ST 16	Period		eriod Sc				
NCS           Biggest lead         9 (1 <sup>st</sup> 9:27           Sest Scoring Run 11(1 <sup>st</sup> 9:27	7) 7 (2 <sup>nd</sup> 13:15 7) 8(1 <sup>st</sup> 3:12)	<sup>5)</sup> Tur Pair	novers	12 30	8 34		1st	2nd	TOT					Biggest lead 6 (2 <sup>4</sup>	<sup>nd</sup> 10:22) 12 (2 <sup>nd</sup>	1:29)			3	16 46		1st	2nd	ТОТ			
Biggest lead         9 (1 <sup>st</sup> 9:27)           Best Scoring Run         11(1 <sup>st</sup> 9:27)           Lead Changes         11	7) 7 (2 <sup>nd</sup> 13:15 7) 8(1 <sup>st</sup> 3:12) 4	D) Tur Pair Sec	novers nt cond Cha	12 30 nce 16	8 34 11									Biggest lead 6 (2 <sup>1</sup> Best Scoring Run 6(1	<sup>nd</sup> 10:22) 12 (2 <sup>nd</sup> st 1:12) 9(2 <sup>nd</sup> 3	1:29) 3:56)	Turnov Paint	vers	3 26	16 46	Period						
NCS           Biggest lead         9 (1 <sup>st</sup> 9:27           Best Scoring Run         11(1 <sup>st</sup> 9:27	7) 7 (2 <sup>nd</sup> 13:15 7) 8(1 <sup>st</sup> 3:12)	D) Tur Pair Sec	novers nt cond Cha t Breaks	12 30 nce 16	8 34 11		1st	2nd	TOT					Biggest lead 6 (2 <sup>4</sup>	<sup>nd</sup> 10:22) 12 (2 <sup>nd</sup>	1:29) 3:56)	Turnov	vers d Char	3 26 1ce 15	16 46		1st	2nd	ТОТ			

**#RV/24 NC STATE VS. CLEMSON** 

GAME 30: FEBRUARY 25, 2023 ◆ PNC ARENA


# #RV/24 NC STATE 90, WAKE FOREST 74 GAME 29: FEBRUARY 22, 2023 ◆ PNC ARENA

							l Bask														me: 9:00 F
					1	Wak	ke Fo	ores	t at	NC	Sta	te									nce: 15.7
МC	24						2/22/23													Attenut	
	a						2022-2	23 Mer	n's Ba	skett	ball					~"			roover. Jar	ente di calcte	F
Vako	Forest - 74	B	cord: 17	7.11 (9.5	8											On	iciais: i	son G	roover, Jar	mie Luckie	, Eari wai
rune			FG	3P	FT	Re	bour	nds	Fo	ıls	тр	AS	то	sт	Blo	cks	+/-		Shootin	ng By Pe	eriod
NO.	Name	Min	M-A	M-A	M-A	OR	DR	тот	PF	FD		AB	10	31	BS	BA	+/-	1 <sup>st</sup>	FG%	17-26	65.4%
11	Andrew Carr F	35:32	5-10	1-5	2-2	1	2	3	2	З	13	0	1	0	1	1	-11		3PT%	9-15	60.0%
33	Matthew Marsh C	26:10	4-5	0-0	0-0	2	5	7	3	0	8	1	0	0	0	0	-7		FT%	3-4	75%
1	Tyree Appleby G	37:47	6-13	4-10	3-4	0	3	3	1	7	19	4	4	1	0	2	-17	2 <sup>n</sup>	d FG%	10-26	38.5%
2	Cameron Hildreth G	31:03	5-8	1-2	2-2	0	5	5	2	2	13	2	3	0	0	0	-8	-	3PT%	3-15	20.0%
30	Damari Monsanto G	16:51	3-4	3-4	0-0	0	1	1	0	0	9	1	2	0	0	0	-3		FT%	5-6	83.3%
25	Zach Keller	05:17	0-1	0-1	1-2	0	0	0	2	1	1	0	0	0	0	1	2	GI	/ FG%	27-52	51.9%
34	Bobi Klintman	20:31	1-4	1-3	0-0	0	1	1	4	0	3	1	3	0	0	0	-11		3PT%	12-30	40.0%
4	Daivien Williamson	24:14	3-6	2-5	0-0	0	2	2	0	0	8	1	0	0	0	0	-19		FT%	8-10	80.0%
20	Davion Bradford	02:35	0-1	0-0	0-0	0	0	0	1	0	0	0	0	0	0	0	-6	-	Dead	Ball Rebo	unds: 0
Tear	n					1	1	2		-	0		1		-						
Tota			27-52	12-30	8-10	4	20	24	15	13	74	10	14	1	1	4	-16				
			27 02	12 00	0.10		20			.0					Eou		IONE				
	tate - 90		cord: 22										ecnn	icai	FOU	IS::IN	IONE				
10 31	lale - 90		FG	3P	FT	Be	bou	nds	Fo	uls					Blo	ocks			Shootir	ng By Pe	eriod
NO.	Name	Min	M-A	M-A	M-A	-		тот	PF		TP	AS	то	ST	BS	BA	+/-	1 <sup>st</sup>		21-31	67.7%
23	Greg Gantt F	12:32	1-1	0-0	0-0	2	1	3	2	0	2	0	0	0	1	0	3		3PT%	2-7	28.6%
30	D.J. Burns Jr. F	32:05	8-11	0-0	5-7		· ·	6			21	1			· ·				FT%	8-9	88.9%
				0-0		0	6		0	6	21	1	2	2	0	0	25	on	FT%	8-9	
30 0	Terquavion Smith G	24:48	8-11 5-14 12-20	~ ~	5-7 2-3 2-2		· ·	6						2	0		25 8	2 <sup>n</sup>	FT% d FG%	8-9 15-31	48.4%
0	Terquavion Smith G Jarkel Joiner G	24:48 36:28	5-14	1-5	2-3	0 1 1	6 3	6 4	0 2 1	6 3	21 13	1 3	2	2	0	0	25 8 20	2 <sup>n</sup>	FT% <sup>d</sup> FG% 3PT%	8-9 15-31 6-13	48.4% 46.2%
0 1 14	Terquavion Smith G Jarkel Joiner G Casey Morsell G	24:48 36:28 36:31	5-14 12-20	1-5 3-7 2-5	2-3 2-2	0 1 1 0	6 3 3	6 4 4 4	0 2 1 3	6 3 2 0	21 13 29 10	1 3 2	2 1 1 1	2 1 2 1	0 0 0 1	0 0 0 0 0	25 8 20 21	Ĺ	FT% <sup>d</sup> FG% 3PT% FT%	8-9 15-31 6-13 2-5	48.4% 46.2% 40%
0	Terquavion Smith G Jarkel Joiner G	24:48 36:28	5-14 12-20 4-7 3-6	1-5 3-7	2-3 2-2 0-0	0 1 1	6 3 3 4	6 4 4	0 2 1	6 3 2	21 13 29	1 3 2 1	2 1 1	2 1 2	0 0	0 0 0	25 8 20	Ĺ	FT% d FG% 3PT% FT% M FG%	8-9 15-31 6-13 2-5 36-62	48.4% 46.2% 40% 58.1%
0 1 14 5 4	Terquavion Smith G Jarkel Joiner G Casey Morsell G Jack Clark	24:48 36:28 36:31 14:04 13:26	5-14 12-20 4-7	1-5 3-7 2-5 1-2 0-0	2-3 2-2 0-0 0-0	0 1 1 0 2 0	6 3 3 4 1	6 4 4 4 3	0 2 1 3 1 2	6 3 2 0	21 13 29 10 7 2	1 3 2 1 1 1	2 1 1 1 0 1	2 1 2 1 2 0	0 0 1 0 0	0 0 0 0 1	25 8 20 21 6 -1	Ĺ	FT% d FG% 3PT% FT% M FG% 3PT%	8-9 15-31 6-13 2-5 36-62 8-20	48.4% 46.2% 40% 58.1% 40.0%
0 1 14 5 4 21	Terquavion Smith G Jarkel Joiner G Casey Morsell G Jack Clark LJ Thomas Ebenezer Dowuona	24:48 36:28 36:31 14:04 13:26 07:55	5-14 12-20 4-7 3-6 1-1 0-0	1-5 3-7 2-5 1-2 0-0 0-0	2-3 2-2 0-0 0-0 0-0 0-0 0-0	0 1 1 0 2 0 0	6 3 3 4 1 2 0	6 4 4 3 2 0	0 2 1 3 1 2 1	6 3 2 0 1 1	21 13 29 10 7 2 0	1 3 2 1 1 1 1 0	2 1 1 1 0 1 1	2 1 2 1 2 0 0	0 0 1 0 0 0	0 0 0 1 0 0	25 8 20 21 6 -1 -9	Ĺ	FT% d FG% 3PT% FT% M FG% 3PT% FT%	8-9 15-31 6-13 2-5 36-62 8-20 10-14	48.4% 46.2% 40% 58.1% 40.0% 71.4%
0 1 14 5 4 21 24	Terquavion Smith G Jarkel Joiner G Casey Morsell G Jack Clark LJ Thomas Ebenezer Dowuona Ernest Ross	24:48 36:28 36:31 14:04 13:26 07:55 16:27	5-14 12-20 4-7 3-6 1-1 0-0 1-1	1-5 3-7 2-5 1-2 0-0 0-0 0-0	2-3 2-2 0-0 0-0 0-0 0-0 0-0 1-2	0 1 1 0 2 0 0 1	6 3 3 4 1 2 0 3	6 4 4 3 2 0 4	0 2 1 3 1 2 1 1	6 3 2 0 1 1 2	21 13 29 10 7 2 0 3	1 3 2 1 1 1 1 0 1	2 1 1 1 0 1 1 0	2 1 2 1 2 0 0 1	0 0 1 0 0 0 0 2	0 0 0 1 0 0 0 0 0	25 8 20 21 6 -1 -9 9	Ĺ	FT% d FG% 3PT% FT% M FG% 3PT% FT%	8-9 15-31 6-13 2-5 36-62 8-20 10-14	40% 58.1% 40.0% 71.4%
0 1 14 5 4 21	Terquavion Smith G Jarkel Joiner G Casey Morsell G Jack Clark L LJ Thomas Ebenezer Dowuona Ernest Ross Breon Pass	24:48 36:28 36:31 14:04 13:26 07:55	5-14 12-20 4-7 3-6 1-1 0-0	1-5 3-7 2-5 1-2 0-0 0-0	2-3 2-2 0-0 0-0 0-0 0-0 0-0	0 1 1 0 2 0 0	6 3 3 4 1 2 0	6 4 4 3 2 0	0 2 1 3 1 2 1	6 3 2 0 1 1	21 13 29 10 7 2 0	1 3 2 1 1 1 1 0	2 1 1 1 0 1 1	2 1 2 1 2 0 0	0 0 1 0 0 0	0 0 0 1 0 0	25 8 20 21 6 -1 -9	Ĺ	FT% d FG% 3PT% FT% M FG% 3PT% FT%	8-9 15-31 6-13 2-5 36-62 8-20 10-14	48.4% 46.2% 40% 58.1% 40.0% 71.4%
0 1 14 5 4 21 24 10	Terquavion Smith C Jarkel Joiner G Casey Morsell C Jack Clark LJ Thomas Ebenezer Dowuona Ernest Ross Breon Pass m	24:48 36:28 36:31 14:04 13:26 07:55 16:27	5-14 12-20 4-7 3-6 1-1 0-0 1-1	1-5 3-7 2-5 1-2 0-0 0-0 0-0 1-1	2-3 2-2 0-0 0-0 0-0 0-0 0-0 1-2	0 1 2 0 0 1 0	6 3 4 1 2 0 3 0	6 4 4 3 2 0 4 0	0 2 1 3 1 2 1 1	6 3 2 0 1 1 2	21 13 29 10 7 2 0 3 3 3	1 3 2 1 1 1 1 0 1	2 1 1 1 1 1 1 0 0 0	2 1 2 1 2 0 0 1	0 0 1 0 0 0 0 2	0 0 0 1 0 0 0 0 0	25 8 20 21 6 -1 -9 9	Ĺ	FT% d FG% 3PT% FT% M FG% 3PT% FT%	8-9 15-31 6-13 2-5 36-62 8-20 10-14	48.4% 46.2% 40% 58.1% 40.0% 71.4%
0 1 14 5 4 21 24 10 Tean	Terquavion Smith C Jarkel Joiner G Casey Morsell C Jack Clark LJ Thomas Ebenezer Dowuona Ernest Ross Breon Pass m	24:48 36:28 36:31 14:04 13:26 07:55 16:27	5-14 12-20 4-7 3-6 1-1 0-0 1-1 1-1	1-5 3-7 2-5 1-2 0-0 0-0 0-0 1-1	2-3 2-2 0-0 0-0 0-0 0-0 1-2 0-0	0 1 0 2 0 0 1 0 1 0	6 3 4 1 2 0 3 0 0	6 4 4 3 2 0 4 0 1	0 2 1 3 1 2 1 1 0	6 3 2 0 0 1 1 2 0	21 13 29 10 7 2 0 3 3 3 0	1 3 2 1 1 1 1 0 1 0 10	2 1 1 1 1 1 0 1 1 0 0 0 7	2 1 2 1 2 0 0 1 0 1 0 9	0 0 1 0 0 2 0 4	000110000000000000000000000000000000000	25 8 20 21 6 -1 -9 9 -2	Ĺ	FT% d FG% 3PT% FT% M FG% 3PT% FT%	8-9 15-31 6-13 2-5 36-62 8-20 10-14	48.4% 46.2% 40% 58.1% 40.0% 71.4%
0 1 14 5 4 21 24 10 Tean	Terquavion Smith G Jarkel Joiner G Casey Morsell G Jack Clark U U Thomas Ebenezer Dowuona Ernest Ross Breon Pass n Is	24:48 36:28 36:31 14:04 13:26 07:55 16:27 05:44	5-14 12-20 4-7 3-6 1-1 0-0 1-1 1-1 36-62	1-5 3-7 2-5 1-2 0-0 0-0 0-0 1-1 8-20	2-3 2-2 0-0 0-0 0-0 0-0 1-2 0-0 10-14	0 1 0 2 0 0 1 0 1 0	6 3 4 1 2 0 3 0 0 23	6 4 4 3 2 0 4 0 1 31	0 2 1 3 1 2 1 1 0 13	6 3 2 0 0 1 1 2 0	21 13 29 10 7 2 0 3 3 3 0	1 3 2 1 1 1 1 0 1 0 10	2 1 1 1 1 1 0 1 1 0 0 0 7	2 1 2 1 2 0 0 1 0 1 0 9	0 0 1 0 0 2 0 4	000110000000000000000000000000000000000	25 8 20 21 6 -1 -9 9 -2 16	Ĺ	FT% d FG% 3PT% FT% M FG% 3PT% FT%	8-9 15-31 6-13 2-5 36-62 8-20 10-14	48.4% 46.2% 40% 58.1% 40.0% 71.4%
0 1 14 5 4 21 24 10 Tean	Terquavion Smith G Jarkel Joiner G Casey Morsell G Jack Clark LJ Thomas Ebenezer Dowuona Ernest Ross Breon Pass m Is	24:48 36:28 36:31 14:04 13:26 07:55 16:27 05:44	5-14 12-20 4-7 3-6 1-1 0-0 1-1 1-1 36-62	1-5 3-7 2-5 1-2 0-0 0-0 0-0 1-1 8-20	2-3 2-2 0-0 0-0 0-0 1-2 0-0 10-14	0 1 0 2 0 0 1 0 1 0	6 3 4 1 2 0 3 0 0 23	6 4 4 3 2 0 4 0 1 31	0 2 1 3 1 2 1 1 0 13	6 3 2 0 0 1 1 2 0 15	21 13 29 10 7 2 0 3 3 3 0 90	1 3 2 1 1 1 1 0 1 0 10 10 To by F	2 1 1 1 1 0 1 1 1 0 0 0 7 echn	2 1 2 1 2 0 0 1 0 1 0 9 9 ical	0 0 1 0 0 2 0 4 Fou	0 0 0 1 0 0 0 0 0 0 0 1 1 s::N	25 8 20 21 6 -1 -9 9 -2 16	Ĺ	FT% d FG% 3PT% FT% M FG% 3PT% FT%	8-9 15-31 6-13 2-5 36-62 8-20 10-14	48.4% 46.2% 40% 58.1% 40.0% 71.4%
0 1 14 5 4 21 24 10 Tean Tota	Tarquavian Smith C Jarkel Joiner C Casey Morsel C Jack Clark Lu Thomas Ebenezer Dowuona Enenst Ross Breon Pass m n sis	24:48 36:28 36:31 14:04 13:26 07:55 16:27 05:44 <b>S1</b> 18 (2 <sup>nd</sup>	5-14 12-20 4-7 3-6 1-1 0-0 1-1 1-1 36-62	1-5 3-7 2-5 1-2 0-0 0-0 0-0 1-1 8-20 Points Turnor	2-3 2-2 0-0 0-0 0-0 1-2 0-0 10-14	0 1 0 2 0 0 1 0 1 0	6 3 3 4 1 2 0 3 0 0 23 <b>WF</b> 8	6 4 4 4 3 2 0 4 0 1 31 31	0 2 1 3 1 2 1 1 0 13 7 6	6 3 2 0 0 1 1 2 0 15	21 13 29 10 7 2 0 3 3 3 0 90	1 3 2 1 1 1 1 0 1 0 1 0 10 To	2 1 1 1 1 0 1 1 0 0 7 echn	2 1 2 1 2 0 0 1 0 1 0 9 9 ical	0 0 1 0 0 2 0 4 Fou	0 0 0 1 0 0 0 0 0 0 0 1 1 s::N	25 8 20 21 6 -1 -9 9 -2 16	Ĺ	FT% d FG% 3PT% FT% M FG% 3PT% FT%	8-9 15-31 6-13 2-5 36-62 8-20 10-14	48.4% 46.2% 40% 58.1% 40.0% 71.4%
0 1 14 5 4 21 24 10 Tean Tota Bigg	Terquavion Smith         C           Jarkel Joiner         C           Jarkel Joiner         C           Casey Morsel         C           Jack Clark         L           Li Thomas         Ebenezer Downona           Ernest Ross         Breon Pass           m         is           is         6 (1 <sup>e1</sup> 14:12)           Is coring Run S(1 <sup>e1</sup> 16:57)	24:48 36:28 36:31 14:04 13:26 07:55 16:27 05:44 <b>S1</b> 18 (2 <sup>nd</sup> 6(1 <sup>st</sup> 6	5-14 12-20 4-7 3-6 1-1 0-0 1-1 1-1 1-1 36-62	1-5 3-7 2-5 1-2 0-0 0-0 1-1 8-20 Points Turnor Paint	2-3 2-2 0-0 0-0 0-0 1-2 0-0 10-14 from vers	0 1 1 0 2 0 0 1 0 1 8	6 3 3 4 1 2 0 3 0 0 0 23 <b>WF</b> 8 30	6 4 4 4 3 2 0 4 0 1 31 31	0 2 1 3 1 2 1 1 0 13 T 6 2	6 3 2 0 0 1 1 2 0 15	21 13 29 10 7 2 0 3 3 0 90 <b>riod</b>	1 3 2 1 1 1 1 0 1 0 10 10 To by F	2 1 1 1 1 0 1 1 1 0 0 0 7 echn	2 1 2 1 2 0 0 1 0 1 0 9 ical d Set	0 0 1 0 0 2 0 4 Fou	0 0 0 1 0 0 0 0 0 0 0 1 1 s::N	25 8 20 21 6 -1 -9 9 -2 16	Ĺ	FT% d FG% 3PT% FT% M FG% 3PT% FT%	8-9 15-31 6-13 2-5 36-62 8-20 10-14	48.4% 46.2% 40% 58.1% 40.0% 71.4%
0 1 14 5 4 21 24 10 Tean Tota Bigg Best Lead	Tarquavian Smith C Jarkel Joiner C Casey Morsel C Jack Clark Lu Thomas Ebenezer Dowuona Enenst Ross Breon Pass m n sis	24:48 36:28 36:31 14:04 13:26 07:55 16:27 05:44 <b>S1</b> 18 (2 <sup>nd</sup> 6(1 <sup>st</sup> 6	5-14 12-20 4-7 3-6 1-1 0-0 1-1 1-1 36-62 1:39) :00)	1-5 3-7 2-5 1-2 0-0 0-0 0-0 1-1 8-20 Points Turnor	2-3 2-2 0-0 0-0 0-0 1-2 0-0 10-14 from vers	0 1 1 0 2 0 0 1 0 1 8	6 3 3 4 1 2 0 3 0 0 23 <b>WF</b> 8	6 4 4 4 3 2 0 4 0 1 31 31	0 2 1 3 1 2 1 1 1 0 13 7	6 3 2 0 1 1 2 0 15	21 13 29 10 7 2 0 3 3 0 90 90	1 3 2 1 1 1 1 0 1 0 1 0 10 <b>T</b> 0 <b>by F</b>	2 1 1 1 0 1 1 0 0 0 7 7 echn Perio	2 1 2 1 2 0 0 1 0 0 1 0 0 1 0 0 1 0 0 1 0 0 1 0 0 1 0 0 1 0 0 1 0 0 1 0 0 0 1 0 0 0 1 0 0 0 0 1 0	0 0 1 0 0 2 0 4 Fourier	0 0 0 1 0 0 0 0 0 0 0 1 1 s::N	25 8 20 21 6 -1 -9 9 -2 16	Ĺ	FT% d FG% 3PT% FT% M FG% 3PT% FT%	8-9 15-31 6-13 2-5 36-62 8-20 10-14	

#RV/24 NC STATE AT RV/RV DUKE GAME 31: FEBRUARY 28, 2023 ◆ CAMERON INDOOR STADIUM

# **@PACKMENSBBALL**

**GAME NOTES** 



# THE KEATTS FILE

NC STATE (2017 - pres.) RECORD: 112-75 (55-56 ACC)

2018 Regular season ACC finish: tie for third place NCAA Tournament bid

#### **UNC WILMINGTON**

(2014 - 2017) RECORD: 72-28 (41-13 CAA) 2016, 2017 CAA Regular Season & Tournament Champions 2015 CAA Regular Season Champions

#### LOUISVILLE

Assistant Coach (2011 - 2014) RECORD: 96-21 2014 AAC Regular Season & Tournament Champions NCAA Sweet 16 2012 Big East Tournament Champions NCAA Final Four

#### HARGRAVE MILITARY ACADEMY

(1999 - 2001 & 2003 - 2011) RECORD: 263-17 2010 National Prep Final Four 2009 National Prep Runner-Up 2008 National Prep Champions 2007 National Prep Final Four 2006 National Prep Runner-Up 2005 National Prep Runner-Up 2004 National Prep Champions

HEAD COACH N KEATTS SIXTH SEASON AT NC STATE • MARSHALL '11 CAREER HIGHLIGHTS

• Hired by NC State on March 17, 2017 as the 20th head coach in program history.

· Led the team to averages of over 80 points per game in his first two seasons. 2018-19 team averaged 80.1 points per game and scored second-most points in a single season in program history with 2,882.

• Winning percentage of 56% in conference play is the best for an NC State coach in the first two years of his career since Press Maravich went 19-9 from 1964-66.

· Led the team to five wins over ranked opponents and an 11-7 record in the ACC to finish in a tie for third place in his debut season in 2017-18.

• Finished the 2017-18 season with 21 wins, tying Everett Case for the most regular season wins by a first year head coach in program history.

• First coach in Colonial Athletic Association history to win Coach of the Year in back-to-back seasons (2015, 2016).

· Won two national prep championships (2004, 2008) as head coach at Hargrave Military Academy.

· Coached 14 players that have gone on to the NBA.

	KEATTS YEAR-BY-YEAR AS A HEAD COACH							
YEAR	SCHOOL	RECORD	CONF.	CONF. FINISH	POSTSEASON			
2014-15	UNC Wilmington	18-14	12-6	T - 1st	CIT - First Round			
2015-16	UNC Wilmington	25-8	14-4	T - 1st	NCAA - First Round			
2016-17	UNC Wilmington	29-6	15-3	lst	NCAA - First Round			
2017-18	NC State	21-12	11-7	T - 3rd	NCAA - First Round			
2018-19	NC State	24-12	9-9	8th	NIT - Quarterfinals			
2019-20	NC State	20-12	10-10	5th				
2020-21	NC State	14-11	9-8	9th	NIT - Quarterfinals			
2021-22	NC State	11-21	4-16					
<u>2022-23</u>	NC State	22-7	12-6					
TOTALS	9 seasons	184-103	96-69					

	KEATT	'S' RECORD vs	. DIVISION I TE	AMS	
TEAM	RECORD	PCT.	Mercer	1-0	1.000
Alcorn State	1-0	1.000	Miami	4-3	.571
Appalachian State	1-0	1.000	Middle Tennessee	0-1	.000
Arizona	1-0	1.000	Minnesota	0-1	.000
Auburn	1-1	.500	Mount St. Mary's	1-0	1.000
Austin Peay	1-0	1.000	Nebraska	1-0	1.000
Bethune-Cookman	1-0	1.000	North Carolina	3-9	.250
Boston College	6-3	.667	North Florida	1-0	1.000
Bryant	1-0	1.000	Northeastern	6-2 0-1	.750 .000
Bucknell	1-0	1.000	Northern Iowa		
Butler	1-0 4-1	1.000 .800	Notre Dame Ohio	4-3 0-1	.571 .000
Campbell Central Connecticut	4-1 1-0	1.000	Old Dominion	0-1	.000
Charleston Southern	2-0	1.000	Oklahoma State	0-1	.000
The Citadel	2-0	1,000	Penn State	2-0	1.000
Clemson	4-7	.363	Pitt	7-2	.778
Colgate	4-7 1-0	1.000	Presbyterian	1-0	1.000
College of Charleston	8-1	.889	Purdue	0-1	.000
Colorado State	0-1	.003	Radford	1-1	.500
Coppin State	1-0	1.000	Richmond	0-1	.000
Davidson	1-1	.500	Robert Morris	1-0	1.000
Dayton	1-0	1.000	Saint Louis	0-1	.000
Delaware	6-1	.857	Saint Peter's	1-0	1.000
Detroit Mercy	1-0	1.000	Sam Houston State	0-1	.000
Drexel	5-1	.833	Seton Hall	0-1	.000
Duke	3-5	.375	South Carolina State	1-0	1.000
East Carolina	2-1	.667	St. Bonaventure	1-0	1.000
East Tennessee State	2-0	1.000	St. Francis Brooklyn	1-0	1.000
Eastern Kentucky	2-0	1.000	Syracuse	3-5	.375
Elon	5-2	.714	Tennessee	0-1	.000
Evansville	1-0	1.000	Texas Southern	1-0	1.000
FIU	2-0	1.000	Toledo	1-0	1.000
Florida State	2-5	.286	Towson	5-1	.833
Furman	0-1	.000	UMass Lowell	1-0	1.000
Georgetown	0-1	.000	UMKC	2-0	1.000
Georgia Tech	3-4	.429	UNCA	1-0	1.000
Harvard	1-0	1.000	UNCG	2-1	.667
Hofstra	6-2	.750	USC Upstate	1-0	1.000
Jacksonville	1-0	1.000	Utah Valley	1-0	1.000
James Madison	6-0	1.000	Vanderbilt	2-0	1.000
Kansas	0-1	.000	Virginia	3-5	.375
Liberty	1-0	1.000	Virginia Tech	2-4	.333
Lipscomb	0-1	.000	VMI	2-0	1.000
Little Rock	1-0	1.000	Wake Forest	9-3	.750
Louisiana Tech	1-0	1.000	Western Carolina	1-0	1.000
Louisville	3-4	.429	Western Michigan	2-0	1.000
Loyola Maryland	1-0	1.000	William & Mary	4-4	.500
Maine	1-0	1.000	Wisconsin Wright State	1-1 0-1	.500
Maryland Eastern Shore	1-0	1.000	Wright State	U-1	.000
Memphis	0-1	.000	1		

**@PACKMENSBBALL** 



# TERQUAVION SMITH

GUARD • SOPHOMORE • 6-4 • 165 LBS. GREENVILLE, N.C. FARMVILLE CENTRAL

#### SEASON STATS



# NOTING SMITH

- Named to Wooden Award Late Season Top-20 Watch List, Oscar Robertson Award midseason watch list, the Naismith Men's POY Midseason Team and one of the top-10 candidates for the 2023 Jerry West Award

- Through games of Wednesday, Feb. 22 - ranks 3rd in the ACC in scoring (17.9), 4th in three-pointers made (2.79) and steals (1.6), 8th in assists (4.4) and 10th in assist-to-turnover ratio (1.92)

Became 56th player in program history to score 1000 points in their career, scored 1000th point in 58th career game (2/11 at Boston College)

 Peased out a career-high ID assists in win over Georgia Tech on 2/4
 Scored 32 points in win over Florida State on 2/1... Tied season-high with six three-pointers made against Seminoles
 Scored season-high 33 points in win over Clorida State on 12/6, 12-of-21 FGs, 6-12 on 3FG, tied career-high with seven assists against the Eagles
 Had career-best six steals in win over FIU on 11/15... six steals are the most by an NC State player in the Kevin Keatts era
 Hit 100th career three-pointer in game vs. Campbell on 11/11 in 34th career game ... is fastest player in program history to 100 career three-pointers - Wooden Award Preseason Top 50 Watch List - Preseason All-ACC First-Team selection

- Opened sophomore campaign with team-best 26 points on 9-of-15 shooting in win over Austin Peay on 11/7 ... Added five assists (one short of career-high in win)

- Named to ACC All-Rookie Team and ACC Honorable Mention last season

Led the ACC in three-pointers made in all games (96) and ACC-only games (73) last season. Was the first freshman to lead the ACC in three-pointers made since Duke's J.J. Redick did in the 2002-03 season.
 96 three-pointers are the most in program history by a freshman

- Has hit multiple three-pointers in 25 of 32 games this season

 Named ACC Freshman of the Week three times last season.
 Scored 34 points on 10-of-21 shooting and 11-of-13 shooting at the foul line at North Carolina on 1/29. The 34 points are the second-most by a freshman in program history (35 by Ernie Myers on 1/26/83 vs. Duke), tied for the 11th-most by a freshman in ACC history and the most ever by a freshman at the Dean Smith Center.

- Ranked as No. 77 overall recruit in the nation by 247Sports, No. 3 prospect in the state of North Carolina by 247Sports

#### - Led Farmville Central to three-straight North Carolina Class 2A State Championships. FC went 76-2 in his last three years of HS

#### 2022-23 GAME-BY-GAME STATS

Date Opponent	ST	MIN	FG-FGA	Pct.	3FG-FGA	Pct.	FT-FTA	Pct.	O-D-T	PF	Α	TO	BLK	STL	PTS
11/7 Austin Peay	*	33	9-15	.600	3-7	.429	5-7	.714	1-2-3	1	5	1	1	2	26
11/11 Campbell	*	40	6-12	.500	4-9	.444	3-5	.600	0-2-2	2	6	4	0	2	19
11/15 FIU	*	23	6-15	.400	1-8	.125	2-2	1.000	1-3-4	3	6	5	1	6	15
11/19 Elon	*	35	6-16	.375	4-13	.308	0-0	.000	0-1-1	3	5	1	0	2	16
11/23 vs. Kansas	*	35	5-15	.333	2-7	.286	7-8	.875	1-2-3	5	3	4	2	1	19
11/24 vs. Dayton	*	37	4-13	.308	2-7	.286	1-2	.500	0-3-3	4	6	8	0	1	11
11/25 vs. Butler	*	37	4-14	.286	2-5	.400	0-0	.000	0-5-5	3	5	1	0	0	10
11/29 William & Mary	*	31	3-11	.273	3-9	.333	4-7	.571	0-5-5	1	7	1	1	1	13
12/2 Pitt	*	32	5-13	.385	3-8	.375	2-2	1.000	2-4-6	4	4	2	0	2	15
12/6 Coppin State	*	29	12-21	.571	6-12	.500	3-5	.600	2-3-5	2	7	2	0	2	33
12/10 at Miami	*	39	7-17	.412	3-11	.273	2-4	.500	1-3-4	2	7	2	1	1	19
12/13 Furman	*	33	9-17	.529	4-8	.500	2-2	1.000	2-3-5	3	5	3	1	3	24
12/17 vs. Vanderbilt	*	36	6-20	.300	2-8	.250	2-4	.500	1-3-4	3	5	2	0	3	16
12/22 Louisville	*	33	4-14	.286	3-6	.500	3-7	.429	1-1-2	3	5	2	0	1	14
12/30 at Clemson	*	34	5-21	.238	3-13	.231	8-10	.800	0-3-3	3	3	1	0	0	21
1/4 Duke	*	34	8-19	.421	4-8	.500	4-5	.800	2-0-2	1	0	3	1	3	24 22
1/7 at Virginia Tech	*	39	6-19	.316	2-9	.222	8-10	.800	1-4-5	1	3	2	0	3	22
1/14 Miami	*	37	7-20	.350	2-9	.222	4-7	.571	0-3-3	4	2	1	0	2	20
1/17 at Georgia Tech	*	38	9-17	.529	4-11	.364	3-4	.750	0-3-3	3	5	3	2	0	25
1/21 at North Carolina	*	23	5-15	.333	1-4	.250	1-1	1.000	0-1-1	3	1	1	0	0	12
1/24 Notre Dame	*	38	2-14	.143	2-9	.222	11-13	.846	0-3-3	1	6	1	1	3	17
1/28 at Wake Forest	*	21	6-12	.500	3-4	.750	1-3	.333	1-1-2	4	1	1	0	0	16
2/1 Florida State	*	33	10-24	.417	6-10	.600	6-9	.667	2-3-5	2	3	2	0	0	32
2/4 Georgia Tech	*	40	2-11	.182	1-7	.143	0-0	.000	0-3-3	0	10	4	0	2	5
2/7 at Virginia	*	40	7-20	.350	3-11	.273	2-4	.500	0-2-2	1	4	1	0	2	19
2/11 at Boston College	*	35	7-14	.500	3-8	.375	0-0	.000	0-1-1	0	6	3	0	0	17
2/14 at Syracuse	*	38	5-16	.313	4-12	.333	0-0	.000	1-6-7	3	2	2	1	1	14
2/19 North Carolina	*	37	5-16	.313	0-4	.000	2-2	1.000	1-3-4	1	3	2	0	2	12 13
2/22 Wake Forest	*	25	5-14	.357	1-5	.200	2-3	.667	1-3-4	2	3	1	0	1	13

POINTS Season	
REBOUNDS	7
	11, vs. Nebraska (12/1/2
ACC	
FG MADE	
Season	
Career	12 (2x), last vs. Coppin State (12/6/2
ACC	11, at Florida State (3/5/2
FG ATTEMPTED	
Career	
3FG MADE	
Career	
AUU	
<b>3FG ATTEMPTE</b>	D
Career	
ACC	15, vs. Syracuse (2/2/2
FT MADE	
	11, vs. Notre Dame (1/24/23
Career	
ACC	
FT ATTEMPTED	
Coroor	
AUU	13 (EX), 1851 VS. NULLE DAILE (1/24/23
ASSISTS	
	10, vs. Georgia Tech (2/4/2
AUU	10, vs. Georgia Tech (2/4/2
STEALS	
	6, vs. FIU (11/15/2
Career	
ACC	
BLOCKS	
MINUTER	
MINUTES Season	
ACC	

MISCELLANEOUS CAREER ST	ATS
-------------------------	-----

Games with 10+ points	51
Games with 20+ points	22
Games with 10+ rebounds	1
Games with 3+ assists	35
Games with 2+ steals	
Games with 2+ blocks	3
Double-Doubles	0
Games led NCSU in points	24
Games led NCSU in rebounds	3
Games led NCSU in assists	
Games led NCSU in steals	24
Games led NCSU in blocks	10

#### SMITH'S CAREER STATS Year GP-GS Min Avg FG-FGA Pct **3FG-FGA** Pct FT-FTA Pct Off-Def Tot-Avg PF-FO A TO Blk Stl Pts Avg 2021-22 1011 182-457 .398 96-260 369 60-86 .698 30-102 132-4.1 69-1 67 16.3 32-25 31.6 54 15 42 520 2022-23 29-29 984 33.9 175-465 .376 81-242 .335 88-126 .698 21-79 100-3.4 68-1 128 66 12 46 519 17.9 TOTALS 61-54 1995 32.7 357-922 .387 177-502 .353 148-212 .698 51-181 232-3.8 137-2 195 120 27 88 1039 17.0

GAME NOTES SMITH'S SINGLE-GAME BESTS



# NOTING JOINER

- Through games of Wednesday, Feb. 22 - ranks 4th in the ACC assist-to-turnover ratio (2.34), 6th in scoring (17.0), 10th in free throw percentage (83.0%), 13th in assists (3.6) and steals (1.3)

- Posted second consecutive 29 point game vs. Wake Forest on 2/22
- Named Co-ACC Player of the Week on Monday, Feb. 20 for his efforts at Syracuse and vs. North Carolina
- Scored 20 of season-high tying 29 points in win over North Carolina on 2/19 ... Made final seven FG attempts in the game
- Registered first career triple-double and fifth in program history with 15 point, career-high 11 assists and 10 rebounds at Syracuse on 2/14
- Scored 26 points on 10-of-17 shooting and added 6 rebounds, 6 assists and a season-high 5 steals in win over Boston College on 2/11
- Scored 28 points on 9-of-18 shooting and was 8-of-8 at the foul line in win over Notre Dame on 1/24
- Passed out a then career-high nine assists with no turnovers and added 21 points in win over 16th-ranked Duke on 1/4
- Scored 26 points on on 10-16 FGs, 3-6 3FG, vs. Miami on 12/10
   Scored 29 points on 11-17 FGs, 5-7 3FG, in win over Coppin State on 12/6

- Named ACC Player of the Week on Monday, Nov. 28 for his efforts in the Pack's three games at the Battle 4 Atlantis. He averaged 19.7 points, 3.0 rebounds and 1.7 steals per game in the three contests. He scored 41 of his 59 points in the second half of the three games.

- Scored 20 of his 27 points in the second half of the Pack's win over Dayton on 11/24

- Led team (along with Casey Morsell) with 26 points on 9-of-15 shooting, including 6-of-8 from long range, in win over FIU on 11/15

- Made NC State debut on 11/7 against Austin Peay and had 18 points on 7-of-10 shooting and a career-high 8 assists in the win. - Averaged 13.2 points per game at Ole Miss last season ... was the Rebels leading scorer ... had a 2.55 assist-to-turnover ratio

- Scored season-high 33 points last season against Alabama, hit career-best 6 three-pointers against Crimson Tide

## *2022-23 GAME-BY-GAME STATS*

Date Opponent	ST	MIN	FG-FGA	Pct.	3FG-FGA	Pct.	FT-FTA	Pct.	O-D-T	PF	Α	TO	BLK	STL	PTS
11/7 Austin Peav	*	28	7-10	.700	1-4	.250	3-3	1.000	0-3-3	1	8	3	0	0	18
11/11 Campbell	*	37	6-13	.462	0-2	.000	5-6	.833	2-4-6	0	3	1	0	2	17
11/15 FIU	*	29	9-15	.600	6-8	.750	2-2	1.000	1-2-3	1	5	0	0	3	26
<u>11/19 Elon</u>	*	30	3-6	.500	1-1	1.000	0-0	.000	1-2-3	2	4	3	1	1	7
<u>11/23 vs. Kansas</u>	*	39	6-15	.400	0-2	.000.	5-6	.833	1-6-7	1	0	2	0	2	17
<u>11/24 vs. Dayton</u>	*	32	7-12	.583	2-5	.400	11-13	.846	0-3-3	2	0	0	0	2	27
<u>11/25 vs. Butler</u>	*	35	4-11	.364	0-2	.000.	7-8	.875	0-2-2	2	3	0	0	1	15
11/29 William & Mary	*	29	5-11	.455	0-2	.000.	1-2	.500	1-3-4	1	6	3	0	3	11
<u>12/2 Pitt</u>	*	38	0-12	.000	0-7	.000.	1-2	.500	1-5-6	1	2	5	0	1	1
<u>12/6 Coppin State</u>	*	36	11-17	.647	5-7	.714	2-5	.400	0-5-5	2	1	2	0	2	29
<u>12/10 at Miami</u>	*	40	10-16	.625	3-6	.500	3-4	.750	1-3-4	0	4	0	0	0	26
<u>12/13 Furman</u>	*	31	3-10	.300	0-4	.000	4-7	.571	0-4-4	3	6	4	0	0	10
<u>12/17 vs. Vanderbilt</u>	*	39	3-8	.375	1-1	1.000	5-6	.833	1-4-5	2	2	1	1	0	12
12/22 Louisville	*	37	4-10	.400	1-3	.333	4-5	.800	1-1-2	3	2	2	0	0	13
<u>12/30 at Clemson</u>	*	36	2-11	.182	0-3	.000	2-2	1.000	1-3-4	0	5	0	0	0	6
<u>1/4 Duke</u>	*	36	8-18	.444	5-10	.500	0-0	.000.	2-4-6	0	9	0	0	2	21
<u>1/7 at Virginia Tech</u>	*	28	6-13	.462	1-4	.250	8-10	.800	2-6-8	3	0	0	0	1	21
<u>1/14 Miami</u>	*	43	4-14	.286	1-5	.200	2-2	1.000	1-2-3	2	3	0	0	1	11
<u>1/17 at Georgia Tech</u>	*	39	5-11	.455	0-1	.000	9-9	1.000	0-8-8	0	3	4	0	1	19
1/21 at North Carolina	*	38	6-18	.333	0-6	.000	6-6	1.000	0-4-4	4	3	1	0	1	18
<u>1/24 Notre Dame</u>	*	38	9-18	.500	2-5	.400	8-8	1.000	1-5-6	2	1	1	0	1	28
1/28 at Wake Forest	*	39	6-14	.429	3-5	.600	2-3	.667	0-3-3	3	4	1	1	1	17
<u>2/1 Florida State</u>	*	33	5-12	.417	3-5	.600	1-1	1.000	1-4-5	1	2	1	0	2	14
<u>2/4 Georgia Tech</u>	*	38	1-6	.167	1-5	.200	2-2	1.000	0-4-4	1	1	2	0	2	5
<u>2/7 at Virginia</u>	*	39	2-14	.143	1-7	.143	0-0	.000	2-4-6	1	6	1	0	0	5
2/11 at Boston College	*	36	10-17	.588	5-11	.455	1-1	1.000	0-6-6	0	6	5	0	5	26
<u>2/14 at Syracuse</u>	*	38	6-17	.353	3-9	.333	0-0	.000	3-7-10	2	11	1	0	3	15
2/19 North Carolina	*	39	11-21	.524	1-4	.250	6-6	1.000	0-1-1	3	1	0	0	0	29
2/22 Wake Forest	*	37	12-20	.600	3-7	.429	2-2	1.000	1-3-4	1	2	1	0	2	29

# JOINER'S SINGLE-GAME BESTS

GAME NOTES

POINTS	
Season	29 (3x), last vs. Wake Forest (2/22/23)
Career	
Conference	

# REBOUNDS

Season 10, at Syracuse (2/14/23) 11 vs Cal Poly (12/18/18) Career Conference... .10 (2x), last at Syracuse (2/14/23)

FG MADE	
Season	
Career	
Conference	

#### **FG ATTEMPTED**

Season	21, vs. North Carolina (2/19/23)
Career	
Conference	

#### **3FG MADE**

Season	

#### **3FG ATTEMPTED**

. 11, at Boston College (2/11/23) Season..... Career......11 (2x), last at Boston College (2/11/23) Conference .......11 (2x), last at Boston College (2/11/23)

#### FT MADE

Season	11. vs. Davton (11/24/22)
Career	
Conference	

#### **FT ATTEMPTED**

Season	
Career	
Conference	10, at Virginia Tech (1/7/23)

#### ASSISTS

Season	, at	Syracuse	(2/14/23)
Career	, at	Syracuse	(2/14/23)
Conference11			

#### STEALS

Season	
Career	6, at Georgia (1/30/21)
Conference	6, at Georgia (1/30/21)

BLOCKS	
Season	1 (3x), last at Wake Forest (1/28/23)
Career	
Conference	2, at Mississippi State (1/19/21)

<u>MINUTES</u> Season	
Conference	

# MISCELLANEOUS CAREER STATS

Games with 10+ points	92
Games with 20+ points	33
Games with 10+ rebounds	3
Games with 3+ assists	36
Games with 2+ steals	39
Games with 2+ blocks	1
Double-Doubles	2
Games led NCSU in points	9
Games led NCSU in rebounds	2
Games led NCSU in assists	9
Games led NCSU in steals	7
Games led NCSU in blocks	0

#### JOINER'S CAREER STATS GP-GS Min Avg FG-FGA Pct **3FG-FGA** Pct FT-FTA Pct Off-Def Tot-Avg PF-FO Blk Stl Pts Avg Year А TO 2017-18 (at CSU Bakersfield) 30-27 841 28.0 106-280 .379 32-112 .286 69-77 .896 28-75 103-3.4 54-0 22 28 15 313 10.4 1 2018-19 (at CSU Bakersfield) 34-34 1094 208-461 .451 .370 66-93 .710 40-81 121-3.6 71-N 43 532 32.2 50-135 49 3 37 15.7 2020-21 (at Ole Miss) 28-24 859 30.7 115-295 .390 23-88 .261 82-97 .845 9-64 73-2.6 44-0 47 44 4 30 335 12.0 2021-22 (at Ole Miss) 22-17 684 31.1 102-249 .410 35-103 .340 52-63 .825 7-58 65-3.0 44-1 51 20 26 291 13.2 1 <u>171-3</u>90 2022-23 (at NC State) 29-29 1037 35.8 438 49-141 348 102-121 843 24-111 135-4.7 44-0 103 ЦЦ 3 39 493 17.0 143-131 702-1675 .419 189-579 371-451 108-389 497-3.5 Totals 4516 31.6 .326 .823 255-1 272 179 12 147 1964 13.7

@PACKMENSBBALL



MIRANDA'S SINGLE-GAME BESTS



# ISAIAH MIRANDA

FORWARD • FRESHMAN • 7-1 • 205 LBS. PAWTUCKET, R.I. SOUTHERN CALIFORNIA ACADEMY

SEASON STATS



# **NOTING MIRANDA**

- Joined NC State on Dec. 15
- Consensus four-star recruit and top-60 player in Class of 2022
- Ranked No. 30 overall prospect in country by Rivals, No. 40 by On3, No. 47 by 247Sports and No. 55 by ESPN

- Attended Southern California Academy in Los Angeles for a post-grad year before deciding to reclassify to Class of 2022 - Played senior season at Springfield Commonwealth Academy (Springfield, Mass.) ... Averaged 20 points and 12 rebounds per game

and helped lead SCA to AAA Power 5 Conference Championship Game

- Attended The Phelps School in Malvern, Pa., for two years and William E. Tolman High School in Pawtucket, R.I., as a freshman

- Played AAU basketball for Rhode Island Elite.

# 2022-23 GAME-BY-GAME STATS

Date Opponent	ST	MIN	FG-FGA	Pct.	3FG-FGA	Pct.	FT-FTA	Pct.	O-D-T	PF	Α	TO	BLK	STL	PTS
<u>12/17 vs. Vanderbilt</u>							DID NOT PL	AY							
12/22 Louisville							DID NOT PL	AY							
12/30 at Clemson							DID NOT PL	AY							
<u>1/4 Duke</u>							DID NOT PL	AY							
<u>1/7 at Virginia Tech</u>							DID NOT PL	AY							
<u>1/14 Miami</u>							DID NOT PL	AY							
<u>1/17 at Georgia Tech</u>							DID NOT PL	AY							
1/21 at North Carolina							DID NOT PL	AY							
<u>1/24 Notre Dame</u>							DID NOT PL	AY							
1/28 at Wake Forest							DID NOT PL	AY							
2/1 Florida State							DID NOT PL	AY							
2/4 Georgia Tech							DID NOT PL	AY							
<u>2/7 at Virginia</u>							DID NOT PL	AY							
2/11 at Boston College							DID NOT PL	AY							
2/14 at Syracuse							DID NOT PL	AY							
2/19 North Carolina							DID NOT PL	AY							
2/22 Wake Forest							DID NOT PL	AY							

#### FG MADE Season. ACC... FG ATTEMPTED Season. ACC

POINTS Season. ACC.....

REBOUNDS Season.. ACC.....

<u> 3FG MADE</u> Season..

ACC.

# **3FG ATTEMPTED**

Season... ACC.....

#### FT MADE

Season ACC...

#### FT ATTEMPTED

Season.. ACC.....

ASSISTS Season.. ACC.....

STEALS

Season ACC.....

#### BLOCKS Season.

ACC.

MINUTES Season... ACC.....

#### MISCELLANEOUS CAREER STATS Games with 10+ points..... 0 Games with 20+ points ..... Π Games with 10+ rebounds...... 0 Games with 3+ assists..... 0 Games with 2+ steals ..... Π Games with 2+ blocks..... ۵ Double-Doubles.... Π Games led NCSU in points.. 0 Games led NCSU in rebounds..... 0

۵

0

Games led NCSU in assists...... Games led NCSU in steals....

Games led NCSU in blocks ...

# MIRANDA'S CAREER STATS

Year GP-GS Min Avg FG-FGA Pct 3FG-FGA Pct FT-FTA Pct Off-Def Tot-Avg PF-FO A TO Blk Stl Pts Avg 2022-23



# **NOTING THOMAS**

- Scored 14 points on 4-of-6 FG, including 2-2 from 3, and added five rebounds and four steals in win over Furman on 12/13 - Scored first career points and finished with 12 total in win over FIU on 11/15 ... Shot 5-of-7, including 2-2 from three, in win over Panthers

- Made collegiate debut on 11/7 against Austin Peay, playing 5 minutes in the win
- Ranked as a four-star prospect by ESPN
- Ranked as No. 138 overall prospect in the country by 247Sports

- Attended Bull City Prep in Durham, N.C. for senior season ... Averaged 18.5 points, 4.2 assists and 3.5 rebounds per game while shooting 44 percent from the field in the 2020-21 season

- Played junior season at Camp Jewell House Academy in Conyers, Ga. and freshman and sophomore seasons for Columbia High School in Decatur, Ga.

## 2022-23 GAME-BY-GAME STATS

			01/11												
Date Opponent	ST	MIN	FG-FGA		3FG-FGA	Pct.	FT-FTA		O-D-T	PF	Α	TO	BLK	STL	PTS
<u>11/7 Austin Peay</u>		5	0-1	.000	0-0	.000	0-0	.000.	1-0-1	1	1	2	0	0	0
<u>11/11 Campbell</u>						D	ID NOT PL	AY							
11/15 FIU		12	5-7	.714	5-5	1.000	0-0	.000.	1-1-2	1	2	0	0	1	12
<u>11/19 Elon</u>		10	0-4	.000	0-1	.000	0-0	.000.	2-3-5	0	2	1	0	0	0
<u>11/23 vs. Kansas</u>						D	ID NOT PL	AY							
11/24 vs. Dayton		10	0-1	.000	0-1	.000	0-0	.000.	0-1-1	1	0	0	1	0	0
<u>11/25 vs. Butler</u>		4	0-0	.000	0-0	.000	0-0	.000	0-1-1	0	2	0	0	0	0
11/29 William & Mary		10	3-3	1.000	1-1	1.000	0-0	.000.	1-2-3	3	0	0	0	0	7
<u>12/2 Pitt</u>		10	2-2	1.000	1-1	1.000	0-0	.000	0-1-1	0	0	0	0	1	5
<u>12/6 Coppin State</u>		8	1-1	1.000	0-0	.000	0-0	.000	0-2-2	1	0	0	0	0	2
12/10 at Miami						D	ID NOT PL	AY							
<u>12/13 Furman</u>		19	4-6	.667	2-2	1.000	4-4	1.000	3-2-5	2	0	1	0	4	14
<u>12/17 vs. Vanderbilt</u>		5	0-0	.000	0-0	.000	0-0	.000	1-2-3	1	0	0	0	0	0
12/22 Louisville		19	0-3	.000	0-1	.000	1-2	.500	1-1-2	3	3	1	0	1	1
<u>12/30 at Clemson</u>		4	0-2	.000	0-1	.000	0-0	.000	0-1-1	1	0	0	0	0	0
<u>1/4 Duke</u>		14	1-2	.500	1-2	.500	0-0	.000	0-4-4	3	3	1	0	1	3
<u>1/7 at Virginia Tech</u>		10	1-2	.500	0-1	.000	0-0	.000	1-2-3	0	0	1	0	0	2
<u>1/14 Miami</u>		17	1-3	.333	1-1	1.000	2-2	1.000	0-3-3	1	0	1	2	1	5
<u>1/17 at Georgia Tech</u>		11	1-3	.333	0-2	.000	0-0	.000	0-2-2	0	0	1	0	0	2
<u>1/21 at North Carolina</u>		13	0-1	.000	0-0	.000	0-0	.000	1-3-4	2	1	0	0	0	0
<u>1/24 Notre Dame</u>		6	0-0	.000	0-0	.000	0-0	.000	0-2-2	1	1	0	0	2	0
<u>1/28 at Wake Forest</u>		15	2-3	.667	1-1	1.000	0-0	.000	1-3-4	2	0	0	0	0	5
2/1 Florida State		12	3-5	.600	0-1	.000	1-1	1.000	0-2-2	0	0	0	0	0	7
2/4 Georgia Tech		7	0-2	.000	0-1	.000	0-0	.000	1-0-1	1	0	0	0	0	0
2/7 at Virginia		1	0-0	.000	0-0	.000	0-0	.000.	0-0-0	0	0	0	0	0	0
2/11 at Boston College		9	1-3	.333	0-0	.000	0-0	.000	4-1-5	1	0	1	0	1	2
2/14 at Syracuse		4	0-0	.000	0-0	.000	0-0	.000.	0-1-1	0	0	1	0	0	0
2/19 North Carolina		9	0-0	.000	0-0	.000	0-0	.000	0-0-0	2	0	0	0	1	0
2/22 Wake Forest		14	1-1	1.000	0-0	.000.	0-0	.000	0-2-2	2	1	1	0	0	2

# THOMAS' SINGLE-GAME BESTS

**GAME NOTES** 

ТПОМ	HƏ ƏINULE-UHME BEƏIƏ
POINTS	
Season	
REBOUNDS	
ACC	5, at Boston College (2/11/23
FG MADE	
Season	5, vs. FIU (11/15/28
ACC	
FG ATTEMPTE	D
	<u></u> 7, vs. FIU (11/15/2)
AUU	5, vs. Florida State (2/1/23
3FG MADE	
Season	
ACC	1 (4x), last at Wake Forest (1/28/23
<b>3FG ATTEMPT</b>	FN
1000	
FT MADE	
ALL	2, vs. Miami (1/14/23
FT ATTEMPTE	
Season	4, vs. Furman (12/13/28
ACC	2 (2x), last vs. Miami (1/14/23
ASSISTS	
07541.0	
STEALS	II
AUU	2, vs. Notre Dame (1/24/23
BLOCKS	
Season	
ACC	
MINUTES	

MISCELLANEOUS CAREER STATS
----------------------------

Games with 10+ points	2
Games with 20+ points	. 0
Games with 10+ rebounds	. 0
Games with 3+ assists	2
Games with 2+ steals	2
Games with 2+ blocks	1
Double-Doubles	. 0
Games led NCSU in points	. 0
Games led NCSU in rebounds	. 0
Games led NCSU in assists	. 0
Games led NCSU in steals	2
Games led NCSU in blocks	1

						THOMAS	' CARI	EER STA	TS									
Year	GP-GS	Min	Avg	FG-FGA	Pct	3FG-FGA	Pct	FT-FTA	Pct	Off-Def	Tot-Avg	PF-FO	Α	TO	Blk	Stl	Pts	Avg
2025-53	26-0	259	10.0	26-55	.473	9-19	.474	8-9	.889	18-42	60-2.3	29-0	16	12	3	13	69	2.7

# **GAME NOTES**

# GAME 30: CLEMSON



# **NOTING CLARK**

- Made return to lineup on 2/11 at Boston College after missing previous 10 games due to injury suffered at end of Clemson game on 12/30

- Scored 6 points, knocking down both three-point attempts and added four rebounds and an assist in 10 minutes at Boston College on 2/11

- Stuffed stat sheet with 14 points, 9 rebounds and a career-high 6 assists in win over Louisville on 12/22

- Posted a double-double with 10 points/10 rebounds and added a career-high 5 steals in win over Campbell on 11/11

- Made NC State debut on 11/7 vs. Austin Peay and had 15 points, 7 rebounds, 3 steals and a career-high tying 2 blocks - Averaged 12.0 points per game last season at La Salle

- Scored career-high 30 points on 13-of-19 shooting at Duquesne on 3/5/22

# 2022-23 GAME-BY-GAME STATS

Date Opponent	ST	MIN	FG-FGA	Pct.	3FG-FGA	Pct.	FT-FTA	Pct.	O-D-T	PF	Α	TO	BLK	STL	PTS
11/7 Austin Peay	*	28	6-11	.545	3-6	.500	0-0	.000.	1-6-7	1	2	1	2	3	15
<u>11/11 Campbell</u>	*	32	2-7	.286	0-3	.000	6-7	.857	2-8-10	2	2	0	1	5	10
<u>11/15 FIU</u>	*	11	1-4	.250	0-2	.000	0-0	.000	0-0-0	2	1	0	0	0	2
11/19 Elon	*	35	9-18	.500	3-10	.300	0-0	.000.	2-8-10	2	2	0	1	2	21
<u>11/23 vs. Kansas</u>	*	33	2-6	.333	1-4	.250	0-0	.000	0-3-3	3	0	2	0	0	5
11/24 vs. Dayton	*	34	5-9	.556	0-3	.000	0-0	.000.	3-6-9	4	1	0	1	2	10
<u>11/25 vs. Butler</u>	*	27	4-9	.444	2-4	.500	0-0	.000.	2-6-8	1	0	2	0	3	10
11/29 William & Mary	*	26	5-8	.625	2-4	.500	0-0	.000	1-5-6	3	1	1	1	3	12
<u>12/2 Pitt</u>	*	26	0-8	.000	0-7	.000	5-5	1.000	2-7-9	3	1	0	2	1	2
<u>12/6 Coppin State</u>	*	32	1-7	.143	0-4	.000	1-2	.500	4-6-10	2	5	1	0	3	3
12/10 at Miami	*	11	1-1	1.000	1-1	1.000	0-0	.000.	0-5-5	5	1	1	0	1	3
<u>12/13 Furman</u>	*	25	5-8	.625	2-5	.400	3-3	1.000	1-3-4	0	2	1	0	3	15
<u>12/17 vs. Vanderbilt</u>	*	34	2-7	.286	2-6	.333	1-2	.500	2-6-8	1	0	0	1	1	7
12/22 Louisville	*	37	4-11	.364	1-7	.143	5-5	1.000	1-8-9	0	6	0	0	1	14
12/30 at Clemson	*	33	2-7	.286	1-3	.333	2-3	.667	5-6-11	2	3	0	0	1	7
1/4 Duke						DID	NOT PLAY ·	- INJURE	D						
<u>1/7 at Virginia Tech</u>						DID	NOT PLAY ·	- INJURE	D						
<u>1/14 Miami</u>						DID	NOT PLAY ·	- INJURE	D						
<u>1/17 at Georgia Tech</u>						DID	NOT PLAY ·	- INJURE	D						
1/21 at North Carolina						DID	NOT PLAY ·	- INJURE	D						
1/24 Notre Dame						DID	NOT PLAY ·	- INJURE	D						
1/28 at Wake Forest						DID	NOT PLAY ·	- INJURE	D						
2/1 Florida State						DID	NOT PLAY ·	- INJURE	D						
2/4 Georgia Tech						DID	NOT PLAY ·	- INJURE	D						
<u>2/7 at Virginia</u>						DID	NOT PLAY ·	- INJURE	D						
2/11 at Boston College		10	5-5	1.000	5-5	1.000	0-0	.000	2-2-4	1	1	0	0	0	6
<u>2/14 at Syracuse</u>		31	7-14	.500	1-4	.250	0-0	.000	5-4-9	3	1	0	0	2	15
2/19 North Carolina		25	2-6	.333	2-4	.500	0-0	.000	3-5-8	3	2	0	0	0	6
2/22 Wake Forest		14	3-6	.500	1-2	.500	0-0	.000	2-1-3	1	1	0	0	2	7

CLARK'S SINGLE-	GAME BESTS
POINTS	
Season	
Career	
Conference	30, at Duquesne (3/5/22)
REBOUNDS	
Season	1, vs. Clemson (12/30/22)
Career	st vs. St. Joseph's (3/9/22)
Conference1	3, vs. St. Joseph's (3/9/22)
FG MADE	
Season	9, vs. Elon (11/9/22)
Career	13, at Duquesne (3/5/22)
Conference	
FG ATTEMPTED Season	10 vo Flop (11/0/00)
Season	
Conference 2	
001116161166 E	o, va. at. Juachila (a/a/EE)
<u>3FG MADE</u>	
Season	
Career	5, at St. Joseph's (1/17/22)
Conference	5, at St. Joseph's (1/1//22)
3FG ATTEMPTED	
Season	10, vs. Elon (11/9/22)
Career	
Conference	14, at Davidson (1/29/22)
FT MADE	
Season	6, vs. Campbell (11/11/22)
Career	10, vs. Bucknell (12/4/18)
Conference5 (4x), la	st vs. Louisville (12/22/22)
FT ATTEMPTED	
Season	7. vs. Campbell (11/11/22)
Career	12, vs. Bucknell (12/4/18)
Conference	
ASSISTS	
<u>Aastata</u> Season6	vs. Louisville (12/22/22)
Career	
Conference	
075410	
STEALS Season	- up Comphell (11/11/00)
Career	5, VS. Campbell (11/11/22)
Conference	() last at IIMass (2/19/22)
	() last at sinass (2)15/22)
BLOCKS	
Season	2XJ, last vs. Pitt (12/2/22)
Career2 (3 Conference	
	,
MINUTES	
Season	
Career	Hz, at Delaware (11/1//21)
Conference	last vs. Dayton (2/26/22)

MISCELLANEOUS CAREER S	TATS
Games with 10+ points	
Games with 20+ points	5
Games with 10+ rebounds	8
Games with 3+ assists	14
Games with 2+ steals	
Games with 2+ blocks	
Double-Doubles	5
Games led NCSU in points	2
Games led NCSU in rebounds	7
Games led NCSU in assists	1
Games led NCSU in steals	11
Games led NCSU in blocks	2

	CLARK'S CAREER STATS																	
Year	GP-GS	Min	Avg	FG-FGA	Pct	3FG-FGA	Pct	FT-FTA	Pct	Off-Def	Tot-Avg	PF-FO	Α	TO	Blk	Stl	Pts	Avg
2018-19 (at La Salle)	9-1	242	26.9	28-68	.412	16-39	.410	23-30	.767	13-26	39-4.3	20-0	10	10	2	9	95	10.6
2020-21 (at La Salle)	24-19	619	25.8	91-231	.394	32-116	.276	23-29	.793	28-96	124-5.2	53-1	28	47	7	22	237	9.9
2021-22 (at La Salle)	30-23	912	30.4	133-346	.384	48-161	.298	47-59	.797	51-124	175-5.8	58-1	49	57	7	35	361	12.0
2022-23 at NC State)	19-15	504	26.5	63-149	.423	24-81	.296	20-24	.833	38-95	133-7.0	39-1	32	9	9	33	170	8.9
Totals	82-58	2277	27.8	315-794	.397	120-397	.302	113-142	.796	130-341	471-5.7	170-3	119	123	24	99	863	10.5

**@PACKMENSBBALL** 





REIDSVILLE N.C.



# NOTING PASS

- Had career-high 4 assists and tied career-best with 7 points in win over FIU on 11/15
- All-ACC Academic Men's Basketball Team member
- Appeared in 25 games last season ... Averaged 2.2 points and 1.4 rebounds per game
- Played season-high 23 minutes in 4 0T win over Nebraska on 12/1 ... Scored 3 points and grabbed a season-high seven rebounds while also recording his only block of the season in win over Cornhuskers
- Scored season-high seven points in win over Central Connecticut on 11/16
- Scored five points in four ACC games ...Had two assists in four games.
- One of the top dual-sport athletes in the class of 2021
- Had Power-5 offers to play college football and basketball
- Ranked as a four-star prospect by 247Sports ... No. 125 overall prospect and No. 6 prospect in the state of North Carolina by 247Sports
- Named 2021 North Carolina High School Athletic Association Male Athlete of the Year

# 2022-23 GAME-BY-GAME STATS

Date Opponent	ST	MIN	FG-FGA	Pct.	3FG-FGA	Pct.	FT-FTA	Pct.	O-D-T	PF	Α	TO	BLK	STL	PTS
<u>11/7 Austin Peay</u>		15	0-1	.000	0-1	.000	0-0	.000	0-0-0	5	1	2	0	0	0
<u>11/11 Campbell</u>		12	1-1	1.000	0-0	.000	0-0	.000	0-0-0	2	1	1	0	2	2
<u>11/15 FIU</u>		19	2-6	.333	0-3	.000	3-3	1.000	0-1-1	0	4	3	0	2	7
<u>11/19 Elon</u>		8	0-1	.000	0-1	.000	0-0	.000	0-0-0	0	0	0	0	0	0
<u>11/23 vs. Kansas</u>		9	0-1	.000	0-0	.000.	0-0	.000.	0-1-1	0	1	1	0	1	0
<u>11/24 vs. Dayton</u>						0	ID NOT PL	AY							
<u>11/25 vs. Butler</u>		8	2-3	.667	0-0	.000	0-0	.000	0-0-0	0	0	0	0	1	4
11/29 William & Mary		7	0-1	.000	0-0	.000	0-0	.000.	0-3-3	0	0	1	0	0	0
<u>12/2 Pitt</u>						۵	ID NOT PL	AY							
12/6 Coppin State		10	1-2	.500	1-1	1.000	0-0	.000	1-1-2	0	0	1	0	0	3
<u>12/10 at Miami</u>		7	0-3	.000	0-1	.000	0-0	.000	0-0-0	0	0	0	0	0	0
<u>12/13 Furman</u>		8	2-5	.400	0-2	.000	0-0	.000	1-0-1	0	0	2	0	1	4
<u>12/17 vs. Vanderbilt</u>		4	0-0	.000	0-0	.000	0-0	.000	0-0-0	0	0	0	0	0	0
12/22 Louisville							ID NOT PL	AY							
12/30 at Clemson		9	0-2	.000	0-2	.000	0-0	.000	0-1-1	1	0	2	1	0	0
<u>1/4 Duke</u>		2	1-1	1.000	0-0	.000	0-0	.000	0-0-0	1	0	0	0	0	2
<u>1/7 at Virginia Tech</u>		7	0-1	.000	0-1	.000	0-0	.000	0-2-2	1	0	0	0	0	0
<u>1/14 Miami</u>		2	0-0	.000	0-0	.000.	0-0	.000	0-0-0	0	0	0	0	0	0
<u>1/17 at Georgia Tech</u>		4	0-0	.000	0-0	.000.	0-0	.000.	0-1-1	1	0	0	0	0	0
<u>1/21</u> at North Carolina		8	0-0	.000	0-0	.000.	0-0	.000.	0-0-0	0	1	0	0	0	0
<u>1/24 Notre Dame</u>		14	0-0	.000	0-0	.000	5-5	1.000	0-3-3	2	0	0	0	1	2
<u>1/28 at Wake Forest</u>		4	0-1	.000	0-1	.000.	0-0	.000.	0-0-0	0	0	0	0	0	0
<u>2/1    Florida State</u>		6	1-2	.500	1-1	1.000	0-0	.000	0-2-2	0	0	1	0	0	3
<u>2/4 Georgia Tech</u>		4	0-0	.000	0-0	.000	0-0	.000	1-1-2	0	0	0	0	1	0
<u>2/7 at Virginia</u>		2	0-0	.000	0-0	.000	0-0	.000	0-0-0	0	0	0	0	0	0
2/11 at Boston College		1	0-1	.000	0-0	.000	0-0	.000	0-1-1	0	0	0	0	1	0
2/14 at Syracuse		1	0-0	.000	0-0	.000	0-0	.000	0-1-1	0	0	0	0	0	0
2/19 North Carolina						0	ID NOT PL	AY							
2/22 Wake Forest		6	1-1	1.000	1-1	1.000	0-0	.000	0-0-0	0	0	0	0	0	3


**GAME NOTES** PASS' SINGLE-GAME BESTS

Career:         7 (2X), last vs. FIU (1           ACC.         5 (4x), last vs. Virginia (1           ACC.         5 (4x), last vs. Virginia (1           Beason         3 (2x), last vs. Notre Dame (1           Career:         7, vs. Nebraska (1           ACC.         4, vs. Florida State           FG MADE         2 (3x), last vs. Furman (1)           Career:         3, vs. Central Connecticut (1)           ACC.         2 (3x), last vs. Virginia (1)           Gareer         3, vs. Central Connecticut (1)           ACC.         2 (3x), last vs. Virginia (1)           Gareer         3, vs. Central Connecticut (1)           ACC.         2 (3x), last vs. Virginia (1)           Gareer         6, vs. FIU (1)           Career         7, vs. Nebraska (1)           Gareer         7, vs. Nebraska (2)	1/24/23) (12/1/21) (1/1/22) 2/13/22) 1/16/21) 1/22/22) 1/15/22) (12/1/21)
Season	1/22/22) 1/15/22) (12/1/21)
Season	[12/1/21]
	1/15/22)
3FG MADE           Season	2/22/23)
<b>3FG ATTEMPTED</b> Season       3, vs. FIU (1         Career       4, vs. Nebraska (         ACC       2 (5x), last vs. Clemson (16)	[12/1/21]
FT MADE           Season	1/15/22)
FI ATTEMPTED           Season         .3, vs. FIU (1           Career         .3, vs. FIU (1           ACC         .2 (5x), last vs. Notre Dame (	1/15/22)
ASSISTS         4, vs. FIU (1           Career         4, vs. FIU (1           ACC         4, vs. FIU (1	1/15/22)
STEALS Season2 (2x), last vs. FIU (1 Career2 (2x), last vs. FIU (1 ACC1 (5x), last at Boston College (	1/15/22)
BLOCKS Season	2/30/22) 2/30/22) 2/30/22)
MINUTES Season	12/1/21

MISCELLANEOUS CAREER STATS	
Games with 10+ noints	

Odifies With 10* pullits	U
Games with 20+ points	0
Games with 10+ rebounds	0
Games with 3+ assists	.1
Games with 2+ steals	.2
Games with 2+ blocks	0
Double-Doubles	0
Games led NCSU in points	0
Games led NCSU in rebounds	0
Games led NCSU in assists	.1
Games led NCSU in steals	0
Games led NCSU in blocks	.1

Year	GP-GS	Min	Avg	FG-FGA	Pct	3FG-FGA	Pct	FT-FTA	Pct	Off-Def	Tot-Avg	PF-FO	Α	TO	Blk	Stl	Pts	Avg
2021-22	25-0	222	8.9	18-50	.360	8-28	.286	12-14	.857	5-29	34-1.4	28-0	16	12	1	5	56	2.2
2022-23	25-0	177	7.1	11-33	.333	3-15	.200	5-5	1.000	3-18	21-0.8	13-1	8	14	1	10	30	1.2
TOTALS	50-0	399	8.0	29-83	.349	11-43	.256	17-19	.895	8-47	55-1.1	41-1	24	26	2	15	86	1.7



# DUSAN Mahorcic

FORWARD • GRADUATE • 6-10 • 235 LBS. **BELGRADE, SERBIA** NOTRE DAME COLLEGE PREP (ILL.) (UTAH)

# SEASON STATS



# **NOTING MAHORCIC**

- Suffered dislocated right patella in second half of win over Coppin State on Dec. 6. Out indefinitely
- Through games of Wednesday, Dec. 7 ranked 8th in the ACC in offensive rebounding (2.6) and 13th in rebounding (6.6)
- Grabbed 13 rebounds and added nine points and a career-high tying 2 blocks in win over Elon on 11/19
- Made NC State debut on 11/7 against Austin Peay and had 8 points (4-4 FGs) and 5 rebounds in 18 minutes in the start
- Appeared in 13 games, making two starts at Utah last season ... Averaged 5.5 points and 4.1 rebounds per game
- Played 2020-21 season at Illinois State ... Averaged 9.9 points and 7.2 rebounds per game for Redbirds

- NC State is his fifth school in five years ... Signed with Lewis College out of high school, transferred to Moberly Area Community College for sophomore season, played at Illinois State as a junior, Utah as a senior and now playing graduate season at NC State.

# 2022-23 GAME-BY-GAME STATS

Date Opponent	ST	MIN	FG-FGA	Pct.	3FG-FGA	Pct.	FT-FTA	Pct.	O-D-T	PF	Α	TO	BLK	STL	PTS
<u>11/7 Austin Peay</u>	*	18	4-4	1.000	0-0	.000	0-0	.000	2-3-5	2	0	0	0	0	8
<u>11/11 Campbell</u>	*	19	3-6	.500	0-0	.000	3-6	.500	2-2-4	4	0	2	1	0	9
11/15 FIU	*	21	4-5	.800	0-0	.000	4-5	.800	3-5-8	1	1	1	0	2	12
<u>11/19 Elon</u>	*	23	4-6	.667	0-0	.000	1-2	.500	3-10-13	2	0	1	2	0	9
11/23 vs. Kansas	*	24	2-7	.286	0-0	.000	0-0	.000	5-4-9	2	2	1	0	2	4
<u>11/24 vs. Dayton</u>	*	25	4-5	.800	0-0	.000	1-2	.500	2-2-4	2	0	2	2	0	9
<u>11/25 vs. Butler</u>	*	23	6-10	.600	0-0	.000	1-1	1.000	2-4-6	3	1	0	0	1	13
11/29 William & Mary		22	5-6	.833	0-0	.000	2-4	.500	4-5-9	0	3	0	1	0	12
<u>12/2 Pitt</u>	*	14	3-4	.750	0-0	.000	3-6	.500	1-2-3	3	1	1	0	1	9
12/6 Coppin State	*	20	1-3	.333	0-0	.000	0-0	.000	2-3-5	0	4	4	1	0	2
<u>12/10 at Miami</u>						DID	NOT PLAY ·	INJURE	D						
<u>12/13 Furman</u>						DID	NOT PLAY ·	INJURE	D						
<u>12/17 vs. Vanderbilt</u>						DID	NOT PLAY ·	INJURE	D						
12/22 Louisville						DID	NOT PLAY ·	INJURE	D						
<u>12/30 at Clemson</u>						DID	NOT PLAY ·	INJURE	D						
<u>1/4 Duke</u>						DID	NOT PLAY ·	INJURE	D						
<u>1/7 at Virginia Tech</u>	DID NOT PLAY - INJURED														
<u>1/14 Miami</u>	iami DID NOT PLAY - INJURED														
<u>1/17 at Georgia Tech</u>	/17 at Georgia Tech DID NOT PLAY - INJURED														
<u>1/21</u> at North Carolina						DID	NOT PLAY ·	· INJURE	D						
<u>1/24 Notre Dame</u>						DID	NOT PLAY ·	INJURE	D						
1/28 at Wake Forest						DID	NOT PLAY ·	INJURE	D						
<u>2/1    Florida State</u>						DID	NOT PLAY ·	INJURE	D						
<u>2/4 Georgia Tech</u>							NOT PLAY ·								
<u>2/7</u> at Virginia						DID	NOT PLAY ·	INJURE	D						
2/11 at Boston College						DID	NOT PLAY ·	INJURE	D						
2/14 at Syracuse						DID	NOT PLAY ·	INJURE	D						
<u>2/19 North Carolina</u>							NOT PLAY ·								
2/22 Wake Forest						DID	NOT PLAY ·	INJURE	D						

# MAHORCIC'S SINGLE-GAME BESTS POINTS

**GAME NOTES** 

Season	
Career	20, vs. Northern Iowa (2/27/21)
Conference	20, vs. Northern Iowa (2/27/21)
REBOUNDS	

NEDOUNDO	
Season	
Career	
Conference	15, vs. Missouri State (2/7/21)

#### FG MADE

L	Season	6, vs. Butler (11/25/22)
	Career7	(3x), last vs. Northern Iowa (3/4/21)
	Conference7	' (2x), last vs. Northern Iowa (3/4/21)

#### FG ATTEMPTED

Season	
Career	
Conference	

#### 3FG MADE Season.

Career	1. at Evansville (1/10/21)
Conference	

#### **3FG ATTEMPTED**

Career1, at Evansville (1/10/	21)
Conference	

# FT MADE

Season	
Career6	6, vs. Washington State (1/8/22)
	6, vs. Washington State (1/8/22)

#### FT ATTEMPTED

..6 (2x), last vs. Pitt (12/2/22) Season... . 8 (3x), last vs. Abilene Christian (11/9/21) Career.... . 8. vs. Indiana State (1/16/21) Conference

#### ASSISTS

AJJIJIJ	
Season	.4, vs. Coppin State (12/6/22)
Career	.4, vs. Coppin State (12/6/22)
Conference	2 (7x), last vs. USC (1/22/22)

#### STEALS

STEALS	
Season	
Career	

## BLOCKS

Season	
	2 (2x), last vs. Elon (11/19/22)
	2, vs. Indiana State (1/16/21)

#### MINUTES

Season	
Career	

MISCELLANEOUS CAREER STATS
Games with 10+ points17

bames with to publics	Τſ
Games with 20+ points	1
Games with 10+ rebounds	. 5
Games with 3+ assists	2
Games with 2+ steals	6
Games with 2+ blocks	3
Double-Doubles	2
Games led NCSU in points	0
Games led NCSU in rebounds	4
Games led NCSU in assists	0
Games led NCSU in steals	1
Games led NCSU in blocks	2

	MAHORCIC'S CAREER STATS																	
Year	GP-GS	Min	Avg	FG-FGA	Pct	3FG-FGA	Pct	FT-FTA	Pct	Off-Def	Tot-Avg	PF-FO	Α	TO	Blk	Stl	Pts	Avg
2020-21 (at Illinois State)	22-16	536	24.4	88-149	.591	1-1	1.000	40-80	.500	59-99	158-7.2	42-0	23	45	7	18	217	9.9
2021-22 (at Utah)	13-2	187	14.4	24-57	.421	0-0	.000	23-31	.742	13-40	53-4.1	24-0	14	14	4	3	71	5.5
2022-23 at NC State)	10-9	209	20.9	36-56	64.3	0-0	.000	15-26	.577	26-40	66-6.6	19-0	12	12	7	6	87	8.7
Totals	45-27	932	20.7	148-262	.565	1-1	1.000	78-137	.569	98-179	277-6.2	85-0	49	71	18	27	375	8.3

# **@PACKMENSBBALL**



# NOTING GRAHAM

- NC State is 33-2 in games that Graham has made an appearance in

- Registered first career block with transition block in final minute of game vs. William & Mary on 11/29
- Put up five points in one minute in the Pack's win vs. Wake Forest on 3/6/20, including a steal that led to an easy lay-in. - Played on varsity for two seasons at Athens Drive.

- Averaged 9.5 points per game as a senior to help lead the team to an 18-8 record and a berth in the North Carolina 4A Boys Basketball Championship.

- Named Student-Athlete of the Year in 2017-18.

- 2019 Raleigh Sports club Scholarship Recipient.

#### 2022-23 GAME-BY-GAME STATS

			01/110												
Date Opponent	ST	MIN	FG-FGA		3FG-FGA		FT-FTA		O-D-T	PF	Α	TO	BLK	STL	PTS
<u>11/7 Austin Peay</u>		4	1-2	.500	1-2	.500	0-0	.000	0-1-1	0	0	0	0	0	3
<u>11/11 Campbell</u>							DID NOT PL	AY							
<u>11/15 FIU</u>		3	0-1	.000	0-1	.000	0-0	.000	0-1-1	0	0	0	0	0	0
11/19 Elon						[	DID NOT PL	AY.							
<u>11/23 vs. Kansas</u>						[	DID NOT PL	AY							
<u>11/24 vs. Dayton</u>		1	0-0	.000	0-0	.000	0-0	.000	0-0-0	0	0	0	0	0	0
11/25 vs. Butler						0	DID NOT PL	AY							
11/29 William & Mary		3	0-1	.000	0-1	.000	0-0	.000	0-0-0	0	0	1	1	0	0
<u>12/2</u> Pitt						[	DID NOT PL	AY							
<u>12/6 Coppin State</u>		1	0-1	.000	0-1	.000	0-0	.000	0-1-1	0	0	0	0	1	0
<u>12/10 at Miami</u>						[	DID NOT PL	AY							
<u>12/13 Furman</u>		1	0-1	.000	0-1	.000	0-0	.000	0-0-0	0	0	1	0	1	0
<u>12/17 vs. Vanderbilt</u>						[	DID NOT PL	AY							
12/22 Louisville						[	DID NOT PL	AY							
12/30 at Clemson						[	DID NOT PL	AY							
<u>1/4 Duke</u>		1	0-0	.000	0-0	.000	0-0	.000	0-0-0	0	0	0	0	0	0
<u>1/7</u> at Virginia Tech						0	DID NOT PL	AY							
<u>1/14 Miami</u>						[	DID NOT PL	AY							
1/17 at Georgia Tech						0	DID NOT PL	AY							
1/21 at North Carolina						[	DID NOT PL	AY							
1/24 Notre Dame							DID NOT PL	AY							
<u>1/28 at Wake Forest</u>						0	DID NOT PL	AY							
2/1 Florida State		1	0-0	.000	0-0	.000	0-0	.000	0-0-0	0	0	0	0	0	0
2/4 Georgia Tech						0	DID NOT PL	AY							
2/7 at Virginia						[	DID NOT PL	AY							
2/11 at Boston College		1	0-0	.000	0-0	.000	0-0	.000	0-0-0	0	0	1	0	0	0
2/14 at Syracuse						0	DID NOT PL	AY							
2/19 North Carolina						[	DID NOT PL	AY							
2/22 Wake Forest						[	DID NOT PL	AY							

#### POINTS . 3, vs. Austin Peay (11/7/22) .5, vs. Wake Forest (3/6/20) . 5, vs. wake Forest (3/6/20) Season. Career ... ACC..... REBOUNDS

GRAHAM'S SINGLE-GAME BESTS

...1 (3x), last vs. Coppin State (12/6/22) ...1 (4x), last vs. Coppin State (12/6/22) Season.... Career ... ACC

### FG MADE

Season.. Career ... ACC..

#### FG ATTEMPTED

5eason	
Career	

#### 3FG MADE

Season	
	1 (5x), last vs. Austin Peay (11/7/22)
ACC	1 (2x), last at Wake Forest (2/20/21)

#### **3FG ATTEMPTED**

Season	
	2 (5x), last vs. Austin Peav (11/7/22)
ACC	
	5

#### FT MADE

Season.. Career ... ...2, vs. Charleston Southern (11/25/20) ACC

#### FT ATTEMPTED

Season..... ..2, vs. Charleston Southern (11/25/20) Career ... ACC.

#### ASSISTS Season..

Career ACC. STEAL S

JIEALJ	
Season	1 (2x), last vs. Furman (12/13/22)
Career	
ACC	

BLOCKS	
Season	1, vs. William & Mary (11/29/22)
Career	1, vs. William & Mary (11/29/22)
ACC	-

#### MINUTES

Season		(11/7/22)
Career	4 (2x), last vs. Austin Peay	(11/7/22)
ACC	2 (2x), last vs. Virginia	(1/22/22)

MISCELLANEOUS CAREER STATS
Games with 10+ points0
Games with 20+ points0
Games with 10+ rebounds0
Games with 3+ assists0
Games with 2+ steals0
Games with 2+ blocks0
Double-DoublesO
Games led NCSU in points0
Games led NCSU in rebounds0
Games led NCSU in assists0
Games led NCSU in steals0
Games led NCSU in blocks0

	GRAHAM'S CAREER STATS																	
Year	GP-GS	Min	Avg	FG-FGA	Pct	3FG-FGA	Pct	FT-FTA	Pct	Off-Def	Tot-Avg	PF-FO	Α	TO	Blk	Stl	Pts	Avg
2019-20	13-0	19	1.5	3-7	.429	2-5	.400	0-1	.000	0-1	1-0.1	1-0	0	2	0	2	8	0.6
2020-21	6-0	11	1.8	2-6	.333	2-5	.400	2-2	1.000	0-0	0-0.0	1-0	0	0	0	0	8	1.3
2021-22	7-0	7	1.0	0-5	.000	0-4	.000	0-0	.000	0-0	0-0.0	2-0	0	2	0	1	0	0.0
2022-23	9-0	16	1.8	1-6	.167	1-6	.167	0-0	.000	0-3	3-0.3	0-0	0	3	1	2	3	0.3
TOTALS	35-0	53	1.5	6-24	.250	5-20	.250	2-3	.667	0-4	4-0.1	4-0	0	7	1	5	19	0.5

# **GAME NOTES**

(11/2/00)





# **NOTING KEATTS**

- Made collegiate debut on 11/7 against Austin Peay and played four minutes

- Attended Grace Christian School for junior and senior season, playing varisty both seasons

- Helped lead Grace Christian to 19 wins as a senior and 14 wins as a junior in a COVID-shortened season ... Was named Most Improved Player on the team following junior year

- Attended Broughton High School as a freshman and sophomore.

#### 2022-23 GAME-BY-GAME STATS

		UNITE	JINI			-					-				
Date Opponent	ST	MIN	FG-FGA		3FG-FGA		FT-FTA		O-D-T	PF	Α	TO	BLK		PTS
<u>11/7 Austin Peay</u>		4	0-1	.000	0-1	.000	0-0	.000	0-0-0	1	0	1	0	0	0
<u>11/11 Campbell</u>							DID NOT PL								
<u>11/15 FIU</u>						[	DID NOT PL	AY							
<u>11/19 Elon</u>							<u>DID NOT PL</u>								
<u>11/23 vs. Kansas</u>						[	DID NOT PL	AY							
<u>11/24 vs. Dayton</u>		1	0-0	.000	0-0	.000	0-0	.000	0-0-0	0	0	0	0	0	0
<u>11/25 vs. Butler</u>						[	DID NOT PL	AY							
11/29 William & Mary		3	0-0	.000	0-0	.000	0-0	.000	0-0-0	1	0	2	0	0	0
<u>12/2 Pitt</u>						[	<u>)ID NOT PL</u>	AY							
<u>12/6 Coppin State</u>		1	0-0	.000	0-0	.000	0-0	.000	0-1-1	0	0	0	0	0	0
<u>12/10 at Miami</u>						[	DID NOT PL	AY							
<u>12/13 Furman</u>		1	0-1	.000	0-0	.000	0-0	.000	0-0-0	0	0	0	0	0	0
12/17 vs. Vanderbilt						[	DID NOT PL	AY							
12/22 Louisville						[	DID NOT PL	AY							
12/30 at Clemson						[	DID NOT PL	AY							
1/4 Duke		1	0-0	.000	0-0	.000	0-0	.000	0-0-0	0	0	0	0	0	0
1/7 at Virginia Tech						[	DID NOT PL	AY							
1/14 Miami						[	DID NOT PL	AY							
1/17 at Georgia Tech						[	DID NOT PL	AY							
1/21 at North Carolina						[	DID NOT PL	AY							
1/24 Notre Dame						[	DID NOT PL	AY							
1/28 at Wake Forest						[	DID NOT PL	AY							
2/1 Florida State		1	0-0	.000	0-0	.000	0-0	.000	0-0-0	0	0	0	0	0	0
2/4 Georgia Tech						[	DID NOT PL	AY							
2/7 at Virginia						[	DID NOT PL	AY							
2/11 at Boston College		1	0-0	.000	0-0	.000	0-0	.000	0-0-0	0	0	0	0	0	0
2/14 at Svracuse							DID NOT PL		000						
2/19 North Carolina							DID NOT PL								
2/22 Wake Forest							DID NOT PL								
LILL WUNGTOTOGE						L		/ \							

# POINTS Season... ACC..... REBOUNDS Season... ACC..... ...1, vs. Coppin State (12/6/22) FG MADE Season.. ACC.....

FG ATTEMPTED Season.... .. 1 (2x), last vs. Furman (12/13/22) ACC...

**KEATTS' SINGLE-GAME BESTS** 

#### <u> 3FG MADE</u> Season..

#### **3FG ATTEMPTED**

..1, vs. Austin Peay (11/7/22) Season... ACC.....

# FT MADE Season.... ACC.....

ACC.

## FT ATTEMPTED

Season.. ACC.....

# ASSISTS

Season.. ACC.....

# STEALS

Season ACC.....

#### **BLOCKS** Season.

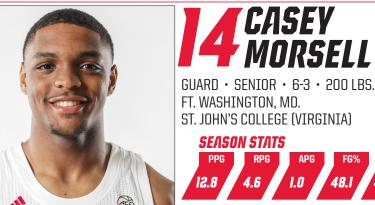
ACC. MINUTES

Season..... ACC.....

# MISCELLANEOUS CAREER STATS

Games with 10+ points
Games with 20+ points
Games with 10+ rebounds
Games with 3+ assists
Games with 2+ steals
Games with 2+ blocks
Double-Doubles
Games led NCSU in points
Games led NCSU in rebounds
Games led NCSU in assists
Games led NCSU in steals
Games led NCSU in blocks

						KEATTS	' CARE	ER STAT	<b>IS</b>									
Year	GP-GS	Min	Avg	FG-FGA	Pct	3FG-FGA	Pct	FT-FTA	Pct	Off-Def	Tot-Avg	PF-FO	Α	TO	Blk	Stl	Pts	Avg
5055-53	7-0	12	1.7	0-2	.000	0-1	.000	0-0	.000	0-1	1-0.1	2-0	0	3	0	0	0	0.0



# **NOTING MORSELL**

- Through games of Wednesday, Feb. 22 - 3rd in the ACC in three-point field goal percentage (42.6) and 8th three-point field goals per game (2.48)

- In 53 career games at UVA, only had three games with multiple three-pointers made. Has now played in 59 games in an NC State uniform and has made multiple three-pointers in 32 of 59 games with the Pack

- Scored 16 points, hitting 5 three-pointers, and added two steals and two blocks in win at Boston College on 2/11

- Scored 18 points at Virginia on 2/7, his most points scored against an ACC opponent in his career

- Grabbed a career-high 10 rebounds in win over 16th-ranked Duke on 1/4

- Scored career-high 26 points on 10-of-13 shooting and also hit a career-high 6 three-pointers in the win over FIU on 11/15

- Tied career-best with 6 three-pointers made, scoring 23 points in win over William 6 Mary on 11/29
- Opened season with 10 points and a career-high tying 3 assists and 3 steals in win over Austin Peay on 11/7

- Last season was first at NC State, after playing first two collegiate seasons at Virginia ... started 20 of 30 games and averaged 7.2 points per contest

- Scored a then career-high 22 points on 6-of-9 shooting in win over Colgate.

- Named the 2019 Gatorade Player of the Year and USA Today Player of the Year for Washington, D.C.

# 2022-23 GAME-BY-GAME STATS

Date Opponent	ST	MIN	FG-FGA	Pct.	3FG-FGA	Pct.	FT-FTA	Pct.	O-D-T	PF	Α	TO	BLK	STL	PTS
<u>11/7 Austin Peay</u>	*	25	4-9	.444	2-5	.400	0-0	.000	1-2-3	1	3	0	0	3	10
<u>11/11 Campbell</u>	*	31	2-6	.333	0-3	.000	4-6	.667	1-4-5	3	0	1	1	0	8
<u>11/15 FIU</u>	*	27	10-13	.769	6-7	.857	0-0	.000.	2-2-4	2	0	1	0	3	26
11/19 Elon	*	37	6-11	.545	3-6	.500	0-0	.000.	1-6-7	2	1	0	0	1	15
<u>11/23 vs. Kansas</u>	*	37	6-10	.600	5-8	.625	4-4	1.000	3-5-8	2	2	0	1	2	21
<u>11/24 vs. Dayton</u>	*	38	3-10	.300	2-6	.333	0-0	.000	3-3-6	2	3	1	0	2	10
<u>11/25 vs. Butler</u>	*	35	2-5	.400	1-3	.333	3-3	1.000	2-1-3	3	1	0	1	1	8
11/29 William & Mary	*	26	8-12	.667	6-9	.667	1-1	1.000	1-2-3	1	0	1	0	1	23
<u>12/2 Pitt</u>	*	39	4-8	.500	1-3	.333	0-0	.000.	1-1-2	2	1	1	0	1	9
12/6 Coppin State	*	33	3-9	.333	1-4	.250	0-0	.000.	2-3-5	3	2	0	1	2	7
<u>12/10 at Miami</u>	*	34	2-6	.333	1-4	.250	2-2	1.000	0-2-2	0	0	1	1	0	7
<u>12/13 Furman</u>	*	31	5-11	.455	4-9	.444	3-3	1.000	0-3-3	2	0	1	1	1	17
<u>12/17 vs. Vanderbilt</u>	*	36	6-10	.600	2-6	.333	1-2	.500	0-3-3	0	1	1	0	0	15
12/22 Louisville	*	30	5-9	.556	5-7	.714	0-0	.000.	2-4-6	5	0	0	1	1	15
12/30 at Clemson	*	37	5-13	.385	3-8	.375	0-0	.000.	2-5-7	4	0	1	1	1	13
<u>1/4 Duke</u>	*	35	4-10	.400	0-4	.000	0-0	.000.	4-6-10	2	0	0	1	1	8
<u>1/7 at Virginia Tech</u>	*	36	5-8	.625	2-3	.667	3-3	1.000	1-2-3	4	2	3	1	1	15
<u>1/14 Miami</u>	*	36	3-8	.375	1-5	.200	1-2	.500	0-1-1	0	2	0	0	2	8
<u>1/17 at Georgia Tech</u>	*	37	3-8	.375	2-6	.333	4-4	1.000	4-5-9	2	1	0	3	1	12
<u>1/21 at North Carolina</u>	*	37	4-8	.500	3-5	.600	1-1	1.000	0-3-3	5	0	1	0	0	12
<u>1/24 Notre Dame</u>	*	38	4-10	.400	2-6	.333	1-2	.500	1-2-3	2	1	0	0	0	11
1/28 at Wake Forest	*	40	3-9	.333	1-6	.167	0-0	.000.	0-2-2	4	0	0	2	0	7
2/1 Florida State	*	33	4-8	.500	1-2	.500	1-1	1.000	2-5-7	3	2	1	1	2	10
2/4 Georgia Tech	*	33	6-9	.667	4-7	.571	1-3	.333	1-4-5	3	1	1	1	3	17
<u>2/7 at Virginia</u>	*	38	6-11	.545	4-9	.444	2-3	.667	0-3-3	5	1	1	0	0	18
2/11 at Boston College	*	36	5-9	.556	5-8	.625	1-2	.500	1-2-3	1	1	0	2	2	16
2/14 at Syracuse	*	39	3-11	.273	1-9	.111	2-2	1.000	4-1-5	2	2	3	1	2	9
2/19 North Carolina	*	35	5-12	.417	2-6	.333	0-0	.000	2-5-7	0	1	0	1	2	12
2/22 Wake Forest	*	36	4-7	.571	2-5	.400	0-0	.000	0-4-4	3	1	1	1	1	10

**GAME NOTES** 

MORSE	ELL'S SINGLE-GAME BESTS
POINTS	
	-
REBOUNDS	
	10, vs. Duke (1/4/2
ACC	
FG MADE	
Season	
Career	
ACC	6 (3x), last at Virginia (2/7/2
FG ATTEMPTE	n
Season	
Career	
ACC	
3FG MADE	
Season	6 (2x), last vs. William & Mary (11/29/2
Career	
ACC	
	-
<b>3FG ATTEMPT</b>	<u>ED</u>
5eason	
Lareer	
AUU	9 (2X), last at Syracuse (2/14/d
FT MADE	
Season	
Career	8, vs. Colgate (11/13/a
ACC	8, vs. Colgate (11/13/a 4, at Georgia Tech (1/17/a
FT ATTEMPTE	n
Seacon	₽ 6, vs. Campbell (11//11/2
Career	10 vs. Colopia (11/11/2)
ACC	
ASSISTS	
Season	
Lareer	
ALL	2 (9x), last at Syracuse (2/14/2
STEALS	
Season	
Career	
ACC	
BLOCKS	
Season	
Career	
ACC	
MINUTES	
MINUTES Season	
Career.	
ACC	

# MISCELLANEOUS CAREER STATS

Games with 10+ points	
Games with 20+ points	4
Games with 10+ rebounds	1
Games with 3+ assists	4
Games with 2+ steals	25
Games with 2+ blocks	3
Double-Doubles	O
Games led NCSU in points	4
Games led NCSU in rebounds	5
Games led NCSU in assists	0
Games led NCSU in steals	14
Games led NCSU in blocks	7

# **MORSELL'S CAREER STATS**

Year	GP-GS	Min	Avg	FG-FGA	Pct	3FG-FGA	Pct	FT-FTA	Pct	Off-Def	Tot-Avg	PF-FO	Α	TO	Blk	Stl	Pts	Avg
2019-20 (at Virginia)	30-13	654	21.8	46-166	.277	15-85	.176	12-14	.857	8-43	51-1.7	49-0	22	26	5	18	119	4.Ō
2020-21 (at Virginia)	23-3	345	15.0	42-106	.396	10-38	.263	7-11	.636	6-25	31-1.3	24-0	14	13	6	8	101	4.4
2021-22 (at NC State)	30-20	729	23.8	72-204	.353	35-100	.350	37-56	.661	32-75	107-3.6	54-1	23	19	2	32	216	7.2
<u>2022-23 (at NC State)</u>	29-29	1005	34.7	130-270	.481	72-169	.426	35-44	.795	41-91	132-4.6	68-3	29	20	22	36	367	12.7
TOTALS	112-65	2733	24.4	290-746	.389	132-392	.337	91-125	.728	87-234	321-2.9	195-4	88	78	35	94	803	7.2

**@PACKMENSBBALL** 



ALEX NUNNALLY GUARD • SOPHOMORE • 6-2 • 180 LBS.

CARY, N.C. CARY ACADEMY



# NOTING NUNNALLY

- Made program-debut on 11/9/21 against Bucknell
- Originally signed with Division III Juniata College out of high school
- Enrolled in NC State for Fall 2021 semester
- Four-year varsity player for head coach Lason Perkins at Cary Academy
- As a senior was team captain and averaged 15.1 points, 5.0 rebounds and 2.3 assists per game

- Hit 81 three-pointers to overtake Trey Murphy III (2021 NBA First Round Draft Selection) for most single-season three-pointers in program history

# 2022-23 GAME-BY-GAME STATS

		,,,,,,,													
Date Opponent	ST	MIN	FG-FGA	Pct.	3FG-FGA	Pct.	FT-FTA	Pct.	0-D-T	PF	Α	TO	BLK	STL	PTS
<u>11/7 Austin Peay</u>		3	0-0	.000	0-0	.000	0-0	.000	0-1-1	2	0	0	0	0	0
<u>11/11 Campbell</u>						[	ID NOT PL	AY							
<u>11/15 FIU</u>		3	0-1	.000	0-1	.000	0-0	.000	0-0-0	0	0	0	0	0	0
<u>11/19 Elon</u>						[	ID NOT PL	AY							
<u>11/23 vs. Kansas</u>						0	ID NOT PL	AY							
<u>11/24 vs. Dayton</u>		1	0-0	.000	0-0	.000	0-0	.000	0-0-0	0	0	0	0	0	0
<u>11/25 vs. Butler</u>						[	ID NOT PL	AY							
11/29 William & Mary		3	0-0	.000	0-0	.000	0-0	.000	0-0-0	0	0	0	0	0	0
<u>12/2 Pitt</u>						[	ID NOT PL	AY							
<u>12/6 Coppin State</u>		1	0-0	.000	0-0	.000	0-0	.000	0-0-0	0	0	0	0	0	0
<u>12/10 at Miami</u>						[	ID NOT PL	AY							
<u>12/13 Furman</u>		1	0-0	.000	0-0	.000	0-0	.000	0-0-0	0	0	0	0	0	0
<u>12/17 vs. Vanderbilt</u>						[	ID NOT PL	AY							
12/22 Louisville						[	ID NOT PL	AY							
12/30 at Clemson						[	ID NOT PL	AY							
<u>1/4 Duke</u>		1	0-0	.000	0-0	.000	0-0	.000	0-0-0	0	0	0	0	0	0
<u>1/7 at Virginia Tech</u>						[	ID NOT PL	AY							
<u>1/14 Miami</u>						[	ID NOT PL	AY							
<u>1/17 at Georgia Tech</u>						[	ID NOT PL	AY							
1/21 at North Carolina						[	ID NOT PL	AY							
<u>1/24 Notre Dame</u>							ID NOT PL	AY							
1/28 at Wake Forest						[	ID NOT PL	AY							
2/1 Florida State		1	0-0	.000	0-0	.000	0-0	.000	0-0-0	0	0	0	0	0	0
<u>2/4 Georgia Tech</u>						[	ID NOT PL	AY							
2/7 at Virginia						[	ID NOT PL	AY							
2/11 at Boston College		1	0-0	.000	0-0	.000	0-0	.000	0-0-0	0	0	0	0	0	0
2/14 at Syracuse						[	ID NOT PL	AY							
2/19 North Carolina							ID NOT PL	AY							
2/22 Wake Forest							ID NOT PL	AY							

#### POINTS Season. Career . ACC..... REBOUNDS .1 (2x), last vs. Florida State (2/1/23) Season..... Career .... ....1 (2x), last vs. Florida State (2/1/23) **ACC** ..1, vs. Florida State (2/1/23) FG MADE Season.. Career ... ACC.. FG ATTEMPTED .1, vs. FIU (11/15/22) Season.... Career ..

NUNNALLY'S SINGLE-GAME BESTS

#### **3FG MADE**

ACC.

eason	
areer	
CC	
	••••

# **3FG ATTEMPTED** Sea Cari ACC

GATTENIPTED	
ason	1, vs. FIU (11/15/22)
reer	
0	

# FT MADE

Season.. Career ... ACC

#### FT ATTEMPTED Season....

Career ... ACC..

# ASSISTS Season....

Career
ACC
STEALS
Season
Career
ACC

#### **BLOCKS** Season

Career. ACC.

#### MINUTES

Season	
ACC	

MISCELLANEOUS CAREER STATS
Games with 10+ points0
Games with 20+ points0
Games with 10+ rebounds0
Games with 3+ assists0
Games with 2+ steals0
Games with 2+ blocks0
Double-DoublesO
Games led NCSU in points0
Games led NCSU in rebounds0
Games led NCSU in assists0
Games led NCSU in steals0
Games led NCSU in blocks 0

	NUNNALLY'S CAREER STATS																	
Year	GP-GS	Min	Avg	FG-FGA	Pct	3FG-FGA	Pct	FT-FTA	Pct	Off-Def	Tot-Avg	PF-FO	Α	TO	Blk	Stl	Pts	Avg
2021-22	6-0	5	0.9	0-0	.000	0-0	.000	0-0	.000	0-0	0-0.Ō	0-0	0	0	0	0	0	0.Ū
2022-23	9-0	15	1.7	0-1	.000	0-1	.000	0-0	.000	0-2	2-0.2	2-0	0	0	0	0	0	0.0
TOTALS	15-0	20	1.3	0-1	.000	0-1	.000	0-0	.000	0-2	2-0.1	2-0	0	0	0	0	0	0.0

# **GAME NOTES**



# **21** EBENEZER Dowuona

FORWARD • JUNIOR • 6-11 • 225 LBS. ACCRA, GHANA THE HERITAGE SCHOOL

#### SEASON STATS



# NOTING DOWUONA

- Blocked season-high five shots at Virginia on 2/7

- Made first start of season on 1/4, playing 24 minutes and scoring 4 points and grabbing 4 rebounds in win over 16th-ranked Duke on 1/4

- Played 22 minutes and scored season-high 9 points at Clemson on 12/30

- Appeared in 31 games and made 27 starts last season ... Averaged 4.1 points, 4.1 rebounds and 1.7 blocks per game ... Shot 55.9 percent from the field

- Led team with 54 blocked shots and second on the team with 63 offensive rebounds ... Ranked fourth in the ACC in blocks per game (1.74) and 14th in the league in offensive rebounding per game (2.0)

- Posted eight blocks in four overtime win over Nebraska on 12/1 which tied for the most by an ACC player in the 21-22 season and are the fourth-most in a single game in program history

- Appeared in nine games as a true freshman last season. Averaged 0.6 points and 0.9 rebounds per game

- Ranked as a four-star recruit and the No. 20 center in the 2020 class by ESPN

- Played on varsity team at The Heritage School in Newnan, Ga., since eighth grade

- Older brother, Emmanuel spent three seasons at Purdue and is now a redshirt senior at Tennessee State.

# 2022-23 GAME-BY-GAME STATS

GOGG GJ UNI'IL		<i>TIPIL</i>	JINI	,											
Date Opponent	ST	MIN	FG-FGA		3FG-FGA	Pct.	FT-FTA		O-D-T	PF	Α	TO	BLK	STL	PTS
<u>11/7 Austin Peay</u>		4	0-0	.000	0-0	.000	0-0	.000	0-1-1	0	0	0	1	0	0
<u>11/11 Campbell</u>		3	1-1	1.000	0-0	.000.	0-0	.000	0-1-1	1	0	0	0	0	2
<u>11/15 FIU</u>		3	0-3	.000	0-0	.000.	0-0	.000	2-0-2	0	0	0	0	0	0
<u>11/19 Elon</u>						[	DID NOT PL	.AY							
<u>11/23 vs. Kansas</u>						[	DID NOT PL	.AY							
<u>11/24 vs. Dayton</u>		1	0-0	.000	0-0	.000	0-0	.000	0-0-0	0	0	0	0	0	0
<u>11/25 vs. Butler</u>						[	DID NOT PL	.AY							
11/29 William & Mary		4	0-0	.000	0-0	.000.	0-0	.000	0-1-1	1	0	1	0	0	0
<u>12/2 Pitt</u>		1	0-0	.000	0-0	.000	0-0	.000	0-0-0	1	0	0	0	0	0
12/6 Coppin State		2	0-0	.000.	0-0	000	1-2	.500	0-0-0	0	0	0	0	0	1
<u>12/10 at Miami</u>		7	0-0	.000	0-0	.000	0-0	.000	0-0-0	2	1	0	0	1	0
<u>12/13 Furman</u>		8	0-1	.000.	0-0	.000	1-4	.250	2-3-5	3	0	0	0	0	1
<u>12/17 vs. Vanderbilt</u>		7	0-1	.000.	0-0	.000	0-0	.000	1-0-1	3	0	0	2	0	0
12/22 Louisville		6	1-3	.333	0-0	.000	0-0	.000	1-1-2	1	0	0	1	1	2
12/30 at Clemson		22	4-6	.667	0-0	.000	1-1	1.000	1-1-2	4	0	1	0	0	9
<u>1/4 Duke</u>	*	24	2-5	.400	0-0	.000	0-2	.000	0-4-4	2	0	0	1	0	4
<u>1/7 at Virginia Tech</u>	*	24	1-1	1.000	0-0	.000	0-0	.000	1-3-4	1	0	0	1	0	2
<u>1/14 Miami</u>	*	10	1-2	.500	0-0	.000	0-0	.000	1-0-1	3	0	0	0	0	2
<u>1/17 at Georgia Tech</u>						[	DID NOT PL	.AY							
1/21 at North Carolina		16	1-2	.500	0-0	.000	0-0	.000	0-1-1	3	0	0	1	1	2
<u>1/24 Notre Dame</u>		15	3-4	.750	0-0	.000	1-1	1.000	1-0-1	3	0	0	3	1	7
<u>1/28 at Wake Forest</u>		8	0-0	.000	0-0	.000	0-0	.000	0-0-0	0	0	0	3	0	0
2/1 Florida State		18	1-1	1.000	0-0	.000	2-4	.500	2-2-4	2	0	0	0	0	4
2/4 Georgia Tech		4	0-0	.000	0-0	.000	0-0	.000	0-0-0	1	0	0	1	0	0
2/7 at Virginia		17	0-4	.000	0-0	.000	0-0	.000	4-2-6	2	0	2	5	0	0
2/11 at Boston College		15	0-2	.000	0-0	.000	0-0	.000	0-1-1	0	0	0	0	0	0
2/14 at Syracuse		16	1-2	.500	0-0	.000.	0-0	.000	0-2-2	4	0	0	2	0	2
2/19 North Carolina		12	0-0	.000	0-0	.000	0-0	.000	2-1-3	2	0	0	0	0	0
2/22 Wake Forest		8	0-0	.000	0-0	.000	0-0	.000	0-0-0	1	0	1	0	0	0

#### POINTS 9, at Clemson (12/30/22) Season ..10 (2x), last at Duke (1/15/22) ......10. at Duke (1/15/22) Career. ACC REBOUNDS .6, at Virginia (2/7/23) Season. Career. .9 (2x), last at Duke (1/15/22) ΔCC ..9 at Duke (1/15/22) FG MADE Season. Career .. ACC. .5, at Duke (1/15/22) **FG ATTEMPTED** .6, at Clemson (12/30/22) Season... . 11, at Duke (1/15/22) . 11, at Duke (1/15/22) Career ACC. 3FG MADE Season.

DOWUONA'S SINGLE-GAME BESTS

Career ......

#### **3FG ATTEMPTED**

Season..... Career.....

ACC

A00	
Career	2, vs. Florida State (2/1/23) 4 (2x), last at Miami (12/29/21) 4, at Miami (12/29/21)

#### FT ATTEMPTED

#### ASSISTS

#### STEALS

# BLOCKS

Season	
Career	
	, vs. Boston College (2/23/22)

#### MINUTES

Career	
ACC	

# MISCELLANEOUS CAREER STATS

Games with 10+ points	2
Games with 20+ points	0
Games with 10+ rebounds	
Games with 3+ assists	0
Games with 2+ steals	2
Games with 2+ blocks	
Double-Doubles	0
Games led NCSU in points	0
Games led NCSU in rebounds	1
Games led NCSU in assists	1
Games led NCSU in steals	6
Games led NCSU in blocks	25

# DOWUONA'S CAREER STATS

	DOWDOWN 3 ONNELK SINIS																	
Year	GP-GS	Min	Avg	FG-FGA	Pct	3FG-FGA	Pct	FT-FTA	Pct	Off-Def	Tot-Avg	PF-FO	Α	TO	Blk	Stl	Pts	Avg
2020-21	9-0	48	5.3	2-8	.250	0-0	.000	1-2	.500	2-6	8-0.9	8-0	0	1	2	0	5	0.6
2021-22	31-27	759	24.5	52-93	.559	0-0	.000	24-36	.667	63-63	126-4.1	98-7	6	15	54	12	128	4.1
2022-23	25-3	255	10.2	16-38	.421	0-0	.000	6-14	.429	18-24	42-1.7	40-0	1	4	21	4	38	1.5
TOTALS	65-30	1062	16.3	70-139	.504	0-0	.000	31-52	.596	83-93	176-2.7	146-7	7	21	77	16	171	2.6

@PACKMENSBBALL

# **GAME NOTES**





# **NOTING SNELL**

- Made collegiate debut on 11/7 against Austin Peay and made three-pointer
- Attended Panther Creek High School in Cary for final two years of high school
- Averaged 12 points, four assists and two rebounds per game as a senior at Panther Creek ... Helped lead the Catamounts to a 23-8 record and to the school's first ever NCHSAA 4A State Championship game appearance ... Named First-Team All-Conference

- Son of Steve Snell, the director of operations for men's basketball at NC State, and Ann Snell ... Mother was a 2019 inductee into the

- Rio Grande Hall of Fame for her basketball career ... Cousins with NBA players Stephen and Seth Curry
- Born in New Orleans, La., but grew up all over the country, including Denver, Colo., San Jose, Calif., and Pickerington, Ohio.

#### 2022-23 GAME-BY-GAME STATS

			01/110	·		_		_			_				
Date Opponent	ST	MIN	FG-FGA		3FG-FGA		FT-FTA	Pct.	O-D-T	PF	A	TO	BLK	STL	PTS
<u>11/7 Austin Peay</u>		3	1-1	1.000	1-1	1.000	0-0	.000	0-0-0	0	0	0	0	0	3
<u>11/11 Campbell</u>						D	ID NOT PL	AY							
<u>11/15 FIU</u>		3	0-0	.000.	0-0	.000	0-0	.000	0-0-0	0	0	0	0	0	0
<u>11/19 Elon</u>						D	ID NOT PL	AY							
<u>11/23 vs. Kansas</u>						D	ID NOT PL	AY							
<u>11/24 vs. Dayton</u>		1	0-0	.000	0-0	.000	0-0	.000	0-0-0	0	0	0	0	0	0
11/25 vs. Butler						D	ID NOT PL	AY							
11/29 William & Mary		3	0-0	.000	0-0	.000	1-2	.500	0-0-0	0	0	0	0	0	1
<u>12/2</u> Pitt						D	ID NOT PL	AY							
12/6 Coppin State		1	0-0	.000	0-0	.000	0-0	.000	0-0-0	0	0	1	1	0	0
12/10 at Miami						D	ID NOT PL	AY							
12/13 Furman		1	0-0	.000	0-0	.000	0-0	.000.	1-0-1	0	0	0	0	0	0
12/17 vs. Vanderbilt						D	ID NOT PL	AY							
12/22 Louisville						D	ID NOT PL	AY							
12/30 at Clemson						D	ID NOT PL	AY							
1/4 Duke		1	0-1	.000	0-0	.000	0-0	.000	0-0-0	0	0	0	0	0	0
1/7 at Virginia Tech						D	ID NOT PL	AY							
1/14 Miami						D	ID NOT PL	AY							
1/17 at Georgia Tech						D	ID NOT PL	AY							
1/21 at North Carolina						D	ID NOT PL	AY							
1/24 Notre Dame						D	ID NOT PL	AY							
1/28 at Wake Forest						D	ID NOT PL	AY							
2/1 Florida State		1	0-1	.000	0-0	.000	0-0	.000	0-0-0	۵	0	0	0	0	0
2/4 Georgia Tech						D	ID NOT PL	AY							
2/7 at Virginia							ID NOT PL	AY							
2/11 at Boston College		1	0-0	.000	0-0	.000	0-0	.000	0-1-1	0	0	0	0	0	0
2/14 at Syracuse		-					ID NOT PL								
2/19 North Carolina							ID NOT PL								
2/22 Wake Forest							ID NOT PL								
							10 110111								

# **SNELL'S SINGLE-GAME BESTS**

**GAME NOTES** 

POINTS Season3, vs. Austin Peay (11/7/22) ACC
REBOUNDS Season1 (2x), last at Boston College (2/11/23) ACC1, at Boston College (2/11/23)
<b>FG MADE</b> Seasonl, vs. Austin Peay (11/7/22) ACC
FG ATTEMPTED Season1 (3x), last vs. Florida State (2/1/23) ACC1 (2x), vs. Florida State (2/1/23)
<u>3F6 MADE</u> Season1, vs. Austin Peay (11/7/22) ACC
<b>3FG ATTEMPTED</b> Season
FT MADE Season1, vs. William & Mary (11/29/22) ACC
FT ATTEMPTED Season
ASSISTS Season ACC
<b>STEALS</b> Season ACC
BLOCKS Season

ICKS		
son1,	vs. Coppin State (12/6/22)	

#### MINUTES

....3 (3x), last vs. William & Mary (11/29/22) .....1 (3x), last at Boston College (2/11/23) Season..... ACC.....


MISCELLANEU	us cak	EER 5	IAT5
Games with 10+ noints			

Games with 10+ points
Games with 20+ points
Games with 10+ rebounds
Games with 3+ assists
Games with 2+ steals
Games with 2+ blocks
Double-Doubles
Games led NCSU in points
Games led NCSU in rebounds
Games led NCSU in assists
Games led NCSU in steals
Games led NCSU in blocks

						SNELL'S	5 CARE	ER STAT	15									
Year	GP-GS	Min	Avg	FG-FGA	Pct	3FG-FGA	Pct	FT-FTA	Pct	Off-Def	Tot-Avg	PF-FO	А	TO	Blk	Stl	Pts	Avg
2022-23	9-0	15	1.7	1-3	.333	1-1	1.000	1-2	.500	1-1	2-0.2	0-0	0	1	1	0	4	0.4

# GAME NOTES

# GAME 30: CLEMSON



# **23** GREG GANTT

FORWARD • REDSHIRT JUNIOR • 6-8 • 215 LBS. FAYETTEVILLE, N.C.

TRINITY CHRISTIAN SCHOOL (PROVIDENCE)

#### SEASON STATS



# NOTING GANTT

- Made first start of NC State career in win over 16th-ranked Duke on 1/4 ... was first start since 3/10/21 when he was at Providence
- Played 30 minutes, scoring four points, grabbing 5 rebounds and tied career-highs with 3 steals and 2 blocks - In seven starts is averaging 2.0 points, 6.0 rebounds (1.9 offensive rebounds) and 0.9 steals per game.
- Grabbed career-high 10 rebounds in win at Wake Forest on 1/28
- Tied then career-high with 9 rebounds in win at Virginia Tech on 1/4
- Scored first points in an NC State uniform on jumper vs. William & Mary on 11/29
- Made NC State debut on 11/15 vs. FIU, grabbed 3 rebounds and had an assist in 12 minutes of action
- Was on roster last season, but was injured and did not play in any games for NC State
- Transfer from Providence after playing freshman and sophomore seasons there
- Appeared in 26 games, making seven starts at Providence last season. Averaged 4.0 points, 3.1 rebounds and 1.7 assists per game.
- Made 5 starts and played in 27 games as a true freshman at Providence. Averaged 2.6 points and 2.3 assists per game.

# 2022-23 GAME-BY-GAME STATS

Date Opponent	ST	MIN	FG-FGA	Pct.	3FG-FGA		FT-FTA		0-D-T	PF	A	TO	BLK	STL	PTS
<u>11/7 Austin Peay</u>							DID NOT PL								
<u>11/11 Campbell</u>		12	0.0	.000	0.0		DID NOT PL		0.0.0	0	1	1	0	Π	
<u>11/15 FIU</u> 11/19 Elon		12	0-0	.000	0-0	.000	<u>O-O</u> DID NOT PL	.000	0-3-3	0	1	1	0	U	0
11/19 Elun 11/23 vs. Kansas							DID NOT PL								
11/23 vs. Kansas 11/24 vs. Dayton							DID NOT PL								
11/25 vs. Butler							DID NOT PL								
11/29 William & Marv		9	1-4	.250	0-1	.000	0-0 0-0	.000	1-2-3	1	Π	0	0	0	2
12/2 Pitt		<u> </u>	<u>1-4</u> 1-1	1.000	<u> </u>	1.000		.000	2-2-4	3	1	2	0	1	<u> </u>
12/6 Coppin State		14	11	1.000	11		DID NOT PL			J	1	L	U	1	J
12/10 at Miami		14	0-0	.000	0-0	.000	0-0	.000	0-4-4	3	0	2	1	0	0
12/13 Furman		12	0-2	.000	0-0	.000	0-0	.000	1-1-2	1	1	0	0	1	0
12/17 vs. Vanderbilt		16	01	.000	00		DID NOT PL		116	1	1	0			
12/22 Louisville							DID NOT PL								
12/30 at Clemson							DID NOT PL								
1/4 Duke	*	30	2-4	.500	0-2	.000	0-0	.000	2-3-5	2	1	0	2	3	4
1/7 at Virginia Tech	*	37	0-2	.000	0-2	.000	1-2	.500	4-5-9	4	1	1	1	2	1
1/14 Miami	*	24	3-5	.600	0-0	.000	1-1	1.000	1-5-6	2	0	0	1	1	7
1/17 at Georgia Tech	*	20	1-1	1.000	0-0	.000	0-0	.000	2-3-5	5	0	1	1	1	2
1/21 at North Carolina	*	21	0-1	.000	0-0	.000	0-0	.000	0-5-5	3	0	1	0	1	0
1/24 Notre Dame	*	10	0-1	.000	0-0	.000	0-0	.000	1-1-2	2	0	0	0	0	0
1/28 at Wake Forest	*	26	0-2	.000	0-0	.000	0-0	.000	3-7-10	3	1	1	1	0	0
<u>2/1 Florida State</u>	*	27	2-5	.400	1-1	1.000	0-0	.000	3-3-6	1	0	1	0	3	5
2/4 Georgia Tech	*	15	2-5	.400	0-0	.000	1-2	.500	2-2-4	2	0	0	1	1	5
<u>2/7 at Virginia</u>	*	23	0-1	.000	0-0	.000	0-0	.000	1-8-9	3	0	0	1	1	0
2/11 at Boston College	*	19	1-1	1.000	0-0	.000	0-0	.000	0-4-4	4	0	0	0	2	2
2/14 at Syracuse	*	4	0-0	.000	0-0	.000	0-0	.000	1-2-3	0	0	1	0	0	0
2/19 North Carolina	*	8	0-0	.000	0-0	.000	0-0	.000	0-2-2	0	0	0	0	0	0
2/22 Wake Forest	*	12	1-1	1.000	0-0	.000	0-0	.000	2-1-3	2	0	0	1	0	2

#### 

GANTT'S SINGLE-GAME BESTS

 REBOUNDS
 10, at Wake Forest (1/28/23)

 Career
 10, at Wake Forest (1/28/23)

 Conference
 10, at Wake Forest (1/28/23)

# FG MADE

#### FG ATTEMPTED

FU ATTEINIPTED	
	last vs. Georgia Tech (2/4/23)
Career	
	8, vs. DePaul (12/27/20)

#### 3FG MADE

Season1 (a	2x), last vs. Florida State (2/1/23)
Career	
Conference	

#### **3FG ATTEMPTED**

 Season
 2 (2x), last at Virginia Tech (1/7/23)

 Career
 4, at Creighton (1/18/20)

 Conference
 4, at Creighton (1/18/20)

#### FT MADE

#### FT ATTEMPTED

 Season
 2 (2x), last vs. Georgia Tech (2/4/23)

 Career
 6, at Seton Hall (1/22/20)

 Conference
 6, at Seton Hall (1/22/20)

#### ASSISTS

#### STEALS

#### BLOCKS Season.....

Career	2 (3x), last vs. Duke (1/4/23)
	2 (3x), last vs. Duke (1/4/23)

2 vs. Duke (1/4/23)

# MINUTES

Season	
Career	
Conference	

# MISCELLANEOUS CAREER STATS

Games with 10+ points	0
Games with 20+ points	0
Games with 10+ rebounds	1
Games with 3+ assists	6
Games with 2+ steals	11
Games with 2+ blocks	3
Double-Doubles	0
Games led NCSU in points	0
Games led NCSU in rebounds	3
Games led NCSU in assists	0
Games led NCSU in steals	3
Games led NCSU in blocks	1

#### GANTT'S CAREER STATS 3FG-FGA Off-Def GP-GS Min FG-FGA Pct Pct FT-FTA Pct Tot-Avg PF-FO TO Blk Stl Pts Year Avg А Avg 2019-20 (at Providence) 27-5 335 12.4 25-58 .431 6-20 .300 13-19 .684 26-36 62-2.3 46-0 9 20 7 19 69 2.6 2020-21 (at Providence) 26-7 557 21.4 39-94 .315 8-35 .229 18-26 .692 21-60 81-3.1 57-2 43 26 8 16 104 4.0 2021-22 (at NC State) DID NOT PLAY 2022-23 (at NC State) 337 14-36 .286 3-5 89-4.7 19-14 17.7 .389 2-7 .600 26-63 40-1 5 10 33 10 17 232-3.2 206 72-26 1229 78-188 16-62 .258 34-50 .680 73-159 143-3 57 56 25 52 2.9 Totals 17.1 .415

@PACKMENSBBALL



**PREASE AND A CONTRACT OF A CO** 

# NOTING ROSS

- Posted career-highs in points (17) and rebounds (9) in win over #16 Miami on 1/14

- Scored 16 points, grabbed 7 rebounds and had team-high two blocks in win over Georgia Tech on 2/4
- Scored a then career-high 8 points on 3-3 FG, 2-2 FT in win over Coppin State on 12/6
- Blocked a career-best 3 shots in win over FIU on 11/15
- Scored a then career-high 6 points and added 1 block and 1 steal in season-opener vs. Austin Peay on 11/7

- Appeared in 14 games last season ... Had season cut short with a fractured right ankle in the middle of January ... Averaged 1.6 points and 1.6 rebounds per game

- Had played double-digit minutes in four of the last 6 games prior to season-ending injury

- Played season-high 18 minutes and scored four points, grabbed five rebounds and had season-high two blocks in win at Louisville on 1/12.

- Consensus four-star recruit in Class of 2021

- Ranked as the No. 58 overall recruit in the nation by 247Sports No. 68 by ESPN and No. 87 by Rivals

- Averaged 17.9 points, 10.3 rebounds and 2.7 blocks per game as a senior

- Led Santa Fe high school to a 20-6 record and state runner-up finish in Florida High School Athletic Association Class 4A

## 2022-23 GAME-BY-GAME STATS

Date Opponent	ST	MIN	FG-FGA	Pct.	3FG-FGA	Pct.	FT-FTA	Pct.	O-D-T	PF	Α	TO	BLK	STL	PTS
<u>11/7 Austin Peay</u>		12	3-5	.600	0-1	.000.	0-0	.000.	0-1-1	4	0	2	1	1	6
<u>11/11 Campbell</u>		8	1-1	1.000	0-0	.000.	0-2	.000.	0-2-2	2	0	1	0	0	2
<u>11/15 FIU</u>		18	2-3	.667	0-1	.000.	0-1	.000.	0-4-4	2	0	0	3	0	4
<u>11/19 Elon</u>		2	0-2	.000	0-1	.000	2-2	1.000	0-0-0	0	0	0	0	0	2
<u>11/23 vs. Kansas</u>		7	0-1	.000	0-1	.000.	0-0	.000.	0-0-0	1	0	0	0	0	0
<u>11/24 vs. Dayton</u>		5	0-0	.000	0-0	.000	1-2	.500	1-0-1	1	1	0	0	0	1
<u>11/25 vs. Butler</u>		14	1-2	.500	0-1	.000	0-0	.000	1-2-3	0	0	1	2	1	2
11/29 William & Mary		11	0-2	.000	0-1	.000.	2-3	.667	1-0-1	1	0	2	2	1	2
<u>12/2 Pitt</u>		4	1-2	.500	0-0	.000	1-1	1.000	0-0-0	1	0	0	0	0	3
<u>12/6 Coppin State</u>		11	3-3	1.000	0-0	.000.	2-2	1.000	0-1-1	2	0	0	2	1	8
<u>12/10 at Miami</u>		17	1-5	.200	0-1	.000	0-2	.000	1-4-5	3	1	2	0	0	2
<u>12/13 Furman</u>		12	0-1	.000	0-0	.000	0-0	.000	1-2-3	1	0	1	2	1	0
<u>12/17 vs. Vanderbilt</u>		12	1-3	.333	0-1	.000.	0-0	.000.	1-2-3	4	0	1	0	0	2
<u>12/22 Louisville</u>		4	0-2	.000	0-2	.000	0-0	.000	0-1-1	0	0	0	0	0	0
12/30 at Clemson		7	1-1	1.000	1-1	1.000	0-0	.000	0-1-1	2	0	0	0	1	3
<u>1/4 Duke</u>		5	0-0	.000	0-0	.000	0-0	.000	0-2-2	5	0	0	0	0	0
<u>1/7 at Virginia Tech</u>		3	0-1	.000	0-1	.000	0-0	.000	0-0-0	0	0	0	0	0	0
<u>1/14 Miami</u>		22	8-10	.800	0-0	.000.	1-5	.200	6-3-9	1	0	0	0	1	17
<u>1/17 at Georgia Tech</u>		16	3-3	1.000	1-1	1.000	1-2	.500	0-2-2	5	3	0	0	2	8
1/21 at North Carolina		19	2-4	.500	1-2	.500	2-2	1.000	1-3-4	3	1	2	1	1	7
1/24 Notre Dame		16	3-6	.500	0-0	.000	0-1	.000	1-2-3	4	1	0	1	0	6
1/28 at Wake Forest		14	1-2	.500	0-0	.000	1-2	.500	3-3-6	1	0	0	2	0	3
2/1 Florida State		15	1-3	.333	0-0	.000.	2-2	1.000	1-1-2	1	0	1	1	0	4
<u>2/4 Georgia Tech</u>		23	4-8	.500	1-1	1.000	7-7	1.000	4-3-7	1	0	1	2	0	16
2/7 at Virginia		19	0-1	.000	0-0	.000.	0-0	.000	1-2-3	3	0	1	1	1	0
2/11 at Boston College		11	2-3	.667	0-1	.000	1-2	.500	0-1-1	3	0	0	2	0	5
2/14 at Syracuse		5	1-2	.500	0-0	.000	0-0	.000	0-1-1	0	0	0	0	0	2
2/19 North Carolina		10	0-1	.000	0-0	.000.	0-2	.000.	0-3-3	3	1	0	2	1	0
2/22 Wake Forest		16	1-1	1.000	0-0	.000	1-2	.500	1-3-4	1	1	0	2	1	3

 ROSS' SINGLE-GAME BESTS

 POINTS
 Season
 17, vs. Miami (1/14/23)

 Career
 17, vs. Miami (1/14/23)

 ACC
 17, vs. Miami (1/14/23)

 REBOUNDS
 9, vs. Miami (1/14/23)

 Career
 9, vs. Miami (1/14/23)

 FG MADE

 Season
 8, vs. Miami (1/14/23)

 Career
 8, vs. Miami (1/14/23)

 ACC
 8, vs. Miami (1/14/23)

#### FG ATTEMPTED

FU ATTEIVIPTED	
Season	

#### <u> 3FG MADE</u>

Season	l (4x),	last vs.	Georgia	Tech (2/4/2	3)
Career					
ACC	l (4x),	last vs.	Georgia	Tech (2/4/2	3)

#### **3FG ATTEMPTED**

FT MADE	
ACC	2, at North Carolina (1/21/23)
Career	2. at North Carolina (1/21/23)
Season	2. at North Carolina (1/21/23)

Season	VS.	Georgia	Tech	(2/4/23)
Career7	VS.	Georgia	Tech	(2/4/23)
ACC7	VS.	Georgia	Tech	(2/4/23)

#### FT ATTEMPTED

ASSISTS	
	7, vs. Georgia Tech (2/4/23)
	7, vs. Georgia Tech (2/4/23)
Season	7, vs. Georgia Tech (2/4/23)

STEALS	- 0
Career	
Season	3. at Georgia Tech [1/1//23]

5eason	
Career	2. at Georgia Tech (1/17/23)
ACC	2, at Georgia Tech (1/17/23)

BLOCKS	
Season	3, vs. FIU (11/15/22)
Career	3, vs. FIU (11/15/22)
ACC2 (5x), last vs.	

MINUTES	
Season	23, vs. Georgia Tech (2/4/23)
Career	23, vs. Georgia Tech (2/4/23)
	23, vs. Georgia Tech (2/4/23)

Games with 10+ points	2
Games with 20+ points	O
Games with 10+ rebounds	
Games with 3+ assists	1
Games with 2+ steals	1
Games with 2+ blocks	9
Double-Doubles	O
Games led NCSU in points	O
Games led NCSU in rebounds	1
Games led NCSU in assists	O
Games led NCSU in steals	3
Games led NCSU in blocks	12

						ROSS'	CAREL	R STAT	5									
Year	GP-GS	Min	Avg	FG-FGA	Pct	3FG-FGA	Pct	FT-FTA	Pct	Off-Def	Tot-Avg	PF-FO	Α	TO	Blk	Stl	Pts	Avg
2021-22	14-0	99	7.1	9-19	.474	0-4	.000	5-10	.500	11-12	23-1.6	15-0	0	5	6	3	23	1.6
2022-23	29-0	341	11.8	40-78	.513	4-17	.235	24-42	.571	24-50	74-2.6	55-2	9	15	26	13	108	3.7
TOTALS	43-0	440	10.2	49-97	.505	4-21	.190	29-52	.558	35-62	97-2.3	70-2	9	20	32	16	131	3.0

# **GAME NOTES**



**300 BURNS** FORWARD • GRADUATE • 6-9 • 275 LBS. ROCK HILL, S.C. YORK PREPARATORY ACADEMY

#### SEASON STATS



# NOTING BURNS

- Through games of Wednesday, Feb. 22, ranks 3rd in the ACC in field goal percentage at 57.4%
- In 19 games since Dusan Mahorcic was hurt, is averaging 15.6 points per game on 58.7% shooting and 5.7 rebounds per game
- Posted his second double-double of the season with 18 points and 10 rebounds in win over Boston College on 2/11
- Scored career-high 31 points in win at Wake Forest on 1/28 ... Scored 23 of his 31 points in the second half ... Tied career-high with two steals ... 14 made field goals were a career-best and are tied for the most by an ACC player this season
- Passed out a career-high seven assists along with scoring 13 points and grabbing nine rebounds in win over #16 Miami on 1/14
- Tied season-high with 18 points and had a career-high 4 blocks in win over 16th-ranked Duke on 1/4.
- Scored 14 of his season-high 18 points in second half of win over Vanderbilt on 12/17 ... Added team-high 9 rebounds

- Scored a then season-high 16 points and grabbed team-best eight rebounds vs. Miami on 12/10 ... Miami game was 101st career-game and in the game against the Hurricanes played a career-high 31 minutes.

- Made NC State debut on 11/7 against Austin Peay and had 10 points (5-5 FGs) and 10 rebounds for his second career double-double
- Transferred to NC State in summer ... has two years of eligibility remaining
- Named Big South Conference Player of the Year last season at Winthrop

- Big South All-Conference First Team ... Voted to the NABC All-District First Team ... Named to the 2021-22 Lou Henson Player of the Year Mid-Season Watchlist

- Set career-highs in points per game (15.0), rebounds per game (4.5), and field goal percentage (.626)
- Led Big South in field goal percentage and was sixth in points per game

- .626 field goal percentage ranked 9th in the NCAA

## 2022-23 GAME-BY-GAME STATS

LULL LJ UNIIL		JTITL	JINI												
Date Opponent	ST	MIN	FG-FGA	Pct.	3FG-FGA	Pct.	FT-FTA	Pct.	0-D-T	PF	Α	TO	BLK	STL	PTS
<u>11/7 Austin Peay</u>		18	5-5	1.000	0-0	.000.	0-0	.000.	2-8-10	1	0	2	1	1	10
<u>11/11 Campbell</u>		18	5-5	1.000	0-0	.000	0-0	.000.	0-2-2	3	2	4	2	1	4
<u>11/15 FIU</u>		16	0-3	.000	0-0	.000	3-4	.750	1-3-4	4	1	2	0	0	3
<u>11/19 Elon</u>		17	1-5	.200	0-0	.000	2-2	1.000	0-0-0	2	1	1	0	0	4
<u>11/23 vs. Kansas</u>		16	3-7	.429	0-0	.000	2-4	.500	1-4-5	3	0	1	0	1	8
<u>11/24 vs. Dayton</u>		14	5-7	.714	0-0	.000	0-0	.000	1-1-2	1	1	0	0	0	10
<u>11/25 vs. Butler</u>		17	6-11	.545	0-0	.000	2-4	.500	2-1-3	0	1	1	0	0	14
11/29 William & Mary	*	13	1-4	.250	0-0	.000	0-0	.000	3-0-3	2	1	1	1	2	2
<u>12/2 Pitt</u>		22	5-10	.500	0-0	.000	3-6	.500	3-3-6	2	0	2	0	0	13
<u>12/6 Coppin State</u>		15	3-5	.600	0-0	.000	0-0	.000	1-2-3	4	2	1	2	0	6
<u>12/10 at Miami</u>	*	31	8-16	.500	0-0	.000	0-0	.000	4-4-8	3	2	0	2	1	16
<u>12/13 Furman</u>	*	17	3-3	1.000	0-0	.000	1-1	1.000	1-4-5	1	2	0	0	2	7
<u>12/17 vs. Vanderbilt</u>	*	27	6-9	.667	0-0	.000	6-6	1.000	6-3-9	3	3	2	1	0	18
12/22 Louisville	*	34	8-10	.800	0-0	.000	1-2	.500	3-2-5	3	1	3	1	1	17
12/30 at Clemson	*	18	2-5	.400	0-0	.000	1-2	.500	1-5-6	5	0	3	1	1	5
<u>1/4 Duke</u>		16	7-10	.700	0-0	.000	4-8	.500	1-0-1	4	1	2	4	0	18
<u>1/7 at Virginia Tech</u>		16	5-11	.455	0-0	.000	0-0	.000.	1-2-3	4	1	4	0	0	10
<u>1/14 Miami</u>		34	6-13	.462	0-0	.000	1-1	1.000	5-4-9	3	7	2	2	1	13
<u>1/17 at Georgia Tech</u>	*	35	5-10	.500	0-0	.000	0-1	.000.	1-5-6	3	3	5	1	1	10
1/21 at North Carolina	*	25	8-13	.615	0-0	.000	2-2	1.000	0-3-3	4	0	1	1	1	18
<u>1/24 Notre Dame</u>	*	25	7-15	.467	0-0	.000	0-0	.000	2-2-4	2	3	0	0	1	14
1/28 at Wake Forest	*	33	14-26	.538	0-0	.000	3-8	.375	2-7-9	4	1	2	2	2	31
<u>2/1 Florida State</u>	*	19	5-6	.833	0-0	.000	5-5	1.000	3-1-4	4	3	0	0	1	15
<u>2/4 Georgia Tech</u>	*	36	11-21	.524	0-0	.000	2-3	.667	2-6-8	1	2	1	0	0	24
2/7 at Virginia	*	21	4-6	.667	0-0	.000	0-0	.000	3-3-6	4	1	6	1	0	8
2/11 at Boston College	*	24	9-15	.600	0-0	.000	0-0	.000	4-6-10	3	1	1	0	1	18
2/14 at Syracuse	*	24	7-10	.700	0-0	.000	1-3	.333	1-2-3	5	4	4	1	0	15
2/19 North Carolina	*	25	9-15	.600	0-0	.000	0-0	.000	1-2-3	4	1	0	1	1	18

BURNS' SINGLE-GAME BESTS

GAME NOTES

# POINTS Season 31, at Wake Forest (1/28/23) Career 31, at Wake Forest (1/28/23) Conference 31, at Wake Forest (1/28/23)

#### REBOUNDS

FG MADE	
Season	. 14, at Wake Forest (1/28/23)
Career	14, at Wake Forest (1/28/23)
Conference	14, at Wake Forest (1/28/23)

#### FG ATTEMPTED

Season	.26, at Wake Forest (1/28/23)
Career	.26. at Wake Forest (1/28/23)
Conference	

#### 3FG MADE

Season	
Coroor	
Conference	

#### **3FG ATTEMPTED**

JE92011	
Career	1 (6x), last vs. Hartford (12/1/21)
Conference	1, at Gardner-Webb (2/13/20)

#### FT MADE

 Season
 6, vs. Vanderbilt (12/17/22)

 Career
 7, at Elon (12/15/21)

 Conference
 6 (2x), last vs. High Point (3/1/21)

#### FT ATTEMPTED

Season 8	3 (2x), last at Wake Forest (1/28/23)
Career	11, at Elon (12/15/21)

#### 

Career	7. v	s.	Miami	(1/14/2	23)
Conference					

#### STEALS

 Season
 2 (4x), last vs. Wake Forest (2/22/23)

 Career
 2 (13x), last vs. Wake Forest (2/22/23)

 Conference
 2 (8x), last vs. Wake Forest (2/22/23)

BLOCKS Season	// vo Duko (1////22)
Career	
Conference	4, vs. Duke (1/4/23)

#### MINUTES

Season	
Career	36, vs. Georgia Tech (2/4/23)
Conference	36, vs. Georgia Tech (2/4/23)

# MISCELLANEOUS CAREER STATS

Games with 10+ points	71
Games with 20+ points	14
Games with 10+ rebounds	3
Games with 3+ assists	13
Games with 2+ steals	12
Games with 2+ blocks	14
Double-Doubles	
Games led NCSU in points	6
Games led NCSU in rebounds	6
Games led NCSU in assists	2
Games led NCSU in steals	4
Games led NCSU in blocks	8

#### BURNS' CAREER STATS

Year	GP-GS	Min	Avg	FG-FGA	Pct	3FG-FGA	Pct	FT-FTA	Pct	Off-Def	Tot-Avg	PF-FO	А	TO	Blk	Stl	Pts	Avg
2019-20 (at Winthrop)	33-16	576	17.5	175-300	.583	0-3	.000	44-77	.571	55-80	135-4.1	81-3	41	76	23	17	394	11.9
2020-21 (at Winthrop)	25-24	394	15.8	114-196	.582	0-1	.000	25-41	.610	29-55	84-3.4	51-1	14	25	12	15	253	10.1
2021-22 (at Winthrop)	32-27	668	20.9	214-342	.626	0-5	.000	53-82	.646	48-95	143-4.5	94-5	34	65	12	15	481	15.0
2022-23 (at NC State)	29-16	658	22.7	163-284	.574	0-0	.000	44-69	.638	55-91	146-5.0	82-2	46	53	24	21	370	12.8
TOTALS	119-83	2296	19.3	666-1122	.594	0-6	.000	161-262	.615	187-315	502-4.3	308-11	134	217	71	66	1498	12.6

**@PACKMENSBBALL** 



# 2022-23 NC State Men's Basketball **Combined Team Statistics** All games

Game Records				Score by Periods					
Record	Overall	Home	Away	Neutral	Team	1st	2nd	ОТ	тот
ALL GAMES	22-7	15-1	4-5	3-1	NC State	1117	1164	10	2291
CONFERENCE	12-6	8-1	4-5	0-0					
NON-CONFERENCE	10-1	7-0	0-0	3-1	Opponents	923	1081	8	2012

	Diaman				Tota		3-Poi	nt	F-Thr	ow		Reb	ounds									
NO.	Player	GP-GS	MIN	AVG	FG-FGA	FG%	3FG-3FGA	3FG%	FT-FTA	FT%	OFF	DEF	тот	AVG	PF	DQ	Α	то	BLK	STL	PTS	AVG
0	SMITH, Terquavion	29-29	983:01	33.9	175-465	.376	81-242	.335	88-126	.698	21	79	100	3.4	68	1	128	66	12	46	519	17.9
1	JOINER, Jarkel	29-29	1035:57	35.7	171-390	.438	49-141	.348	102-121	.843	24	111	135	4.7	44	0	103	44	3	39	493	17.0
30	BURNS JR., D.J.	29-17	658:34	22.7	163-284	.574	0-0	.000	44-69	.638	55	91	146	5.0	82	2	46	53	24	21	370	12.8
14	MORSELL, Casey	29-29	1006:34	34.7	130-270	.481	72-169	.426	35-44	.795	41	91	132	4.6	68	3	29	20	22	36	367	12.7
5	CLARK, Jack	19-15	505:29	26.6	63-149	.423	24-81	.296	20-24	.833	38	95	133	7.0	39	1	32	9	9	33	170	8.9
11	MAHORCIC, Dusan	10-9	209:03	20.9	36-56	.643	0-0	.000	15-26	.577	26	40	66	6.6	19	0	12	12	7	6	87	8.7
24	ROSS, Ernest	29-0	340:52	11.8	40-78	.513	4-17	.235	24-42	.571	24	50	74	2.6	55	2	9	15	26	13	108	3.7
4	THOMAS, LJ	26-0	261:30	10.1	26-55	.473	9-19	.474	8-9	.889	18	42	60	2.3	29	0	16	12	3	13	69	2.7
23	GANTT, Greg	19-14	337:42	17.8	14-36	.389	2-7	.286	3-5	.600	26	63	89	4.7	40	1	5	10	10	17	33	1.7
21	DOWUONA, Ebenezer	25-3	252:42	10.1	16-38	.421	0-0	.000	6-14	.429	18	24	42	1.7	40	0	1	5	21	4	38	1.5
10	PASS, Breon	25-0	176:58	7.1	11-33	.333	3-15	.200	5-5	1.000	3	18	21	0.8	13	1	8	14	1	10	30	1.2
22	SNELL, Jordan	9-0	14:28	1.6	1-3	.333	1-1	1.000	1-2	.500	1	1	2	0.2	0	0	0	1	1	0	4	0.4
12	GRAHAM, Chase	9-0	15:22	1.7	1-6	.167	1-6	.167	0-0	.000	0	3	3	0.3	0	0	0	3	1	2	3	0.3
20	NUNNALLY, Alex	9-0	14:28	1.6	0-1	.000	0-1	.000	0-0	.000	0	2	2	0.2	2	0	0	0	0	0	0	0.0
13	KEATTS, KJ	8-0	12:20	1.5	0-2	.000	0-1	.000	0-0	.000	0	1	1	0.1	2	0	0	3	0	0	0	0.0
Теа	am										41	36	77					11				
Tot	tal	29	5825		847-1866	.454	246-700	.351	351-487	.721	336	747	1083	37.3	501	11	389	278	140	240	2291	79.0
Op	ponents	29	5825		722-1653	.437	170-542	.314	398-552	.721	266	741	1007	34.7	463	9	332	395	80	153	2012	69.4

# **Team Statistics**

	NCSU	OPP	Date	Opponent		Score	Att.
Scoring	2291	2012	11/07/2022	Austin Peay	W	99-50	11109
Points per game	79.0	69.4	11/11/2022	Campbell	W	73-67	12977
Scoring margin	+9.6	-	11/15/2022	FIU	W	107-74	9543
Field goals-att	847-1866	722-1653	11/19/2022	Elon	W	74-63	11351
Field goal pct	.454	.437	11/23/2022	vs Kansas	L	74-80	1275
3 point fg-att	246-700	170-542	11/24/2022	vs Dayton	W	76-64	613
3-point FG pct	.351	.314	11/25/2022	vs Butler	w	76-61	385
3-pt FG made per game	8.5	5.9	11/29/2022	William & Mary	W	85-64	10029
Free throws-att	351-487	398-552	12/02/2022	Pittsburgh	L	60-68	12798
Free throw pct	.721	.721	12/06/2022	Coppin St.	W	94-72	5500
F-Throws made per game	12.1	13.7	12/10/2022	at Miami (FL)	L	73-80	4880
Rebounds	1083	1007	12/13/2022	Furman	w	92-73	9996
Rebounds per game	37.3	34.7	12/17/2022	vs Vanderbilt	w	70-66	5578
Rebounding margin	+2.6	-	12/22/2022	Louisville	W	76-64	12446
Assists	389	332	12/30/2022	at Clemson	L	64-78	5969
Assists per game	13.4	11.4	01/04/2023	Duke	W	84-60	15188
Turnovers	278	395	01/07/2023	at Virginia Tech	W	73-69	8925
Turnovers per game	9.6	13.6	01/14/2023	Miami (FL)	Wot	83-81	16819
Turnover margin	+4.0	-	01/17/2023	at Georgia Tech	W	78-66	4242
Assist/turnover ratio	1.4	0.8	01/21/2023	at North Carolina	L	69-80	21750
Steals	240	153	01/24/2023	Notre Dame	W	85-82	15144
Steals per game	8.3	5.3	01/28/2023	at Wake Forest	W	79-77	11092
Blocks	140	80	02/01/2023	Florida St.	W	94-66	12206
Blocks per game	4.8	2.8	02/04/2023	Georgia Tech	W	72-64	15473
Winning streak	4.8	2.0	02/07/2023	at Virginia	L	50-63	14070
5		-	02/11/2023	at Boston College	W	92-62	6764
Home win streak	10	-	02/14/2023	at Syracuse	L	72-75	18957
Attendance	205807	96649	02/19/2023	North Carolina	W	77-69	19500
Home games-Avg/Game Neutral site-Avg/Game	16-12863	9-10739 4-1963	02/22/2023	Wake Forest	W	90-74	15728





# 2022-23 NC State Men's Basketball Combined Team Statistics In Conference games

Game Records				_ Score by Periods						
Record	Overall	Home	Away	Neutral	Team	1st	2nd	ОТ	тот	
ALL GAMES	12-6	8-1	4-5	0-0	NC State	659	702	10	1371	
CONFERENCE	12-6	8-1	4-5	0-0	NC State				-	
NON-CONFERENCE	0-0	0-0	0-0	0-0	Opponents	589	681	8	1278	

#### Team Box Score

No	Diawar			Total		3-Point		F-Throw		Rebounds												
NO.	Player	GP-GS	MIN	AVG	FG-FGA	FG%	3FG-3FGA	3FG%	FT-FTA	FT%	OFF	DEF	тот	AVG	PF	DQ	Α	то	BLK	STL	PTS	AVG
0	SMITH, Terquavion	18-18	614:31	34.1	105-296	.355	48-149	.322	59-84	.702	13	47	60	3.3	38	0	68	34	6	23	317	17.6
1	JOINER, Jarkel	18-18	671:00	37.3	107-262	.408	33-103	.320	57-63	.905	17	73	90	5.0	27	0	65	25	1	23	304	16.9
30	BURNS JR., D.J.	18-14	470:35	26.1	128-223	.574	0-0	.000	28-48	.583	37	63	100	5.6	58	2	32	38	17	14	284	15.8
14	MORSELL, Casey	18-18	650:35	36.1	75-164	.457	40-103	.388	19-25	.760	25	57	82	4.6	47	3	16	14	17	20	209	11.6
11	MAHORCIC, Dusan	1-1	13:23	13.4	3-4	.750	0-0	.000	3-6	.500	1	2	3	3.0	3	0	1	1	0	1	9	9.0
5	CLARK, Jack	8-4	187:10	23.4	21-55	.382	9-30	.300	9-10	.900	20	38	58	7.3	18	1	16	1	2	8	60	7.5
24	ROSS, Ernest	18-0	226:00	12.6	29-55	.527	4-10	.400	17-30	.567	19	35	54	3.0	37	2	8	7	14	8	79	4.4
21	DOWUONA, Ebenezer	17-3	220:06	12.9	15-32	.469	0-0	.000	4-8	.500	13	18	31	1.8	32	0	1	4	18	4	34	2.0
4	THOMAS, LJ	17-0	177:46	10.5	13-32	.406	4-12	.333	4-5	.800	9	28	37	2.2	19	0	9	8	2	8	34	2.0
23	GANTT, Greg	16-14	304:42	19.0	13-30	.433	2-6	.333	3-5	.600	24	57	81	5.1	38	1	3	9	10	16	31	1.9
10	PASS, Breon	15-0	77:35	5.2	3-12	.250	2-7	.286	2-2	1.000	1	12	13	0.9	6	0	1	3	1	3	10	0.7
22	SNELL, Jordan	3-0	02:54	1.0	0-2	.000	0-0	.000	0-0	.000	0	1	1	0.3	0	0	0	0	0	0	0	0.0
20	NUNNALLY, Alex	3-0	02:54	1.0	0-0	.000	0-0	.000	0-0	.000	0	1	1	0.3	0	0	0	0	0	0	0	0.0
12	GRAHAM, Chase	3-0	02:54	1.0	0-0	.000	0-0	.000	0-0	.000	0	0	0	0.0	0	0	0	1	0	0	0	0.0
13	KEATTS, KJ	3-0	02:54	1.0	0-0	.000	0-0	.000	0-0	.000	0	0	0	0.0	0	0	0	0	0	0	0	0.0
Теа	im		-								29	19	48					3				
Tot	tal	18	3625		512-1167	.439	142-420	.338	205-286	.717	208	451	659	36.6	323	9	220	148	88	128	1371	76.2
Opponents		18	3625		452-1013	.446	101-321	.315	273-362	.754	159	481	640	35.6	282	5	200	222	58	80	1278	71.0

#### **Team Statistics**

	NCSU	OPP
Scoring	1371	1278
Points per game	76.2	71.0
Scoring margin	+5.2	-
Field goals-att	512-1167	452-1013
Field goal pct	.439	.446
3 point fg-att	142-420	101-321
3-point FG pct	.338	.315
3-pt FG made per game	7.9	5.6
Free throws-att	205-286	273-362
Free throw pct	.717	.754
F-Throws made per game	11.4	15.2
Rebounds	659	640
Rebounds per game	36.6	35.6
Rebounding margin	+1.1	-
Assists	220	200
Assists per game	12.2	11.1
Turnovers	148	222
Turnovers per game	8.2	12.3
Turnover margin	+4.1	-
Assist/turnover ratio	1.5	0.9
Steals	128	80
Steals per game	7.1	4.4
Blocks	88	58
Blocks per game	4.9	3.2
Winning streak	2	-
Home win streak	8	-
Attendance	135302	96649
Home games-Avg/Game	9-15034	9-10739
Neutral site-Avg/Game		0-0

#### **Team Results** Date Opponent Score Att. 12/02/2022 60-68 12798 Pittsburgh L 12/10/2022 at Miami (FL) L 73-80 4880 12/22/2022 W 76-64 12446 Louisville 12/30/2022 at Clemson L 64-78 5969 W 84-60 15188 01/04/2023 Duke 01/07/2023 at Virginia Tech W 73-69 8925 01/14/2023 Miami (FL) Wot 83-81 16819 78-66 4242 01/17/2023 at Georgia Tech W 01/21/2023 at North Carolina 69-80 21750 L 01/24/2023 85-82 Notre Dame W 15144 01/28/2023 at Wake Forest W 79-77 11092 02/01/2023 Florida St. 94-66 12206 W 02/04/2023 Georgia Tech W 72-64 15473 02/07/2023 at Virginia L 50-63 14070 at Boston College W 6764 02/11/2023 92-62 02/14/2023 at Syracuse L 72-75 18957 02/19/2023 North Carolina W 77-69 19500 02/22/2023 Wake Forest W 90-74 15728



# **2022-23 NC STATE MEN'S BASKETBALL TV ROSTER**



**Terquavion Smith** G · 6-4 · 165 · SO Greenville, NC



Jarkel Joiner G · 6-1 · 180 · GR Oxford, MS



J Isaiah Miranda F · 7-1 · 205 · FR Pawtucket, RI



**4** LJ Thomas G · 6-2 · 205 · FR Plant City, FL



**Jack Clark** G · 6-8 · 200 · GR Cheltenham, PA



**Breon Pass** G · 6-1 · 175 · SO Reidsville, NC



**Dusan Mahorcic** F · 6-10 · 235 · GR Belgrade, Serbia



Chase Graham G · 6-1 · 180 · SR Raleigh, NC



**KJ Keatts** G · 5-10 · 155 · FR Cary, NC



Casey Morsell G · 6-3 · 200 · SR Ft. Washington, MD



**Alex Nunnally** G · 6-2 · 180 · SO Cary, NC



**30** DJ Burns F · 6-9 · 275 · GR Rock Hill, SC



Ebenezer Dowuona F · 6-11 · 225 · JR Accra, Ghana



Kevin Keatts Head Coach Sixth Season



Jordan Snell G · 6-2 · 165 · FR Cary, NC



Joel Justus Assistant Coach First Season



**Greg Gantt** F · 6-8 · 210 · R-JR Fayetteville, NC



Kareem Richardson Assistant Coach First Season



**Ernest Ross** F · 6-9 · 195 · SO Alachua, FL



Levi Watkins Assistant Coach First Season