

MIAMI HURRICANES

GAME INFO

Date: Thurs., Feb. 2, 2023

Time: 8 p.m. ET Location: Clemson, S.C. Arena: Littlejohn Coliseum

Live Stats: clemson.statbroadcast.com

Television: Bally Sports Radio: WVUM 90.5 Series: 17-8, Miami at Miami: 8-3 at Clemson: 9-2 Neutral: 0-3

Last Meeting: 76-40, Miami (2/27/22)

GUNCUIII E 🗥

20	HEUULE (H: 10:	·4, A:	3-4, N: 0-0
	OPPONENT	TV	TIME/RESULT
Nover 7 10 13 16 20 22 25 27	MD-EASTERN SHORE STETSON BOSTON UNIVERSITY FLORIDA ATLANTIC at DePaul at Loyola-Chicago NC A&T\$ COLUMBIA	ACCN ACCN ACCN FIOHOGESPN ACCN	X W, 80-56 X W, 81-46 X W, 75-42 ops L, 98-83 + W, 63-45 X W, 97-54
Decer 1 4 11 21 29	mber #17/20 MICHIGAN^ NORTH FLORIDA FLORIDA at Florida State* #5/5 NOTRE DAME*	ACCN ACCN ACCN ACCN ACCN	X W, 85-45 L, 76-73 (OT) X L, 92-85
Janua 1 5 8 12 15 19 26 29	ary at Pittsburgh* #22/18 NORTH CAROLINA* #9/10 VIRGINIA TECH* at Georgia Tech* WAKE FOREST* at #20/18 NC State* BOSTON COLLEGE* at Wake Forest*	ACCN RSN ACCN ACCN ACCN RSN ACCN	X W, 62-58 W, 77-66 W, 69-60 X W, 55-43 L, 71-61 W, 86-65
Februa 2 5 9 12 16 19 23 26	aty at Clemson* GEORGIA TECH* FLORIDA STATE* at Duke* CLEMSON* at Syracuse* at Louisville* VIRGINIA*	RSN ACCN RSN RSN ACCN ACCN	6 p.m. 2 p.m. X 6 p.m. 1 p.m. 6 p.m.

BOLD CAPS - home game

- ACC game
- ^ ACC/Big Ten Challenge
- \$ Miami Thanksgiving Tournament

All times are Eastern

ATHLETIC COMMUNICATIONS

WBB Contact: Megan Barnes Email: meganbarnes@miami.edu Office Phone: 305-284-6797 Cell Phone: 630-651-8801

THE MATCHUP

Miami (13-8, 6-4 ACC)

Head Coach: Katie Meier (Duke '89, '90)

Record at UM: 334-219 Career Record: 410-264 Record vs. CU: 16-6



Clemson (13-10, 4-7 ACC)

Head Coach: Amanda Butler (Florida '95)

Record at CU: 63-81 Career Record: 293-240 Record vs. UM: 2-6



OUICK HITS

WORKING IN THE PAINT

A new Hurricane steps up every single game and over the last three contests that has been Lola Pendande. The forward has tallied a pair of double-digit outings over the last three games and is averaging 11.7 points and 4.7 rebounds per game. She is shooting 60 percent from the field and 78.6 percent from the charity stripe.

COUNTDOWN TO 2.000

Senior Haley Cavinder is just double-digits away from 2,000 career points, currently sitting at 1,907 points in her four-year career. If the guard scores at her average (12.8) for the remainder of the season, she will reach the 2,000-point mark on Senior Day against Virginia (Feb. 26). Cavinder will join an elite group of 12 active Division I women's basketball players who have eclipsed the 2,000-point mark.

CLOSE CALLS

The Hurricanes fell one-possession short of the Demon Deacons on Thursday, taking a 55-52 loss in Winston-Salem. Eight of Miami's 21 games this season have been decided by single-digits and three have been decided by three points or less.

SEEING DOUBLE

There are currently 17 sets of twins actively playing Division I basketball this season on 16 different teams (Utah Tech has two sets of twins). However, Haley and Hanna Cavinder are the only twins who are both 1,000-point scorers and soon to be 1,500-point scorers as Hanna is just 19 points away from 1,500 career points (Haley sits at 1,907).

- Jasmyne Roberts has been less 4 than three rebounds shy of a doubledouble on four instances this year.
- Miami has won five straight games in Clemson, S.C., dating back to 5 the 2015-16 season.
- Nine active Hurricanes are playing 9 14-plus minutes per game this season.
- Fourteen ACC teams currently sit in the NET Top 100, the most of any conference this year.
- Miami is the only ACC team whose 25 bench is averaging more than 25 points per game (28.5).

HEAD-TO-HEAD

Miami		Clemson
73.3	Points/Game	67.2
44.1	Field-Goal %	41.6
30.4	3-Point %	30.1
72.4	Free-Throw %	71.2
38.2	Rebounds/Game	37.7
15.2	Assists/Game	14.2
2.4	Blocks/Game	3.5
10.1	Steals/Game	10.1
62.4	Scoring Defense	63.2
41.2	FG% Defense	38.7
30.3	3FG% Defense	28.5
+6.3	Rebound Margin	+0.2
0.9	AST-TO Ratio	0.8

PROBABLE STARTERS (FROM LAST GAME)

Miami Hurricanes

IVIIC	iiiii i iuii iouiico										
No.	Player	Pos.	Yr.	Ht.	Hometown	PPG	RPG	APG	FG%	3FG%	FT%
3	Destiny Harden	G	Gr.	6-0	Chicago, III.	12.1	5.3	2.2	.453	.299	.729
4	Jasmyne Roberts	G	So.	5-10	Jacksonville, Fla.	7.2	4.7	1.3	.431	.381	.745
12	Ja'Leah Williams	G	So.	5-9	Pompano Beach, Fla.	7.8	3.1	2.7	.418	.286	.625
14	Haley Cavinder	G	Sr.	5-6	Gilbert, Ariz.	12.8	4.4	2.7	.423	.412	.909
21	Lola Pendande	F	Sr.	6-4	Almeria, Spain	7.6	4.0	8.0	.500	.000	.706

Clemson Tinere

Cicilisuli Tigers												
	No.	Player	Pos.	Yr.	Ht.	Hometown	PPG	RPG	APG	FG%	3FG%	FT%
	0	Brie Perpignan	PG	Gr.	5-8	Upper Marlboro, Md.	8.9	1.8	2.8	.438	.329	.717
	2	Daisha Bradford	G	Sr.	5-9	Mobile, Ala.	10.1	4.7	3.0	.367	.314	.773
	5	Amari Robinson	F	Sr.	6-0	Douglasville, Ga.	13.3	6.5	1.5	.464	.353	.862
	12	Hannah Hank	F	Sr.	6-2	Port Lincoln, South Austral	ia 5.7	6.4	1.6	.431	.350	.647
	22	Ruby Whitehorn	G	Fr.	6-0	Detroit, Mich.	10.8	5.0	2.0	.453	.182	.647

QUICK FACTS

UNIVERSITY INFORMATION

Location	Coral Gables, Fla.
Enrollment	19,096
Founded	1925
Nickname	Hurricanes
Colors	Orange, Green and White
President	Dr. Julio Frenk
Vice President / Director of Athletics	Dan Radakovich
Faculty Athletics Representative	Dr. Marvin Dawkins
Conference	Atlantic Coast Conference
Arena / Capacity	Watsco Center / 7,972
Ticket Office Phone	1-800-GO-CANES
Press Row Phone	305-284-2111
Website	MiamiHurricanes.com
Mailing Address 5821 San Amaro Dr	rive, Coral Gables, FL 33146

COACHING STAFF

Head Coach Katie Meier (Duke, '89 [B.A.], '90 [M.A.]) Record at Miami 334-219 (18th season) Career Record 410-264 (22nd season) Assistant Head Coach Fitzroy Anthony (Palm Beach Atlantic '08) **Assistant Coach** Shenise Johnson (Miami '12) Assistant Coach Josh Petersen (Florida State '12) Dir. of Ops / Coord. of Recruiting Lonnette Hall (CSU-Northridge '94) Director of Ops / Special Projects Margie Gill (Florida '03) Assistant Director of Ops Maria Brown (Miami '14) Director of Scouting/Analytics Logan Hogrefe (Ohio State '20) Creative Content Specialist Teren Hart (Miami '16)

PROGRAM INFORMATION

PROGRAM HISTORY

First Year of Basketball	1972-73 (51st season)
All-Time Record	843-593 (.586)
All-Time ACC Record	146-146 (.500)
NCAA Tournament Apps	s. 15 (last, 2022)
Last NCAAT Opponent	S. Carolina, 2022 (L, 49-33, 2nd Round)
WNIT Appearances	Six (last, 2014)
Last WNIT Opponent	Stetson, 2014 (L, 70-63, First Round)

TEAM INFORMATION

2021-22 Overall Record	21-13 (12-4 H, 5-6 A, 4-3 N)
ACC Record / Finish	10-8/ T-7th
Players Returning / Lost	9/5
Starters Returning / Lost	4 / 1
Newcomers	5

RETURNING STARTERS	POS	PPG	RPG	APG
Destiny Harden	F	7.7	4.2	8.0
Ja'Leah Williams	G	7.3	4.1	2.2
Lola Pendande	F	7.0	4.9	0.6
Karla Erjavec	G	6.8	2.7	2.8

KEY LOSSES (5.0+ PPG)	POS	PPG	RPG	APG
Kelsey Marshall (graduation)	G	13.	7 3.4	2.7
Maeva Djaldi-Tabdi (graduation)	F	6.4	3.4	0.6

RETURNING NUMBERS	AVG	PCT
Points	32.6	.535
Rebounds (includes team rebounds)	19.0	.526
Assists	7.5	.576
Blocks	1.6	.482
Steals	5.6	.623
Starts	117 of 170	.688

THE MATCHUP

- The Hurricanes remain on the road to take on the Clemson Tigers, Thursday night at Littlejohn Coliseum. Tipoff in Clemson, S.C., is set for 8 p.m. and the game will air on Bally Sports with Wiley Ballard and Fallon Stokes on the call. Fans can also listen to the game on WVUM 90.5.
- Miami and Clemson have met 25 times in program history, with the Hurricanes holding a 17-8 edge in the all-time series. Miami is 9-2 overall when playing in Clemson, S.C., and has won five straight in Littlejohn Coliseum, dating back to 2016. Additionally, the Hurricanes have won eight of the last 10 meetings between the programs.

LAST TIME OUT

- Miami fell just short of the Wake Forest Demon Deacons, 55-52, Sunday afternoon at LJVM Coliseum. As a team, Miami outshot and outrebounded Wake Forest, but the Demon Deacons hit eight 3-pointers in the game to will their way to victory.
- Senior Lola Pendande and sophomore Jasmyne Roberts were the only Hurricanes to reach double-figures, totaling 12 and 10 points, respectively. Roberts led all players with seven rebounds in the contest.

SCOUTING THE TIGERS

- Clemson enters Thursday's contest with a 13-10 overall record and a 4-7 mark in ACC play. The
 Tigers are 3-6 since the new year began and are coming off a pair of losses at Georgia Tech and
 against North Carolina.
- Three Clemson players are averaging double-figures this season, paced by senior Amari Robinson at 13.3 points per game. Robinson also leads the Tigers in rebounding, averaging 6.5 boards per contest.

HURRICANE LEADERS

Led Team in Points Season Career Haley Cavinder 51 Hanna Cavinder 31 Destiny Harden Karla Erjavec 4 12 4 Lola Pendande 5 4 Ja'Leah Williams 2 3 2 Lazaria Spearman 3 Lashae Dwyer Latasha Lattimore

Moulayna Johnson Sidi Baba Led Team in Rebounds

Jasmyne Roberts

	Season	Caree
Haley Cavinder	4	47
Destiny Harden	5	20
Lola Péndande	2	ç
Moulayna Johnson Sidi E	Baba	3
Jasmyne Roberts	6	7
Ja'Leah Williams		4
Lazaria Spearman	4	4
Latasha Lattimore	2	2
Lashae Dwyer	1	1
Kyla Oldacre	1	1
Hanna Cavinder		1
Karla Erjavec		1

Double-Figure Scoring Games

	Season	Career
Haley Cavinder	14	91
Hanna Cavinder	2	80
Destiny Harden	13	37
Karla Érjavec	2	30
Lola Pendande	5	32
Ja'Leah Williams	7	16
Lashae Dwyer	6	10
Jasmyne Roberts	5	6
Lazaria Spearman	5	5
Latasha Lattimore	2	5 3
Moulayna Johnson Sidi Ba	aba	3

Consecutive Games in Double Figures Season Career Haley Cavinder 9 32

Haley Cavinder	9	32
Destiny Harden	3	4
Lazaria Spearman	3	3
Jasmyne Roberts	3	3
Ja'Leah Williams	2	2
Lashae Dwyer	2	2
Karla Erjavec		2

Sason

20-Point Games

	Jeasun	Carcer
Haley Cavinder	2	44
Hanna Cavinder		25
Destiny Harden	2	8
Lola Pendande	1	3
Lashae Dwyer	2	2
Jasmyne Roberts	1	1
Ja'Leah Williams	1	1
Latasha Lattimore	1	1

Double-Figure Rebounding Games

	Season	Gareer
Haley Cavinder		23
Destiny Harden	2	8
Lola Pendande		4
Hanna Cavinder		3
Lazaria Spearman	2	2
Latasha Lattimore	1	2
Moulayna Johnson Sidi Ba	aba	2
Ja'l eah Williams		1

Double-Doubles

	Season	Career
Haley Cavinder Destiny Harden Lola Pendande Hanna Cavinder Lazaria Spearman Latasha Lattimore	2 2 1	22 7 4 3 2 2
Karla Erjavec		1

THE RESUME

- Up to this point, the Hurricanes have put together a solid resume for postseason contention. Miami has recorded five wins over NET Top 100 teams and pair over NET and AP Top-25 Teams in North Carolina (NET 18, AP 11) and Virginia Tech (NET 21, AP 13).
- The Hurricanes have tallied seven wins by 20 or more points and 10 by 10-plus points.
- Additionally, five of Miami's eight losses this season were by single-digits and three of those five were one-possession games. All eight losses came against NET Top 100 and five of the eight were against NET Top 35 teams.

ALL-ACC FRESHMAN

- Lazaria Spearman has shown that she will be a force to be reckoned with in seasons to come. Currently the freshman ranks first among ACC freshmen in field goal percentage (.531), fifth in rebounding (4.3) and seventh in scoring (6.48).
- These numbers are even more impressive considering she plays the least minutes among the top ACC freshmen, checking in at 14.5 minutes per game. In stats per 40 minutes played, Spearman ranks first in rebounding (12.0) and second in scoring (17.9) and would be the only ACC freshman averaging a double-double.
- Additionally, Spearman is one of just three ACC freshmen to record two or more double-doubles this season, joining Taina Mair (Boston College) and Tonie Morgan (Georgia Tech).

COACHING CONNECTIONS

- Both Miami's head coach Katie Meier and Clemson's head coach Amanda Butler made their head coaching debuts at Charlotte in 2001 and 2005, respectively.
- Butler spent four seasons on Meier's staff at Charlotte, until Meier left to take over the Hurricanes in 2005. In 2007, Butler also made her way down to the Sunshine State to head up the Florida program.

CRUNCH TIME

- The Hurricanes will play their first game of February on Thursday and every game matters from here on out as postseason play sits right on the horizon. Miami is 212-173 all-time in games played during the month of February and 65-66 in ACC contests.
- All seven of Miami's remaining opponents sit in the NET Top-75, with four of the seven checking in among the top 50 teams. The Hurricanes will face a pair of ranked opponents in No. 16 Duke (Feb. 12) and No. 23 Florida State (Feb. 9) before the season ends.

EARNED IT

 Sophomore Jasmyne Roberts has taken advantage of her recent addition to the starting five, increasing her numbers in every statistical category.

Category	Starts	Non-Starts
Points Per Game	9.6	6.0
Rebounds Per Game	5.9	4.1
Field Goal %	.500	.386
3-Point Field Goal %	.471	.320

TWICE AS NICE

- The Hurricanes are set to face Clemson in the first of two meetings this season. Clemson is one of four ACC teams that Miami will face twice this year, joining Florida State, Georgia Tech and Wake Forest.
- The Hurricanes are currently 2-2 against the other teams in their pod, tallying a win over Georgia Tech, splitting the series with Wake Forest and facing a loss at Florida State.

HIT THE ROAD. CANES

- The Hurricanes remain on the road seeking their fourth road victory of the season on Thursday. Miami is 3-4 in road contests this year and 2-3 in conference road games, most recently falling to Wake Forest, 55-52 in Winston-Salem, N.C.
- Miami is 226-284 (.444) all-time when playing on the road and 86-106 (.452) since Coach Meier took over as head coach.

THE POLLS -

Associated Press

	7010100111000	_	_
Rk.	Team (No. 1 votes)	Rec.	Pts.
1	South Carolina (28)	21-0	700
2	Stanford	21-2	635
3	LSU	20-0	628
4	Indiana	20-1	627
5	UConn	20-2	623
6	lowa	17-4	522
7	Utah	18-2	520
8	Maryland	17-4	492
9	Notre Dame	17-3	480
10	Ohio State	19-3	443
11	North Carolina	16-5	399
12	Iowa State	15-4	345
13	Virginia Tech	17-4	317
14	UCLA	17-5	310
15	NC State	16-5	291
16	Duke	18-3	279
17	Gonzaga	21-2	270
18	Michigan	17-5	266
19	Villanova	18-4	171
20	Oklahoma	16-4	151
21	Middle Tennesse	18-2	119
22	Arizona	16-5	114
23	Florida State	19-5	113
24	Texas	16-6	94
25	South Florida	20-4	52

Others receiving votes: Illinois 45, Colorado 40, USC 17, Tennessee 13, Purdue 12, UNLV 9, Baylor 1, Columbia 1, Oregon 1

USA Today Coaches Poll

00,	controday codomocrom					
Rk.	Team (No. 1 votes)	Rec.	Pts.			
1	South Carolina (32)	21-0	800			
2	Stanford	21-2	746			
3	Louisiana State	21-0	737			
4	Connecticut	20-2	704			
5	Indiana	20-1	685			
6	lowa	17-4	605			
7	Utah	19-2	593			
8	Notre Dame	17-3	559			
9	Maryland	18-4	521			
10	Ohio St.	19-3	509			
11	Virginia Tech	17-4	453			
12	Iowa State	15-4	448			
13	NC State	16-5	363			
14	North Carolina	16-5	348			
15	Duke	18-3	289			
16	UCLA	17-5	288			
17	Oklahoma	16-4	274			
18	Gonzaga	21-2	266			
19	Michigan	17-5	255			
20	Arizona	16-5	222			
21	Villanova	18-4	146			
22	South Florida	20-4	135			
23	Middle Tennessee St.	18-2	92			
24	Illinois	17-5	56			
25	Texas	16-6	53			

Others receiving votes: Oregon 49; Florida State 44; Florida Gulf Coast 39; Colorado 31; Southern California 21; Columbia 18; UNLV 17; St. John's 10; Baylor 9; Arkansas 9; Purdue 4; Tennessee 1; Massachusetts 1

*updated 1/31/23

ACC STANDINGS

AUG G IANDINGO							
	Team	ACC Rec.	ACC Pct.	Overall Rec.	Overall Pct.	Win Streak	
1.	Duke	8-2	.800	18-3	.857	L1	
2.	Notre Dame	8-2	.800	17-3	.850	L1	
3.	Florida State	8-3	.727	19-5	.792	W1	
4.	North Carolina	7-3	.700	16-5	.762	W7	
5.	Virginia Tech	7-4	.636	17-4	.810	W1	
6.	Louisville	7-4	.636	16-8	.667	W1	
7.	NC State	6-4	.600	16-5	.762	W3	
8.	Miami	6-4	.600	13-8	.619	L1	
9.	Syracuse	5-6	.455	14-8	.636	L1	
10.	Clemson	4-7	.364	13-10	.565	L2	
11.	Wake Forest	4-7	.364	13-9	.591	W2	
12.	Boston College	4-7	.364	14-10	.583	W1	
13.	Virginia	3-8	.273	14-8	.636	L4	
14.		2-8	.200	11-10	.524	W1	
15.	Pittsbugh	0-10	.000	7-14	.333	L9	

NCAA STATS

ı		
l	<u>Team</u>	
l	Category (Value)	NCAAACC
l	Assist/Turnover Ratio (0.96)	94 7
l	Assists Per Game (15.6)	58 2
l	Blocks Per Game (2.2)	
l	Field Goal Percentage (44.2)	
l	FG Percentage Defense (41.5)	
l	Fouls Per Game (17.2)	
l	FT Attempts Per Game (18.75)	
l	Free Throw Percentage (71.7)	
l	FTMade Per Game (13.45)	
l	Rebound Margin (6.2)	
l	Rebounds (Defensive) (25)	189 12
l	Rebounds (Offensive) (13.4)	
l	Rebounds Per Game (38.4)	
l	Scoring Defense (62.8)	
l	Scoring Margin (11.6)	
l	Scoring Offense (74.4)	
l	Steals Per Game (10.6)	
l	3-Point Attempts Per Game (19.4) .	
l	3-Point Percentage (31)	
l	3-Point Percentage Defense (30.1)	139 11
l	3-Pointers Per Game (6)	
l	Turnover Margin (3.45)	
l	Turnovers Forced Per Game (19.6)	
l	Turnovers Per Game (16.2)	
l	Winning Percentage (65)	
l	viiiiiig i croomago (co)	100 10
l		
l	Individual (Top-75 Nationally)	
l	Category (Value)	NCAAACC
١		
١	Steals Per Game	
١	Destiny Harden (2.22)	5
I		
١	3-Point Field Goal Percentage	
١	Haley Cavinder (41.4)	2

*updated 1/27/23

NET TRACKER PT. II

• The ACC continues to prove that it is the best women's basketball conference. Below is a breakdown of the top conferences' NET rankings:

Top 25	Top 50	Top 100
6	9	14
4	8	12
5	9	10
4	8	11
3	6	9
2	4	8
	6 4 5 4 3	6 9 4 8 5 9 4 8 3 6

AN INTERNATIONAL ROSTER

- · With the international flavor to the Miami roster, it comes as no surprise that seven Hurricanes have played on the world stage with their respective national teams.
- Lashae Dwyer and Latasha Lattimore suited up with the U23 Canadian Team at GLOBL JAM this summer. Lola Pendande was named the Star of the Generation (2000s) by the Spanish National Team organization, while Karla Erjavec has played on the Croatian National Team.
- In 2019, Chiso Okafor took home a bronze medal as Spain finished third at the FIBA U16 Women's European Championship. Moulayna Johnson Sidi Baba and Kenza Salgues also spent time with the Swedish and French national programs, respectively.

VS. 2022-23 OPPONENTS

OPPONENT	REC.	STRK	LAST MEETING
Ark-Pine Bluff	1-0	W1	W, 78-65 (12/6/21)
Boston College	29-19	L1	L, 79-66 (1/23/22)
Boston University	1-0	W1	W, 87-69 (1/11/90)
Clemson	17-8	W4	W, 76-40 (2/27/22)
Columbia	N/A	N/A	N/A
DePaul	0-1	L1	L, 89-83 (11/23/19)
Duke	5-16	W1	W, 61-55 (3/3/22)
Florida	14-28	W2	W, 77-64 (3/21/10)
Florida Atlantic	19-0	W19	W, 56-46 (11/18/21)
Florida State	18-48	W2	W, 76-59 (2/13/22)
Georgia Tech	19-17	W2	W, 51-39 (2/20/22)
Louisville	3-7	W1	W, 61-59 (3/4/22)
Loyola Chicago	2-0	W2	W, 81-43 (12/6/16)
MdEastern Shore	5-11	L3	L, 79-71 (11/26/17)
Michigan	2-2	W1	W, 76-59 (3/31/10)
North Carolina	12-15	L1	L, 85-38 (2/6/22)
North Carolina A&T	3-0	W3	W, 68-67 (11/22/19)
NC State	11-14	L4	L, 60-47 (3/6/22)
North Florida	6-0	W6	W, 81-39 (11/28/20)
Notre Dame	6-22	W1	W, 57-54 (3/5/22)
Pittsburgh	25-9	W8	W, 60-50 (2/17/22)
Stetson	20-4	W1	W, 54-39 (11/14/21)
Syracuse	22-12	W1	W, 71-65 (2/3/22)
Virginia	11-10	W1	W, 71-55 (2/15/22)
Virginia Tech	21-11	L5	L, 70-63 (2/24/22)
Wake Forest	16-11	W1	W, 66-59 (1/27/22)

^{*}All information is as of the start of the 2022-23 season

GAME-BY-GAME BREAKDOWN

Date	Opponent	Site	Time	TV	Jersey	Tip-off	Attend.	Result
11/7	MD-Eastern Shore	Coral Gables, Fla.	4 p.m.	ACCNX	White	Miami	1,548	W, 83-51
11/10	Stetson	Coral Gables, Fla.	11 a.m.	ACCNX	White	Miami	3,068	W, 80-56
11/13	Boston U.	Coral Gables, Fla.	1 p.m.	ACCNX	White	BU	1,708	W, 81-46
11/16	Florida Atlantic	Coral Gables, Fla.	6 p.m.	ACCNX	White	Miami	1,585	W, 75-42
11/20	DePaul	Chicago, III.	5 p.m.	FloHoops	Green	DePaul	1,237	L, 98-83
11/22	Loyola-Chicago	Chicago, III.	7 p.m.	ESPN+	Orange	Loyola	391	W, 63-45
11/25	NC A&T	Coral Gables, Fla.	3 p.m.	ACCNX	White	NC A&T	1,605	W, 97-54
11/27	Columbia	Coral Gables, Fla.	2 p.m.	ACCNX	White	CU	1,658	L, 78-71
12/1	Michigan	Coral Gables, Fla.	9 p.m.	ACCN	White	Mich.	1, 830	L, 76-64
12/4	North Florida	Coral Gables, Fla.	2 p.m.	ACCNX	White	UM	1,591	W, 85-45
12/11	Florida	Coral Gables, Fla.	4 p.m.	ACCN	White	Florida	3,251	L, 76-73
12/21	Florida State	Tallahassee, Fla.	12 p.m.	ACCNX	Green	FSU	3,022	L, 92-85
12/29	Notre Dame	Coral Gables, Fla.	6 p.m.	ACCN	White	ND	2,153	L, 66-63
1/1	Pittsburgh	Pittsburgh, Pa.	2 p.m.	ACCNX	Orange	Miami	636	W, 74-67
1/5	North Carolina	Coral Gables, Fla.	6 p.m.	ACCNX	White	Miami	2,044	W, 62-58
1/8	Virginia Tech	Coral Gables, Fla.	1 p.m.	RSN	White	VT	1,639	W, 77-66
1/12	Georgia Tech	Atlanta, Ga.	8 p.m.	ACCN	Orange	GT	1,434	W, 69-60
1/15	Wake Forest	Coral Gables, Fla.	2 p.m.	ACCNX	White	WF	1,892	W, 55-43
1/19	NC State	Raleigh, N.C.	6 p.m.	ACCN	Green	Miami	5,500	L, 71-61
1/26	Boston College	Coral Gables, Fla.	6 p.m.	RSN	White	BC	2,111	W, 86-65
1/29	Wake Forest	Winston-Salem, N.C.	2 p.m.	ACCNX	Orange	WF	1,225	L, 55-52
2/2	Clemson	Clemson, S.C.	8 p.m.	RSN				
2/5	Georgia Tech	Coral Gables, Fla.	12 p.m.	ACCN				
2/9	Florida State	Coral Gables, Fla.	6 p.m.	RSN				
2/12	Duke	Durham, N.C.	2 p.m.	RSN				
2/16	Clemson	Coral Gables, Fla.	6 p.m.	ACCNX				
2/19	Syracuse	Syracuse, N.Y.	1 p.m.	RSN				
2/23	Louisville	Louisville, Ky.	6 p.m.	ACCN				
2/26	Virginia	Coral Gables, Fla.	12 p.m.	ACCN				

IT'S A FAMILY TRADITION

Basketball is a family affair for several Canes:

- Parents: Both Karla Erjavec's mother and father played professional basketball in Croatia and her dad served as an assistant coach for the Croatian national team from 2009-11. Haley and Hanna Cavinder's dad played basketball at Nova Southeastern from 1992-94.
- Cousins: Jasmyne Roberts has two cousins who played college basketball Shaneese Bailey suited up for the Canes from 2016-18 and Courtney Williams played at South Florida (2012-16). Williams was drafted eighth overall in the 2016 WNBA Draft and has played for Connecticut, Phoenix and Atlanta.

CANES OVERSEAS

- Miami currently has 13 alumni playing professional basketball overseas:
- > Czech Republic: Emese Hof
- > England: Hannah Shaw
- > France: Maeva Djaldi-Tabdi, Naomi Mbandu, Laura Quevedo
- > Hungary: Beatrice Mompremier
- > Puerto Rico: Mykea Gray
- > Romania: Adrienne Motley
- > Spain: Laura Cornelius, Serena Geldof
- > Turkey: Keyona Hayes, Jessica Thomas, Riguna Williams

MEIER'S LEGACY

- Head Coach Katie Meier reached 400 career wins with the victory over South Florida in the first round of the NCAA Tournament last season.
- Meier is one of 57 active Division I coaches to eclipse the 400-win mark and one of just 17 Power 5 coaches to do so.
- With 324 career victories at the University of Miami, Meier is the Hurricanes' all-time winningest coach -- men's or women's basketball.

OFFSEASON PROMOTION

- Fitzroy Anthony was elevated to the role of associate head coach during the offseason, after spending the 2021-22 season in the role of assistant head coach.
- Anthony enters his eighth season at Miami in 2022-23 and, during that time, has coached six All-ACC performers and helped Miami to the NCAA Tournament in five of the seven years he has been on staff.

STANDIN' IN THE HALL OF FAME

• The Miami women's basketball program recently had another addition announced to the UM Sports Hall of Fame as 2012 graduate Riquna Williams was named a Class of 2023 inductee.

STARTING LINEUPS

Date	Opponent	1	2	3	4	5
11/7	MD-Eastern Shore	Erjavec	Cavinder, Hal.	Williams	Harden	Pendande
11/10	Stetson	Erjavec	Cavinder, Hal.	Williams	Harden	Pendande
11/13	Boston U.	Erjavec	Cavinder, Hal.	Williams	Harden	Pendande
11/16	Florida Atlantic	Erjavec	Cavinder, Hal.	Williams	Harden	Pendande
11/20	DePaul	Erjavec	Cavinder, Hal.	Williams	Harden	Pendande
11/22	Loyola-Chicago	Erjavec	Cavinder, Hal.	Williams	Harden	Pendande
11/25	NC A&T	Erjavec	Cavinder, Hal.	Williams	Harden	Pendande
11/27	Columbia	Erjavec	Cavinder, Hal.	Williams	Harden	Pendande
12/1	Michigan	Erjavec	Cavinder, Hal.	Williams	Harden	Pendande
12/4	North Florida	Erjavec	Cavinder, Hal.	Williams	Harden	Pendande
12/11	Florida	Erjavec	Cavinder, Hal.	Williams	Harden	Pendande
12/21	Florida State	Erjavec	Cavinder, Hal.	Williams	Harden	Pendande
12/29	Notre Dame	Erjavec	Cavinder, Hal.	Williams	Harden	Pendande
1/1	Pittsburgh	Erjavec	Cavinder, Hal.	Williams	Harden	Pendande
1/5	North Carolina	Erjavec	Cavinder, Hal.	Williams	Roberts	Pendande
1/8	Virginia Tech	Erjavec	Cavinder, Hal.	Williams	Roberts	Pendande
1/12	Georgia Tech	Erjavec	Cavinder, Hal.	Williams	Roberts	Pendande
1/15	Wake Forest	Roberts	Cavinder, Hal.	Williams	Harden	Pendande
1/19	NC State	Roberts	Cavinder, Hal.	Williams	Harden	Pendande
1/26	Boston College	Roberts	Cavinder, Hal.	Williams	Harden	Pendande
1/29	Wake Forest	Roberts	Cavinder, Hal.	Williams	Harden	Pendande

NET TRACKER

MIAMI BY WEEK		
<u>Date</u>	NET	
12/5	49	
12/12	62	
12/19	62	
12/26	63	
1/2	53	
1/9	45	
1/16	44	
1/23	45	
1/30	44	
2/6		
2/13		
2/20		
2/27		
3/6		

OPPONENT NET RANKING

Previously Played	NET then	NET now
Maryland Eastern Shore	-	321
Stetson	-	268
Boston U.	-	132
Florida Atlantic	-	202
DePaul	-	75
Loyola Chicago	-	260
NC A&T	-	199
Columbia	-	33
Michigan	-	17
North Florida	-	332
Florida	93	86
Florida State	31	15
Notre Dame	10	6
Pittsburgh	111	124
North Carolina	26	18
Virginia Tech	14	22
Georgia Tech	73	72
Wake Forest	79/77	76
NC State	13	12
Boston College	78	81

To Be Played	Date	NET now
Clemson	2/2 & 2/16	66
Georgia Tech	2/5	72
Florida State	2/9	15
Duke	2/12	8
Syracuse	2/19	62
Louisville	2/23	35
Virginia	2/26	48

^{*}updated 1/31/23

2/2

2/5

2/9

2/19

2/12 Duke 2/16 Clems

2/23 Louisville 2/26 Virginia

Clemson

Clemson Syracuse

Georgia Tech

Florida State

THE NUMBERS GAME

SPECIALTY STATS

			UM Big	Opp Big			UM in	Opp in		Pts 0	ff TOs	Р	aint	2no	d Ch	Fast	Brk	Ве	nch
Date	Opponent	W/L	Lead	Lead	Ties	Chg	Lead	Lead	Tied	UM	Орр	UM	Орр	UM	Opp	UM	Opp	UM	Opp
11/7	UMES	W	37 (4th)	4 (1st)	1	1	35:48	2:40	1:32	37	15	42	16	25	7	13	4	42	15
11/10	Stetson	W	26 (4th)	1 (1st)	0	1	38:58	1:02	-	26	10	34	18	16	2	12	6	16	20
11/13	Boston U.	W	45 (4th)	-	-	-	38:47	-	1:13	27	12	40	20	19	6	11	8	46	21
11/16	Florida Atlantic	W	37 (4th)	2 (1st)	1	3	36:08	2:22	1:32	25	6	50	22	12	8	22	2	42	14
11/20	DePaul	L	3 (1st)	20 (3rd)	6	6	1:22	35:35	3:03	19	17	36	32	17	15	18	7	33	9
11/22	Loyola-Chicago	W	24 (4th)	` -	-	-	37:03	-	2:57	17	6	44	24	10	11	15	5	28	6
11/25	NC A&T	W	46 (4th)	3 (1st)	-	1	38:12	1:22	00:26	36	4	36	26	17	7	12	2	51	12
11/27	Columbia	L	6 (2nd)	9 (4th)	5	14	9:02	29:14	1:34	7	6	42	30	6	8	17	9	18	9
12/1	Michigan	L	2 (2nd)	16 (4th)	5	2	00:17	36:12	3:31	11	28	32	28	16	4	2	3	24	8
12/4	North Florida	W	43 (4th)	3 (1st)	3	2	32:22	4:28	3:10	34	10	30	22	15	2	18	5	51	16
12/11	Florida	L	12 (2nd)	6 (1st)	7	12	33:57	8:27	2:36	21	17	22	26	17	17	5	17	14	22
12/21	Florida State	L	` -	16 (4:43)	-	-	-	39:51	00:09	18	23	36	34	21	8	18	19	27	22
12/29	Notre Dame	L	3 (4th)	13 (1st)	7	3	2:37	30:20	7:03	19	10	36	32	12	7	22	6	25	17
1/1	Pittsburgh	W	12 (1st)	2 (2nd)	3	4	36:19	1:34	2:07	18	17	38	28	17	8	17	20	27	13
1/5	North Carolina	W	1 (8:20)	10 (2nd)	10	1	36:47	2:16	00:57	11	13	22	16	7	9	8	5	19	6
1/8	Virginia Tech	W	11 (4th)	2 (1st)	3	5	34:22	1:49	3:49	10	9	38	28	7	14	7	4	19	8
1/12	Georgia Tech	W	20 (3rd)	4 (1st)	1	1	35:11	4:22	00:27	19	12	38	28	5	14	11	2	38	22
1/15	Wake Forest	W	21 (3rd)	-	-	-	39:35	-	00:25	16	10	32	22	6	15	9	5	18	18
1/19	NC State	L	, ,	18 (3rd)	3	2	4:08	33:23	6:29	15	19	36	38	11	8	4	20	9	30
1/26	Boston College	W	, ,	12 (1st)	1	3	15:29	23:59	00:32	24	12	48	30	18	14	20	8	39	8
1/29	Wake Forest	L	5 (1st)	10 (3rd)	6	9	13:46	22:23	3:51	6	18	28	24	10	11	4	0	13	12
11/25 11/27 12/1 12/4 12/11 12/21 12/29 1/1 1/5 1/8 1/12 1/15 1/19 1/26	NC A&T Columbia Michigan North Florida Florida State Notre Dame Pittsburgh North Carolina Virginia Tech Georgia Tech Wake Forest NC State Boston College	W L L L W W W W W	46 (4th) 6 (2nd) 2 (2nd) 43 (4th) 12 (2nd) - 3 (4th) 12 (1st) 1 (8:20) 11 (4th) 20 (3rd) 21 (3rd) 8 (1st) 21 (4th)	9 (4th) 16 (4th) 3 (1st) 6 (1st) 16 (4:43) 13 (1st) 2 (2nd) 10 (2nd) 2 (1st) 4 (1st) - 18 (3rd) 12 (1st)	5 5 3 7 - 7 3 10 3 1 - 3	2 2 12 - 3 4 1 5 1 - 2 3	9:02 00:17 32:22 33:57 2:37 36:19 36:47 34:22 35:11 39:35 4:08 15:29	29:14 36:12 4:28 8:27 39:51 30:20 1:34 2:16 1:49 4:22 33:23 23:59	1:34 3:31 3:10 2:36 00:09 7:03 2:07 00:57 3:49 00:27 00:25 6:29 00:32	7 11 34 21 18 19 18 11 10 19 16 15 24	28 10 17 23 10 17 13 9 12 10 19	42 32 30 22 36 36 38 22 38 38 32 36 48	30 28 22 26 34 32 28 16 28 28 22 38 30	6 16 15 17 21 12 17 7 7 5 6 11 18	4 2 17 8 7 8 9 14 15 8 14	17 2 18 5 18 22 17 8 7 11 9 4 20	9 3 5 17 19 6 20 5 4 2 5 20 8	18 24 51 14 27 25 27 19 19 38 18 9	9 8 16 22 22 17 13 6 8 22 18 30 8

- 2/2 Clemson
- 2/5 Georgia Tech
- 2/9 Florida State
- 2/12 Duke
- 2/16 Clemson
- 2/19 Syracuse
- 2/23 Louisville
- 2/27 Clemson

QUARTER-BY-QUARTER BREAKDOWN

Quarter First	PTS 383	Opp PTS 327	Margin +56	FG% .487	Opp FG% .429	3FG% .385	Opp 3FG% .367	FT% .662	Opp FT% .721	REB 171	AST 58	TO 92	STL 63	BLK
Second	359	282	+77	.398	.388	.250	.301	.738	.500	232	66	88	54	5
Third	426	337	+89	.475	.426	.350	.273	.768	.699	196	86	72	52	9
Fourth	363	353	+10	.406	.406	.263	.274	.726	.795	208	79	84	43	15
Overtime	8	11	-3	.286	.250	.000	.000	.667	.900	6	0	1	0	0

MONTH-BY-MONTH BREAKDOWN

Month November	Record 6-2	PPG 79.1	Opp PPG 58.8	Margin +20.4	FG% .448	Opp FG% .389	3FG% .304	Opp 3FG% .299	RPG 42.6	APG 16.3	SPG 11.0	BPG 3.0
December	1-4	74.0	71.0	+3.0	.413	.474	.321	.351	38.4	15.2	11.4	2.0
January	6-2	67.0	60.6	+6.4	.454	.399	.290	.285	33.6	14.1	8.4	2.0
February												
March												

MIAMI HURRICANES ROSTER

NUMERICAL

#	NAME	POS.	HT.	CL.	HOMETOWN / HS / LAST SCHOOL
0	Kenza Salgues	G	5-9	Sr.	Montpellier, France / INSEP
1	Moulayna Johnson Sidi Baba	G/F	6-1	Sr.	Stockholm, Sweden / Solna Gymnasium
3	Destiny Harden	F	6-0	Gr.	Chicago, III. / Morgan Park / West Virginia
4	Jasmyne Roberts	G	5-10	So.	Jacksonville, Fla. / Bishop Kenny
5	Karla Erjavec	G	5-10	Gr.	Zagreb, Croatia / Sport Gymnasium / Wyoming
12	Ja'Leah Williams	G	5-9	So.	Pompano Beach, Fla. / Blanche Ely
13	Lashae Dwyer	G	5-8	So.	Toronto, Ontario, Canada / Webb School
14	Haley Cavinder	G	5-6	Sr.	Gilbert, Ariz. / Gilbert / Fresno State
15	Hanna Cavinder	G	5-6	Sr.	Gilbert, Ariz. / Gilbert, Fresno State
21	Lola Pendande	F	6-4	Sr.	Almeria, Spain / Ribet Academy / Utah
22	Chiso Okafor	F	6-1	So.	Mataró, Spain / IES Llavaneres
32	Lazaria Spearman	F	6-4	Fr.	Dacula, Ga. / Dacula
35	Latasha Lattimore	F	6-4	So.	Toronto, Ontario, Canada / Royal Crown / Texas
44	Kyla Oldacre	С	6-6	Fr.	Mason, Ohio / Mason

ALPHABETICAL

#	NAME	POS.	HT.	CL.	HOMETOWN / HS / LAST SCHOOL
14	Haley Cavinder	G	5-6	Sr.	Gilbert, Ariz. / Gilbert / Fresno State
15	Hanna Cavinder	G	5-6	Sr.	Gilbert, Ariz. / Gilbert, Fresno State
13	Lashae Dwyer	G	5-8	So.	Toronto, Ontario, Canada / Webb School
5	Karla Erjavec	G	5-10	Gr.	Zagreb, Croatia / Sport Gymnasium / Wyoming
3	Destiny Harden	F	6-0	Gr.	Chicago, III. / Morgan Park / West Virginia
1	Moulayna Johnson Sidi Baba	G/F	6-1	Sr.	Stockholm, Sweden / Solna Gymnasium
35	Latasha Lattimore	F	6-4	So.	Toronto, Ontario, Canada / Royal Crown / Texas
22	Chiso Okafor	F	6-1	So.	Mataró, Spain / IES Llavaneres
44	Kyla Oldacre	С	6-6	Fr.	Mason, Ohio / Mason
21	Lola Pendande	F	6-4	Sr.	Almeria, Spain / Ribet Academy / Utah
4	Jasmyne Roberts	G	5-10	So.	Jacksonville, Fla. / Bishop Kenny
0	Kenza Salgues	G	5-9	Sr.	Montpellier, France / INSEP
32	Lazaria Spearman	F	6-4	Fr.	Dacula, Ga. / Dacula
12	Ja'Leah Williams	G	5-9	So.	Pompano Beach, Fla. / Blanche Ely

BASKETBALL STAFF

Head Coach: Katie Meier (Duke '89 [B.A] & '90 [M.A.], 18th season)

Assistant Head Coach: Fitzroy Anthony (Palm Beach Atlantic '08, eighth season)

Assistant Coach: Shenise Johnson (Miami '12, second season)
Assistant Coach: Josh Petersen (Florida Sate '12, first season)

Director of Ops. / Recruiting: Lonnette Hall (CSU-Northridge '94, 16th season)
Director of Ops. / Special Projects: Margie Gill (Florida '03, ninth season)

Assistant Director of Ops.: Maria Brown (Miami '14, first season)
Director of Scouting / Analytics: Logan Hogrefe (Ohio State '20, second season)

Creative Content Specialist: Teren Hart (Miami '16, second season) Strength Coach: Brianne Brown (Southern Utah '15, first season) Athletic Trainer: Silver Harris (Miami '18, second season)

PRONUNCIATION GUIDE

NAME	FIRST	LAST	HOMETOWN
Lashae Dwyer	lah-SHAY	Dw-eye-ur	
Karla Erjavec	CAR-lah	AIR-yeh-vets	ZAH-greb
Latasha Lattimore	luh-TASH-uh	LAT-ih-more	
Katie Meier		MY-urr	
Chiso Okafor	CHEE-so	oh-kah-FOR	mah-tah-ROE
Kyla Oldacre	KYE-luh	OLD-ay-curr	
Lola Pendande		pen-DAHN-day	
Kenza Salgues		SAHL-guh	MOHN-pill-ee-AY
Moulayna Johnson Sidi Baba	Moo-LAY-nah	See-dee Bah-bah	
Ja'Leah Williams	juh-LEE-ah		

CLASS BREAKDOWN

OLAGO BILLAINDOWN	
Freshmen	2
Kyla Oldacre	
Lazaria Spearman	
Sophomores	5
Lashae Dwyer	
Latasha Lattimore	
Chiso Okafor	
Jasmyne Roberts	
Ja'Leah Williams	
Seniors	5
Haley Cavinder	
Hanna Cavinder	
Moulayna Johnson Sidi Baba	
Lola Pendande	
Kenza Salgues	
<u>Graduate</u>	2
Karla Erjavec	
Destiny Harden	
CECCOADUIC DDEAVDOW	

GEOGRAPHIC BREAKDOWN

OLOGINAPINO BINLANDON	
Arizona	2
Haley Cavinder	
Hanna Cavinder	
Canada	2
Lashae Dwyer	
Latasha Lattimore	
Croatia	1
Karla Erjavec	
Florida	2
Jasmyne Roberts	
Ja'Leah Williams	
France	1
Kenza Salgues	
Georgia	1
Lazaria Spearman	
Illinois	1
Destiny Harden	
Ohio	1
Kyla Oldacre	
Spain	2
Chiso Okafor	
Lola Pendande	
Civeden	
Sweden	1

Moulayna Johnson Sidi Baba

RECORD WHEN

- KECOKO WHEN -
At home10-4
On the road
Neutral site0-0
Scoring 90-plus points1-0
Scoring 80-plus points6-2
Scoring 70-plus points9-4
Scoring 60-plus points12-7
Scoring under 60 points1-1
Allowing under 60 points9-1
Allowing under 50 points5-0
Allowing under 40 points0-0
Leading at halftime12-1
Trailing at halftime1-6
Tied at halftime0-1
Outrebounding opponent
Outrebounded by opponent2-3 Rebounds tied0-2
Higher field goal percentage
Lower field goal percentage0-7
Field goal percentage tied0-0
Fewer turnovers
More turnovers
Turnovers tied
40-plus field goal percentage
Under 40 field goal percentage2-2
30-plus 3-point field goal percentage8-4
Under 30 3-point field goal percentage5-4
90-plus free throw percentage1-0
80-plus free throw percentage3-2
70-plus free throw percentage9-5
Under 70 free throw percentage4-3
20-plus 3-point attempts6-2
Under 20 3-point attempts7-5
More free throw attempts10-2
Fewer free throw attempts
Free throw attempts tied0-1 More made free throws
Wore made free throws
Fewer made free throws
40-plus free throw attempts0-0
30-plus free throw attempts2-0
20-plus free throw attempts
Under 20 free throw attempts8-5
20-plus turnovers forced7-2
15-plus turnovers forced12-5
10-plus turnovers forced12-7
Under 10 turnovers forced1-1
15-plus turnovers7-5
Under 15 turnovers6-3
20-plus assists2-0
15-plus assists10-2
Under 15 assists
More 3-pointers made8-1
Fewer 3-pointers made
3-pointers made tied
Final margin 10 or more points
Final margin fewer than 10 points
Final margin fewer than 5 points1-3
Overtime game0-1
With a 30-point scorer0-0
With a 20-point scorer5-4
With a 10-plus rebounder3-2
Versus ranked opponents2-3
Wearing white jerseys10-4
Wearing orange jerseys3-1
Wearing green jerseys0-3
Wearing black jerseys0-0
Wearing pink jerseys0-0
On Sundays5-4
On Mondays1-0
On Tuesdays1-0
On Wednesdays1-1
On Thursdaya
On Thursdays
On Fridays1-0
On Fridays1-0 On Saturdays0-0
On Fridays1-0

----- last time it happened

MIAMI INDIVIDUAL	Destinu Handen (22) ve Besten Callana (4/20/22)
Consecutive 20 point games Kelsey I	farshall (20 vs. [4/6] Indiana, 24 vs. [8/8] Maryland) (11/27-12/2/21)
Made 10-14 field goals	Haley Cavinder (10) vs. Florida (12/11/22)
Made 15-14 field goals	Tamara James (17) vs. Fairfield (12/28/04)
Made six 2 point field goals	
Made soven plus 2 point field goals	
Made 10 14 free throws	
Made 15-14 free throws	
Had 15 10 robounds	
Had 20 repounds	Beatrice Mompremier (22) vs. [22/20] Arizona State (3/24/19)
Had 10 , againsts	
	Destiny Harden (7) vs. Boston College (1/26/23)
	Brianna Jackson (5) at [14/14] Florida State (1/26/20)
20 points and 20 rehounds	atrice Mompremier (24 pts, 21 reb) vs. [11/11] Marquette (11/15/18)
20 points and 20 repodings	suite Montprentier (24 pts, 21 reb) vs. [11/11] Marquette (11/15/16)
MIAMI TEAM Secret 20, 20, points	95 at Elavida Stata (42/24/22)
Had 50 50 robounds	2
Made 25 20 field goals	
Made 40: field goals	
Made 10-14 3-point field goals	
Made 20 20 free throws	
Dished 20 conists	
), Erjavec (13), Dwyer (12), Cavinder (10) vs. Boston College (1/26/23)
Five players with 10+ points Harden (25	0), Erjavec (14), Marshall (12), Pendande (11), Williams (10) vs. USF (2/18/22)
Two players with 20+ points Jaiur labur (1	thae Dwyer (23), Destiny Harden (20) at Florida State (12/21/22)
	Emese Hof (12), Beatrice Mompremier (10) vs. FGCU (3/22/19)
Two players with double doubles Mo	mpremier (21 pts, 10 reb), Hof (10 pts, 12 reb) vs. FGCU (3/22/19)
Won by 40-49 points	
Won by 50+ points	
Wan in avartima	54-49 (OT) vs. Georgia Tech (1/30/20)
Lost in overtime	74-43 (OT) vs. Georgia Tech (1/30/20)
Defeated a ranked opponent	77-66 vs. [9/10] Virginia Tech (1/8/23)
Loet to a ranked opponent	71-61 at [20/18] NC State (1/19/23)
Lost to a top 6-10 opponent	
	66-63 vs. [5/5] Notre Dame (12/29/22)
Lost to a top-3 opponent	
MIAMI OPPONENT	
	85 at [24/23] North Carolina (2/6/22)
Scored 100+ points	
Won by 30-39 points	35 at [24/21] Syracuse (1/17/21)
Won by 40-49 points	47 at [24/23] North Carolina (2/6/22)
Won by 50+ points	58 vs. [1/1] Maryland (1/10/07)
Individual scored 30-39 pointsDa	rrione Rogers (36) & Aneesah Morrow (35) at DePaul (11/20/22)
Individual scored 40+ points	
	Angel REese (15) at [8/8] Maryland (12/2/21)
Individual had 20+ rebounds	
	Arsula Clark (10) vs. Tulane (12/5/21)
Individual had 5+ steals	Saniva Rivers (6) at [20/18] NC State (1/19/23)
Individual had 5+ blocks	Khadijah Brown (5) vs. Arkansas-Pine Bluff (12/6/21)



MEIER'S CAREER

Assistant Coach 1993-94

UNC Asheville Tulane

1994-99 Associate Head Coach

1999-2001 Tulane

Head Coach 2001-05

Charlotte Miami

2005-pres.

EDUCATION

Wheaton Central High School, 1985 Duke University

> B.A. English (Literature), 1989 M.A. English (Teaching English), 1990

NCAA APPEARANCES

2003 - Charlotte - First Round

2011 - Miami - Second Round

2012 - Miami - Second Round

2013 - Miami - First Round

2015 - Miami - Second Round

2016 - Miami - First Round

2017 - Miami - Second Round

2018 - Miami - First Round

2019 - Miami - Second Round

2022 - Miami Second Round

WNIT APPEARANCES

2004 - Charlotte - Second Round

2005 - Charlotte - First Round

2006 - Miami - Second Round

2010 - Miami - Finals

2014 - Miami - First Round

PLAYING CAREER

Wheaton Central High School, 1981-85 Duke University, 1985-90 BBC Mini-Flat Waregem (Belgium), 1990-93

MISCELLANEOUS

ACC Rookie of the Year, 1986
GTE Academic All-American, 1988
First Team All-ACC, 1990
Kodak/WBCA District All-American, 1990
Duke Hall of Honor Inductee, 2002
ACC 50th Anniversary Team, 2002
C-USA Coach of the Year, 2003
WBCA Regional Coach of the Year, 2003
ACC Legend, 2006
Wheaton Central HS HOF Inductee, 2009
ACC Coach of the Year, 2011
WBCA Region 2 Coach of the Year, 2011
AP National Coach of the Year, 2011
USA Basketball Coach of the Year, 2013
UM Sports HOF Inductee, 2017

HEAD COACH KATIE MEIER

18th Season | Duke, 1989 (B.A.) | Duke, 1990 (M.A.)

Career Record: 410-264 | UM Record: 334-219 | ACC Record: 142-136

Katie Meier completed her 17th season at the helm of the Hurricanes' women's basketball program in 2021-22. A well-known and respected figure in women's basketball with 21 years of head coaching experience, Meier has worked tirelessly to put her mark on Miami's program and to build a winning tradition.

In her 17 seasons leading the Canes, Meier has amassed 10 20-win seasons and coached the team to 12 postseason appearances, including 10 straight from 2009-2019. Meier is the all-time winningest basketball coach—men's or women's — at Miami with 324 career victories.

Through the 2021-22 campaign, Meier boasts a career record of 400-256 and holds a 324-211 mark during her time heading up the Miami program

Honors and Accolades

Meier has been recognized for her coaching success numerous times throughout her career. From being named a co-recipient of the 2013 USA Basketball National Coach of the Year award following a 9-0 record and gold medal at the 2013 FIBA U19 World Championship, to being inducted into the University of Miami Sports Hall of Fame in 2017, Meier's name has become synonymous with elite basketball.

One of the most prestigious honors bestowed on Meier came at the conclusion of the 2010-11 season when she was named the Associated Press National Coach of the Year - sharing the award with Connecticut's Geno Auriemma and Stanford's Tara VanDerveer. That season, Meier led the Hurricanes into the NCAA tournament for the first time since 2004 and coached the Canes to their first NCAA Tournament win since 1993.

The Canes entered the 2010-11 season with high internal expectations, but were picked eighth in the Preseason ACC Poll. Miami exceeded all outside expectations posting a perfect 20-0 record inside BankUnited Center and finished conference play with a 12-2 record, earning their first regular season conference title since joining the league in 2004. As a result, Meier was named the ACC Coach of the Year and later would be selected as the WBCA/RUSSELL ATHLETIC Region 2 Coach of the Year, as voted on by her peers.

During the 2011-12 season, Meier coached the Canes to their highest ranking in program history at No. 5. Miami went undefeated at home for the second consecutive season, pushing the home win streak to 40 games.

Six coaches who have been assistants for Meier during her head coaching career have gone on to earn Division I head coaching positions: Octavia Blue (Kennesaw State), Lynn Bria (Stetson), Amanda Butler (Florida and Clemson), Darrick Gibbs (North Florida), Carolyn Kieger (Penn State) and Stephanie McCormick (Western Carolina).

All About the Players

Meier has developed Miami into a program committed to its players and said players have flourished over the last 15 years.

Five All-Americans have emerged under Meier's tutelage: Tamara James (2006), Shenise Johnson (2011, 2012), Riquna Williams (2011, 2012), Adrienne Motley (2016) and Beatrice Mompremier (2019, 2020).

All five of those players were drafted into the WNBA following their time at Miami, most recently being Mompremier who was selected 20th overall by the Los Angeles Sparks in the 2020 WNBA Draft. In total, Meier has coached 24 players that have gone on to play professionally, whether that is in the WNBA or overseas.

Under Meier's direction, 12 players have earned All-ACC Team postseason accolades, including Shenise Johnson who earned ACC Player of the Year (2011). Five Canes have been tabbed to the ACC All-Defensive Team, while four rookies have made an appearance on the ACC All-Freshman Team. Emese Hof ('18), earned the first ACC Most Improved Player for Miami in program history.

Meier's players have also excelled in the classroom as 12 players have earned a spot on the ACC All-Academic team, with four players earning multi-year bids. Additionally, Miami has placed someone on the ACC Honor Roll in 15 of Meier's 15 seasons.

A New Era

Hired April 19, 2005, Meier was appointed by then-Miami AD Paul Dee in front of national and local media, fans, alumni and support staff, signifying the beginning of a new era.

Following an unprecedented career as one of the greatest athletes to ever play in the Atlantic Coast Conference, Meier quickly established herself in the coaching ranks. Following an impressive four-year tenure as the head coach at Charlotte where she helped bring the 49er program into national prominence, Meier made it clear that her goal was to make Miami one of the premier women's basketball programs in the country.

Creating a Winning Program

In her first season, Meier wasted little time in making the first steps towards those goals. The Hurricanes posted an impressive overall record of 17-13 and earned a berth into the second round of the 2006 WNIT. Standout Tamara James produced one of the greatest seasons ever seen by a UM player, becoming Miami's all-time leading scorer. James was selected with the eighth overall pick in the 2006 WNBA Draft by the Washington Mystics.

Over the next two years, the Hurricanes continued to develop under Meier's direction. Miami's Renee Taylor emerged as the ACC's leading scorer in 2006-07, while Maurita Reid finished the 2007-08 campaign with 110 steals (second in the ACC and fifth in the NCAA).

With the No. 21-ranked incoming recruiting class, Meier and the Hurricanes saw significant improvement during

the 2008-09 season. The freshman class was highlighted by McDonald's All-American Shenise Johnson of Henrietta, N.Y., and Riquna Williams from nearby Pahokee, Fla. Under Meier's guidance, Johnson was named the ACC Rookie of the Week on three occasions and was named to the ACC All-Freshmen team as well as ACC Honorable Mention. The versatile guard/forward also led the U19 USA team to a gold medal finish in the 2009 World Championships in Bangkok, Thailand.

The 2009-10 season was one of the most successful in program history. Under Meier's vision, the Hurricanes advanced to the WNIT Championship game. Miami posted a 22-14 overall record - the first 20-win campaign since the 2002-03 season and just the eighth all-time in history. In her sophomore season, Johnson was named first team All-ACC, while a healthy Riquna Williams garnered second-team honors. The tandem led Miami to a 5-1 WNIT record - the deepest postseason run in team history, with both earning all-tournament honors along the way.

Following the success of the 2009-10 campaign, Meier signed a contract extension through 2015 and the Hurricanes continued their rise in the ACC. Miami earned a conference regular season title in 2010-11 and returned to the NCAA Tournament for the first time in seven seasons. Johnson was named to four different All-America squads and became the second player in program history to be named the conference player of the year (Frances Savage - BIG EAST - 1992). Williams, along with Johnson, was named First Team All-ACC and was the conference scoring leader, posting 21.7 points per game.

Miami's dominance continued into the 2011-12 season. The Canes finished second in the conference standings with a record of 14-2 and were 26-6 overall, earning a No. 3 seed in the NCAA Tournament.

Seniors Shenise Johnson and Riquna Williams continued to shine in the ACC as the duo were second and third in the league in scoring and each were again named First Team All-ACC. Johnson was also named to the All-ACC Defensive Team for the third consecutive season and earned a place on five different All-America teams, including the WBCA squad for the second straight year. Williams earned AP All-America third team recognition in her final collegiate campaign as well.

After reaching the WNIT in 2014, Meier guided the Hurricanes back to the NCAA Tournament in 2015 and the 11th-seeded Hurricanes defeated No. 6 seed Washington in

the first round, before dropping their second round matchup against third-seeded lowa, the host school.

Earlier in the 2014-15 season, Meier also led the Hurricanes to the program's first win over a team in the top four of the AP Poll. They defeated No. 4/4 Notre Dame, 78-63, the Fighting Irish's only loss in their first two years in the ACC. Sophomore guard Adrienne Motley went on to be named a consensus First Team All-ACC pick after averaging 16.9 points on 49.2 percent shooting. Meier also earned her 250th career win during the season.

In 2015-16, Meier led Miami to a 24-9 record to tie for the fifth-most wins in a season in program history. Miami received a No. 5 seed the NCAA Tournament and made its fifth appearance in the field in the past six years. The 2015-16 campaign also saw the Hurricanes beat both Duke and North Carolina in the same year for the first time. The victory at North Carolina was good for the 200th of Meier's tenure at Miami. Adrienne Motley was also tabbed as a consensus First Team All-ACC honoree for the second straight year, in addition to garnering WBCA All-America Team Honorable Mention recognition.

In 2016-17, Meier guided the Hurricanes to a second straight 24-9 record. In the quarterfinals of the ACC Tournament, Miami again defeated a Florida State team ranked in the top 10, downing the No. 8/12 Seminoles, 56-54, to earn back-to-back semifinal appearances for the first time. The Hurricanes beat four top-25 teams, defeating three ranked teams – two of which were in the top 10 – away from home for the first time in the ACC era. Miami earned a No. 4 seed in the NCAA Tournament, hosting the first two rounds of play, and reached the second round for the fourth time in seven years.

Adrienne Motley and Jessica Thomas were both Second Team All-ACC picks in 2016-17, with Motley becoming Miami's fifth WNBA Draft pick. In addition, Motley, Thomas and Keyona Hayes formed the second Miami teammate trio to all reach 1,000 points and each signed a WNBA contract, the first time three Hurricanes in the same class did so.

Despite losing many talented players to graduation and injuries, Meier led the Hurricanes to a 21-11 finish in 2017-18 and surpassed 250 wins in her tenure with the program. Erykah Davenport, a Second Team All-ACC honoree, and Keyanna Harris became the first Miami seniors to make four straight NCAA Tournaments. Miami had two freshman all-league honorees for the first time since 1992-93 in the BIG EAST, as Mykea Gray and Kelsey Marshall both made the cut.

In 2018-19, Meier guided her team to a 10th consecutive postseason appearance, including an eighth trip to the NCAA Tournament in the last nine years and fifth straight NCAA Tournament bid. Miami also reached 20-plus wins for the ninth time in 10 years and double-digit ACC victories for the seventh time in nine years.

Establishing Her Legacy as a Player

Meier's success as a coach is a direct reflection of her playing career as a standout at Duke University. A four-year letter winner for the Blue Devils under head coach Debbie Leonard from 1986-90, Meier's name is scattered throughout the Duke record books.

She currently ranks among the school's all-time career leaders in scoring average (16.2 points per game), steals (232), free throws made (447) and free throws attempted (624). She is also listed among Duke's leaders in career points (1,761), field goals made (653), field goals attempted (1,283), assists (409) and rebounding average (6.1 rebounds per game).

Meier wasted no time making her mark at Duke, earning ACC Rookie of the Year and Basketball Yearbook Freshman All-America honors in 1986. Meier injured her knee in 1988 during her junior season and ultimately missed the entire 1988-89 campaign while recovering.

Meier returned to Duke for her senior season in 1990 without missing a beat, earning Kodak/WBCA District 2 All-America and All-ACC first team accolades while being named the Blue Devils' most valuable player.

In 2002, Meier was honored by Duke for her efforts as a player when she was named to the inaugural induction class in the Blue Devils' Hall of Honor. That same year, Meier was named to the ACC's 50th Anniversary Team. In 2006, she was once again honored by the conference when she was named an ACC Legend at the 2006 ACC Women's Basketball Tournament.

Meier's success on the court was only outdone by her accomplishments in the classroom. She was named to the Dean's List from 1986-88. In 1988 she also earned GTE Academic All-America Second Team honors.

After receiving a bachelor's degree in English with cum laude honors in 1989, Meier went on to earn a master's degree in teaching English from Duke in 1990.

Following her career at Duke, Meier moved overseas to play three seasons with BBC Mini-Flat Waregem in Belgium from 1990-93. There, she helped lead her team to three First Division regular season titles and one Belgian Cup Championship. While in Belgium, Meier also spent time teaching classes of conversational English while coaching teams of 15- to 17-year-olds.

A native of Wheaton, Ill., Meier graduated from Wheaton Central High School in 1985 and in October 2009 was inducted into her high school's athletic hall of fame.

MEIER YEAR-BY-YEAR					
		Overall	Conf.		Post-
Year	School	W-L	W-L	Finish	Season
2001-02	Charlotte	16-13	7-7	t-7	
2002-03	Charlotte	21-9	12-2	1	NCAA 0-1
2003-04	Charlotte	17-14	8-6	7	WNIT 1-1
2004-05	Charlotte	22-9	9-5	t-5	WNIT 0-1
2005-06	Miami	17-13	6-8	6	WNIT 1-1
2006-07	Miami	11-19	2-12	11	
2007-08	Miami	9-21	2-12	12	
2008-09	Miami	13-17	2-12	t-10	
2009-10	Miami	22-14	4-10	t-10	WNIT 5-1
2010-11	Miami	28-5	12-2	t-1	NCAA 1-1
2011-12	Miami	26-6	14-2	2	NCAA 1-1
2012-13	Miami	21-11	11-7	t-4	NCAA 0-1
2013-14	Miami	16-15	8-8	8	WNIT 0-1
2014-15	Miami	20-13	8-8	8	NCAA 1-1
2015-16	Miami	24-9	10-6	t-5	NCAA 0-1
2016-17	Miami	24-9	10-6	7	NCAA 1-1
2017-18	Miami	21-11	10-6	t-6	NCAA 0-1
2018-19	Miami	25-9	12-4	4	NCAA 1-1
2019-20	Miami	15-15	7-11	t-11	-
2020-21	Miami	11-11	8-10	-	-
2021-22	Miami	21-13	10-8	t-7	NCAA 1-1
2022-23	Miami	10-8	5-4	-	-
	Overall	410-264	180-1	55	14-15





Sr. • 5-9 • Montpellier, France

- Missed the 2021-22 season with a lower body injury
- · Has appeared in 32 games for the Hurricanes
- Led all freshmen in 3-pointers made with 11 in 2019-20
- Ranked the No. 20 international player in the 2018 class by ProspectsNations.com
- Has represented France at multiple FIBA events, including the U18 Women's European Championship (Division A) in Udine, Italy
- Graduated from INSEP, a French training institute for the nation's elite athletes between 15-18 (alums include Tony Parker and Clint Capela)





	8, vs. UMES (11/7/22) s. Florida State (1/5/20)
Points	

roiiits			
22-23	3, vs.	NC A&T	(11/25/22)
Career	. 7, v	s. UNCA	(12/20/19)

i leiu Guais	IVIAUC
22-23	1, vs. NC A&T (11/25/22)
	, 3x, ĺast at Virginia` (2/13/20)́

Field Goals Made

Field Goals Attem	iptea
22-23	5, vs. UMES (11/7/22)
Career7, 2x, last vs.	Florida State (1/5/20)

3-Point Field	Goals	Made	
22-23	1, vs.	NC A&T (11/25/22)
Career2.	3x. last	at Virginia	(2/13/20)

Cues Thusaus Made	
Free Throws Made	
00.00	

22-23		·	
Career2	2, 2x, last v	vs. UNCA (12	2/20/19)

Repound	S			
22-23		.2, vs.	FAU	(11/17/22)
Career				11/17/22

Assists	
22-23	2 vs. Boston I J (11/13/22)

Career2, 2x, las	
Blocks	

Diocks
22-23
ZZ-ZJ
Career
Career

oteais	
2-23	
Career	



CAREER STATS

CANEEN CIAIC																				
	Field Goals			3-Poi	3-Point F-Throws			Rebounds									Sco	ring		
SEASON	TEAM	GP-GS	MIN/AVG	FG-FGA	FG%	3FG-3FGA	3FG%	FT-FTA	FT%	OFF	DEF	тот	AVG	PF-FO	Α	то	BLK	STL	PTS	AVG
2019-20	UM	25-0	205/8.2	11-49	.224	11-46	.239	4-6	.667	1	12	13	0.5	10-0	9	18	0	0	37	1.5
2020-21	UM	4-0	12/3.0	0-1	BV.BEVIDIS	STATS	.000	0-0	.000	0	0	0	0.0	1-0	0	1	0	0	0	0.0
2022-23	UM	9-0	42/4.6	4-23	.174	3-20	.150	0-0	.000	2	4	6	0.7	3-0	2	2	0	0	11	1.2
ТОТ	AL	38-0	259/6.8	15-73	.205	14-67	.209	4-6	.667	3	16	19	0.5	14-0	11	21	0	0	48	1.3

2022-23 game-by-game

				Tota	al	3-Point	ers	Free th	rows	ı	Rebo	unds	5							
Opponent	Date	GS	MIN	FG-FGA	PCT	3FG-3FGA	PCT	FT-FTA	PCT	OFF	DEF	тот	AVG	PF	A	то	BLK	STL I	PTS	AVG
UMES	11/07/2022		08:13	0-5	.000	0-4	.000	0-0	.000	1	0	1	1.0	1	0	1	0	0	0	0.0
Boston U.	11/13/2022		05:10	0-2	.000	0-2	.000	0-0	.000	0	0	0	0.5	0	2	0	0	0	0	0.0
Fla. Atlantic	11/16/2022		06:09	0-3	.000	0-2	.000	0-0	.000	1	1	2	1.0	0	0	0	0	0	0	0.0
at Loyola Chicago	11/22/2022		02:24	0-1	.000	0-1	.000	0-0	.000	0	1	1	1.0	1	0	0	0	0	0	0.0
N.C. A&T	11/25/2022		05:21	1-3	.333	1-3	.333	0-0	.000	0	0	0	0.8	0	0	0	0	0	3	0.6
North Florida	12/04/2022		10:27	3-6	.500	2-5	.400	0-0	.000	0	1	1	0.8	1	0	1	0	0	8	1.8
at Florida St.	12/21/2022		00:22	0-1	.000	0-1	.000	0-0	.000	0	0	0	0.7	0	0	0	0	0	0	1.6
Wake Forest	01/15/2023		02:39	0-2	.000	0-2	.000	0-0	.000	0	0	0	0.6	0	0	0	0	0	0	1.4
Boston College	01/26/2023		01:03	0-0	.000	0-0	.000	0-0	.000	0	1	1	0.7	0	0	0	0	0	0	1.2
Totals		0	41:49	4-23	.174	3-20	.150	0-0	.000	2	4	6	0.7	3	2	2	0	0	11	1.2

Player Averages

Games Played	Minutes/ game	Points/ game	FG Pct	3FG Pct	FT Pct	Rebounds/ game	Assists/ game	Turnovers/ game	Assist/Turnover ratio	Steals/ game	Blocks/ game
9	4.6	1.2	17.4	15.0	0.0	0.7	0.2	0.2	1.0	0.0	0.0





F • Moulayna Johnson Sidi Baba Sr. • 6-1 • Stockholm, Sweden

- Made her first appearance in 2022-23 against NC A&T, recording three points and a rebound
- Consistent rebounder for the Hurricanes, tallying 22 games with five-plus rebounds -- including two with 10 or more boards
- Four-star international prospect according to Keil Moore Basketball
- Represented Sweden in August 2018 at the FIBA U18 Women's European Championship in Udine, Italy
- The second Swedish player to sign with Miami during Katie Meier's tenure





	8, vs. NC A&T (11/25/22) 33, vs. DePaul (11/23/19)
Points	3, vs. NC A&T (11/25/22)
	vs. North Florida (11/28/20)

Repounds					
22-233,	VS.	Virginia	Tech	(1/8/23))
Career	.16,	vs. Syra	cuse	2/3/22)

4, vs. DePaul (11/23/19)
2, 2x, last vs. NC A&T (11/22/19)

Blocks	
22-23	
Career 1, 6x, last vs. RMU (

Field Goals	Made
22-23	1, vs. NC A&T (11/25/22)
Career	6, vs. North Florida (11/28/20)

Field Go	als Attempted
22-23	1, 4x, last at Pitt (1/1/23)
Caroar	12 vo North Florida (11/20/20)

3-Point Field Goals	Made
00.00	

22-23 Career.....3, vs. North Florida (11/28/20) 3-Point Field Goals Attempted

Career..5, 2x, last vs. Virginia Tech (3/4/21)

Free Throws Atte	mpted
22-23	2, vs. UNC (1/5/23)
	t Wake Forest (1/7/21)

D	ubles	`	,
NCAA	git Game		

CAREER STATS

			. •																	
				Field G	ioals	3-Poi	nt	F-Thr	ows		Rebo	unds	5					Sco	ring	
SEASON	TEAM	GP-GS	MIN/AVG	FG-FGA	FG%	3FG-3FGA	3FG%	FT-FTA	FT%	OFF	DEF	TOT	AVG	PF-FO	Α	то	BLK	STL	PTS	AVG
2019-20	UM	25-3	396/15.8	20-77	.260	10-44	.227	8-16	.500	22	36	58	2.3	19-0	20	24	1	9	58	2.3
2020-21	UM	19-6	359/18.9	22-79	.278	9 <u>-37</u>	.243	16-22	.727	18	50	68	3.6	20-0	7	14	2	4	69	3.6
2021-22	UM	31-0	445/14.3	14-	BY GENUIS	STATS PORTS 4-31	.129	16-24	.667	22	87	109	3.5	21-0	14	21	3	9	48	1.5
2022-23	UM	7-0	39/5.6	1-4	.250	0-0	.000	2-3	.667	1	6	7	1.0	1-0	0	3	0	0	4	0.6
тот	AL	82-9	1238/15.1	57-230	.248	23-112	.205	42-65	.646	63	179	242	3.0	61-0	41	62	6	22	179	2.2


2022-23 game-by-game

				Tot	al	3-Point	Free t	hrows	Rebounds											
Opponent	Date	GS	MIN	FG-FGA	PCT	3FG-3FGA	PCT	FT-FTA	PCT	OFF	DEF	тот	AVG	PF	A	то	BLK	STL	PTS	AVG
N.C. A&T	11/25/2022		07:41	1-1	1.000	0-0	.000	1-1	1.000	0	1	1	1.0	0	0	0	0	0	3	3.0
Columbia	11/27/2022		05:53	0-1	.000	0-0	.000	0-0	.000	1	0	1	1.0	0	0	0	0	0	0	1.5
Florida	12/11/2022		03:53	0-0	.000	0-0	.000	0-0	.000	0	0	0	0.7	0	0	1	0	0	0	1.0
at Florida St.	12/21/2022		07:02	0-1	.000	0-0	.000	0-0	.000	0	0	0	0.5	1	0	1	0	0	0	0.8
at Pittsburgh	01/01/2023		03:40	0-1	.000	0-0	.000	0-0	.000	0	0	0	0.4	0	0	1	0	0	0	0.6
North Carolina	01/05/2023		04:49	0-0	.000	0-0	.000	1-2	.500	0	2	2	0.7	0	0	0	0	0	1	0.7
Virginia Tech	01/08/2023		06:21	0-0	.000	0-0	.000	0-0	.000	0	3	3	1.0	0	0	0	0	0	0	0.6
Totals		0	39:19	1-4	.250	0-0	.000	2-3	.667	1	6	7	1.0	1	0	3	0	0	4	0.6

Player Averages

Games Played	Minutes/ game	Points/ game	FG Pct	3FG Pct	FT Pct	Rebounds/ game	Assists/ game	Turnovers/ game	Assist/Turnover ratio	Steals/ game	Blocks/ game
7	5.6	0.6	25.0	0.0	66.7	1.0	0.0	0.4	0.0	0.0	0.0





Gr. • 6-0 • Chicago, III.

- · Has scored in double-figures in 13 of 19 games played this season
- Set new career highs in steals (seven) and free throws made (11) against Boston College (1/26)
- Scored 15 straight points, including the game-winning buzzer-beater, to take down No. 4 Louisville in the ACC Tournament quarterfinals
- 2022 ACC All-Tournament team member
- Sat out the 2018-19 season due to NCAA transfer rules
- · Listed as a four-star recruit by ProspectsNation.com and a three-star prospect by espnW HoopGurlz
- · Earned Chicago Tribune Second Team All-State and USA TODAY All-USA Illinois Second Team honors



Minut	es					
22-23	3	55.	2x. I	ast	at I	٧

IC State (1/19/23) Career......39, vs. Virginia Tech (3/4/21)

22-2323, vs. Boston College (1/26/23) Career.....27, 2x, last vs. Louisville (3/4/22)

Rebounds

22-23 .. 10, 2x, last vs. Columbia (11/27/22) Career....... 13, vs. Jacksonville (11/25/20)

Assists

22-23 6, vs. Wake Forest (1/15/23) Career............ 6, vs. Wake Forest (1/15/23)

22-23 7, vs. Boston College (1/26/23) Career...... 7, vs. Boston College (1/26/23)

Blocks

Field Goals Made

Field Goals Attempted

22-23 ..14, 2x, last vs. Boston College (1/26/23) Career............19, vs. Virginia Tech (3/4/21)

3-Point Field Goals Made 22-23 4, 2x, last at Florida St. (12/21/22) Career... 4, 4x, last at Florida St. (12/21/22)

3-Point Field Goals Attempted 22-23 8, 2x, last at Florida St. (12/21/22) Career... 8, 2x, last at Florida St. (12/21/22)

Free Throws Made

22-23 11, vs. Boston College (1/26/23) Career..... 11, vs. Boston College (1/26/23)

Free Throws Attempted 22-23 16, vs. Boston College (1/26/23) Career..... 16, vs. Boston College (1/26/23)

ubles

2, last vs. Columbia (11/27/22) 7, last vs. Columbia (11/27/22)

☑igit Game

2022-23 game-by-game

				Tota	al	3-Point	ers	Free tl	hrows		Reb	ounds	5							
Opponent	Date	GS	MIN	FG-FGA	PCT	3FG-3FGA	PCT	FT-FTA	PCT	OFF	DEF	TOT	AVG	PF	Α	то	BLK	STL	PTS	AVG
UMES	11/07/2022	*	20:39	5-11	.455	0-2	.000	3-4	.750	5	5	10	10.0	0	3	0	2	1	13	13.0
Stetson	11/10/2022	*	20:30	2-4	.500	0-1	.000	8-11	.727	2	4	6	8.0	2	2	0	0	2	12	12.5
Boston U.	11/13/2022	*	22:53	5-10	.500	4-6	.667	0-0	.000	0	4	4	6.7	2	4	1	0	4	14	13.0
Fla. Atlantic	11/16/2022	*	16:17	1-5	.200	0-2	.000	1-2	.500	1	1	2	5.5	2	1	0	0	1	3	10.5
at DePaul	11/20/2022	*	31:14	6-13	.462	3-6	.500	3-4	.750	2	4	6	5.6	4	0	2	0	2	18	12.0
at Loyola Chicago	11/22/2022	*	26:20	5-7	.714	1-2	.500	1-1	1.000	1	3	4	5.3	0	3	3	0	1	12	12.0
N.C. A&T	11/25/2022	*	16:24	3-4	.750	1-2	.500	1-2	.500	0	0	0	4.6	2	2	1	0	1	8	11.4
Columbia	11/27/2022	*	28:54	5-11	.455	1-4	.250	0-0	.000	2	8	10	5.3	4	3	4	1	1	11	11.4
Michigan	12/01/2022	*	25:44	5-10	.500	3-6	.500	0-0	.000	2	2	4	5.1	4	3	4	0	2	13	11.6
North Florida	12/04/2022	*	21:46	3-6	.500	2-3	.667	1-2	.500	0	4	4	5.0	1	2	3	0	1	9	11.3
Florida	12/11/2022	*	34:43	5-13	.385	2-8	.250	6-7	.857	2	5	7	5.2	4	2	0	0	2	18	11.9
at Florida St.	12/21/2022	*	31:05	7-14	.500	4-8	.500	2-2	1.000	1	4	5	5.2	2	1	5	0	3	20	12.6
Notre Dame	12/29/2022	*	26:31	5-13	.385	0-6	.000	2-3	.667	2	7	9	5.5	4	2	1	0	5	12	12.5
at Pittsburgh	01/01/2023	*	30:35	2-6	.333	0-2	.000	0-0	.000	1	3	4	5.4	2	2	2	0	1	4	11.9
at Georgia Tech	01/12/2023		18:17	5-8	.625	2-4	.500	1-1	1.000	0	3	3	5.2	1	3	1	0	3	13	12.0
Wake Forest	01/15/2023	*	32:42	5-12	.417	0-3	.000	3-4	.750	0	3	3	5.1	2	6	3	0	1	13	12.1
at NC State	01/19/2023	*	35:24	3-10	.300	0-5	.000	0-0	.000	1	6	7	5.2	3	0	3	0	2	6	11.7
Boston College	01/26/2023	*	31:18	6-14	.429	0-4	.000	11-16	.688	3	4	7	5.3	2	1	2	0	7	23	12.3
at Wake Forest	01/29/2023	*	24:25	4-10	.400	0-3	.000	0-0	.000	0	5	5	5.3	2	1	4	1	0	8	12.1
Totals		18	495:41	82-181	.453	23-77	.299	43-59	.729	25	75	100	5.3	43	41	39	4	40	230	12.1

Player Averages

Games Played	Minutes/ game	Points/ game	FG Pct	3FG Pct	FT Pct	Rebounds/ game	Assists/ game	Turnovers/ game	Assist/Turnover ratio	Steals/ game	Blocks/ game
19	26.1	12.1	45.3	29.9	72.9	5.3	2.2	2.1	1.1	2.1	0.2

Career Stats

				Field G	oals	3-Poi	nt	F-Thro	ws		Rebo	unds						Sco	ring	
SEASON	TEAM	GP-GS	MIN/AVG	FG-FGA	FG%	3FG-3FGA	3FG%	FT-FTA	FT%	OFF	DEF	TOT	AVG	PF-FO	Α	то	BLK	STL	PTS	AVG
2017-18	WVU	35-0	286/8.2	35-79	.443	0-0	.000	18-41	.439	25	26	51	1.5	34-1	12	23	10	19	88	2.5
2019-20	UM	25-15	415/16.6	46-127	.362	12-41	.293	18-31	.581	35	63	98	3.9	58-1	15	39	9	22	122	4.9
2020-21	UM	22-21	519/23.6	89-178	.500	19-61	.311	39-61	.639	32	86	118	5.4	42-0	29	38	9	27	236	10.7
2021-22	UM	24-21	497/20.7	71-	LIVE!	STATS	.341	27-39	.692	27	73	100	4.2	43-0	19	43	6	32	184	7.7
2022-23	UM	19-18	496/26.1	82-181 ⁸		^{DRTS} 23-77	.299	43-59	.729	25	75	100	5.3	43-0	41	39	4	40	230	12.1
TOTAL F	OR UM	90-75	1927/21.4	288-648	.444	69-223	.309	127-190	.668	119	297	416	4.6	186-1	104	159	28	121	772	8.6
ТОТ	AL	125-75	2213/17.7	323-727	.444	69-223	.309	145-231	.628	144	323	467	3.7	220-2	116	182	38	140	860	6.9





So. • 5-10 • Jacksonville, Fla.

- Posted career highs in scoring (23), field goals made (eight), 3-point field goals made (five) and minutes (334) against Virginia Tech (1/8)
- In high school, averaged 18.6 points and 8.5 rebounds, 3.0 assists and 3.3 steals per game as a senior
- Led her team to the Florida High School Athletic Association's Final Four, team was named District Champions
- Tabbed the Florida Times-Union All-First Coast Player of the Year and News4Jax Player of the Year two years in a row
- Named 2021 USA TODAY Greater Jacksonville Female Athlete of the Year





Minutes				
22-23	34, vs.	Virginia	Tech	(1/8/23)
Career				

Points 22-2323, vs. Virginia Tech (1/8/23) Career......23, vs. Virginia Tech (1/8/23)

Rebounds	9, 2x, last vs. UNC (1/5/23)
22-20	9, 2x, last vs. UNC (1/5/23)
NC44	,

Steals		
22-23	4, vs.	UNF (12/4/22)
Career	4, 2x, last vs.	UNF (12/4/22)

Blocks	
22-23 1, 4x,	Isat at NC State (1/19/23)
Career	2. at Virginia (2/15/22)

Field Goa	s Made	
22-23	8, vs. Virginia Tech (1/8/23))
Career	8. vs. Virginia Tech (1/8/23)	ĺ

Field Goals	Attem	pted	
22-23	.12, vs.	Virginia	Tech (1/8/23)
Career			Took (1/0/02)

Career 12, vs. Virginia Tech (1/8/23)	
3-Point Field Goals Made	

o i oniti i icia coa	io inaac
22-23 5, vs.	Virginia Tech (1/8/23)
Career	Virginia Tech (1/8/23)

3-Point Field Goals Attempted	
22-237, vs. Virginia Tech (1/8/23	3)
Career7, vs. Virginia Tech (1/8/23	3)

Free Throws Made

22-23 .. 4, 3x, last at Wake Forest (1/29/23) Career 4, 3x, last at Wake Forest (1/29/23)

Free Throws Attempted 22-236, vs. Florida (12/11/22)

Career	6, vs. Florida (12/11/	22)
Double-Double	s	

<u> </u>
Career
Jai 661

Double-Digit Game		
22-23	5	
Career	6	

2022-23 game-by-game

				Tot	al	3-Point	ers	Free th	irows	I	Rebo	und	S							
Opponent	Date	GS	MIN	FG-FGA	PCT	3FG-3FGA	PCT	FT-FTA	PCT	OFF	DEF	тот	AVG	PF	Α	то	BLK	STL	PTS	AVG
UMES	11/07/2022		20:16	4-10	.400	1-4	.250	3-4	.750	3	2	5	5.0	1	1	4	1	0	12	12.0
Stetson	11/10/2022		15:00	1-3	.333	1-2	.500	2-2	1.000	1	2	3	4.0	1	0	0	1	0	5	8.5
Boston U.	11/13/2022		20:31	1-6	.167	0-2	.000	0-0	.000	2	2	4	4.0	2	1	0	0	0	2	6.3
Fla. Atlantic	11/16/2022		14:15	1-5	.200	0-2	.000	0-0	.000	0	6	6	4.5	4	2	1	0	0	2	5.3
at DePaul	11/20/2022		08:27	1-1	1.000	1-1	1.000	3-4	.750	0	3	3	4.2	1	0	0	0	1	6	5.4
at Loyola Chicago	11/22/2022		11:56	2-4	.500	0-1	.000	0-0	.000	0	3	3	4.0	1	1	0	1	0	4	5.2
N.C. A&T	11/25/2022		16:15	4-8	.500	1-1	1.000	0-1	.000	1	4	5	4.1	3	2	1	0	2	9	5.7
Columbia	11/27/2022		12:14	2-5	.400	1-1	1.000	0-1	.000	2	1	3	4.0	1	1	0	0	0	5	5.6
Michigan	12/01/2022		07:09	0-1	.000	0-1	.000	3-4	.750	0	1	1	3.7	1	0	1	0	0	3	5.3
North Florida	12/04/2022		18:46	3-7	.429	1-3	.333	1-1	1.000	1	1	2	3.5	0	4	0	0	4	8	5.6
Florida	12/11/2022		20:18	0-1	.000	0-1	.000	4-6	.667	2	2	4	3.5	2	1	0	0	0	4	5.5
at Florida St.	12/21/2022		09:45	1-2	.500	0-0	.000	0-0	.000	1	2	3	3.5	0	1	0	0	0	2	5.2
Notre Dame	12/29/2022		13:29	2-8	.250	0-1	.000	3-4	.750	4	2	6	3.7	2	1	2	0	2	7	5.3
at Pittsburgh	01/01/2023		28:34	5-9	.556	2-5	.400	3-4	.750	2	7	9	4.1	3	2	1	0	3	15	6.0
North Carolina	01/05/2023	*	27:11	2-6	.333	2-4	.500	4-4	1.000	1	8	9	4.4	5	2	3	0	1	10	6.3
Virginia Tech	01/08/2023	*	34:16	8-12	.667	5-7	.714	2-2	1.000	0	8	8	4.6	1	1	0	0	0	23	7.3
at Georgia Tech	01/12/2023	*	27:30	3-6	.500	0-2	.000	1-2	.500	3	3	6	4.7	1	1	1	0	1	7	7.3
Wake Forest	01/15/2023	*	19:58	2-5	.400	0-1	.000	1-3	.333	1	4	5	4.7	3	1	0	0	0	5	7.2
at NC State	01/19/2023	*	34:06	2-4	.500	1-1	1.000	1-1	1.000	0	3	3	4.6	1	3	3	1	0	6	7.1
Boston College	01/26/2023	*	22:33	3-7	.429	0-1	.000	0-0	.000	1	2	3	4.6	2	2	1	1	0	6	7.1
at Wake Forest	01/29/2023	*	31:27	3-6	.500	0-1	.000	4-4	1.000	3	4	7	4.7	3	1	1	0	0	10	7.2
Totals		7	413:56	50-116	.431	16-42	.381	35-47	.745	28	70	98	4.7	38	28	19	5	14	151	7.2

Player Averages

Games Played	Minutes/ game	Points/ game	FG Pct	3FG Pct	FT Pct	Rebounds/ game	Assists/ game	Turnovers/ game	Assist/Turnover ratio	Steals/ game	Blocks/ game
21	19.7	7.2	43.1	38.1	74.5	4.7	1.3	0.9	1.5	0.7	0.2

CAREER STATS

				Field G	ioals	3-Poi	nt	F-Thr	ows		Rebo	unds							Scor	ring
SEASON	TEAM	GP-GS	MIN/AVG			3FG-3FGA	3FG%	FT-FTA	FT%	OFF	DEF	TOT	AVG	PF-FO	Α	то	BLK	STL	PTS	AVG
2021-22	UM	28-0	225/8.0	22-4 _{NC44}	LLYE BÝ GENTÚS S	STATS	.385	5-9	.556	11	30	41	1.5	29-0	11	22	2	21	54	1.9
2022-23	UM	21-7	414/19.7	50-116	.431	16-42	.381	35-47	.745	28	70	98	4.7	38-1	28	19	5	14	151	7.2
тот	AL	49-7	639/13.0	72-163	.442	21-55	.382	40-56	.714	39	100	139	2.8	67-1	39	41	7	35	205	4.2





Sr. • 5-10 • Zagreb, Croatia

- In ACC play last season, averaged 3.2 assists per game and a 1.6 assist/turnover ratio
- Tallied 22 multi-assist games last season and recorded five or more assists in seven games
- · Transferred to Miami in 2020 after playing two seasons at Wyoming
- Named to the Mountain West All-Freshman Team in 2018-19
- Member of the U18 and U20 National Women's Team in Croatia
- Represented Croatia at the FIBA Women's Eurobasket Qualifiers in Nov. 2020
- · Both parents, Mlhaden and Ivana, played basketball professionally and father served as an assistant coach for the Croatian national team from 2009-11; 2013



Minutes	
22-23	38, vs. Notre Dame (12/29/22)
	42 at San Diego State (1/8/20)*

Points

22-23 13, vs. Boston College (1/26/23) Career.....19, vs. South Alabama (3/24/19)*

Rebounds

22-23 4, 3x, last vs. Columbia (11/27/22) Career........... 8, at New Mexico (12/7/19)*

Assists

22-23 4, 3x, last at Loyola (11/22/22) Career......10, vs. San Jose State (3/4/19)*

22-233, at DePaul (11/20/22) Career........6, vs. Chadron State (11/8/18)*

Blocks

Field Goals Made

22-23 6, vs. Boston College (1/26/23) Career... 7, 2x, last at New Mexico (12/7/19)*

Field Goals Attempted 22-23 10, vs. Boston College (1/26/23) Career..... 16, vs. San Diego State (1/9/19)*

3-Point Field Goals Made

3-Point Field Goals Attempted

22-23 5, 3x, last at Pitt (1/1/23) Career...... 7, 2x, last vs. Tulane (12/5/21)

Free Throws Made

22-232, vs. Stetson (11/10/22) Career......6, vs. Colorado (11/17/19)*

Free Throws Attempted

ubles

Digit Game الم Dou

22-23

2022-23 game-by-game

				Tota	ıl	3-Pointe	ers	Free th	rows	F	Rebo	unds	5							
Opponent	Date	GS	MIN	FG-FGA	PCT	3FG-3FGA	PCT	FT-FTA	PCT	OFF	DEF	тот	AVG	PF	A	тοι	BLK S	STL I	PTS	AVG
UMES	11/07/2022	*	22:05	0-6	.000	0-5	.000	0-0	.000	0	3	3	3.0	0	2	4	0	2	0	0.0
Stetson	11/10/2022	*	22:41	2-7	.286	0-3	.000	2-2	1.000	0	4	4	3.5	1	2	2	1	2	6	3.0
Boston U.	11/13/2022	*	21:51	0-2	.000	0-2	.000	0-0	.000	0	2	2	3.0	1	4	2	0	1	0	2.0
Fla. Atlantic	11/16/2022	*	18:29	4-9	.444	3-4	.750	0-0	.000	0	1	1	2.5	0	2	1	0	0	11	4.3
at DePaul	11/20/2022	*	30:09	0-4	.000	0-2	.000	0-0	.000	0	0	0	2.0	1	4	5	0	3	0	3.4
at Loyola Chicago	11/22/2022	*	25:22	2-6	.333	1-4	.250	0-0	.000	0	2	2	2.0	1	4	0	0	1	5	3.7
N.C. A&T	11/25/2022	*	21:33	3-8	.375	2-5	.400	0-0	.000	0	4	4	2.3	1	3	2	0	1	8	4.3
Columbia	11/27/2022	*	17:57	1-4	.250	1-3	.333	0-0	.000	0	4	4	2.5	3	1	0	0	0	3	4.1
Michigan	12/01/2022	*	27:54	2-4	.500	0-2	.000	0-0	.000	0	1	1	2.3	1	0	5	0	0	4	4.1
North Florida	12/04/2022	*	20:55	0-6	.000	0-4	.000	0-0	.000	0	0	0	2.1	0	1	0	0	0	0	3.7
Florida	12/11/2022	*	14:24	1-5	.200	1-4	.250	0-0	.000	0	1	1	2.0	0	0	1	0	1	3	3.6
at Florida St.	12/21/2022	*	11:29	2-7	.286	0-4	.000	0-0	.000	0	0	0	1.8	1	2	1	0	0	4	3.7
Notre Dame	12/29/2022	*	37:56	3-10	.300	0-3	.000	0-0	.000	0	3	3	1.9	1	3	3	0	2	6	3.8
at Pittsburgh	01/01/2023	*	22:27	1-6	.167	1-5	.200	1-2	.500	1	1	2	1.9	2	2	1	0	1	4	3.9
North Carolina	01/05/2023	*	24:51	3-8	.375	1-4	.250	0-0	.000	0	0	0	1.8	2	3	3	0	0	7	4.1
Virginia Tech	01/08/2023	*	24:13	1-3	.333	0-2	.000	0-0	.000	0	2	2	1.8	0	2	1	0	0	2	3.9
at Georgia Tech	01/12/2023	*	18:26	1-4	.250	0-3	.000	0-0	.000	0	0	0	1.7	1	1	1	0	0	2	3.8
Wake Forest	01/15/2023		19:20	0-2	.000	0-1	.000	0-0	.000	0	0	0	1.6	0	3	2	0	1	0	3.6
at NC State	01/19/2023		07:41	0-1	.000	0-0	.000	0-0	.000	0	1	1	1.6	1	1	2	0	0	0	3.4
Boston College	01/26/2023		25:24	6-10	.600	1-2	.500	0-0	.000	0	3	3	1.7	0	3	1	0	2	13	3.9
at Wake Forest	01/29/2023		08:30	0-1	.000	0-1	.000	0-0	.000	1	1	2	1.7	0	0	0	0	0	0	3.7
Totals		17	443:38	32-113	.283	11-63	.175	3-4	.750	2	33	35	1.7	17	43	37	1	17	78	3.7

Player Averages

Games Played	Minutes/ game	Points/ game	FG Pct	3FG Pct	FT Pct	Rebounds/ game	Assists/ game	Turnovers/ game	Assist/Turnover ratio	Steals/ game	Blocks/ game
21	21.1	3.7	28.3	17.5	75.0	1.7	2.0	1.8	1.2	0.8	0.0

CARFFR STATS

				Field G	oals	3-Poir	nt	F-Thre	ows		Rebo	unds							Sco	ring
SEASON	TEAM	GP-GS	MIN/AVG	FG-FGA	FG%	3FG-3FGA	3FG%	FT-FTA	FT%	OFF	DEF	TOT	AVG	PF-FO	Α	то	BLK	STL	PTS	AVG
2018-19	UW	34-34	1073/31.5	117-297	.394	33-99	.333	35-46	.761	7	82	89	2.6	58-0	124	90	6	28	302	8.9
2019-20	UW	22-18	592/26.9	49-148	.331	17-55	.309	23-28	.821	4	63	67	3.0	31-0	70	44	3	9	138	6.3
2020-21	UM	17-6	365/21.5	27-81	.333	15-47	.319	3-4	.750	3	18	21	1.2	22-0	34	20	0	9	72	4.2
2021-22	UM	34-34	974/28.7	79-205	<i>\}</i> ₹	A75 103	.359	35-44	.795	10	82	92	2.7	43-0	94	74	5	26	230	6.8
2022-23	UM	21-17	444/21.1	32-11By 61	NIŃ B BÓRI	11-63	.175	3-4	.750	2	33	35	1.7	17-0	43	37	1	17	78	3.7
TOTAL FO	R UM	72-57	1784/24.8	138-399	.346	63-213	.296	41-52	.788	15	133	148	2.1	82-0	171	131	6	52	380	5.3
TOTA	۱L	128-109	3448/26.9	304-844	.360	113-367	.308	99-126	.786	26	278	304	2.4	171-0	365	265	15	89	820	6.4





So. • 5-9 • Pompano Beach, Fla

- Played the best game of her career against Columbia, totaling a career-high 28 points, 10 made field goals and seven made free throws
- Became the fifth Hurricane in program history to earn ACC All-Freshman Team
- 2022 Bob Bradley Spirit and Courage Award recipient
- · Has tallied 14 double-digit outings in her career
- · Named the Sun Sentinel Broward County Class 7A-6A Player of the Year in 2019-20
- · Earned a spot on the Miami Herald's First Team and Sun Sentinel's First Team for two years straight
- As a senior, served as team captain and led her team to its first state championship since 1992



Minutes					
22-23	.40,	VS.	Florida	(12/11)	22)
Career	.40,	VS.	Florida	(12/11	22)

Points 22-2328, vs. Columbia (11/27/22) Career......28, vs. Columbia (11/27/22)

Rebounds ..7, at Florida St. (12/21/22)

22-237, at Florida St. (12/21/22) Career......10, at Wake Forest (1/27/22)

22-23 .. 4, 5x, last vs. Wake Forest (1/15/23)

Career......7, vs. UAPB (12/6/21)

Steals

22-23 5, vs. UMES (11/7/22) Career......6, vs. UAPB (12/6/21) **Blocks**

Field Goals Made

22-2310, vs. Columbia (11/27/22) Career......10, vs. Columbia (11/27/22)

Field Goals Attempted 22-2314, vs. Columbia (11/27/22) Career.....14, vs. Columbia (11/27/22)

3-Point Field Goals Made

22-232, vs. Stetson (11/10/22) Career.....2, vs. Stetson (11/10/22)

3-Point Field Goals Attempted

22-233, vs. Stetson (11/10/22) Career..... 3, 2x, last vs. Stetson (11/10/22)

Free Throws Made

22-237, vs. Columbia (11/27/22) Career.....7, vs. Columbia (11/27/22)

Free Throws Attempted

22-2311, vs. Columbia (11/27/22) Career......11, vs. Columbia (11/27/22)

Double-Doubles

22-23 Career.....



2022-23 game-by-game

				Tota	al	3-Point	ers	Free th	irows		Rebo	und	5							
Opponent	Date	GS	MIN	FG-FGA	PCT	3FG-3FGA	PCT	FT-FTA	PCT	OFF	DEF	тот	AVG	PF	Α	то	BLK S	STL	PTS	AVG
UMES	11/07/2022	*	22:19	6-7	.857	1-2	.500	1-1	1.000	0	5	5	5.0	2	3	2	1	5	14	14.0
Stetson	11/10/2022	*	21:20	5-12	.417	2-3	.667	2-5	.400	3	0	3	4.0	2	1	1	0	1	14	14.0
Boston U.	11/13/2022	*	22:01	3-8	.375	0-0	.000	0-0	.000	2	2	4	4.0	1	2	1	0	2	6	11.3
Fla. Atlantic	11/16/2022	*	21:24	3-10	.300	0-1	.000	0-0	.000	1	3	4	4.0	1	4	1	1	3	6	10.0
at DePaul	11/20/2022	*	27:18	5-12	.417	0-2	.000	4-7	.571	0	3	3	3.8	3	3	3	0	4	14	10.8
at Loyola Chicago	11/22/2022	*	26:14	3-6	.500	0-0	.000	0-0	.000	2	2	4	3.8	1	3	2	0	0	6	10.0
N.C. A&T	11/25/2022	*	18:12	3-5	.600	0-1	.000	4-4	1.000	2	1	3	3.7	1	3	3	0	0	10	10.0
Columbia	11/27/2022	*	37:54	10-14	.714	1-2	.500	7-11	.636	2	0	2	3.5	3	4	3	0	3	28	12.3
Michigan	12/01/2022	*	21:37	0-6	.000	0-1	.000	0-0	.000	3	0	3	3.4	4	2	7	0	1	0	10.9
North Florida	12/04/2022	*	18:35	3-6	.500	1-2	.500	1-2	.500	2	2	4	3.5	3	1	5	1	0	8	10.6
Florida	12/11/2022	*	40:07	5-12	.417	0-2	.000	0-2	.000	2	1	3	3.5	3	4	3	0	1	10	10.5
at Florida St.	12/21/2022	*	35:06	4-12	.333	1-1	1.000	2-2	1.000	3	4	7	3.8	2	4	2	0	1	11	10.6
Notre Dame	12/29/2022	*	23:28	0-4	.000	0-0	.000	0-0	.000	0	2	2	3.6	3	3	2	0	1	0	9.8
at Pittsburgh	01/01/2023	*	18:12	0-5	.000	0-1	.000	0-0	.000	1	2	3	3.6	1	1	4	0	0	0	9.1
North Carolina	01/05/2023	*	27:36	3-8	.375	0-0	.000	0-0	.000	0	2	2	3.5	1	2	2	0	2	6	8.9
Virginia Tech	01/08/2023	*	26:21	3-5	.600	0-0	.000	2-4	.500	0	1	1	3.3	1	2	0	0	0	8	8.8
at Georgia Tech	01/12/2023	*	22:38	2-8	.250	0-2	.000	0-0	.000	0	1	1	3.2	1	3	1	0	1	4	8.5
Wake Forest	01/15/2023	*	30:36	3-4	.750	0-0	.000	2-2	1.000	2	2	4	3.2	3	4	4	0	0	8	8.5
at NC State	01/19/2023	*	21:47	2-5	.400	0-1	.000	0-0	.000	0	2	2	3.2	1	3	3	0	2	4	8.3
Boston College	01/26/2023	*	19:30	3-8	.375	0-0	.000	0-0	.000	2	3	5	3.3	2	3	1	0	2	6	8.2
at Wake Forest	01/29/2023	*	13:10	0-1	.000	0-0	.000	0-0	.000	0	0	0	3.1	2	1	2	0	0	0	7.8
Totals		21	515:23	66-158	.418	6-21	.286	25-40	.625	27	38	65	3.1	41	56	52	3	29	163	7.8


Player Averages

Game Playe		inutes/ game	Points/ game	FG Pct	3FG Pct	FT Pct	Rebounds/ game	Assists/ game	Turnovers/ game	Assist/Turnover ratio	Steals/ game	Blocks/ game
	21	24.5	7.8	41.8	28.6	62.5	3.1	2.7	2.5	1.1	1.4	0.1

CAREER STATS

				Field G		3-Poi		F-Thre				unds							Sco	
SEASON	TEAM	GP-GS	MIN/AVG 915/26.9	FG-FGA	FG%	3EG-3EGA	3FG%	FT-FTA	FT%	OFF	DEF	TOT	AVG	PF-FO	Α	TO	BLK	STL	PTS	AVG
2021-22	UM	34-28	915/26.9	97-2	BY GENJUSS	ORTS 5-30	.167	49-70	.700	60	80	140	4.1	59-0	75	69	7	65	248	7.3
2022-23	UM	21-21	515/24.5	66-158	.418	6-21	.286	25-40	.625	27	38	65	3.1	41-0	56	52	3	29	163	7.8
TOT	AL	55-49	1430/26.0	163-391	.417	11-51	.216	74-110	.673	87	118	205	3.7	100-0	131	121	10	94	411	7.5





• Set new career highs in points (23) against Florida State

- · Has tallied 20-plus points in two of her last four games
- Ranks eighth among ACC players in steals per game (2.2)
- Helped the Webb School to a 32-2 record and the Division II-Class A State Title
- Ranked the No. 79 overall player in the class of 2021 by espnW HoopGurlz
- Named a BioSteel All Canadian Basketball Games nominee in 2020
- Tabbed the 2020-21 Tennessee Gatorade Player of the Year





PLAYER HIGHS

So. • 5-6 • Toronto, Ontario, Canada

Mi	nute	S
00	00	

22-2329, vs. Michigan (12/1/22) Career....29, 2x, last vs. Michigan (12/1/22)



22-23 .. 1, 3x, last at Wake Forest (1/29/23) Career..1, 4x, last at Wake Forest (1/29/23)

Field Goals Made

Field Goals Attempted 22-23 ...11, 2x, last at Florida St. (12/21/22) Career......12, vs. FAU (11/18/21)

3-Point Field Goals Made

3-Point Field Goals Attempted

Free Throws Made 22-238, at Florida St. (12/21/22) Career....8, at Florida St. (12/21/22)

Free Throws Attempted 22-239, at Florida St. (12/21/22) Career.....9, at Florida St. (12/21/22)

Double-Doubles

22-23 Career.....

Double-Digit Game

2022-23 game-by-game

				Tot	al	3-Point	ers	Free ti	irows	ı	Rebo	unds	5							
Opponent	Date	GS	MIN	FG-FGA	PCT	3FG-3FGA	PCT	FT-FTA	PCT	OFF	DEF	тот	AVG	PF	Α	то	BLK	STL	PTS	AVG
UMES	11/07/2022		14:24	2-5	.400	0-1	.000	1-2	.500	0	2	2	2.0	3	1	1	0	1	5	5.0
Stetson	11/10/2022		13:45	1-3	.333	0-1	.000	0-0	.000	0	1	1	1.5	1	0	1	0	0	2	3.5
Boston U.	11/13/2022		16:17	2-6	.333	0-0	.000	0-0	.000	1	1	2	1.7	0	0	1	0	1	4	3.7
Fla. Atlantic	11/16/2022		20:27	7-8	.875	0-0	.000	0-1	.000	1	3	4	2.3	4	5	1	1	3	14	6.3
at DePaul	11/20/2022		22:33	2-4	.500	0-1	.000	2-2	1.000	5	0	5	2.8	3	1	4	0	1	6	6.2
at Loyola Chicago	11/22/2022		17:13	3-5	.600	0-1	.000	0-0	.000	1	4	5	3.2	1	1	2	0	0	6	6.2
N.C. A&T	11/25/2022		18:33	3-5	.600	1-1	1.000	4-4	1.000	0	1	1	2.9	1	2	3	0	5	11	6.9
Columbia	11/27/2022		27:00	3-6	.500	0-0	.000	3-4	.750	1	5	6	3.3	2	2	4	0	1	9	7.1
Michigan	12/01/2022		29:21	5-10	.500	0-1	.000	2-6	.333	4	4	8	3.8	4	0	3	1	3	12	7.7
North Florida	12/04/2022		22:19	8-11	.727	2-5	.400	2-2	1.000	1	0	1	3.5	3	3	2	0	8	20	8.9
Florida	12/11/2022		11:52	0-2	.000	0-1	.000	0-0	.000	0	0	0	3.2	1	0	3	1	0	0	8.1
at Florida St.	12/21/2022		25:29	7-11	.636	1-1	1.000	8-9	.889	3	1	4	3.3	5	4	2	0	3	23	9.3
Notre Dame	12/29/2022		22:57	4-9	.444	0-1	.000	2-3	.667	2	3	5	3.4	1	2	1	0	3	10	9.4
at Pittsburgh	01/01/2023		10:35	1-1	1.000	0-0	.000	0-0	.000	0	2	2	3.3	1	2	1	0	1	2	8.9
North Carolina	01/05/2023		02:52	0-0	.000	0-0	.000	0-0	.000	0	0	0	3.1	2	0	1	0	0	0	8.3
Virginia Tech	01/08/2023		15:13	2-3	.667	0-1	.000	2-2	1.000	0	0	0	2.9	1	1	2	0	0	6	8.1
at Georgia Tech	01/12/2023		18:49	2-3	.667	0-0	.000	0-0	.000	1	3	4	2.9	4	3	4	1	0	4	7.9
Wake Forest	01/15/2023		07:07	0-0	.000	0-0	.000	0-0	.000	0	1	1	2.8	0	0	0	0	1	0	7.4
at NC State	01/19/2023		03:13	0-0	.000	0-0	.000	0-0	.000	0	0	0	2.7	1	0	2	0	0	0	7.1
Boston College	01/26/2023		23:36	4-7	.571	1-2	.500	3-4	.750	1	3	4	2.8	2	2	3	0	5	12	7.3
at Wake Forest	01/29/2023		20:02	2-3	.667	0-0	.000	0-1	.000	1	2	3	2.8	1	0	3	1	0	4	7.1
Totals		0	363:36	58-102	.569	5-17	.294	29-40	.725	22	36	58	2.8	41	29	44	5	36	150	7.1


Player Averages

Game Playe		Minutes/ game	Points/ game	FG Pct	3FG Pct	FT Pct	Rebounds/ game	Assists/ game	Turnovers/ game	Assist/Turnover ratio	Steals/ game	Blocks/ game
	21	17.3	7.1	56.9	29.4	72.5	2.8	1.4	2.1	0.7	1.7	0.2

CAREER STATS

				Field G	ioals	3-Poi	nt	F-Thr	ows		Rebo	ounds	5						Sco	ring
SEASON	TEAM	GP-GS	MIN/AVG	FG-FGA	FG%	3FG-3FGA	3FG%	FT-FTA	FT%	OFF	DEF	TOT	AVG	PF-FO	Α	то	BLK	STL	PTS	AVG
2021-22	UM	30-0	341/11.4	35-1 _{мсм}	BY GENTUS SI	STATS ₁	.208	30-47	.638	26	26	52	1.7	56-1	21	27	2	38	105	3.5
2022-23	UM	21-0	364/17.3	58-102	.569	5-17	.294	29-40	.725	22	36	58	2.8	41-1	29	44	5	36	150	7.1
тот	AL	51-0	704/13.8	93-202	.460	10-41	.244	59-87	.678	48	62	110	2.2	97-2	50	71	7	74	255	5.0





- · Scored in double-digits in nine straight games this season
- Three-time All-Mountain West Team member, 2021 Mountain West Player of the Year and 2020 Freshman of the Year
- Two-time All-Mountain West Tournament Team honoree
- Set NCAA record for free-throw percentage in a season at 97.3 percent, making 109-of-112 free throws
- Recorded three triple-doubles in 2021-22, becoming the 20th player in NCAA history to tally three-plus in a season
- Has scored 20-plus points in 44 games and has tallied 22 double-doubles in her career
- Named Arizona 5A Player of the Year as a senior in high school

NC44

Tom, played basketball at Nova Southeastern

UI VAED RIGHS

— PLATEK NIUNS —
Minutes 22-2342, vs. Florida (12/11/22) Career45, vs. Boise State (3/4/20)*
Points 22-2325, vs. Florida (12/11/22) Career31, at New Mexico (2/10/20)*
Rebounds 22-23
Assists 22-23 6, 2x, last at Pitt (1/1/23) Career 13, vs. San Jose State (1/15/22)*
Steals 22-23 2, 3x, last at Pitt (1/1/23) Career 6, at UNLV (12/3/19)*
Blocks 22-23
Field Goals Made 22-2310, vs. Florida (12/11/22) Career 12, 2x, last at Utah State (3/2/22)*
Field Goals Attempted

3-Point Field Goals Made

3-Point Field Goals Attempted

Free Throws Made

22-238, at Georgia Tech (1/12/23) Career....11, 2x, last vs. CSUN (11/23/21)*

CAREER STATS

Free Throws Attempted 22-2310, at Georgia Tech (1/12/23) Career...........12, vs. Nevada (1/14/21)

7	ubles	
NC	22	2
Do.	aigit Game	

2022-23 game-by-game

				Tota	al	3-Point	ers	Free t	hrows		Rebo	unds	5							
Opponent	Date	GS	MIN	FG-FGA	PCT	3FG-3FGA	PCT	FT-FTA	PCT	OFF	DEF	тот	AVG	PF	Α	то	BLK	STL	PTS	AVG
UMES	11/07/2022	*	17:57	3-6	.500	3-6	.500	0-0	.000	4	0	4	4.0	1	1	2	0	1	9	9.0
Stetson	11/10/2022	*	25:54	6-9	.667	3-4	.750	3-3	1.000	1	3	4	4.0	1	2	0	0	1	18	13.5
Boston U.	11/13/2022	*	23:20	2-5	.400	2-5	.400	3-3	1.000	1	4	5	4.3	2	5	0	0	2	9	12.0
Fla. Atlantic	11/16/2022	*	24:23	3-9	.333	1-6	.167	0-0	.000	1	5	6	4.8	2	4	2	0	1	7	10.8
at DePaul	11/20/2022	*	32:00	4-12	.333	3-7	.429	0-0	.000	1	3	4	4.6	2	2	3	0	0	11	10.8
at Loyola Chicago	11/22/2022	*	29:57	1-7	.143	0-2	.000	0-0	.000	0	6	6	4.8	0	3	0	1	1	2	9.3
N.C. A&T	11/25/2022	*	17:01	4-7	.571	3-4	.750	0-0	.000	0	2	2	4.4	2	1	0	0	0	11	9.6
Columbia	11/27/2022	*	25:46	3-13	.231	1-6	.167	0-0	.000	2	3	5	4.5	2	0	1	0	0	7	9.3
Michigan	12/01/2022	*	36:26	6-13	.462	0-3	.000	5-6	.833	0	6	6	4.7	2	3	2	0	1	17	10.1
North Florida	12/04/2022	*	26:32	3-9	.333	2-6	.333	2-3	.667	4	1	5	4.7	1	4	1	0	2	10	10.1
Florida	12/11/2022	*	42:13	10-14	.714	5-8	.625	0-0	.000	1	3	4	4.6	1	6	2	0	0	25	11.5
at Florida St.	12/21/2022	*	36:56	7-15	.467	3-6	.500	0-0	.000	3	5	8	4.9	1	3	3	0	1	17	11.9
Notre Dame	12/29/2022	*	35:39	4-13	.308	2-3	.667	2-2	1.000	2	3	5	4.9	0	2	1	0	0	12	11.9
at Pittsburgh	01/01/2023	*	34:44	7-15	.467	5-11	.455	2-2	1.000	4	5	9	5.2	1	6	2	0	2	21	12.6
North Carolina	01/05/2023	*	39:34	5-12	.417	2-4	.500	4-4	1.000	1	3	4	5.1	2	3	2	0	1	16	12.8
Virginia Tech	01/08/2023	*	35:36	6-12	.500	2-4	.500	5-5	1.000	0	4	4	5.1	1	4	2	0	1	19	13.2
at Georgia Tech	01/12/2023	*	26:45	3-8	.375	0-1	.000	8-10	.800	0	3	3	4.9	2	3	1	0	1	14	13.2
Wake Forest	01/15/2023	*	29:46	2-10	.200	1-6	.167	4-4	1.000	0	3	3	4.8	0	1	1	0	1	9	13.0
at NC State	01/19/2023	*	31:52	7-16	.438	1-4	.250	0-0	.000	1	1	2	4.7	4	0	2	0	0	15	13.1
Boston College	01/26/2023	*	25:29	4-8	.500	2-3	.667	0-0	.000	0	2	2	4.6	4	2	3	0	1	10	13.0
at Wake Forest	01/29/2023	*	34:29	3-7	.429	1-3	.333	2-2	1.000	1	1	2	4.4	3	2	0	0	0	9	12.8
Totals		21	632:19	93-220	.423	42-102	.412	40-44	.909	27	66	93	4.4	34	57	30	1	17	268	12.8

Player Averages

Games Played	Minutes/ game	Points/ game	FG Pct	3FG Pct	FT Pct	Rebounds/ game	Assists/ game	Turnovers/ game	Assist/Turnover ratio	Steals/ game	Blocks/ game
21	30.1	12.8	42.3	41.2	90.9	4.4	2.7	1.4	1.9	0.8	0.0

				Field Go	als	3-Poii	nt	F-Thro	ws		Rebo	unds							Sco	ring
SEASON	TEAM	GP-GS	MIN/AVG	FG-FGA	FG%	3FG-3FGA	3FG%	FT-FTA	FT%	OFF	DEF	TOT	AVG	PF-FO	Α	то	BLK	STL	PTS	AVG
2019-20	Fresno	32-31	1100/34.4	189-491	.385	85-248	.343	49-72	.681	38	195	233	7.3	58-0	117	77	7	47	512	16.0
2020-21	Fresno	28-27	1027/36.7	204-479	.426	58-177	.328	88-104	.846	34	177	211	7.5	36-0	105	71	13	47	554	19.8
2021-22	Fresno	29-29	1105/38.1	204	IVFS	TAT\$ 0	.373	109-112	.973	40	234	274	9.4	47-2	166	84	4	43	573	19.8
2022-23	UM	21-21	632/30.1	93-220 BY	еен табга о	^{RTS} 42-102	.412	40-44	.909	27	66	93	4.4	34-0	57	30	1	17	268	12.8
TOTAL F	OR UM	21-21	632/30.1	93-220	.423	42-102	.412	40-44	.909	27	66	93	4.4	34-0	57	30	1	17	268	12.8
тот	AL	110-108	3864/35.1	690-1647	.419	241-677	.356	286-332	.861	139	672	811	7.4	175-2	445	262	25	154	1907	17.3





G • Hanna Cavinder Sr. • 5-6 • Gilbert, Ariz.

- Tallied her first double-digit game as a Hurricane against North Florida (12/4)
- Recorded seven 20-point games in 2021-22
- Two-time All-Mountain West Team member (2020, 2021)
- Three-time Mountain West Player of the Week
- · Has recorded 20-plus points in a game 25 times in her career
- Named Arizona 5A Offensive Player of the year as a high school senior
- Father, Tom, played basketball at Nova Southeastern





Minute	S
22-23	26, vs. Stetson (11/10/22)
Career	45 2x last at Utah State (3/2/22)*

Points

22-23 .. 11, 2x, last at Georgia Tech (1/12/23) Career.....32, vs. UNLV (2/27/21)*

Rebounds

22-235, vs. Boston U (11/13/22) Career...9, 2x, last vs. UC Merced (12/28/19)*

22-233, vs. Boston College (1/26/23) Career..........6, vs .UC Merced (12/28/19)*

Career......1, 9x, last vs. Nevada (2/14/22)*

Field Goals Made

22-234, 2x, last vs. UNF (12/4/22)

Field Goals Attempted

3-Point Field Goals Made

22-233, vs. UNC (1/5/23) Career..4, 3x, last vs. Utah State (1/29/22)*

3-Point Field Goals Attempted

Free Throws Made

Free Throws Attempted



2022-23 game-by-game

				Tota	al	3-Point	ers	Free ti	nrows		Rebo	unds	5							
Opponent	Date	GS	MIN	FG-FGA	PCT	3FG-3FGA	PCT	FT-FTA	PCT	OFF	DEF	тот	AVG	PF	Α	то	BLK :	STL	PTS	AVG
UMES	11/07/2022		23:21	2-6	.333	1-5	.200	3-4	.750	0	2	2	2.0	0	2	1	0	1	8	8.0
Stetson	11/10/2022		25:34	0-4	.000	0-4	.000	0-0	.000	0	3	3	2.5	2	4	2	0	0	0	4.0
Boston U.	11/13/2022		21:37	2-5	.400	1-2	.500	0-0	.000	0	1	1	2.0	1	5	2	0	2	5	4.3
Fla. Atlantic	11/16/2022		22:32	2-5	.400	0-2	.000	0-0	.000	0	2	2	2.0	1	0	1	0	0	4	4.3
at DePaul	11/20/2022		04:24	0-1	.000	0-0	.000	0-0	.000	0	0	0	1.6	0	1	1	0	0	0	3.4
at Loyola Chicago	11/22/2022		18:29	4-9	.444	1-5	.200	0-0	.000	2	3	5	2.2	1	1	1	0	0	9	4.3
N.C. A&T	11/25/2022		23:09	0-2	.000	0-2	.000	6-8	.750	0	3	3	2.3	1	3	1	0	2	6	4.6
Columbia	11/27/2022		01:03	0-0	.000	0-0	.000	0-0	.000	0	0	0	2.0	0	0	0	0	0	0	4.0
Michigan	12/01/2022		03:25	0-0	.000	0-0	.000	0-0	.000	0	0	0	1.8	1	0	0	0	0	0	3.6
North Florida	12/04/2022		20:40	4-7	.571	2-4	.500	1-1	1.000	1	3	4	2.0	1	2	0	0	2	11	4.3
Florida	12/11/2022		11:16	0-2	.000	0-1	.000	0-0	.000	0	1	1	1.9	1	0	0	0	0	0	3.9
at Florida St.	12/21/2022		04:59	0-1	.000	0-0	.000	0-0	.000	0	2	2	1.9	0	1	0	0	0	0	3.6
at Pittsburgh	01/01/2023		04:39	0-0	.000	0-0	.000	0-0	.000	0	0	0	1.8	3	1	1	0	0	0	3.3
North Carolina	01/05/2023		22:59	3-6	.500	3-5	.600	0-0	.000	0	3	3	1.9	0	2	0	0	0	9	3.7
Virginia Tech	01/08/2023		18:00	1-4	.250	0-2	.000	2-2	1.000	0	1	1	1.8	2	2	0	0	0	4	3.7
at Georgia Tech	01/12/2023		23:16	4-7	.571	3-5	.600	0-0	.000	1	2	3	1.9	0	3	0	0	1	11	4.2
Wake Forest	01/15/2023		16:04	1-4	.250	1-3	.333	1-2	.500	1	1	2	1.9	0	0	0	0	0	4	4.2
at NC State	01/19/2023		22:44	1-5	.200	1-5	.200	2-2	1.000	0	1	1	1.8	2	3	0	0	1	5	4.2
Boston College	01/26/2023		11:07	1-2	.500	0-1	.000	0-0	.000	0	0	0	1.7	0	2	0	0	3	2	4.1
at Wake Forest	01/29/2023		26:30	1-3	.333	0-2	.000	0-0	.000	0	1	1	1.7	1	2	0	0	0	2	4.0
Totals		0	325:49	26-73	.356	13-48	.271	15-19	.789	5	29	34	1.7	17	34	10	0	12	80	4.0

Player Averages

Gam Play		Minutes/ game	Points/ game	FG Pct	3FG Pct	FT Pct	Rebounds/ game	Assists/ game	Turnovers/ game	Assist/Turnover ratio	Steals/ game	Blocks/ game
	20	16.3	4.0	35.6	27.1	78.9	1.7	1.7	0.5	3.4	0.6	0.0

CAREER STATS

			Field Go	oals	3-Poi	nt	F-Thro	ws		Rebo	unds							Scor	ring
SEASON TE	AM GP-0	S MIN/AVG	FG-FGA	FG%	3FG-3FGA	3FG%	FT-FTA	FT%	OFF	DEF	TOT	AVG	PF-FO	Α	то	BLK	STL	PTS	AVG
2019-20 Fre	esno 32-3	1 1123/35.1	182-418	.435	22-103	.214	116-141	.823	21	58	79	2.5	41-1	118	79	3	56	502	15.7
2020-21 Fre	esno 28-2	7 985/35.2	191-412	.464	26-87	.299	69-99	.697	22	79	101	3.6	52-0	109	75	4	50	477	17.0
2021-22 Fre	esno 29-2	9 1075/37.1	157-401	13 02 0	TATS ⁶ or is 13-48	.362	66-82	.805	14	97	111	3.8	48-1	107	74	2	51	422	14.6
2022-23 l	JM 20-	326/16.3	26-NC44 B	GENDUS GP	erts 13-48	.271	15-19	.789	5	29	34	1.7	17-0	34	10	0	12	80	4.0
TOTAL FOR	UM 20-	326/16.3	26-73	.356	13-48	.271	15-19	.789	5	29	34	1.7	17-0	34	10	0	12	80	4.0
TOTAL	109-	37 3508/32.2	556-1304	.426	103-354	.291	266-341	.780	62	263	325	3.0	158-2	368	238	9	169	1481	13.6





F • Lola Pendande Sr. • 6-4 • Almeria, Spain

- Set a new scoring as a Hurricane with 21 points at NC State (1/19)
- Tallied her first double-double as a Cane with 11 points and a career-high 15 rebounds against Robert Morris last season
- · Led the Canes in rebounding with 4.9 boards per game last year
- · Transferred to Miami from Utah after her sophomore year
- Earned PAC-12 All-Freshman honorable mention status in 2019-20 season
- · Named the John R. Wooden Southern California High School Player of the Year in 2018
- In High school, was named MaxPreps California All-State honorable mention as a senior after being MaxPreps Player of the Game 14 times at Ribet Academy.

internationally for the Spain National Team; was named the Star of the Generation for the 2000s NCZZ Spanish National Team organization.

PLAYER HIGHS

	31, vs. Florida (12/11/22) 33, at Oregon (1/5/20)
Points	

Rebounds

22-23 8, 2x, last at NC State (1/19/23) Career......15, vs. Robert Morris (12/12/21)

Assists

22-23 2, 3x, last vs. Florida (12/11/22) Career...... 3*, vs. Stanford (2/14/20)

Steals

22-233, vs. Columbia (11/27/22) Career... 3, 6x, last vs. Columbia (11/27/22)

Blocks

22-23 .. 2, 3x, last at Wake Forest (1/29/23) Career.. 4, 4x, last at Boston Coll. (1/23/22)

Field Goals Made

Field Goals Attempted

3-Point Field Goals Made

22-23 Career.....

3-Point Field Goals Attempted

Free Throws Made

22-235, at Wake Forest (1/29/23) Career......9, vs. Oregon State (2/1/20)

Free Throws Attempted



2022-23 game-by-game

				Tota	al	3-Pointe	ers	Free th	irows	F	Rebo	unds	5							
Opponent	Date	GS	MIN	FG-FGA	PCT	3FG-3FGA	PCT	FT-FTA	PCT	OFF	DEF	тот	AVG	PF	Α	то	BLK	STL	PTS	AVG
UMES	11/07/2022	*	22:14	2-7	.286	0-0	.000	1-2	.500	4	2	6	6.0	4	1	1	0	2	5	5.0
Stetson	11/10/2022	*	20:52	7-9	.778	0-0	.000	0-1	.000	4	3	7	6.5	0	2	2	1	1	14	9.5
Boston U.	11/13/2022	*	10:16	2-4	.500	0-0	.000	2-2	1.000	0	2	2	5.0	2	0	3	0	0	6	8.3
Fla. Atlantic	11/16/2022	*	14:33	1-2	.500	0-0	.000	4-5	.800	2	4	6	5.3	0	0	1	1	0	6	7.8
at DePaul	11/20/2022	*	18:48	2-4	.500	0-0	.000	3-4	.750	2	0	2	4.6	3	1	3	0	0	7	7.6
at Loyola Chicago	11/22/2022	*	14:46	5-8	.625	0-0	.000	0-0	.000	0	2	2	4.2	4	1	2	1	1	10	8.0
N.C. A&T	11/25/2022	*	17:48	4-7	.571	0-0	.000	1-2	.500	3	1	4	4.1	3	0	1	1	1	9	8.1
Columbia	11/27/2022	*	27:41	2-9	.222	0-0	.000	0-2	.000	4	2	6	4.4	5	1	1	2	3	4	7.6
Michigan	12/01/2022	*	17:52	2-4	.500	0-0	.000	2-4	.500	4	0	4	4.3	5	1	2	0	2	6	7.4
North Florida	12/04/2022	*	23:47	3-4	.750	0-0	.000	1-2	.500	1	2	3	4.2	0	2	1	0	1	7	7.4
Florida	12/11/2022	*	30:41	0-6	.000	0-0	.000	3-4	.750	3	3	6	4.4	4	2	2	0	1	3	7.0
at Florida St.	12/21/2022	*	26:38	2-7	.286	0-0	.000	2-2	1.000	5	3	8	4.7	4	0	2	2	1	6	6.9
Notre Dame	12/29/2022	*	22:24	4-9	.444	0-0	.000	0-0	.000	0	2	2	4.5	3	0	2	1	2	8	7.0
at Pittsburgh	01/01/2023	*	29:02	7-10	.700	0-0	.000	4-5	.800	1	2	3	4.4	2	1	4	0	0	18	7.8
North Carolina	01/05/2023	*	16:45	2-4	.500	0-0	.000	0-0	.000	2	0	2	4.2	2	0	6	0	1	4	7.5
Virginia Tech	01/08/2023	*	18:14	3-4	.750	0-0	.000	0-0	.000	0	3	3	4.1	4	1	0	0	0	6	7.4
at Georgia Tech	01/12/2023	*	21:58	1-2	.500	0-0	.000	2-2	1.000	0	2	2	4.0	2	1	1	0	1	4	7.2
Wake Forest	01/15/2023	*	09:23	1-4	.250	0-0	.000	0-0	.000	1	1	2	3.9	0	1	0	1	0	2	6.9
at NC State	01/19/2023	*	28:19	8-11	.727	0-0	.000	5-8	.625	3	5	8	4.1	1	2	1	1	1	21	7.7
Boston College	01/26/2023	*	12:35	1-5	.200	0-0	.000	0-0	.000	1	0	1	4.0	2	0	0	1	1	2	7.4
at Wake Forest	01/29/2023	*	20:16	3-4	.750	0-0	.000	6-6	1.000	1	4	5	4.0	2	0	2	2	1	12	7.6
Totals		21	424:52	62-124	.500	0-0	.000	36-51	.706	41	43	84	4.0	52	17	37	14	20	160	7.6

Player Averages

	Games Played	Minutes/ game	Points/ game	FG Pct	3FG Pct	FT Pct	Rebounds/ game	Assists/ game	Turnovers/ game	Assist/Turnover ratio	Steals/ game	Blocks/ game
١	21	20.2	7.6	50.0	0.0	70.6	4.0	0.8	1.8	0.5	1.0	0.7

CAREER STATS

				Field G	oals	3-Poi	nt	F-Thro	ws		Rebo	unds							Sco	ring
SEASON	TEAM	GP-GS	MIN/AVG	FG-FGA	FG%	3FG-3FGA	3FG%	FT-FTA	FT%	OFF	DEF	TOT	AVG	PF-FO	Α	то	BLK	STL	PTS	AVG
2019-20	Utah	31-29	722/23.3	136-236	.576	0-0	.000	62-85	.729	63	119	182	5.9	108-3	38	68	34	25	334	10.8
2020-21	Utah	21-9	315/15.0	35-91	.385	0-2	.000	28-47	.596	33	54	87	4.1	56-3	9	36	12	10	98	4.7
2021-22	UM	34-34	661/19.5	99-187 62-MCAA	. 529.	TATE ³	.000	40-58	.690	59	106	165	4.9	95-3	20	61	28	24	238	7.0
2022-23	UM	21-21	425/20.2	62 NC44 BY	GENTOS SPO	141 <u>2</u>	.000	36-51	.706	41	43	84	4.0	52-2	17	37	14	20	160	7.6
TOTAL F	OR UM	55-55	1086/19.8	161-311	.518	0-3	.000	76-109	.697	100	149	249	4.5	147-5	37	98	42	44	398	7.2
TOT	AL	107-93	2123/19.8	332-638	.520	0-5	.000	166-241	.689	196	322	518	4.8	311-11	84	202	88	79	830	7.8





So. • 6-1 • Mataró, Spain

- · Will miss the 2022-23 season due to offseason surgery
- Recorded her first points as a Cane in the 2021-22 season opener against Jackson State
- Competed at the 2019 FIBA U16 Women's European Championship in Skopje, Macedonia; averaged 11.6 points and 7.3 rebounds over seven games
- In a victory over France, tallied 23 points and 10 rebounds for second double-double of the tournament



2022-23 game-by-game

PLAYER HIGHS -

Minutes 22-23
Points 22-23
Rebounds 22-23 Career 2, 2x, last vs. Indiana (11/27/21)
Assists 22-23
Steals 22-23 Career 1, vs. FAU (11/18/21)
Blocks 22-23
Field Goals Made 22-23
Field Goals Attempted 22-23
3-Point Field Goals Made 22-23 Career
3-Point Field Goals Attempted 22-23 Career
Free Throws Made 22-23
Free Throws Attempted 22-23
Career4, vs. Indiana (11/27/21) Double-Doubles 22-23 Career

CAREER STATS

Double-Digit Game

UNITE																				
				Field G	Field Goals		3-Point		F-Throws		Rebounds								Scoring	
SEASON	TEAM	GP-GS	MIN/AVG	FG-FGA	FG%	3FG-3FGA	3FG%	FT-FTA	FT%	OFF	DEF	тот	AVG	PF-FO	Α	то	BLK	STL	PTS	AVG
2021-22	UM	7-0	26/3.7	1-4	.250	0-0	.000	1-4	.250	2	4	6	0.9	4-0	1	6	1	1	3	0.4
TOTA	AL	7-0	26/3.7	1-4	.250	0-0	.000	1-4	.250	2	4	6	0.9	4-0	1	6	1	1	3	0.4





 Recorded her second career double-double with 10 points and 11 rebounds against Florida (12/11)

- No. 26 recruit (ASGR Basketball) and No. 30 recruit (espnW HoopGurlz)
- Gwinnett Daily Post All Region 8-AAAAAA Player of the Year
- Dacula's all-time leading scorer and rebounder
- Named to Naismith High School Trophy Underclassmen Girls Watch List
- Invited to 2022 U.S. U18 National Team Trials
- Two-time Gwinnett Daily Post Super Six honoree
- · Second-best player from Georgia in 2022 class



32

PLAYER HIGHS

Minutes 22-23 19, 2x, last vs. FAU (11/17/22) Career 19, 2x, last vs. FAU (11/17/22)
Points

Politis		
22-23	19, at DePaul (11/20/22	2)
Career	19, at DePaul (11/20/22	2)

Rebounds					
22-23	11,	VS.	Florida	(12/11/22	2
Career	11,	VS.	Florida	(12/11/22	2

ASSISTS			
22-23	2, vs. l	JNF (1:	2/4/22)
Career			



i leiu Guais i	nauc	
22-23	7, at DePaul ((11/20/22)
Career	7, at DePaul	(11/20/22)

Field Goals Atte	mpted
22-23	. 11, vs. FAU (11/17/22)

22-23	
Career	
Out 001	

3-Point Field Goals Attempted 22-231, 2x, last vs. Boston U (11/13/22) Career....1, 2x, last vs. Boston U (11/13/22)

Free Th	rows Made
22-23	5, at DePaul (11/20/22)

Career......5, at DePaul (11/20/22) Free Throws Attempted

	0111pt0a
22-237	vs. NC A&T (11/25/22)
Career7	vs. NC A&T (11/25/22)

Double-D	oubles		
22-23			2
Career	2. last vs.	Florida	(12/11/22)

Daubla Dia	. 1 lolida (12/11	122)
Career		

Double Digit Cuille	
22-23	5
Career	5

2022-23 game-by-game

		Total		3-Pointe	3-Pointers		Free throws		Rebounds											
Opponent	Date	GS	MIN	FG-FGA	PCT	3FG-3FGA	PCT	FT-FTA	PCT	OFF	DEF	тот	AVG	PF	A	то	BLK	STL	PTS	AVG
UMES	11/07/2022		18:21	2-7	.286	0-1	.000	2-3	.667	3	1	4	4.0	3	1	3	0	2	6	6.0
Stetson	11/10/2022		19:08	2-4	.500	0-0	.000	3-5	.600	1	7	8	6.0	2	0	2	0	1	7	6.5
Boston U.	11/13/2022		14:09	4-8	.500	0-1	.000	2-2	1.000	3	5	8	6.7	4	0	3	0	0	10	7.7
Fla. Atlantic	11/16/2022		19:16	6-11	.545	0-0	.000	3-5	.600	6	4	10	7.5	0	0	1	1	2	15	9.5
at DePaul	11/20/2022		17:33	7-7	1.000	0-0	.000	5-5	1.000	0	1	1	6.2	3	0	0	0	0	19	11.4
at Loyola Chicago	11/22/2022		12:59	1-3	.333	0-0	.000	1-2	.500	0	2	2	5.5	4	0	1	0	1	3	10.0
N.C. A&T	11/25/2022		19:56	4-6	.667	0-0	.000	4-7	.571	4	1	5	5.4	2	0	1	0	2	12	10.3
Columbia	11/27/2022		05:27	0-1	.000	0-0	.000	0-0	.000	0	1	1	4.9	1	0	1	1	0	0	9.0
Michigan	12/01/2022		22:08	2-5	.400	0-0	.000	0-0	.000	3	4	7	5.1	4	2	3	0	0	4	8.4
North Florida	12/04/2022		16:13	1-1	1.000	0-0	.000	2-2	1.000	2	2	4	5.0	3	2	0	0	0	4	8.0
Florida	12/11/2022		15:33	4-9	.444	0-0	.000	2-4	.500	6	5	11	5.5	3	0	1	1	1	10	8.2
at Florida St.	12/21/2022		07:00	0-1	.000	0-0	.000	0-2	.000	2	0	2	5.3	4	0	0	0	0	0	7.5
Notre Dame	12/29/2022		08:31	2-3	.667	0-0	.000	0-0	.000	1	0	1	4.9	2	0	1	1	0	4	7.2
at Pittsburgh	01/01/2023		09:51	1-2	.500	0-0	.000	1-3	.333	1	4	5	4.9	1	0	2	0	0	3	6.9
North Carolina	01/05/2023		20:52	2-4	.500	0-1	.000	3-6	.500	2	5	7	5.1	2	0	1	0	1	7	6.9
Virginia Tech	01/08/2023		08:10	0-0	.000	0-0	.000	0-0	.000	0	0	0	4.8	4	0	2	0	0	0	6.5
at Georgia Tech	01/12/2023		14:46	4-5	.800	0-0	.000	0-0	.000	0	1	1	4.5	0	0	0	0	1	8	6.6
Wake Forest	01/15/2023		15:58	3-4	.750	0-0	.000	0-2	.000	1	4	5	4.6	2	0	1	1	2	6	6.6
at NC State	01/19/2023		08:17	2-3	.667	0-0	.000	0-0	.000	1	0	1	4.4	0	0	0	0	1	4	6.4
Boston College	01/26/2023		11:29	2-5	.400	0-0	.000	3-3	1.000	3	0	3	4.3	3	0	0	2	0	7	6.5
at Wake Forest	01/29/2023		18:04	2-7	.286	0-1	.000	3-4	.750	1	4	5	4.3	2	1	2	0	0	7	6.5
Totals		0	303:41	51-96	.531	0-4	.000	34-55	.618	40	51	91	4.3	49	6	25	7	14	136	6.5

Player Averages

Games Played	Minutes/ game	Points/ game	FG Pct	3FG Pct	FT Pct	Rebounds/ game	Assists/ game	Turnovers/ game	Assist/Turnover ratio	Steals/ game	Blocks/ game
21	14.5	6.5	53.1	0.0	61.8	4.3	0.3	1.2	0.2	0.7	0.3

CAREER STATS

					Field G	ioals	3-Poii	F-Thr	Rebounds										ring		
SE	ASON	TEAM	GP-GS	MIN/AVG	FG-FGA	FG%	3FG-3FGA	3FG%	FT-FTA	FT%	OFF I	DEF T	OT A	٩VG	PF-FO	Α	то	BLK	STL	PTS	AVG
20	22-23	UM	21-0	304/14.5	51-96	.531	0-4	.000	34-55	.618	40	51	91	4.3	49-0	6	25	7	14	136	6.5
	TOT	AL	21-0	304/14.5	51-96	.531	0-4	.000	34-55	.618	40	51	91	4.3	49-0	6	25	7	14	136	6.5





So. • 6-4 • Toronto, Ontario, Canada

- Will miss the remainder of the 2022-23 season with an ACL injury sustained in early December
- · Posted a breakout game against BU, totaling 25 points and 10 rebounds for her second career double-double
- Played in all 32 games as a freshman at Texas
- Totaled three double-digit games in 2021-22
- Helped Texas to the 2022 Big 12 Championship title and NCAAT Elite Eight
- No. 38 prospect coming out of high school in the class of 2021
- Top-ranked Canadian player per ESPN
- Played on the Canadian U23 Women's National Team at GLOBL JAM in 2022



Minutes	
22-23	.22, vs. Boston U (11/13/22)
Career	30, at Texas Tech (2/9/22)*

Points 22-2325, vs. Boston U (11/13/22) Career25, vs. Boston U (11/13/22)

22-23 1, 4x, last vs. NC A&T (11/25/22) Career......3, vs. New Orleans (11/9/21)*

Steals 22-233, vs. NC A&T (11/25/22)

Blocks

Field Goals Made

Field Goals Attempted 22-2314, vs. Boston U (11/13/22)

Career......14, vs. Boston U (11/13/22) 3-Point Field Goals Made

22-23 1, 2x, last vs. NC A&T (11/25/22) Career..... 1, 2x, last vs. NC A&T (11/25/22)

3-Point Field Goals Attempted 22-23 1, 4x, last vs. NC A&T (11/25/22) Career..... 1, 8x, last vs. NC A&T (11/25/22)

Free Throws Made

22-23 5, vs. UMES (11/7/22) Career.. 2, 4x, last vs. Oklahoma St. (3/5/22)*

Free Throws Attempted

22-23 7, vs. UMES (11/7/22) Career.....6, vs. Idaho (12/11/21)

Double-Doubles

22-23 Career...... 2, last vs. Boston U (11/13/22)

Double-Digit Game

22-23 2

2022-23 game-by-game

				Tot	al	3-Point	ers	Free ti	ırows		Rebo	unds	5							
Opponent	Date	GS	MIN	FG-FGA	PCT	3FG-3FGA	PCT	FT-FTA	PCT	OFF	DEF	тот	AVG	PF	Α 1	го	BLK S	STL I	PTS	AVG
UMES	11/07/2022		10:11	3-5	.600	0-0	.000	5-7	.714	4	1	5	5.0	1	1	1	1	0	11	11.0
Stetson	11/10/2022		15:16	0-1	.000	0-1	.000	2-2	1.000	0	2	2	3.5	2	1	4	0	0	2	6.5
Boston U.	11/13/2022		21:55	10-14	.714	1-1	1.000	4-5	.800	4	6	10	5.7	1	0	1	1	0	25	12.7
Fla. Atlantic	11/16/2022		22:15	3-6	.500	0-1	.000	1-2	.500	0	1	1	4.5	1	1	1	1	1	7	11.3
at DePaul	11/20/2022		07:34	1-1	1.000	0-0	.000	0-0	.000	0	0	0	3.6	0	0	0	0	0	2	9.4
at Loyola Chicago	11/22/2022		14:20	3-6	.500	0-0	.000	0-0	.000	0	2	2	3.3	1	0	1	2	1	6	8.8
N.C. A&T	11/25/2022		18:07	3-6	.500	1-1	1.000	0-1	.000	2	4	6	3.7	0	1	0	0	3	7	8.6
Columbia	11/27/2022		10:12	2-4	.500	0-0	.000	0-0	.000	0	1	1	3.4	0	0	0	0	0	4	8.0
Michigan	12/01/2022		08:24	2-4	.500	0-0	.000	1-1	1.000	1	1	2	3.2	0	0	1	2	0	5	7.7
Totals		0	128:14	27-47	.574	2-4	.500	13-18	.722	11	18	29	3.2	6	4	9	7	5	69	7.7

Player Averages

Games Played	Minutes/ game	Points/ game	FG Pct	3FG Pct	FT Pct	Rebounds/ game	Assists/ game	Turnovers/ game	Assist/Turnover ratio	Steals/ game	Blocks/ game
9	14.2	7.7	57.4	50.0	72.2	3.2	0.4	1.0	0.4	0.6	0.8

CAREER STATS

			_																	
				Field G	ioals	3-Poir	nt	F-Thr	ows		Rebo	ounds	5						Sco	ring
SEASON	TEAM	GP-GS	MIN/AVG	FG-FGA	FG%	3FG-3FGA	3FG%	FT-FTA	FT%	OFF	DEF	TOT	AVG	PF-FO	Α	то	BLK	STL	PTS	AVG
2021-22	UT	32-1	330/10.3	44-87	.506	0-5	.000	15-39	.385	38	51	89	2.8	32-0	8	30	20	10	103	3.2
2022-23	UM	9-0	128/14.2	27 NC44 B	Y GENZUS SPO	TAT <u>5</u> 4	.500	13-18	.722	11	18	29	3.2	6-0	4	9	7	5	69	7.7
TOTAL FO	OR UM	9-0	128/14.2	27-47	.574	2-4	.500	13-18	.722	11	18	29	3.2	6-0	4	9	7	5	69	7.7
TOTA	4L	41-1	458/11.2	71-134	.530	2-9	.222	28-57	.491	49	69	118	2.9	38-0	12	39	27	15	172	4.2





Fr. • 6-6 • Mason, Ohio

- Played her first game as a Hurricane at Florida State (12/21)
- 2022 McDonald's All-American
- No. 25 recruit in the country, according to espnW HoopGurlz
- Fifth-best post player in the 2022 class
- · All-Ohio first-team honoree as a senior
- Helped Mason to a state runner-up finish in 2022 Division I championship
- Invited to 2022 U.S. U18 National Team Trials
- Earned MVP honors at Nike Nationals in 2021 after registering two 20-point outings



Minutes

22-23 ..16, 2x, last vs. Boston College (1/26/23) Career.. 16, 2x, last vs. Boston College (1/26/23)

Points

Career...........9, vs. Virginia Tech (1/8/23)

Rebounds

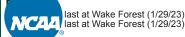
22-23 .. 5, 2x, last vs. Wake Forest (1/15/23) Career..5, 2x, last vs. Wake Forest (1/15/23)

Assists

22-23 1, vs. Boston College (1/26/23) Career......1, vs. Boston College (1/26/23)

Steals

22-233, vs. UNC (1/5/23)3, vs. UNC (1/5/23)



Jals Made

22-23 4, vs. Wake Forest (1/15/23) Career......4, vs. Wake Forest (1/15/23)

3-Point Field Goals Made

22-23

3-Point Field Goals Attempted 22-23

Career.....

Free Throws Made

22-235, vs. Virginia Tech (1/8/23)

Free Throws Attempted

Double-Doubles

22-23 Career.....

Double-Digit Game

22-23

2022-23 game-by-game

				Tot	al	3-Pointe	ers	Free ti	irows	ı	Rebo	unds	;							
Opponent	Date	GS	MIN	FG-FGA	PCT	3FG-3FGA	PCT	FT-FTA	PCT	OFF	DEF	тот	AVG	PF	Α	то	BLK	STL	PTS	AVG
at Florida St.	12/21/2022		04:09	1-1	1.000	0-0	.000	0-0	.000	0	0	0	0.0	2	0	1	0	0	2	2.0
Notre Dame	12/29/2022		09:05	1-3	.333	0-0	.000	2-2	1.000	1	1	2	1.0	2	0	0	0	0	4	3.0
at Pittsburgh	01/01/2023		07:41	3-5	.600	0-0	.000	1-2	.500	2	3	5	2.3	4	0	4	1	1	7	4.3
North Carolina	01/05/2023		12:31	1-3	.333	0-0	.000	0-0	.000	1	2	3	2.5	2	1	2	0	3	2	3.8
Virginia Tech	01/08/2023		13:36	2-6	.333	0-0	.000	5-6	.833	3	1	4	2.8	2	0	2	0	1	9	4.8
at Georgia Tech	01/12/2023		07:35	1-1	1.000	0-0	.000	0-0	.000	0	0	0	2.3	1	0	0	0	0	2	4.3
Wake Forest	01/15/2023		16:26	4-6	.667	0-0	.000	0-0	.000	2	3	5	2.7	2	0	1	0	1	8	4.9
at NC State	01/19/2023		06:37	0-1	.000	0-0	.000	0-0	.000	0	0	0	2.4	0	0	0	0	1	0	4.3
Boston College	01/26/2023		15:56	2-2	1.000	0-0	.000	1-2	.500	0	4	4	2.6	2	1	2	1	1	5	4.3
at Wake Forest	01/29/2023		03:07	0-1	.000	0-0	.000	0-0	.000	0	0	0	2.3	0	0	0	1	0	0	3.9
Totals		0	96:43	15-29	.517	0-0	.000	9-12	.750	9	14	23	2.3	17	2	12	3	8	39	3.9

Player Averages

Games Played	Minutes/ game	Points/ game	FG Pct	3FG Pct	FT Pct	Rebounds/ game	Assists/ game	Turnovers/ game	Assist/Turnover ratio	Steals/ game	Blocks/ game
10	9.7	3.9	51.7	0.0	75.0	2.3	0.2	1.2	0.2	0.8	0.3

CAPFFR STATS

		, , , , , ,																		
				Field G	ioals	3-Poii	nt	F-Thr	ows	F	Rebo	unds							Sco	ring
SEASON T	EAM	GP-GS	MIN/AVG	FG-FGA	FG%	3FG-3FGA	3FG%	FT-FTA	FT%	OFF	DEF	TOT A	٩VG	PF-FO	Α	то	BLK	STL	PTS	AVG
2022-23	UM	10-0	97/9.7	15-29	.517	0-0	.000	9-12	.750	9	14	23	2.3	17-0	2	12	3	8	39	3.9
TOTAL	L	10-0	97/9.7	15-29	.517	0-0	.000	9-12	.750	9	14	23	2.3	17-0	2	12	3	8	39	3.9



NC44 2022-23 OVERALL STATS

Game Records

Guille Records				
Record	Overall	Home	Away	Neutral
ALL GAMES	13-8	10-4	3-4	0-0
CONFERENCE	6-4	4-1	2-3	0-0
NON-CONFERENCE	7-4	6-3	1-1	0-0

Score by Periods

Team	1st	2nd	3rd	4th	ОТ	тот
Miami (FL)	383	359	426	363	8	1539
Opponents	327	282	337	353	11	1310

Team Box Score

NI.	Blasses				Tota		3-Poir	nt	F-Thro	w		Rebo	unds	.								
NO.	Player	GP-GS	MIN	AVG	FG-FGA	FG%	3FG-3FGA	3FG%	FT-FTA	FT%	OFF	DEF	TOT	AVG	PF	DQ	Α	то	BLK	STL	PTS	AVG
14	CAVINDER, Haley	21-21	632:19	30.1	93-220	.423	42-102	.412	40-44	.909	27	66	93	4.4	34	0	57	30	1	17	268	12.8
3	HARDEN, Destiny	19-18	495:41	26.1	82-181	.453	23-77	.299	43-59	.729	25	75	100	5.3	43	0	41	39	4	40	230	12.1
12	WILLIAMS, Ja'Leah	21-21	515:23	24.5	66-158	.418	6-21	.286	25-40	.625	27	38	65	3.1	41	0	56	52	3	29	163	7.8
35	LATTIMORE, Latasha	9-0	128:14	14.2	27-47	.574	2-4	.500	13-18	.722	11	18	29	3.2	6	0	4	9	7	5	69	7.7
21	PENDANDE, Lola	21-21	424:52	20.2	62-124	.500	0-0	.000	36-51	.706	41	43	84	4.0	52	2	17	37	14	20	160	7.6
4	ROBERTS, Jasmyne	21-7	413:56	19.7	50-116	.431	16-42	.381	35-47	.745	28	70	98	4.7	38	1	28	19	5	14	151	7.2
13	DWYER, Lashae	21-0	363:36	17.3	58-102	.569	5-17	.294	29-40	.725	22	36	58	2.8	41	1	29	44	5	36	150	7.1
32	SPEARMAN, Lazaria	21-0	303:41	14.5	51-96	.531	0-4	.000	34-55	.618	40	51	91	4.3	49	0	6	25	7	14	136	6.5
15	CAVINDER, Hanna	20-0	325:49	16.3	26-73	.356	13-48	.271	15-19	.789	5	29	34	1.7	17	0	34	10	0	12	80	4.0
44	OLDACRE, Kyla	10-0	96:43	9.7	15-29	.517	0-0	.000	9-12	.750	9	14	23	2.3	17	0	2	12	3	8	39	3.9
5	ERJAVEC, Karla	21-17	443:38	21.1	32-113	.283	11-63	.175	3-4	.750	2	33	35	1.7	17	0	43	37	1	17	78	3.7
0	SALGUES, Kenza	9-0	41:49	4.6	4-23	.174	3-20	.150	0-0	.000	2	4	6	0.7	3	0	2	2	0	0	11	1.2
1	JOHNSON SIDI BABA, Moulayna	7-0	39:19	5.6	1-4	.250	0-0	.000	2-3	.667	1	6	7	1.0	1	0	0	3	0	0	4	0.6
Tea	am										38	41	79					18				
Tot	tal	21	4225		567-1286	.441	121-398	.304	284-392	.724	278	524	802	38.2	359	4	319	337	50	212	1539	73.3
Op	ponents	21	4225		478-1159	.412	117-386	.303	237-334	.710	192	478	670	31.9	368	7	300	400	66	137	1310	62.4

Team Statistics

	UM	OPF
Scoring	1539	1310
Points per game	73.3	62.4
Scoring margin	+10.9	-
Field goals-att	567-1286	478-1159
Field goal pct	.441	.412
3 point fg-att	121-398	117-386
3-point FG pct	.304	.303
3-pt FG made per game	5.8	5.6
Free throws-att	284-392	237-334
Free throw pct	.724	.710
F-Throws made per game	13.5	11.3
Rebounds	802	670
Rebounds per game	38.2	31.9
Rebounding margin	+6.3	-
Assists	319	300
Assists per game	15.2	14.3
Turnovers	337	400
Turnovers per game	16.0	19.0
Turnover margin	+3.0	-
Assist/turnover ratio	0.9	0.8
Steals	212	137
Steals per game	10.1	6.5
Blocks	50	66
Blocks per game	2.4	3.1
Winning streak	0	
Home win streak	4	-
Attendance	27683	13445
Home games-Avg/Game	14-1977	7-1921
Neutral site-Avg/Game	-	0-0

Team Results

Date	Opponent		Score	Att.
11/07/2022	UMES	W	83-51	1548
11/10/2022	Stetson	w	80-56	3068
11/13/2022	Boston U.	w	81-46	1708
11/16/2022	Fla. Atlantic	w	75-42	1585
11/20/2022	at DePaul	L	83-98	1237
11/22/2022	at Loyola Chicago	w	63-45	391
11/25/2022	N.C. A&T	w	97-54	1605
11/27/2022	Columbia	L	71-78	1658
12/01/2022	Michigan	L	64-76	1830
12/04/2022	North Florida	W	85-45	1591
12/11/2022	Florida	Lot	73-76	3251
12/21/2022	at Florida St.	L	85-92	3022
12/29/2022	Notre Dame	L	63-66	2153
01/01/2023	at Pittsburgh	W	74-67	636
01/05/2023	North Carolina	w	62-58	2044
01/08/2023	Virginia Tech	w	77-66	1639
01/12/2023	at Georgia Tech	w	69-60	1434
01/15/2023	Wake Forest	w	55-43	1892
01/19/2023	at NC State	L	61-71	5500
01/26/2023	Boston College	w	86-65	2111
01/29/2023	at Wake Forest	L	52-55	1225





Game Records

Record	Overall	Home	Away	Neutral
ALL GAMES	6-4	4-1	2-3	0-0
CONFERENCE	6-4	4-1	2-3	0-0
NON-CONFERENCE	0-0	0-0	0-0	0-0

Score by Periods

ocoic by i cilous						
Team	1st	2nd	3rd	4th	ОТ	тот
Miami (FL)	157	156	200	171	0	684
Opponents	167	147	165	164	0	643

Team Box Score

NI.	Places				Tota	ı	3-Poir	nt	F-Thre	w		Rebo	unds									
NO.	Player	GP-GS	MIN	AVG	FG-FGA	FG%	3FG-3FGA	3FG%	FT-FTA	FT%	OFF	DEF	тот	AVG	PF	DQ	Α	то	BLK	STL	PTS	AVG
14	CAVINDER, Haley	10-10	330:50	33.1	48-116	.414	19-45	.422	27-29	.931	12	30	42	4.2	18	0	26	17	0	8	142	14.2
3	HARDEN, Destiny	8-7	230:17	28.8	37-87	.425	6-35	.171	19-26	.731	8	35	43	5.4	18	0	16	21	1	22	99	12.4
4	ROBERTS, Jasmyne	10-7	248:49	24.9	31-65	.477	10-23	.435	19-24	.792	16	43	59	5.9	21	1	15	12	2	7	91	9.1
21	PENDANDE, Lola	10-10	205:34	20.6	32-60	.533	0-0	.000	19-23	.826	14	22	36	3.6	22	0	6	18	8	8	83	8.3
13	DWYER, Lashae	10-0	149:52	15.0	22-37	.595	2-5	.400	15-19	.789	8	15	23	2.3	18	1	14	19	2	13	61	6.1
12	WILLIAMS, Ja'Leah	10-10	238:24	23.8	20-60	.333	1-5	.200	6-8	.750	8	19	27	2.7	17	0	26	21	0	9	47	4.7
32	SPEARMAN, Lazaria	10-0	122:59	12.3	18-34	.529	0-2	.000	10-20	.500	12	18	30	3.0	20	0	1	9	4	5	46	4.6
15	CAVINDER, Hanna	9-0	150:18	16.7	12-32	.375	8-23	.348	5-6	.833	2	11	13	1.4	8	0	16	1	0	5	37	4.1
44	OLDACRE, Kyla	10-0	96:43	9.7	15-29	.517	0-0	.000	9-12	.750	9	14	23	2.3	17	0	2	12	3	8	39	3.9
5	ERJAVEC, Karla	10-6	200:17	20.0	17-52	.327	3-25	.120	1-2	.500	2	11	13	1.3	8	0	20	15	0	6	38	3.8
1	JOHNSON SIDI BABA, Moulayna	4-0	21:52	5.5	0-2	.000	0-0	.000	1-2	.500	0	5	5	1.3	1	0	0	2	0	0	1	0.3
0	SALGUES, Kenza	3-0	04:04	1.4	0-3	.000	0-3	.000	0-0	.000	0	1	1	0.3	0	0	0	0	0	0	0	0.0
Tea	ım										15	16	31					8				
Tot	al	10	2000		252-577	.437	49-166	.295	131-171	.766	106	240	346	34.6	168	2	142	155	20	91	684	68.4
Op	ponents	10	2000		235-562	.418	58-186	.312	115-157	.732	94	228	322	32.2	159	2	154	166	32	70	643	64.3

Team Statistics

	UM	OPF
Scoring	684	643
Points per game	68.4	64.3
Scoring margin	+4.1	-
Field goals-att	252-577	235-562
Field goal pct	.437	.418
3 point fg-att	49-166	58-186
3-point FG pct	.295	.312
3-pt FG made per game	4.9	5.8
Free throws-att	131-171	115-157
Free throw pct	.766	.732
F-Throws made per game	13.1	11.5
Rebounds	346	322
Rebounds per game	34.6	32.2
Rebounding margin	+2.4	-
Assists	142	154
Assists per game	14.2	15.4
Turnovers	155	166
Turnovers per game	15.5	16.6
Turnover margin	+1.1	-
Assist/turnover ratio	0.9	0.9
Steals	91	70
Steals per game	9.1	7.0
Blocks	20	32
Blocks per game	2.0	3.2
Winning streak	0	-
Home win streak	4	-
Attendance	9839	11817
Home games-Avg/Game	5-1968	5-2363
Neutral site-Avg/Game	-	0-0

Team Results

ean Results								
Date	Opponent		Score	Att.				
12/21/2022	at Florida St.	L	85-92	3022				
12/29/2022	Notre Dame	L	63-66	2153				
01/01/2023	at Pittsburgh	W	74-67	636				
01/05/2023	North Carolina	W	62-58	2044				
01/08/2023	Virginia Tech	W	77-66	1639				
01/12/2023	at Georgia Tech	W	69-60	1434				
01/15/2023	Wake Forest	w	55-43	1892				
01/19/2023	at NC State	L	61-71	5500				
01/26/2023	Boston College	w	86-65	2111				
01/29/2023	at Wake Forest	L	52-55	1225				



				Total		3-Pointe	ers	Free thr	ows		Rebo	unds								
Opponent	Date	Score		FG-FGA	PCT	3FG-3FGA	PCT	FT-FTA	PCT	OFF	DEF	TOT	AVG	PF	Α	то	BLK	STL	PTS	AVG
UMES	11/07/2022	83-51	W	29-75	.387	6-30	.200	19-27	.704	26	26	52	52.0	16	16	20	5	15	83	83.0
Stetson	11/10/2022	80-56	W	26-56	.464	6-19	.316	22-31	.710	12	32	44	48.0	14	14	16	3	8	80	81.5
Boston U.	11/13/2022	81-46	W	31-70	.443	8-21	.381	11-12	.917	15	29	44	46.7	16	23	15	1	12	81	81.3
Fla. Atlantic	11/16/2022	75-42	W	31-73	.425	4-20	.200	9-15	.600	18	32	50	47.5	15	19	12	5	11	75	79.8
at DePaul	11/20/2022	83-98	L	28-59	.475	7-19	.368	20-26	.769	13	16	29	43.8	20	12	21	0	11	83	80.4
at Loyola Chicago	11/22/2022	63-45	W	29-62	.468	3-16	.188	2-3	.667	8	33	41	43.3	15	17	12	5	6	63	77.5
N.C. A&T	11/25/2022	97-54	W	33-62	.532	10-20	.500	21-30	.700	14	24	38	42.6	16	17	15	1	17	97	80.3
Columbia	11/27/2022	71-78	L	28-68	.412	5-16	.313	10-18	.556	14	29	43	42.6	21	12	14	4	8	71	79.1
Michigan	12/01/2022	64-76	L	24-57	.421	3-14	.214	13-21	.619	19	20	39	42.2	26	11	28	3	9	64	77.4
North Florida	12/04/2022	85-45	W	31-63	.492	12-32	.375	11-15	.733	15	20	35	41.5	13	21	14	1	18	85	78.2
Florida	12/11/2022	73-76	Lot	25-64	.391	8-25	.320	15-23	.652	18	23	41	41.5	19	15	15	2	6	73	77.7
at Florida St.	12/21/2022	85-92	L	31-73	.425	9-21	.429	14-17	.824	18	22	40	41.3	22	16	17	2	9	85	78.3
Notre Dame	12/29/2022	63-66	L	25-72	.347	2-14	.143	11-14	.786	14	23	37	41.0	18	13	13	2	15	63	77.2
at Pittsburgh	01/01/2023	74-67	W	27-60	.450	8-24	.333	12-18	.667	14	30	44	41.2	20	17	24	1	9	74	76.9
North Carolina	01/05/2023	62-58	W	21-51	.412	8-18	.444	12-16	.750	7	28	35	40.8	18	13	20	0	9	62	75.9
Virginia Tech	01/08/2023	77-66	W	26-49	.531	7-16	.438	18-21	.857	5	24	29	40.1	16	13	9	0	2	77	76.0
at Georgia Tech	01/12/2023	69-60	W	26-52	.500	5-17	.294	12-15	.800	6	20	26	39.2	13	18	15	1	9	69	75.6
Wake Forest	01/15/2023	55-43	W	21-53	.396	2-16	.125	11-17	.647	9	27	36	39.1	12	16	14	2	7	55	74.4
at NC State	01/19/2023	61-71	L	25-56	.446	3-16	.188	8-11	.727	8	20	28	38.5	14	12	16	2	8	61	73.7
Boston College	01/26/2023	86-65	W	32-68	.471	4-13	.308	18-25	.720	15	22	37	38.4	19	16	13	5	22	86	74.4
at Wake Forest	01/29/2023	52-55	L	18-43	.419	1-11	.091	15-17	.882	10	24	34	38.2	16	8	14	5	1	52	73.3
Total		1539		567-1286	.441	121-398	.304	284-392	.724	278	524	802	38.2	359	319	337	50	212	1539	73.3
Opponents		1310		478-1159	.412	117-386	.303	237-334	.710	192	478	670	31.9	368	300	400	66	137	1310	62.4

Miami (FL) Averages

Games Played	Points/ game	FG Pct	3FG Pct	FT Pct	Rebounds/ game	Assists/ game	Turnovers/ game	Assist/Turnover ratio	Steals/ game	Blocks/ game
21	73.3	44.1	30.4	72.4	38.2	15.2	16.0	0.9	10.1	2.4



NC44) OPPONENT GAME-BY-GAME -

				Total		3-Pointe	ers	Free thr	ows		Rebo	unds								
Opponent	Date	Score		FG-FGA	PCT	3FG-3FGA	PCT	FT-FTA	PCT	OFF	DEF	TOT	AVG	PF	Α	то	BLK	STL	PTS	AVG
UMES	11/07/2022	83-51	W	18-51	.353	4-17	.235	11-16	.688	8	26	34	34.0	24	10	29	0	9	51	51.0
Stetson	11/10/2022	80-56	W	19-55	.345	8-25	.320	10-12	.833	5	21	26	30.0	23	17	17	0	4	56	53.5
Boston U.	11/13/2022	81-46	W	17-56	.304	4-14	.286	8-10	.800	10	21	31	30.3	15	12	23	5	3	46	51.0
Fla. Atlantic	11/16/2022	75-42	W	18-55	.327	2-16	.125	4-11	.364	8	28	36	31.8	18	8	21	3	4	42	48.8
at DePaul	11/20/2022	83-98	L	35-60	.583	11-23	.478	17-25	.680	12	21	33	32.0	20	18	20	2	9	98	58.6
at Loyola Chicago	11/22/2022	63-45	W	18-57	.316	3-14	.214	6-11	.545	11	24	35	32.5	13	9	16	4	5	45	56.3
N.C. A&T	11/25/2022	97-54	W	22-48	.458	5-19	.263	5-11	.455	6	18	24	31.3	21	14	30	3	4	54	56.0
Columbia	11/27/2022	71-78	L	26-63	.413	9-26	.346	17-26	.654	13	30	43	32.8	19	20	13	5	7	78	58.8
Michigan	12/01/2022	64-76	L	24-47	.511	4-11	.364	24-26	.923	3	18	21	31.4	17	17	19	4	10	76	60.7
North Florida	12/04/2022	85-45	W	20-44	.455	4-14	.286	1-4	.250	6	18	24	30.7	16	9	30	1	7	45	59.1
Florida	12/11/2022	73-76	Lot	26-61	.426	5-21	.238	19-25	.760	16	25	41	31.6	23	12	16	7	5	76	60.6
at Florida St.	12/21/2022	85-92	L	30-58	.517	9-15	.600	23-25	.920	7	24	31	31.6	17	18	16	6	6	92	63.3
Notre Dame	12/29/2022	63-66	L	27-58	.466	4-13	.308	8-15	.533	9	33	42	32.4	11	23	22	7	4	66	63.5
at Pittsburgh	01/01/2023	74-67	W	23-61	.377	6-19	.316	15-21	.714	11	22	33	32.4	17	10	20	4	12	67	63.7
North Carolina	01/05/2023	62-58	W	21-60	.350	8-27	.296	8-13	.615	10	21	31	32.3	16	12	15	1	8	58	63.3
Virginia Tech	01/08/2023	77-66	W	22-55	.400	6-21	.286	16-22	.727	10	18	28	32.1	19	15	9	3	5	66	63.5
at Georgia Tech	01/12/2023	69-60	W	23-53	.434	3-14	.214	11-13	.846	10	20	30	31.9	15	20	17	1	6	60	63.3
Wake Forest	01/15/2023	55-43	W	17-55	.309	4-19	.211	5-10	.500	14	25	39	32.3	22	13	19	2	7	43	62.2
at NC State	01/19/2023	61-71	L	29-55	.527	3-17	.176	10-11	.909	6	26	32	32.3	11	14	13	4	11	71	62.6
Boston College	01/26/2023	86-65	W	23-52	.442	7-17	.412	12-15	.800	6	24	30	32.2	19	17	27	1	4	65	62.8
at Wake Forest	01/29/2023	52-55	L	20-55	.364	8-24	.333	7-12	.583	11	15	26	31.9	12	12	8	3	7	55	62.4
Total		1310		478-1159	.412	117-386	.303	237-334	.710	192	478	670	31.9	368	300	400	66	137	1310	62.4
Miami (FL)		1539		567-1286	.441	121-398	.304	284-392	.724	278	524	802	38.2	359	319	337	50	212	1539	73.3

Opponents Averages

Games Played	Points/ game	FG Pct	3FG Pct	FT Pct	Rebounds/ game	Assists/ game	Turnovers/ game	Assist/Turnover ratio	Steals/ game	Blocks/ game
21	62.4	41.2	30.3	71.0	31.9	14.3	19.0	0.8	6.5	3.1





INDIVIDUAL GAME HIGHS -



Miami (FL) - Individual Game Highs POINTS	28		Ja'Leah Williams vs Columbia (11/27/2022)
	25		Haley Cavinder vs Florida (12/11/2022)
	25		Latasha Lattimore vs Boston U. (11/13/2022)
	23		Destiny Harden vs Boston College (01/26/2023)
	23		Jasmyne Roberts vs Virginia Tech (01/08/2023)
	23		Lashae Dwyer at Florida St. (12/21/2022)
IELD GOALS MADE	10		Haley Cavinder vs Florida (12/11/2022)
	10		la'Leah Williams vs Columbia (11/27/2022)
	10		Latasha Lattimore vs Boston U. (11/13/2022)
FIELD GOAL ATTEMPTS	16		Haley Cavinder at NC State (01/19/2023)
	15		Haley Cavinder at Pittsburgh (01/01/2023)
	15		Haley Cavinder at Florida St. (12/21/2022)
FIELD GOAL PERCENTAGE (min 5 made)	1,000	(7-7)	Lazaria Spearman at DePaul (11/20/2022)
	.875	(7-8)	Lashae Dwyer vs Fla. Atlantic (11/16/2022)
PT FG MADE	5	, .,	Jasmyne Roberts vs Virginia Tech (01/08/2023)
	5		Haley Cavinder at Pittsburgh (01/01/2023)
	5		Haley Cavinder vs Florida (12/11/2022)
PT FG ATTEMPTS	11		Haley Cavinder at Pittsburgh (01/01/2023)
	8		Destiny Harden at Florida St. (12/21/2022)
	8		Haley Cavinder vs Florida (12/11/2022)
	8		Destiny Harden vs Florida (12/11/2022)
PT FG PERCENTAGE (min 2 made)	.750	(3-4)	Haley Cavinder vs N.C. A&T (11/25/2022)
	.750	(3-4)	Karla Erjavec vs Fla. Atlantic (11/16/2022)
	.750	(3-4)	Haley Cavinder vs Stetson (11/10/2022)
REE THROWS MADE	11	(= .,	Destiny Harden vs Boston College (01/26/2023)
	8		Haley Cavinder at Georgia Tech (01/12/2023)
	8		Lashae Dwyer at Florida St. (12/21/2022)
	8		Destiny Harden vs Stetson (11/10/2022)
REE THROW ATTEMPTS	16		Destiny Harden vs Boston College (01/26/2023)
NEE TIMON ATTEM TO	11		Ja'Leah Williams vs Columbia (11/27/2022)
	11		Destiny Harden vs Stetson (11/10/2022)
REE THROW PERCENTAGE (min 3 made)	1.000	(6-6)	Lola Pendande at Wake Forest (01/29/2023)
REE THROW PERCENTAGE (IIIII 3 IIIaue)	1.000	(5-5)	Haley Cavinder vs Virginia Tech (01/08/2023)
	1.000	(5-5)	Lazaria Spearman at DePaul (11/20/2022)
	1.000	(4-4)	Jasmyne Roberts at Wake Forest (01/29/2023)
	1.000	(4-4)	Haley Cavinder vs Wake Forest (01/15/2023)
	1.000	(4-4)	Haley Cavinder vs Wake Forest (01/13/2023)
	1.000	(4-4)	Jasmyne Roberts vs North Carolina (01/05/2023)
	1.000	(4-4)	Ja'Leah Williams vs N.C. A&T (11/25/2022)
	1.000	(4-4)	Lashae Dwyer vs N.C. A&T (11/25/2022)
	1.000	(3-3)	Lazaria Spearman vs Boston College (01/26/2023)
	1.000	(3-3)	Haley Cavinder vs Boston U. (11/13/2022)
	1.000	(3-3)	Haley Cavinder vs Stetson (11/10/2022)
REBOUNDS	1.000	(0.0)	Lazaria Spearman vs Florida (12/11/2022)
LEDOUNDS	10		Destiny Harden vs Columbia (11/27/2022)
	10		Lazaria Spearman vs Fla. Atlantic (11/16/2022)
	10		Latasha Lattimore vs Boston U. (11/13/2022)
NCAA	10		Destiny Harden vs UMES (11/07/2022)
16	6		Destiny Harden vs Wake Forest (01/15/2023)
	6		Haley Cavinder at Pittsburgh (01/01/2023)
	6		Haley Cavinder at Pittsburgh (01/01/2023) Haley Cavinder vs Florida (12/11/2022)
BLOCKED SHOTS	2		Lola Pendande at Wake Forest (01/29/2023)
LUCKED SHUTS	2 2		Lazaria Spearman vs Boston College (01/26/2023)
	2 2		Lazaria Spearman vs Boston College (01/26/2023) Lola Pendande at Florida St. (12/21/2022)
	2 2		Latasha Lattimore vs Michigan (12/01/2022)
	2 2		
			Lola Pendande vs Columbia (11/27/2022)
	2 2		Latasha Lattimore at Loyola Chicago (11/22/2022)
TURNOVERC			Destiny Harden vs UMES (11/07/2022)
TURNOVERS	7		Ja'Leah Williams vs Michigan (12/01/2022)
	6		Lola Pendande vs North Carolina (01/05/2023)
FOULS	5		Jasmyne Roberts vs North Carolina (01/05/2023)
FOULS	5 5		Lashae Dwyer at Florida St. (12/21/2022)
FOULS	5		

Opponent - Individual Game Highs			
POINTS	36		Darrione Rogers at DePaul (11/20/2022)
	35		Aneesah Morrow at DePaul (11/20/2022)
	26		Leigha Brown vs Michigan (12/01/2022)
	25		Makayla Timpson at Florida St. (12/21/2022)
	25		Jaida Patrick vs Columbia (11/27/2022)
FIELD GOALS MADE	13		Aneesah Morrow at DePaul (11/20/2022)
	12		Darrione Rogers at DePaul (11/20/2022)
FIELD GOAL ATTEMPTS	28		Aneesah Morrow at DePaul (11/20/2022)
	18		Deja Kelly vs North Carolina (01/05/2023)
FIELD GOAL PERCENTAGE (min 5 made)	.857	(12-14)	Darrione Rogers at DePaul (11/20/2022)
	.818	(9-11)	Jazmin Harris vs N.C. A&T (11/25/2022)
3 PT FG MADE	7		Darrione Rogers at DePaul (11/20/2022)
	4		Olivia Summiel at Wake Forest (01/29/2023)
	4		JoJo Lacey vs Boston College (01/26/2023)
3 PT FG ATTEMPTS	11		Georgia Amoore vs Virginia Tech (01/08/2023)
	10		Abbey Hsu vs Columbia (11/27/2022)
3 PT FG PERCENTAGE (min 2 made)	1.000	(2-2)	O'Mariah Gordon at Florida St. (12/21/2022)
	1.000	(2-2)	Jaelyn Swann vs North Florida (12/04/2022)
FREE THROWS MADE	12		Leigha Brown vs Michigan (12/01/2022)
	10		Ta'Niya Latson at Florida St. (12/21/2022)
FREE THROW ATTEMPTS	12		Leigha Brown vs Michigan (12/01/2022)
	11		Cayla King vs Virginia Tech (01/08/2023)
FREE THROW PERCENTAGE (min 3 made)	1.000	(12-12)	Leigha Brown vs Michigan (12/01/2022)
	1.000	(10-10)	Ta'Niya Latson at Florida St. (12/21/2022)
	1.000	(6-6)	Sara Bejedi at Florida St. (12/21/2022)
	1.000	(5-5)	Makayla Timpson at Florida St. (12/21/2022)
	1.000	(5-5)	Leilani Correa vs Florida (12/11/2022)
	1.000	(5-5)	Jaelyn Talley vs Stetson (11/10/2022)
	1.000	(4-4)	Maria Gakdeng vs Boston College (01/26/2023)
	1.000	(4-4)	Olivia Miles vs Notre Dame (12/29/2022)
	1.000	(4-4)	Laila Phelia vs Michigan (12/01/2022)
	1.000	(3-3)	Elise Williams at Wake Forest (01/29/2023)
	1.000	(3-3)	T'Yana Todd vs Boston College (01/26/2023)
	1.000	(3-3)	Camille Hobby at NC State (01/19/2023)
	1.000	(3-3)	Eva Hodgson vs North Carolina (01/05/2023)
REBOUNDS	11		Kayla Blackshear at Georgia Tech (01/12/2023)
	11		Maddy Westbeld vs Notre Dame (12/29/2022)
ASSISTS	9		Olivia Miles vs Notre Dame (12/29/2022)
	7		Taina Mair vs Boston College (01/26/2023)
	7		Darrione Rogers at DePaul (11/20/2022)
STEALS	6		Saniya Rivers at NC State (01/19/2023)
	4		Aneesah Morrow at DePaul (11/20/2022)
	4		Anaya Peoples at DePaul (11/20/2022)
SHOTS	4		Makayla Timpson at Florida St. (12/21/2022)
Mana	3		Liatu King at Pittsburgh (01/01/2023)
NCAA	3		Maddy Westbeld vs Notre Dame (12/29/2022)
	3		Tatyana Wyche vs Florida (12/11/2022)
TURNOVERS	11		Zamara Haynes vs UMES (11/07/2022)
	10		Taina Mair vs Boston College (01/26/2023)
FOULS	5		Taylor Soule vs Virginia Tech (01/08/2023)
	5		Elizabeth Kitley vs Virginia Tech (01/08/2023)
	5		Maleia Bracone vs N.C. A&T (11/25/2022)
	5		Dyllan Hanna vs Fla. Atlantic (11/16/2022)
	5		Maren Durant vs Boston U. (11/13/2022)
	5		Jordan Peete vs Stetson (11/10/2022)







NC44

Miami (FL) - Game Highs			
POINTS	97		N.C. A&T (11/25/2022)
	86		Boston College (01/26/2023)
	85		at Florida St. (12/21/2022)
	85		North Florida (12/04/2022)
	83		at DePaul (11/20/2022)
	83		UMES (11/07/2022)
FIELD GOALS MADE	33		N.C. A&T (11/25/2022)
	32		Boston College (01/26/2023)
FIELD GOAL ATTEMPTS	75		UMES (11/07/2022)
	73		at Florida St. (12/21/2022)
	73		Fla. Atlantic (11/16/2022)
FIELD GOAL PERCENTAGE	.532	(33-62)	N.C. A&T (11/25/2022)
	.531	(26-49)	Virginia Tech (01/08/2023)
3 PT FG MADE	12		North Florida (12/04/2022)
	10		N.C. A&T (11/25/2022)
3 PT FG ATTEMPTS	32		North Florida (12/04/2022)
	30		UMES (11/07/2022)
3 PT FG PERCENTAGE	.500	(10-20)	N.C. A&T (11/25/2022)
	.444	(8-18)	North Carolina (01/05/2023)
FREE THROWS MADE	22		Stetson (11/10/2022)
	21		N.C. A&T (11/25/2022)
FREE THROW ATTEMPTS	31		Stetson (11/10/2022)
	30		N.C. A&T (11/25/2022)
FREE THROW PERCENTAGE	.917	(11-12)	Boston U. (11/13/2022)
	.882	(15-17)	at Wake Forest (01/29/2023)
REBOUNDS	52		UMES (11/07/2022)
	50		Fla. Atlantic (11/16/2022)
ASSISTS	23		Boston U. (11/13/2022)
	21		North Florida (12/04/2022)
STEALS	22		Boston College (01/26/2023)
	18		North Florida (12/04/2022)
BLOCKED SHOTS	5		at Wake Forest (01/29/2023)
	5		Boston College (01/26/2023)
	5		at Loyola Chicago (11/22/2022)
	5		Fla. Atlantic (11/16/2022)
	5		UMES (11/07/2022)
TURNOVERS	28		Michigan (12/01/2022)
	24		at Pittsburgh (01/01/2023)
FOULS	26		Michigan (12/01/2022)
	22		at Florida St. (12/21/2022)

NC	44

Miami (FL) - Game Lows			
POINTS	52		at Wake Forest (01/29/2023)
	55		Wake Forest (01/15/2023)
	61		at NC State (01/19/2023)
	62		North Carolina (01/05/2023)
	63		Notre Dame (12/29/2022)
	63		at Loyola Chicago (11/22/2022)
FIELD GOALS MADE	18		at Wake Forest (01/29/2023)
	21		Wake Forest (01/15/2023)
	21		North Carolina (01/05/2023)
FIELD GOAL ATTEMPTS	43		at Wake Forest (01/29/2023)
	49		Virginia Tech (01/08/2023)
FIELD GOAL PERCENTAGE	.347	(25-72)	Notre Dame (12/29/2022)
	.387	(29-75)	UMES (11/07/2022)
3 PT FG MADE	1		at Wake Forest (01/29/2023)
	2		Wake Forest (01/15/2023)
	2		Notre Dame (12/29/2022)
3 PT FG ATTEMPTS	11		at Wake Forest (01/29/2023)
	13		Boston College (01/26/2023)
3 PT FG PERCENTAGE	.091	(1-11)	at Wake Forest (01/29/2023)
	.125	(2-16)	Wake Forest (01/15/2023)
FREE THROWS MADE	2		at Loyola Chicago (11/22/2022)
	8		at NC State (01/19/2023)
FREE THROW ATTEMPTS	3		at Loyola Chicago (11/22/2022)
	11		at NC State (01/19/2023)
FREE THROW PERCENTAGE	.556	(10-18)	Columbia (11/27/2022)
	.600	(9-15)	Fla. Atlantic (11/16/2022)
REBOUNDS	26		at Georgia Tech (01/12/2023)
	28		at NC State (01/19/2023)
ASSISTS	8		at Wake Forest (01/29/2023)
	11		Michigan (12/01/2022)
STEALS	1		at Wake Forest (01/29/2023)
	2		Virginia Tech (01/08/2023)
BLOCKED SHOTS	0		Virginia Tech (01/08/2023)
	0		North Carolina (01/05/2023)
	0		at DePaul (11/20/2022)
TURNOVERS	9		Virginia Tech (01/08/2023)
	12		at Loyola Chicago (11/22/2022)
	12		Fla. Atlantic (11/16/2022)
FOULS	12		Wake Forest (01/15/2023)
	13		at Georgia Tech (01/12/2023)
	13		North Florida (12/04/2022)

Opponent - Game Highs			~	
POINTS	98		at DePaul (11/20/2022)	
	92		at Florida St. (12/21/2022)	
	78		Columbia (11/27/2022)	
	76		Florida (12/11/2022)	
	76		Michigan (12/01/2022)	
FIELD GOALS MADE	35		at DePaul (11/20/2022)	
	30		at Florida St. (12/21/2022)	
FIELD GOAL ATTEMPTS	63		Columbia (11/27/2022)	
	61		at Pittsburgh (01/01/2023)	
	61		Florida (12/11/2022)	
FIELD GOAL PERCENTAGE	.583	(35-60)	at DePaul (11/20/2022)	
	.527	(29-55)	at NC State (01/19/2023)	
3 PT FG MADE	11		at DePaul (11/20/2022)	
	9		at Florida St. (12/21/2022)	
	9		Columbia (11/27/2022)	
3 PT FG ATTEMPTS	27		North Carolina (01/05/2023)	
	26		Columbia (11/27/2022)	
3 PT FG PERCENTAGE	.600	(9-15)	at Florida St. (12/21/2022)	
	.478	(11-23)	at DePaul (11/20/2022)	
FREE THROWS MADE	24		Michigan (12/01/2022)	
	23		at Florida St. (12/21/2022)	
FREE THROW ATTEMPTS	26		Michigan (12/01/2022)	
	26		Columbia (11/27/2022)	
FREE THROW PERCENTAGE	.923	(24-26)	Michigan (12/01/2022)	
	.920	(23-25)	at Florida St. (12/21/2022)	
REBOUNDS	43		Columbia (11/27/2022)	
	42		Notre Dame (12/29/2022)	
ASSISTS	23		Notre Dame (12/29/2022)	
	20		at Georgia Tech (01/12/2023)	
	20		Columbia (11/27/2022)	
STEALS	12		at Pittsburgh (01/01/2023)	
	11		at NC State (01/19/2023)	
BLOCKED SHOTS	7		Notre Dame (12/29/2022)	
	7		Florida (12/11/2022)	
TURNOVERS	30		North Florida (12/04/2022)	
	30		N.C. A&T (11/25/2022)	
FOULS	24		UMES (11/07/2022)	
	23		Florida (12/11/2022)	



Opponent - Game Lows			
POINTS	42		Fla. Atlantic (11/16/2022)
	43		Wake Forest (01/15/2023)
	45		North Florida (12/04/2022)
	45		at Loyola Chicago (11/22/2022)
	46		Boston U. (11/13/2022)
FIELD GOALS MADE	17		Wake Forest (01/15/2023)
	17		Boston U. (11/13/2022)
FIELD GOAL ATTEMPTS	44		North Florida (12/04/2022)
	47		Michigan (12/01/2022)
FIELD GOAL PERCENTAGE	.304	(17-56)	Boston U. (11/13/2022)
	.309	(17-55)	Wake Forest (01/15/2023)
3 PT FG MADE	2		Fla. Atlantic (11/16/2022)
	3		at NC State (01/19/2023)
	3		at Georgia Tech (01/12/2023)
	3		at Loyola Chicago (11/22/2022)
3 PT FG ATTEMPTS	11		Michigan (12/01/2022)
	13		Notre Dame (12/29/2022)
3 PT FG PERCENTAGE	.125	(2-16)	Fla. Atlantic (11/16/2022)
	.176	(3-17)	at NC State (01/19/2023)
FREE THROWS MADE	1		North Florida (12/04/2022)
	4		Fla. Atlantic (11/16/2022)
FREE THROW ATTEMPTS	4		North Florida (12/04/2022)
	10		Wake Forest (01/15/2023)
	10		Boston U. (11/13/2022)
FREE THROW PERCENTAGE	.250	(1-4)	North Florida (12/04/2022)
	.364	(4-11)	Fla. Atlantic (11/16/2022)
REBOUNDS	21		Michigan (12/01/2022)
	24		North Florida (12/04/2022)
	24		N.C. A&T (11/25/2022)
ASSISTS	8		Fla. Atlantic (11/16/2022)
	9		North Florida (12/04/2022)
	9		at Loyola Chicago (11/22/2022)
STEALS	3		Boston U. (11/13/2022)
	4		Boston College (01/26/2023)
	4		Notre Dame (12/29/2022)
	4		N.C. A&T (11/25/2022)
	4		Fla. Atlantic (11/16/2022)
	4		Stetson (11/10/2022)
BLOCKED SHOTS	0		Stetson (11/10/2022)
	0		UMES (11/07/2022)
TURNOVERS	8		at Wake Forest (01/29/2023)
	9		Virginia Tech (01/08/2023)
FOULS	11		at NC State (01/19/2023)
	11		Notre Dame (12/29/2022)





POINTS-REBOUNDS-ASSISTS

Opponent	Date	Score		0	1	3	4	5	12	13	14	15	21	32
Opponent	Date	Score		SALGUES,KE	JOHNSON SI	HARDEN,DES	ROBERTS,JA	ERJAVEC,KA	WILLIAMS,J	DWYER,LASH	CAVINDER,H	CAVINDER,H	PENDANDE,L	SPEARMAN,L
UMES	11/07/2022	83-51	W	0-1-0	DNP	13-10-3	12-5-1	0-3-2	14-5-3	5-2-1	9-4-1	8-2-2	5-6-1	6-4-1
Stetson	11/10/2022	80-56	W	DNP	DNP	12-6-2	5-3-0	6-4-2	14-3-1	2-1-0	18-4-2	0-3-4	14-7-2	7-8-0
Boston U.	11/13/2022	81-46	W	0-0-2	DNP	14-4-4	2-4-1	0-2-4	6-4-2	4-2-0	9-5-5	5-1-5	6-2-0	10-8-0
Fla. Atlantic	11/16/2022	75-42	W	0-2-0	DNP	3-2-1	2-6-2	11-1-2	6-4-4	14-4-5	7-6-4	4-2-0	6-6-0	15-10-0
at DePaul	11/20/2022	83-98	L	DNP	DNP	18-6-0	6-3-0	0-0-4	14-3-3	6-5-1	11-4-2	0-0-1	7-2-1	19-1-0
at Loyola Chicago	11/22/2022	63-45	W	0-1-0	DNP	12-4-3	4-3-1	5-2-4	6-4-3	6-5-1	2-6-3	9-5-1	10-2-1	3-2-0
N.C. A&T	11/25/2022	97-54	W	3-0-0	3-1-0	8-0-2	9-5-2	8-4-3	10-3-3	11-1-2	11-2-1	6-3-3	9-4-0	12-5-0
Columbia	11/27/2022	71-78	L	DNP	0-1-0	11-10-3	5-3-1	3-4-1	28-2-4	9-6-2	7-5-0	0-0-0	4-6-1	0-1-0
Michigan	12/01/2022	64-76	L	DNP	DNP	13-4-3	3-1-0	4-1-0	0-3-2	12-8-0	17-6-3	0-0-0	6-4-1	4-7-2
North Florida	12/04/2022	85-45	W	8-1-0	DNP	9-4-2	8-2-4	0-0-1	8-4-1	20-1-3	10-5-4	11-4-2	7-3-2	4-4-2
Florida	12/11/2022	73-76	Lot	DNP	0-0-0	18-7-2	4-4-1	3-1-0	10-3-4	0-0-0	25-4-6	0-1-0	3-6-2	10-11-0
at Florida St.	12/21/2022	85-92	L	0-0-0	0-0-0	20-5-1	2-3-1	4-0-2	11-7-4	23-4-4	17-8-3	0-2-1	6-8-0	0-2-0
Notre Dame	12/29/2022	63-66	L	DNP	DNP	12-9-2	7-6-1	6-3-3	0-2-3	10-5-2	12-5-2	DNP	8-2-0	4-1-0
at Pittsburgh	01/01/2023	74-67	W	DNP	0-0-0	4-4-2	15-9-2	4-2-2	0-3-1	2-2-2	21-9-6	0-0-1	18-3-1	3-5-0
North Carolina	01/05/2023	62-58	W	DNP	1-2-0	DNP	10-9-2	7-0-3	6-2-2	0-0-0	16-4-3	9-3-2	4-2-0	7-7-0
Virginia Tech	01/08/2023	77-66	W	DNP	0-3-0	DNP	23-8-1	2-2-2	8-1-2	6-0-1	19-4-4	4-1-2	6-3-1	0-0-0
at Georgia Tech	01/12/2023	69-60	W	DNP	DNP	13-3-3	7-6-1	2-0-1	4-1-3	4-4-3	14-3-3	11-3-3	4-2-1	8-1-0
Wake Forest	01/15/2023	55-43	W	0-0-0	DNP	13-3-6	5-5-1	0-0-3	8-4-4	0-1-0	9-3-1	4-2-0	2-2-1	6-5-0
	01/19/2023	61-71	L	DNP	DNP	6-7-0	6-3-3	0-1-1	4-2-3	0-0-0	15-2-0	5-1-3	21-8-2	4-1-0
ge	01/26/2023	86-65	W	0-1-0	DNP	23-7-1	6-3-2	13-3-3	6-5-3	12-4-2	10-2-2	2-0-2	2-1-0	7-3-0
NC44 est	01/29/2023	52-55	L	DNP	DNP	8-5-1	10-7-1	0-2-0	0-0-1	4-3-0	9-2-2	2-1-2	12-5-0	7-5-1

Opponent	Date	Score		35 LATTIMORE.	44 OLDACRE,KY
UMES	11/07/2022	83-51	W	11-5-1	DNP
Stetson	11/10/2022	80-56	W	2-2-1	DNP
Boston U.	11/13/2022	81-46	W	25-10-0	DNP
Fla. Atlantic	11/16/2022	75-42	W	7-1-1	DNP
at DePaul	11/20/2022	83-98	L	2-0-0	DNP
at Loyola Chicago	11/22/2022	63-45	W	6-2-0	DNP
N.C. A&T	11/25/2022	97-54	W	7-6-1	DNP
Columbia	11/27/2022	71-78	L	4-1-0	DNP
Michigan	12/01/2022	64-76	L	5-2-0	DNP
North Florida	12/04/2022	85-45	W	DNP	DNP
Florida	12/11/2022	73-76	Lot	DNP	DNP
at Florida St.	12/21/2022	85-92	L	DNP	2-0-0
Notre Dame	12/29/2022	63-66	L	DNP	4-2-0
at Pittsburgh	01/01/2023	74-67	W	DNP	7-5-0
North Carolina	01/05/2023	62-58	W	DNP	2-3-1
Virginia Tech	01/08/2023	77-66	W	DNP	9-4-0
at Georgia Tech	01/12/2023	69-60	W	DNP	2-0-0
Wake Forest	01/15/2023	55-43	W	DNP	8-5-0
at NC State	01/19/2023	61-71	L	DNP	0-0-0
Boston College	01/26/2023	86-65	W	DNP	5-4-1
at Wake Forest	01/29/2023	52-55	L	DNP	0-0-0





Official Basketball Box Score - Final UMES at Miami (FL)

42.99

25.09

28.69

25.09 509 NC44

Official Basketball Box Score - Final Stetson at Miami (FL)

23.1% 37.5% 100%

100%

5-13 0-2 1-2 38.5% 0.0% 50%

7-16 2-8 2-3 4-13 43.8% 25.0% 66.7% 30.8% 42.9%

t FG% 3-8

3PT% FT%

rd FG%

JME:	S - 51		Re	cord: 0-	1															
				FG	3P	FT	Re	bou	nds	Fo	uls	Ŧ	4.0	то	СТ	Blo	cks	+/-	Sh	ootin
NO.	. Name		Min	M-A	M-A	M-A	OR	DR	тот	PF	FD	IP	AS	10	31	BS	BA	+/-	1 st FG	%
2	Mahogany Lester	С	19:41	2-3	0-0	0-0	0	0	0	3	2	4	0	1	2	0	0	-11	3P	Γ%
21	Ariana Seawell	C	19:00	4-5	0-0	0-0	1	6	7	4	0	8	0	2	1	0	0	-12	FT	%
5	Mya Thomas	G	28:31	4-12	1-3	0-0	0	4	4	0	1	9	4	2	0	0	2	-13	2 nd FG	i%
11	Zamara Haynes	G	28:26	2-13	1-5	6-8	0	1	1	4	7	11	3	11	2	0	0	-28	3P	T%
25	Ashanti Lynch	G	25:58	2-5	0-3	0-0	0	4	4	4	1	4	1	2	1	0	0	-17	FT	%
4	Ja'la Bannerman		23:54	1-5	1-2	4-6	0	2	2	2	3	7	0	4	1	0	2	-27	3rd FG	1%
33	Lainey Allen		17:36	0-1	0-0	0-0	1	1	2	1	0	0	0	1	0	0	1	-21	3P	T%
44	Japria Grady		03:23	0-0	0-0	0-0	0	0	0	0	0	0	0	0	0	0	0	0	FT	%
14	Makayla Adams		08:46	1-4	1-4	0-0	0	0	0	2	0	3	0	2	0	0	0	-20	4th FG	1%
24	Lesley Thomas		12:31	1-2	0-0	0-0	1	1	2	3	1	2	0	0	1	0	0	-13	3P	
30	Kiarra Kennedy		03:24	0-0	0-0	1-2	0	0	0	1	1	1	0	0	1	0	0	1	FT'	
35	Dakieren Turner		03:24	1-1	0-0	0-0	0	1	1	0	0	2	1	1	0	0	0	1	GM FG	
12	Asia Pearly		02:43	0-0	0-0	0-0	0	0	0	0	0	0	0	0	0	0	0	0	3P	
22	Amiaya Morgan		02:43	0-0	0-0	0-0	0	0	0	0	0	0	1	0	0	0	0	0	FT	
Tea	m						5	6	11			0		3						ead B
Tota	als			18-51	4-17	11-16	8	26	34	24	16	51	10	29	9	0	5	-32	_	
							_			_			_			_		ONE		

FT% 1-2
3rd FG% 4-14
3PT% 2-7
FT% 3-4
4th FG% 5-11
3PT% 1-4
FT% 3-6
GM FG% 18-51
3PT% 4-17
FT% 11-16

3-12 0-4 1-2

n - 56		. ne	cora: 1-														
			FG	3P	FT	Re	bou	nds	Fo	uls	тп	40	то	ет	Blo	cks	+/
Name		Min	M-A	M-A	M-A	OR	DR	TOT	PF	FD	11-	AS	10	31	BS	BA	+/
Skylar Treadwell	F	34:27	2-6	0-4	0-0	0	8	8	2	0	4	2	0	0	0	0	-2
Jaelyn Talley	F	35:32	5-14	0-2	5-5	0	3	3	2	6	15	3	2	0	0	1	-2
Jordan Peete	G	19:13	2-4	2-3	0-0	1	1	2	5	0	6	0	0	0	0	0	-8
Alyssa Hargrove	G	21:37	2-9	0-3	1-1	0	2	2	1	2	5	2	1	1	0	1	-14
Kiya Turner	G	22:06	2-8	2-4	0-0	0	2	2	4	1	6	3	3	0	0	1	-8
Khamya McNeal		24:04	4-7	3-4	4-6	0	3	3	5	3	15	2	3	3	0	0	-21
Sydney Gouard		12:33	1-2	0-0	0-0	1	1	2	1	2	2	2	1	0	0	0	0
Anabel Ellison		21:21	1-5	1-5	0-0	0	1	1	2	0	3	2	3	0	0	0	-16
Dejaan Schuler		09:07	0-0	0-0	0-0	0	0	0	1	0	0	1	0	0	0	0	-1
1		•		•	•	3	0	3			0		4				
ls			19-55	8-25	10-12	5	21	26	23	14	56	17	17	4	0	3	-2
												T	echn	ical	Fou	ls::N	ON
	Name Skylar Treadwell Jaelyn Talley Jordan Peete Alyssa Hargrove Kiya Turner Khamya McNeal Sydney Gouard Anabel Ellison Dejaan Schuler	Name Skylar Treadwell F Jaelyn Talley J Jordan Peete G Alyssa Hargrove G Khamya McNeal Sydhey Gouard Anabel Ellison Dejaan Schuler	Name Min Skylar Treadwell F 34:27 Jaelyn Talley F 35:32 Jordan Peete G 19:33 Alyssa Hargrove G 21:37 Klya Turner G 2:206 Khamya McNeal 24:04 Sydney Gouard 12:23 Anabel Ellison 21:21 Dejaan Schuler 09:07	Name	Name Min Min MA MA	Name	Name	Name Min MA M-A M-A	Name	Name	Name	Name Min 6 Min BA L Min Rebounds Fouls FV PV PV </td <td> Name</td> <td> Name Min Min Min Min Min Min Min Min Min Min</td> <td> Name</td> <td> Name</td> <td>Name Min Feature As a large Feature Rebounds Feature Rebounds Feature Feature To ST Blocks 8s locks 8s locks</td>	Name	Name Min	Name	Name	Name Min Feature As a large Feature Rebounds Feature Rebounds Feature Feature To ST Blocks 8s locks 8s locks

Min MF 20:30 2-4
F 20:52 7-9
G 22:41 2-7
G 21:20 5-12
G 25:54 6-9
15:00 1-3
25:34 0-4
19:08 2-4
15:16 0-1
13:45 1-3

rd FG% 7-16
3PT% 2-8
3PT% 2-3
1th FG% 4-13
3PT% 3-7
FT% 6-6
3M FG% 19-55
3PT% 8-25
FT% 10-12 34.5% 83.3%

Miam	i (FL) - 83		Re	cord: 1-	0													
				FG	3P	FT	Re	bou	nds	Fo	uls	ΤP	AS	то	ст	Blo	cks	+/-
NO.	Name		Min	M-A	M-A	M-A	OR	DR	TOT	PF	FD	11-	AS	10	31	BS	BA	+/-
3	Destiny Harden	F	20:39	5-11	0-2	3-4	5	5	10	0	4	13	3	0	1	2	0	20
21	Lola Pendande	F	22:14	2-7	0-0	1-2	4	2	6	4	1	5	1	1	2	0	0	16
5	Karla Erjavec	G	22:05	0-6	0-5	0-0	0	3	3	0	0	0	2	4	2	0	0	21
12	Ja'Leah Williams	G	22:19	6-7	1-2	1-1	0	5	5	2	1	14	3	2	5	1	0	27
14	Haley Cavinder	G	17:57	3-6	3-6	0-0	4	0	4	1	2	9	1	2	1	0	0	21
32	Lazaria Spearman		18:21	2-7	0-1	2-3	3	1	4	3	4	6	1	3	2	0	0	20
4	Jasmyne Roberts		20:16	4-10	1-4	3-4	3	2	5	1	4	12	1	4	0	1	0	6
15	Hanna Cavinder		23:21	2-6	1-5	3-4	0	2	2	0	3	8	2	1	1	0	0	10
35	Latasha Lattimore		10:11	3-5	0-0	5-7	4	1	5	1	4	11	1	1	0	1	0	15
13	Lashae Dwyer		14:24	2-5	0-1	1-2	0	2	2	3	1	5	1	1	1	0	0	8
0	Kenza Salgues		08:13	0-5	0-4	0-0	1	0	1	1	0	0	0	1	0	0	0	-4
Tear	n			•	•	•	2	3	5			0		0				
Tota	ıls			29-75	6-30	19-27	26	26	52	16	24	83	16	20	15	5	0	32
													Te	chn	ical	Foul	s::N	ONE

16	FT%	3-7	42.9%
21	2 nd FG%	7-19	36.8%
27	3PT%	1-8	12.5%
21	FT%	8-8	100%
20	3rd FG%	10-19	52.6%
6	3PT%	1-5	20.0%
10	FT%	7-10	70%
15	4th FG%	5-17	29.4%
8	3PT%	1-8	12.5%
-4	FT%	1-2	50%
	GM FG%	29-75	38.7%
32	3PT%	6-30	20.0%
ONE	FT%	19-27	70.4%

٧6	5-17	29.4%	1 Gaill				
			Totals			26-56	16
%	1-8	12.5%					
6	1-2	50%					
6	29-75	38.7%					
%	6-30	20.0%					
6	19-27	70.4%		STE	MIA		Po
ad I	Ball Rebo	ounds: 2. 1	Biggest lead	1 (1 st 10:00)	26 (4 th 1:		Tu
			Best Scoring Run	9(3 rd 2:29)	10(1st 3:3		Pa
			Lead Changes		1		Se
			Times Tied	()		Fa
			Time with Lead	01:02	38:58		Be

NC44

NO. Name

3 Destiny Harden 21 Lola Pendande

21 Lola Pendande
5 Karla Erjave
12 Ja'Leah Williams
14 Haley Cavinder
4 Jasmyne Roberts
15 Hanna Cavinder
32 Lazaria Spearman
35 Latasha Lattimore
13 Lashae Dwyer

G	3P	FT	Re	bou	nds	Fo	uls	TP	Λς.	то	ςт	Blo	cks	+/-		Shootii	ng By Pe	eriod
·A	M-A	M-A	OR	DR	тот	PF	FD		ę	2		BS	BA	T/"	1 st	FG%	7-12	58.3%
4	0-1	8-11	2	4	6	2	6	12	2	0	2	0	0	17		3PT%	2-3	66.7%
9	0-0	0-1	4	3	7	0	2	14	2	2	1	1	0	15		FT%	3-4	75%
7	0-3	2-2	0	4	4	1	2	6	2	2	2	1	0	24	2 ^{no}	FG%	5-10	50.0%
12	2-3	2-5	3	0	3	2	3	14	1	1	1	0	0	18		3PT%	0-3	0.0%
9	3-4	3-3	1	3	4	1	3	18	2	0	1	0	0	18		FT%	5-8	62.5%
3	1-2	2-2	1	2	3	1	1	5	0	0	0	1	0	-3	3 rd	FG%	7-20	35.0%
4	0-4	0-0	0	3	3	2	2	0	4	2	0	0	0	10		3PT%	1-6	16.7%
4	0-0	3-5	1	7	8	2	3	7	0	2	1	0	0	9		FT%	8-11	72.7%
-1	0-1	2-2	0	2	2	2	1	2	1	4	0	0	0	4	4 th	FG%	7-14	50.0%
3	0-1	0-0	0	1	1	1	0	2	0	1	0	0	0	8		3PT%	3-7	42.9%
			0	3	3			0		2						FT%	6-8	75%
56	6-19	22-31	12	32	44	14	23	80	14	16	8	3	0	24	GN	FG%	26-56	46.4%
							1	Гесh	nica	l Fo	uls:T	eam	1 1 St 1	0:00		3PT%	6-19	31.6%
																FT%	22-31	71.0%
1																Dead	Ball Rebo	unds: 6, 0
F	oints	from		STE			Per	iod I	у Р	erioc	Sco	oring	3					
ין ו	Turno	vers		10	26			1st	2nd	3rd	4th	TOT	ř					
F	Paint			18	34								1					
5	Secon	d Chan	се	2	16		STE	10	11	18	17	56						
		reaks		6	12		MIA	19	15	23	23	80	1					
E	Bench			20	16		WIIA	19	13	23	23	00						

	MES	MIA
Biggest lead	4 (1st 8:13)	37 (4 th 9:37)
Best Scoring Run	5(1 st 1:50)	10(2 nd 2:10)
Lead Changes		1
Times Tied		1
Time with Lead	02:40	35:48

Points from	MES	MIA	ſ	Perio	d b	y Pe	riod	Sco	ring
Turnovers	15	37	İ		1st	2nd	3rd	4th	TOT
Paint	16	42	İ	MES	į	-	•	14	51
Second Chance	7	25		MES	17	/	13	14	51
Fast Breaks	4	13	İ	MIA	00	00	00	10	00
Bench	15	42		IVIIA	20	23	26	12	83
			•						

NC44

Official Basketball Box Score - Fina **Boston U. at Miami (FL)** 11/13/22 Watsco Center, Coral Gables, F 2022-23 Women's Basketball

Game Time: 1:00 PM Game Duration: 1:43 Attendance: 1.708

Official Basketball Box Score - Final Fla. Atlantic at Miami (FL) 1/16/22 Watsco Center, Coral Gables, Fi: 2022-23 Women's Basketball

Boston U. - 46 FG 3P M-A M-A 0-0 1-2 3 0-0 0-0 3 1-3 2-2 1 0-5 3-4 0 0-1 0-0 0 0-0 0-0 0 0-0 2-2 0 0-1 0-0 1 0-0 0-0 0 3-4 0-0 1 0 2 0 0 0 1 0 0 0 1 0 0 0 2 0 0 0 0 0 0 0 1 0 0 0 0 0 1 0 0 1 0 0 11 Caitlin Weimar 33 Maren Durant 14 Sydney Johnson 22 Maggie Pina 4 0 3 1 2 0 1 1 0 0 31:59 18:49 3-10 1-7 4-14 1-7 0-2 1-1 0-1 3-7 0-0 4-7 3 8 3 1 1 1 1 0 2 G 27:01 30 Lauren Davenport 16:03 30 Lauren Davenport
4 Liz Shean
40 Sophie Beneventine
44 Sam Crispe
2 Anastasiia Semenova
3 Kelsi Mingo 13:07 19:34 21:10 08:02 14:14

+/-		Shooti	ng By Pe	eriod
+/-	1 st	FG%	4-12	33.3%
-38		3PT%	0-3	0.0%
-24		FT%	0-0	0%
-35	2 nd	FG%	4-15	26.7%
-40		3PT%	2-3	66.7%
-10		FT%	3-4	75%
-9	3 rd	FG%	2-13	15.4%
-5		3PT%	0-2	0.0%
-18		FT%	3-4	75%
10	4 th	FG%	7-16	43.8%
-6		3PT%	2-6	33.3%
		FT%	2-2	100%
-35	GM	FG%	17-56	30.4%
ONE		3PT%	4-14	28.6%
	1	FT%	8-10	80.0%

la. A	tlantic - 42		Red	cord: 1-	1																
				FG	3P	FT	Re	bou	ınds	Fo	uls	TP	40	то	ст	Blo	cks	+/-	Shooti	ng By Pe	eriod
NO.	Name		Min	M-A	M-A	M-A	OR	DR	TOT	PF	FD	11-	AS	10	31	BS	BA	+/-	1st FG%	4-11	36.4%
30	Janeta Rozentale	F	18:27	5-8	1-2	0-0	0	1	1	2	2	11	0	3	1	1	0	-13	3PT%	0-2	0.0%
22	Dyllan Hanna	С	18:06	1-1	0-0	0-0	1	1	2	5	1	2	0	2	1	0	0	-21	FT%	2-2	100%
1	Devyn Scott	G	22:59	2-6	0-1	0-4	0	4	4	0	4	4	2	5	1	0	1	-25	2 nd FG%	4-15	26.7%
20	Joiya Maddox	G	19:14	1-8	0-4	1-1	0	4	4	2	1	3	1	1	0	0	0	-14	3PT%	0-6	0.0%
34	Alexa Zaph	G	28:42	3-11	0-3	2-2	0	6	6	1	2	8	2	1	1	0	1	-11	FT%	0-6	0%
15	Sofia Galeron		20:00	1-1	1-1	0-0	1	1	2	1	1	3	0	4	0	0	0	-9	3rd FG%	4-12	33.3%
2	Aniya Hubbard		20:57	3-11	0-2	1-2	1	7	8	4	2	7	2	2	0	2	1	-12	3PT%	1-4	25.0%
5	Nikola Ozola		03:40	0-1	0-0	0-0	0	0	0	0	0	0	0	0	0	0	1	-2	FT%	0-0	0%
3	Simona Henshaw		09:37	0-0	0-0	0-0	0	0	0	0	0	0	0	1	0	0	0	-13	4th FG%	6-17	35.3%
23	Jada Moore		18:50	2-7	0-2	0-2	2	2	4	2	2	4	0	1	0	0	1	-23	3PT%	1-4	25.0%
33	Carlie Vick		07:03	0-0	0-0	0-0	0	0	0	1	0	0	0	0	0	0	0	-8	FT%	2-3	66.7%
10	Aialon Gillard		12:25	0-1	0-1	0-0	0	Ω	0	0	0	0	1	0	Ω	0	Λ	-14		40.55	

18-55 2-16 4-11 8 28 36 18 15 42 8 21 4 3 5 -33

Miam	i (FL) - 81	Re	cord: 3-	0													
			FG	3P	FT	Re	bou	nds	Fo	uls	TP	40	то	ст	Blo	cks	+/-
NO.	Name	Min	M-A	M-A	M-A	OR	DR	TOT	PF	FD	11-	АЗ	10	31	BS	BA	+/-
3	Destiny Harden F	22:53	5-10	4-6	0-0	0	4	4	2	1	14	4	1	4	0	1	30
21	Lola Pendande F	10:16	2-4	0-0	2-2	0	2	2	2	2	6	0	3	0	0	1	12
5	Karla Erjavec G	21:51	0-2	0-2	0-0	0	2	2	1	0	0	4	2	1	0	0	21
12	Ja'Leah Williams G	22:01	3-8	0-0	0-0	2	2	4	1	3	6	2	1	2	0	0	32
14	Haley Cavinder G	23:20	2-5	2-5	3-3	1	4	5	2	3	9	5	0	2	0	0	28
15	Hanna Cavinder	21:37	2-5	1-2	0-0	0	1	1	1	1	5	5	2	2	0	0	14
32	Lazaria Spearman	14:09	4-8	0-1	2-2	3	5	8	4	1	10	0	3	0	0	1	4
4	Jasmyne Roberts	20:31	1-6	0-2	0-0	2	2	4	2	1	2	1	0	0	0	0	11
35	Latasha Lattimore	21:55	10-14	1-1	4-5	4	6	10	1	3	25	0	1	0	1	1	23
13	Lashae Dwyer	16:17	2-6	0-0	0-0	1	1	2	0	0	4	0	1	1	0	1	3
0	Kenza Salgues	05:10	0-2	0-2	0-0	0	0	0	0	0	0	2	0	0	0	0	-3
Tear	n	•	•			2	0	2			0		1				
Tota	ls		31-70	8-21	11-12	15	29	44	16	15	81	23	15	12	1	5	35

	Shooti	ng By Pe	riod
1 st F	G%	9-17	52.9%
3	PT%	1-2	50.0%
F	T%	3-3	100%
2 nd F	G%	6-17	35.3%
3	BPT%	2-6	33.3%
F	T%	4-5	80%
3 rd F	G%	10-17	58.8%
3	BPT%	4-7	57.1%
F	-T%	0-0	0%
4 th F	G%	6-19	31.6%
3	BPT%	1-6	16.7%
F	T%	4-4	100%
GM F	G%	31-70	44.3%
		8-21	38.1%
F	T%	11-12	91.7%

liam	i (FL) - 75	Re	cord: 4-0)													
			FG	3P	FT	Re	bou	nds	Fo	uls	TP	40	то	СТ	Blo	cks	+/-
NO.	Name	Min	M-A	M-A	M-A	OR	DR	TOT	PF	FD	IP	AS	10	31	BS	BA	+/-
3	Destiny Harden F	16:17	1-5	0-2	1-2	1	1	2	2	4	3	1	0	1	0	0	24
21	Lola Pendande F	14:33	1-2	0-0	4-5	2	4	6	0	4	6	0	1	0	1	0	15
5	Karla Erjavec G	18:29	4-9	3-4	0-0	0	1	1	0	1	11	2	1	0	0	0	18
12	Ja'Leah Williams G	21:24	3-10	0-1	0-0	1	3	4	1	1	6	4	1	3	1	0	1
14	Haley Cavinder G	24:23	3-9	1-6	0-0	1	5	6	2	0	7	4	2	1	0	0	24
32	Lazaria Spearman	19:16	6-11	0-0	3-5	6	4	10	0	5	15	0	1	2	1	0	12
35	Latasha Lattimore	22:15	3-6	0-1	1-2	0	1	1	1	1	7	1	1	1	1	1	3
15	Hanna Cavinder	22:32	2-5	0-2	0-0	0	2	2	1	0	4	0	1	0	0	0	15
13	Lashae Dwyer	20:27	7-8	0-0	0-1	1	3	4	4	1	14	5	1	3	1	0	30
4	Jasmyne Roberts	14:15	1-5	0-2	0-0	0	6	6	4	1	2	2	1	0	0	2	21
0	Kenza Salgues	06:09	0-3	0-2	0-0	1	1	2	0	0	0	0	0	0	0	0	2
Tean	n	•				5	1	6			0		2				
Γota	ls		31-73	4-20	9-15	18	32	50	15	18	75	19	12	11	5	3	33
												Te	echn	ical	Foul	s::N	ONE

ks	.,		Shooti	ng By Pe	eriod
ВА	+/-	1 st	FG%	7-16	43.8%
0	24		3PT%	2-4	50.0%
0	15		FT%	2-2	100%
0	18	2 nd	FG%	7-19	36.8%
0	1		зрт%	1-6	16.7%
0	24		FT%	3-5	60%
0	12	3rd	FG%	11-19	57.9%
1	3	Ш	зрт%	1-4	25.0%
0	15		FT%	2-3	66.7%
0	30	4th	FG%	6-19	31.6%
2	21	П	3PT%	0-6	0.0%
0	2	Ш	FT%	2-5	40%
		GM	FG%	31-73	42.5%
3	33		3PT%	4-20	20.0%
::N	ONE		FT%	9-15	60.0%
	JINE	_		0 10	

	BOS	MIA
Biggest lead	0 (1st 10:00)	45 (4 th 3:43)
Best Scoring Run	7(4 th 0:02)	20(3 rd 4:26)
Lead Changes	(Ö
Times Tied	(0
Time with Lead	00:00	38:47

Points from	BOS	MIA		Perio	od b	y Pe	riod	Sco	ring
Turnovers	12	27			1st	2nd	3rd	4th	TOT
Paint	20	40		BOS			_	18	
Second Chance	6	19		ROS	8	13	/	18	46
Fast Breaks	8	11		BALA	22	10	24	17	01
Bench	21	46	MIA 2		22	10	24	1/	01

FAU MIA F Biggest lead 2 (1st 8:54) 37 (4th 9:05) Best Scoring Run 7(4th 4:03) 17(2nd 5:36) Lead Changes Times Tied Time with Lead 02:22 36:08 B

Points from	FAU	MIA	Perio	od b	y Pe	riod	Sco	oring
Turnovers	6	25		1st	2nd	3rd	4th	TOT
Paint	22	50	FAU		_	9	15	42
Second Chance	8	12	FAU	10	8	9	15	42
ast Breaks	2	22	MIA		40	٠.		7-
Bench	14	42	MIA	18	18	25	14	/5

13-28 1-3 12-14 5-7 1-2 3-6 0-0 2-7 0-1 7-8 0-2 1-2 1-3 7-9 1-2 5-6 2-6 0-0 2-2 0-0

G 19:39 G 40:00 G 30:36 G 39:13 32:08 00:47



NO. Name

24 Aneesah Morrow 1 Keke Rimmer 21 Darrione Rogers

22 Anaya Peoples 35 Kendall Holmes 33 Jorie Allen 0 Tara Daye

Official Basketball Box Score - Final Miami (FL) at DePaul

NC44

Official Basketball Box Score - Final Miami (FL) at Loyola Chicago

60.0% 50.0% 100%

46.7% 0.0% 0% 50.0% 25.0% 0% 33.3% 14.3% 50% 46.8% 18.8% 66.7% 7-14 1-4 0-0 6-18 1-7 1-2

18.2% 0.0% 0% 20.0% 0.0% 33.3% 42.9% 40.0% 50%

3-15 0-4 1-3 9-21

FT% FG% 3PT% FT% 7-15 0-3 0-0

FG%

3PT% FT% FG% 3PT% FT%

GM FG% 3PT% FT% 29-62 3-16 2-3

3PT% FT%

nd FG%

3PT% FT% d FG%

3PT% FT% 2-5 1-2

e iny Harden Pendande I Erjavec eah Williams	F F G			3P M-A 3-6 0-0	FT M-A 3-4 3-4	OR 2		nds TOT 6	-	uls FD	TP	AS		-	BS	cks BA	+/-
iny Harden Pendande ı Erjavec	F G	31:14 18:48	6-13 2-4	3-6	3-4	2	DR 4		• •		•	-		-	·		
Pendande Erjavec	F G	18:48	2-4			_	4	6	4	J	5						
Erjavec	G			0-0	0.4					0	10	0	2	2	0	0	-10
		30:09	0.4		3-4	2	0	2	3	3	7	1	3	0	0	0	-9
ah Williams	G		U-4	0-2	0-0	0	0	0	1	1	0	4	5	3	0	0	-19
		27:17	5-12	0-2	4-7	0	3	3	3	5	14	3	3	4	0	1	-17
y Cavinder	G	32:00	4-12	3-7	0-0	1	3	4	2	0	11	2	3	0	0	1	-8
ria Spearman		17:33	7-7	0-0	5-5	0	1	1	3	4	19	0	0	0	0	0	-5
ae Dwyer		22:33	2-4	0-1	2-2	5	0	5	3	2	6	1	4	1	0	0	-4
sha Lattimore		07:35	1-1	0-0	0-0	0	0	0	0	0	2	0	0	0	0	0	-4
nyne Roberts		08:27	1-1	1-1	3-4	0	3	3	1	2	6	0	0	1	0	0	3
na Cavinder		04:24	0-1	0-0	0-0	0	0	0	0	0	0	1	1	0	0	0	-2
						3	2	5			0		0				
			28-59	7-19	20-26	13	16	29	20	20	9	10	21	11	Λ	2	-15
sh	na Lattimore ne Roberts	na Lattimore yne Roberts	na Lattimore 07:35 yne Roberts 08:27	na Lattimore 07:35 1-1 yne Roberts 08:27 1-1 a Cavinder 04:24 0-1	na Lattimore 07:35 1-1 0-0 yne Roberts 08:27 1-1 1-1 1-1 Cavinder 04:24 0-1 0-0	na Lattimore 07:35 1-1 0-0 0-0 (ne Roberts 08:27 1-1 1-1 3-4 a Cavinder 04:24 0-1 0-0 0-0	a Lattimore 07:35 1-1 0-0 0-0 0 0 0 0 0 0 0 0 0 0 0 0 0 0	la Lattimore 07:35 1-1 0-0 0-0 0 0 0 0 0 0 0 0 0 0 0 0 0 0	Na Lattimore 07:35 1-1 0-0 0-0 0 0 0 0 0 0 0 0 0 0 0 0 0 0	la Lattimore 07:35 1-1 0-0 0-0 0 0 0 0 0 0 0 0 0 0 0 0 0 0	la Lattimore 07:35 1-1 0-0 0-0 0 0 0 0 0 0 0 0 no no Roberts 08:27 1-1 1-1 3-4 0 3 3 1 2 Cavinder 04:24 0-1 0-0 0-0 0 0 0 0 0 0 0 0 0 0 0 0 0 0	la Lattimore 07:35 1-1 0-0 0-0 0 0 0 0 0 0 0 2 2 pre Roberts 08:27 1-1 1-1 3-4 0 3 3 1 2 6 1 Cavinder 04:24 0-1 0-0 0-0 0 0 0 0 0 0 0 0 0 0 0 0 0 0	la Lattimore 07:35 1-1 0-0 0-0 0 0 0 0 0 0 2 0 0 0 0 0 0 0 0 0	To a Lattimore 07:35 1-1 0-0 0-0 0 0 0 0 0 0 2 0 0 0 0 0 0 0 0 0	The Roberts 08:27 1-1 0-0 0-0 0 0 0 0 0 0 0 0 0 0 0 0 0 0	la Lattimore 07:35 1-1 0-0 0-0 0 0 0 0 0 0 0 0 0 0 0 0 0 0	The Robinder No. 25

GM FG% 3PT% FT%

3PT% FT%

nd FG% 3PT% FT% rd FG%

3PT% FT%

12-20 3-6 1-2

9-16 4-7 3-6 9-14 1-5 4-7

4-7 5-10 3-5 9-10 35-60 11-23 17-25 57.1% 50.0% 60.0% 90% 58.3% 47.8% 68.0%

50.09

50%

56.3% 57.1% 50% 64.3%

20.0% 57.1%

			Mian	II (FL) - 63		nec	ora: 5-1														
Shooti	ng By P	eriod					FG	3P	FT	Re	bou	nds	For	ıls	тр	AS	то	СТ	Blo	cks	+/-
1 st FG%	10-12	83.3%	NO	. Name		Min	M-A	M-A	M-A	OR	DR	TOT	PF	FD	11-	АЗ	10	31	BS	BA	+/-
3PT%	4-4	100.0%	3	Destiny Harden	F	26:20	5-7	1-2	1-1	1	3	4	0	3	12	3	3	1	0	0	20
FT%	2-4	50%	21	Lola Pendande	F	14:46	5-8	0-0	0-0	0	2	2	4	2	10	1	2	1	1	2	19
2 nd FG%	7-17	41.2%	5	Karla Erjavec	G	25:22	2-6	1-4	0-0	0	2	2	1	1	5	4	0	1	0	0	17
3PT%	0-3	0.0%	12	Ja'Leah Williams	G	26:14	3-6	0-0	0-0	2	2	4	1	2	6	3	2	0	0	1	9
FT%	3-3	100%	14	Haley Cavinder	G	29:57	1-7	0-2	0-0	0	6	6	0	0	2	3	0	1	1	1	17
3rd FG%	7-14	50.0%	13	Lashae Dwyer		17:13	3-5	0-1	0-0	1	4	5	1	1	6	1	2	0	0	0	7
3PT%	1-3	33.3%	32	Lazaria Spearman		12:59	1-3	0-0	1-2	0	2	2	4	1	3	0	1	1	0	0	-4
FT%	6-8	75%	15	Hanna Cavinder		18:29	4-9	1-5	0-0	2	3	5	1	2	9	1	1	0	0	0	9
4th FG%	4-16	25.0%	4	Jasmyne Roberts		11:56	2-4	0-1	0-0	0	3	3	1	0	4	1	0	0	1	0	-1
3PT%	2-9	22.2%	35	Latasha Lattimore		14:20	3-6	0-0	0-0	0	2	2	1	1	6	0	1	1	2	0	-1
FT%	9-11	81.8%	0	Kenza Salgues		02:24	0-1	0-1	0-0	0	1	1	1	0	0	0	0	0	0	0	-2
GM FG%	28-59	47.5%	Tea	m						2	3	5			0		0				
3PT%	7-19	36.8%	Tot	als			29-62	3-16	2-3	8	33	41	15	13	63	17	12	6	5	4	18
FT%	20-26	76.9%												1	ech	nical	Fou	ls:W	/illian	ns 4 th	2:24
Dead	Ball Reb	ounds: 3, 0																			

LUYUI	a Cilicago - 40		ne	coiu. I-	•													
				FG	3P	FT	Re	bou	ınds	Fo	uls	TP	40	то	ст	Blo	cks	+/-
NO.	Name		Min	M-A	M-A	M-A	OR	DR	TOT	PF	FD	11-	AS	10	31	BS	BA	+/-
14	Sophia Nolan	F	21:33	5-9	1-2	1-1	2	2	4	1	2	12	1	1	1	1	1	-10
15	Sitori Tanin	F	28:17	4-14	0-0	2-6	1	8	9	1	8	10	1	1	2	2	1	-2
10	Maya Chandler	G	29:21	3-4	2-3	0-0	0	3	3	0	0	8	0	3	0	0	0	-18
12	Sam Galanopoulos	G	34:27	3-12	0-2	1-2	0	2	2	1	1	7	3	3	1	0	1	-19
22	Anna Brown	G	15:25	0-4	0-2	2-2	1	1	2	3	0	2	1	4	0	0	1	-7
13	Kira Chivers		35:17	1-4	0-1	0-0	0	3	3	2	2	2	3	1	1	0	1	-16
41	Emma Nolan		08:44	1-1	0-0	0-0	0	1	1	2	0	2	0	0	0	1	0	-8
25	Mallory Ramage		13:53	1-6	0-3	0-0	1	0	1	0	0	2	0	0	0	0	0	-1
24	Whitney Dunn		09:10	0-3	0-1	0-0	0	3	3	3	1	0	0	2	0	0	0	-3
35	Maddie Scarborough		03:53	0-0	0-0	0-0	0	0	0	0	0	0	0	0	0	0	0	-6
Tean	n						6	1	7			0		1				
Tota	ls			18-57	3-14	6-11	11	24	35	13	14	45	9	16	5	4	5	-18
													Т	echr	nical	Fou	ls::N	ONE

th FG% 3PT% FT% 6M FG% 3PT% FT% 1-2 4-10 1-1 4-6 18-57 3-14 6-11 50% 40.0% 100.0% 66.7% 31.6% 21.4% 54.5%

MIA	DePaul
3 (1 st 5:42)	20 (3 rd 3:51)
8(3 rd 0:03)	8(2 nd 8:40)
	6
	6
01:22	35:35
	3 (1 st 5:42) 8(3 rd 0:03)

oints from	MIA	DePaul	Period	d by	Peri	od S	Scor	ing
urnovers	19	17		1st	2nd	3rd	4th	TOT
aint	36	32			17	- 1	- 1	83
econd Chance	17	15	MIA	26	17	21	19	83
ast Breaks	18	7	DePaul	00	or.	00	00	98
lench	33	9	DePaul	26	25	23	22	96

35-60 11-23 17-25 12 21 33 20 20 98 18 20 9 2 0 15

Technical Fouls::NONE

MIA LUC Biggest lead 24 (4th 6:45) 0 (1st 10:00) Best Scoring Run 17(1st 1:38) 7(3rd 3:33) Lead Changes

 Points from
 MIA
 LUC

 Turnovers
 17
 6

 Paint
 44
 24

 Second Chance
 10
 11
 1st 2nd 3rd 4th TOT MIA 20 14 15 14 63 Fast Breaks LUC 4 7 21 13 45

NC44

Official Basketball Box Score - Fina N.C. A&T at Miami (FL) /25/22 Watsco Center, Coral Gables, F 20/22-23 Women's Basketball

NC44

Official Basketball Box Score - Final Columbia at Miami (FL)
11/27/22 Watsco Center, Coral Gables
2022-23 Women's Basketball

Officials: Maj Forsberg, Thomas Danaher, Krystle Ap

N.C. A&T - 54

Miami (FL) - 97

NO. Name

Biggest lead

Lead Changes

3 Destiny Harden
21 Lola Pendande
5 Karla Erjavec
12 Ja'Leah Williams
14 Haley Cavinder
32 Lazaria Spearman

32 Lazama Spearman

13 Lashae Dwyer

4 Jasmyne Roberts

15 Hanna Cavinder

35 Latasha Lattimore

0 Kenza Salgues

1 Moulayna Johnson Sidi
Baba

Time with Lead 01:22 38:

Officials: Thomas Donaher, M

			FG	3P	FT	Re	bou	nds	Fo	uls	то	40	то	ст	Blo	cks	+/-	Shoot	ing By
NO.	Name	Min	M-A	M-A	M-A	OR	DR	TOT	PF	FD	11-	AS	10	31	BS	BA	+/-	1 st FG%	3-8
20	Talia Davis	21:07	2-3	2-3	0-0	0	0	0	3	1	6	3	1	0	0	0	-17	3PT%	2-4
40	Jazmin Harris (26:11	9-11	0-0	0-1	0	5	5	2	2	18	0	2	0	1	0	-25	FT%	1-4
10	D'Mya Tucker (19:07	0-4	0-2	0-0	0	1	1	0	2	0	0	3	0	0	0	-24	2 nd FG%	5-15
21	Jordyn Dorsey (33:51	1-6	0-2	0-0	2	2	4	2	3	2	4	7	0	1	0	-32	3PT%	0-3
24	Maleia Bracone 0	31:21	7-12	2-6	0-0	1	4	5	5	0	16	5	6	0	0	0	-24	FT%	2-3
0	Laila Acox	10:20	1-3	0-2	0-0	0	0	0	3	0	2	1	3	1	0	0	-10	3rd FG%	11-14
22	Nyah Willis	27:18	0-2	0-0	2-6	0	0	0	2	5	2	1	3	2	0	0	-35	3PT%	3-6
1	Ashuntee Weems	02:53	0-0	0-0	0-0	0	0	0	0	1	0	0	0	0	0	0	-9	FT%	0-0
33	Chaniya Clark	13:49	1-3	0-1	3-4	2	2	4	3	2	5	0	3	0	1	0	-18	4th FG%	3-11
32	Keona Curtis	08:33	1-3	1-3	0-0	0	0	0	1	0	3	0	0	0	0	0	-16	3PT%	0-6
2	Taliya Council	05:30	0-1	0-0	0-0	0	1	1	0	0	0	0	1	1	0	1	-5	FT%	2-4
Tear	n					1	3	4			0		1					GM FG%	22-48
Tota	ils		22-48	5-19	5-11	6	18	24	21	16	54	14	30	4	3	1	-43	3PT%	
												Т	echr	ical	Fou	ls::N	IONE	FT%	5-11

FG

M-A 3-4 4-7 3-8 3-5 4-7 4-6 3-5 4-8 0-2 3-6 1-3

1-2 0-0 2-5 0-1 3-4 0-0 1-1 1-1 0-2 1-1

0-0 33-62 10-20 21-

F 16:24 F 17:48 G 21:33 G 18:12 G 17:01 19:56 18:33

16:15

07:41

NCT MI

3 (1st 9:34) 46 (4th Best Scoring Run 5(3rd 2:04) 14(1st

			Colu
Shooti	ng By Pe	eriod	
G%	3-8	37.5%	NO
PT%	2-4	50.0%	4
Т%	1-4	25%	12
G%	5-15	33.3%	5
PT%	0-3	0.0%	10
Т%	2-3	66.7%	35
G%	11-14	78.6%	23
PT%	3-6	50.0%	34
Т%	0-0	0%	15
G%	3-11	27.3%	1
PT%	0-6	0.0%	21
Т%	2-4	50%	Tea
G%	22-48	45.8%	Tota
	5-19		
Т%	5-11	45.5%	

Shoot	ing By P	eriod
1st FG%	11-18	61.1%
3PT%	2-2	100.0%
FT%	3-5	60%
2 nd FG%	9-19	47.4%
3PT%	3-7	42.9%
FT%	8-10	80%
3 rd FG%	8-14	57.1%
3PT%	4-9	44.4%
FT%	3-4	75%
4 th FG%	5-11	45.5%
3PT%	1-2	50.0%
FT%	7-11	63.6%

FT	Re	bou	nds	Fo	uls	ΤP			0. T	Blo	cks	,	Γ	5	Shooti	ng By Pe	eriod
M-A	OR	DR	тот	PF	FD	IP	AS	то	ST	BS	ВА	+/-	ŀ	1st F	G%	11-18	61.1%
1-2	0	0	0	2	1	8	2	1	1	0	0	2		3	PT%	2-2	100.0%
1-2	3	1	4	3	2	9	0	1	1	1	0	4		F	T%	3-5	60%
0-0	0	4	4	1	0	8	3	2	1	0	1	24		2nd F	G%	9-19	47.4%
4-4	2	1	3	1	2	10	3	3	0	0	0	24	ı	3	BPT%	3-7	42.9%
0-0	0	2	2	2	0	11	1	0	0	0	1	13	ı	F	-T%	8-10	80%
4-7	4	1	5	2	4	12	0	1	2	0	0	31	1	rd F	G%	8-14	57.1%
4-4	0	1	1	1	2	11	2	3	5	0	1	28		3	BPT%	4-9	44.4%
0-1	1	4	5	3	2	9	2	1	2	0	0	15		F	Т%	3-4	75%
6-8	0	3	3	1	5	6	3	1	2	0	0	22		th F	G%	5-11	45.5%
0-1	2	4	6	0	2	7	1	0	3	0	0	29	ı	3	BPT%	1-2	50.0%
0-0	0	0	0	0	0	3	0	0	0	0	0	13	ı	F	-T%	7-11	63.6%
1-1	0	1	1	0	1	3	0	0	0	0	0	10	ŀ	GM F	G%	33-62	53.2%
	2	2	4			0	_	2						3	BPT%	10-20	50.0%
21-30	14	24		16	21	97	17	15	17	1	3	43	L	F	-T%	21-30	70.0%
21-30	14	24	30	10	۲۱	5/		-		<u>'</u>	-				Dead	Ball Rebo	ounds: 5, 0
							Те	chni	cal	Foul	s::N	ONE					
nm	NI	т	МІА	<u> </u>			_		_		1						

						16	ecnn	icai	Fouls
	Points from	NCT	MIA	Perio	nd b	v Pe	riod	Sco	orina
25)	Turnovers	4	36						TOT
27)	Paint	26	36					Ė	
	Second Chance	7	17	NCT	9	12	25	8	54
	Fast Breaks	2	12	MIA	~-				97
	Bench	12	51	MIA	2/	29	23	18	97

		FG	3P	FT	Re	bou	nds	Fo	uls	тп	40	то	ст	Bloc	ks	+/-		Shootin	ng By Pe	riod
Name	Min	M-A	M-A	M-A	OR	DR	TOT	PF	FD	11	AS	10	31	BS	ВА	+/-	1 st	FG%	8-21	38.1%
Kaitlyn Davis	35:00	4-12	0-4	4-6	3	7	10	2	6	12	6	0	З	2	2	6		3PT%	4-9	44.4%
Hannah Pratt	26:21	4-9	3-4	1-2	2	3	5	4	2	12	2	3	1	2	1	15		FT%	4-8	50%
Jaida Patrick (32:19	7-13	3-4	8-9	1	4	5	3	5	25	1	3	0	1	0	5	2 nd	FG%	8-13	61.5%
Kitty Henderson (40:00	2-6	1-2	3-6	1	2	3	4	4	8	4	5	2	0	1	7		3PT%	2-5	40.0%
Abbey Hsu (35:19	5-17	1-10	1-3	2	5	7	0	3	12	4	1	0	0	0	7		FT%	0-2	0%
Lilian Kennedy	09:10	2-2	0-0	0-0	0	1	1	3	1	4	1	0	0	0	0	-5	3rd	FG%	4-17	23.5%
Paige Lauder	09:29	2-3	1-1	0-0	1	2	3	2	0	5	1	1	0	0	0	0	1-		2-7	28.6%
Carly Rivera	03:00	0-1	0-1	0-0	0	0	0	1	0	0	0	0	0	0	0	-4			2-2	100%
Perri Page	07:58	0-0	0-0	0-0	0	2	2	0	0	0	1	0	1	0	0	8	⊿th	FG%	6-12	50.0%
Nicole Stephens	01:24	0-0	0-0	0-0	0	0	0	0	0	0	0	0	0	0	0	-4				20.0%
					3	4	7			0		0							11-14	78.6%
S		26-63	9-26	17-26	13	30	43	19	21	78	20	13	7	5	4	7	GM	FG%	26-63	41.3%
											Te	chni	ical	Fouls	::N	ONE	1	3PT%	9-26	34.6%
																	1	FT%	17-26	65.4%
(EL) - 71	D,	oord: 6	,															Dead I	Ball Rebo	unds: 4, 0
	Kaitlyn Davis Iannah Pratt Ialaida Patrick Citty Henderson Abbey Hsu Cilian Kennedy Palige Lauder Parry Payer Perri Page Vicole Stephens	Calllyn Davis F 35:00 Hannah Pratit F 26:21 Jadda Patrick G 32:19 Kithy Henderson G 40:00 Abbey Hsu G 35:19 Jillian Kennedy 99:10 Faigle Lauder 09:29 Carly Rivera 03:00 Pern Page 07:58 kicole Stephens 01:24	Kaitlyn Davis F 35:00 4:12 Jadia Patrick G 32:19 7:13 Kitly Henderson G 40:00 2:6 Abbey Hsu G 35:19 5:17 Jillian Kennedy 09:10 2:2 3:10 Parige Lauder 09:29 2:3 3:0 0:1 Perri Page 07:59 0.0 0:2 </td <td>Kaltlyn Davis F 35.00 4.12 0.4 Hannah Pratt F 26.21 4.9 3.4 Jadiad Patrick G 32.19 7.13 3.4 Kitly Henderson G 40.00 2.6 1.2 Abbey Hsu G 35.19 5.77 1.10 Jilian Kennady 09:10 2.2 0.0 Alige Lauder 09:29 2.3 1.1 Carly Rivera 03:00 0.1 0.1 Perri Page 07:38 0.0 0.0 vicole Stephens 01:24 0.0 0.0 s 26:63 9:26</td> <td>Gallyn Davis F 35:00 4:12 0.4 4.6 Hannah Pratt F 26:21 4.9 3.4 1.2 Jadada Patrick G 32:19 7:13 3.4 8.9 Kithy Henderson G 35:19 5:17 1:0 1.0 Jabbey Hsu G 35:19 5:17 1:0 1.3 Jillian Kennody 09:10 2.2 0.0 0.0 Paige Lauder 09:29 2.3 1:1 0.0 Carly Rivera 03:00 0.1 0.1 0.0 0.0 Vicole Stephens 01:24 0.0 0.0 0.0 0.0 s 26:63 9.26 17:26</td> <td>Galllyn Davis F 35:00 4-12 0-4 4-6 3 4-lannah Pratt F 26:21 4-9 3-4 1-2 2 2-dada Patrick G 32:19 7-13 3-4 8-9 1 Kitly Henderson G 40:00 2-6 1-2 3-6 1 Jubbey Hsu G 35:19 5-17 1-10 1-3 2 Jilian Kennedy 09:10 2-2 0-0 0-0 0 0 Paige Lauder 09:29 2-3 1-1 0-0 1 0 0 Carly Rivera 03:00 0-1 0-1 0-0 0 0 0 Viciole Stephens 01:24 0-0 0-0 0-0 0</td> <td>Galllyn Davis F 3500 412 0-4 46 3 21 2 3 Jarlanah Pratit F 2821 4-9 34 1-2 2 3 Jaida Patrick G 32-19 7-13 3-4 8-9 1 4 Kithy Henderson G 3519 5-17 1-10 13 2 5 Jabbey Hsu G 3519 5-17 1-10 13 2 5 Jillian Kennedy 09-10 2-2 0-0 0-0 0 0 1 2 Paigle Lauder 09-29 2-3 1-1 0-0 0 0 1 0</td> <td>Galllyn Davis F 3500 4-12 0-4 4-6 3 7 10 Iadra Patrick G 28291 4-9 3-4 1-2 2 3 5 Kithy Henderson G 2519 7-13 3-4 8-9 1 4 5 Step Hsu G 3519 5-17 1-10 3 2 5 Jillian Kennedy 9910 2-2 0-0 0-0 0 1 1 Faigle Lauder 9929 2-3 1-1 0-0 1 1 0</td> <td>Gallyn Davis F 35:00 4:12 0.4 4.6 3 7 10 2 Hannah Pratt F 28:21 4-9 3.4 1.2 2 3 5 4 5 3 5 4 5 3 5 4 5 3 5 4 5 3 5 4 4 8 9 1 4 5 3 5 4 4 9 1 4 5 3 5 4 8 9 1 4 5 3 5 4 4 9 3 5 7 0 0 0 1 2 3 7 10 2 2 7 0 0 0 0 1 1 3 2 6 7 0 0 0 0 1 1 3 3 4 7 1 3 3 4 7 1 3<</td> <td>Gallyn Davis F 35:00 4:12 0-4 4:6 3 7 10 2 e d Hannah Pratt F 28:21 4-9 34 1:2 2 3 5 4 2 Jadda Patrick G 32:19 7:13 34 8-9 1 4 5 3 5 Kitly Henderson G 50:00 2-6 1:2 3-6 1 2 3 4 8 Julian Kennedy 09:10 2-2 0-0 0-0 0 0 1 1 3 2 0 Carly Rivera 03:00 0-1 0-1 0-0 0<td> Name</td><td> Min MA MA MA MA OR TOT PF FD </td><td> Maria Mari</td><td>Gallyn Davis F 35:00 4:12 0-4 4-6 3 7 10 2 6 12 6 0 3 3 1-4 annah Pratit F 26:21 4-9 3-4 1-2 2 3 5 4 2 12 2 3 3 1-4 annah Pratit F 26:21 4-9 3-4 1-2 2 3 5 4 2 12 2 3 3 1-4 annah Pratit F 26:21 9-7-13 3-4 8-9 1 4 5 3 5 25 1 3 3 0 3 1-2 1-2 1-2 1-2 1-2 1-2 1-2 1-2 1-2 1-2</td><td> Name</td><td> Name</td><td> Name</td><td> Name</td><td> Name</td><td> Name</td></td>	Kaltlyn Davis F 35.00 4.12 0.4 Hannah Pratt F 26.21 4.9 3.4 Jadiad Patrick G 32.19 7.13 3.4 Kitly Henderson G 40.00 2.6 1.2 Abbey Hsu G 35.19 5.77 1.10 Jilian Kennady 09:10 2.2 0.0 Alige Lauder 09:29 2.3 1.1 Carly Rivera 03:00 0.1 0.1 Perri Page 07:38 0.0 0.0 vicole Stephens 01:24 0.0 0.0 s 26:63 9:26	Gallyn Davis F 35:00 4:12 0.4 4.6 Hannah Pratt F 26:21 4.9 3.4 1.2 Jadada Patrick G 32:19 7:13 3.4 8.9 Kithy Henderson G 35:19 5:17 1:0 1.0 Jabbey Hsu G 35:19 5:17 1:0 1.3 Jillian Kennody 09:10 2.2 0.0 0.0 Paige Lauder 09:29 2.3 1:1 0.0 Carly Rivera 03:00 0.1 0.1 0.0 0.0 Vicole Stephens 01:24 0.0 0.0 0.0 0.0 s 26:63 9.26 17:26	Galllyn Davis F 35:00 4-12 0-4 4-6 3 4-lannah Pratt F 26:21 4-9 3-4 1-2 2 2-dada Patrick G 32:19 7-13 3-4 8-9 1 Kitly Henderson G 40:00 2-6 1-2 3-6 1 Jubbey Hsu G 35:19 5-17 1-10 1-3 2 Jilian Kennedy 09:10 2-2 0-0 0-0 0 0 Paige Lauder 09:29 2-3 1-1 0-0 1 0 0 Carly Rivera 03:00 0-1 0-1 0-0 0 0 0 Viciole Stephens 01:24 0-0 0-0 0-0 0	Galllyn Davis F 3500 412 0-4 46 3 21 2 3 Jarlanah Pratit F 2821 4-9 34 1-2 2 3 Jaida Patrick G 32-19 7-13 3-4 8-9 1 4 Kithy Henderson G 3519 5-17 1-10 13 2 5 Jabbey Hsu G 3519 5-17 1-10 13 2 5 Jillian Kennedy 09-10 2-2 0-0 0-0 0 0 1 2 Paigle Lauder 09-29 2-3 1-1 0-0 0 0 1 0	Galllyn Davis F 3500 4-12 0-4 4-6 3 7 10 Iadra Patrick G 28291 4-9 3-4 1-2 2 3 5 Kithy Henderson G 2519 7-13 3-4 8-9 1 4 5 Step Hsu G 3519 5-17 1-10 3 2 5 Jillian Kennedy 9910 2-2 0-0 0-0 0 1 1 Faigle Lauder 9929 2-3 1-1 0-0 1 1 0	Gallyn Davis F 35:00 4:12 0.4 4.6 3 7 10 2 Hannah Pratt F 28:21 4-9 3.4 1.2 2 3 5 4 5 3 5 4 5 3 5 4 5 3 5 4 5 3 5 4 4 8 9 1 4 5 3 5 4 4 9 1 4 5 3 5 4 8 9 1 4 5 3 5 4 4 9 3 5 7 0 0 0 1 2 3 7 10 2 2 7 0 0 0 0 1 1 3 2 6 7 0 0 0 0 1 1 3 3 4 7 1 3 3 4 7 1 3<	Gallyn Davis F 35:00 4:12 0-4 4:6 3 7 10 2 e d Hannah Pratt F 28:21 4-9 34 1:2 2 3 5 4 2 Jadda Patrick G 32:19 7:13 34 8-9 1 4 5 3 5 Kitly Henderson G 50:00 2-6 1:2 3-6 1 2 3 4 8 Julian Kennedy 09:10 2-2 0-0 0-0 0 0 1 1 3 2 0 Carly Rivera 03:00 0-1 0-1 0-0 0 <td> Name</td> <td> Min MA MA MA MA OR TOT PF FD </td> <td> Maria Mari</td> <td>Gallyn Davis F 35:00 4:12 0-4 4-6 3 7 10 2 6 12 6 0 3 3 1-4 annah Pratit F 26:21 4-9 3-4 1-2 2 3 5 4 2 12 2 3 3 1-4 annah Pratit F 26:21 4-9 3-4 1-2 2 3 5 4 2 12 2 3 3 1-4 annah Pratit F 26:21 9-7-13 3-4 8-9 1 4 5 3 5 25 1 3 3 0 3 1-2 1-2 1-2 1-2 1-2 1-2 1-2 1-2 1-2 1-2</td> <td> Name</td> <td> Name</td> <td> Name</td> <td> Name</td> <td> Name</td> <td> Name</td>	Name	Min MA MA MA MA OR TOT PF FD	Maria Mari	Gallyn Davis F 35:00 4:12 0-4 4-6 3 7 10 2 6 12 6 0 3 3 1-4 annah Pratit F 26:21 4-9 3-4 1-2 2 3 5 4 2 12 2 3 3 1-4 annah Pratit F 26:21 4-9 3-4 1-2 2 3 5 4 2 12 2 3 3 1-4 annah Pratit F 26:21 9-7-13 3-4 8-9 1 4 5 3 5 25 1 3 3 0 3 1-2 1-2 1-2 1-2 1-2 1-2 1-2 1-2 1-2 1-2	Name	Name	Name	Name	Name	Name

																				Dead I	Ball Rebo	ounds: 4, 0
liam	i (FL) - 71		Re	cord: 6-	_														_			
				FG	3P	FT	Re	bou	ınds	Fo	uls	тв	AS	то	ст	Blo	cks	+/-		Shootir	ng By Pe	riod
NO.	Name		Min	M-A	M-A	M-A	OR	DR	TOT	PF	FD	11	AS	10	31	BS	BA	+/-	1 st	FG%	7-14	50.0%
3	Destiny Harden	F	28:53	5-11	1-4	0-0	2	8	10	4	1	11	3	4	1	1	1	-6		3PT%	2-3	66.7%
21	Lola Pendande	F	27:40	2-9	0-0	0-2	4	2	6	5	2	4	1	1	3	2	1	-4		FT%	6-9	66.7%
5	Karla Erjavec	G	17:57	1-4	1-3	0-0	0	4	4	3	0	3	1	0	0	0	1	-3	2 nd	FG%	6-19	31.6%
12	Ja'Leah Williams	G	37:54	10-14	1-2	7-11	2	0	2	3	9	28	4	3	3	0	0	-6		3PT%	2-5	40.0%
14	Haley Cavinder	G	25:46	3-13	1-6	0-0	2	3	5	2	2	7	0	1	0	0	1	-10		FT%	1-4	25%
13	Lashae Dwyer		27:00	3-6	0-0	3-4	1	5	6	2	4	9	2	4	1	0	1	-2	3 rd	FG%	9-17	52.9%
32	Lazaria Spearman		05:27	0-1	0-0	0-0	0	1	1	1	0	0	0	1	0	1	0	1	Γ	3PT%	0-1	0.0%
4	Jasmyne Roberts		12:14	2-5	1-1	0-1	2	1	3	1	1	5	1	0	0	0	0	2		FT%	2-3	66.7%
15	Hanna Cavinder		01:03	0-0	0-0	0-0	0	0	0	0	0	0	0	0	0	0	0	-1	4 th	FG%	6-18	33.3%
35	Latasha Lattimore		10:13	2-4	0-0	0-0	0	1	1	0	0	4	0	0	0	0	0	-1		3PT%	1-7	14.3%
1	Moulayna Johnson Sidi Baba		05:53	0-1	0-0	0-0	1	0	1	0	0	0	0	0	0	0	0	-5		FT%	1-2	50%
Tear	n						0	4	4			0		0						FG%	28-68	41.2%
Tota		_		28-68	5-16	10-18		29	43	21	19	_	12	14	8	4	5	-7		3PT%	5-16	31.3%
ota	110	_		20-00	J-10	10-10	14	23	70	21	13	/ !				_		_		FT%	10-18	55.6%
													Te	echn	ıcal	Fou	is::N	ONE		Dead I	Ball Rebo	ounds: 4, 0

	COL	MIA									
Biggest lead	o (ath o on)	6 (2 nd 4:22)		COL	MIA	Perio	od b	y Pe	riod	Sco	oring
	- (/	_ /	Turnovers	6	7		1st	2nd	3rd	4th	TOT
Best Scoring Run	8(4 th 6:55)	7(3 rd 7:30)	Paint	30	42						
Lead Changes	1	14	Second Chance	8	6	COL	24	18	12	24	78
Times Tied		5	Fast Breaks	9	17	MIA	00	45	00		74
Time with Lead	29:14	09:02	Bench	9	18	WIIA	22	15	20	14	/1



Official Basketball Box Score - Final Michigan at Miami (FL)

NC44

Official Basketball Box Score - Final North Florida at Miami (FL)

60.0% 0.0% 0% 0-2 0-1

Michi	gan - 76		Re	cord: 8-	0													
				FG	3P	FT	Re	bou	ınds	Fo	uls	TP	AS	то	ет	Blo	cks	+/-
NO.	Name		Min	M-A	M-A	M-A	OR	DR	TOT	PF	FD	115	AS	10	31	BS	BA	+/-
33	Emily Kiser	F	37:06	6-11	1-3	7-8	0	4	4	2	10	20	3	3	1	1	0	13
44	Cameron Williams	F	14:14	2-5	0-0	0-0	0	1	1	2	1	4	0	3	0	0	0	1
3	Maddie Nolan	G	36:44	2-5	2-4	0-0	0	3	3	3	0	6	2	1	2	0	0	5
5	Laila Phelia	G	38:59	4-11	0-1	4-4	0	0	0	1	2	12	5	2	3	2	3	14
32	Leigha Brown	G	34:44	7-11	0-1	12-12	0	4	4	1	9	26	4	5	2	0	0	9
30	Elise Stuck		04:04	0-0	0-0	0-0	0	0	0	0	0	0	0	0	0	0	0	6
11	Greta Kampschroeder		17:34	1-2	1-2	0-0	0	0	0	4	3	3	3	3	1	0	0	11
20	Alyssa Crockett		15:46	2-2	0-0	1-2	0	1	1	3	1	5	0	0	1	1	0	2
10	Jordan Hobbs		00:49	0-0	0-0	0-0	0	0	0	1	0	0	0	0	0	0	0	-1
Tear	n	•	3	5	8			0		2								
Tota	ls			24-47	4-11	24-26	3	18	21	17	26	76	17	19	10	4	3	12

Technical Fouls:Coach 2nd4:

Shooti	ng By P	eriod
1 st FG%	6-13	46.2%
3PT%	1-3	33.3%
FT%	8-8	100%
2 nd FG%	6-11	54.5%
3PT%	0-2	0.0%
FT%	1-2	50%
3rd FG%	6-14	42.9%
3PT%	2-5	40.0%
FT%	5-6	83.3%
4th FG%	6-9	66.7%
3PT%	1-1	100.0%
FT%	10-10	100%
GM FG%	24-47	51.1%
3PT%	4-11	36.4%

FT% 24-26 92.3%

i voi tii	i ioiiua - 45	. 110	coru. 2-	,														
			FG	3P	FT	Re	bou	ınds	Fo	uls	TD	AS	то.	СТ	Blo	cks	+/-	Shooti
NO.	Name	Min	M-A	M-A	M-A	OR	DR	TOT	PF	FD	IP	AS	10	31	BS	BA	+/-	1 st FG%
40	Emma Broermann F	20:24	2-3	0-0	0-1	2	2	4	4	2	4	0	3	3	0	0	-17	3PT%
3	Brianna Livingston C	20:18	5-8	0-1	0-0	0	3	3	0	0	10	1	2	1	1	0	-17	FT%
5	Helena Rafnsdottir C	16:35	0-1	0-1	0-0	2	2	4	4	1	0	0	2	0	0	0	-7	2nd FG%
12	Kaila Rougier C	28:15	1-8	0-2	1-3	0	3	3	1	4	3	1	7	0	0	-1	-15	3PT%
22	Lyric Swann C	36:16	6-13	0-5	0-0	0	0	0	0	3	12	6	7	2	0	0	-35	FT%
4	Sarah Taub	20:10	0-2	0-0	0-0	0	1	1	2	1	0	1	1	0	0	0	-29	3rd FG%
21	Elysa Wesolek	16:52	2-3	1-2	0-0	1	2	3	4	1	5	0	2	1	0	0	-11	3PT%
10	Maddie Millar	11:05	1-1	1-1	0-0	0	0	0	0	0	3	0	1	0	0	0	-20	FT%
23	Jaelyn Swann	17:21	3-4	2-2	0-0	0	3	3	1	0	8	0	2	0	0	0	-25	4th FG%
13	Selma Eklund	06:30	0-1	0-0	0-0	0	0	0	0	1	0	0	0	0	0	0	-12	3PT%
1	Kristy Hamze	06:14	0-0	0-0	0-0	0	0	0	0	0	0	0	0	0	0	0	-12	FT%
Tear	n					1	2	3			0		3					GM FG%
Tota	ls		20-44	4-14	1-4	6	18	24	16	13	45	9	30	7	1	1	-40	3PT%
												1	Techi	nica	Fou	ıls::N	IONE	FT%
																		Dood

5-12 1-6 0-0 3-10 2-4 1-3 6-12 1-2 0-0 20-44 4-14 1-4 41.7% 16.7% 0% 30.0% 50.0% 50.0% 50.0% 45.5% 28.6% 25.0%

Miam	i (FL) - 64		Re	cord: 6-	3														
				FG	3P	FT	Re	bou	nds	Fo	uls	ΤP	40	то	СТ	Blo	cks	+/-	
NO.	Name		Min	M-A	M-A	M-A	OR	DR	TOT	PF	FD	IP	AS	10	31	BS	BA	+/-	
3	Destiny Harden	F	25:44	5-10	3-6	0-0	2	2	4	4	2	13	3	4	2	0	0	-11	
21	Lola Pendande	F	17:52	2-4	0-0	2-4	4	0	4	5	2	6	1	2	2	0	0	-3	
5	Karla Erjavec	G	27:54	2-4	0-2	0-0	0	1	1	1	1	4	0	5	0	0	0	-15	
12	Ja'Leah Williams	G	21:37	0-6	0-1	0-0	3	0	3	4	0	0	2	7	1	0	2	0	
14	Haley Cavinder	G	36:26	6-13	0-3	5-6	0	6	6	2	5	17	3	2	1	0	0	-6	
13	Lashae Dwyer		29:21	5-10	0-1	2-6	4	4	8	4	4	12	0	3	3	1	1	-5	
32	Lazaria Spearman		22:08	2-5	0-0	0-0	3	4	7	4	0	4	2	3	0	0	1	-11	
35	Latasha Lattimore		08:24	2-4	0-0	1-1	1	1	2	0	1	5	0	1	0	2	0	0	
15	Hanna Cavinder		03:25	0-0	0-0	0-0	0	0	0	1	0	0	0	0	0	0	0	-6	
4	Jasmyne Roberts		07:09	0-1	0-1	3-4	0	1	1	1	2	3	0	1	0	0	0	-3	
Tear	n						2	1	3			0		0					
Tota	is			24-57	3-14	13-21	19	20	39	26	17	64	11	28	9	3	4	-12	

Technical Fouls::NON

Shooti	ng By Pe	riod
1st FG%	6-14	42.9%
3PT%	0-0	0.0%
FT%	1-2	50%
2 nd FG%	5-11	45.5%
3PT%	0-2	0.0%
FT%	8-11	72.7%
3rd FG%	5-16	31.3%
3PT%	1-3	33.3%
FT%	2-2	100%
4 th FG%	8-16	50.0%
3PT%	2-9	22.2%
FT%	2-6	33.3%
GM FG%	24-57	42.1%
3PT%	3-14	21.4%
FT%	13-21	61.9%

iam	ni (FL) - 85	Re	cord: 7-	3																	
			FG	3P	FT	Re	bou	nds	Fo	uls	тп	40	то	ет	Blo	cks	+/-		Shootin	ng By Pe	riod
10.	. Name	Min	M-A	M-A	M-A	OR	DR	TOT	PF	FD	11	AS	10	31	BS	BA	+/-	1 st	FG%	7-14	50.0
3	Destiny Harden F	21:46	3-6	2-3	1-2	0	4	4	1	1	9	2	3	1	0	0	12		3PT%	1-4	25.0
21	Lola Pendande F	23:47	3-4	0-0	1-2	1	2	3	0	4	7	2	1	1	0	0	21		FT%	4-6	66.7
5	Karla Erjavec G	20:55	0-6	0-4	0-0	0	0	0	0	0	0	1	0	0	0	0	9	2 ^{no}	FG%	10-19	52.6
12	Ja'Leah Williams G	18:35	3-6	1-2	1-2	2	2	4	3	1	8	1	5	0	1	0	8		3PT%	4-8	50.0
14	Haley Cavinder G	26:32	3-9	2-6	2-3	4	1	5	1	3	10	4	1	2	0	0	26		FT%	2-2	100
32	Lazaria Spearman	16:13	1-1	0-0	2-2	2	2	4	3	3	4	2	0	0	0	0	19	3 rd	FG%	4-14	28.6
13	Lashae Dwyer	22:19	8-11	2-5	2-2	1	0	1	3	2	20	3	2	8	0	0	31	ľ	3PT%	3-11	27.3
15	Hanna Cavinder	20:40	4-7	2-4	1-1	1	3	4	1	1	11	2	0	2	0	0	31		FT%	4-6	66.7
4	Jasmyne Roberts	18:46	3-7	1-3	1-1	1	1	2	0	1	8	4	0	4	0	0	29	4th	FG%	10-16	62.5
0	Kenza Salgues	10:27	3-6	2-5	0-0	0	1	1	1	0	8	0	1	0	0	1	14	-	3PT%	4-9	44.4
ear	m					3	4	7			0		1						FT%	1-1	100
ota	als		31-63	12-32	11-15	15	20	35	13	16	85	21	14	18	1	1	40	GN	IFG%	31-63	49.2
												Te	chni	cal	Foul	s::N	ONE		3PT%	12-32	37.5
																			FT%	11-15	73.3
																		_			

	MIC	MIA	
Biggest lead	16 (4 th 5:29)	2 (2 nd 4:37)	
Best Scoring Run	8(2 nd 2:00)	11(2 nd 4:37)	
Lead Changes	2	2	ĺ
Times Tied		5	
Time with Lead	36:12	00:17	

Points from	MIC	MIΔ	lı	Di-		n.			oring
	_	IVIIA							
Turnovers	28	11			1st	2nd	3rd	4th	TOT
Paint	28	32			~-			-	76
Second Chance	4	16		MIC	21	13	19	23	/6
Fast Breaks	3	2			10	10	40	00	64
Bench	8	24		MIA	13	10	13	20	64

	UNF	MIA	Po
Biggest lead	3 (1st 6:52)	43 (4th 0:33)	Tu
Best Scoring Run	4(1st 7:25)	15(2 nd 7:37)	Pa
Lead Changes		2	Se
Times Tied		3	Fa
Time with Lead	04:28	32:22	В

nts from	UNF	MIA	Perio	od b	y Pe	riod	Sco	oring
novers	10	34		1st	2nd	3rd	4th	TOT
nt	22	30	UNF	- 1		٠	- 1	45
ond Chance	2	15	UNF	12	11	9	13	45
t Breaks	5	18	MIA	10	00	4.5	or.	or
nch	16	51	WIIA	19	20	15	25	85

Official Basketball Box Score - Fir Florida at Miami (FL) 12/11/22 Watsco Center, Coral Gables, 2022-23 Women's Basketbal

NC44

Official Basketball Box Score - Final **Miami (FL) at Florida State** 12/21/22 Donald L. Tucker Center, Taliahass 2022-23 ACC Women's Basketball

Florid	ia - 76		Re	cord: 10	l-1														
				FG	3P	FT	Re	bou	ınds	Fo	uls	TP	40	то	ет	Blo	cks	+/-	
NO.	Name		Min	M-A	M-A	M-A	OR	DR	TOT	PF	FD		~~		٥.	BS	BA	T/-	1 st
25	Faith Dut	F	16:31	2-3	0-1	1-2	0	1	1	3	2	5	1	0	0	0	0	-2	
24	Ra Shaya Kyle	С	12:42	0-4	0-0	0-0	0	4	4	2	0	0	3	3	0	1	0	-7	
3	Kirsten Deans	G	39:02	5-13	3-9	8-10	0	3	3	3	6	21	1	6	0	1	0	2	2 nd
5	Alberte Rimdal	G	43:03	2-9	1-5	0-0	4	2	6	1	0	5	3	0	1	2	-1	9	
15	Nina Rickards	G	35:26	10-14	0-0	3-4	3	4	7	3	4	23	1	3	2	0	0	2	
2	Tatyana Wyche		19:45	2-2	0-0	2-4	3	2	5	4	3	6	2	1	0	3	0	2	3rd
23	Leilani Correa		29:52	4-12	1-6	5-5	2	3	5	3	4	14	1	2	1	0	1	3	ľ
00	Taliyah Wyche		27:10	1-4	0-0	0-0	1	3	4	3	0	2	0	1	1	0	0	7	
20	Jeriah Warren		01:29	0-0	0-0	0-0	0	1	1	1	0	0	0	0	0	0	0	-1	4th
Tear	n						3	2	5			0		0					~
Tota	ıls			26-61	5-21	19-25	16	25	41	23	19	76	12	16	5	7	2	3	
													Te	echn	ical	Foul	s::N	ONE	:ОТ

st FG%
3PT%
FT%
and FG%
3PT%
FT%
apT%
FT%
3PT%
FT%
5PT%
FF%
3PT%
FF% 7-13 2-5 1-2 4-13 2-6 0-0 6-15 0-4 4-7 8-16 1-5 5-6 1-4 0-1 9-10 26-61 5-21 19-25 30.8% 33.3% 0% 0.09 57.19 50.09 50.0% 20.0% 83.3% 25.0% 0.0% 90% 42.6% 23.8% 76.0%

/liam	i (FL) - 85		Re	cord: 7-	5 (0-1)														
				FG	3P	FT	Re	bou	nds	Fo	uls	ΤP	AS	то	ет	Blo	cks	+/-	Г
NO.	Name		Min	M-A	M-A	M-A	OR	DR	TOT	PF	FD	11	АЗ	10	31	BS	BA	+/-	1
3	Destiny Harden	F	31:05	7-14	4-8	2-2	1	4	5	2	3	20	1	5	3	0	1	-5	
21	Lola Pendande	F	26:38	2-7	0-0	2-2	5	3	8	4	2	6	0	2	1	2	1	-13	
5	Karla Erjavec	G	11:29	2-7	0-4	0-0	0	0	0	1	0	4	2	1	0	0	1	-12	2
12	Ja'Leah Williams	G	35:06	4-12	1-1	2-2	3	4	7	2	2	11	4	2	1	0	1	-9	
14	Haley Cavinder	G	36:56	7-15	3-6	0-0	3	5	8	1	0	17	3	3	1	0	1	-6	
15	Hanna Cavinder		04:59	0-1	0-0	0-0	0	2	2	0	1	0	1	0	0	0	0	-6	3
32	Lazaria Spearman		07:00	0-1	0-0	0-2	2	0	2	4	1	0	0	0	0	0	0	-5	Т
4	Jasmyne Roberts		09:45	1-2	0-0	0-0	1	2	3	0	0	2	1	0	0	0	0	-3	
44	Kyla Oldacre		04:09	1-1	0-0	0-0	0	0	0	2	1	2	0	1	0	0	0	10	4
13	Lashae Dwyer		25:29	7-11	1-1	8-9	3	1	4	5	6	23	4	2	3	0	1	14	1
1	Moulayna Johnson Sidi Baba		07:02	0-1	0-0	0-0	0	0	0	1	0	0	0	1	0	0	0	0	
0	Kenza Salgues		00:22	0-1	0-1	0-0	0	0	0	0	0	0	0	0	0	0	0	0	G
Tean	n	Ī					0	1	1	Ι	Ξ	0		0	1				1
Tota	ls			31-73	9-21	14-17	18	22	40	22	16	85	16	17	9	2	6	-7	L

Shooting By Pe
18 FG% 6-17
3PT% 1-4
FT% 0-0
2nd FG% 8-19
3PT% 1-4
FT% 3-4
3rd FG% 7-17
3PT% 6-8
4th FG% 10-20
4th FG% 10-20
3PT% 5-5
GM FG% 3-7
FT% 5-5
GM FG% 9-21
FT% 14-17
Dead Ball Rebo 75% 50.0% 42.9% 100% 42.5% 42.9% 82.4%

Shooti FG% 3PT% FT%

35.3% 25.0% 0% 42.1% 25.0% 75% 41.2% 66.7% 75%

50.0% 50.0%

100%

31.3% 66.7% 100% 69.2% 100.0% 71.4% 61.5% 50.0% 100% 61.7% 60.0%

	1 (1 2) 10			oora. ,														
				FG	3P	FT	Re	bou	ınds	Fo	uls	тр	AS	то	ςт	Blo	cks	+/-
NO.	Name		Min	M-A	M-A	M-A	OR	DR	TOT	PF	FD		70		٥.	BS	BA	T/-
3	Destiny Harden	F	34:43	5-13	2-8	6-7	2	5	7	4	6	18	2	0	2	0	0	0
21	Lola Pendande	F	30:41	0-6	0-0	3-4	3	3	6	4	4	3	2	2	1	0	0	-2
5	Karla Erjavec	G	14:24	1-5	1-4	0-0	0	1	1	0	1	3	0	1	1	0	0	-2
12	Ja'Leah Williams	G	40:06	5-12	0-2	0-2	2	1	3	3	1	10	4	3	1	0	3	-1
14	Haley Cavinder	G	42:13	10-14	5-8	0-0	1	3	4	1	2	25	6	2	0	0	1	-2
13	Lashae Dwyer		11:53	0-2	0-1	0-0	0	0	0	1	1	0	0	3	0	1	0	5
32	Lazaria Spearman		15:33	4-9	0-0	2-4	6	5	11	3	4	10	0	1	1	1	3	0
15	Hanna Cavinder		11:16	0-2	0-1	0-0	0	1	-1	1	0	0	0	0	0	0	0	0
4	Jasmyne Roberts		20:18	0-1	0-1	4-6	2	2	4	2	4	4	1	0	0	0	0	-6
1	Moulayna Johnson Sidi Baba		03:53	0-0	0-0	0-0	0	0	0	0	0	0	0	1	0	0	0	-7
Tear	n		2	2	4			0		2								
Tota	ils	15-23	18	23	41	19	23	73	15	15	6	2	7	-3				
													Τ.	ohn	iool	Eaul	o.:N/	ONE

Shoo	ting By Pe	eriod
1 st FG%	8-15	53.3%
3PT%	4-8	50.0%
FT%	0-0	0%
2 nd FG%	3-13	23.1%
3PT%	1-4	25.0%
FT%	3-6	50%
3rd FG%	6-16	37.5%
3PT%	3-7	42.9%
FT%	4-4	100%
4 th FG%	6-13	46.2%
3PT%	0-3	0.0%
FT%	4-7	57.1%
:OTFG%	2-7	28.6%
3PT%	0-3	0.0%
FT%	4-6	66.7%
GM FG%	25-64	39.1%
	8-25	32.0%
FT%	15-23	65.2%

FT M-A 5-5 0-0 10-10 NO. Name
21 Makayla Timpson
23 Erin Howard
00 Ta/Nya Latson
1 Jazmine Massengill
4 Sara Bejedi
5 Mariana Valenzuela
3 O'Mariah Gordon
11 Taylor O'Brien
2 Brianna Turnage
2 Valencia Myers Blocks
BS BA
4 0
1 0
0 1
0 0
0 0
0 0
1 0
0 0
1 0
0 1
0 0
0 1 Min F 33:41 F 19:53 G 26:25 10-13 1-2 5-12 3-8 4-6 3-6 2-5 1-4 0-0 0-0 1-2 1-3 0-2 1-1 3-4 2-2 1-1 0-0 0 1 6 4 5 0 1 1 0 1 0 3 2 7 1 2 0 0 G 31:37 0-2 6-6 0-0 0-0 2-2 0-0 G 31:37 G 27:55 18:28 15:29 15:13 06:53 32 Valencia Myers

nd FG%
3PT%
FT%
rd FG%
3PT%
FT%
th FG%
3PT%
FT%
SM FG%
3PT%
FT%

8-16 4-8 4-4 5-16 2-3 2-2 9-13 2-2 5-7 8-13 1-2 12-12 30-58 9-15

	MIA	FSU	Points from	МΙΛ	FSU			_		•	
Biggest lead	0 (1st 10:00)	16 (4th 4:43)				Peri					
	,	- (-/	Turnovers	18	23		1st	2nd	3rd	4th	TOT
Best Scoring Run	9(3 rd 6:30)	10(1st 4:25)	Paint	36	34				-		
Lead Changes	Ö		Second Chance	21	8	MIA	13	20	24	28	85
Times Tied	0		Fast Breaks	18	19	FSU	04	14	25	29	92
Time with Lead	00:00	39:51	Bench	27	22	rau	24	14	25	29	92

	FLA	MIA	P
Biggest lead	6 (1st 5:44)	12 (2 nd 7:12)	
Best Scoring Run	10(2 nd 2:46)	9(2 nd 7:12)	P
Lead Changes	1	2	s
Times Tied		7	F
Time with Lead	08:27	33:57	В

ints from	FLA	MIA	Pe	erio	d by	Peri	od S	Scori	ng
irnovers	17	21		1st	2nd	3rd	4th	OT1	TOT
int	26	22	FLA	47	10	4.0	00		76
cond Chance	17	17	FLA	17	10	10	22	11	76
st Breaks	17	5	MIA	20	10	10	16	۰	73
ench	22	14	WIIA	20	2	Ð	2	0	2

CLEMSON · GAME 22 34

Technical Fouls:Dwyer 3rd0:44



Official Basketball Box Score - Final Notre Dame at Miami (FL)

Miami (FL) - 74

NC44

Record: 8-6 (1-2)

Official Basketball Box Score - Final Miami (FL) at Pitt

Notre	Dame - 66		Rec	ord: 11-	-1 (2-0)													
				FG	3P	FT	Re	bou	nds	Fo	uls	TP	۸c	то	ст	Blo	cks	+/-
NO.	Name		Min	M-A	M-A	M-A	OR	DR	TOT	PF	FD	IP	AS	10	31	BS	BA	+/-
21	Maddy Westbeld	F	30:06	7-11	1-2	0-0	2	9	11	3	1	15	4	4	2	3	0	0
22	Kylee Watson	F	16:07	1-2	0-0	0-0	0	3	3	3	0	2	0	2	0	0	0	8
1	Dara Mabrey	G	35:08	2-10	2-7	1-2	0	1	1	1	2	7	5	3	0	0	0	2
5	Olivia Miles	G	36:58	4-10	0-1	4-4	0	8	8	2	5	12	9	5	0	0	2	2
11	Sonia Citron	G	35:11	5-8	1-3	2-3	0	1	1	0	2	13	3	3	2	2	0	7
33	Lauren Ebo		28:58	5-10	0-0	1-4	3	7	10	2	6	11	1	2	0	1	0	0
14	KK Bransford		14:15	3-7	0-0	0-2	0	1	1	0	2	6	1	2	0	0	0	-2
4	Cassandre Prosper		03:17	0-0	0-0	0-0	0	1	1	0	0	0	0	1	0	1	0	-2
Tean	n						4	2	6			0		0				
Tota	is			27-58	4-13	8-15	9	33	42	11	18	66	23	22	4	7	2	3
													Te	chn	ical	Foul	s::NO	ONE

1		Shooti	ng By Pe	riod
П	1 st	FG%	8-14	57.1%
1		3PT%	1-3	33.3%
		FT%	4-4	100%
L	2 nd	FG%	7-14	50.0%
L		3PT%	2-4	50.0%
		FT%	4-9	44.4%
ı	3 rd	FG%	6-16	37.5%
L		3PT%	0-3	0.0%
1		FT%	0-2	0%
1	4 th	FG%	6-14	42.9%
ı		3PT%	1-3	33.3%
Ε		FT%	0-0	0%
	GM	FG%	27-58	46.6%
	1	3PT%	4-13	30.8%
		FT%	8-15	53.3%

FG 3P FT Rebounds Fou												TP	AS	то	ет	Blo	cks	+/-	Г
NO.	Name		Min	M-A	M-A	M-A	OR	DR	TOT	PF	FD	11-	АЗ	10	31	BS	BA	+/-	1
3	Destiny Harden	H	30:35	2-6	0-2	0-0	1	3	4	2	0	4	2	2	1	0	1	6	
21	Lola Pendande	F	29:02	7-10	0-0	4-5	1	2	3	2	4	18	1	4	0	0	0	1	
5	Karla Erjavec	G	22:27	1-6	1-5	1-2	1	1	2	2	3	4	2	1	1	0	0	3	2
12	Ja'Leah Williams	G	18:12	0-5	0-1	0-0	1	2	3	1	1	0	1	4	0	0	1	-2	
14	Haley Cavinder	G	34:44	7-15	5-11	2-2	4	5	9	1	1	21	6	2	2	0	1	4	
4	Jasmyne Roberts		28:34	5-9	2-5	3-4	2	7	9	3	3	15	2	1	3	0	0	3	3
13	Lashae Dwyer		10:35	1-1	0-0	0-0	0	2	2	1	1	2	2	1	1	0	0	9	Г
44	Kyla Oldacre		07:41	3-5	0-0	1-2	2	3	5	4	1	7	0	4	1	1	0	8	
32	Lazaria Spearman		09:51	1-2	0-0	1-3	1	4	5	1	3	3	0	2	0	0	1	6	4
15	Hanna Cavinder		04:39	0-0	0-0	0-0	0	0	0	3	0	0	1	1	0	0	0	-2	- 1
1	Moulayna Johnson Sidi Baba		03:40	0-1	0-0	0-0	0	0	0	0	0	0	0	1	0	0	0	-1	ı.
Tear	n	1	1	2			0		1					١					
Tota	ls			27-60	8-24	12-18	14	30	44	20	17	74	17	24	9	1	4	7	
	Technical Fouls::NONE																		

ks	+/-		Shooti	ng By Pe	eriod
ВА	+	1 st	FG%	9-16	56.3%
1	6		3PT%	3-6	50.0%
0	1		FT%	0-2	0%
0	3	2 nd	FG%	4-14	28.6%
1	-2		зрт%	1-5	20.0%
1	4		FT%	6-8	75%
0	3	3 rd	FG%	6-18	33.3%
0	9	Ш	зрт%	2-9	22.2%
0	8		FT%	3-4	75%
1	6	4 th	FG%	8-12	66.7%
0	-2		зрт%	2-4	50.0%
0	-1		FT%	3-4	75%
	_	GM	FG%	27-60	45.0%
	_	П	3PT%	8-24	33.3%
4	/	H	FT%	12-18	66.7%
:N0	ONE	_	Dead	Ball Rebo	unds: 3, 0

icai rouis::NONE	Dead Ball Rebounds:

				FG	3P	FT	Re	bou	nds	Fo	uls	TP		то	^=	Blo	cks	-
NO.	Name		Min	M-A	M-A	M-A	OR	DR	TOT	PF	FD	IP	AS	10	31	BS	BA	+/-
3	Destiny Harden	F	26:31	5-13	0-6	2-3	2	7	9	4	2	12	2	1	5	0	0	-9
21	Lola Pendande	F	22:24	4-9	0-0	0-0	0	2	2	3	1	8	0	2	2	1	0	-13
5	Karla Erjavec	G	37:56	3-10	0-3	0-0	0	3	3	1	0	6	3	3	2	0	1	-7
12	Ja'Leah Williams	G	23:28	0-4	0-0	0-0	0	2	2	3	0	0	3	2	1	0	2	-10
14	Haley Cavinder	G	35:39	4-13	2-3	2-2	2	3	5	0	1	12	2	1	0	0	1	5
13	Lashae Dwyer		22:57	4-9	0-1	2-3	2	3	5	1	2	10	2	1	3	0	0	3
32	Lazaria Spearman		08:31	2-3	0-0	0-0	1	0	1	2	1	4	0	1	0	1	0	0
4	Jasmyne Roberts		13:29	2-8	0-1	3-4	4	2	6	2	2	7	1	2	2	0	2	6
44	Kyla Oldacre		09:05	1-3	0-0	2-2	1	1	2	2	2	4	0	0	0	0	1	10
Tear	n						2	0	2			0		0				
Tota	ls			25-72	2-14	11-14	14	23	37	18	11	63	13	13	15	2	7	-3

3 3PT% 0-3 0.0% 5FT% 1-2 50% 2 nd FG% 6-16 37-5% 0 3PT% 1-3 33.3% 5FT% 5-6 83.3% 3 nd FG% 10-19 52-6% 3PT% 0-2 0.0% 5FT% 2-2 100% 4 nd FG% 3-20 15.0% 3PT% 1-6 16.7% 5FT% 3-4 75%	
2nd FG% 6-16 37.5% 3PT% 1-3 33.3% FT% 5-6 83.3% 3rd FG% 10-19 52.6% 3PT% 0-2 0.0% FT% 2-2 100% 4th FG% 3-20 15.0% 3PT% 1-6 16.7%	۰
3PT% 0-10 31.3% 3PT% 1-3 33.3% FT% 5-6 83.3% 3rd FG% 10-19 52.6% 3PT% 0-2 0.0% FT% 2-2 100% 4th FG% 3-20 15.0% 3PT% 1-6 16.7%	,
FT% 5-6 83.3% 3 rd FG% 10-19 52.6% 3PT% 0-2 0.0% FT% 2-2 100% FT% 2-2 15.0% 3PT% 1-6 16.7%	,
3 rd FG% 10-19 52.6% 3PT% 0-2 0.0% FT% 2-2 100% 4 th FG% 3-20 15.0% 3PT% 1-6 16.7%	,
3PT% 0-2 0.0% FT% 2-2 100% 4 th FG% 3-20 15.0% 3PT% 1-6 16.7%	,
FT% 2-2 100% 4 th FG% 3-20 15.0% 3PT% 1-6 16.7%	,
4 th FG% 3-20 15.0% 3PT% 1-6 16.7%	,
3PT% 1-6 16.7%	,
	,
FT% 3.4 75%	,
1170 04 7070	,
E GM FG% 25-72 34.7%	,
3PT% 2-14 14.3%	٠
FT% 11-14 78.6%	١
Dead Ball Rebounds: 2,	3

			FG	3P	FT	Re	bou	ınds	Fo	uls	TP	40	то	ст	Blo	cks	+/-
NO.	Name	Min	M-A	M-A	M-A	OR	DR	TOT	PF	FD	11	AS	10	31	BS	BA	+/-
5	Amber Brown F	35:51	7-14	0-0	5-7	0	2	2	2	5	19	1	4	3	0	0	-4
21	Maliyah Johnson F	34:04	5-8	3-5	2-2	3	2	5	2	2	15	1	4	2	0	0	-12
23	Avery Strickland F	27:01	2-11	1-6	1-2	1	2	3	1	1	6	2	0	0	0	0	-4
1	Dayshanette Harris G	24:11	3-6	1-1	3-4	3	4	7	4	2	10	2	2	3	1	1	-12
2	Liatu King G	19:25	2-7	0-0	0-2	1	6	7	4	2	4	1	0	1	3	0	-3
11	Marley Washenitz	08:32	2-3	1-2	0-0	0	0	0	2	1	5	1	3	2	0	0	5
22	Gabby Hutcherson	13:15	0-4	0-1	2-2	0	2	2	0	2	2	0	1	0	0	0	-10
10	Channise Lewis	24:14	1-5	0-2	2-2	1	1	2	0	4	4	2	2	1	0	0	7
3	Taisha Exanor	11:14	1-2	0-1	0-0	1	2	3	2	1	2	0	2	0	0	0	0
4	Emy Hayford	02:13	0-1	0-1	0-0	0	0	0	0	0	0	0	1	0	0	0	-2
Tear	n					1	1	2			0		1				
Tota	ls		23-61	6-19	15-21	11	22	33	17	20	67	10	20	12	4	1	-7
												Te	echn	ical	Foul	s::N	ONE

011001	g,	enou
FG%	3-14	21.4%
3PT%	2-3	66.7%
FT%	6-10	60%
FG%	7-14	50.0%
зрт%	2-7	28.6%
FT%	2-3	66.7%
FG%	6-13	46.2%
зрт%	0-4	0.0%
FT%	4-4	100%
FG%	7-20	35.0%
зрт%	2-5	40.0%
FT%	3-4	75%
FG%	23-61	37.7%
3PT%	6-19	31.6%
FT%	15-21	71.4%
Dead	Ball Reb	ounds: 3,
	FG% 3PT% FG% 3PT% FG% 3PT% FG% 3PT% FG% 3PT% FG% 3PT% FT% FG% 3PT% FT%	FT% 6-10 FG% 7-14 3PT% 2-7 FT% 2-3 6-13 3PT% 0-4 FT% 4-4 FG% 7-20 3PT% 2-5 FT% 3-4 FG% 23-61 3PT% 6-19

	UND	MIA						
Biggest lead	13 (1 st 2:44)	3 (4 th 9:26)						
Best Scoring Run	11(1 st 5:08)	9(2 nd 9:08)						
Lead Changes	3	3						
Times Tied	7	,						
Time with Lead	30:20	02:37						

oints from	UND	MIA	Per	Period by Period Scoring												
urnovers	10	19		1st	2nd	3rd	4th	TOT								
aint	32	36	UNI					-00								
econd Chance	7	12	UNI	21	20	12	13	ьь								
ast Breaks	6	22	MIA	10	40	00	40	00								
ench	17	25	IVIIA	13	10	22	10	63								

	Canes	Pitt
Biggest lead	12 (1 st 1:31)	2 (2 nd 5:38)
Best Scoring Run	10(1st 6:09)	12(2 nd 8:46)
Lead Changes		4
Times Tied		3
Time with Lead	36:19	01:34

oints from	Canes	Pitt		Perio	d by	Per	iod S	Scor	ring
urnovers	18	17	Ι.		1st	2nd	3rd	4th	TOT
aint	38	28			- 1		į	- 2	
econd Chance	17	8	ĺ	Canes	21	15	17	21	/4
ast Breaks	17	20	1	Pitt		10	40	10	67
ench	27	13	ĺ		14	18	16	19	67



Official Basketball Box Score - Final **North Carolina at Miami (FL)** 01/05/23 Watsco Center, Coral Gables, Fla. 2022-23 Women's Basketball

Official Basketball Box Score - Final Virginia Tech at Miami (FL) 01/08/23 Watsco Center, Coral Gables, Fla. 2022-23 Women's Basketball

Officials: Billy Smith, Saif Esho, Teresa Stuck

lorth	Carolina - 58	_	Re	cord: 9-	, ,						_	_	_	_	_	_	_	_
				FG	3P	FT	Re	bou	nds	Fo	Fouls		ΔS	то	ST	Blo	cks	+/-
NO.	Name		Min	M-A	M-A	M-A	OR	DR	TOT	PF	FD	TP	~~		٠.	BS	BA	.,
31	Anya Poole	П	12:23	0-1	0-0	0-0	3	4	7	4	1	0	0	2	2	1	0	-7
1	Alyssa Ustby	G	34:43	4-13	2-4	1-2	3	5	8	1	1	11	3	2	2	0	0	-7
3	Kennedy Todd-Williams	G	35:38	6-12	1-3	0-0	2	1	3	2	3	13	3	1	0	0	0	-13
10	Eva Hodgson	G	33:34	2-9	2-8	3-3	0	2	2	2	3	9	1	2	3	0	0	-2
25	Deja Kelly	G	40:00	7-18	1-6	4-8	0	2	2	2	9	19	3	2	0	0	0	-4
13	Teonni Key		03:27	0-0	0-0	0-0	0	0	0	1	0	0	0	2	0	0	0	-1
20	Destiny Adams		13:29	0-1	0-1	0-0	1	3	4	2	0	0	0	0	1	0	0	11
2	Paulina Paris		19:29	2-6	2-5	0-0	0	2	2	2	0	6	1	4	0	0	0	1
0	Alexandra Zelaya		07:17	0-0	0-0	0-0	1	0	1	0	1	0	1	0	0	0	0	2
Tean	n						0	2	2			0		0				
Tota	ls			21-60	8-27	8-13	10	21	31	16	18	58	12	15	8	1	0	-4
													т	echr	nical	Fou	le::N	ONE

+/-		Shootii	ng By Pe	riod
+/-	15	FG%	5-13	38.5%
-7		3PT%	3-8	37.5%
-7		FT%	0-0	0%
-13	2 ⁿ	d FG%	7-15	46.7%
-2		3PT%	3-7	42.9%
-4		FT%	0-2	0%
-1	3 ^{rc}	FG%	3-15	20.0%
11		3PT%	0-3	0.0%
1		FT%	3-5	60%
2	4 th	FG%	6-17	35.3%
		3PT%	2-9	22.2%
-4		FT%	5-6	83.3%
ONE	GI	ΛFG%	21-60	35.0%
		3PT%	8-27	29.6%
		FT%	8-13	61.5%
		Dead	Ball Rebo	unds: 5, 1

Officials: Carla Fountain, Bruce Morris, Rod Creech

/irginia Tech - 66	Re	con
		F

Virgi	nia Tech - 66	Re	cord: 13	3-3 (3-3	3)												
			FG	3P	FT	Re	bou	nds	ds Foul		TD	AS	то	ет	Blo	cks	+/-
NO.	Name	Min	M-A	M-A	M-A	OR	DR	TOT	PF	FD	11	AS	10	31	BS	BA	+/-
13	Taylor Soule F	20:45	3-7	0-1	1-1	3	1	4	5	1	7	1	3	2	0	0	-7
33	Elizabeth Kitley C	33:17	8-17	0-0	4-6	4	4	8	5	5	20	2	1	0	2	0	-10
5	Georgia Amoore G	40:00	5-15	3-11	0-0	0	3	3	1	2	13	6	1	0	0	0	-11
22	Cayla King G	35:14	0-4	0-3	9-11	1	2	3	4	6	9	1	1	0	0	0	-10
23	Kayana Traylor G	34:03	3-6	1-2	2-4	0	0	0	0	2	9	0	2	1	0	0	-14
11	D'asia Gregg	22:42	3-6	2-4	0-0	0	6	6	4	0	8	2	0	1	1	0	-8
35	Taylor Geiman	13:59	0-0	0-0	0-0	1	1	2	0	0	0	3	1	1	0	0	5
Tear	n					1	1	2			0		0				
Tota	ls		22-55	6-21	16-22	10	18	28	19	16	66	15	9	5	3	0	-11

Shooting By Period

18" FGN. 6-12 50.0%,
FSN. 6-12 50.0%,
FSN. 5-6 83.3%,
FSN. 2-5 40.0%,
FSN. 1-1 100%,
FSN. 2-5 40.0%,
FSN. 1-1 100%,
FSN. Technical Fouls::NONE

				FG	3P	FT	Re	bou	ınds	Fo	uls	TP	AS	Τ0	СТ	Blo	cks	+/-
NO.	Name		Min	M-A	M-A	M-A	OR	DR	TOT	PF	FD	IP	AS	10	31	BS	BA	+/-
21	Lola Pendande	F	16:45	2-4	0-0	0-0	2	0	2	2	2	4	0	6	1	0	0	4
4	Jasmyne Roberts	G	27:11	2-6	2-4	4-4	1	8	9	5	4	10	2	3	1	0	0	10
5	Karla Erjavec	G	24:51	3-8	1-4	0-0	0	0	0	2	1	7	3	3	0	0	0	-4
12	Ja'Leah Williams	G	27:36	3-8	0-0	0-0	0	2	2	1	0	6	2	2	2	0	0	9
14	Haley Cavinder	G	39:34	5-12	2-4	4-4	1	3	4	2	3	16	3	2	1	0	1	4
44	Kyla Oldacre		12:31	1-3	0-0	0-0	1	2	3	2	0	2	1	2	3	0	0	5
32	Lazaria Spearman		20:52	2-4	0-1	3-6	2	5	7	2	4	7	0	1	1	0	0	-8
13	Lashae Dwyer		02:52	0-0	0-0	0-0	0	0	0	2	1	0	0	1	0	0	0	-3
1	Moulayna Johnson Sidi Baba		04:49	0-0	0-0	1-2	0	2	2	0	1	1	0	0	0	0	0	4
15	Hanna Cavinder		22:59	3-6	3-5	0-0	0	3	3	0	0	9	2	0	0	0	0	-1
Tear	n						0	3	3			0		0				
Tota	ls			21-51	8-18	12-16	7	28	35	18	16	62	13	20	9	0	1	4

Shoot	ing By Pe	eriod
1st FG%	6-12	50.0%
3PT%	1-4	25.0%
FT%	4-4	100%
2 nd FG%	5-13	38.5%
3PT%	3-5	60.0%
FT%	2-2	100%
3 rd FG%	6-14	42.9%
3PT%	2-6	33.3%
FT%	0-0	0%
4 th FG%	4-12	33.3%
3PT%	2-3	66.7%
FT%	6-10	60%
GM FG%	21-51	41.2%
3PT%	8-18	44.4%
FT%	12-16	75.0%

wiiaiii	nam (i L) - 11 Necold. 10-0 (3-2)																	
			FG 3		3P	FT	Re	bou	ınds	Fo	uls	TP	AS	то	ет	Blo	cks	+/-
NO.	Name		Min	M-A	M-A	M-A	OR	DR	TOT	PF	FD	11-	AS	10	31	BS	ВА	+/-
21	Lola Pendande	F	18:14	3-4	0-0	0-0	0	3	3	4	1	6	1	0	0	0	0	11
4	Jasmyne Roberts	G	34:16	8-12	5-7	2-2	0	8	8	1	4	23	1	0	0	0	0	7
5	Karla Erjavec	G	24:13	1-3	0-2	0-0	0	2	2	0	1	2	2	1	0	0	0	0
12	Ja'Leah Williams	G	26:21	3-5	0-0	2-4	0	1	1	1	2	8	2	0	0	0	0	11
14	Haley Cavinder	G	35:36	6-12	2-4	5-5	0	4	4	1	5	19	4	2	1	0	0	9
32	Lazaria Spearman		08:11	0-0	0-0	0-0	0	0	0	4	0	0	0	2	0	0	0	-1
44	Kyla Oldacre		13:35	2-6	0-0	5-6	3	1	4	2	4	9	0	2	1	0	3	1
13	Lashae Dwyer		15:13	2-3	0-1	2-2	0	0	0	1	1	6	1	2	0	0	0	3
15	Hanna Cavinder		18:00	1-4	0-2	2-2	0	1	1	2	1	4	2	0	0	0	0	8
1	Moulayna Johnson Sidi Baba		06:21	0-0	0-0	0-0	0	3	3	0	0	0	0	0	0	0	0	6
Tear	Team							1	3			0		0				
Tota	ls			26-49	7-16	18-21	5	24	29	16	19	77	13	9	2	0	3	11
	Technical Fouls::NONE																	

+/-		Shooti	ng By Pe	eriod
+/-	1 st	FG%	8-14	57.1%
11		3PT%	2-6	33.3%
7		FT%	2-2	100%
0	2 nd	FG%	8-15	53.3%
11		зрт%	1-4	25.0%
9		FT%	2-4	50%
-1	3 rd	FG%	6-12	50.0%
1		зрт%	2-3	66.7%
3		FT%	7-7	100%
8	4 th	FG%	4-8	50.0%
6		зрт%	2-3	66.7%
		FT%	7-8	87.5%
	GM	FG%	26-49	53.1%
11	Ш	зрт%	7-16	43.8%
DNE		FT%	18-21	85.7%

. /0			00.7	,0
Dead	Ball	Rel	oounds:	3, 0

			i				
	UNC	MIA	Points from	UNC	MIA	Peri	_
Biggest lead	1 (1st 8-20)	10 (2nd 5:53)			44	Fell	U
	,	,	Turnovers	13	11		11
Best Scoring Run	11(2 nd 2:59)	8(2 nd 5:53)	Paint	16	22		Ţ
Lead Changes	1	0	Second Chan	ce 9	7	UNC	1
Times Tied		1	Fast Breaks	5	8	MIA	T
Time with Lead	02:16	36:47	Bench	6	19	IVIIA	

ints from	UNC	MIA	Period by Period Scoring											
rnovers	13	11		1st	2nd	3rd	4th	TOT						
int	16	22	UNC			_								
cond Chance	9	7	UNC	13	17	9	19	58						
st Breaks	5	8	MIA	47	4.5		4.0	62						
nch	6	19	IVIIA	17	15	14	10	62						

	VaT	MIA	Points from	VaT	MIA	_		_		_	_
Biggest lead	0 (48] 0.40)	11 (4th 0:33)		_		Peri	od b	у Ре	riod	Sc	oring
	(/	()	Turnovers	9	10		1st	2nd	3rd	4th	TOT
Best Scoring Run	6(4th 7:47)	8(3 rd 5:19)	Paint	28	38		40	40	40	40	
Lead Changes		5	Second Chance	14	7	VaT	19	19	16	12	66
Times Tied		3	Fast Breaks	4	7	MIA	00	10	01	47	77
Time with Lead	01:49	34:22	Bench	8	19	MIA	20	2	21	17	77

1-6 8-10 0-0 0-0 2-2

1-5 2-5 2-4 4-6 2-6 0-0 1-1 1-3 1-2 0-0 0-3 0-0

01:54 0-0

0-5 2-3

0-0 0-0 0

F 36:50

G 27:26 G 17:51 G 30:12 22:09 13:44 20:28 01:54

MIA GT

20 (3rd 2:30) 4 (1st 8:29) st Scoring Run 12(1st 3:24) 10(4th 7:23)



NO. Name

11 Aixa Wone Aranaz13 Kayla Blackshear

1 Cameron Swartz 10 Bianca Jackson

10 Bianca Jackson 25 Kara Dunn 5 Tonie Morgan 20 Nerea Hermosa 22 Ines Noguero 15 Avyonce Carter

33 Carmyn Harrison

Biggest lead

Lead Changes

Official Basketball Box Score - Final Miami (FL) at Georgia Tech

NC44

Official Basketball Box Score - Final Wake Forest at Miami (FL)

Miam	ii (FL) - 69	R	ecord: 11	1-6 (4-2	!)															
			FG	3P	FT	Re	bou	ınds	Fo	uls	тп	AC	то	ет	Blo	cks	+/-	Shooti	ng By Po	eriod
NO.	Name	Min	M-A	M-A	M-A	OR	DR	TOT	PF	FD	IP	AS	10	31	BS	BA	+/-	1 st FG%	7-14	50.0%
21	Lola Pendande	F 21:58	1-2	0-0	2-2	0	2	2	2	1	4	1	1	1	0	0	1	3PT%	0-4	0.0%
4	Jasmyne Roberts	G 27:30	3-6	0-2	1-2	3	3	6	1	3	7	1	1	1	0	0	8	FT%	2-2	100%
5	Karla Erjavec	G 18:27	1-4	0-3	0-0	0	0	0	1	0	2	1	1	0	0	0	10	2 nd FG%	9-14	64.3%
12	Ja'Leah Williams	G 22:38	2-8	0-2	0-0	0	1	1	1	0	4	3	1	1	0	0	-1	3PT%	3-5	60.0%
14	Haley Cavinder	G 26:44	3-8	0-1	8-10	0	3	3	2	7	14	3	1	1	0	1	7	FT%	3-4	75%
32	Lazaria Spearman	14:46	4-5	0-0	0-0	0	1	1	0	1	8	0	0	1	0	0	16	3rd FG%	7-15	46.7%
3	Destiny Harden	18:16	5-8	2-4	1-1	0	3	3	1	2	13	3	1	3	0	0	9	3PT%	1-4	25.0%
13	Lashae Dwyer	18:50	2-3	0-0	0-0	1	3	4	4	0	4	3	4	0	1	0	-4	FT%	0-0	0%
15	Hanna Cavinder	23:16	4-7	3-5	0-0	1	2	3	0	1	11	3	0	1	0	0	1	4th FG%	3-9	33.3%
44	Kyla Oldacre	07:35	1-1	0-0	0-0	0	0	0	1	0	2	0	0	0	0	0	-2	3PT%	1-4	25.0%
Tear	n					1	2	3	П		0		5					FT%	7-9	77.8%
Tota	ils		26-52	5-17	12-15	6	20	26	13	15	69	18	15	9	1	1	9	GM FG%	26-52	50.0%
												Te	achn	ical	Foul	s::N	ONE	3PT%	5-17	29.4%

1 1 2 4 7 11 0 3 3

| Points from | MIA | GT | Turnovers | 19 | 12 | | 1st | 2nd | 3rd | 4th | TOT | 2nd | 5res | 1st | 2nd | 3rd | 4th | TOT | 2nd | 5res | 2res
FT%	12-15	80.0%
Dead	Ball Rebo	unds: 2. 0

								Dead	Ball Rebo	unds: 2, 0
	AS	то	ет	Blo	cks	+/-	Г	Shooti	ng By Pe	eriod
	AS	10	31	BS	BA	+/-	15	FG%	5-10	50.0%
	2	0	0	0	0	6		3PT%	1-2	50.0%
	2	1	0	1	0	-3		FT%	2-2	100%
	4	4	3	0	0	-11	2 ⁿ	d FG%	4-15	26.7%
	3	0	0	0	0	-4		3PT%	0-3	0.0%
	1	3	2	0	1	-6		FT%	2-2	100%
	5	7	0	0	0	-5	3rd	FG%	7-13	53.8%
	0	0	0	0	0	-15	ľ	3PT%	0-3	0.0%
	3	2	1	0	0	5		FT%	3-4	75%
	0	0	0	0	0	-6	4 ^{ti}	FG%	7-15	46.7%
	0	0	0	0	0	-6		3PT%	2-6	33.3%
		0						FT%	4-5	80%
ĺ	20	17	6	1	1	-9	GI	I FG%	23-53	43.4%
	Te	echn	ical	Fou	ls::N	ONE		3PT%	3-14	21.4%
								FT%	11-13	84.6%

	Dead	Dall Neuc	unds: 2, 0
-	Shooti	ng By Pe	eriod
	1st FG%	5-10	50.0%
	3PT%	1-2	50.0%
3	FT%	2-2	100%
1	2 nd FG%	4-15	26.7%
ŀ	3PT%	0-3	0.0%
,	FT%	2-2	100%
,	3rd FG%	7-13	53.8%
5	3PT%	0-3	0.0%
	FT%	3-4	75%
_	4 th FG%	7-15	46.7%
	3PT%	2-6	33.3%
	FT%	4-5	80%
)	GM FG%	23-53	43.4%
Е	3PT%	3-14	21.4%
	FT%	11-13	84.6%

Wake	Forest - 43		Re	cord: 11	-8 (2-6)															
				FG	3P	FT	Re	Rebounds F		Fo	uls	TP	40	то	СТ	Blo	cks	+/-	Shooti	ing By Pe	eriod
NO.	Name		Min	M-A	M-A	M-A	OR	DR	TOT	PF	FD	IP	AS	10	31	BS	BA	+/-	1 st FG%	5-15	33.3%
20	Olivia Summiel	F	25:15	2-7	0-2	0-0	2	5	7	3	1	4	0	1	2	1	0	-5	3PT%	3-8	37.5%
25	Demeara Hinds	F	08:59	1-3	0-0	0-0	1	1	2	4	0	2	1	4	0	0	1	-7	FT%	0-2	0%
2	Kaia Harrison	G	31:14	1-8	1-1	3-4	3	5	8	4	4	6	6	2	3	0	1	-10	2nd FG%	1-10	10.0%
21	Elise Williams	G	34:30	4-10	2-6	0-0	0	1	1	3	1	10	3	2	1	0	0	-6	3PT%	0-3	0.0%
24	Jewel Spear	G	29:14	1-7	1-6	0-0	0	2	2	1	1	3	1	3	0	0	0	-20	FT%	0-2	0%
32	Alexandria Scruggs		18:45	1-4	0-2	0-4	0	4	4	1	4	2	1	0	0	0	0	-12	3rd FG%	5-15	33.3%
14	Niyah Becker		05:55	1-2	0-0	0-0	0	0	0	3	0	2	0	1	0	0	0	-3	3PT%	0-4	0.0%
0	Alyssa Andrews		23:07	4-8	0-0	2-2	3	2	5	0	1	10	1	4	1	0	0	2	FT%	2-2	100%
13	Marta Morales		21:06	2-6	0-2	0-0	0	0	0	3	0	4	0	2	0	1	0	3	4th FG%	6-15	40.0%
11	Raegyn Conley		01:55	0-0	0-0	0-0	0	0	0	0	0	0	0	0	0	0	0	-2	3PT%	1-4	25.0%
Tear	n						5	5	10			0		0		•			FT%	3-4	75%
Tota	ls			17-55	4-19	5-10	14	25	39	22	12	43	13	19	7	2	2	-12	GM FG%	17-55	30.9%
						•							Т	echi	nical	Fou	ıls::N	ONE	3PT%	4-19	21.1%
																			FT%	5-10	50.0%
	· (F1) - F5																		Dead	Ball Rebo	ounds: 2, 0

am	ii (FL) - 55	Re	cord: 12	-6 (5-2)														
			FG	3P	FT	Re	bou	nds	Fo	uls	TD	۸.	то	ст	Blo	cks	+/-	I	
10.	Name	Min	M-A	M-A	M-A	OR	DR	TOT	PF	FD		~5		٥.	BS	BA	T /-		1 st
3	Destiny Harden F	32:43	5-12	0-3	3-4	0	3	3	2	6	13	6	3	1	0	0	11		
21	Lola Pendande F	09:23	1-4	0-0	0-0	1	1	2	0	2	2	1	0	0	1	0	2		
4	Jasmyne Roberts G	19:58	2-5	0-1	1-3	1	4	5	3	3	5	1	0	0	0	0	4	Н	2 nd
12	Ja'Leah Williams G	30:36	3-4	0-0	2-2	2	2	4	3	2	8	4	4	0	0	0	12	П	
14	Haley Cavinder G	29:46	2-10	1-6	4-4	0	3	3	0	2	9	1	1	1	0	1	13	П	
44	Kyla Oldacre	16:26	4-6	0-0	0-0	2	3	5	2	1	8	0	1	1	0	1	13	П	3rd
5	Karla Erjavec	19:20	0-2	0-1	0-0	0	0	0	0	1	0	3	2	1	0	0	15		-
15	Hanna Cavinder	16:04	1-4	1-3	1-2	1	1	2	0	1	4	0	0	0	0	0	-3		

32 Lazaria Spearman 0 Kenza Salgues Lashae Dwyer 21-53 2-16 11-17 9 27 36 12 22 55 16 14 7 2 2 1

1		3PT%	0-1	0.0%
2	П	FT%	4-7	57.1%
ŀ	2 nd	FG%	4-15	26.7%
2		зрт%	0-5	0.0%
3		FT%	1-1	100%
3	3 rd	FG%	7-13	53.8%
5		зрт%	1-4	25.0%
3	П	FT%	3-6	50%
5	4 th	FG%	4-11	36.4%
)		3PT%	1-6	16.7%
2		FT%	3-3	100%
		FG%	21-53	39.6%
2	П	3PT%	2-16	12.5%
۱E		FT%	11-17	64.7%
		Dead	Ball Rebo	ounds: 4, 0

	WFU	MIA	Points from	WFU	BALA			_		_	_
Biggest lead	0 (1st 10:00)	21 (3 rd 3:05)	Turnovers	10	16	Perio					
Best Scoring Run							1st	2nd	3rd	4th	TOT
	9(4** 5:37)	13(3" 7:38)		22	32	WFU	13	2	12	16	43
Lead Changes	()	Second Chance		6	0	2	-		2	
Times Tied	()	Fast Breaks	5	9	MIA	16	0	10	12	55
Time with Lead	00:00	39:35	Bench	18	18	INIA	10	9	10	12	33



Official Basketball Box Score - Fin Miami (FL) at NC State

NCAA	

Official Basketball Box Score - Final Boston College at Miami (FL) 01/26/23 Watsco Center, Coral Gables, Fis. 2022-23 Women's Basketball

8-14 57.1% 4-6 66.7% 6-6 100% 6-13 46.2%

46.2% 100.0% 100% 41.7% 25.0% 80%

FT%

																,	Jilicia	us: Nari
Miam	i (FL) - 61		Re	cord: 12	-7 (5-3)												
				FG	3P	FT	Re	bou	nds	Fo	uls	TP	4.0	то	СТ	Blo	cks	
NO.	Name		Min	M-A	M-A	M-A	OR	DR	TOT	PF	FD	IP	AS	10	31	BS	ВА	+/-
3	Destiny Harden	F	35:24	3-10	0-5	0-0	1	6	7	3	2	6	0	3	2	0	0	-3
21	Lola Pendande	F	28:19	8-11	0-0	5-8	3	5	8	1	5	21	2	1	1	1	1	6
4	Jasmyne Roberts	G	34:06	2-4	1-1	1-1	0	3	3	1	1	6	3	3	0	1	0	-7
12	Ja'Leah Williams	G	21:47	2-5	0-1	0-0	0	2	2	1	0	4	3	3	2	0	1	2
14	Haley Cavinder	G	31:52	7-16	1-4	0-0	1	1	2	4	2	15	0	2	0	0	2	5
44	Kyla Oldacre		06:37	0-1	0-0	0-0	0	0	0	0	0	0	0	0	1	0	0	-13
5	Karla Erjavec		07:41	0-1	0-0	0-0	0	1	1	1	0	0	1	2	0	0	0	-15
15	Hanna Cavinder		22:44	1-5	1-5	2-2	0	1	1	2	1	5	3	0	1	0	0	-12
13	Lashae Dwyer		03:13	0-0	0-0	0-0	0	0	0	1	0	0	0	2	0	0	0	-5
32	Lazaria Spearman		08:17	2-3	0-0	0-0	1	0	1	0	0	4	0	0	1	0	0	-8
Tear	n						2	1	3			0		0				
Tota	ls			25-56	3-16	8-11	8	20	28	14	11	61	12	16	8	2	4	-10

NC S	ate - 71	Re	cord: 14	-5 (4-4)														
			FG	3P	FT	Re	bοι	ınds	Fo	uls	ΤP	۸.	то	ст	Blo	cks	+/-	П	Г
NO.	Name	Min	M-A	M-A	M-A	OR	DR	TOT	PF	FD	11-	AS	10	31	BS	BA	+/-	H	1
2	Mimi Collins I	29:54	4-7	1-2	2-3	1	2	3	2	3	11	3	2	2	0	0	7	ı	l
41	Camille Hobby 0	14:25	4-7	0-1	3-3	0	3	3	1	2	11	0	0	0	1	0	-5	ı	l
3	Diamond Johnson C	24:49	2-5	1-4	2-2	0	0	0	2	2	7	3	2	0	1	0	-6	ı	2
11	Jakia Brown-Turner C	29:37	2-6	0-2	0-0	1	5	6	1	0	4	0	0	1	0	2	0	ı	ı
21	Madison Hayes C	22:54	3-7	1-2	1-1	1	2	3	3	1	8	0	0	0	1	0	-1	ı	ı
1	River Baldwin	11:47	3-4	0-0	0-0	0	3	3	0	2	6	1	3	0	0	0	17	ı	3
10	Aziaha James	32:48	4-8	0-3	2-2	2	5	7	0	2	10	3	1	2	0	0	20	ı	ľ
22	Saniya Rivers	33:46	7-11	0-3	0-0	0	2	2	2	2	14	4	4	6	1	0	18	ı	l
Tear	n		•			1	4	5			0		1						4
Tota	is		29-55	3-17	10-11	6	26	32	11	14	71	14	13	11	4	2	10	ı	ľ

	MIA	NCSU	Points from	MIA	NCSU	Perio	d by	, Dor	iod	Page	ina
Biggest lead	8 (1st 6:50)	18 (3 rd 8:46)	Turnovers	15	17	reno					TOT
Best Scoring Run	10(1st 6:50)	10(1st 3:13)	Paint	36	36					ì	
Lead Changes		2	Second Ch	ance 11	8	MIA	14	5	23	19	61
Times Tied		3	Fast Breaks	3 4	20	NCSU	20	15	22	1.4	71
Time with Lead	04:08	33:01	Bench	9	30	14030	20	15	~~	14	/ 1

35.39 0-5 2-3 0.0% 2-10 0-2 1-3 33.39 58.89 Total

3PT% FT% d FG% 3PT% FT% rd FG% 3PT% FT% th FG% 3PT% FT% 1-3 10-17 1-4 2-2 7-12 2-5 3-3 25.0% 100% 58.3% 40.0% 100% M FG% 25-56 3-16 3PT% FT%

Technical Fouls: NONE

	Dead	Ball Rebo	unds: 0, 1
	Shooti	ng By Pe	riod
1 st	FG%	10-17	58.8%
	3PT%	0-3	0.0%
	FT%	0-0	0%
2 nd	FG%	6-13	46.2%
	3PT%	2-3	66.7%
	FT%	1-1	100%
3 rd	FG%	7-12	58.3%
	зрт%	1-6	16.7%
	FT%	7-8	87.5%
4 th	FG%	6-13	46.2%
	3PT%	0-5	0.0%
	FT%	2-2	100%
GM	FG%	29-55	52.7%
		3-17	17.6%
	FT%	10-11	90.9%

Totals

01/26/23	
21)

osto	n College - 65		He	cord: 13	F10 (3-	7)												
				FG	3P	FT	Re	bou	ınds	Fo	uls	тп	AS	то	ст	Blo	cks	+/
NO.	Name		Min	M-A	M-A	M-A	OR	DR	TOT	PF	FD	11-	AS	10	31	BS	ВА	+/
5	Maria Gakdeng	С	24:30	5-7	0-0	4-4	0	2	2	3	7	14	1	4	0	1	0	-5
4	JoJo Lacey	G	33:39	6-9	4-5	0-2	1	9	10	4	1	16	2	4	0	0	2	-9
20	Taina Mair	G	39:15	4-8	1-3	2-2	1	5	6	2	2	11	7	10	1	0	0	-1
21	Andrea Daley	G	30:16	2-11	1-4	1-2	0	4	4	4	2	6	3	1	2	0	2	-1
30	T'Yana Todd	G	34:08	3-9	1-4	3-3	0	2	2	1	5	10	0	6	0	0	0	-1
12	Ally VanTimmeren		24:50	3-6	0-1	2-2	2	1	3	3	2	8	3	0	0	0	1	-2
3	Ava McGee		07:44	0-2	0-0	0-0	1	0	1	1	0	0	1	1	0	0	0	-1
43	Ally Carman		04:01	0-0	0-0	0-0	0	0	0	1	0	0	0	0	1	0	0	-8
14	Kayla Lezama		01:37	0-0	0-0	0-0	0	0	0	0	0	0	0	1	0	0	0	-3
Tear	n						1	1	2			0		0				
Tota	ls	12-15	6	24	30	19	19	65	17	27	4	1	5	-2				
							Technical Fouls::NONE											

nd FG% 6-13
3PT% 1-1
FT% 2-2
3rd FG% 5-12
3PT% 1-4
FT% 4-5
sth FG% 4-13
3PT% 1-6
FT% 0-2
GM FG% 23-52
3PT% 7-17
FT% 12-15
Dead Ball Rebt 30.8% 16.7% 0% 44.2% 41.2% 80.0% Dead Ball Reb

41.29

T (T L) - 00	- 110	JOI G. 10	, (00	,												
		FG	3P	FT	Re	bou	nds	Fo	uls	TD	Λς.	то	ет	Blo	cks	+/-
Name	Min	M-A	M-A	M-A	OR	DR	TOT	PF	FD		70		٥.	BS	BA	- /-
Destiny Harden F	31:18	6-14	0-4	11-16	3	4	7	2	9	23	1	2	7	0	0	10
Lola Pendande F	12:35	1-5	0-0	0-0	1	0	1	2	0	2	0	0	1	1	1	12
Jasmyne Roberts G	22:33	3-7	0-1	0-0	1	2	3	2	1	6	2	1	0	1	0	16
Ja'Leah Williams G	19:30	3-8	0-0	0-0	2	3	5	2	0	6	3	1	2	0	0	7
Haley Cavinder G	25:29	4-8	2-3	0-0	0	2	2	4	0	10	2	3	1	0	0	4
Lazaria Spearman	11:29	2-5	0-0	3-3	3	0	3	3	3	7	0	0	0	2	0	-3
Hanna Cavinder	11:07	1-2	0-1	0-0	0	0	0	0	0	2	2	0	3	0	0	6
Kyla Oldacre	15:56	2-2	0-0	1-2	0	4	4	2	2	5	1	2	1	1	0	12
Lashae Dwyer	23:36	4-7	1-2	3-4	1	3	4	2	4	12	2	3	5	0	0	19
Karla Erjavec	25:24	6-10	1-2	0-0	0	3	3	0	0	13	3	1	2	0	0	22
Kenza Salgues	01:03	0-0	0-0	0-0	0	1	1	0	0	0	0	0	0	0	0	0
n					4	0	4			0		0				
ls		32-68	4-13	18-25	15	22	37	19	19	86	16	13	22	5	1	21
	Name Destiny Harden F Loia Pendande F Jasmyne Roberts G Ja'Leah Williams G Haley Cavinder G Lazaria Spearman Hanna Cavinder Kyla Oldacre Lashae Dwyer Karla Erjavec Kenza Salgues	Name Min Destiny Harden F 31:18 Lola Pendande F 12:35 Jasmyne Roberts G 22:33 Ja*Leah Williams G 19:30 Haley Cavinder G 25:22 Lazaria Spearman 11:29 Hanna Cavinder Hanna Cavinder 11:56 Lashab Dwyer 23:36 Karla Erjavec 25:24 Kenza Salgues 01:03 10:03	Name Min 6 Max Destiny Harden F 31:18 6-14 Lola Pendande F 12:55 12:53 13:23 3:7 Jasmyne Roberts G 22:33 3:7 3:23 3:7 3:23 3:7 3:23 3:7 3:23 4:7 4:2 4:2 4:2 4:2 4:2 4:2 4:2 4:2 4:2 4:4	Name	Name Min FG PS PF TM Destiry Harden F 31:18 6-14 0.4 11:16 Lola Pendande F 12:35 : 0.0 0.0 11:16 0.0 11:16 0.0 10:0 3.3 3.7 0.1 0.0 Jal-cal Williams 0.0 0.0 3.0 0.0 0.0 Jal-cal Williams 0.0 0.0 3.3 0.0 Lazaria Spearman 11:29 2.5 0.0 3.3 Hanna Cavinder 11:07 1:2 0.1 3.3 Hanna Cavinder 11:07 1:2 0.0 1:2 2.0 0.1 1:2 2.5 4.7 1:2 0.0 1:2 2.6 4.7 1:2 0.0 6.0 1:2 0.0 6.0 1.0 1.0 1.0 0.0<	Name Min G 3P FT Re Destiny Harden F 3:18 6:14 0.4 11:16 3 Lola Pendande F 12:55 5:0 0.0 0.0 1 Jasmyne Roberts G 22:33 3.7 0:1 0.0 1 0.0 1 0.0 1 0.0 1 0.0 1 0.0 1 0.0 <	Name Min Ms G 3P FT Rebou Destiny Harden F 31:18 6-14 0-4 11:16 3 ± 0 € 0 € Lola Pendande F 12:35 1-5 0-0 0-0 1 € 0 1 € 0 1 € 0 1 € 0 1 € 0 1 € 0 1 € 0 1 € 0 1 € 0 0 € 0 0 € 0 0 € 0 2 € 3 3 € 0 0 € 0 0 € 2 € 3 0 € 0 0 € 2 € 3 0 € 0 0 € 2 € 3 0 € 0 0 € 2 € 3 0 € 0 0 € 2 € 0 0 € 0 0 € 3 € 0 0 € 0 2 € 3 0 € 0 0 € 2 € 0 0 € 0 0 € 3 € 0 0 € 0 2 € 3 0 € 0 0 € 2 € 0 0 €	Name Min FG 3P FT Rebounds Destiny Harden F 31:18 6-14 0-4 11:16 3 4 7 Loia Pendande F 12:35 1-5 0-0 0-0 1 0 1 0 1 0 1 0 1 0 2 3 7 1-1 0-0 1 2 3 3 0 1 0.0 0 2 2 3 3 0 0 0.0 2 3 5 0.0 0 2 2 3 5 0.0 0 2 2 5 2 0.0 0.0 2 2 2 2 2 2 2 0.0 0 2 2	Name	Name Min General Park August Formula Rebounds Frounds Founds Founds Rebounds Formula Formula	Name Min For Max MA Max MR Bebounds Founds Tpm Pm Pm	Name	Name	Name Man FG Base FT Base Rebounds Fouls FT P AS TO ST Desiry Harden F 31:18 6-14 0-4 11:16 3 - 4 7 - 2 9 23 1 0 2 7 2 9 23 1 0 2 7 2 9 23 1 0 2 7 2 9 23 1 0 2 7 2 9 23 1 0 2 7 2 9 23 1 0 2 7 2 9 2 3 1 0 2 0 2 0 0 0 1 2 0 3 2 1 6 0 2 1 1 0 0 2 0 2 0 0 1 1 0 1 0 1 2 0 2 0 2 0 0 1 1 0 0 1 0 1 0 1 0 1 0 1 0	Name Min FG 3P FT Rebounds Found Te AS TO ST Blo Desirny Harden F 31:18 6:14 0-4 11:16 3 - 4 7 2 9 23 1 2 7 0 11 2 7 0 2 0 0 1 1 2 7 0 2 0 0 1 1 2 7 0 2 0 0 1 1 2 7 0 2 0 0 1 1 2 7 0 2 0 0 1 1 2 7 0 0 2 0 0 1 1 2 7 0 0 0 2 2 0 0 1 2 0 0 0 2 2 1 0 1 1 2 0 0 0 0 0	Name Min Ms Ms Ms Rebounds From Rebounds Froils To ST Blocks Destiny Harden F 31:18 6-14 0-4 11:16 3 4 7 2 9 23 1 2 7 0 0 Jasmyne Roberts G 22:33 3 7 0 0 1 0 1 1 2 2 0 0 1 1 2 7 0 0 1 1 2 2 0 0 1 1 2 7 0 0 0 0 0 1 1 2 7 0 0 0 0 2 3 5 2 0 2 1 1 1 0 0 0 2 3 5 2 0 6 3 1 2 0 0 0 2 4 0 0

	BOS	MIA	Points from	BOS	BALA	· .		_		_	
Biggest lead	10 (18t E-01)	21 (4 th 1:03)				Perio					
	,	(,	Tuttiovers	12	24		1st	2nd	3rd	4th	TOT
Best Scoring Run	8(1 st 5:31)	11(4 th 1:03)	Paint	30	48				15		0.5
Lead Changes	;	3	Second Chance	14	18	BOS	26	15	15	9	65
Times Tied		1	Fast Breaks	8	20	MIA	18	19	0.4	18	86
Time with Lead	23:59	15:29	Bench	8	39	MIA	10	19	31	10	86

st FG%
3PT%
FT%
and FG%
3PT%
FT% 7-17 0-2 4-6 6-17 0.0% 66.7% 35.3% 0-3 7-9 0.0% 77.8% 7-9 11-20 3-4 6-8 8-14 1-4 1-2 rd FG% 3PT% FT% 55.09 75.09 759 57.1% 25.0% 3PT% FT% 50 GM FG% 3PT% FT% 32-68 4-13 18-25 72.0%



Official Basketball Box Score - Final Miami (FL) at Wake Forest 01/29/23 LJVM Coliseum, Winston-Salem 2022-23 Women's Basketball

Officials: Bryan Brunette, Ashley Gloss, Roy Jackson

MIGH	I (FL) - 32		ne	cora: 13	-0 (0-4	,												
				FG	3P	FT	Re	bou	nds	Fo	uls	TP	۸c	то	ет	Blo	cks	+/-
NO.	Name		Min	M-A	M-A	M-A	OR	DR	TOT	PF	FD	11-	AS	10	31	BS	BA	+/
3	Destiny Harden	F	24:25	4-10	0-3	0-0	0	5	5	2	0	8	1	4	0	1	1	-7
21	Lola Pendande	F	20:16	3-4	0-0	6-6	1	4	5	2	4	12	0	2	1	2	0	8
4	Jasmyne Roberts	G	31:27	3-6	0-1	4-4	3	4	7	3	2	10	1	1	0	0	1	1
12	Ja'Leah Williams	G	13:10	0-1	0-0	0-0	0	0	0	2	0	0	1	2	0	0	0	-12
14	Haley Cavinder	G	34:29	3-7	1-3	2-2	1	1	2	3	1	9	2	0	0	0	0	3
13	Lashae Dwyer		20:02	2-3	0-0	0-1	1	2	3	1	2	4	0	3	0	1	0	14
32	Lazaria Spearman		18:04	2-7	0-1	3-4	1	4	5	2	2	7	1	2	0	0	0	-1
5	Karla Erjavec		08:30	0-1	0-1	0-0	1	1	2	0	0	0	0	0	0	0	0	-10
15	Hanna Cavinder		26:30	1-3	0-2	0-0	0	1	1	1	1	2	2	0	0	0	0	1
44	Kyla Oldacre		03:07	0-1	0-0	0-0	0	0	0	0	0	0	0	0	0	1	1	-12
Tear	n						2	2	4			0		0				
Tota	ıls			18-43	1-11	15-17	10	24	34	16	12	52	8	14	1	5	3	-3
													To	echn	ical	Fou	ls::N	ON

Shooti	ng By Pe	riod
1 st FG%	4-9	44.4%
3PT%	1-2	50.0%
FT%	0-0	0%
2 nd FG%	4-11	36.4%
3PT%	0-5	0.0%
FT%	4-4	100%
3rd FG%	5-10	50.0%
3PT%	0-1	0.0%
FT%	5-7	71.4%
4th FG%	5-13	38.5%
3PT%	0-3	0.0%
FT%	6-6	100%
GM FG%	18-43	41.9%
3PT%	1-11	9.1%
FT%	15-17	88.2%

•	. /0	10 17	00.
	D	D-11 D-1-	

wake	Forest - 55		ne	cora: 13	-9 (4-7)	,																							
				FG	3P	FT	Re	Rebounds Fouls		Fouls To		Fouls		Fouls		Foul		Fouls		Fouls		Fouls	TP	AS	то	ет	Blo	cks	+/-
NO.	Name		Min	M-A	M-A	M-A	OR	DR	TOT	PF	FD	11-	AS	10	31	BS	BA	+/-											
20	Olivia Summiel	T	36:21	5-11	4-7	0-0	0	3	3	3	2	14	4	1	2	2	2	5											
25	Demeara Hinds	F	21:59	2-4	0-0	0-2	4	2	6	4	1	4	2	2	0	1	1	15											
2	Kaia Harrison	G	30:41	1-7	0-2	2-2	0	1	1	0	3	4	1	0	1	0	1	-6											
21	Elise Williams	G	33:45	4-10	2-4	3-3	1	3	4	0	3	13	2	3	3	0	0	11											
32	Alexandria Scruggs	G	30:32	4-8	0-3	0-0	2	3	5	3	2	8	1	0	0	0	0	-11											
24	Jewel Spear		33:28	3-13	2-8	2-5	1	1	2	1	5	10	1	0	1	0	1	8											
14	Niyah Becker		02:49	0-1	0-0	0-0	0	0	0	0	0	0	0	0	0	0	0	-4											
0	Alyssa Andrews		10:25	1-1	0-0	0-0	1	0	1	1	0	2	1	0	0	0	0	-3											
Tear	Team 2 2 4 0 2																												
Tota	ils			20-55	8-24	7-12	11	15	26	12	16	55	12	8	7	3	5	3											

Technical Fouls::NONE

Shoot	ing By Pe	oriod
1st FG%		
3PT%	0-5	0.0%
FT%	0-2	0%
2 nd FG%	6-16	37.5%
3PT%	3-9	33.3%
FT%	2-2	100%
3 rd FG%	8-14	57.1%
3PT%	4-7	57.1%
FT%	1-3	33.3%
4 th FG%	4-14	28.6%
3PT%	1-3	33.3%
FT%	4-5	80%
GM FG%	20-55	36.4%
3PT%	8-24	33.3%
FT%	7-12	58.3%

Dead Ball Rebounds: 5, 2

	Miami	Wake	Te				
Biggest lead	5 (1st 7:23) 10 (3rd 4:57)						
Best Scoring Run	10(2 nd 2:21)	12(2 nd 6:55)	5				
Lead Changes	9						
Times Tied	6						
Time with Lead	13:46 22:23						

Points from	Miami	Wake	l	Period by Period Scoring								
Turnovers	6	18			1st	2nd	3rd	4th	TOT			
Paint	28	24		Miami	9	12	15	16				
Second Chance	10	11	,						52			
Fast Breaks	4	0		Wake	14/-1		47	01	40	rr		
Bench	13	12		wake	4	17	21	13	55			

TV/RADIO PHOTO ROSTER



KENZA SALGUES Sr. | G | 5-9 MONTPELLIER, FRANCE (INSEP)



MOULAYNA JOHNSON SIDI BABA Sr. | G/F | 6-1 STOCKHOLM, SWEDEN (Solna Gymnasium)



DESTINY HARDEN
Gr. | F | 6-0
CHICAGO, ILL.
(West Virginia/Morgan Park)



JASMYNE ROBERTS
So. | G | 5-10

JACKSONVILLE, FLA.
(Bishop Kenny)



KARLA ERJAVEC
Gr. | G | 5-10
ZAGREB, CROATIA
(Wyoming/Sport Gymnasium)



JA'LEAH WILLIAMS
So. | G | 5-9
POMPANO BEACH, FLA.
(Blanche Ely)



LASHAE DWYER
So. | G | 5-6
TORONTO, CANADA
(The Webb School)



HALEY CAVINDER
Sr. | G | 5-6
GILBERT, ARIZ.
(Fresno State/Gilbert)



HANNA CAVINDER
Sr. | G | 5-6
GILBERT, ARIZ.
(Fresno State/Gilbert)



LOLA PENDANDE Sr. | F | 6-4 ALMERIA, SPAIN (Utah/Ribet Academy)



CHISO OKAFOR Fr. | F | 6-1 MATARÓ, SPAIN (IES Llavaneres)



LAZARIA SPEARMAN Fr. | F | 6-4 DACULA, GA. (Dacula)



LATASHA LATTIMORE So. | F | 6-4 TORONTO, CANADA (Texas/Royal Crown Academic)



KYLA OLDACRE Fr. | C | 6-6 MASON, OHIO (Randolph Mason)



KATIE MEIER HEAD COACH 18TH SEASON



FITZROY ANTHONY
ASSOCIATE HEAD COACH
EIGHTH SEASON



SHENISE JOHNSON ASSISTANT COACH SECOND SEASON



JOSH PETERSEN ASSISTANT COACH FIRST SEASON