WOMEN'S BASKETBALL

2022-23 GAME NOTES







@ClemsonWBB

NO. 7 VIRGINIA TECH

11-1. 1-1 ACC



CLEMSON TGERS

9-4, 0-1 ACC

Head Coach: Kenny Brooks (James Madison, 1992) Record at VT: 135-70 (7th season) Career Record: 472-192 (21st season) Record vs. opponent at VT: 6-3 Head Coach: Amanda Butler (Florida, 1995) Record at Clemson: 59-75 (5th season) Career Record: 289-234 (17th season)

Record vs. VT: 2-4

GAME 13 • NO. 7 VIRGINIA TECH at CLEMSON • DEC. 29, 2022 • 6 P.M. • LITTLEJOHN COLISEUM

	VIRGINIA TECH'S LAST STARTING FIVE							
Virginia Tech Hokies Ht. Yr. Hometown PPG RPG						Other		
G	5	Georgia Amoore	5-6	Jr.	Victoria, Australia	12.5	3.0	Recorded triple-double vs. Nebraska
G	23	Kayana Traylor	5-9	Sr.	Martinsville, Ind.	13.0	4.0	VT career high 22 points at High Point
G	22	Cayla King	6-0	Sr.	Greensboro, N.C.	9.3	2.7	Fifth all-time at VT in 3FG (178)
F	13	Taylor Soule	5-11	Gr.	West Lebanon, N.H.	11.6	5.6	VT career high 24 points at High Point
С	33	Elizabeth Kitley	6-6	Sr.	Summerfield, N.C.	19.1	11.6	Had seven assists (career best) at HPU

THE SERIES WITH CLEMSON

- VT is 15-13 all-time against Clemson and 13-7 in ACC play. On the road, VT is 6-6.
- The last matchup came on March 3, 2022 in the second round of the ACC Tournament, an 82-60 victory for the Hokies. Aisha Sheppard (20), Elizabeth Kitley (19), Kayana Traylor (16) and Georgia Amoore (15) were all in double figures for Tech.

A WIN WOULD...

- Move the Hokies to 2-1 in ACC play.
- Be Tech's second consecutive ACC road victory.
- Be Tech's fourth road victory of the 2022-23 season.

A HISTORIC TRIP TO HIGH POINT

- In Tech's last game, Elizabeth Kitley (25), Taylor Soule (24) and Kayana Traylor (22) each recorded 20 or more points. It was the first time in program history that feat had been accomplished.
- For Soule and Traylor, their point totals were VT career highs and season highs.
- Kitley had seven assists in the game, marking a career-high for her.

ACC WOMEN'S BASKETBALL CONTINUES TO HOLD THREE SPOTS IN AP TOP 10

- Perhaps the best conference in WBB, the ACC has three teams in the top 10.
- VT is seventh, Notre Dame is fifth and NC State is sixth. The other ranked team is UNC (13).
- The Hokies have two dates on the calendar with both UNC and NC State upcoming.

KITLEY CLEANS UP THE GLASS

- Kitley recorded 20 rebounds against Notre Dame the second time in her career that she has accomplished the feat. She shares the program record for rebounds in a single game with 21 (Jan. 17, 2021 vs. Wake Forest).
- She is the only ACC WBB athlete to secure 20+ rebounds this season.
- The senior center leads the ACC at 12.0 rebounds per game. Through two league games she is averaging 16.0 rebounds.

GAME 13

TELEVISION

RSN (Evan Lepler & Fallon Stokes)

RADIO

VT Sports Network & 100.7 (Evan Hughes)

LIVE STATS

stats.hokiesports.com

2022-23 SCHEDULE

RECORD	11-1
ACC	1-1
NON-CONFERENCE	10-0
HOME	6-1
AWAY	3-0
NEUTRAL	2-0

Date	Opponent	TV	TIME
N7	Mount St. Mary's	ACCNX	W, 101-45
N11	Bucknell	ACCNX	W, 67-41
N14	USC Upstate	ACCNX	W, 79-24
N21	Kentucky [^]	FloHoops	W, 82-74
N23	Missouri^	FloHoops	W, 73-57
N27	Longwood	ACCNX	W, 89-28
D1	Nebraska	ACCN	W, 85-54
D4	at Tennessee	ESPN2	W, 59-56
D7	at Boston College*	ACCN	W, 73-58
D11	UNC Asheville	ACCNX	W, 86-48
D18	No. 5 Notre Dame*	ACCN	L, 52-63
D21	at High Point	ESPN+	W, 86-66
D29	at Clemson*	RSN	6 PM
J1	No. 13 North Carolina*	ACCN	4 PM
J5	Virginia*	RSN	7 PM
J8	at Miami*	RSN	1 PM
J12	Louisville*	ACCNX	7 PM
J19	at Pitt*	ACCNX	6 PM
J22	Wake Forest*	RSN	1 PM
J26	at Duke*	ACCN	8 PM
J29	at Virginia*	ACCN	6 PM
F2	Syracuse*	ACCNX	7 PM
F6	at NC State*	ESPN2	6 PM
F12	Florida State*	ACCN	2 PM
F16	Duke*	ACCNX	7 PM
F19	NC State*	ESPN2	4 PM
F23	at North Carolina*	RSN	8 PM
F26	at Georgia Tech*	ACCN	4 PM
M1-5	ACC Tournament#	TBD	TBD

All times Eastern

Denotes ACC contests (*)

Denotes Pink Flamingo Championship (^)
Denotes ACC Tourney in Greensboro, NC (#)

FOLLOW THE HOKIES









@HOKIESWBB

OUICK FACTS

THE BASICS

University Name: Virginia Tech Location: Blacksburg, Va. Founded: 1872 Enrollment: 36,000+ President: Dr. Timothy Sands Director of Athletics: Whit Babcock Nickname: Hokies Mascot: Hokie Bird Colors: Chicago Maroon and Burnt Orange Affiliation: NCAA Division I Conference: Atlantic Coast

FACILITY FACTS

CASSELL COLISEUM Capacity: 8,925 Record in Arena: 452-210 (.683)

TEAM INFORMATION

2021-22 Record: 23-10 Home/Away/Neutral: 12-2/8-5/3-3 Conference Record: 13-5 Home/Away: 8-1/5-4 Conference Finish: T-3 Conference Tournament: Lost in semifinals Starters Returning/Lost: 3/2 Letterwinners Returning/Lost: 5/5 Newcomers: 6

Total seasons: 46
First season: 1976/77
All-Time Record: 757-616
All-Time ACC Record: 92-188
All-Time ACC Tournament Record: 9-18
ACC Championship Game Appearances: 0
NCAA Tournament Appearances (Last): 10 (2022)
All-Time NCAA Record: 9-11



MEDIA INFORMATION

CREDENTIALS

Outlets interested in obtaining credentials to cover Virginia Tech women's basketball home games must apply for credentials via email to the program's SID Carter Brown at cart315@vt.edu

INTERVIEW POLICY

Gamedays: Head Coach Kenny Brooks and selected student-athletes will be available to the media after the game and following a 10-minute cooling off period. For home games, interviews with Coach Brooks and student-athletes will be conducted inperson in the Cassell Coliseum Media Center.

Non-Gamedays: All interview requests for members of the program need to be arranged through the Virginia Tech Creative Communications Office - contact Carter W. Brown (c: 804-551-0457; e: cart315@vt.edu). Coaches should not be contacted directly under any circumstances. Student-athletes may be solicited for NIL opportunities only.



2022-23 VIRGINIA TECH NUMERICAL ROSTER

No.	Name	CI.	Pos.	Ht.	Hometown	High School/Previous School
1	Carleigh Wenzel	Fr.	G	6-0	San Antonio, Texas	Antonian College Prep
3	Chloe Brooks	r-Sr.	G	5-10	Harrisonburg,Va.	Spotswood
5	Georgia Amoore	Jr.	G	5-6	Ballarat, Victoria, Australia	Loretto College Ballarat (Ballarat Rush)
10	Charlise Dunn	Fr.	G	6-2	Victoria, Australia	Lake Ginninderra
11	D'asia Gregg	Sr.	F	6-2	Florence, S.C.	Wilson (Georgia Tech/Gulf Coast State)
13	Taylor Soule	Gr.	F	5-11	W. Lebanon, N.H.	Kimball Union Academy/Boston College
14	Maddie Vejsicky	Fr.	G	6-0	Newark, Ohio	Newark
15	Ashley Owusu	Sr.	G	6-0	Woodbridge, Va.	Paul VI/Maryland
22	Cayla King	Sr.	G	6-0	Greensboro, N.C.	Northwest Guilford
23	Kayana Traylor	Sr.	G	5-9	Martinsville, Ind.	Martinsville/Purdue
32	Clara Ford	Gr.	С	6-3	Vienna, Va.	George C. Marshall/Boston College
33	Elizabeth Kitley	Sr.	С	6-6	Summerfield, N.C.	Northwest Guilford
35	Taylor Geiman	Sr.	G/F	6-0	Hanover, Pa.	South Western

COACHING & SUPPORT STAFF

Head Coach: Kenny Brooks (James Madison, 1992)

Record at VT: 127-69 (7th Year) Overall Record: 464-191 (21st Year) Assistant Coach: Lindsey Hicks (3rd Year) Assistant Coach: Radvile Autukaite (1st Year) Strength & Conditioning: Greg Werner (7th Year)

Athletic Trainer: Erin Cash (7th Year) Chief of Staff: Tim Clark (7th Year)

Video Coordinator: Chase Sanchez (2nd Year) Director of Player Personnel: Will Sims (1st Year) Coordinator of S-A Engagement: Maddie Bailey (1st Year)

Operations Assistant: Kendall Dillard (1st Year)

PRONUNCIATION GUIDE

Georgia AMOORE	Aye-more
D'ASIA Gregg	Dee-asia
KAYANA Traylor	Kay-on-nuh Tray-lor
Taylor GEIMAN	Guy-man
Ashley OWUSU	Oh-woo-sue
Taylor SOULE	Soul
Carleigh WENZEL	When-zill
Maddie VEJSICKY	Veh-sick-y
CHARLISE Dunn	Shar-lease

ROSTER BY CLASS					
Freshmen (3)	Sophomores (0)	Juniors (1)	Seniors (8)		
Charlise Dunn		Georgia Amoore	Chloe Brooks*^		
Maddie Vejsicky			Clara Ford [^]		
Carleigh Wenzel			Taylor Geiman		
			D'asia Gregg		
			Cayla King		
			Elizabeth Kitley		
			Ashley Owusu		
			Taylor Soule [^]		
			Kayana Traylor		

^{*} denotes a redshirt

[^] denotes a graduate student

7

Tech's AP Poll ranking this week, the fifth consecutive week inside the top 10.

1,639

Center Elizabeth Kitley became the sixth player in program history to record 1,600 career points. She is nine points away from reaching the top five and 245 away from overtaking former teammate Aisha Sheppard for first all-time at VT.



VT has six athletes who average 10 or more points per game: Kitley (18.5), Traylor (13.0), Amoore (12.5), Soule (11.6) and Owusu (10.4).

26.5

Tech's scoring margin (26.5) ranks eighth nationally. The Hokies have won seven games by 20 or more points this season.

LOOKING BACK AT LAST SEASON...

- The Hokies set numerous program records this season including: most ACC wins in a single season, most wins by 10+ in ACC play, most wins by 20+ in ACC play, most road wins in ACC play and most victories over ranked opponents in a single season with four. The 102 points scored at Syracuse was the most in program history in an ACC contest, as was the 49-point margin in the game.
- Eleven of the Hokies' 13 ACC victories were by double digits. The lone exceptions were a five-point victory over No. 23 UNC and a seven-point win over Miami.

WHEN THE HOKIES HIT THE CENTURY MARK

- VT scored 101 points to open the season, the 13th game in program history that the team scored 100 or more.
- Six of those occcasions came in the team's first game of the season.
- Tech has topped 100 points in the following seasons: 1980, 1982, 1983 (twice), 1984, 1986, 1993, 1996, 2004, 2007, 2019, 2021, 2022.
- Tech has now scored 100+ three times in the Kenny Brooks era, including on two opening nights: 2019 and 2022.

STINGY ON DEFENSE

- So far, the most points that VT has surrendered in a game has been 74. Through 12 contests, Tech's opponents are averaging 51.2 points. Tech is seventh in the nation in that category.
- Opponents are shooting 35.3% from the field and just 24.9% from beyond the arc against the Hokies.
- VT's foes have turned the ball over a combined 207 times, while Tech has committed just 148.
- USC Upstate was held to 24 points, the fewest for any opponent in program history. Longwood scored just 28.

MISCELLANEOUS NOTES SURROUNDING THE PROGRAM

- VT WBB's best start to a season was 18-0 in 1998-99 under Bonnie Hendrickson
- Nine different ACC WBB athletes have won ACC POY backto-back (Kitley would be 10)
- WBCA Academic Top 25 in 2022 for the first time ever (3.61 GPA)
- Finished ninth in the NET in 2022 (program record).
- Coach Brooks has coached two of the top 3-point shooters in NCAA WBB history: Aisha Sheppard's 402 3FG are ninthmost all-time and Dawn Evans (JMU) is T16 with 387.
- VT's 26 points in OT vs. NC State is an NCAA record for an OT period (Jan. 28, 2021).

KITLEY'S HISTORIC PERFORMANCE IN THE NCAA TOURNAMENT

- Kitley's 42 points vs FGCU are the fourth-most ever in an opening weekend game and the second-most in a first round game (43 from Barbara Kennedy of Clemson in 1982).
- Kitley's 16 made FG are the third-most in an opening weekend game.

MORE ON TECH IN THE NON-CONFERENCE

- Since his arrival in 2016, Coach Brooks has owned the non-conference portion of the schedule, accumulating an 86-17 record.
- He has reached the ACC season unbeaten in the non-conference five times at VT.
- VT is 13-6 against schools from the other Power Five conferences during his tenure, including an impressive 8-2 mark vs. the Big Ten, 4-2 vs. the SEC and a 1-2 record vs. the Big 12. He is yet to face a squad from the Pac 12.
- This season the Hokies went 4-0 against P5 squads outside of the ACC, with an 82-74 win over Kentucky, a 73-57 win over Missouri, an 85-54 victory against Nebraska in the ACC/Big Ten Challenge and a 59-56 win at Tennesse.

SCHEDULE NOTE

- Tech just completed a stretch of four of five games against Power Five competition in the non-conference portion of the schedule, a rarity when looking at past VT slates.
- The last time that VT did that in the non-conference portion of the season was 2003-04 when they played five of six: Virginia, lowa State, Mississippi State, at Alabama and Maryland. The Hokies won all of those contests that season, just as they went through this stretch in 2022 unscathed.

VIRGINIA TECH VERSUS THE BIG SOUTH CONFERENCE

- VT matched up against four teams from the Big South this season: USC Upstate, Longwood, UNC Asheville and High Point.
- The Hokies set a program record for points allowed in a single contest at 24 against the Spartans. Longwood managed just 28 points.
- The average margin of victory was 43.5 points.

BROOKS LEADS A VETERAN GROUP

- The Hokies' roster features nine athletes who have played collegiate basketball for four or more seasons. That is the most in the ACC. Duke ranks second with eight while Miami has seven.
- Tech's roster boasted 757 games played (465 starts), 17,667 minutes played and 6,993 points scored heading into opening tip on November 7.

BROOKS CEMENTS HIS PLACE IN HISTORY

- Brooks' 6-0 mark in the ACC/Big Ten Challenge is tied for the second-longest streak to begin a tenure. Muffet McGraw (6) and Brenda Frese (7) are the only coaches with a longer streak.
- With The Challenge ending, VT concluded The Challenge on a seven-game streak overall in the competition, which is the second-longest of any ACC squad. FSU closed the Challenge on a 10-game winning streak.

AMOORE'S HISTORIC NIGHT AT CASSELL

- Against Nebraska on December 1, PG Georgia Amoore recorded the first tripledouble in program history.
- The junior guard produced 24 points, 10 rebounds and 11 assists, with each figure representing a career-high as the Hokies earned a 31-point victory in the ACC/Big Ten Challenge.

KITLEY CONTINUES STELLAR PLAY

- Senior center Elizabeth Kitley won the ACC's Player of the Year a season ago after averaging 18.9 points, 9.8 rebounds, 2.4 blocks and shooting 55% from the field.
- So far in 2022-23 she is averaging 19.1 points, 11.6 boards, 2.4 blocks and she is shooting 54.5% from the floor.
- She leads the conference with nine double-doubles and is the only ACC WBB athlete to record a 20-rebound game.
- This season her preseason acccolades include: AP All-American, Lisa Leslie Award Watch List, ACC Player of the Year, Naismith Trophy Women's Watch List, Wooden Award Watch List and Wade Trophy Watch List.



STANDINGS (DEC. 26)

	TEAM	ACC	PCT	OVERALL
1.	Duke	1-0	1.000	11-1
2.	NC State	1-0	1.000	11-1
3.	Notre Dame	1-0	1.000	10-1
4.	Florida State	1-0	1.000	12-2
5.	Syracuse	1-0	1.000	10-2
6.	Louisville	1-0	1.000	10-4
7.	Virginia	1-1	.500	12-1
8.	Virginia Tech	1-1	.500	11-1
9.	Boston College	1-1	.500	11-4
10.	North Carolina	0-0	.000	9-2
11.	Georgia Tech	0-1	.000	9-3
12.	Clemson	0-1	.000	9-4
13.	Miami	0-1	.000	7-5
14.	Pitt	0-1	.000	7-5
15.	Wake Forest	0-5	.000	9-4

PREDICTED ORDER OF FINISH

	TEAM (FIRST-PLACE VOTES)	POINTS
1.	Louisville (31)	1068
2.	Virginia Tech (17)	984
3.	NC State (8)	963
3.	Notre Dame (4)	942
5.	North Carolina	895
6.	Miami	674
7.	Duke	627
8.	Georgia Tech	623
9.	Florida State	553
10.	Syracuse	379
11.	Virginia	303
12.	Clemson	275
13.	Boston College	271
14.	Wake Forest	256
15.	Pitt	187

PRESEASON ALL-ACC TEAM

Ten-member Team

Elizabeth Kitley (49), Virginia Tech Hailey Van Lith (7), Louisville Olivia Miles (3), Notre Dame Deja Kelly, North Carolina Diamond Johnson, NC State Jakia Brown-Turner, NC State Jewel Spear, Wake Forest Ashley Owusu, Virginia Tech Morgan Jones (1), Louisville Taylor Soule, Virginia Tech

PRESEASON ACC PLAYER OF THE YEAR

Elizabeth Kitley, Virginia Tech

NEWCOMER WATCH LIST

Ashley Owusu, Virginia Tech Saniya Rivers, NC State Dyaisha Fair, Syracuse Ta'Niya Latson, Florida State (tie) Haley Cavinder, Miami (tie) Ruby Whitehorn, Clemson



KITLEY A DOUBLE-DOUBLE MACHINE

- Elizabeth Kitley's 43 total double-doubles (98 GP) rank second in school history behind only Regan Magarity who tallied 55 in 132 games.
- Kitley led the ACC with 15 double-doubles last season.
- She has nine already this season in 11 games played.

TRENDS FOR THE HOKIES

- VT is 11-1 with one or more student-athletes scoring in double figures.
- VT is 11-1 with two or more student-athletes scoring in double figures.
- VT is 9-0 with three or more student-athletes scoring in double figures.
- VT is 6-0 with four or more student-athletes scoring in double figures.
- VT is 4-0 with five or more student-athletes scoring in double figures.
- VT is 1-0 with six or more student-athletes scoring in double figures.

HOKIES BOAST FOUR 1,000-POINT SCORERS

 The Hokies have four athletes that have already scored 1,000 or more collegiate points prior to the start of the 2022-23 season, one of just a few teams in the nation that can assert that. In order those athletes are: Taylor Soule (1,536), Elizabeth Kitley (1,428), Ashley Owusu (1,295) and Kayana Traylor (1,126).

SPECIALTY STATS ON CENTER ELIZABETH KITLEY

- Tech is 23-7 when Kitley scores 20+
- Tech is 3-2 when Kitley scores 30+
- Tech is 39-8 when Kitley records 10+ rebounds
- Tech is 36-7 when Kitley records a double-double
- Tech is 44-22 when Kitley shoots 10+ FGs
- Tech is 26-15 when Kitey shoots 5+ FTs
- Kitley was also honored with the Kay Yow Scholar Athlete of the Year Award in 2022 recognizing the top upperclassman student-athlete.
- She owns the program record for 30-point games with four in her career.

NUMEROUS ATHLETES EARN PRESEASON ACCOLADES

- Elizabeth Kitley ACC Preseason Player of the Year, Preseason All-ACC Team, Lisa Leslie Award Watch List, Preseason All-American, Naismith Trophy Women's Watch List
- Ashley Owusu Preseason All-ACC Team, ACC Newcomer Watch List, Ann Meyers Drysale Award Watch List, Naismith Trophy Women's Watch List
- Taylor Soule Preseason All-ACC Team, Cheryl Miller Award Watch List

VT is one of nine schools that has an athlete at three or more positions on the Watch List for that spot on the floor. Duke, Indiana and Stanford are also on three, South Carolina and UConn each covered four positions and Louisville, Tennessee and Texas had an athlete featured at each position.

PROFICIENT AT THE LONG BALL

- VT owns a 224-game streak making a 3-point FG. The streak began on December 30, 2015 vs. Furman. It is the longest in program histroy since 3FG began in 1987.
- Tech's second-best streak was 87 straight contests (January 14, 1989 January 25, 1992).

TRAYLOR BECOMES THIRD HOKIE TO SCORE 100 CAREER 3FGs

 Kayana Traylor made the 100th 3FG of her career in VT's win at Boston College (Dec. 6). She joined Cayla King (178) and Georgia Amoore (151) who have each eclipsed that mark and are among the leaders in that category in program history.

VT ALL-TIME SCORING LEADERS	POINTS	YEARS
Aisha Sheppard	1,883	17-22
Renee Dennis	1,791	83-87
Tere Williams	1,750	97-01
Regan Magarity	1,651	14-19
leva Kublina	1,647	00-04
Elizabeth Kitley	1,639	2019-
Jenny Root	1,582	91-95
Christi Osborne	1,500	91-95
Amy Wetzel	1,444	96-01
Vanessa Panousis	1,379	13-17
VT ALL-TIME REBOUND LEADERS	REB	YEARS
Regan Magarity	1,290	14-19
Elizabeth Kitley	939	2019-
Tere Williams	855	97-01
leva Kublina	845	00-04
Jenny Root	815	91-95
VT ALL-TIME BLOCK LEADERS	BLOCKS	YEARS
Ieva Kublina	256	00-04
Elizabeth Kitley	216	2019-
Susan Walvius	204	82-86
VT COACHES MOST WINS	WINS	LOSSES
Carol Alfano	278	262
Bonnie Hendrickson	158	62
Kenny Brooks	135	70
Beth Dunkenberger	110	104
Dennis Wolff	61	93
Carolyn Owen	8	16
John Wetzel	7	9
BROOKS' HOKIES	2022-23	AT VT
When scoring 49 or less When scoring 50-59	0-0 1-1	0-6 6-23
When scoring 60-69	1-0	27-25
When scoring 70-79	3-0	49-13
When scoring 80-89	5-0	38-3
When scoring 90-99	0-0	12-0
When scoring 100+	1-0	3-0
BROOKS BY SITUATION	2022-23	AT VT
vs. ranked opp	0-1	8-32
Day games	5-1	63-41
Night games (tip 5 p.m.)	6-0	72-29
In November In December	6-0 5-1	40-4 35-7
	0-0	19-26
In January In February	0-0	25-19
In March	0-0	17-12
On Monday	3-0	8-0
On Tuesday	0-0	11-2
On Wednesday	3-0	14-3
On Thursday	1-0	38-24
On Friday	1-0	14-5
On Saturday	0-0	9-5
On Sunday	2-1	40-29
White uniforms	4-0	67-18
Maroon script uniforms	2-0	2-0
Maroon uniforms	2-0	25-23
Orange uniforms	0-0	16-6
Black uniforms	1-0	14-17
Retro White uniforms	1-1	4-4
Gray uniforms	1-0	6-0

SCORING NOTES ON THE HOKIES' PROGRAM

- In the ACC era, VT WBB has scored 90 or more points on 23 occasions, winning each time. Kenny Brooks has been the head coach for 16 of those games.
- Brooks has had at least one such game in each of his seven seasons in Blacksburg, including four each during the 2017-18 and 2018-19 seasons.

TECH ENTERS 22-23 WITH EXPECTATIONS

- Tech was ranked 13th in the preseason AP Poll, the highest preseason position in program history. The 13 mark is the highest that the program has achieved since the 1999 season. That season, Tech achieved its highest ever ranking in the AP Poll, ninth.
- The Hokies placed three athlete's on the ACC's preseason All-Conference Team: Elizabeth Kitley, Ashley Owusu and Taylor Soule. They became the first program since Notre Dame in 2018 to place three or more on the preseason team.
- VT was selected to finish second in the conference, the program's highest predicted finish since joining the ACC in 2004. Last season VT was picked fourth and finished tied for third.
- Kitley was chosen as the preseason Player of the Year after winning the award last season. Nine women have women the award twice and on each occasion they did so in consecutive seasons.

CHASING HISTORY IN THE BIG DANCE

After making the program's first appearance in the NCAA
 Tournament since 2006 in 2021, the Hokies also made
 last year's field. A third consecutive trip would be just
 the second time in VT history that the program has gone
 three seasons in a row following a four-year strecth from
 2003-06.

CAYLA THE KING OF THE LONG BALL

- Senior G Cayla King scored 60 3-pointers last season and upped her scoring average to 8.7 points per game.
- For her career, 178 of her 198 made field goals have come from beyond the arc (89.6%) where she shoots better than 38%.
- VT is 17-1 when King scores 10+ points. The lone loss came by two points to No. 2 NC State (Jan. 24, 2021).

GREGG'S IMPACT OFF THE BENCH

- Forward D'asia Gregg has steadily seen her role grow in her time at VT.
- VT is 17-4 when Gregg plays 20+ minutes.
- VT is 16-5 when Gregg grabs 5+ rebounds.
- VT is 10-3 when Gregg scores 6+ points.
- Gregg has scored in double figures twice this season.

JUNIOR TAYLOR GEIMAN BACK ON THE FLOOR FOR BROOKS AND CO.

- Hanover, Pennsylvania native Taylor Geiman has played in just 32 career games in three seasons, suffering seasonending knee injuries in both of her first two seasons in Blacksburg.
- Back healthy, the G/F is poised to make an impact once again on the court for the Hokies.

- Praised as a 'Swiss Army' knife by Coach Brooks, Geiman can play nearly any poistion on the floor.
- She played in 13 contests averaging 7.9 minutes. in 2021-22. Geiman connected on a 3-point FG in the win over No. 15 Duke and came off the bench to make a 3FG against NC State in the ACC Tournament.

KITLEY'S STAT LINE IN 2021-22 IMPRESSIVE

- Only four WBB athletes registered a stat line of 18.1 ppg.,
 9.8 rebounds, .551 FG% while registering 77 or more blocks last season. VT center Elizbeth Kitley was one of them.
- The other three were Yale's Camila Emsbo, South Carolina's Aliyah Boston and Jackson State's Amesha Williams-Holiday.
- Kitley recorded 237 FGs last season, a program record.
 That figure ranks 10th amongst athletes returning for the 2022-23 season.

VT LOOKING TO CAPITALIZE FROM THE CHARITY STRIPE

- Tech's roster features three of the top seven athletes in terms of FT attempts in the ACC last season.
- Taylor Soule led the conference with 180 attempts (.683), Elizabeth Kitley was third with 145 (.724) and Kayana Traylor was seventh (.816).

THE GREENSBORO GIRLS

- Cayla King and Elizabeth Kitley are great friends, growing up in the Greensboro, North Carolina area and competing together in high school winning two state titles with Northwest Guildford.
- At VT, the duo has competed in 97 games together, with the Hokies going 68-29 in those contests.
- King has scored more than Kitley seven times with the Hokies going 6-1 in those contests. The lone loss came vs. No. 11 Tennessee 64-58 on Dec. 5, 2021.
- In the three games in which the two have scored the same amount, VT is 1-2.
- In the 87 games that Kitley has outscored King VT is 61-26.
- The most points that the duo has scored is 51 (Nov. 7, 2022 101-45 win over Mount St. Mary's)
- The fewest points that the duo has scored is 2 (Feb. 6, 2020 71-59 loss to No. 7 NC State)
- When they combine to score 0-9 VT is 4-5
- When they combine to score 10-19 VT is 16-11
- When they combine to score 20-29 VT is 25-11
- When they combine to score 30-39 VT is 19-0
- When they combine to score 40-49 VT is 3-2
- When they combine to score 50+ VT is 1-0

THE HOKIES IN THE NATIONAL POLLS

ASSOCIATED PRESS POLL

Rank	School	Record	Trend
1	South Carolina (2	8) 12-0	
2	Stanford	13-1	-
3	Ohio State	13-0	-
4	Indiana	12-0	
5	Notre Dame	10-1	
6	NC State	11-1	+1
7	Virginia Tech	11-1	+1
8	UConn	9-2	+1
9	LSU	12-0	+1
10	UCLA	12-1	+1
11	Utah	12-0	+1
12	lowa	10-3	+1
13	North Carolina	9-2	<u>-7</u>
14	Michigan	11-1	+5
15	Iowa State	8-2	-1
16	Maryland	10-3	-1
17	Oregon	10-2	-1
18	Arizona	10-1	
19	Gonzaga	12-2	+3
20	Oklahoma	10-1	+3
21	Creighton	8-3	
22	Kansas	10-1	-2
23	Baylor	9-3	+1
24	Arkansas	13-2	-7
25	St. John's	12-0	-

USA TODAY COACHES' POLL

8 NC State 9-1 - 9 UConn 7-2 -3 10 LSU 9-0 +1 11 Iowa 9-0 +2 12 Iowa State 8-3 -4 13 Utah 7-2 +1 14 UCLA 9-1 +1 15 Oregon 7-1 +2 16 Creighton 8-1 +2 17 Arizona 7-1 -5 18 Baylor 7-2 +1 19 Maryland 9-3 +2 20 Oklahoma 8-1 -	Decen	nber 27		
2 Stanford 10-1 - 3 Ohio State 10-0 - 4 Indiana 10-0 - 5 Notre Dame 8-1 - 6 Virginia Tech 10-0 +1 7 North Carolina 8-1 +1 8 NC State 9-1 - 9 UConn 7-2 -3 10 LSU 9-0 +1 11 Iowa 9-0 +2 12 Iowa State 8-3 -4 13 Utah 7-2 +1 14 UCLA 9-1 +1 15 Oregon 7-1 +2 16 Creighton 8-1 +2 17 Arizona 7-1 -5 18 Baylor 7-2 +1 19 Maryland 9-3 +2 20 Oklahoma 8-1 - 21 Michigan 9-1 -5 22 Arkansas 12-0 - 23 Gonzaga 9-2 - 24 Kansas 9-0 +2	Rank	School	Record	Trend
3 Ohio State 10-0 - 4 Indiana 10-0 - 5 Notre Dame 8-1 - 6 Virginia Tech 10-0 +1 7 North Carolina 8-1 +1 8 NC State 9-1 - 9 UConn 7-2 -3 10 LSU 9-0 +1 11 Iowa 9-0 +2 12 Iowa State 8-3 -4 13 Utah 7-2 +1 14 UCLA 9-1 +1 15 Oregon 7-1 +2 16 Creighton 8-1 +2 17 Arizona 7-1 -5 18 Baylor 7-2 +1 19 Maryland 9-3 +2 20 Oklahoma 8-1 - 21 Michigan 9-1 -5 22 Arkans	1	South Carolina (32	2) 9-0	
4 Indiana 10-0 - 5 Notre Dame 8-1 - 6 Virginia Tech 10-0 +1 7 North Carolina 8-1 +1 8 NC State 9-1 - 9 UConn 7-2 -3 10 LSU 9-0 +1 11 Iowa 9-0 +2 12 Iowa State 8-3 -4 13 Utah 7-2 +1 14 UCLA 9-1 +1 15 Oregon 7-1 +2 16 Creighton 8-1 +2 17 Arizona 7-1 -5 18 Baylor 7-2 +1 19 Maryland 9-3 +2 20 Oklahoma 8-1 - 21 Michigan 9-1 -5 22 Arkansas 12-0 - 23 Gonzaga	2	Stanford	10-1	_
5 Notre Dame 8-1 - 6 Virginia Tech 10-0 +1 7 North Carolina 8-1 +1 8 NC State 9-1 - 9 UConn 7-2 -3 10 LSU 9-0 +1 11 lowa 9-0 +2 12 lowa State 8-3 -4 13 Utah 7-2 +1 14 UCLA 9-1 +1 15 Oregon 7-1 +2 16 Creighton 8-1 +2 17 Arizona 7-1 -5 18 Baylor 7-2 +1 19 Maryland 9-3 +2 20 Oklahoma 8-1 - 21 Michigan 9-1 -5 22 Arkansas 12-0 - 23 Gonzaga 9-2 - 24 Kansas<	3	Ohio State	10-0	
6 Virginia Tech 10-0 +1 7 North Carolina 8-1 +1 8 NC State 9-1 9 UConn 7-2 -3 10 LSU 9-0 +1 11 Iowa 9-0 +2 12 Iowa State 8-3 -4 13 Utah 7-2 +1 14 UCLA 9-1 +1 15 Oregon 7-1 +2 16 Creighton 8-1 +2 17 Arizona 7-1 -5 18 Baylor 7-2 +1 19 Maryland 9-3 +2 20 Oklahoma 8-1 - 21 Michigan 9-1 -5 22 Arkansas 12-0 - 23 Gonzaga 9-2 - 24 Kansas 9-0 +2	4	Indiana	10-0	
7 North Carolina 8-1 +1 8 NC State 9-1 9 UConn 7-2 -3 10 LSU 9-0 +1 11 Iowa 9-0 +2 12 Iowa State 8-3 -4 13 Utah 7-2 +1 14 UCLA 9-1 +1 15 Oregon 7-1 +2 16 Creighton 8-1 +2 17 Arizona 7-1 -5 18 Baylor 7-2 +1 19 Maryland 9-3 +2 20 Oklahoma 8-1 - 21 Michigan 9-1 -5 22 Arkansas 12-0 - 23 Gonzaga 9-2 - 24 Kansas 9-0 +2	5	Notre Dame	8-1	
8 NC State 9-1 - 9 UConn 7-2 -3 10 LSU 9-0 +1 11 Iowa 9-0 +2 12 Iowa State 8-3 -4 13 Utah 7-2 +1 14 UCLA 9-1 +1 15 Oregon 7-1 +2 16 Creighton 8-1 +2 17 Arizona 7-1 -5 18 Baylor 7-2 +1 19 Maryland 9-3 +2 20 Oklahoma 8-1 - 20 Oklahoma 8-1 - 21 Michigan 9-1 -5 22 Arkansas 12-0 - 23 Gonzaga 9-2 - 24 Kansas 9-0 +2	6	Virginia Tech	10-0	+1
9 UConn 7-2 -3 10 LSU 9-0 +1 11 Iowa 9-0 +2 12 Iowa State 8-3 -4 13 Utah 7-2 +1 14 UCLA 9-1 +1 15 Oregon 7-1 +2 16 Creighton 8-1 +2 17 Arizona 7-1 -5 18 Baylor 7-2 +1 19 Maryland 9-3 +2 20 Oklahoma 8-1 - 20 Oklahoma 8-1 - 21 Michigan 9-1 -5 22 Arkansas 12-0 - 23 Gonzaga 9-2 - 24 Kansas 9-0 +2	7	North Carolina	8-1	+1
10 LSU 9-0 +1 11 lowa 9-0 +2 12 lowa State 8-3 -4 13 Utah 7-2 +1 14 UCLA 9-1 +1 15 Oregon 7-1 +2 16 Creighton 8-1 +2 17 Arizona 7-1 -5 18 Baylor 7-2 +1 19 Maryland 9-3 +2 20 Oklahoma 8-1 - 21 Michigan 9-1 -5 22 Arkansas 12-0 - 23 Gonzaga 9-2 - 24 Kansas 9-0 +2	8	NC State	9-1	-
11 Iowa 9-0 +2 12 Iowa State 8-3 -4 13 Utah 7-2 +1 14 UCLA 9-1 +1 15 Oregon 7-1 +2 16 Creighton 8-1 +2 17 Arizona 7-1 -5 18 Baylor 7-2 +1 19 Maryland 9-3 +2 20 Oklahoma 8-1 - 21 Michigan 9-1 -5 22 Arkansas 12-0 - 23 Gonzaga 9-2 - 24 Kansas 9-0 +2	9	UConn	7-2	-3
12 Iowa State 8-3 -4 13 Utah 7-2 +1 14 UCLA 9-1 +1 15 Oregon 7-1 +2 16 Creighton 8-1 +2 17 Arizona 7-1 -5 18 Baylor 7-2 +1 19 Maryland 9-3 +2 20 Oklahoma 8-1 - 21 Michigan 9-1 -5 22 Arkansas 12-0 - 23 Gonzaga 9-2 - 24 Kansas 9-0 +2	10	LSU	9-0	+1
13 Utah 7-2 +1 14 UCLA 9-1 +1 15 Oregon 7-1 +2 16 Creighton 8-1 +2 17 Arizona 7-1 -5 18 Baylor 7-2 +1 19 Maryland 9-3 +2 20 Oklahoma 8-1 - 21 Michigan 9-1 -5 22 Arkansas 12-0 - 23 Gonzaga 9-2 - 24 Kansas 9-0 +2	11	lowa	9-0	+2
14 UCLA 9-1 +1 15 Oregon 7-1 +2 16 Creighton 8-1 +2 17 Arizona 7-1 -5 18 Baylor 7-2 +1 19 Maryland 9-3 +2 20 Oklahoma 8-1 - 21 Michigan 9-1 -5 22 Arkansas 12-0 - 23 Gonzaga 9-2 - 24 Kansas 9-0 +2	12	Iowa State	8-3	-4
15 Oregon 7-1 +2 16 Creighton 8-1 +2 17 Arizona 7-1 -5 18 Baylor 7-2 +1 19 Maryland 9-3 +2 20 Oklahoma 8-1 - 21 Michigan 9-1 -5 22 Arkansas 12-0 - 23 Gonzaga 9-2 - 24 Kansas 9-0 +2	13	Utah	7-2	+1
16 Creighton 8-1 +2 17 Arizona 7-1 -5 18 Baylor 7-2 +1 19 Maryland 9-3 +2 20 Oklahoma 8-1 - 21 Michigan 9-1 -5 22 Arkansas 12-0 - 23 Gonzaga 9-2 - 24 Kansas 9-0 +2	14	UCLA	9-1	+1
17 Arizona 7-1 -5 18 Baylor 7-2 +1 19 Maryland 9-3 +2 20 Oklahoma 8-1 - 21 Michigan 9-1 -5 22 Arkansas 12-0 - 23 Gonzaga 9-2 - 24 Kansas 9-0 +2	15	Oregon	7-1	+2
18 Baylor 7-2 +1 19 Maryland 9-3 +2 20 Oklahoma 8-1 - 21 Michigan 9-1 -5 22 Arkansas 12-0 - 23 Gonzaga 9-2 - 24 Kansas 9-0 +2	16	Creighton	8-1	+2
19 Maryland 9-3 +2 20 Oklahoma 8-1 - 21 Michigan 9-1 -5 22 Arkansas 12-0 - 23 Gonzaga 9-2 - 24 Kansas 9-0 +2	17	Arizona	7-1	-5
20 Oklahoma 8-1 - 21 Michigan 9-1 -5 22 Arkansas 12-0 - 23 Gonzaga 9-2 - 24 Kansas 9-0 +2	18	Baylor	7-2	+1
21 Michigan 9-1 -5 22 Arkansas 12-0 - 23 Gonzaga 9-2 - 24 Kansas 9-0 +2	19	Maryland	9-3	+2
22 Arkansas 12-0 - 23 Gonzaga 9-2 - 24 Kansas 9-0 +2	20	Oklahoma	8-1	-
23 Gonzaga 9-2 - 24 Kansas 9-0 +2	21	Michigan	9-1	-5
23 Gonzaga 9-2 - 24 Kansas 9-0 +2	22	Arkansas	12-0	-
24 Kansas 9-0 +2	23		9-2	-
25 Louisville 7-4 -1	24	Kansas	9-0	+2
	25	Louisville	7-4	-1

TRACKING TECH IN THE POLLS

Date	AP	Coaches
Preseason	13	13
Nov. 14/15	14	14
Nov. 21 /22	11	9
Nov. 28/29	9	9
Dec. 5/6	7	
Dec. 12/13	6	6
Dec. 19/20	8	8
Dec. 26/27	7	7
<u>Jan. 2/3</u>	-	
Jan. 9/10	-	
Jan. 16/17	-	
Jan. 23/24	-	
Jan. 30/31	-	
Feb. 6/7	-	
Feb. 13/14	-	
Feb. 20/21	-	
Feb. 27/28	-	_
March 6/7	-	

TECH'S HISTORY IN THE AP POLL

- Dating back to last season, the Hokies have been ranked in 13 consecutive polls.
- The Hokies' No. 6 ranking earned on Dec. 6 is the highest in program history.
- Prior to this season, the highest that the Hokies had been ranked was ninth on Feb. 22, 1999.

A WELL-BALANCED TEAM

- VT has had five different athletes lead the team in scoring already this season: Amoore, King, Kitley, Soule and Traylor.
- VT has had five different athletes score 20+ already this season: Amoore, King, Kitley, Owusu and Soule.

NO PLACE LIKE HOME

- VT has made a habit of winning games at Cassell Coliseum and own a few impressive streaks.
- Against No. 5 Notre Dame on Dec. 18, 2022 Tech fans showed up to the tune of an attendance of 4,206. It was the highest attended women's game at Cassell since Jan. 3 2008.
- Tech has played 21 home games since its last home loss to unranked team: Feb. 28, 2021 vs. UNC
- Tech has played 131 home games since its last home loss to unranked non-conference opponent: Dec. 4, 2014 vs.
 Northwestern

VIRGINIA TECH ATHLETES IN THE NATIONAL RANKINGS

PG GEORGIA AMOORE

- One of 12 athletes in WBB to record a triple-double this season. Olivia Miles (Notre Dame) is the only other ACC athlete to achieve the feat.
- She ranks 13th in total assists (72) and 15th in assists per game (6.0) in the country.
- She has scored in double figures in nine of Tech's first 12 contests.

SG CAYLA KING

- King ranks 29th in the NCAA in 3FG with 33 through 11 games.
- No athlete has scored more 3's in a single game than her nine in the season opener vs. Mount St. Mary's which is a program record.

C ELIZABETH KITLEY

- One of two athletes in WBB to average 19 points per game and 11.6 rebounds.
- She is fourth in the nation with nine double-doubles.
- Kitley ranks sixth in total rebounds (139) and third in defensive rebounds per game (8.8).



CAREER RECORDS

Overall Record	472-192
Conference Games	241-110
Non-Conference Games	231-82
Conference Tournament	31-15
ACC Tournament	5-6
NCAA Tournament	2-8
WNIT	20-7
Overtime Games	19-12

KENNY VS. THE ACC SCHOOLS

MEININI VJ.	I IIL AUU	JUITUULU
School	Record	Streak
Boston College	6-0	W6
Clemson	6-3	W4
Duke	4-3	W3
Florida State	1-5	W1
Georgia Tech	3-3	W1
Louisville	0-7	L7
Miami	5-5	W5
NC State	1-10	L4
North Carolina	8-3	W2
Notre Dame	1-7	L4
Pitt	6-1	W6
Syracuse	4-3	W2
Virginia	4-6	W2
Wake Forest	5-3	W1
Total	54-59	L1

KENNY AT CASSELL

ecord	ACC			
14-6	2-6			
7-18 15-9 4				
13-5	3-5			
13-2	7-2			
9-5	4-5			
12-2	8-2			
6-1	0-1			
2-25	28-24			
	82-25 (.766)			
	28-24 (.538)			
es	54-1 (.981)			
	14-6 15-9 13-5 13-2 9-5 12-2			

COACH BROOKS' CAREER BREAKDOWN

Season	School	Ove	erall	Confe	rence	Finish	Postseason	Final AP	RPI/NET
2002-03	JMU	16-10	.615	11-7	.611	4th	-	-	134
2003-04	JMU	13-18	.419	7-11	.389	7th	-	-	170
2004-05	JMU	18-11	.620	10-8	.556	4th	-	-	105
2005-06	JMU	24-7	.774	14-4	.778	2nd	WNIT First Round	-	55
2006-07	JMU	27-6	.818	16-2	.889	2nd	NCAA First Round	-	26
2007-08	JMU	24-10	.705	14-4	.778	2nd	WNIT Round of 16	-	45
2008-09	JMU	24-10	.705	14-4	.778	3rd	WNIT Second Round	-	57
2009-10	JMU	26-7	.787	13-5	.722	2nd	NCAA First Round	-	44
2010-11	JMU	26-8	.764	16-2	.889	1st	NCAA First Round	-	37
2011-12	JMU	29-8	.783	14-4	.778	2nd	WNIT Finals	-	29
2012-13	JMU	25-11	.694	15-3	.824	2nd	WNIT Quarterfinals	-	63
2013-14	JMU	29-6	.828	15-1	.938	1st	NCAA Second Round	-	38
2014-15	JMU	29-4	.878	17-1	.944	1st	NCAA First Round	-	31
2015-16	JMU	27-6	.818	17-1	.944	1st	NCAA First Round	-	34
<u>Totals</u>	14 Seasons	337-122	.734	193-57	.772				
									<u></u>
2016-17	Virginia Tech	20-14	.588	4-12	.250	T11th	WNIT Round of 16	-	<u>77</u>
2017-18	Virginia Tech	23-14	.621	6-10	.375	T9th	WNIT Finals	-	47
2018-19	Virginia Tech	22-12	.647	6-10	.375	T10th	WNIT Round of 16	-	66
2019-20	Virginia Tech	21-9	.700	11-7	.611	T4th	*No postseason played	-	<u>38</u>
2020-21	Virginia Tech	15-10	.600	8-8	.500	7th	NCAA Second Round	-	33
2021-22	Virginia Tech	23-10	.696	13-5	.722	T3rd	NCAA First Round	16	9
2022-23	Virginia Tech	11-1	.916	1-1	.500	-	-	-	_
Totals	7 Seasons	135-70	.657	49-53	.480				
Overall	21 Seasons	472-192	.710	242-110	.688				

► THE BROOKS FILE

Born		12/20/1968
Hometown	Waynes	boro, Virginia
Wife		Chrissy
Children	Kendyl, Chloe, Ga	bby, Nicholas
Education		JMU, 1992
Joined Tech St	aff	3/28/2016
Years as Colleg	ge Head Coach	25
Years as College	ge Coach	20

Coaching Career

1994-98	Assistant Coach, VMI (men's)
1998-02	Assistant Coach, JMU
2002-03	Interim Head Coach, JMU
2003-16	Head Coach, JMU
2016-pr.	Head Coach, Virginia Tech

► ACCOMPLISHMENTS

Eight NCAA Tournaments

2007, 2010, 2011, 2014, 2015, 2016, 2021, 2022

Five CAA Tournament Championships 2010, 2011, 2014, 2015, 2016

Four CAA Regular Season Titles 2011, 2014, 2015, 2016

Four-time CAA Coach of the Year 2007, 2014, 2015, 2016

Seven Conference Players of the Year

CAA: Meredith Alexis (07), Tamera Young (08), Dawn Evans (11), Kirby Burkholder (14), Precious Hall (15), Jazmon Gwathmey (16) ACC: Elizabeth Kitley (22)



BIOGRAPHY IN BULLETS

- Kenny Brooks was named the seventh head women's basketball coach in Virginia Tech women's basketball history on March 28, 2016 and concluded his sixth season at the helm of the Hokies' program in 2022.
- Since Brooks' arrival in Blacksburg, the Hokies have enjoyed six consecutive winning seasons, and made a return to the NCAA Tournament in 2021 after a 15-year absence.
- In 2021-22 Tech set several program records including placing an athlete
 on an AP All-American Team for the first time ever (Elizabeth Kitley),
 having the ACC's Player of the Year (Kitley), going 13-5 in conference
 and defeating five different ranked teams.
- Tech's 2020-21 season was a special one in several regards, with the Hokies winning their First Round NCAA Tournament game against Marquette, the team securing the program's first win over an AP top four team, a program record six-game winning streak in ACC play, and for the first time, two student-athletes were honored as First Team All-ACC performers.
- The Hokies set numerous program records in 2019-20, most notably winning 11 ACC games for the first time and earning the five seed at the conference's tournament. Center Elizabeth Kitley became the first Hokie to win ACC Freshman of the Year.
- To begin his tenure, Brooks and the Hokies reeled off 15 straight wins to open the 2016-17 season, Tech's strongest start to a season in 18 years. Behind that strong start, Tech climbed to as high as No. 15 in the AP
- Brooks has ushered in a new era of uptempo basketball at Virginia Tech, as his Hokies have reset the program scoring record twice and surpassed the mark for 3-pointers made.
- During his time in Blacksburg, Brooks has recruited and developed All-ACC performer Taylor Emery, who set the single season scoring record in 2017-18 at 667 points. She also scored the most field goals in a single campaign with 236. She became the fastest player to 1,000 points (55 games) and was the first Hokie to earn first team All-ACC honors when she did so in 2019.
- Five Hokies have reached 1,000 points since Brooks joined Tech including All-ACC performers Emery, Regan Magarity, Aisha Sheppard and Elizabeth Kitley. Magarity graduated in 2019 with her name imprinted all throughout the record book, with over 1,600 points and an ACC record 1,299 rebounds. Sheppard is VT's all-time leading scorer, owns the ACC WBB record for 3FG and was the highest WNBA Draft selection from VT in 2022.
- Brooks joined the Hokies after an impressive 14-seasons at his alma mater, James Madison. He compiled a record of 337-122 (.756) making him the winningest coach in JMU program history. He guided the Dukes to 11 consecutive postseason appearances that included six NCAA bids and five trips to the WNIT.
- Over an 11-year stretch (2005-16), Brooks' squads never won fewer than 24 games, averaging 26.3 wins per year. The Dukes won three consecutive CAA championships under Brooks' tutelage (2014-16) and captured a total of five conference titles.
- During those final three seasons in Harrisonburg, Brooks and the Dukes compiled an impressive 60-3 record in conference play.
- He was named CAA Coach of the Year for a fourth time in 2015-16, while his student-athletes also garnered CAA Player and Rookie of the Year honors

- Under Brooks, JMU tallied six CAA Players of the Year, three Rookies
 of the Year and two Defensive Players of the Year. The Dukes also
 recorded 31 All-CAA selection, 11 Defensive Team and 10 All-Rookie
 Team selections during his tenure.
- The Waynesboro, Virginia native has coached five WNBA Draft picks; Tamera Young, Lauren Okafor anf Jazmon Gwathmey from JMU and Regan Magarity and Aisha Sheppard from Virginia Tech.
- BA 1992 graduate of JMU, Brooks played for three seasons under legendary coach Lefty Driessel and made two NIT appearances while earning a degree in business management. He began his coaching career as a part-time assistant for the 1993-94 JMU men's squad that won the CAA Tournament and advanced to the NCAA Tournament.
- After four seasons as an assistant for the men's program at VMI (1994-98), he moved back to his alma mater as a men's assistant from 1998-2002. He was named interim women's head coach on Dec. 6, 2002 before taking over those duties on a full-time basis on March 21, 2003.

STATISTICALLY THE BEST

 Brooks has coached his team to leading the nation in a statistical category at both schools: JMU led D1 in rebound margin (+12.9) in 2008 and VT led D1 in free throw percentage in 2019 at 80%.

KENNY'S FORTRESS IS CASSELL COLISEUM

- In his seven seasons in Blacksburg, Coach Brooks has enjoyed a 82-25 (.766) record in home games played on Carilion Clinic Court at Cassell Coliseum.
- He owns 26 victories by 30+ points against non-conference foes at home and is 54-1 against them in all competitions.

COMMONWEALTH COMPETITION

- Brooks is 16-8 against the eight in-state foes that he has faced while at VT.
- This season the Hokies will face Longwood and Virginia.
- He is 4-0 vs. Radford, 3-0 vs. George Mason, 3-1 vs. Liberty, 2-0 vs. Richmond, 2-0 vs. Longwood, 1-0 vs. VCU, 4-6 vs. Virginia and 0-1 against JMU.
- Including games played at Cassell, Brooks is 85-29 (.745) in the state of Virginia as the head coach of the Hokies.

MR. DECEMBER

- Brooks' career record in the month of December is 93-35 (.867).
- In his 19 completed seasons of being a head coach he has finished December unbeaten three times, including twice with the Hokies in 2016 and 2018.

IF AN EXTRA PERIOD IS NEEDED

 Brooks' career record after regulation is 20-13. He has posted a 4-4 record at VT in overtime.

BREAKING DOWN BROOKS IN ACC PLAY (49-53)

- Brooks is 28-24 in ACC contests at Cassell Coliseum.
- Brooks is 21-29 on the road in ACC play.

		2022-23 SINGLE	GAME HIGHS & LOV	NS	
VIRGINIA TECH TEAM HI	GHS		OPPONENT TEAM HIGHS		
Points	101	vs. Mount St. Mary's (11/7/22)	Points	74	vs. Kentucky (11/21/22)
FG made	32	vs. Mount St. Mary's (11/7/22)	FG made	30	vs. Kentucky (11/21/22)
FG attempted	67	vs. USC Upstate (11/14/22)	FG attempted	68	vs. Kentucky (11/21/22)
FG%	.561	vs. Mount St. Mary's (11/7/22)	FG%	.441	vs. Kentucky (11/21/22)
3FG made	14	vs. Mount St. Mary's (11/7/22)	3FG made	8	vs. Mount St. Mary's (11/7/22)
3FG attempted	32	at Tennessee (12/4/22)	3FG attempted	33	vs. Mount St. Mary's (11/7/22)
3FG%	.500	2x, last at Boston College (12/7/22)	3FG%	.242	vs. Mount St. Mary's (11/7/22)
Free Throws made	23	vs. Mount St. Mary's (11/7/22)	Free Throws made	14	2x at Tennessee (12/4/22)
Free Throws attempted	27	vs. Mount St. Mary's (11/7/22)	Free Throws attempted	20	2x at Tennessee (12/4/22)
Free Throw%	.852	vs. Mount St. Mary's (11/7/22)	Free Throw%	.875	vs. Mount St. Mary's (11/7/22)
Rebounds	45	2x last vs. USC Upstate (11/14/22)	Rebounds	39	vs. Notre Dame (12/18/22)
Offensive Rebounds	16	vs. Bucknell (11/11/22)	Offensive Rebounds	18	at Tennessee (12/4/22)
Defensive Rebounds	32	vs. Mount St. Mary's (11/7/22)	Defensive Rebounds	34	vs. Notre Dame (12/18/22)
Assists	21	vs. Mount St. Mary's (11/7/22)	Assists	14	vs. Kentucky (11/21/22)
Steals	8	vs. Mount St. Mary's (11/7/22)	Steals	11	vs. Kentucky (11/21/22)
Blocks	7	vs. Mount St. Mary's (11/7/22)	Blocks	9	vs. Notre Dame (12/18/22)
Turnovers	19	vs. Mount St. Mary's (11/7/22)	Turnovers	26	vs. USC Upstate (11/14/22)
Fouls	19	vs. Kentucky (11/21/22)	Fouls	29	2x, last vs. Kentucky (11/21/22)
IRGINIA TECH TEAM LOI	WS		OPPONENT TEAM LOWS		
Points	52	vs. Notre Dame (12/18/22)	Points	24	vs. USC Upstate (11/7/22)
G made	20	vs. Notre Dame (12/18/22)	FG made	9	vs. USC Upstate (11/7/22)
G attempted	57	vs. Mount St. Mary's (11/7/22)	FG attempted	43	
-G%	.294	vs. Notre Dame (12/18/22)	FG%	.209	ys. USC Upstate (11/7/22)
SFG made	4	vs. Kentucky (11/21/22)	3FG made	1	2x, last vs. Notre Dame (12/18/22)
SFG attempted	14	vs. Kentucky (11/21/22)	3FG attempted	8	vs. Notre Dame (12/18/22)
SFG%	.231	vs. Notre Dame (12/18/22)	3FG%	.077	7 vs. USC Upstate (11/7/22)
ree Throws made	6	vs. Notre Dame (12/18/22)	Free Throws made	3	vs. Bucknell (11/11/22)
Free Throws attempted	10	vs. Notre Dame (12/18/22)	Free Throws attempted	6	vs. Bucknell (11/11/22)
Free Throw%	.556	vs. USC Upstate (11/14/22)	Free Throw%	.500	vs. Bucknell (11/11/22)
Rebounds	31	at Tennessee (12/4/22)	Rebounds	23	vs. Mount St. Mary's (11/7/22)
Offensive Rebounds	9	at Tennessee (12/4/22)	Offensive Rebounds	4	vs. Bucknell (11/11/22)
Defensive Rebounds	21	vs. Bucknell (11/14/22)	Defensive Rebounds	13	vs. Mount St. Mary's (11/7/22)
Assists	11	vs. Notre Dame (12/18/22)	Assists	3	2x last vs. USC Upstate (11/7/22)
Steals	3	vs. Notre Dame (12/18/22)	Steals	0	vs. Bucknell (11/11/22)
Blocks	2	vs. Bucknell (11/11/22)	Blocks	1	vs. Bucknell (11/11/22)
Turnovers	7	vs. Bucknell (11/11/22)	Turnovers	18	vs. Kentucky (11/21/22)
ouls	14	vs. USC Upstate (11/14/22)	Fouls	19	vs. Bucknell (11/11/22)
IRGINIA TECH INDIVIDU	JAL HTGI	45	OPPONENT INDIVIDUAL H	IGHS	
oints		Cayla King vs. Mount St. Mary's (11/7/22)	Points	26	Jordan Horston at Tennessee (12/4/22)
G made			FG made	9	
		2x last by Elizabeth Kitley vs. Bucknell (11/11/22)			Jordan Horston at Tennessee (12/4/22)
G attempted G% (min. 5 made)	19 750	Elizabeth Kitley vs. Bucknell (11/11/22) Elizabeth Kitley (6-8) vs. USC Upstate (11/14/22)	FG attempted FG% (min. 5 made)		Jordan Horston at Tennessee (12/4/22) Maria Gakdeng (5-9) at Boston College (12/
FG made	./50		3FG made	.555	
		Cayla King vs. Mount St. Mary's (11/7/22) Cayla King vs. Mount St. Mary's (11/7/22)			Michaela Harrison vs. Mount St. Mary's (11/7,
FG attempted	16		3FG attempted	11	Michaela Harrison vs. Mount St. Mary's (11/7)
FG% (min. 3 made)		Cayla King (9-16) vs. Mount St. Mary's (11/7/22)	3FG% (min. 3 made)		Michaela Harrison vs. Mount St. Mary's (11/7/
Free Throws made	9	Elizabeth Kitley vs. Kentucky (11/21/22)	Free Throws made	6	Andrea Daley at Boston College (12/7/22)
ree Throws attempted	10	Elizabeth Kitley vs. Kentucky (11/21/22)	Free Throws attempted	8	2x, last by Andrea Daley at Boston College (12/7/22)
Rebounds	20	Elizabeth Kitley vs. Notre Dame (12/18/22)			Olivia Milas va Natus Davas (12/10/22)

Assists

Steals

Blocks

Turnovers

Offensive Rebounds

Defensive Rebounds

Rebounds

Assists

Steals

Blocks

Turnovers

Offensive Rebounds

Defensive Rebounds

Olivia Miles vs. Notre Dame (12/18/22)

Olivia Miles vs. Notre Dame (12/18/22)

Olivia Miles vs. Notre Dame (12/18/22)

Dame (12/18/22)

5

13

Isabella Geraci vs. USC Upstate (11/14/22)

Dontavia Waggoner at Boston College (12/7/22)

4x last by Kylee Watson & Sonia Citron vs. Notre

2x last Nyla Walker vs. USC Upstate (11/14/22)

Elizabeth Kitley vs. Bucknell (11/11/22)

Elizabeth Kitley vs. Notre Dame (12/18/22)

Georgia Amoore vs. Nebraska (12/1/22)

Taylor Soule vs. Mount St. Mary's (11/7/22)

Elizabeth Kitley vs. Mount St. Mary's (11/7/22)

Georgia Amoore vs. Mount St. Mary's (11/7/22)

VIRGINIA TECH GAME-BY-GAME STAT LEADERS

OPPONENT	RESULT	POINTS	REBOUNDS	ASSISTS	STEALS	BLOCKS	MINUTES	+/-
Mount St. Mary's (11/7)	W, 101-45	King - 33	Kitley - 9	Amoore - 9	Soule - 4	Kitley - 6	Amoore - 33	Amoore +44
Bucknell (11/11)	W, 67-41	Kitley - 22	Kitley - 13	Amoore - 4	King - 2	Kitley/King - 1	Kitley - 36	Owusu +28
USC Upstate (11/14)	W, 79-24	Traylor - 17	Kitley - 10	Amoore/Soule - 4	Traylor/Amoore - 3	Kitley - 2	Traylor/Amoore - 26	Kitley +44
vs. Kentucky	W, 82-74	Kiltey - 25	Kitley - 13	Traylor - 7 Four athletes - 1		Kitley -3	Kitley - 39	Owusu +14
vs. Missouri	W, 73-57	Traylor - 18	Kitley - 10	Amoore - 6	Three athletes - 1	Kitley - 2	Amoore- 39	Amoore +18
Longwood	W, 89-28	Kitley - 23	Kitley - 14	Amoore - 7	Kitley/Traylor - 2	Seven players -1	Amoore - 30	Owusu +55
Nebraska	Dec. 1	Kitley/Amoore - 24	Kitley - 12	Amoore - 11	Owusu/Dunn - 1	Kitley/Gregg - 1	Amoore - 39	Amoore +32
at Tennessee	Dec. 4	Traylor - 18	Kitley - 9	Amoore - 7	King - 3	Kitley - 3	Kitley - 39	King +9
at Boston College*	Dec. 7	Kitley - 22	Kitley - 12	Amoore/Gregg - 5	Soule/Kitley - 2	Kitley - 2	Amoore - 40	Kitley +17
UNC Asheville	Dec. 11	Soule - 21	Kitley - 10	Amoore 10	Amoore/King - 2	Three players - 1	Amoore - 32	Amoore +39
Notre Dame*	Dec. 18	Amoore - 20	Kitley - 20	Amoore - 4	Three players - 1	Kitley - 4	Kitley - 40	Soule -4
at High Point	Dec. 21							
at Clemson*	Dec. 29							
North Carolina*	Jan. 1							
Virginia*	Jan. 5							
at Miami*	Jan. 8							
Louisville*	Jan. 12							
at Pitt*	Jan. 19							
Wake Forest*	Jan. 22							
at Duke*	Jan. 26							
at Virginia*	Jan. 29							
Syracuse*	Feb. 2							
at NC State*	Feb. 6							
Florida State*	Feb. 12							
Duke*	Feb. 16							
NC State*	Feb. 19							
at North Carolina*	Feb. 23							
at Georgia Tech*	Feb. 26							

				VIR	GINI	A TE	CH G	AME	-BY-GAME	BRI	EAKD	OW	N		
OPPONENT	DATE	RESULT	FG-A	PCT	3FG-A	PCT	FT-A	PCT	OFF-DEF-TOTAL	PF	AST	то	STL	BLK	HALFTIME POINTS
Mount St. Mary's			15-56	.268	8-33	.242	7-8	.875	10-13-23	29	9	24	5	1	19
Virginia Tech	Nov. 7	W, 101-45	32-57	.561	14-28	.500	23-27	.852	13-32-45	15	21	19	8	7	43
Decelor all			10. 47	410	2.0	222	3-6	500	4 24 20	10	7	20	0	7	27
Bucknell Virginia Tech	Nov. 11	W, 67-41	18-43 24-63	.419 .381	2-9 5-19	.222 .263	3-6 14-18	.500	4-24-28 16-21-37	19 16	3 12	20 7	0 7	3 2	23 31
virgilia lecii	NOV. II	W, 67-41	24-03	.301	2-19	.203	14-10	.//6	10-21-37	10	12	,	,	2	31
USC Upstate			9-43	.209	1-13	.077	5-12	.417	7-24-31	20	3	26	5	3	9
Virginia Tech	Nov. 14	W, 101-45	31-67	.463	7-29	.241	10-18	.556	15-30-45	14	13	9	5	5	36
			70.60			000	10.10	667	01 70			10			0.7
Kentucky			30-68	.441	2-9	.222	12-18	.667	11-21-32	29	14	18	11	4	23
Virginia Tech	Nov. 21	W, 82-74	29-62	.468	4-14	.286	20-26	.769	13-30-43	19	17	20	4	3	44
Missouri			18-48	.375	7-21	.333	14-20	.700	6-18-24	25	8	12	3	2	28
Virginia Tech	Nov. 23	W, 73-57	25-57	.439	6-17	.353	17-20	.850	11-25-36	21	15	9	3	3	26
Language			10.60	.167	3-18	167	5-8	625	11 10 70	27		17		,	10
Longwood	New 27	W, 89-28	10-60	.167	3-18 10-28	.167 .357	5-8 21-27	.625 .778	11-19-30 14-41-55	27 12	4 18	17	4 5	1 7	10 41
Virginia Tech	Nov. 27	w, 89-28	29-61	.4/5	10-28	.33/	21-27	.//8	14-41-55	12	18	13	5	,	41
Nebraska			20-59	.338	6-20	.300	8-10	.800	9-24-33	19	13	12	2	3	24
Virginia Tech	Dec. 1	W, 85-54	30-59	.508	10-24	.417	15-21	.714	7-29-36	13	17	7	2	2	35
T			20-60	.333	2-14	.143	14-20	.700	18-28-46	18	11	16	8		30
Tennessee Virginia Tech	Dec. 4	W, 59-56	20-60 20-57	.353	9-32	.145	14-20 10-14	.700	9-22-31	17	14	16 16	6	4 3	3 4
Virginia recii	Dec. 4	W, 39-30	20-37	.331	3-32	.201	10-14	./ 14	5-22-31	17	1-4	10	Ü	,	34
Boston College			22-54	.407	2-9	.222	12-16	.750	9-18-27	14	12	12	9	4	24
Virginia Tech	Dec. 7	W, 73-58	28-54	.519	8-16	.500	9-11	.818	10-24-34	18	19	17	5	3	43
UNC Asheville			19-56	.339	5-18	.278	5-9	.556	9-26-35	22	8	22	6	2	19
Virginia Tech	Dec. 11	W, 86-48	30-60	.500	11-28	.393	15-20	.750	7-27-34	8	20	9	8	3	41
virginia lecii	Dec. II	11, 00-40	33-00	.500	11-20	.555	13-20	., 30	7-27-34		20	3		3	41
No. 5 Notre Dame			26-61	.426	1-8	.125	10-13	.769	5-34-39	16	13	11	9	9	22
Virginia Tech	Dec. 18	L, 52-63	20-68	.294	6-26	.231	6-10	.600	10-31-41	16	11	13	3	5	22

	Points in the Paint		Points	off TO	2nd chan	2nd chance points		k Points	Bench Points	
PPONENT	VT-OPP	Margin	VT-OPP	Margin	VT-OPP	Margin	VT-OPP	Margin	VT-OPP	Margin
ount St. Mary's	30-12	+18	34-11	+23	19-2	+17	17-0	+17	16-6	+10
ucknell	20-32	-12	23-5	+18	17-2	+5	6-2	+4	11-17	-6
SC Upstate	34-12	+22	25-3	+22	19-7	+12	8-2	+6	26-8	+8
entucky	40-48	-8	14-29	-15	19-10	+9	12-5	+7	9-27	-18
issouri	30-18	+12	13-18	-5	15-5	+10	2-0	+2	26-21	+5
ongwood	30-10	+20	23-7	+16	20-5	+15	20-0	+20	23-8	+15
ebraska	34-26	+8	21-5	+16	12-2	+10	7-2	+5	8-24	-16
ennessee	10-32	-22	20-17	+3	7-11	-4	2-6	-4	10-6	+4
oston College	26-30	-4	14-14	0	10-5	+5	6-9	-3	9-2	+7
NC Asheville	38-20	+18	24-6	+18	10-6	+4	12-0	+12	15-11	+4
o. 5 Notre Dame	16-42	-26	3-12	-9	6-5	+1	7-8	-1	2-16	-14

VIRGINIA TECH LEAD/DEFICIT BREAKDOWNS													
	1Q SC	ORE	HALFTIME	SCORE	3Q SC	ORE	4Q/FI	NAL	Largest Lead	Largest Deficit	Times Tied	Lead Changes	Time Led (Min)
OPPONENT	VT-OPP	Margin	VT-OPP	Margin	VT-OPP	Margin	VT-OPP	Margin					
Mount St. Mary's	23-5	+18	43-19	+24	68-37	+31	101-45	+56	59 (4Q, 1:20)	-	-	-	39:43
Bucknell	13-11	+2	31-24	+7	46-33	+13	67-41	+26	29 (4Q, 1:23)	1 (1Q, 2:11)	0	2	37:37
USC Upstate	20-5	+15	36-9	+27	64-15	+49	79-24	+55	58 (4Q, 6:48)	-	0	0	37:19
Kentucky	29-8	+21	44-23	+21	67-49	+18	82-74	+8	28 (2Q, 3:14)	-	0	0	39:40
Missouri	11-14	-3	26-28	-2	49-37	+12	73-57	+16	20 (4Q, 2:00)	5 (2Q, 9:28)	2	7	19:11
Longwood	20-4	+16	41-10	+31	62-21	+41	89-28	+61	62 (4Q, 0:10)	-	1	0	38:11
Nebraska	21-8	+13	35-24	+11	55-42	+13	85-54	+31	33 (4Q, 1:42)	-	0	0	39:46
Tennessee	23-13	+10	34-30	+4	51-43	+8	59-56	+3	12 (1Q, 4:27)	-	0	0	38:38
Boston College	17-7	+10	43-24	+19	59-46	+13	73-58	+15	19 (2Q, 0:06)	-	1	0	38:46
JNC Asheville	17-8	+9	41-19	+22	65-34	+29	86-48	+38	40 (4Q, 2:35)	-	1	0	38:07
No. 5 Notre Dame	16-9	+7	2-22	-	43-40	+3	52-63	-11	9 (2Q, 9:25)	11 (4Q, 0:49)	4	3	26:34

THE LAST TIME IN VIRGINIA TECH WOMEN'S BASKETBALL HISTORY

VIRGINIA TECH PLAYERS

VIRGINIA TECH PLAYERS	
Scored 20 points	20, Georgia Amoore vs. Notre Dame (12/18/22)
Scored 25 points	25 , Elizabeth Kitley vs. Kentucky (11/21/22)
Scored 30 points	33, Cayla King vs. Mount St. Mary's (11/7/22)
Scored 35 points	35, Taylor Emery vs. Clemson (3/7/19)
Scored 40 points	42, Elizabeth Kitley vs. FGCU (3/18/22)
Two players scored 20 points	Elizabeth Kitley (24) & Georgia Amoore (24) vs. Nebraska (12/1/22)
Three players scored 20 points	Erin Gibson (20), leva Kublina (21), Dawn Chirss (21) vs. ODU (12/3/03)
Two players scored 25 points	Dara Mabrey (26) & Regan Magarity (30) at Boston College (2/3/19)
Five in double figures	vs. USC Upstate (11/14/22), Kayana Traylor (17), Elizabeth Kitley (13), Georgia Amoore (11) Taylor Soule (10), Ashley Owusu (10)
Six in double figures	vs. UNC Asheville (12/11/22), Taylor Soule (21), Elizabeth Kitley (18), Cayla King (12), D'asia Gregg (10), Georgia Amoore (10), Kayana Traylor (10)
Seven or more in double figures	vs. Wagner (11/10/17), Taylor Emery (20), Aisha Sheppard (10), Kendyl Brooks (12), Regan Magarity 912), Michelle Berry (11), Rachel Camp (10), Alexis Jean (16)
100% on FG (min. of 7 attempts)	(7-for-7) Elizabeth Kitley vs. George Washington (12/1/20)
100% on 3FG (min. of 4 attempts)	vs. Furman (12/30/15), 4-4 Hannah Young
Made 5 3FG in a game	Cayla King, at Boston College (12/7/22)
Made 6 3FG in a game	at Syracuse (2/17/22), Aisha Sheppard
Made 7 3FG in a game	vs. Tennessee (12/5/21), Aisha Sheppard
Made 8 or more 3FG in a game	vs. Mount St. Mary's (11/7/22), Cayla King (9)
Attempted 10 or more 3FG in a game	at Tennessee (12/4/22), Georgia Amoore (12)
100% on FT (min. 10 attempts)	at North Carolina (2/9/20), Dara Mabrey (12-12)
Player had 15 rebounds	vs. Boston College (2/6/22), Elizabeth Kitley (15)
Player had 20 rebounds	vs. Notre Dame (12/18/22), Elizabeth Kitley (20)
Two players with 10+ rebounds	vs. Nebraska (12/1/22), Elizabeth Kitley (12) & Georgia Amoore (10)
Three players with 10+ rebounds	vs. Georgia Southern (11/10/18), Trinity Baptiste (12), Regan Magarity (11), Taylor Emery (10)
Four players with 10+ rebounds	vs. Mercer (2/22/86), Stephanie Green (10), Joyce Waddy (11), Michelle Bain (10), Susan Walvius (10)
Player had 10 assists	vs. UNC Asheville (12/11/22), Georgia Amoore (10)
Player had 15 assists	NEVER
Player blocked 5 shots	vs. North Carolina (2/13/22), Elizabeth Kitley
Player blocked 6 or more shots	vs. Mount St. Mary's (11/7/22), Elizabeth Kitley (6)
Player had 5 steals	at Notre Dame (2/20/20), Taja Cole
Player had 6 steals	vs. High Point (12/16/17), Chanette Hicks
Player had 7 steals	vs. Louisville (2/9/17), Chanette Hicks
Player had 8 or more steals	vs. Radford (1221/16), Chanette Hicks (8)
Double-double with points & rebounds	vs. Notre Dame (12/18/22), Elizabeth Kitley 16-20
Double-double with points & assists	vs. UNC Asheville (12/11/22), Georgia Amoore 10-10
Two players had double-doubles	vs. UNC Asheville (12/11/22), Elizabeth Kitley 18-10 & Georgia Amoore 10-10
Three players had double-doubles	vs. Wichita State (12/21/19), Trinity Baptiste 14-10, Taja Cole 15-10 assists, Lydia Rivers 11-12
Recorded a triple-double	vs. Nebraska (12/1/22), Georgia Amoore 24-10-11

VIRGINIA TECH TEAM

83-71 (OT) vs. No. 2 NC State (1/28/21)
83-71 (OT) vs. No. 2 NC State (1/28/21)
87-80 (OT) vs. No. 16 North Carolina (3/4/22)
66-61 vs. No. 23 North Carolina (2/13/22)
65-54 at No. 16 Duke (1/13/22)
87-80 (OT) vs. No. 16 North Carolina (3/4/22)
66-61 vs. No. 23 North Carolina (2/13/22)
101-45 vs. Mount St. Mary's (11/7/22)
46-71 at No. 19 North Carolina (1/9/22)
87-80 (OT) vs. No. 16 North Carolina (3/4/22)
67-72 (OT) at Duke (1/12/20)

OPPOSING TEAM

Scored 100 or more points	62-107 at No. 13 Florida State (1/14/18)
Scored 49 points or fewer	48-86 vs. UNC Asheville (12/11/22)
Unranked opp beat ranked Hokies	68-76 vs. Missouri State (11/26/22)
Unranked Hokies heat ranked onn	66-61 vs. No. 23 North Carolina (2/13/22)

VIRGINIA TECH WOMEN'S BASKETBALL INDIVIDUAL RECORDS FOR A SINGLE GAME

GAME HIGHS

Most points scored42, Elizabeth Kitley vs. FGCU (3/18/22)Most points scored at home34, Renee Dennis vs. Memphis (2/787)Most points scored on the road36, Brittany Cook at Miami (2/11/08)Field goals made17, Elizabeth Kitley at George Washington (11/1/21)Field goals attempted30, Renee Dennis vs. Memphis (2/7/87)Most FG made without a miss9 (2x), last by Nicole Jones vs. Fordham (1/2/1999)3FG made9, Cayla King vs. Mount St. Mary's (11/7/22)3FG attempts20, Aisha Sheppard vs. Notre Dame (1/21/21)Free throws made16, Amy Wetzel vs. Wisconsin (3/14/1998)Free throws attempted18, Nikki Davis at Miami (1/24/10)Free throws made without a miss13, Sue Logsdon vs. William & Mary (1/2/91)Offensive rebounds (since 1987-88)11, Utaha Drye vs. USC Upstate (2/2/09)Defensive rebounds (since 1987-88)17, Elizabeth Kitley vs. Gardner-Webb (12/6/20)Total rebounds21 (4x), last by Elizabeth Kitley vs. Wake Forest (1/17/21)Assists13 (5x), last by Chanette Hicks at Illinosi (11/30/17)Turnovers13, Sherry Banks vs. George Washington (1/21/97)Steals9, Taiqua Brittingham vs. Northwestern (12/22/83)Blocks9 (3x), last by Katie O'Connor vs. Dayton (2/27/1999)		
Most points scored on the road36, Brittany Cook at Miami (2/11/08)Field goals made17, Elizabeth Kitley at George Washington (11/11/21)Field goals attempted30, Renee Dennis vs. Memphis (2/7/87)Most FG made without a miss9 (2x), last by Nicole Jones vs. Fordham (1/2/1999)3FG made9, Cayla King vs. Mount St. Mary's (11/7/22)3FG attempts20, Aisha Sheppard vs. Notre Dame (1/21/21)Free throws made16, Arny Wetzel vs. Wisconsin (3/14/1998)Free throws attempted18, Nikki Davis at Miami (1/24/10)Free throws ande without a miss13, Sue Logsdon vs. William & Mary (1/2/91)Offensive rebounds (since 1987-88)11, Utaha Drye vs. USC Upstate (2/2/09)Defensive rebounds (since 1987-88)17, Elizabeth Kitley vs. Gardner-Webb (12/6/20)Total rebounds21 (4x), last by Elizabeth Kitley vs. Wake Forest (1/17/21)Assists13 (5x), last by Chanette Hicks at Illinois (11/30/17)Turnovers13, Sherry Banks vs. George Washington (1/21/97)Steals9, Taiqua Brittingham vs. Northwestern (12/22/83)Blocks9 (3x), last by Susan Walvius (1/4/86)	Most points scored	42, Elizabeth Kitley vs. FGCU (3/18/22)
Field goals made 17, Elizabeth Kitley at George Washington (11/11/21) Field goals attempted 30, Renee Dennis vs. Memphis (2/7/87) Most FG made without a miss 9 (2x), last by Nicole Jones vs. Fordham (1/2/1999) 3FG made 9, Cayla King vs. Mount St. Mary's (11/7/22) 3FG attempts 9, Cayla King vs. Mount St. Mary's (11/7/22) Free throws made 16, Amy Wetzel vs. Wisconsin (3/14/1998) Free throws attempted 18, Nikki Davis at Miami (1/24/10) Free throws made without a miss 13, Sue Logsdon vs. William & Mary (1/2/91) Offensive rebounds (since 1987-88) 11, Utaha Drye vs. USC Upstate (2/2/09) Defensive rebounds (since 1987-88) 17, Elizabeth Kitley vs. Gardner-Webb (12/6/20) Total rebounds 21 (4x), last by Elizabeth Kitley vs. Wake Forest (1/17/21) Assists 13 (5x), last by Chanette Hicks at Illinois (11/30/17) Turnovers 13, Sherry Banks vs. George Washington (1/21/97) Steals 9, Taiqua Brittingham vs. Northwestern (12/22/83) Blocks	Most points scored at home	34, Renee Dennis vs. Memphis (2/787)
Field goals attempted 30, Renee Dennis vs. Memphis (2/7/87) Most FG made without a miss 9 (2x), last by Nicole Jones vs. Fordham (1/2/1999) 3FG made 9, Cayla King vs. Mount St. Mary's (11/7/22) 3FG attempts 20, Aisha Sheppard vs. Notre Dame (1/21/21) Free throws made 16, Amy Wetzel vs. Wisconsin (3/14/1998) Free throws attempted 18, Nikki Davis at Miami (1/24/10) Free throws made without a miss 13, Sue Logsdon vs. William & Mary (1/2/91) Offensive rebounds (since 1987-88) 11, Utaha Drye vs. USC Upstate (2/2/09) Defensive rebounds (since 1987-88) 17, Elizabeth Kitley vs. Gardner-Webb (12/6/20) Total rebounds 21 (4x), last by Elizabeth Kitley vs. Wake Forest (1/17/21) Assists 13 (5x), last by Chanette Hicks at Illinois (11/30/17) Turnovers 13, Sherry Banks vs. George Washington (1/21/97) Steals 9, Taiqua Brittingham vs. Northwestern (12/22/83) Blocks 9 (3x), last by Susan Walvius (1/4/86)	Most points scored on the road	36, Brittany Cook at Miami (2/11/08)
Most FG made without a miss9 (2x), last by Nicole Jones vs. Fordham (1/2/1999)3FG made9, Cayla King vs. Mount St. Mary's (11/7/22)3FG attempts20, Aisha Sheppard vs. Notre Dame (1/21/21)Free throws made16, Amy Wetzel vs. Wisconsin (3/14/1998)Free throws attempted18, Nikki Davis at Miami (1/24/10)Free throws made without a miss13, Sue Logsdon vs. William & Mary (1/2/91)Offensive rebounds (since 1987-88)11, Utaha Drye vs. USC Upstate (2/2/09)Defensive rebounds (since 1987-88)17, Elizabeth Kitley vs. Gardner-Webb (12/6/20)Total rebounds21 (4x), last by Elizabeth Kitley vs. Wake Forest (1/17/21)Assists13 (5x), last by Chanette Hicks at Illinois (11/30/17)Turnovers13, Sherry Banks vs. George Washington (1/21/97)Steals9, Taiqua Brittingham vs. Northwestern (12/22/83)Blocks9 (3x), last by Susan Walvius (1/4/86)	Field goals made	17, Elizabeth Kitley at George Washington (11/11/21)
3FG made 9, Cayla King vs. Mount St. Mary's (11/7/22) 3FG attempts 20, Aisha Sheppard vs. Notre Dame (1/21/21) Free throws made 16, Amy Wetzel vs. Wisconsin (3/14/1998) Free throws attempted 18, Nikki Davis at Miami (1/24/10) Free throws made without a miss 13, Sue Logsdon vs. William & Mary (1/2/91) Offensive rebounds (since 1987-88) 11, Utaha Drye vs. USC Upstate (2/2/09) Defensive rebounds (since 1987-88) 17, Elizabeth Kitley vs. Gardner-Webb (12/6/20) Total rebounds 21 (4x), last by Elizabeth Kitley vs. Wake Forest (1/17/21) Assists 13 (5x), last by Chanette Hicks at Illinois (11/30/17) Turnovers 13, Sherry Banks vs. George Washington (1/21/97) Steals 9, Taiqua Brittingham vs. Northwestern (12/22/83) Blocks 9 (3x), last by Susan Walvius (1/4/86)	Field goals attempted	30, Renee Dennis vs. Memphis (2/7/87)
3FG attempts 20, Aisha Sheppard vs. Notre Dame (1/21/21) Free throws made 16, Amy Wetzel vs. Wisconsin (3/14/1998) Free throws attempted 18, Nikki Davis at Miami (1/24/10) Free throws made without a miss 13, Sue Logsdon vs. William & Mary (1/2/91) Offensive rebounds (since 1987-88) 11, Utaha Drye vs. USC Upstate (2/2/09) Defensive rebounds (since 1987-88) 17, Elizabeth Kitley vs. Gardner-Webb (12/6/20) Total rebounds 21 (4x), last by Elizabeth Kitley vs. Wake Forest (1/17/21) Assists 13 (5x), last by Chanette Hicks at Illinois (11/30/17) Turnovers 13, Sherry Banks vs. George Washington (1/21/97) Steals Blocks 9, Taiqua Brittingham vs. Northwestern (12/22/83) Blocks	Most FG made without a miss	9 (2x), last by Nicole Jones vs. Fordham (1/2/1999)
Free throws made Free throws attempted Free throws attempted Free throws made without a miss I3, Sue Logsdon vs. William & Mary (1/2/91) Offensive rebounds (since 1987-88) I1, Utaha Drye vs. USC Upstate (2/2/09) Defensive rebounds (since 1987-88) I7, Elizabeth Kitley vs. Gardner-Webb (12/6/20) Total rebounds Assists I3 (5x), last by Elizabeth Kitley vs. Wake Forest (1/17/21) Assists I3 (5x), last by Chanette Hicks at Illinois (11/30/17) Turnovers I3, Sherry Banks vs. George Washington (1/21/97) Steals Blocks Blocks	3FG made	9, Cayla King vs. Mount St. Mary's (11/7/22)
Free throws attempted 18, Nikki Davis at Miami (1/24/10) Free throws made without a miss 13, Sue Logsdon vs. William & Mary (1/2/91) Offensive rebounds (since 1987-88) 11, Utaha Drye vs. USC Upstate (2/2/09) Defensive rebounds (since 1987-88) 17, Elizabeth Kitley vs. Gardner-Webb (12/6/20) Total rebounds 21 (4x), last by Elizabeth Kitley vs. Wake Forest (1/17/21) Assists 13 (5x), last by Chanette Hicks at Illinois (11/30/17) Turnovers 13, Sherry Banks vs. George Washington (1/21/97) Steals 9, Taiqua Brittingham vs. Northwestern (12/22/83) Blocks 9 (3x), last by Susan Walvius (1/4/86)	3FG attempts	20, Aisha Sheppard vs. Notre Dame (1/21/21)
Free throws made without a miss 13, Sue Logsdon vs. William & Mary (1/2/91) Offensive rebounds (since 1987-88) 11, Utaha Drye vs. USC Upstate (2/2/09) Defensive rebounds (since 1987-88) 17, Elizabeth Kitley vs. Gardner-Webb (12/6/20) Total rebounds 21 (4x), last by Elizabeth Kitley vs. Wake Forest (1/17/21) Assists 13 (5x), last by Chanette Hicks at Illinois (11/30/17) Turnovers 13, Sherry Banks vs. George Washington (1/21/97) Steals 9, Taiqua Brittingham vs. Northwestern (12/22/83) Blocks 9 (3x), last by Susan Walvius (1/4/86)	Free throws made	16, Amy Wetzel vs. Wisconsin (3/14/1998)
Offensive rebounds (since 1987-88) Defensive rebounds (since 1987-88) 17, Elizabeth Kitley vs. Gardner-Webb (12/6/20) Total rebounds 21 (4x), last by Elizabeth Kitley vs. Wake Forest (1/17/21) Assists 13 (5x), last by Chanette Hicks at Illinois (11/30/17) Turnovers 13, Sherry Banks vs. George Washington (1/21/97) Steals 9, Taiqua Brittingham vs. Northwestern (12/22/83) Blocks	Free throws attempted	18, Nikki Davis at Miami (1/24/10)
Defensive rebounds (since 1987-88) 17, Elizabeth Kitley vs. Gardner-Webb (12/6/20) Total rebounds 21 (4x), last by Elizabeth Kitley vs. Wake Forest (1/17/21) Assists 13 (5x), last by Chanette Hicks at Illinois (11/30/17) Turnovers 13, Sherry Banks vs. George Washington (1/21/97) Steals Blocks 9, Taiqua Brittingham vs. Northwestern (12/22/83) Blocks	Free throws made without a miss	13, Sue Logsdon vs. William & Mary (1/2/91)
Total rebounds 21 (4x), last by Elizabeth Kitley vs. Wake Forest (1/17/21) Assists 13 (5x), last by Chanette Hicks at Illinois (11/30/17) Turnovers 13, Sherry Banks vs. George Washington (1/21/97) Steals 9, Taiqua Brittingham vs. Northwestern (12/22/83) Blocks 9 (3x), last by Susan Walvius (1/4/86)	Offensive rebounds (since 1987-88)	11, Utaha Drye vs. USC Upstate (2/2/09)
Assists 13 (5x), last by Chanette Hicks at Illinois (11/30/17) Turnovers 13, Sherry Banks vs. George Washington (1/21/97) Steals 9, Taiqua Brittingham vs. Northwestern (12/22/83) Blocks 9 (3x), last by Susan Walvius (1/4/86)	Defensive rebounds (since 1987-88)	17, Elizabeth Kitley vs. Gardner-Webb (12/6/20)
Turnovers 13, Sherry Banks vs. George Washington (1/21/97) Steals 9, Taiqua Brittingham vs. Northwestern (12/22/83) Blocks 9 (3x), last by Susan Walvius (1/4/86)	Total rebounds	21 (4x), last by Elizabeth Kitley vs. Wake Forest (1/17/21)
Steals 9, Taiqua Brittingham vs. Northwestern (12/22/83) Blocks 9 (3x), last by Susan Walvius (1/4/86)	Assists	13 (5x), last by Chanette Hicks at Illinois (11/30/17)
Blocks 9 (3x), last by Susan Walvius (1/4/86)	Turnovers	13, Sherry Banks vs. George Washington (1/21/97)
	Steals	9, Taiqua Brittingham vs. Northwestern (12/22/83)
Minutes Played 54 (2x), last by Katie O'Connor vs. Dayton (2/27/1999)	Blocks	9 (3x), last by Susan Walvius (1/4/86)
	Minutes Played	54 (2x), last by Katie O'Connor vs. Dayton (2/27/1999)

VIRGINIA TECH TEAM

WARDANIAN I EDIT I ENIT	
Most points scored	117 at Mercer (2/16/87)
Most points combined	201 (2x), last at Dayton (1/18/97)
Most points scored at home	105 (3x), last vs. Saint Francis (11/5/19)
Most points scored on the road	117 at Mercer (2/16/87)
Most points scored in a quarter	39 vs. Maryland Eastern Shore (12/6/17) in 3Q
Most points scored in a half	67 at Charleston (12/14/84) in 2H
Fewest points scored in a quarter	2 at Virginia (1/26/17)
Fewest points scored in a half	8 (2x), last at Miami (2/5/15) in 1H
Fewest points combined	73 at Boston College (1/5/12)
Largest margin of victory	67 vs. Wagner (11/10/17)
Worst defeat	60, vs. Old Dominion (1/27/78)
Most points in a loss	90, at Clemson (12/29/84)
Fewest points scored	26, at Duke (1/16/03)
Fewest points allowed	24, vs. USC Upstate (11/14/22)
Most points allowed	108, vs. Old Dominion (1/27/78)
FG made	51, at Mercer (2/16/87)
FG attempted	94, vs. Appalachian State (11/17/79)
FG percentage	66.1 ,vs. Appalachian State (11/17/79)
3FG made	18, vs. Wichita State (12/21/19)
3FG attempted	39, vs. Notre Dame (1/21/21)
3FG made (both teams)	26, at NC State (1/24/21)
3FG attempted (both teams)	70, vs. USC Upstate (11/6/18)
Free throws made	43, vs. Yale (1/9/82)
Free throws attempted	58, vs. Yale (1/9/82)
Most FT made without a miss	20, vs. Duke (12/30/21)
Offensive rebounds (since 1987-88)	43, vs. Liberty (1/8/90)
Defensive rebounds (since 1987-88)	49, vs. Gardner-Webb (12/6/20)
Total rebounds	75, vs. Liberty (1/8/90)
Assists	38, at Mercer (2/16/87)
Fewest turnovers	6 (5x), last vs. Radford (12/12/21)
Most turnovers	46, at James Madison (2/16/78)
Steals	23, at Florida State (12/17/79)
Blocks	14, vs. East Tennessee State (12/21/92)

CAREER GAMES STARTED

	Streak	22-23	Career	ACC
Georgia Amoore	60	12	68	35
Chloe Brooks	0	0	0	0
Charlise Dunn	0	0	0	0
Clara Ford ²	0	0	18	12
Taylor Geiman	0	0	0	0
D'Asia Gregg	0	0	0	0
Cayla King	12	12	64	34
Elizabeth Kitley	13	12	99	<u>55</u>
Ashley Owusu ³	0	7	82	0
Taylor Soule ²	69	12	114	<u>57</u>
Kayana Traylor ¹	4	4	84	8
Maddie Vesjicky	0	0	0	0
Carleigh Wenzel	0	0	0	0

- ¹ includes games played for Purdue
- ² includes games played for Boston College
- ³ includes games played for Maryland



NON-CONFERENCE BREAKDOWN

Team	NET	Result
Mount St. Mary's	321	W, 101-45
Bucknell	209	W, 67-41
USC Upstate	354	W, 79-24
Kentucky*	109	W, 82-74
Missouri*	41	W, 73-57
Longwood	349	W, 89-28
Nebraska	31	W, 85-54
at Tennessee	22	W, 59-56
UNC Asheville	301	W, 86-48
at High Point	238	W, 86-66

Tech traveled to Nassau in The Bahamas to compete in the Baha Mar Pink Flamingo Championship where they defeated Kentucky and Missouri.





MISCELLANEOUS STATS

MOST FIRST HALF POINTS

vs. Kentucky (11/21/22) Virginia Tech Opponents 19 vs. Mount St. Mary's (11/7/22)

FEWEST FIRST HALF POINTS

Virginia Tech vs. Notre Dame (12/18/22) 22 vs. USC Upstate (11/14/22) Opponents

LARGEST HALFTIME LEAD

Virginia Tech vs. Longwood (11/27/22) 31 Opponents none

LARGEST HALFTIME LEAD BLOWN

Virginia Tech none

Opponents vs. Missouri (11/23/22)

LARGEST HALFTIME DEFICIT

Virginia Tech vs. Missouri (11/23/22) 31 Opponents vs. Longwood (11/27/22)

LARGEST HALFTIME DEFICIT OVERCOME

Virginia Tech 2 vs. Missouri (11/23/22) Opponents none

MOST SECOND HALF POINTS

Virginia Tech vs. Mount St. Mary's (11/7/22) Opponents vs. Kentucky (11/21/22)

FEWEST SECOND HALF POINTS

2x, last vs. Notre Dame (12/18/22) Virginia Tech Opponents vs. USC Upstate (11/14/22)

BIGGEST DEFICIT OVERCOME

vs. Missouri (11/23/22) Virginia Tech Opponents vs. Notre Dame (12/18/22)

LARGEST MARGIN OF VICTORY

vs. Longwood (11/27/22) Virginia Tech 61 Opponents vs. Notre Dame (12/18/22) STARTING LINEUP

Amoore, Owusu, King, Soule, Kitley 7-0 Amoore, Traylor, King, Soule, Kitley 4-1

BEST QUARTERS

Points scored Points allowed FG made FG% 3FG made 3FG% (min 5 attempts) FT made

WORST QUARTERS

Points scored Points allowed FG made FG% 3FG made

3FG% (min 5 attempts)

FT made

33, 4Q vs. Mount St. Mary's (11/7/22) 4 (2x), last 1Q vs. Longwood (11/27/22) 11 (4x), last 3Q at High Point (12/21/22) 76.9, 2Q at Boston College (12/7/22) 6, 3Q vs. Mount St. Mary's (11/7/22) 60%, 2x last 4Q vs. Missouri (11/23/22) 9, 4Q vs. Nebraska (12/1/22)

6, 2Q vs. Notre Dame (12/18/22) 26, 3Q vs. Kentucky (11/21/22) 2, 2Q vs. Notre Dame (12/18/22) 11.8%, 2Q vs. Notre Dame (12/18/22) 0, last 4Q at High Point (12/21/22) 0%, 2Q vs. USC Upstate (11/14/22) 1 (6x), last 4Q vs. Notre Dame (12/18/22)

A Look At Virginia Tech's Record This Season ...

Ouick Overview	Record	
Overal Record	11-1	
Lone	6-1	
Miray	3-0	
Neutral	2-0	
Conference	1-1	

By Weekday	Record	Home	Road
Sunday	3-1	2-1	1-0
Moneay	3-0	2-0	1-0
Tuesday	0-0	0-0	0-0
Wednesday	3-0	0-0	3-0
Thorsday	1-0	1-0	0-0
Friday	1-0	1-0	0-0
No. a. condition		0.0	0.0

In Games	Record	
vs. teams .500+ (or day of game)	8-1	
vs. sub-,500 teams (or day of game)	3-0	
In overtime	0-0	
Decided by 3 or less	1-0	
Decided by 10 or more	9-1	

By Month	Record	Ноте	Road
November	6-0	4-0	2-0
December	5-1	2-1	3-0
January	0-0	0-0	0-0
February	0-0	0-0	0-0
March	0-0	0-0	0-0
April	0-0	0-0	0-0

Making Banasal Millian	Beered
Hokies Record When	Record
They shoot .500 +	5-0
They shoot 450498	3-0
They shoot .449 or less	3-1
They score 70+	9-0
They score 62-69	1-3
They score 69 or less	1-1
They have = or more rebounds	9-1
They have = or more assists	11-0
They have = or more steals	7-0
They have = or more turnovers	3-1
They have = or higher HG %	10-0
Ahead or tied at end of 1st Qtr	10-1
Ahead or tied at halftime	18-1
Ahead or tied at end of 3rd Qtr	11-1
They have 4+ Players in Double Figures	9-0

Hobies Record When	Record
Opp. shoot .500 +	1-0
Opp. shoot .450 = .489	0-0
Opp. shoot .449 or less	10-1
Opp. score 70+	1-0
Opp. score 80-69	*-1
Opp. score 59 or less	9-0
Opp. has more rebounds	2-0
Opp. has more assists	0-1
Opp. has more steals	4-1
Opp. has more turnovers	8-0
Opp. has a higher HS%	1-1
Behind at end of 1st Qtr	1-0
Behind at haftime	1-0
Behind at end of 3rd Qtr	0-0
Opp has 4+ Players in Double Figures	1-1

Virginia Tech Women's Basketball Records

A Look At Virginia Tech's Record Under Kenny Brooks ...

_						
Quick Overview	Record					
Overall Record	134 70					
Home	81 25					
Away	36 33					
Neutral	17 12					
Conference	49 53					

By Month	Record	Ноте	Road
November	40 4	26.0	14 4
Dacamber	35-7	23-4	12-3
January	18-27	12-11	7-76
February	24-20	12-10	12-10
March	16-12	8-3	8-12
April	0-0	0-3	0-0

By Weektlay	Record	Ноте	Road
Suncay	35 28	25 14	13 14
Monday	10.1	7.0	3 1
Tuesday	11 4	8.0	3 4
Wednesday	11.3	6.1	5.2
Thursday	39 22	20 10	19 12
Friday	15.7	10 D	5.7
Saturday	10.5	5.0	5.5

FIGURE 2 FIELDS & STITLES	HECOILE
They shoot .500	35.3
They shoot .450499	33-8
They shoot 449 or less	86-59
They accore 70-	101-18
They accore 60-69	27-25
They acore 59 or less	6-29
They have = or more rebounds	99-24
They have = or more essists	112-24
They have = or more steals	79-20
They have = or more turnovers	55-50
They have = or higher FC%	118-14
Ahead or tied at end of 1st Qtr	107-31
Ahead or tied at helftime	109-31
Ahead or tied at end of Src Qtr	122-14
They pays 44 Dispers to Double Floures	79.5

M Games	Record
vs. teams .500+ (or day of game)	100 66
vs. subil.500 teams (or day of game)	34 4
In evertime	4 4
Decided by 3 or less	9 14
Decision by 10 or more	93 32

Hakles Record When	Record
Opp. shoot .500 i	E 17
Opp. shoot 453 - 489	5-11
Opp. shoot 7/49 or less	123-12
Opp. score 70+	14-47
Opp. score 60-69	48-18
Opp. score 59 or less	74-5
Opp. has more relocunds.	35-46
Opp. has more essists	22-46
Opp. has more steels	55-50
Opp. has more turnovers	79-20
Opp. has a higher FO%	18-58
Behind et end of 1st Qor	27-39
Behind at halftime	25-39
Behind at end of 3rd Qtr	12-55
Opp has 4- Players in Double Figures	18-33



Official Basketball Box Score - Final

Virginia Tech at High Point

12/21/22 Qubein Center, High Point 2022-23 Women's Basketball Game Time: 7:00 PM Game Duration: 1:45 Attendance: 1,378

Officials: Kristie Weed, Chad Tucker, Simone Redd

Virgir	nia Tech - 86	Re	cord: 11	-1	-						_						
			FG	3P	FT	Re	bou	ınds	Fo	uls	TP	۸6	то	СТ	Blo	cks	+/-
NO.	Name	Min	M-A	M-A	M-A	OR	DR	TOT	PF	FD		AS	10	31	BS	ВА	+/-
13	Taylor Soule F	31:56	11-18	0-0	2-3	4	3	7	3	5	24	2	0	2	0	1	27
33	Elizabeth Kitley C	33:26	11-14	0-0	3-4	4	3	7	2	10	25	7	2	0	4	1	28
5	Georgia Amoore G	30:45	3-9	1-6	2-2	0	0	0	5	3	9	1	0	1	0	0	14
22	Cayla King G	28:22	0-4	0-4	0-0	0	2	2	2	0	0	1	1	0	1	0	11
23	Kayana Traylor G	34:44	7-10	3-6	5-5	0	3	3	1	3	22	7	1	1	0	0	24
11	D'asia Gregg	22:42	2-5	0-1	0-0	1	4	5	0	0	4	2	5	0	1	0	4
35	Taylor Geiman	09:20	0-0	0-0	0-0	0	1	1	0	1	0	1	0	0	0	0	4
32	Clara Ford	06:17	0-1	0-0	0-0	2	0	2	1	0	0	0	0	0	0	0	-9
10	Charlise Dunn	00:42	0-0	0-0	0-0	0	0	0	0	0	0	0	0	0	0	0	-3
14	Maddie Vejsicky	01:46	0-0	0-0	2-2	0	0	0	0	1	2	0	0	0	0	0	0
Tear	n		•			1	4	5			0		0				
Tota	ls		34-61	4-17	14-16	12	20	32	14	23	86	21	9	4	6	2	20

Technical Fouls::NONE

	Shooti	ng By Pe	eriod
1 st	FG%	7-17	41.2%
	3PT%	1-6	16.7%
	FT%	2-2	100%
2 nd	FG%	10-14	71.4%
	3PT %	1-3	33.3%
	FT%	4-4	100%
3 rd	FG%	11-19	57.9%
	3PT %	2-5	40.0%
	FT%	2-2	100%
4 th	FG%	6-11	54.5%
	3PT%	0-3	0.0%
	FT%	6-8	75%
GM	FG%	34-61	55.7%
	3PT%	4-17	23.5%
	FT%	14-16	87.5%

Dead Ball Rebounds: 1, 0

ligh Point - 66 Record: 2-

			FG	3P	FT	Re	bou	ınds	Fo	uls	TP	46	то	СТ	Blo	cks	+/-
NO.	Name	Min	M-A	M-A	M-A	OR	DR	тот	PF	FD	IP	2	2	5	BS	ВА	+/-
2	Nakyah Terrell G	22:47	4-7	0-0	2-2	0	5	5	1	2	10	3	3	2	1	2	-18
5	Claire Wyatt G	24:47	6-9	5-7	0-0	0	1	1	5	2	17	2	1	0	0	1	-10
11	Jordan Edwards G	26:18	1-5	1-1	1-2	1	2	3	2	1	4	5	5	1	0	0	-22
12	Jenson Edwards G	30:48	4-7	1-2	0-0	0	1	1	4	2	9	0	4	0	0	1	-11
21	Skyler Curran G	25:28	3-9	0-5	1-1	0	3	3	5	3	7	0	1	0	1	0	-24
10	Callie Scheier	29:56	4-5	1-1	2-2	0	0	0	1	1	11	2	0	1	0	0	-10
3	Nevaeh Zavala	16:16	1-4	0-1	0-0	1	0	1	2	0	2	0	0	1	0	1	-7
14	Anna Hager	15:12	1-2	0-0	1-1	0	1	1	2	2	3	0	2	0	0	1	-4
1	Lalmani Simmons	03:17	0-0	0-0	1-2	0	2	2	0	1	1	1	0	0	0	0	2
22	Shakira Baskerville	03:17	1-1	0-0	0-0	0	0	0	0	0	2	0	1	0	0	0	2
30	Teegan Pifher	01:54	0-0	0-0	0-0	0	0	0	1	0	0	0	0	0	0	0	2
Tear	n					3	0	3			0		0				
Tota	ls		25-49	8-17	8-10	5	15	20	23	14	66	13	17	5	2	6	-20

Technical Fouls::NONE

	Shooti	ng By P	eriod
1 st	FG%	6-12	50.0%
	3PT%	2-4	50.0%
	FT%	2-2	100%
2 nd	FG%	7-11	63.6%
	3PT%	1-4	25.0%
	FT%	1-2	50%
3 rd	FG%	5-14	35.7%
	3PT%	3-5	60.0%
	FT%	1-1	100%
4 th	FG%	7-12	58.3%
	3PT%	2-4	50.0%
	FT%	4-5	80%
GM	FG%	25-49	51.0%
	3PT%	8-17	47.1%
	FT%	8-10	80.0%

Dead Ball Rebounds: 1, 1

	VT	HPU				
Biggest lead	25 (4 th 4:16)	2 (1 st 8:17)				
Best Scoring Run	12(4 th 9:40)	5(1 st 4:57)				
Lead Changes	7					
Times Tied	2					
Time with Lead	34:44	03:19				

Points from	۷T	HPU
Turnovers	23	8
Paint	58	26
Second Chance	10	2
Fast Breaks	7	1
Bench	6	19

Period by Period Scoring											
	1st	1st 2nd 3rd 4th TOT									
VT	17	25	26	18	86						
HPU	16	16	14	20	66						





WOMEN'S BASKETB



86 66 AT

(2-8, 0-0 BIG SOUTH) PANTHERS

QUBEIN ARENA (1,378) · HIGH POINT, NC · DEC. 21, 2022

GAME NOTES

- The Hokies won the opening tipoff of the game.
- · High Point scored the game's first points (on a Nakyah Terrell FG).
- D'asia Gregg was the first player off the VT bench in the game.
- Virginia Tech is now 4-0 all-time against High Point.
- The Hokies wore maroon uniforms for the second time this season. They are 2-0 in them.

HEAD COACH KENNY BROOKS

- Record moves to 135-70 at VT and 472-192
- Career record in December moves to 93-35.
- Has gone unbeaten in non-conference play at VT four times.

VIRGINIA TECH TEAM NOTES

- Tech had three players score in double figures against the Panthers: Elizabeth Kitley (25), Taylor Soule (24) and Kayana Traylor
- It was the first time in program history that VT had three athletes score 20+ points in a single game.

THE HOKIES' STARTING FIVE

- G Georgia Amoore
- G Kayana Traylor
- G Cayla King
- F Taylor Soule
- C Elizabeth Kitley

CAREER GAMES STARTED

	Streak	22-23	Career	ACC
Georgia Amoore	60	12	68	35
Chloe Brooks	0	0	0	0
Charlise Dunn	0	0	0	0
Clara Ford ²	0	0	18	12
Taylor Geiman	0	0	0	0
D'Asia Gregg	0	0	0	0
Cayla King	12	12	64	<u>35</u>
Elizabeth Kitley	13	12	99	54
Ashley Owusu ³	0	7	82	0
Taylor Soule ²	69	12	114	<u>57</u>
Kayana Traylor ¹	5	5	85	8
Maddie Vesjicky	0	0	0	0
Carleigh Wenzel	0	0	0	0

- ¹ includes games played for Purdue
- ² includes games played for Boston College
- ³ includes games played for Maryland

PLAYER NOTES G GEORGIA AMOORE

- Scored nine points in the game (3-9 FG).
- · Recorded an assist and a steal.

F D'ASIA GREGG

· Scored four points and pulled down five rebounds.

F TAYLOR SOULE

- Scored a season-high 24 points (11-18 FG).
- Also pulled down seven rebounds, had two assists and two steals.

G KAYANA TRAYLOR

- Scored a season-high 23 points (7-10 FG), scoring three 3FG for the first time this season.
- Tied a season high with seven assists in the game.
- Went 5-5 from the field in the third quarter.

G CAYLA KING

- Did not score for the second straight game (0-4 FG).
- Recorded two rebounds, an assist and a block

C ELIZABETH KITLEY

- Tied a season best with 25 points (11-14 FG).
- · Added seven rebounds and a career-high seven assists in the game.
- Blocked four shots.

G MADDIE VEJSICKY

Scored two points from the free throw line.



HOKIE STATISTICAL LEADERS (SINGLE GAME)

POINTS

Tonight 25, Elizabeth Kitley 33, Cayla King vs. Mount St. Season Mary's (11/7/22)

Tonight

7, Soule & Kitley 20, Elizabeth Kitley vs. Notre Season

Dame (12/18/22)

ASSISTS

Tonight 7, Kayana Traylor

Season 11, Georgia Amoore vs. Nebraska

(12/1/22)

RI OCKS Tonight

4, Elizabeth Kitley 6, Elizabeth Kitley vs. Mount St. Season

Mary's (11/7/22)

STEALS Season

Tonight 2, Taylor Soule

4, Taylor Soule vs. Mount St.

Mary's (11/7/22)

MINUTES

Tonight 35, Kayana Traylor

40:00, Georgia Amoore at Season Boston College (12/6/22)

FIELD GOALS MADE

11, Soule & Kitley Tonight Season 11 (3x), twice tonight

FIELD GOALS ATTEMPTED

18, Taylor Soule Tonight

Season 21, Elizabeth Kitley vs. Nebraska

(12/1/22)

3-PT. FTELD GOALS MADE

Tonight 3, Kayana Traylor 9, Cayla King vs. Mount St.

Mary's (11/7/22)

3-PT. FIELD GOALS ATTEMPTED

Toniaht 6, Amoore & Traylor 16, Cayla King vs. Mount St. Season

Mary's (11/7/22)

Tonight 5, Kayana Traylor

9, Elizabeth Kitley vs. Kentucky Season

(11/21/22)

FREE THROWS ATTEMPTED

5, Kayana Traylor Toniaht

12, Kayana Traylor vs. Longwood Season

(11/27/22)



Virginia Tech Women's Basketball Virginia Tech Combined Team Statistics (as of Dec 24, 2022) All Games



RECORD:	OVERALL	HOME	AWAY	NEUTRAL
ALL GAMES	11-1	6-1	3-0	2-0
CONFERENCE	1-1	0-1	1-0	0-0
NON-CONFERENCE	10-0	6-0	2-0	2-0

					Tota	I	3-Po	int	F-Thre	ow		Rebo	unds									
##	Player	gp-gs	min	avg	fg-fga	fg%	3fg-fga	3fg%	ft-fta	ft%	off	def	tot	avg	pf	dq	а	to	blk	stl	pts	avg
33	Elizabeth Kitley	12-12	391	32.6	91-167	.545	1-4	.250	46-61	.754	33	106	139	11.6	24	0	22	23	29	9	229	19.1
23	Kayana Traylor	11-5	317	28.8	46-106	.434	13-42	.310	38-50	.760	5	39	44	4.0	20	0	37	19	3	13	143	13.0
5	Georgia Amoore	12-12	401	33.4	49-136	.360	25-88	.284	27-34	.794	5	31	36	3.0	24	1	72	29	0	10	150	12.5
13	Taylor Soule	12-12	328	27.3	53-102	.520	4-12	.333	29-38	.763	44	23	67	5.6	35	2	21	18	1	15	139	11.6
15	Ashley Owusu	7-7	168	24.0	27-54	.500	6-10	.600	13-18	.722	9	10	19	2.7	10	0	11	14	1	3	73	10.4
22	Cayla King	12-12	346	28.8	37-86	.430	33-78	.423	5-8	.625	7	25	32	2.7	28	0	15	8	6	10	112	9.3
11	D'asia Gregg	12-0	249	20.8	17-40	.425	7-20	.350	9-12	.750	12	48	60	5.0	24	0	15	23	4	3	50	4.2
10	Charlise Dunn	9-0	59	6.6	5-14	.357	2-11	.182	3-3	1.000	0	2	2	0.2	5	0	0	2	2	3	15	1.7
32	Clara Ford	8-0	50	6.3	4-7	.571	0-0	.000	2-2	1.000	6	10	16	2.0	4	0	0	3	1	0	10	1.3
14	Maddie Vejsicky	5-0	15	3.0	1-5	.200	1-4	.250	2-2	1.000	1	2	3	0.6	3	0	0	2	0	1	5	1.0
35	Taylor Geiman	11-0	76	6.9	2-9	.222	2-9	.222	0-0	.000	3	5	8	0.7	6	0	5	2	2	2	6	0.5
	Total	12	2400		332-726	.457	94-278	.338	174-228	.763	137	332	469	39.1	183	3	198	148	49	69	932	77.7
	Opponent	12	2400		232-657	.353	47-189	.249	103-150	.687	104	264	368	30.7	261	10	111	207	38	67	614	51.2

TEAM STATISTICS	VT	OPP
SCORING	932	614
Starters	771	449
Bench	161	165
Points per game	77.7	51.2
Scoring margin	+26.5	-
FIELD GOALS-ATT	332-726	232-657
Field goal pct	.457	.353
3 POINT FG-ATT	94-278	47-189
3-point FG pct	.338	.249
3-point FG made per game	7.8	3.9
FREE THROWS-ATT	174-228	103-150
Free throw pct	.763	.687
F-Throws made per game	14.5	8.6
REBOUNDS	469	368
Rebounds per game	39.1	30.7
Rebounding margin	+8.4	-
ASSISTS	198	111
Assists per game	16.5	9.3
TURNOVERS	148	207
Turnovers per game	12.3	17.3
Turnover margin	+4.9	-
Assist/turnover ratio	1.3	0.5
STEALS	69	67
Steals per game	5.8	5.6
BLOCKS	49	38
Blocks per game	4.1	3.2
WINNING STREAK	1	-
Home win streak	0	-
ATTENDANCE	16,656	10,997
Home games-Avg/Game	7-2,379	3-3,666
Neutral site-Avg/Game	-	2-0

Score by Periods	1st	2nd	3rd	4th	Totals
Virginia Tech	227	211	259	235	932
Opponents	108	155	180	171	614

Date	Opponent		Score	Att.
11/07/22	MOUNT ST. MARY'S	W	101-45	2104
11/11/22	BUCKNELL	W	67-41	2268
11/14/22	USC UPSTATE	W	79-24	1486
11/21/22	vs Kentucky	W	82-74	0
11/23/22	vs Missouri	W	73-57	0
11/27/22	LONGWOOD	W	89-28	1913
12/01/22	NEBRASKA	W	85-54	2651
12/04/22	at Tennessee	W	59-56	8507
* 12/07/22	at Boston College	W	73-58	1112
12/11/22	UNC ASHEVILLE	W	86-48	2028
* 12/18/22	(5) NOTRE DAME	L	52-63	4206
12/21/22	at High Point	W	86-66	1378

^{* -} Conference game

VIRGINIA TECH IN THE NCAA RANKINGS

Virginia Tech - 2022-23 Women's Basketball Ranking Summary thru games 12/23/2022

Statistic	National Rank	Conference Rank	Value	National Leader	Value	Conference Leader	Value
Assist/Turnover Ratio (350 ranked)	15	1	1.34	Colorado St.	2.03	Virginia Tech	1.34
Assists Per Game (350 ranked)	45	4	16.5	UConn	21.8	Notre Dame	18.5
Blocks Per Game (350 ranked)	70	11	4.1	South Carolina	10.2	Florida St.	7.0
Field Goal Percentage (350 ranked)	36	4	45.7	UConn	52.7	Notre Dame	49.8
Field Goal Percentage Defense (350 ranked)	37	7	35.3	South Carolina	26.2	Duke	31.9
Fouls Per Game (350 ranked)	73	3	15.2	Providence	11.8	NC State	12.3
Free Throw Attempts Per Game (350 ranked)	96	8	19.00	Evansville	29.12	Notre Dame	25.18
Free Throw Percentage (350 ranked)	39	3	76.3	Green Bay	81.0	Louisville	77.6
Free Throws Made Per Game (350 ranked)	47	4	14.50	Evansville	20.62	Notre Dame	18.82
Rebound Margin (350 ranked)	40	8	8.4	LSU	23.4	Notre Dame	15.2
Rebounds (Defensive) Per Game (350 ranked)	81	9	27.7	Drake	36.6	Notre Dame	31.9
Rebounds (Offensive) Per Game (350 ranked)	202	15	11.4	Troy	24.5	Virginia	16.4
Rebounds Per Game (349 ranked)	115	14	39.08	Troy	54.09	Virginia	47.38
Scoring Defense (350 ranked)	7	2	51.2	South Carolina	43.8	Duke	49.2
Scoring Margin (349 ranked)	8	1	26.5	LSU	44.0	Virginia Tech	26.5
Scoring Offense (350 ranked)	36	6	77.7	LSU	94.8	Florida St.	87.9
Steals Per Game (350 ranked)	319	14	5.8	Grand Canyon	15.6	Clemson	11.3
Three Point Attempts Per Game (350 ranked)	74	2	23.2	FGCU	32.1	Wake Forest	24.0
Three Point Percentage (350 ranked)	88	5	33.8	UConn	42.7	NC State	39.8
Three Point Percentage Defense (350 ranked)	18	3	24.9	South Carolina	20.9	Georgia Tech	21.1
Three Pointers Per Game (350 ranked)	55	1	7.8	Columbia	10.8	Virginia Tech	7.8
Turnover Margin (350 ranked)	41	2	4.92	Ohio St.	12.08	North Carolina	5.64
Turnovers Forced Per Game (350 ranked)	152	10	17.25	Niagara	28.00	Clemson	21.08
Turnovers Per Game (350 ranked)	14	1	12.3	Colorado St.	8.7	Virginia Tech	12.3
Winning Percentage (343 ranked)	10	2	91.7	6 teams tied	100.0	Virginia	92.3

INDIVIDUALS IN THE NCAA RANKINGS

u u		National	Conference		National Leader		Conference	
Statistic	Player	Rank	Rank	Value	National Leader	Value	Leader	Value
Assist/Turnover Ratio (250 ranked)	Georgia Amoore	39	4	2.48	McKenna Hofschild, Colorado St.	4.84	Jordyn Oliver, Duke	4.09
	Kayana Traylor	92	10	1.95				
Assists (139 ranked)	Georgia Amoore	13	3	72	Taina Mair, Boston College	113	Taina Mair, Boston College	113
Assists Per Game (248 ranked)	Georgia Amoore	15	_		Nika Muhl, UConn	10.1	Olivia Miles, Notre Dame	7.6
	Kayana Traylor	222	13	3.4				
Blocks (134 ranked)	Elizabeth Kitley	11	2	29	Brooke Flowers, Saint Louis	63	Makayla Timpson, Florida St.	32
Blocks Per Game (250 ranked)	Elizabeth Kitley	13	1	2.42	Brooke Flowers, Saint Louis	4.20	Elizabeth Kitley, Virginia Tech	2.42
Double Doubles (47 ranked)	Elizabeth Kitley	4	1		Lauren Gustin, BYU Angel Reese, LSU	12 12	Elizabeth Kitley, Virginia Tech	9
Field Goal Attempts (150 ranked)	Elizabeth Kitley	73	5	167	Aneesah Morrow, DePaul	298	Ta'Niya Latson, Florida St.	242
Field Goal Percentage (250 ranked)	Elizabeth Kitley	42	2	54.5	Taylor Thierry, Ohio St.	73.0	Makayla Timpson, Florida St.	64.5
Field Goals (147 ranked)	Elizabeth Kitley	16	2	91	Maddy Siegrist, Villanova	135	Ta'Niya Latson, Florida St.	122
Free Throw Attempts (149 ranked)	Elizabeth Kitley	68	6	61	Caitlin Clark, Iowa	107	Ta'Niya Latson, Florida St.	105
	Kayana Traylor	149	12	50				
Free Throw Percentage (250 ranked)	Kayana Traylor	221	12		Brynna Maxwell, Gonzaga	97.6	Amari Robinson, Clemson	90.9
	Elizabeth Kitley	233						
Free Throws (150 ranked)	Elizabeth Kitley	75	7		Caitlin Clark, Iowa	89	Ta'Niya Latson, Florida St.	87
	Kayana Traylor	150		38				
Minutes Per Game (150 ranked)	Georgia Amoore	134	4		Gabi Vidmar, Cal St. Fullerton		Taina Mair, Boston College	37.01
Points (198 ranked)	Elizabeth Kitley	31	4		Maddy Siegrist, Villanova	_	Ta'Niya Latson, Florida St.	350
Points Per Game (250 ranked)	Elizabeth Kitley	30	4		Keishana Washington, Drexel	_	Ta'Niya Latson, Florida St.	25.0
Rebounds (148 ranked)	Elizabeth Kitley	6	1		Lauren Gustin, BYU	_	Elizabeth Kitley, Virginia Tech	139
Rebounds (Defensive) Per Game (30 ranked)	Elizabeth Kitley	3	1	8.8	Lauren Gustin, BYU	_	Elizabeth Kitley, Virginia Tech	8.8
Rebounds (Offensive) Per Game (28 ranked)					Destiny Thomas, UCF	5.8	Mir McLean, Virginia	4.1
Rebounds Per Game (247 ranked)	Elizabeth Kitley	7	1	11.6	Angel Reese, LSU	14.7	Elizabeth Kitley, Virginia Tech	11.6
Steals (150 ranked)					Dontavia Waggoner, Boston College	50	Dontavia Waggoner, Boston College	50
Steals Per Game (244 ranked)					Ny'Ceara Pryor, Sacred Heart	4.09	Dontavia Waggoner, Boston College	3.33
Three Point Attempts (142 ranked)	Georgia Amoore	34	2		Sammie Puisis, South Fla.	120	Jewel Spear, Wake Forest	93
	Cayla King	76	4	78				
Three Point Percentage (206 ranked)	Cayla King Georgia Amoore	67 200	5 10		Brynna Maxwell, Gonzaga	53.3	Diamond Johnson, NC State	51.9

CARLEIGH WENZEL

FRESHMAN 6-FOOT-0 GUARD

San Antonio, Texas (Antonian College Prep) • Major is sports media and analytics

#1



POINTS

Season Career

REBOUNDS

Season -Career -

ASSTSTS

Season -Career -

BLOCKS

Season Career

STEALS

Season -Career -

MINUTES

Season -Career -

FIELD GOALS MADE

Season -Career -

FIELD GOALS ATTEMPTED

Season - Career -

3-PT. FIELD GOALS MADE

Season -Career -

3-PT. FIELD GOALS ATTEMPTED

Season -Career -

FREE THROWS MADE

Season -Career -

FREE THROWS ATTEMPTED

Season -Career

PRIOR TO TECH

- In her prep career at O'Connor High School she played for two seasons scoring over 1,000 points with a career-high 37 in the first round of the playoff her sophomore season. Wenzel was named the Express News Newcomer of the Year her freshman season and the team's Offensive MVP the following season. With Antonian, Wenzel reached the 1,500-point plateau and earned a plethora of accolades
- She is a four star, 94-rated talent according to ESPN HoopGurlz. The 44th-highest rated player in the class of 2022, Wenzel is the tenth-highest rated guard.

QUOTING COACH BROOKS

Carleigh is an elite shooter that plays with a confident flair. She can shoot the ball in a variety of ways and has outstanding range. She played a significant role on one of the best AAU teams I saw this summer. I can't wait to see the impact she makes on our program.

WENZEL TO EARN REDSHIRT

 Kenny Brooks announced on Nov. 7, 2022 that Wenzel would redshirt during her freshman season.

2022-23 GAME-BY-GAME STATS

OPPONENT	DATE	GP	GS	MIN	FG-FGA	PCT	3FG-FGA	PCT	FT-FTA	PCT	OFF	DEF	TOT	Α	T/O	BLK	STL	PTS
Mount St. Mary's	Nov. 7	DNP																
Bucknell	Nov. 11	DNP																
USC Upstate	Nov. 14	DNP																
vs. Kentucky	Nov. 21	DNP																
vs. Missouri	Nov. 23	DNP																
Longwood	Nov. 27	DNP																
Nebraska	Dec. 1	DNP																
at Tennessee	Dec. 4	DNP																
at Boston College*	Dec. 7	DNP																
UNC Asheville	Dec. 11	DNP																
Notre Dame*	Dec. 18	DNP																
at High Point	Dec. 21	DNP																
at Clemson*	Dec. 29																	
North Carolina*	Jan. 1																	
Virginia*	Jan. 5																	
at Miami*	Jan. 8																	
Louisville*	Jan. 12																	
at Pitt*	Jan. 19																	
Wake Forest*	Jan. 22																	
at Duke*	Jan. 26																	
at Virginia*	Jan. 29																	
Syracuse*	Feb. 2																	
at NC State*	Feb. 6																	
Florida State*	Feb. 12																	
Duke*	Feb. 16																	
NC State*	Feb. 19																	
at North Carolina*	Feb. 23																	
at Georgia Tech*	Feb. 26																	

PRODUCTION TRACKER

	This Season	Career
Scored 10+ Points	0	0
Scored 20+ Points	0	0
Scored 30+ Points	0	0
Led Tech in Scoring	0	0
Made 5+ 3FGs	0	0
Led Tech in 3FGM	0	0
Shot over 40% on 3FG	0	0
Had a Double-Double	0	0
Had 5+ Assists	0	0
Had Multiple Steals	0	0



	GP-GS	MIN	AVG	FG-FGA	FG%	3FG-FGA	3FG%	FT-FTA	FT%	OFF-DEF-TOT	AVG	AST	AVG	то	BLK	STL	PTS	AVG
2022-23	0-0	0	0.0	0-0	.000	0-0	.000	0-0	.000	0-0-0	0.0	0	0.0	0	0	0	0	0.0
TOTAL	0-0	0	0.0	0-0	.000	0-0	.000	0-0	.000	0-0-0	0.0	0	0.0	0	0	0	0	0.0



POINTS

Season

3, vs. Miami (2/2/20) Career

REBOUNDS Season

3, vs. Gardner-Webb (12/6/20) Career

ASSTSTS

Season Career

3, vs. Richmond (11/25/20)

BLOCKS

Season

Career 1 (2x), last vs. G-Webb (12/6/20)

STEALS

Season Never

Career

MINUTES

Season

10, vs. Gardner-Webb (12/6/20) Career

FIELD GOALS MADE

Season

Career 1, vs. Miami (2/2/20)

FIELD GOALS ATTEMPTED

Season

2, vs. Richmond (11/25/20) Career

3-PT. FIELD GOALS MADE

Season

1, vs. Miami (2/2/20) Career

3-PT. FIELD GOALS ATTEMPTED

Season Career

2, vs. Richmond (11/25/20)

FREE THROWS MADE

Season

Career Never

FREE THROWS ATTEMPTED

Season

Career Never

2021-22 (R-JUNIOR)

• Did not feature on the court for the Hokies.

2020-21 (R-SOPHOMORE)

- Appeared in seven games, playing a career-high 10 minutes in the Hokies' victory over Gardner-Webb where she pulled down three rebounds.
- Brooks had three assists in Tech's win over Richmond.

2020-21 (R-FRESHMAN)

- Made her first career appearance in a contest vs. Wichita State at the Cogui Classic in Puerto Rico.
- Knocked down her only shot attempt, a 3-pointer in transition in the win over Miami.

2020-21 (FRESHMAN)

• Sat out due to injury and earned a medical redshirt.

- Born on April 15, she is the second daughter of Kenny and Chrissy Brooks. She has three siblings, including Kendyl, a former guard on the Virginia Tech women's basketball team.
- Her uncle Cory Alexander played basketball at the University of Virginia before playing in the NBA and her father Kenny played hoops at James Madison.
- Brooks earned her degree in human development in December of 2021.

2022-23 GAME-BY-GAME STATS

OPPONENT	DATE	GP	GS	MIN	FG-FGA	PCT	3FG-FGA	PCT	FT-FTA	PCT	OFF	DEF	TOT	Α	T/O	BLK	STL	PTS
Mount St. Mary's	Nov. 7	DNP																
Bucknell	Nov. 11	DNP																
USC Upstate	Nov. 14	DNP																
vs. Kentucky	Nov. 21	DNP																
vs. Missouri	Nov. 23	DNP																
Longwood	Nov. 27	DNP																
Nebraska	Dec. 1	DNP																
at Tennessee	Dec. 4	DNP																
at Boston College*	Dec. 7	DNP																
UNC Asheville	Dec. 11	DNP																
Notre Dame*	Dec. 18	DNP																
at High Point	Dec. 21	DNP																
at Clemson*	Dec. 29																	
North Carolina*	Jan. 1																	
Virginia*	Jan. 5																	
at Miami*	Jan. 8																	
Louisville*	Jan. 12																	
at Pitt*	Jan. 19																	
Wake Forest*	Jan. 22																	
at Duke*	Jan. 26																	
at Virginia*	Jan. 29																	
Syracuse*	Feb. 2																	
at NC State*	Feb. 6																	
Florida State*	Feb. 12																	
Duke*	Feb. 16																	
NC State*	Feb. 19																	
at North Carolina*	Feb. 23																	
at Georgia Tech*	Feb. 26																	

PRODUCTION TRACKER

	This Season	Career
Scored 10+ Points	-	0
Scored 20+ Points	-	0
Scored 30+ Points	-	0
Led Tech in Scoring	-	0
Made 5+ 3FGs	-	0
Led Tech in 3FGM	-	0
Shot over 40% on 3FG	-	1
Had a Double-Double	-	0
Had 5+ Assists	-	0
Had Multiple Steals	-	0




	GP-GS	MIN	AVG	FG-FGA	FG%	3FG-FGA	3FG%	FT-FTA	FT%	OFF-DEF-TOT	AVG	AST	AVG	TO	BLK	STL	PTS	AVG
2018-19	0-0	0.0	0.0	0-0	.000	0-0	.000	0-0	.000	0-0-0	0.0	0	0.0	0	0	0	0	0.0
2019-20	4-0	12	3.0	1-1	1.000	1-1	1.000	0-0	.000	0-1-1	0.3	1	0.3	1	0	0	3	0.8
2020-21	7-0	35	5.0	0-5	.000	0-5	.000	0-0	.000	1-3-4	0.6	4	0.6	3	2	0	0	0.0
2021-22	0-0	0	0.0	0-0	.000	0-0	.000	0-0	.000	0-0-0	0.0	0	0.0	0	0	0	0	0.0
TOTAL	11-0	47	4.3	1-6	.167	1-6	.167	0-0	.000	1-4-5	0.5	5	0.5	4	2	0	3	0.3

GEORGIA AMOORE

JUNIOR 5-FOOT-6 GUARD

Ballarat, Victoria, Australia (Ballarat Rush) • Majoring in sociology

#5



POINTS

Season 24, vs. Nebraska (12/1/22) Career 23, at Notre Dame (12/17/20)

REBOUNDS

Season 10, vs. Nebraska (12/1/22) Career 10, vs. Nebraska (12/1/22)

ASSISTS

Season 11, vs. Nebraska (12/1/22) Career 11, vs. Nebraska (12/1/22)

BLOCKS

Season

Career 2, vs. North Carolina (1/31/21)

STEALS

Season 3, vs. USC Upstate (11/14/22) Career 4, at Miami (2/11/21)

MINUTES

Season 39 (2x), last vs. Nebraska (12/1/22) Career 45, vs. UNC (3/4/22)

FIELD GOALS MADE

Season 8, vs. Nebraska (12/1/22) Career 9, at Notre Dame (12/17/20)

FIELD GOALS ATTEMPTED

Season 15, vs. Nebraska (12/1/22) Career 19, at Notre Dame (12/17/20)

3-PT. FIELD GOALS MADE

Season 4 (2x), last vs. ND (12/18/22) Career 5 (5x), last vs. UNC (2/13/22)

3-PT. FIELD GOALS ATTEMPTED

Season 12, at Tennessee (12/4/22) Career 12 (2x), last at Tennessee (12/4/22)

FREE THROWS MADE

Season 4 (6x), last at BC (12/7/22) Career 6, vs. UNC (3/4/22)

FREE THROWS ATTEMPTED

Season 6, vs. Nebraska (12/1/22) Career 6 (3x), last vs. Nebraska (12/1/22)

CAREER HONORS

- Ranks ninth at VT in 3FG (152)
- Recorded the program's first triple-double on Dec. 1, 2022 vs. Nebraska. She finished with 24 points, 10 rebounds and 11 assists, careerr highs in each category.
- Had her first career double-double on Dec. 11, 2022 vs. UNC Asheville.
- First Team ACC All-Tournament Team (the program's first ever First Teamer at the competition)
- 2022 Honorable Mention All-ACC
- ACC Co-Player of the Week Feb. 14, 2022
- 2021 ACC All-Freshman Team
- Two-time ACC All-Academic Team

2021-22 (SOPHOMORE)

- Ranked second in the ACC in assists at 4.4 assists per game.
- Scored in double figures 19 times and recorded 20+ five times.

2020-21 (FRESHMAN)

• Started in 23 of 25 games, averaging 11.8 points, 4.6 assists and 2.4 rebounds.

2022-23 GAME-BY-GAME STATS

OPPONENT	DATE	GP	GS	MIN	FG-FGA	PCT	3FG-FGA	PCT	FT-FTA	PCT	OFF	DEF	TOT	Α	T/O	BLK	STL	PTS
Mount St. Mary's	Nov. 7	Υ	Υ	32:03	4-7	.571	2-3	.666	1-2	.500	1	5	6	9	5	0	0	11
Bucknell	Nov. 11	Υ	Υ	26:43	3-10	.300	2-7	.286	3-4	.750	0	2	2	4	2	0	1	11
USC Upstate	Nov. 14	Υ	Υ	25:01	5-14	.357	1-8	.125	0-0	.000	1	1	2	4	0	0	3	11
vs. Kentucky	Nov. 21	Υ	Υ	37:22	4-11	.363	2-6	.333	4-5	.800	0	1	1	4	4	0	1	14
vs. Missouri	Nov. 23	Υ	Υ	38:28	4-12	.333	3-8	.375	4-4	1.000	0	3	3	6	1	0	0	15
Longwood	Nov. 27	Υ	Υ	29:05	2-8	.250	2-7	.285	1-2	.500	0	2	2	7	3	0	1	7
Nebraska	Dec. 1	Υ	Υ	39:40	8-15	.530	4-10	.400	4-6	.666	2	8	10	11	1	0	0	24
at Tennessee	Dec. 4	Υ	Υ	35:18	2-14	.142	2-12	.166	4-5	.800	0	4	4	7	6	0	1	10
at Boston College*	Dec. 7	Υ	Υ	40:00	2-5	.400	0-1	.000	4-4	1.000	0	1	1	5	1	0	0	8
UNC Asheville	Dec. 11	Υ	Υ	31:04	4-11	.363	2-9	.222	0-0	.000	0	3	3	10	3	0	2	10
Notre Dame*	Dec. 18	Υ	Υ	35:29	8-20	.400	4-11	.363	0-0	.000	1	1	2	4	3	0	0	20
at High Point	Dec. 21	Υ	Υ	30:45	3-9	.333	1-6	.166	2-2	1.000	0	0	0	1	0	0	1	9
at Clemson*	Dec. 29																	
North Carolina*	Jan. 1																	
Virginia*	Jan. 5																	
at Miami*	Jan. 8																	
Louisville*	Jan. 12																	
at Pitt*	Jan. 19																	
Wake Forest*	Jan. 22																	
at Duke*	Jan. 26																	
at Virginia*	Jan. 29																	
Syracuse*	Feb. 2																	
at NC State*	Feb. 6																	
Florida State*	Feb. 12																	
Duke*	Feb. 16																	
NC State*	Feb. 19																	
at North Carolina*	Feb. 23																	
at Georgia Tech*	Feb. 26																	

PRODUCTION TRACKER

	This Season	Career	
Scored 10+ Points	9	39	
Scored 20+ Points	2	9	
Scored 30+ Points	0	0	
Led Tech in Scoring	2	11	
Made 5+ 3FGs	0	4	
Led Tech in 3FGM	5	22	
Shot over 40% on 3FG	2	34	
Had a Double-Double	1	1	
Had 5+ Assists	7	37	
Had Multiple Steals	2	15	




	GP-GS	MIN	AVG	FG-FGA	FG%	3FG-FGA	3FG%	FT-FTA	FT%	OFF-DEF-TOT	AVG	AST	AVG	то	BLK	STL	PTS	AVG
2020-21	25-23	788	31.5	102-262	.389	57-144	.396	34-41	.829	8-52-60	2.4	115	4.6	75	4	20	295	11.8
2021-22	33-33	1095	33.2	129-320	.403	70-175	.400	40-50	.800	4-75-79	2.3	145	4.4	76	1	32	368	11.1
2022-23	12-12	401	33.4	49-136	.360	25-88	.284	27-34	.794	5-31-36	3.0	72	6.0	29	0	10	150	12.5
TOTAL	70-68	2284	32.6	280-718	.390	152-407	.373	101-125	.808	17-158-175	2.5	332	4.7	180	5	62	813	11.6

CHARLISE DUNN

FRESHMAN 6-FOOT-2 GUARD

Victoria, Australia (Lake Ginninderra) • Major is human nutrition, foods and exercise

#10



POINTS

Season 5, vs. Mount St. Mary's (11/7/22)

Career same

REBOUNDS

Season 1, vs. Mount St. Mary's (11/7/22)

Career same

ASSISTS

Season -Career same

BLOCKS

Season 1 (2x), last vs. UNCA (12/11/22)

Career same

STEALS

Season 1 (3x), last vs. UNCA (12/11/22)

Career same

MINUTES

Season 15, vs. USC Upstate (11/14/22)

Career same

FIELD GOALS MADE

Season 1 (5x), last vs. Nebraska (12/1/22)

Career same

FIELD GOALS ATTEMPTED

Season 3 (2x), last vs. Nebraska (12/1/22)

Career same

3-PT. FIELD GOALS MADE

Season 1 (2x), last vs. USC Upstate (11/14/22)

Career same

3-PT. FIELD GOALS ATTEMPTED

Season 2 (4x), last vs. UNCA (12/11/22)

Career same

FREE THROWS MADE

Season 2, vs. Mount St. Mary's (11/7/22)

Career same

FREE THROWS ATTEMPTED

Season 2, vs. Mount St. Mary's (11/7/22)

Career same

CAREER STATS

NICKNAME

• Known around the program as "Charli" or "Chuck"

2021-22 (GRAYSHIRT)

• Enrolled at VT in January of 2022 and practiced with the team.

PRIOR TO TECH

 Dunn helped the U-15 Australian Sapphires in the Oceania qualifiers win gold as she was named tournament MVP. In 2019 Dunn suited up for the U-17 Australian Gems in Oceania qualifiers as the team took home the gold. She also earned calls up to the U-16 and U-17 teams in 2020 for both the Asia qualifiers and World Cup that were not contested due to COVID-19. Most recently Dunn and the U-19 Australia Gems won silver at the World Cup in 2021. She is the ninth-ranked international player in the class according to World Wide Hoops.

QUOTING COACH BROOKS

 Charlise is a special player because of her ability to play multiple positions. At her size, her ability to pass the ball and score in a variety of ways will cause many mismatches. Charlise is a very experienced player and has competed at the highest level as a member of several Australian national teams. I am excited to add another Aussie to the group!

2022-23 GAME-BY-GAME STATS

OPPONENT	DATE	GP	GS	MIN	FG-FGA	PCT	3FG-FGA	PCT	FT-FTA	PCT	OFF	DEF	TOT	Α	T/O	BLK	STL	PTS
Mount St. Mary's	Nov. 7	Υ	Ν	8:27	1-2	.500	1-2	.500	2-2	1.000	0	1	1	0	0	0	0	5
Bucknell	Nov. 11	Υ	N	4:33	1-3	.333	0-2	.000	0-0	.000	0	0	0	0	0	0	0	2
USC Upstate	Nov. 14	Υ	N	14:19	1-2	.500	1-2	.500	0-0	.000	0	0	0	0	2	0	1	3
vs. Kentucky	Nov. 21	DNP																
vs. Missouri	Nov. 23	DNP																
Longwood	Nov. 27	Υ	Ν	8:41	1-1	1.000	0-0	.000	0-0	.000	0	1	1	0	0	1	0	2
Nebraska	Dec. 1	Υ	N	8:20	1-3	.333	0-2	.000	1-1	1.000	0	0	0	0	0	0	1	3
at Tennessee	Dec. 4	Υ	N	1:05	0-1	.000	0-1	.000	0-0	.000	0	0	0	0	0	0	0	0
at Boston College*	Dec. 7	Υ	N	0:14	0-0	.000	0-1	.000	0-0	.000	0	0	0	0	0	0	0	0
UNC Asheville	Dec. 11	Υ	N	12:21	0-2	.000	0-2	.000	0-0	.000	0	0	0	0	0	1	1	0
Notre Dame*	Dec. 18	DNP																
at High Point	Dec. 21	Υ	N	0:42	0-0	.000	0-0	.000	0-0	.000	0	0	0	0	0	0	0	0
at Clemson*	Dec. 29																	
North Carolina*	Jan. 1																	
Virginia*	Jan. 5																	
at Miami*	Jan. 8																	
Louisville*	Jan. 12																	
at Pitt*	Jan. 19																	
Wake Forest*	Jan. 22																	
at Duke*	Jan. 26																	
at Virginia*	Jan. 29																	
Syracuse*	Feb. 2																	
at NC State*	Feb. 6																	
Florida State*	Feb. 12																	
Duke*	Feb. 16																	
NC State*	Feb. 19																	
at North Carolina*	Feb. 23						_											
at Georgia Tech*	Feb. 26																	

PRODUCTION TRACKER

	This Season	Career
Scored 10+ Points	0	0
Scored 20+ Points	0	0
Scored 30+ Points	0	0
Led Tech in Scoring	0	0
Made 5+ 3FGs	0	0
Led Tech in 3FGM	0	0
Shot over 40% on 3FG	2	2
Had a Double-Double	0	0
Had 5+ Assists	0	0
Had Multiple Steals	0	0



	GP-GS	MIN	AVG	FG-FGA	FG%	3FG-FGA	3FG%	FT-FTA	FT%	OFF-DEF-TOT	AVG	AST	AVG	TO	BLK	STL	PTS	AVG
2022-23	9-0	59	6.5	5-14	.357	2-11	.182	3-3	1.000	0-2-2	0.3	0	0.0	2	2	3	15	1.7
TOTAL	0.0	EO	6 5	E-14	757	2 11	102	7.7	1.000	0.2.2	0.7	^	0.0	2	2	7	15	17

D'ASIA GREGG

R-SENIOR 6-FOOT-2 FORWARD

Florence, SC (Wilson High/Georgia Tech/Gulf Coast State) • Majoring in public health

#11



POINTS

Season 10, at Tennessee (12/4/22) Career 13, vs. Miami (3/4/21)

REBOUNDS

Season 7 (3x), last vs. UNCA (12/11/22) Career 12, at Syracuse (2/17/22)

ASSISTS

Season 5, at Boston College (12/7/22) Career 5, at Boston College (12/7/22)

BLOCKS

Season 1 (3x), last at BC (12/7/22) Career 1 (4x), last at BC (12/7/22)

STEALS

Season 1 (3x), last at Tennessee (12/4/22) Career 1 (4x), last at Tennessee (12/4/22)

MINUTES

Season 33, vs. Nebraska (12/1/22) Career same

FIELD GOALS MADE

Season 4, vs. UNC Asheville (12/11/22) Career 4, vs. UNC Asheville (12/11/22)

FIELD GOALS ATTEMPTED

Season 6 (2x), last vs. ND (12/18/22) Career 6 (5x), last vs. ND (12/18/22)

3-PT. FIELD GOALS MADE

Season 2 (2x), last vs. UNCA (12/11/22) Career 2 (2x), last vs. UNCA (12/11/22)

3-PT. FIELD GOALS ATTEMPTED

Season 4, at Tennessee (12/4/22) Career 4, at Tennessee (12/4/22)

FREE THROWS MADE

Season 4, at Tennessee (12/4/22) Career 6, vs. Miami (3/4/21)

FREE THROWS ATTEMPTED

Season 6, at Tennessee (12/4/22) Career 7, vs. Miami (3/4/21)

NICKNAME

• Known around the program as "D Mo"

2021-22 (SENIOR)

- Played in 32 contests, coming off the bench in each game.
- Scored a season-high 10 points n OT win vs. UNC at the ACC Tournament.
- Led VT in rebounds four times, including each of last three games of the season.

2020-21 (JUNIOR)

• Gregg played in 17 contests, contributing 3.4 points and 3.6 rebounds.

 Recorded a double-double with season-high totals in points (13) and rebounds (10) in the Hokies' win at Miami.

PRIOR TO TECH

- Gregg spent a season at Georgia Tech averaging 2.5 points and 1.2 rebounds before transferring to Gulf Coast State where she helped the Commodores to a top 10 ranking and a bye in the NJCAA Division I Women's National Championship.
- In 2019-20 she averaged 15.3 points per game while shooting 47% from the field and 6.1 rebounds per contest.

2022-23 GAME-BY-GAME STATS

OPPONENT	DATE	GP	GS	MIN	FG-FGA	PCT	3FG-FGA	PCT	FT-FTA	PCT	OFF	DEF	TOT	Α	T/O	BLK	STL	PTS
Mount St. Mary's	Nov. 7	Υ	Ν	17:37	0-0	.000	0-0	.000	0-0	.000	0	3	3	0	1	0	0	0
Bucknell	Nov. 11	Υ	N	14:37	0-0	.000	0-0	.000	0-0	.000	1	4	5	0	0	0	1	0
USC Upstate	Nov. 14	Υ	N	19:16	0-3	.000	0-2	.000	2-2	1.000	2	2	4	0	1	0	1	2
vs. Kentucky	Nov. 21	Υ	Ν	10:18	0-0	.000	0-0	.000	0-0	.000	1	2	3	0	4	0	0	0
vs. Missouri	Nov. 23	Υ	N	20:49	3-4	.750	1-2	.500	1-2	.500	1	3	4	0	1	0	0	8
Longwood	Nov. 27	Υ	Ν	20:37	2-3	.666	1-1	1.000	0-0	.000	1	5	6	1	0	1	0	5
Nebraska	Dec. 1	Υ	N	32:09	1-4	.250	1-2	.500	2-2	1.000	0	7	7	3	3	1	0	5
at Tennessee	Dec. 4	Υ	Ν	19:56	2-4	.500	2-4	.500	4-6	.666	1	3	4	1	2	0	1	10
at Boston College*	Dec. 7	Υ	Ν	25:55	2-5	.400	0-2	.000	0-0	.000	2	5	7	5	3	1	0	4
UNC Asheville	Dec. 11	Υ	Ν	24:08	4-6	.666	2-3	.666	0-0	.000	1	6	7	2	1	0	0	10
Notre Dame*	Dec. 18	Υ	Ν	20:56	1-6	.166	0-3	.000	0-0	.000	1	4	5	1	2	0	0	2
at High Point	Dec. 21	Υ	Ν	22:42	2-5	.400	0-1	.000	0-0	.000	1	4	5	2	5	1	0	4
at Clemson*	Dec. 29																	
North Carolina*	Jan. 1																	
Virginia*	Jan. 5																	
at Miami*	Jan. 8																	
Louisville*	Jan. 12																	
at Pitt*	Jan. 19																	
Wake Forest*	Jan. 22																	
at Duke*	Jan. 26																	
at Virginia*	Jan. 29																	
Syracuse*	Feb. 2																	
at NC State*	Feb. 6																	
Florida State*	Feb. 12																	
Duke*	Feb. 16																	
NC State*	Feb. 19																	
at North Carolina*	Feb. 23																	
at Georgia Tech*	Feb. 26																	

PRODUCTION TRACKER

	This Season	VT Career
Scored 10+ Points	2	4
Scored 20+ Points	0	0
Scored 30+ Points	0	0
Led Tech in Scoring	0	0
Had 10+ Rebounds	0	3
Led Tech in Rebounds	0	5
Had a Double-Double	0	1
Had 5+ Assists	1	1
Had Multiple Steals	0	0
Had Multiple Blocks	0	1



	GP-GS	MIN	AVG	FG-FGA	FG%	3FG-FGA	3FG%	FT-FTA	FT%	OFF-DEF-TOT	AVG	AST	AVG	TO	BLK	STL	PTS	AVG
2018-19	22-0	151	6.8	18-56	.321	7-24	.291	11-16	.687	14-13-27	1.2	7	0.3	16	0	5	54	2.4
2020-21	17-0	274	16.1	16-49	.327	7-27	.259	18-22	.818	14-47-61	3.6	15	0.8	13	1	1	57	3.4
2021-22	32-0	467	14.5	31-75	.413	5-23	.217	27-34	.794	23-101-124	3.8	24	0.7	32	5	5	94	2.9
2022-23	12-0	250	20.8	17-40	.425	7-20	.350	9-12	.750	12-48-60	5.0	15	1.2	23	4	3	50	4.1
TOTAL	83-0	1139	13.7	82-220	.373	26-94	.276	65-84	.774	63-209-272	3.3	61	0.7	84	10	14	255	3.1

TAYLOR SOULE

GRADUATE 5-FOOT-11 FORWARD

West Lebanon, New Hampshire (Kimball Union Academy/Boston College)

#13



POINTS

Season 24, at High Point (12/21/22) Career 33, Quinnipiac (3/21/22)

REBOUNDS

Season 7 (3x), last at HPU (12/21/22) Career 16 (2x), last vs. Quin (3/21/22)

ASSISTS

Season 4 (2x), last at Tennessee (12/4/22) Career 6, at Syracuse (2/27/22)

BLOCKS

Season 1, vs. Notre Dame (12/18/22) Career 4, vs. Delaware St. (12/20/19)

STEALS

Season 4, vs. Mount St. Mary's (11/7/22) Career 5 (2x), last vs. Pitt (2/15/22)

MINUTES

Season 37, at Tennessee (12/4/22) Career 43, vs. NC State (2/10/22)

FIELD GOALS MADE

Season 11, at High Point (12/21/22) Career 14, vs. Quinnipiac (3/21/22)

FIELD GOALS ATTEMPTED

Season 18, at High Point (12/21/22) Career 21, vs. Pitt (2/25/21)

3-PT. FIELD GOALS MADE

Season 2, vs. Nebraska (12/1/22)

Career same

3-PT. FIELD GOALS ATTEMPTED

Season 2 (3x), last vs. UNCA (12/11/22) Career 2 (4x), last vs. UNCA (12/11/22)

FREE THROWS MADE

Season 6 (2x), last vs. UNCA (12/11/22) Career 13, vs. UMass (11/29/20)

FREE THROWS ATTEMPTED

Season 7, vs. UNC Asheville (12/11/22) Career 16 (2x), last vs. UMass (11/29/20)

PRIOR TO TECH

- Soule competed for the past four seasons at Boston College where she recorded 1,500 points and earned All-ACC honors in each of the past three years, including a Second Team nod in 2021-22 after averaging 16 points and 5.5 rebounds in 32 minutes of action per contest for the Eagles.
- In 2021-22, Soule led BC to a 21-12 record (10-8 in ACC) as they reached the Round of 16 in the WNIT. She scored in double figures in 30 games, posted 20 points or more nine times and dropped a career-high 33 in the penultimate game of the season vs Quinnipiac.

For her 123-game career, Soule averages 13.4
points, 5.9 rebounds and shoots .504 from the
field. The West Lebanon, New Hampshire native
owns 17 career double-doubles and has started in
102 games.

CAREER HONORS (BOSTON COLLEGE)

- Three-time All-ACC Third Team.
- 2020 ACC Most Improved Player.

PERSONAL

- Born on Jan. 5, she is the daughter of Kate Soule and John McDermott.
- Earned a degree in communications from BC.

2022-23 GAME-BY-GAME STATS

OPPONENT	DATE	GP	GS	MIN	FG-FGA	PCT	3FG-FGA	PCT	FT-FTA	PCT	OFF	DEF	TOT	Α	T/O	BLK	STL	PTS
Mount St. Mary's	Nov. 7	Υ	Υ	27:23	4-6	.666	0-2	.000	6-6	1.000	4	1	5	2	3	0	4	14
Bucknell	Nov. 11	Υ	Υ	25:47	2-8	.250	0-1	.000	2-4	.500	4	0	4	1	0	0	1	6
USC Upstate	Nov. 14	Υ	Υ	19:41	4-6	.666	0-2	.000	2-3	.666	4	2	6	4	1	0	2	10
vs. Kentucky	Nov. 21	Υ	Υ	26:29	7-12	.583	0-0	.000	1-1	1.000	5	2	7	1	3	0	1	15
vs. Missouri	Nov. 23	Υ	Υ	20:54	1-3	.333	0-1	.000	2-2	1.000	3	1	4	1	0	0	0	4
Longwood	Nov. 27	Υ	Υ	22:22	3-6	.500	0-0	.000	3-5	.600	4	2	6	1	2	0	0	9
Nebraska	Dec. 1	Υ	Υ	30:50	6-9	.666	2-2	1.000	4-4	1.000	3	2	5	1	2	0	0	18
at Tennessee	Dec. 4	Υ	Υ	36:59	2-4	.500	0-1	.000	0-1	.000	4	3	7	4	0	0	1	4
at Boston College*	Dec. 7	Υ	Υ	27:47	4-7	.571	1-1	1.000	0-0	.000	3	2	5	2	3	0	0	9
UNC Asheville	Dec. 11	Υ	Υ	27:03	7-10	.700	1-2	.500	6-7	.857	3	2	5	2	1	0	1	21
Notre Dame*	Dec. 18	Υ	Υ	34:18	2-13	.153	0-1	.000	1-2	.500	3	3	6	0	3	1	1	5
at High Point	Dec. 21	Υ	Υ	31:56	11-18	.611	0-1	.000	2-3	.666	4	3	7	2	0	0	2	24
at Clemson*	Dec. 29																	
North Carolina*	Jan. 1																	
Virginia*	Jan. 5																	
at Miami*	Jan. 8																	
Louisville*	Jan. 12																	
at Pitt*	Jan. 19																	
Wake Forest*	Jan. 22																	
at Duke*	Jan. 26																	
at Virginia*	Jan. 29																	
Syracuse*	Feb. 2																	
at NC State*	Feb. 6																	
Florida State*	Feb. 12																	
Duke*	Feb. 16																	
NC State*	Feb. 19																	
at North Carolina*	Feb. 23																	
at Georgia Tech*	Feb. 26																	

PRODUCTION TRACKER

	This Season	Career
Scored 10+ Points	6	81
Scored 20+ Points	2	27
Scored 30+ Points	-	1
Led Tech in Scoring	-	same
Had 10+ Rebounds	-	20
Led Tech in Rebounds	1	same
Shot over 50% on FG	7	71
Had a Double-Double	-	17
Had 5+ Assists	-	5
Had Multiple Blocks	-	7




	GP-GS	MIN	AVG	FG-FGA	FG%	3FG-FGA	3FG%	FT-FTA	FT%	OFF-DEF-TOT	AVG	AST	AVG	TO	BLK	STL	PTS	AVG
2018-19	29-20	633	21.8	84-156	.538	0-1	.000	61-99	.500	60-53-113	3.9	39	1.3	56	11	24	229	7.9
2019-20	32-30	879	27.5	163-302	.540	0-5	.000	139-193	.611	97-148-245	7.7	42	1.3	66	14	38	465	14.5
2020-21	19-19	559	31.5	111-258	.430	1-7	.143	76-101	.781	68-65-133	7.0	32	1.7	36	5	24	299	15.7
2021-22	33-33	1064	32.2	202-394	.513	2-11	.182	123-180	.619	94-86-180	5.5	81	2.5	83	7	48	529	16.0
2022-23	12-12	328	29.8	53-102	.520	4-12	.333	29-38	.763	44-23-67	5.6	21	1.8	18	1	15	139	11.6
TOTAL	125-114	3506	28.0	613-1212	.506	7-36	.194	428-611	.700	363-375-738	5.9	215	1.7	259	38	149	1661	13.3

MADDIE VEJSICKY

FRESHMAN 6-FOOT-0 GUARD

Newark, Ohio (Newark) • Majoring in fashion merchandising

#14



POINTS

Season 3, vs. UNC Asheville (12/11/22)

Career same

REBOUNDS

Season 2, vs. USC Upstate (11/14/22)

Career same

ASSISTS Season

Career same

BLOCKS

Season -Career same

STEALS

Season 1, vs. USC Upstate (11/14/22)

Career same

MINUTES

Season 4 (2x), last vs. UNCA (12/11/22)

Career same

FIELD GOALS MADE

Season 1, vs. UNC Asheville (12/11/22)

Career same

FIELD GOALS ATTEMPTED

Season 2, vs. UNC Asheville (12/11/22)

Career same

3-PT. FIELD GOALS MADE

Season 1, vs. UNC Asheville (12/11/22)

Career same

3-PT. FIELD GOALS ATTEMPTED

Season 1 (4x), last vs. UNCA (12/11/22)

Career same

FREE THROWS MADE

Season -Career same

FREE THROWS ATTEMPTED

Season -Career same

PRIOR TO TECH

- A three-year letter winner at Newark High School, she has been named to the conference's First Team, earned MVP honors at the Title Nine Tournament and has led her squad to a State Final Four and Championship game appearance. She owns a personal best 10 3-pointers in a single game and has the program record for 3's in a single season.
- Dan Olson from Collegiate Basketball Report ranks her 106 nationally and 20th at her position.

OUOTING COACH BROOKS

 "Maddie is a very talented combo guard that will add depth to our guard group. Maddie is a knockdown shooter with crafty ball handling skills. Her work ethic and winning mentality stood out to me immediately during the recruiting process. Maddie will be a great addition to our backcourt."

2022-23 GAME-BY-GAME STATS

OPPONENT	DATE	GP	GS	MIN	FG-FGA	PCT	3FG-FGA	PCT	FT-FTA	PCT	OFF	DEF	TOT	Α	T/O	BLK	STL	PTS
Mount St. Mary's	Nov. 7	DNP		0	0-0	.000	0-0	.000	0-0	.000	0	0	0	0	0	0	0	0
Bucknell	Nov. 11	Υ	N	1:45	0-1	.000	0-1	.000	0-0	.000	0	0	0	0	0	0	0	0
USC Upstate	Nov. 14	Υ	N	3:37	0-1	.000	0-1	.000	0-0	.000	1	1	2	0	2	0	1	0
vs. Kentucky	Nov. 21	DNP																
vs. Missouri	Nov. 23	DNP																
Longwood	Nov. 27	Υ	Ν	2:32	0-1	.000	0-1	.000	0-0	.000	0	0	0	0	0	0	0	0
Nebraska	Dec. 1	DNP																
at Tennessee	Dec. 4	DNP																
at Boston College*	Dec. 7	DNP																
UNC Asheville	Dec. 11	Υ	Ν	3:47	1-2	.500	1-1	1.000	0-0	.000	0	1	1	1	0	0	0	3
Notre Dame*	Dec. 18	DNP																
at High Point	Dec. 21	Υ	N	1:46	0-0	.000	0-0	.000	2-2	1.000	0	0	0	0	0	0	0	0
at Clemson*	Dec. 29																	
North Carolina*	Jan. 1																	
Virginia*	Jan. 5																	
at Miami*	Jan. 8																	
Louisville*	Jan. 12																	
at Pitt*	Jan. 19																	
Wake Forest*	Jan. 22																	
at Duke*	Jan. 26																	
at Virginia*	Jan. 29																	
Syracuse*	Feb. 2																	
at NC State*	Feb. 6																	
Florida State*	Feb. 12																	
Duke*	Feb. 16																	
NC State*	Feb. 19						_											
at North Carolina*	Feb. 23																	
at Georgia Tech*	Feb. 26																	

PRODUCTION TRACKER

	This Season	Career
Scored 10+ Points	0	0
Scored 20+ Points	0	0
Scored 30+ Points	0	0
Led Tech in Scoring	0	0
Made 5+ 3FGs	0	0
Led Tech in 3FGM	0	0
Shot over 40% on 3FG	1	0
Had a Double-Double	0	0
Had 5+ Assists	0	0
Had Multiple Steals	0	0



	GP-GS	MIN	AVG	FG-FGA	FG%	3FG-FGA	3FG%	FT-FTA	FT%	OFF-DEF-TOT	AVG	AST	AVG	то	BLK	STL	PTS	AVG
2022-23	5-0	15	3.0	1-5	.200	1-4	.250	2-2	1.000	1-2-3	0.6	0	0.0	2	0	1	5	1.0
TOTAL	5-0	15	3.0	1-5	.200	1-4	.250	2-2	1.000	1-2-3	0.6	0	0.0	2	0	1	5	1.0



POINTS

Season 21, vs. Longwood (11/27/22) Career 34, at Penn State (12/31/20)

REBOUNDS

Season 6, vs. Kentucky (11/21/22) Career 10 (2x), last at Mich. St. (1/7/21)

ASSISTS

Season 4, vs. Mount St. Mary's (11/7/22) Career 12, vs. lowa (2/23/21)

BLOCKS

Season

Career 2, at Minnesota (1/14/21)

STEALS

Season 1 (3x), last vs. Nebraska (12/1/22) Career 4, at Minnesota (3/1/21)

MINUTES

Season 33, vs. Kentucky (11/21/22) Career 40, at Ohio St. (1/25/21)

FIELD GOALS MADE

Season 7, vs. Longwood (11/27/22) Career 15, at Penn St. (12/31/20)

FIELD GOALS ATTEMPTED

Season 12, vs. Kentucky (11/21/22) Career 24, at Ohio St. (1/25/21)

3-PT. FIELD GOALS MADE

Season 4, vs. Longwood (11/27/22) Career 4, vs. Longwood (11/27/22)

3-PT. FIELD GOALS ATTEMPTED

Season 5, vs. Longwood (11/27/22) Career 6, vs. Wagner (11/5/19)

FREE THROWS MADE

Season 4, vs. Bucknell (11/11/22) Career 12, vs. Miami (12/2/21)

FREE THROWS ATTEMPTED

Season 16, vs. Kentucky (11/21/22) Career 14, vs. Miami (12/2/21)

PRIOR TO TECH

- Owusu starred at Maryland for three years where she was a 1,200-point scorer, Ann Meyers Drysdale Award winner and two-time AP All-American.
- In 2021-22 she averaged 14.3 points, 3.1 rebounds and 3.6 assists while shooting 42% from the field. She scored in double figures in 20 of 27 games played and registered eight 20-point games, scoring a season-high 30 points vs. Stanford in November. She was named to the Big Ten's Second Team.
- For her UMD career: 14.6 ppg, 4.2 rebounds, 5.0 assists and shoots 76% from the free throw line.

CAREER HONORS (MARYLAND)

- Ann Meyers Drysdale Award Winner 2021.
- AP All-American (3rd Team 2021 and Honorable Mention 2022).
- Three-time All-Big Ten (1st 2021 and 2nd 2020 and 2022)
- Big Ten Freshman of the Year 2020.
- Big Ten Tournament MVP (2020 and 2021).
- Wade Watch List 2020 and 2021.
- Wooden Award Watch List 2021.

PERSONAL

 She is the daughter of Betty McCurdy and Emmanuel Owusu.

2022-23 GAME-BY-GAME STATS

OPPONENT	DATE	GP	GS	MIN	FG-FGA	PCT	3FG-FGA	PCT	FT-FTA	PCT	OFF	DEF	TOT	Α	T/O	BLK	STL	PTS
Mount St. Mary's	Nov. 7	Υ	Υ	27:40	4-8	.500	0-0	.000	1-3	.333	1	1	2	4	4	0	1	9
Bucknell	Nov. 11	Υ	Υ	27:21	2-9	.222	1-1	1.000	4-4	1.000	3	0	3	2	2	0	1	9
USC Upstate	Nov. 14	Υ	Υ	19:01	5-11	.454	0-2	.000	0-0	.000	0	2	2	2	1	0	0	10
vs. Kentucky	Nov. 21	Υ	Υ	32:52	6-12	.500	1-2	.500	3-6	.500	3	3	6	2	3	0	0	16
vs. Missouri	Nov. 23	Υ	Υ	26:06	3-6	.500	0-0	.000	0-0	.000	2	1	3	2	2	0	0	6
Longwood	Nov. 27	Υ	Υ	25:53	7-8	.875	4-5	.800	3-3	1.000	0	2	2	0	2	0	0	21
Nebraska	Dec. 1	Υ	Υ	8:01	0-0	.000	0-0	.000	2-2	1.000	0	1	1	0	0	0	1	2
at Tennessee	Dec. 4	DNP																
at Boston College*	Dec. 7	DNP																
UNC Asheville	Dec. 11	DNP																
Notre Dame*	Dec. 18	DNP																
at High Point	Dec. 21	DNP																
at Clemson*	Dec. 29																	
North Carolina*	Jan. 1																	
Virginia*	Jan. 5																	
at Miami*	Jan. 8																	
Louisville*	Jan. 12																	
at Pitt*	Jan. 19																	
Wake Forest*	Jan. 22																	
at Duke*	Jan. 26																	
at Virginia*	Jan. 29																	
Syracuse*	Feb. 2																	
at NC State*	Feb. 6																	
Florida State*	Feb. 12																	
Duke*	Feb. 16																	
NC State*	Feb. 19																	
at North Carolina*	Feb. 23																	
at Georgia Tech*	Feb. 26																	


PRODUCTION TRACKER

	This Season	Career
Scored 10+ Points	3	73
Scored 20+ Points	1	22
Scored 30+ Points	0	3
Led Tech in Scoring	0	same
Made 5+ 3FGs	0	0
Led Tech in 3FGM	1	same
Shot over 40% on 3FG	3	21
Had a Double-Double	0	6
Had 5+ Assists	0	53
Had Multiple Steals	0	32



	GP-GS	MIN	AVG	FG-FGA	FG%	3FG-FGA	3FG%	FT-FTA	FT%	OFF-DEF-TOT	AVG	AST	AVG	TO	BLK	STL	PTS	AVG
2019-20	32-16	860	26.8	144-323	.445	13-42	.309	82-112	.732	32-91-123	3.8	174	5.4	78	5	47	383	11.9
2020-21	29-29	901	31.0	199-404	.492	11-38	.289	109-143	.762	42-121-163	5.6	171	5.8	76	6	37	518	17.8
2021-22	27-25	782	28.9	139-328	.423	13-32	.406	94-118	.796	33-51-84	3.1	99	3.6	60	2	25	385	14.2
2022-23	7-7	167	23.8	27-54	.500	6-10	.600	13-18	.722	9-10-19	2.7	11	2.2	14	1	3	73	10.4
TOTAL	95-77	2712	28.5	509-1109	.459	43-122	.352	298-391	.762	116-273-389	4.1	455	4.8	228	14	112	1359	14.4

CAYLA KING



POINTS

Season 33, vs. Mount St. Mary's (11/7/22) Career 33, vs. Mount St. Mary's (11/7/22)

REBOUNDS

Season 5, vs. Bucknell (11/11/22) Career 8, at George Wash. (11/11/21)

ASSISTS

Season 2, vs. Mount St. Mary's (11/7/22) Career 4 (4x), last vs. UNC (2/13/22)

BLOCKS

Season 1 (4x), last vs. Longwood (11/27/22) Career 1 (16x), last vs. Longwood (11/27/22)

3114/TE

Season 3, at Tennessee (12/4/22) Career 4, vs. Boston College (2/6/22)

MINUTES

Season 39, vs. Nebraska (12/1/22) Career 40, vs. NC State (3/5/21)

FIELD GOALS MADE

Season 10, vs. Mount St. Mary's (11/7/22) Career 10, vs. Mount St. Mary's (11/7/22)

FIELD GOALS ATTEMPTED

Season 17, vs. Mount St. Mary's (11/7/22) Career 17, vs. Mount St. Mary's (11/7/22)

3-PT. FIELD GOALS MADE

Season 9, vs. Mount St. Mary's (11/7/22) Career 9, vs. Mount St. Mary's (11/7/22)

3-PT. FIELD GOALS ATTEMPTED

Season 16, vs. Mount St. Mary's (11/7/22) Career 16, vs. Mount St. Mary's (11/7/22)

FREE THROWS MADE

Season 4, vs. Mount St. Mary's (11/7/22) Career 8, vs. Pitt (12/10/20)

FREE THROWS ATTEMPTED

Season 5, vs. Mount St. Mary's (11/7/22) Career 10, vs. Pitt (12/10/20)

JUNIOR 6-FOOT-0 GUARD

Greensboro, NC (Northwest Guilford) • Majoring in human nutrition, foods and exercise

#55

CAREER HONORS

- Ranks fifth all-time at VT in 3FG with 178.
- Two-time ACC All-Academic Team

2021-22 (JUNIOR)

- Scored 10+ five times (VT was 5-0 in those games).
- Made 59 3's, seventh-most in the ACC.

2020-21 (SOPHOMORE)

- Started 23 of 25 contests and averaged 8.7 points and 3.0 rebounds.
- One of the best shooters in the league, she made 60 3-pointers while shooting 38.5% from beyond the arc
- Dropped 29 points and hit seven 3's in Tech's home win over Pitt on December 10, 2020. That game

was her first career ACC start.

2019-20 (FRESHMAN)

- Played in all 30 games averaging 2.9 points and 1.3 rebounds.
- Scored a career-best nine points on 3-4 shooting beyond the arc in the win against Rice at the Coqui Classic in Puerto Rico.

PERSONAL

- Born on Jan. 9, King is the daughter of Tom and Elda King. She has one brother, Ryan King.
- King is enrolled in human nutrition, foods and exercise.

2022-23 GAME-BY-GAME STATS

OPPONENT	DATE	GP	GS	MIN	FG-FGA	PCT	3FG-FGA	PCT	FT-FTA	PCT	OFF	DEF	TOT	Α	T/O	BLK	STL	PTS
Mount St. Mary's	Nov. 7	Υ	Υ	23:29	10-17	.588	9-16	.562	4-5	.800	2	2	4	2	0	1	0	33
Bucknell	Nov. 11	Υ	Υ	30:52	3-6	.500	2-5	.400	0-0	.000	1	4	5	1	0	1	2	8
USC Upstate	Nov. 14	Υ	Υ	23:14	3-8	.375	3-7	.428	0-0	.000	1	1	2	0	1	1	0	9
vs. Kentucky	Nov. 21	Υ	Υ	17:25	1-2	.500	1-2	.500	0-0	.000	0	1	1	1	1	0	0	3
vs. Missouri	Nov. 23	Υ	Υ	26:49	2-5	.400	1-4	.250	0-0	.000	1	2	3	2	2	0	1	5
Longwood	Nov. 27	Υ	Υ	26:44	2-8	.250	2-7	.285	0-0	.000	0	4	4	1	0	1	0	6
Nebraska	Dec. 1	Υ	Υ	38:57	3-6	.500	3-6	.500	0-1	.000	0	1	1	0	0	0	0	9
at Tennessee	Dec. 4	Υ	Υ	31:38	4-10	.400	3-8	.375	0-0	.000	0	2	2	1	1	0	3	11
at Boston College*	Dec. 7	Υ	Υ	39:12	5-8	.625	5-8	.625	1-1	1.000	1	2	3	2	1	0	1	16
UNC Asheville	Dec. 11	Υ	Υ	26:48	4-7	.571	4-6	.666	0-1	.000	0	2	2	2	0	1	2	12
Notre Dame*	Dec. 18	Υ	Υ	32:42	0-5	.000	0-5	.000	0-0	.000	1	2	3	2	1	0	1	0
at High Point	Dec. 21	Υ	Υ	28:22	0-4	.000	0-4	.000	0-0	.000	0	2	2	1	1	1	0	0
at Clemson*	Dec. 29																	
North Carolina*	Jan. 1																	
Virginia*	Jan. 5																	
at Miami*	Jan. 8																	
Louisville*	Jan. 12																	
at Pitt*	Jan. 19																	
Wake Forest*	Jan. 22																	
at Duke*	Jan. 26																	
at Virginia*	Jan. 29																	
Syracuse*	Feb. 2																	
at NC State*	Feb. 6																	
Florida State*	Feb. 12																	
Duke*	Feb. 16																	
NC State*	Feb. 19																	
at North Carolina*	Feb. 23																	
at Georgia Tech*	Feb. 26																	

PRODUCTION TRACKER

	This Season	Career
Scored 10+ Points	4	18
Scored 20+ Points	1	2
Scored 30+ Points	1	1
Led Tech in Scoring	1	2
Made 5+ 3FGs	2	6
Led Tech in 3FGM	5	18
Shot over 40% on 3FG	7	15
Had a Double-Double	0	0
Had 5+ Assists	0	0
Had Multiple Steals	2	11



	GP-GS	MIN	AVG	FG-FGA	FG%	3FG-FGA	3FG%	FT-FTA	FT%	OFF-DEF-TOT	AVG	AST	AVG	TO	BLK	STL	PTS	AVG
2019-20	30-0	413	13.7	28-90	.311	26-80	.325	5-7	.714	21-19-40	1.3	13	0.4	17	3	9	87	2.9
2020-21	25-23	773	30.9	66-171	.386	60-156	.385	25-32	.781	20-55-75	3.0	29	1.2	19	6	18	217	8.7
2021-22	30-29	830	27.6	67-171	.391	59-148	.398	17-20	.850	20-68-88	2.9	47	1.5	25	5	21	210	7.0
2022-23	12-12	346	28.8	37-86	.430	33-78	.423	5-8	.625	7-25-32	2.7	15	1.3	8	6	10	112	9.3
TOTAL	97-64	2360	24.3	198-518	.382	178-462	.385	52-67	.776	68-167-235	2.4	104	1.1	69	19	58	626	6.5

KAYANA TRAYLOR

R-SENIOR 5-FOOT-9 GUARD

Martinsville, IND (Martinsville/Purdue) • Majoring in criminology

#23



POINTS

Season 22, at High Point (12/21/22) Career 31, at Michigan State (2/21/21)

REBOUNDS

Season 10, vs. Longwood (11/27/22) Career 10, vs. Longwood (11/27/22)

ASSISTS

Season 7 (2x), last at HPU (12/21/22) Career 9, vs. Northern Illinois (11/24/19)

BLOCKS

Season 1 (3x), last vs. ND (12/18/22) Career 2 (3x), last vs. Wisco (1/21/21)

STEALS

Season 3 (2x), last vs. vs. USC Upstate (11/14/22)

Career 4, at Indiana (3/3/19)

MINUTES

Season 36, at Tennessee (12/4/22) Career 40, vs. Iowa (3/10/21)

FIELD GOALS MADE

Season 7 (2x), last at HPU (12/21/22) Career 10, at Michigan State (2/21/21)

FIELD GOALS ATTEMPTED

Season 12 (2x), last vs. ND (12/18/22) Career 20, at Michigan State (2/21/21)

3-PT. FIELD GOALS MADE

Season 3, at High Point (12/21/22) Career 4 (2x), last at Mich. St. (2/21/21)

3-PT. FIELD GOALS ATTEMPTED

Season 6 (2x), last at HPU (12/21/22) Career 7 (4x)

FREE THROWS MADE

Season 9, vs. Longwood (11/27/22) Career 10, at Michigan State (2/21/21)

FREE THROWS ATTEMPTED

Season 12, vs. Longwood (11/27/22) Career 13, at Michigan State (2/21/21)

NICKNAME

• Known around the program as "KT"

CAREER HONORS (VIRGINIA TECH)

- Second Team ACC All-Tournament Team
- Scored the 1,000th point of her career Feb. 8, 2022 vs. Clemson.
- Recorded first career double-double vs. Longwood on Nov. 27, 2022 (11 points, 10 rebounds).

CAREER HONORS (PURDUE)

 Appeared in 88 games with 70 starts. Averaged 8.8 points, 3.5 assists and 2.2 rebounds over 27.6 minutes per game

- Ranks 17th in program history with 311 assists.
- Second Team All-Big Ten by the coaches and Honorable Mention All-Big Ten by the media.
- Two-time Academic All-Big Ten honoree.

2021-22 (SENIOR)

- Made 11 starts, scoring 10.4 points and shooting better than 43% from the field.
- Scored in double figures 19 times, leading Tech in scoring three times.

PERSONAL

- Birthday is September 27.
- Sister Ashlyn is a freshman guard at nearby Radford University.

2022-23 GAME-BY-GAME STATS


OPPONENT	DATE	GP	GS	MIN	FG-FGA	PCT	3FG-FGA	PCT	FT-FTA	PCT	OFF	DEF	TOT	Α	T/O	BLK	STL	PTS
Mount St. Mary's	Nov. 7	Υ	Ν	18:34	4-8	.500	1-2	.500	2-2	1.000	2	2	4	3	2	0	3	11
Bucknell	Nov. 11	Υ	N	28:50	3-7	.428	0-2	.000	3-4	.750	0	4	4	2	2	0	0	9
USC Upstate	Nov. 14	Υ	Ν	25:46	5-9	.550	2-4	.500	5-8	.625	0	2	2	3	1	1	3	17
vs. Kentucky	Nov. 21	Υ	N	33:46	3-10	.300	0-4	.000	3-4	.750	0	7	7	7	2	0	1	9
vs. Missouri	Nov. 23	Υ	Ν	31:43	5-9	.550	1-2	.500	7-8	.875	1	5	6	4	0	0	1	18
Longwood	Nov. 27	Υ	Ν	24:53	1-9	.111	0-5	.000	9-12	.750	0	10	10	5	2	1	2	11
Nebraska	Dec. 1	DNP																
at Tennessee	Dec. 4	Υ	Υ	35:13	7-11	.636	2-5	.400	2-2	1.000	0	3	3	0	4	0	0	18
at Boston College*	Dec. 7	Υ	Υ	19:44	4-9	.444	1-3	.333	0-1	.000	1	0	1	1	4	0	0	9
UNC Asheville	Dec. 11	Υ	Υ	26:28	4-12	.333	1-3	.333	1-2	.500	1	1	2	3	0	1	1	10
Notre Dame*	Dec. 18	Υ	Υ	36:35	3-12	.250	2-6	.333	1-2	.500	0	2	2	2	1	1	0	9
at High Point	Dec. 21	Υ	Υ	34:44	7-10	.700	3-6	.500	5-5	1.000	0	3	3	7	1	0	1	22
at Clemson*	Dec. 29																	
North Carolina*	Jan. 1																	
Virginia*	Jan. 5																	
at Miami*	Jan. 8																	
Louisville*	Jan. 12																	
at Pitt*	Jan. 19																	
Wake Forest*	Jan. 22																	
at Duke*	Jan. 26																	
at Virginia*	Jan. 29																	
Syracuse*	Feb. 2																	
at NC State*	Feb. 6																	
Florida State*	Feb. 12																	
Duke*	Feb. 16																	
NC State*	Feb. 19																	
at North Carolina*	Feb. 23																	
at Georgia Tech*	Feb. 26																	

PRODUCTION TRACKER

	IIIIS Seasoii	VI Career
Scored 10+ Points	7	26
Scored 20+ Points	1	1
Scored 30+ Points	0	0
Led Tech in Scoring	3	6
Made 5+ 3FGs	0	0
Led Tech in 3FGM	1	5
Shot over 40% on 3FG	5	18
Had a Double-Double	1	1
Had 5+ Assists	3	3
Had Multiple Steals	3	6



	GP-GS	MIN	AVG	FG-FGA	FG%	3FG-FGA	3FG%	FT-FTA	FT%	OFF-DEF-TOT	AVG	AST	AVG	TO	BLK	STL	PTS	AVG
2018-19	33-22	846	25.6	68-178	.382	17-60	.283	64-90	.711	15-49-64	1.9	119	3.7	88	7	32	217	6.6
2019-20	32-25	783	24.5	67-169	.396	18-54	.333	58-79	.734	10-58-68	2.1	109	3.2	91	2	19	210	6.6
2020-21	23-23	802	34.9	111-287	.387	26-91	.286	96-120	.800	12-52-64	2.8	90	3.9	69	5	27	344	15.0
2021-22	33-11	886	26.8	105-240	.437	32-97	.329	102-125	.816	13-65-78	2.3	58	1.7	43	0	20	344	10.4
2022-23	11-5	317	28.8	46-106	.434	13-42	.309	38-50	.760	5-39-44	4.0	37	3.3	19	3	13	143	13.0
TOTAL	132-86	3634	27.5	397-980	.405	106-344	.308	358-464	.771	55-263-318	2.4	406	3.0	310	17	111	1258	9.5



POINTS

Season 4, vs. USC Upstate (11/14/22) Career 19, vs. Syracuse (12/20/20)

REBOUNDS

Season 6, vs. USC Upstate (11/14/22) Career 16, vs. UMass (11/29/20)

ASSISTS

Season Career

3, vs. Louisville (2/4/21)

BLOCKS

Season 1, vs. Longwood (11/27/22) Career 2, vs. UMass Lowell (11/5/19)

STEALS

Season -

Career 3, vs. Bryant (12/6/18)

MINUTES

Season 12 (2x), last vs. UNCA (12/11/22) Career 34, vs. UMass (11/29/20)

FIELD GOALS MADE

Season 2, vs. USC Upstate (11/14/22) Career 7, vs. UMass (11/29/20)

FIELD GOALS ATTEMPTED

Season 3, vs. USC Upstate (11/14/22) Career 9 (3x), last vs. Syr. (12/20/20)

3-PT. FIELD GOALS MADE

Season -Career NEVER

3-PT. FIELD GOALS ATTEMPTED

Season

Career 1, vs. UMass (11/29/20)

FREE THROWS MADE

Season 2, vs. UNC Asheville (12/11/22) Career 9, vs. Syracuse (12/20/20)

FREE THROWS ATTEMPTED

Season 2, vs. UNC Asheville (12/11/22) Career 9, vs. Syracuse (12/20/20)

PRIOR TO TECH

- Played for four years at Boston College where she played iin 91 career games, tallying a careerhigh 19 points in 2020 against Syracuse and she secured 16 rebounds vs. UMass that same season.
- In 2021-22, Ford played in 30 games, starting once. She averaged 2.2 points, 1.3 rebounds and shot 59% from the field.
- Earned a degree in international studies with a concentration in global cultures at BC. She has been inspired by her father who works for the State Department and she lived abroad for 12 years.

PERSONAL

• She is the daughter of Anne-Marie and Rodney Ford.

OUOTING COACH BROOKS

 We are extremely excited to add Clara and her family to our team. She will add much needed depth to our front court and her maturity and leadership qualitites will be an asset for our group.

2022-23 GAME-BY-GAME STATS

OPPONENT	DATE	GP	GS	MIN	FG-FGA	PCT	3FG-FGA	PCT	FT-FTA	PCT	OFF	DEF	TOT	Α	T/O	BLK	STL	PTS
Mount St. Mary's	Nov. 7	Υ	Ν	8:48	0-0	.000	0-0	.000	0-0	.000	0	2	2	0	1	0	0	0
Bucknell	Nov. 11	Υ	N	1:45	0-0	.000	0-0	.000	0-0	.000	0	0	0	0	0	0	0	0
USC Upstate	Nov. 14	Υ	N	11:35	2-3	.666	0-0	.000	0-0	.000	3	3	6	0	0	0	0	4
vs. Kentucky	Nov. 21	DNP																
vs. Missouri	Nov. 23	Υ	Ν	00:44	0-0	.000	0-0	.000	0-0	.000	0	0	0	0	0	0	0	0
Longwood	Nov. 27	Υ	N	6:09	1-2	.500	0-0	.000	0-0	.000	1	2	3	0	0	1	0	2
Nebraska	Dec. 1	DNP																
at Tennessee	Dec. 4	DNP																
at Boston College*	Dec. 7	Υ	N	1:54	1-1	1.000	0-0	.000	0-0	.000	0	0	0	0	0	0	0	2
UNC Asheville	Dec. 11	Υ	N	4:29	0-0	.000	0-0	.000	2-2	1.000	0	3	3	0	2	0	0	2
Notre Dame*	Dec. 18	DNP																
at High Point	Dec. 21	Υ	N	6:17	0-1	.000	0-0	.000	0-0	.000	2	0	2	0	0	0	0	0
at Clemson*	Dec. 29																	
North Carolina*	Jan. 1																	
Virginia*	Jan. 5																	
at Miami*	Jan. 8																	
Louisville*	Jan. 12																	
at Pitt*	Jan. 19																	
Wake Forest*	Jan. 22																	
at Duke*	Jan. 26																	
at Virginia*	Jan. 29																	
Syracuse*	Feb. 2																	
at NC State*	Feb. 6																	
Florida State*	Feb. 12																	
Duke*	Feb. 16																	
NC State*	Feb. 19																	
at North Carolina*	Feb. 23																	
at Georgia Tech*	Feb. 26																	

PRODUCTION TRACKER

	This Season	Career
Scored 10+ Points	-	6
Scored 20+ Points	-	0
Scored 30+ Points	-	0
Led Tech in Scoring	-	same
Had 10+ Rebounds	-	4
Led Tech in Rebounds	-	same
Shot over 50% on FG	1	35
Had a Double-Double	-	2
Had 5+ Assists	-	0
Had Multiple Blocks	-	1



	GP-GS	MIN	AVG	FG-FGA	FG%	3FG-FGA	3FG%	FT-FTA	FT%	OFF-DEF-TOT	AVG	AST	AVG	TO	BLK	STL	PTS	AVG
2018-19	22-0	135	6.1	22-48	.458	0-0	.000	7-14	.500	22-22-44	2.0	1	0.04	13	1	6	51	2.3
2019-20	20-0	68	3.4	5-17	.294	0-0	.000	11-18	.611	10-17-27	1.3	1	0.05	6	3	2	21	1.0
2020-21	19-17	334	17.5	35-79	.443	0-1	.000	25-32	.781	50-56-106	5.5	10	0.52	24	4	6	95	5.0
2021-22	30-1	182	6.0	26-44	.590	0-0	.000	13-21	.619	15-24-39	1.3	6	0.20	13	2	1	65	2.2
2022-23	8-0	50	6.2	4-7	.571	0-0	.000	2-2	1.000	6-10-16	2.0	0	0.0	3	1	0	10	1.3
TOTAL	99-19	770	7.7	92-195	.472	0-1	.000	58-87	.667	103-129-232	2.3	18	0.2	59	11	15	242	2.5

ELIZABETH KITLEY

SENIOR 6-FOOT-6 CENTER

Summerfield, NC (Northwest Guilford) • Majoring in human nutrition, foods and exercise

#33



POINTS

Season 25 (2x), last at HPU (12/21/22) Career 42, vs. FGCU (3/18/22)

REBOUNDS

Season 20, vs. Notre Dame (12/18/22) Career 21, vs. Wake Forest (1/17/21)

ASSISTS

Season 7, at High Point (12/21/22) Career 7, at High Point (12/21/22)

BLOCKS

Season 6, vs. Mount St. Mary's (11/7/22) Career 8, at Notre Dame (2/20/20)

STEALS

Season 2 (2x), last vs. Longwood (11/27/22) Career 3 (10x), last vs. Louisville (1/7/20)

MINUTES

Season 40, vs. Notre Dame (12/18/22) Career 43, vs. NC State (1/28/21)

FIELD GOALS MADE

Season 11 (2x), last at HPU (12/21/22) Career 17, at George Wash. (11/11/21)

FIELD GOALS ATTEMPTED

Season 21, vs. Nebraska (12/1/22) Career 27, vs. FGCU (3/18/22)

3-PT. FIELD GOALS MADE

Season 1, vs. Mount St. Mary's (11/7/22) Career 1 (6x), last vs. Mount St. Mary's (11/7/22)

3-PT. FIELD GOALS ATTEMPTED

Season 1 (3x), last at Tennessee (12/4/22) Career 2 (2x), last at ND Irish (2/3/22)

FREE THROWS MADE

Season 9, vs. Kentucky (11/21/22) Career 11, vs. Boston College (2/6/22)

FREE THROWS ATTEMPTED

Season 10, vs. Kentucky (11/21/22) Career 14, vs. FGCU (3/18/22)

NICKNAME

• Known around the program as "Liz"

CAREER HONORS

- Second in VT history in double-doubles (43)
- Seventh in VT history in points (1,639)
- Eighth in VT history in FT made (309)
- Second in VT history in rebounds (929)
- Second in VT history in blocks (216)
- AP Third Team All-American
- 2022 ACC Player of the Year, First Team All-ACC and All-Defensive Team member
- Kay Yow Scholar Athlete of the Year Award recipient.

- Two-time Lisa Leslie Award Finalist
- Naismith Women's College Player of the Year Semifinalist 2022
- Wooden Award Late Season Top 20 Watch List
- Naismith Defensive Player of the Year Watch List
- 2021 First Team All-ACC
- 2021 VaSID Player of the Year
- 2021 ACC All-Tournament Team Second Team
- 2020 ACC Freshman of the Year
- Three-time ACC All-Academic Team

2021-22 (JUNIOR)

• Averaged 18.1 points and 9.8 rebounds winning ACC Player of the Year. Shot 55% with 77 blocks.

2022-23 GAME-BY-GAME STATS

OPPONENT	DATE	GP	GS	MIN	FG-FGA	PCT	3FG-FGA	PCT	FT-FTA	PCT	OFF	DEF	TOT	Α	T/O	BLK	STL	PTS
Mount St. Mary's	Nov. 7	Υ	Υ	27:23	5-7	.714	1-1	1.000	7-7	1.000	1	8	9	1	3	6	0	18
Bucknell	Nov. 11	Υ	Υ	35:22	10-19	.526	0-0	.000	2-2	1.000	6	7	13	2	1	1	1	22
USC Upstate	Nov. 14	Υ	Υ	21:06	6-8	.750	0-0	.000	1-5	.200	0	10	10	0	0	2	2	13
vs. Kentucky	Nov. 21	Υ	Υ	38:24	8-15	.530	0-0	.000	9-10	.900	3	10	13	1	3	3	1	25
vs. Missouri	Nov. 23	Υ	Υ	31:31	7-18	.388	0-0	.000	3-4	.750	2	8	10	0	2	2	1	17
Longwood	Nov. 27	Υ	Υ	24:53	9-13	.692	0-0	.000	5-5	1.000	5	9	14	2	2	1	2	23
Nebraska	Dec. 1	Υ	Υ	37:32	11-21	.523	0-1	.000	2-5	.400	2	10	12	2	1	1	1	24
at Tennessee	Dec. 4	Υ	Υ	39:28	3-13	.230	0-1	.000	0-0	.000	4	5	9	1	1	3	0	6
at Boston College*	Dec. 7	Υ	Υ	36:48	9-18	.500	0-0	.000	4-5	.800	1	11	12	3	4	2	2	22
UNC Asheville	Dec. 11	Υ	Υ	24:24	6-9	.666	0-1	.000	6-8	.750	2	8	10	1	2	0	0	18
Notre Dame*	Dec. 18	Υ	Υ	40:00	6-12	.500	0-0	.000	4-6	.666	3	17	20	2	2	2	2	16
at High Point	Dec. 21	Υ	Υ	33:26	11-14	.785	0-0	.000	3-4	.750	4	3	7	7	2	4	0	25
at Clemson*	Dec. 29																	
North Carolina*	Jan. 1																	
Virginia*	Jan. 5																	
at Miami*	Jan. 8																	
Louisville*	Jan. 12																	
at Pitt*	Jan. 19																	
Wake Forest*	Jan. 22																	
at Duke*	Jan. 26																	
at Virginia*	Jan. 29																	
Syracuse*	Feb. 2																	
at NC State*	Feb. 6																	
Florida State*	Feb. 12																	
Duke*	Feb. 16																	
NC State*	Feb. 19																	
at North Carolina*	Feb. 23																	
at Georgia Tech*	Feb. 26																	

PRODUCTION TRACKER

	This Season	Career
Scored 10+ Points	11	76
Scored 20+ Points	6	30
Scored 30+ Points	0	5
Led Tech in Scoring	6	45
Had 10+ Rebounds	9	46
Led Tech in Rebounds	12	62
Shot over 50% on FG	10	65
Had a Double-Double	9	43
Had 5+ Assists	1	2
Had Multiple Blocks	8	47



	GP-GS	MIN	AVG	FG-FGA	FG%	3FG-FGA	3FG%	FT-FTA	FT%	OFF-DEF-TOT	AVG	AST	AVG	TO	BLK	STL	PTS	AVG
2019-20	30-30	802	26.7	154-274	.562	1-5	.200	66-99	.667	64-162-226	7.5	22	0.7	65	63	6	375	12.5
2020-21	25-25	892	35.7	180-339	.531	3-7	.429	92-118	.780	61-198-259	10.4	49	2.0	69	47	13	455	18.2
2021-22	32-32	1024	32.0	237-430	.551	1-6	.167	105-145	.724	84-231-315	9.8	48	1.6	64	77	17	580	18.1
2022-23	12-12	391	32.6	91-167	.545	1-4	.250	46-61	.754	33-106-139	11.6	22	1.8	23	29	9	229	19.1
TOTAL	99-99	3111	31.4	662-1210	.547	6-22	.273	309-423	.730	242-697-939	9.5	141	1.4	221	216	45	1639	16.6

TAYLOR GEIMAN

SENIOR 6-FOOT-0 GUARD/FORWARD

Hanover, PA (South Western) • Majoring in biomedical engineering

#35



POINTS

Season 3 (2x), last at BC (12/7/22) Career 11, vs. Wichita State (12/21/19)

REBOUNDS

Season 5, vs. USC Upstate (11/14/22) Career 7 (3x), last at Clemson (2/25/21)

ASSISTS

Season 1 (2x), last 14, vs. Kentucky (11/21/22) Career 3 (2x), last vs. Radford (12/12/21)

BLOCKS

Season 1, vs. USC Upstate (11/14/22) Career 3, at Monmouth (12/12/17)

STEALS

Season 1 (2x), last vs. UNCA (12/11/22) Career 3 (10x), last vs. Louisville (1/7/20)

MINUTES

Season 18, vs. USC Upstate (11/14/22) Career 22, vs. App State (12/4/21)

FIELD GOALS MADE

Season 1 (2x), last at BC (12/7/22) Career 4, vs. Wichita State (12/21/19)

FIELD GOALS ATTEMPTED

Season 2 (3x), last vs. Longwood (11/27/22) Career 6, vs. Wichita State (12/21/19)

3-PT. FIELD GOALS MADE

Season 1 (2x), last at BC (12/7/22) Career 3, vs. Wichita State (12/21/19)

3-PT. FIELD GOALS ATTEMPTED

Season 2 (3x), last vs. Longwood (11/27/22) Career 5, vs. Wichita State (12/21/19)

FREE THROWS MADE

Season -

Career 3, vs. Belmont (11/30/19)

FREE THROWS ATTEMPTED

Season

Career 4, vs. Belmont (11/30/19)

2021-22 (JUNIOR)

- Returned to the court after missing much of her sophomore season with an injury.
- Played in 13 contests averaging 7.9 minutes.
- Connected on a 3-point FG in the win over No. 15 Duke.

2020-21 (SOPHOMORE)

- Played in the first eight games of the season before an injury sidelined her.
- Averaged 0.9 points, 1.8 rebounds and 1.3 assists.

2019-20 (FRESHMAN)

 Played in 11 games before her season was cut short due to injury.

- Averaged 2.1 points and 1.5 rebounds.
- Scored 11 points on 3-5 shooting beyond the arc in 20 minutes (all season highs) in the win over Wichita State at the Coqui Classic in Puerto Rico. VT set a program record with 18 made 3FG in that contest.

PERSONAL

- Born on Aug. 22, she is the daughter of Jeff and Shannon Geiman.
- Brother Brock Geiman played basketball at Christopher Newport (2017-20).
- Her mother, Shannon, played basketball for West Virginia University.
- Geiman is majoring in biomedical engineering.

2022-23 GAME-BY-GAME STATS

OPPONENT	DATE	GP	GS	MIN	FG-FGA	PCT	3FG-FGA	PCT	FT-FTA	PCT	OFF	DEF	TOT	Α	T/O	BLK	STL	PTS
Mount St. Mary's	Nov. 7	Υ	Ν	8:36	0-2	.000	0-2	.000	0-0	.000	1	1	2	0	0	0	0	0
Bucknell	Nov. 11	Υ	N	2:25	0-0	.000	0-0	.000	0-0	.000	0	0	0	0	0	0	0	0
USC Upstate	Nov. 14	Υ	N	17:24	0-2	.000	0-2	.000	0-0	.000	2	3	5	1	0	1	1	0
vs. Kentucky	Nov. 21	Υ	N	3:24	0-0	.000	0-0	.000	0-0	.000	0	0	0	1	0	0	0	0
vs. Missouri	Nov. 23	Υ	N	2:56	0-0	.000	0-0	.000	0-0	.000	0	0	0	0	0	0	0	0
Longwood	Nov. 27	Υ	Ν	8:31	1-2	.500	1-2	.500	0-0	.000	0	0	0	1	2	1	0	3
Nebraska	Dec. 1	Υ	Ν	4:31	0-1	.000	0-1	.000	0-0	.000	0	0	0	0	0	0	0	0
at Tennessee	Dec. 4	Υ	Ν	0:23	0-0	.000	0-1	.000	0-0	.000	0	0	0	0	0	0	0	0
at Boston College*	Dec. 7	Υ	N	8:26	1-1	1.000	1-1	1.000	0-0	.000	0	0	0	1	0	0	0	3
UNC Asheville	Dec. 11	Υ	Ν	12:28	0-1	.000	0-1	.000	0-0	.000	0	0	0	0	0	0	1	0
Notre Dame*	Dec. 18	DNP																
at High Point	Dec. 21	Υ	N	9:20	0-0	.000	0-0	.000	0-0	.000	0	1	1	1	0	0	0	0
at Clemson*	Dec. 29																	
North Carolina*	Jan. 1																	
Virginia*	Jan. 5																	
at Miami*	Jan. 8																	
Louisville*	Jan. 12																	
at Pitt*	Jan. 19																	
Wake Forest*	Jan. 22																	
at Duke*	Jan. 26																	
at Virginia*	Jan. 29																	
Syracuse*	Feb. 2																	
at NC State*	Feb. 6																	
Florida State*	Feb. 12																	
Duke*	Feb. 16																	
NC State*	Feb. 19																	
at North Carolina*	Feb. 23																	
at Georgia Tech*	Feb. 26																	

PRODUCTION TRACKER

	This Season	Career
Scored 10+ Points	0	1
Scored 20+ Points	0	0
Scored 30+ Points	0	0
Led Tech in Scoring	0	0
Made 5+ 3FGs	0	0
Led Tech in 3FGM	0	0
Shot over 40% on 3FG	2	7
Had a Double-Double	0	0
Had 5+ Assists	0	0
Had Multiple Steals	0	1



	GP-GS	MIN	AVG	FG-FGA	FG%	3FG-FGA	3FG%	FT-FTA	FT%	OFF-DEF-TOT	AVG	AST	AVG	TO	BLK	STL	PTS	AVG
2019-20	11-0	131	11.9	7-29	.241	6-23	.261	3-4	.750	5-12-17	1.5	6	0.5	10	2	6	23	2.1
2020-21	8-0	115	14.4	3-20	.150	1-17	.059	0-2	.000	5-9-14	1.8	10	1.3	8	1	1	7	0.9
2021-22	13-0	103	7.9	4-11	.363	2-8	.250	3-6	.500	3-9-12	0.9	5	0.2	2	3	5	13	1.0
2022-23	11-0	76	6.9	2-9	.222	2-9	.222	0-0	.000	3-5-8	0.7	5	0.5	2	2	2	6	0.5
TOTAL	43-0	424	9.8	16-69	.232	11-57	.193	6-12	.500	16-35-51	1.2	26	0.6	22	8	13	49	1.1

THE HOKIES UNDER BROOKS	2022-23	VT CAREER
Home	6-1	82-25
Road	3-0	36-33
Neutral	2-0	17-12
In non-conference games	10-0	85-16
In ACC games	1-1	49-53
Won opening tip	11-1	78-26
Lost opening tip	0-0	57-44
After a win	9-1	94-39
After a loss	1-0	34-30
Longest win streak	10	15
Longest losing streak	1	11
When scoring first	8-1	87-35
Opponent scores first	2-0	46-35
Leading after 1st quarter	9-1	99-28
Trailing after 1st quarter	1-0	26-38
Tied after first quarter	0-0	9-3
Leading at halftime	10-0	108-17
Trailing at halftime	1-0	25-47
Tied at halftime	0-1	2-5
Leading after 3rd quarter	11-1	121-12
Trailing after 3rd quarter	0-0	12-51
Tied after 3rd quarter	0-0	3-2
When margin is <5	1-0	15-21
		32-21
When margin is 6-10	1-0	
When margin is 11-15		19-9
When margin is 16-20	2-0	18-8
When margin is 21+	6-0	51-10
In OT games	0-0	4-4
HIGHS AND LOWS	5055-53	VT CAREER
FG made	34	44
FG attempts	67	76
3FG made	14	18
3FG attempts	29	39
FT made	23	31
FT attempts	27	40
Rebounds	45	56
Assists	21	28
Steals	14	14
Blocks	7	10
Turnovers (High)	20	28
Turnovers (Low)	7	
Largest halftime lead	31	37
Largest halftime deficit	2	27
Most pointst scored in a half	58	60
Fewest points scored in a half	22	9
Most points scored	101	105
Fewest points scored	52	27
Opp most points scored	74	107
Opp fewest points scored	24	24
Highest scoring quarter	33	39
Lowest scoring quarter	6	2
Opp highest scoring quarter	26	32
Opp lowest scoring quarter	4	4



STARTING LINEUPS

W/L

7-0 Amoore, Owusu, King, Soule, Kitley 4-1 Amoore, Traylor, King, Soule, Kitley

Margin of Victory/Defeat

	1-5	6-10	11-15	16-20	20-29	30+
Wins	1	1	1	1	2	5
Losses			1			

Largest Scoring Run of the Season

Virginia Tech 23 (vs. USC Upstate 11/14/22)

MISCELLANEOUS STAT LEADERS: *WHEN TWO OR MORE ATHLETES TIE FOR THE LEAD, BOTH RECEIVE A TALLY

Scored VT's 1st Points Amoore (4x)

King (1x)
Kitley (3x)
Owusu (1x)
Soule (1x)
Traylor (2x)

First Off VT Bench

Traylor (6x) Geiman (1x) Gregg (6x)

Double-Doubles

Amoore (1x) Kitley (9x) Traylor (1x)

Lead VT in scoring

Amoore (2x) King (1x) Kitley (5x) Soule (1x) Traylor (3x)

10+ Points

Amoore (9x) King (4x) Kitley (11x) Gregg (2x) Owusu (3x) Soule (6x) Traylor (7x)

20+ Points

Amoore (2x) King (1x) Kitley (6x) Owusu (1x) Soule (2x) Traylor (1x)

30+ Points

King (1x)

Lead VT in rebounds

Kitley (12x) Soule (1x)

10+ Rebounds

Amoore (1x) Kitley (9x) Traylor (1x)

15+ Rebounds

Kitley (1x)

Lead VT in blocks

Dunn (2x)
Ford (1x)
Geiman (1x)
Gregg (2x)
King (3x)
Kitley (11x)
Traylor (2x)

5+ Blocks

Kitley (1x)

Lead VT in assists

Amoore (10x) Gregg (1x) Kitley (1x) Soule (1x) Traylor (2x)

5+ Assists

Amoore (7x) Gregg (1x) Kitley (1x) Traylor (3x)

10+ Assists

Amoore (2x)

Lead VT in steals

Amoore (3x) Dunn (1x) King (3x) Kitley (5x) Owusu (1x) Soule (5x) Traylor (5x)

BOX SCORE FROM THE LAST MEETING WITH CLEMSON (MARCH 3, 2022)



Official Basketball Box Score -- Game Totals -- Final Statistics Clemson vs Virginia Tech March 3, 2022 11:00 AM Greensboro Coliseum Complex, Greensboro, NC



Clemson 60 ·	10-21	,3-15	ACC
--------------	-------	-------	-----

Oic	1113011 00 · 10-21,3-13 ACC		+	0 D:		_									
		- 1	Total	3-Ptr		. Re	bound	ds ,		1					ı
##	Player		FG-FGA	FG-FGA	FT-FTA	Off	Def	Tot	PF	TP	Α	TO	Blk	Stl	Min
21	Blackstock, Skylar	G	1-1	0-0	0-0	0	2	2	0	2	1	0	0	0	11
15	Gaines,Kionna	G	3-7	0-1	5-6	1	4	5	0	11	0	1	1	0	17
25	Standifer, Sydney	G	0-0	0-0	0-0	0	0	0	0	0	0	0	0	0	4
30	Ott,Madi	G	0-1	0-1	0-0	0	0	0	4	0	1	0	0	0	21
00	Washington, Delicia	G	7-17	0-1	5-6	1	2	3	4	19	1	1	0	5	35
12	Hank,Hannah	C	2-8	0-2	4-4	2	3	5	3	8	0	- 1	0	5	36
02	Bradford,Daisha	G	3-10	0-2	3-3	0	2	2	4	9	4	3	1	0	35
03	Elmore,MaKayla	F	0-1	0-1	0-0	0	0	0	- 1	0	0	0	0	0	7
04	Hipp,Weronika	G	0-1	0-1	0-0	0	0	0	1	0	0	0	0	0	7
05	Robinson, Amari	F	4-13	0-0	3-4	- 1	0	1	4	11	0	- 1	0	0	27
	Team					4	1	5							
	Totals		20-59	0-9	20-23	9	14	23	21	60	7	7	2	10	200

Deadball FG % 1st Half: 3-15 20.0% 2nd Half: 6-14 42.9% Game: 20-59 33.9% Game: 0-9 3FG % 1st Half: 0-0 0.0% 2nd Half: 0-1 0.0% 00.0% Rebounds FT % 1st Half: 9-10 90.0% 2nd Half: 8-8 100.0% Game: 20-23 87.0% 3.1

Virginia Tech 82 · 22-8,13-5 ACC

	,	٠.	Total	3-Ptr		Re	bound	ds ,							
##	Player		FG-FGA	FG-FGA	FT-FTA	Off	Def	Tot	PF	TP	Α	TO	Blk	Stl	Min
24	Lytle, Emily	G	0-2	0-1	0-0	1	5	6	0	0	2	2	0	0	24
23	Traylor,Kayana	G	4-8	2-4	6-7	0	1	1	0	16	0	1	0	- 1	28
33	Kitley,Elizabeth	C	8-10	0-0	3-4	1	9	10	2	19	1	2	0	0	32
35	Geiman,Taylor	G	0-1	0-0	0-0	0	0	0	0	0	0	0	0	0	4
02	Sheppard, Aisha	G	7-11	4-8	2-2	1	4	5	2	20	4	5	1	0	35
22	King,Cayla	G	1-1	1-1	0-0	0	0	0	2	3	3	0	0	0	9
05	Amoore, Georgia	G	4-7	2-5	5-6	0	2	2	3	15	5	5	0	0	34
11	Gregg,D'asia	F	1-1	0-0	2-2	1	1	2	4	4	1	4	0	0	14
15	Baines, Azana	G	2-5	0-0	1-1	0	5	5	3	5	1	2	0	0	20
	Team					1	2	3							
	Totals		27-46	9-19	19-22	5	29	34	16	82	17	21	1	1	200

Deadhall FG % 1st Half: 9-11 81.8% 2nd Half: 5-11 45.5% Game: 27-46 58.7% Rebounds 3FG % 1st Half: 4-5 80.0% 2nd Half: 1-6 16.7% Game: 9-19 47.4% 2,1 FT % 1st Half: 3-4 75.0% 2nd Half: 5-7 71.4% Game: 19-22 86.4%

Officials: Katie Lukanich, Jeff Smith, Carla Fountain Technical fouls: Clemson-None. Virginia Tech-None.

Attendance: 0

Score by periods	1st	2nd	3rd	4th	Total	1
Clemson	15	15	20	10	60	l
Virginia Tech	25	28	16	13	82	1

Last FG - Clem 4th-03:45, Hokies 4th-05:34 Largest lead - Clem None, Hokies None

	1111	OII	ZIIU	ı ası	
Points	Paint	T/O	Chance	Break	Bench
Clem	24	19	6	6	13
Hokies	30	13	9	7	20

Score tied - 0 times. Lead changed - 0 times

GREENSBORO COLISEUM • GREENSBORO, NC • MARCH 3, 2022

GREENSBORO, NC - Aisha Sheppard scored 20 points to help lead the Virginia Tech women's basketball team over the Clemson Tigers 82-60 at Greensboro Coliseum Complex Thursday.

Sheppard added five rebounds and four assists to her 20 point game to lead the Hokies (22-8). Elizabeth Kitley helped out with a double double of 19 points and 10 rebounds and Georgia Amoore chipped in with 15 points and five assists.

Virginia Tech out-rebounded Clemson 34-23 in Thursday's game, led by Kitley's 10 boards.

Virginia Tech's defense held Clemson to only 33.9 percent shooting from the field, including 0-for-9 from beyond the arc. The Tigers did not have much luck cleaning up their misses on the offensive glass either, as they finished with nine offensive rebounds and managed six second chance points while Virginia Tech cleared 29 defensive rebounds.

How It Happened

Virginia Tech started out the scoring by going on a 6-0 run, culminating in a bucket from Kitley, to take an early lead with 7:48 left in the first quarter. The Hokies then added four points to that lead by the end of the period and entered the quarter break with a 25-15 advantage. Virginia Tech relied on its three-point shooting in the period, knocking down four shots to account for 12 of its 25 points.

Virginia Tech built that first quarter lead to 30-19 before going on a 9-0 run starting at the 7:26 mark in the second period, highlighted by a bucket from Azana Baines, to increase its lead to 39-19. The Hokies proceeded to tack on three points to that lead and enjoyed a 53-30 advantage heading into halftime. Virginia Tech dominated in the paint, scoring 16 of its 28 points close to the basket.

2022-23 SEASON GAME-BY-GAME BOX SCORES

GAME ONE: VIRGINIA TECH 101 - MOUNT ST. MARY'S 45

NC44

Mount St. Mary's at Virginia Tech

FG%
3PT%
FT%
d FG%
3PT%
FT%
d FG%
3PT%
FT%
FT%
SPT%
FT%
FF%
FF%
FF% 7-14 4-7 5-6 5-12 2-7 8-9 9-14 2-4 5-5 11-17

Moun	t St. Mary's - 45	В	cord: 0-	1																
			FG	3P	FT	Re	bou	nds	Fo	uls	TD	AS	Τ0	ст	Blo	cks	+/-	Shooti	ng By Pe	eriod
NO.	Name	Min	M-A	M-A	M-A	OR	DR	тот	PF	FD	112	AS	10	31	BS	BA	+/-	1st FG%	2-14	14.3%
00	Isabella Hunt F	21:06	3-12	0-4	0-0	1	2	3	5	2	6	3	5	3	0	5	-24	3PT%	1-9	11.1%
43	Natalie Villaflor	28:48	3-6	2-4	3-4	2	1	3	2	4	11	0	1	1	0	0	-32	FT%	0-0	0%
4	Jo Raflo C	27:24	2-9	1-6	0-0	0	2	2	3	0	5	2	4	0	0	0	-27	2 nd FG%	5-15	33.3%
10	Michaela Harrison C	28:30	5-14	4-11	1-1	0	0	0	0	2	15	0	1	0	0	1	-24	3PT%	3-8	37.5%
22	Jessica Tomasetti C	24:04	1-2	0-0	0-0	2	1	3	2	2	2	1	3	0	0	0	-22	FT%	1-2	50%
11	Jada Lee	00:46	0-0	0-0	0-0	0	0	0	1	0	0	0	0	0	0	0	-2	3rd FG%	6-14	42.9%
15	Jasmine Lindsay-Huskey	16:35	0-1	0-1	0-0	0	1	1	2	2	0	1	0	0	0	0	-33	3PT%	3-8	37.5%
25	Carissa Dunham	15:38	0-3	0-2	0-0	1	0	1	2	-1	0	1	3	1	0	0	-43	FT%	3-3	100%
2	Kemia Ward	05:43	0-1	0-0	0-0	0	1	1	5	1	0	1	1	0	0	0	-13	4th FG%	2-13	15.4%
3	McKenzie Matheny	09:43	1-3	1-2	0-0	0	0	0	5	0	3	0	0	0	0	1	-17	3PT%	1-8	12.5%
12	Giana Hoddinott	10:53	0-1	0-0	0-0	1	0	1	1	0	0	0	1	0	0	0	-18	FT%	3-3	100%
33	Isabella Pelaia	05:47			3-3	0	1	1	1	1	3	0	1	0	0	0	-14	GM EG%	15-56	26.8%
20	Jaedyn Jamison	05:00	0-2	0-2	0-0	0	1	1	0	0	0	0	1	0	1	0	-11	3PT%	8-33	24.2%
Tear	n					3	3	6			0		3					FT%	7-8	87.5%
Tota	ls		15-56	8-33	7-8	10	13	23	29	15	45	9	24	5	1	7	-56 Dead Ball Rebounds: 0			

/irgi	nia Tech - 101		Re	cord: 1-	0													
				FG	3P	FT	Re	bou	nds	Fo	uls	TP	AS	τ0	СТ	Blo	cks	+/-
NO.	Name		Min	M-A	M-A	M-A	OR	DR	тот	PF	FD	112	AS	10	31	BS	BA	+/-
13	Taylor Soule	F	27:23	4-6	0-2	6-6	4	1	5	1	8	14	2	3	4	0	0	38
33	Elizabeth Kitley	С	27:23	5-7	1-1	7-7	1	8	9	3	8	18	1	3	0	6	0	43
5	Georgia Amoore	G	32:03	4-7	2-3	1-2	1	5	6	0	2	11	9	5	0	0	0	44
15	Ashley Owusu	G	27:40	4-8	0-0	1-3	1	1	2	4	4	9	4	4	1	0	1	30
22	Cayla King	G	23:29	10-17	9-16	4-5	2	2	4	1	3	33	2	0	0	1	0	37
23	Kayana Traylor		18:34	4-8	1-2	2-2	2	2	4	1	1	11	3	2	3	0	0	33
11	D'asia Gregg		17:37	0-0	0-0	0-0	0	3	3	2	1	0	0	1	0	0	0	29
10	Charlise Dunn		08:27	1-2	1-2	2-2	0	1	1	1	2	5	0	0	0	0	0	8
32	Clara Ford		08:48	0-0	0-0	0-0	0	2	2	1	0	0	0	1	0	0	0	11
35	Taylor Geiman		08:36	0-2	0-2	0-0	1	1	2	1	0	0	0	0	0	0	0	7
Tear	n					•	1	6	7			0		0				
Tota	ıls			32-57	14-28	23-27	13	32	45	15	29	101	21	19	8	7	1	56

	MSM	Hokies	Points from	MSM	Hokies	Perio					
Biggest lead	0 (1st 10:00)	59 (4 th 1:20)	Turnovers	11	34						TOT
Best Scoring Run	5(2 nd 8:57)	20(1 st 0:55)	Paint	12	30		-			Ė	
Lead Changes	-)	Second Chance	2	19	MSM	5	14	18	8	45
Times Tied			Fast Breaks	0	17	Hokies	20	20	oe.	22	101
Time with Lead	00:00	39:43	Bench	6	16	nokies	3	2	2	3	101

GAME TWO: VIRGINIA TECH 67 - BUCKNELL 41



Bucknell at Virginia Tech
11/11/22 Cassell Colseum, Blacksburg, V.
2022-23 Women's Basketball

Game Time: 12:00 PM Game Duration: 2:03

NO. Name

20 Kaylee Reinbeau
52 Emma Shaffer
53 Ecesia Colins
14 Tai Johnson
53 Julie Kulesza
60 Emma Theodors
10 Isabella King
13 Grace Sullivan
4 Caroline Dingler
11 Blake Matthews
1 Remi Sisselman
31 Nicole Davis
Team Shooti
1st FG%
3PT%
FT%
2nd FG%
3PT%
FT%
3rd FG%
3PT%
4th FG%
3PT%
4th FG%
3PT%
FT%
GM FG%
3PT%
FT% 5-12 1-3 0-0 6-11 0-1 0-0 4-13 0-3 2-4 3-7 1-2 18-43 2-9

				FG	3P	FT	Re	hou	ınds	Fο	uls					Blo	cks		Shootii	ng By Pe
NO.	Name		Min	M-A	M-A	M-A				PF		TP	AS	то	ST	BS	ВА	+/-	1st FG%	5-16
13	Taylor Soule	F	25:47	2-8	0-1	2-4	4	0	4	4	5	6	1	0	1	0	0	25	3PT%	2-5
33	Elizabeth Kitley	С	35:22	10-19	0-0	2-2	6	7	13	1	6	22	2	1	1	1	1	23	FT%	1-2
5	Georgia Amoore	G	26:43	3-10	2-7	3-4	0	2	2	2	4	11	4	2	1	0	0	21	2 nd FG%	8-20
15	Ashley Owusu	G	27:21	2-9	1-1	4-4	3	0	3	3	2	9	2	2	1	0	1	28	3PT%	1-6
22	Cayla King	G	30:52	3-6	2-5	0-0	1	4	5	0	0	8	1	0	2	1	1	23	FT%	1-2
23	Kayana Traylor		28:50	3-7	0-2	3-4	0	4	4	4	2	9	2	2	0	0	0	13	3rd FG%	4-14
11	D'asia Gregg		14:37	0-0	0-0	0-0	1	4	5	2	0	0	0	0	1	0	0	1	3PT%	1-4
10	Charlise Dunn		04:33	1-3	0-2	0-0	0	0	0	0	0	2	0	0	0	0	0	-3	FT%	6-8
35	Taylor Geiman		02:25	0-0	0-0	0-0	0	0	0	0	0	0	0	0	0	0	0	1	4th FG%	7-13
14	Maddie Vejsicky		01:45	0-1	0-1	0-0	0	0	0	0	0	0	0	0	0	0	0	-1	3PT%	1-4
32	Clara Ford		01:45	0-0	0-0	0-0	0	0	0	0	0	0	0	0	0	0	0	-1	FT%	6-6
Tear	n						1	0	1			0		0					GM FG%	24-63
Tota	ls			24-63	5-19	14-18	16	21	37	16	19	67	12	7	7	2	3	26	3PT%	5-19
				•									Te	ochn	ical	Foul	s::Ni	ONE	FT%	14-18

	Bison	Hokies	Points from	Rison	Hokies	- Books					
Biggest lead	1 (1 st 2:11)	29 (4 th 1:23)	Turnovers	5	23	Fello					TOT
Best Scoring Run	7(1 st 2:11)	11(4 th 5:09)	Paint	32	20					Ė	
Lead Changes		2	Second Chance	2	17	Bison	11	12	10	8	41
Times Tied		0	Fast Breaks	2	6	Hokies	10	10	15	21	67
Time with Lead	02:11	37:37	Bench	17	11	nokies	13	10	15	21	67





GAME THREE: VIRGINIA TECH 79 - USC UPSTATE 24



USC Upstate at Virginia Tech

JSC	Jpstate - 24		Rec	ord: 1			_			_		_									
				FG	3P	FT	Re	bou	nds	Fo	uls	TP	AS	то.	ст	Blo	cks	+/-	Shooti	ng By P	eriod
NO.	Name		Min	M-A	M-A	M-A	OR	DR	TOT	PF	FD	112	AS	10	31	BS	BA	+/-	1st FG%	2-13	15.4%
11	Talia Roldan	F	19:55	0-5	0-4	0-0	0	1	1	3	2	0	0	0	0	0	1	-31	3PT%	0-7	0.0%
33	AC Markham	F	24:44	2-4	1-1	0-0	0	4	4	3	0	5	0	3	0	0	0	-27	FT%	1-4	25%
3	Nyla Walker	G	28:24	2-4	0-1	0-2	0	3	3	2	2	4	1	6	2	0	1	-46	2 nd FG%	1-6	16.7%
12	Cali Levine	G	30:25	0-6	0-2	1-2	0	3	3	4	3	1	0	2	0	0	1	-33	3PT%	1-2	50.0%
23	Isabella Geraci	G	34:41	1-6	0-2	4-8	5	5	10	0	5	6	1	3	3	0	0	-46	FT%	1-4	25%
1	Jeni Levine		19:43	1-6	0-2	0-0	0	1	1	1	0	2	0	5	0	1	1	-27	3rd FG%	3-13	23.1%
21	Rebekah Gordon		16:47	2-8	0-1	0-0	1	3	4	2	1	4	0	1	0	0	0	-27	3PT%	0-1	0.0%
2	Jada Clowers		09:10	0-3	0-0	0-0	0	1	1	4	0	0	0	0	0	2	1	-23	FT%	0-0	0%
25	Sofia Allen		06:47	0-0	0-0	0-0	0	0	0	0	0	0	0	1	0	0	0	-13	4th FG%	3-11	27.3%
34	Vera Soderblom		09:24	1-1	0-0	0-0	0	0	0	1	1	2	1	2	0	0	0	-2	3PT%	0-3	0.0%
ear	n						1	3	4			0		3		•			FT%	3-4	75%
ota	ls			9-43	1-13	5-12	7	24	31	20	14	24	3	26	5	3	5	-55	GM FG%	9-43	20.9%
														ochr	nical	Fou	le··N	IONE		1-13	7.7%
															···cu				FT%	5-12	41 7%

Virgi	nia Tech - 79		Re	cord: 3-	0															Dead	Ball Rebo	ounds:
Ė				FG	3P	FT	Re	bou	ınds	Fo	uls	τn	AS	то	СТ	Blo	cks	+/-	۱Г	Shootii	ng By Pe	eriod
NO.	Name		Min	M-A	M-A	M-A	OR	DR	TOT	PF	FD	110	AS	10	31	BS	BA	+/-	Н	st FG%	8-20	40.0
13	Taylor Soule	F	19:41	4-6	0-1	2-3	4	2	6	1	5	10	4	1	2	0	0	35	Ш	3PT%	2-8	25.0
33	Elizabeth Kitley	С	21:06	6-8	0-0	1-5	0	10	10	0	5	13	0	0	2	2	0	44	Ш	FT%	2-4	50
5	Georgia Amoore	G	25:01	5-14	1-8	0-0	1	1	2	1	0	11	4	0	3	0	1	49	2	nd FG%	6-14	42.9
15	Ashley Owusu	G	19:01	5-11	0-2	0-0	0	2	2	1	1	10	1	1	0	0	0	29	Ш	3PT%	0-5	0.0
22	Cayla King	G	23:14	3-8	3-7	0-0	1	1	2	1	0	9	0	1	0	1	0	28	Ш	FT%	4-8	50
23	Kayana Traylor		25:46	5-9	2-4	5-8	0	2	2	1	6	17	3	1	3	1	0	34	1	rd FG%	11-17	64.3
11	D'asia Gregg		19:16	0-3	0-2	2-2	2	2	4	3	3	2	0	1	1	0	1	21	Ш	3PT%	4-8	50.0
35	Taylor Geiman		17:24	0-2	0-2	0-0	2	3	5	2	0	0	1	0	1	1	0	19	Ш	FT%	2-3	66.7
32	Clara Ford		11:35	2-3	0-0	0-0	3	3	6	0	0	4	0	0	0	0	0	8	L	th FG%	6-16	37.5
10	Charlise Dunn		14:19	1-2	1-2	0-0	0	0	0	2	0	3	0	2	1	0	1	9	П	3PT%	1-8	12.5
14	Maddie Vejsicky		03:37	0-1	0-1	0-0	1	1	2	2	0	0	0	2	1	0	0	-1	Ш	FT%	2-3	66.7
Tear	n						1	3	4			0		0						SM FG%	31-67	46.3
Tota	ils			31-67	7-29	10-18	15	30	45	14	20	79	13	9	14	5	3	55	П	3PT%	7-29	24.1
													Te	chn	ical	Foul	s::Ni	ONE	: 1	FT%	10-18	55.6

	SCU	Hokies	Points from	SCU	Hokies	Perio	J L.	. Dav			-1
Biggest lead	0 (1 st 10:00)	58 (4 th 6:48)		3	25	Perio					TOT
Best Scoring Run	4(3rd 0:02)	23(3rd 1:44)		12	34	-	131	ZIIU	Ji u	4011	-
Lead Changes		0	Second Chance	7	19	SCU	5	4	6	9	24
Times Tied	-	0	Fast Breaks	2	8	Hokies	20	10	20	15	79
Time with Load	00.00	27:10	Ponch	۰	26	nokies	20	10	20	13	79

GAME FOUR: VIRGINIA TECH 82 - KENTUCKY 74

Vic	244						Ken	tuc laha	sketba ky at Mar Co 23 Wor	Vir	gini tion C	ia Te	ech	2
entu	icky - 74		Re	cord: 4-	1									
				FG	3P	FT	Re	bou	nds	Fo	uls	ΤP	AS	ī
NO.	Name		Min	M-A	M-A	M-A	OR	DR	TOT	PF	FD	IP	AS	
25	Adebola Adeyeye	F	24:18	1-6	0-0	0-0	4	1	5	3	1	2	2	ī
1	Robyn Benton	G	32:09	5-15	0-3	3-3	1	1	2	4	3	13	2	
5	Blair Green	G	25:06	4-5	1-1	0-1	0	1	1	4	1	9	0	

								2022-	23 Wor	men's	Bask	etball										
Kenti	icky - 74		Re	cord: 4-	1											Offic	ials: N	lichael fi	McConr	iel, Mark	Resch, Ka	rieena Tob
				FG	3P	FT	Re	bou	ınds	Fo	uls		AS		~~	Blo	cks			Shootin	ng By Pe	riod
NO.	Name		Min	M-A	M-A	M-A	OR	DR	TOT	PF	FD	IP	AS	10	51	BS	BA	+/-	1 st	FG%	4-15	26.7%
25	Adebola Adeyeye	F	24:18	1-6	0-0	0-0	4	1	5	3	1	2	2	1	1	0	- 1	-27		3PT%	0-0	0.0%
1	Robyn Benton	G	32:09	5-15	0-3	3-3	1	-1	2	4	3	13	2	4	0	0	0	-5		FT%	0-1	0%
5	Blair Green	G	25:06	4-5	1-1	0-1	0	1	1	4	1	9	0	1	0	0	0	-2	2 nd	FG%	7-19	36.8%
11	Jada Walker	G	33:58	6-13	1-3	4-5	1	0	1	4	5	17	4	4	5	1	-1	0		3PT%	0-4	0.0%
22	Maddie Scherr	G	20:41	3-10	0-2	0-0	0	7	7	5	1	6	4	2	1	0	0	-17		FT%	1-1	100%
13	Ajae Petty		17:50	6-8	0-0	0-1	1	3	4	2	1	12	0	1	0	1	0	-3	3rd	FG%	11-17	64.7%
34	Emma King		02:06	0-0	0-0	0-0	0	0	0	0	0	0	1	0	1	0	0	-3	ľ	3PT%	0-0	0.0%
4	Eniya Russell		15:03	2-4	0-0	2-3	0	1	1	5	2	6	0	2	0	1	-1	3		FT%	4-9	44.4%
21	Nyah Leveretter		15:18	1-3	0-0	0-0	1	3	4	1	1	2	1	0	1	1	0	5	4th	FG%	8-17	47.1%
20	Amiya Jenkins		13:31	2-4	0-0	3-5	1	3	4	1	4	7	0	3	2	0	0	9	7	3PT%	2-5	40.0%
Tea	П				•		2	1	3			0		0		•				FT%	7-7	100%
Tota	ls			30-68	2-9	12-18	11	21	32	29	19	74	14	18	11	4	3	-8		FG%	30-68	44.1%
													Т	echr	nical	Fou	ls::N	IONE	1	3PT%	2-9	22.2%
																				FT%	12-18	66.7%

irgin	nia Tech - 82		Re	cord: 4-																	
				FG	3P	FT			nds	Fo	uls	тр	AS	то	ςτ	Blo	cks	+/-		ting By P	eriod
NO.	Name		Min	M-A	M-A	M-A	OR	DR	TOT	PF	FD		~~		٠.	BS	BA	**	1st FG%	11-18	61.19
13	Taylor Soule	F	26:29	7-12	0-0	1-1	5	2	7	5	5	15	1	3	1	0	1	13	3PT%	4-6	66.7%
33	Elizabeth Kitley	С	38:24	8-15	0-0	9-10	3	10	13	2	6	25	1	3	1	3	0	7	FT%	3-6	509
5	Georgia Amoore	G	37:22	4-11	2-6	4-5	0	1	1	3	7	14	4	4	1	0	0	2	2 nd FG%	6-17	35.3%
15	Ashley Owusu	G	32:52	6-12	1-2	3-6	3	3	6	2	4	16	2	3	0	0	1	14	3PT%	0-3	0.0%
22	Cayla King	G	17:25	1-2	1-2	0-0	0	1	1	4	0	3	1	1	0	0	0	-10	FT%	3-4	75%
23	Kayana Traylor		33:46	3-10	0-4	3-4	0	7	7	3	5	9	7	2	1	0	2	12	3rd FG%	8-14	57.19
11	D'asia Gregg		10:18	0-0	0-0	0-0	1	2	3	0	1	0	0	4	0	0	0	0	3PT%	0-3	0.0%
35	Taylor Geiman		03:24	0-0	0-0	0-0	0	0	0	0	1	0	1	0	0	0	0	2	FT%	7-8	87.5%
Fean	п						1	4	5			0		0					4th FG%	4-13	30.8%
Γota	is			29-62	4-14	20-26	13	30	43	19	29	82	17	20	4	3	4	8	3PT%	0-2	0.0%
													T	echn	ical	Fou	ls::N	ONE	FT%	7-8	87.5%
																			GM FG%	29-62	46.8%
																			3PT%	4-14	28.6%
																			FT%	20-26	76.9%

	OK.	٧.	Points from	UK	VT	_		_			_
Biggest lead	et	28 (2 nd 3:14)			* .	Per	riod	by P	erioc	1 Sci	oring
55			Turnovers	29	14		1st	2nd	3rd	4th	TOT
Best Scoring Run	10(4th 0:44)	9(1st 1:08)	Paint	48	40						
Lead Changes		0	Second Chance	10	19	UK	8	15	26	25	74
Times Tied		0	Fast Breaks	5	12	ver	29	15	23	15	82
Time with Lead	00:00	39:40	Bench	27	9	٧.	29	15	23	15	02





2022-23 SEASON GAME-BY-GAME BOX SCORES

GAME FIVE: VIRGINIA TECH 73 - MISSOURI 57

Official Basketball Box Score - Final Virginia Tech at Missouri 23/22 Baha Mar Convention Center, Nass 2022-23 Women's Basketball

•														Offici	ials: N	lykesh	a Thor	npso	n, Karleena	Tobin, Ner	onta Williams
rgi	nia Tech - 73	Re	cord: 5-	0																	
			FG	3P	FT	Re	bou	nds	Fo	uls	τn	AS	то	СТ	Blo	cks	+/-		Shootii	ng By Pe	riod
10	. Name	Min	M-A	M-A	M-A	OR	DR	TOT	PF	FD	110	AS	10	31	BS	BA	+/-	15	t FG%	5-16	31.3%
13	Taylor Soule F	20:54	1-3	0-1	2-2	3	1	4	5	З	4	1	0	0	0	0	3		3PT%	1-4	25.0%
33	Elizabeth Kitley C	31:31	7-18	0-0	3-4	2	8	10	3	9	17	0	2	1	2	1	12		FT%	0-0	0%
5	Georgia Amoore G	38:28	4-12	3-8	4-4	0	3	3	3	3	15	6	1	0	0	0	18	2r	d FG%	5-17	29.4%
15	Ashley Owusu G	26:06	3-6	0-0	0-0	2	1	3	0	1	6	2	2	0	1	0	13		3PT%	0-4	0.0%
22	Cayla King G	26:49	2-5	1-4	0-0	1	2	3	4	2	5	2	2	1	0	0	8		FT%	5-7	71.4%
23	Kayana Traylor	31:43	5-9	1-2	7-8	1	5	6	3	5	18	4	0	1	0	1	9	31	d FG%	7-11	63.6%
11	D'asia Gregg	20:49	3-4	1-2	1-2	1	3	4	3	2	8	0	1	0	0	0	13	Г	3PT%	2-4	50.0%
32	Clara Ford	00:44	0-0	0-0	0-0	0	0	0	0	0	0	0	0	0	0	0	1		FT%	7-8	87.5%
35	Taylor Geiman	02:56	0-0	0-0	0-0	0	0	0	0	0	0	0	0	0	0	0	3	at	h FG%	8-13	61.5%
ea	m					1	2	3			0		1					1	3PT%	3-5	60.0%
ota	als		25-57	6-17	17-20	11	25	36	21	25	73	15	9	3	3	2	16	Ĩ	FT%	5-5	100%
												Te	chn	ical	Foul	s::N	ONE	G	M EG%	25-57	43.9%

				FG	3P	FT	Re	bou	nds	Fo	uls					Blo	cks		Shootii
NO.	Name		Min	M-A	M-A	M-A	OR	DR	тот	PF	FD	ΤP	AS	10	ST	BS	BA	+/-	1st FG%
43	Hayley Frank	F	33:22	3-9	0-4	2-2	1	3	4	2	4	8	2	1	0	0	0	-14	3PT%
32	Jayla Kelly	C	11:55	1-4	0-0	0-3	1	1	2	5	3	2	0	2	0	0	2	-1	FT%
1	Lauren Hansen	G	21:39	2-9	1-4	0-0	0	0	0	3	0	5	0	1	0	0	0	-11	2 nd FG%
10	Katlyn Gilbert	G	08:41	0-1	0-1	0-0	0	3	3	0	0	0	2	2	0	0	0	0	3PT%
13	Haley Troup	G	37:09	6-12	4-7	5-5	1	2	3	1	6	21	2	1	0	0	0	-16	FT%
2	Sara-Rose Smith		24:06	1-4	0-0	0-0	1	3	4	2	0	2	0	1	2	0	1	-17	3rd FG%
20	Sarah Linthacum		13:51	1-2	0-0	0-0	0	3	3	3	1	2	0	1	0	1	0	-5	3PT%
4	Mama Dembele		17:37	1-2	0-1	1-4	0	0	0	4	4	3	2	1	1	0	0	-12	FT%
24	Ashton Judd		19:29	1-2	1-2	4-4	1	2	3	2	2	7	0	1	0	1	0	-11	4th FG%
21	Averi Kroenke		09:54	0-1	0-1	2-2	0	0	0	2	1	2	0	0	0	0	0	6	3PT%
40	Micah Linthacum		02:17	2-2	1-1	0-0	0	0	0	1	0	5	0	0	0	0	0	1	FT%
Tean	n						1	1	2			0		1					GM FG%
Tota	ls			18-48	7-21	14-20	6	18	24	25	21	57	8	12	3	2	3	-16	3PT%
													Τ.		inal	Eoul	le:-M	ONE	FT%

	VT	UM	Points from	VT	UM	Date		L D.		10-	orina
Biggest lead	20 (4 th 2:00)	5 (2 nd 9:28)	Turnovers	13	18	Per					TOT
Best Scoring Run	10(3 rd 7:06)	6(2 nd 3:33)	Paint	30	18	t					
Lead Changes		7	Second Chance	15	5	VI	11	15	23	24	73
Times Tied	2	2	Fast Breaks	2	0	UN	14	14	9	20	57
Time with I and	10:11	10-12	Ponch	20	21	UN	14	140	9	20	5/

GAME SIX: VIRGINIA TECH 89 - LONGWOOD 28



Official Basketball Box Score - Final Longwood at Virginia Tech 11/27/22 Cassell Colesum, Blacksburg, Va. 2022-23 Women's Basketball

7-19
6 2-7
4-6
7-15
6 2-6
5-7
7-11
7-7
4-6
8-16
3-8
8-8
29-61
10-28
21-27

	wood - 28		1100	ord: 1-5		_	-		-	-											
				FG	3P	FT	Re	bou	nds	Fo	uls	TP	ΔS	то	ST	Blo	cks	+/-		ng By Pe	
NO.	Name		Min	M-A	M-A	M-A	OR	DR	TOT	PF	FD	:	?	?	٠.	BS	BA		1st FG%	2-13	15.4%
0	Brooke Anya	F	12:08	2-7	1-4	0-0	1	0	1	3	1	5	1	0	1	0	2	-8	3PT%	0-5	0.0%
1	Bailey Williams	G	28:36	2-7	1-3	0-0	0	1	1	1	0	5	1	0	0	0	1	-39	FT%	0-0	0%
3	Adriana Shipp	G	22:14	2-11	0-3	0-0	3	4	7	5	1	4	1	2	0	0	0	-25	2 nd FG%	2-14	14.3%
10	Janay Turner	G	26:50	1-11	0-4	2-2	0	2	2	2	1	4	0	3	0	0	1	-44	3PT%	2-6	33.3%
30	Anne-Hamilton Leroy	G	19:22	1-7	0-0	0-0	0	1	1	3	2	2	0	4	0	0	2	-29	FT%	0-0	0%
14	Alyssa Chapman		13:07	1-4	1-1	0-0	0	2	2	2	1	3	0	0	1	0	0	-20	3rd FG%	4-15	26.7%
22	Steph Davis		17:31	1-4	0-1	0-0	1	1	2	4	1	2	0	3	0	0	0	-28	3PT%	1-4	25.0%
4	Chardonnay Hartley		18:25	0-5	0-2	3-6	0	0	0	0	5	3	1	2	1	0	0	-32	FT%	2-2	100%
2	Milou Vennema		19:16	0-3	0-0	0-0	0	0	0	1	0	0	0	0	0	0	0	-33	4th FG%	2-18	11.1%
24	Geassy Germano		12:08	0-0	0-0	0-0	0	2	2	2	0	0	0	3	1	1	0	-25	3PT%	0-3	0.0%
11	Daysha Reid		06:56	0-0	0-0	0-0	0	1	1	3	0	0	0	0	0	0	0	-14	FT%	3-6	50%
23	Jael Hall		03:27	0-1	0-0	0-0	0	0	0	1	0	0	0	0	0	0	1	-8	GM FG%	10-60	16.7%
Tear	n						6	5	11			0		0					3PT%	3-18	16.7%
Tota	ls			10-60	3-18	5-8	11	19	30	27	12	28	4	17	4	1	7	-61	FT%	5-8	62.5%

rec	h - 89		He	cord: 6			_			_		_	_		_	_		_	_	
				FG	3P	FT	Re	bou	ınds	Fo	uls	тр	AS	то	ςτ	Blo	cks	+/-		Shootin
lame	,		Min	M-A	M-A	M-A	OR	DR	TOT	PF	FD		AS		31	BS	BA	Ψ,-	1 st I	FG%
aylo	r Soule	F	22:22	3-6	0-0	3-5	4	2	6	1	5	9	1	2	0	0	1	25		3PT%
lizat	eth Kitley	С	24:33	9-13	0-0	5-5	5	9	14	2	5	23	2	2	2	1	0	36		FT%
eorg	gia Amoore	G	29:05	2-8	2-7	1-2	0	2	2	2	1	7	7	3	1	0	0	41	2 nd l	FG%
shle	y Owusu	G	25:53	7-8	4-5	3-3	0	2	2	0	3	21	0	2	0	0	0	55		3PT%
ayla	King	G	26:44	2-8	2-7	0-0	0	4	4	1	2	6	1	0	0	1	0	25		FT%
ayar	na Traylor		24:53	1-9	0-5	9-12	0	10	10	2	8	11	5	2	2	1	0	48	3rd	FG%
'asia	Gregg		20:37	2-3	1-1	0-0	1	5	6	1	2	5	1	0	0	1	0	38	Γ:	3PT%
aylo	r Geiman		08:31	1-2	1-2	0-0	0	0	0	1	0	3	1	2	0	1	0	7	1	FT%
harli	se Dunn		08:41	1-1	0-0	0-0	0	1	1	0	0	2	0	0	0	1	0	10	4th	FG%
lara	Ford		06:09	1-2	0-0	0-0	1	2	3	1	1	2	0	0	0	1	0	15		3PT%
ladd	ie Vejsicky		02:32	0-1	0-1	0-0	0	0	0	1	0	0	0	0	0	0	0	5		FT%
							3	4	7			0		0					GM	FG%
				29-61	10-28	21-27	14	41	55	12	27	89	18	13	5	7	1	61		3PT%
							_			_			Te	chni	ical	Foul	s::N	ONE		FT%

	LU	Hokies	Points from	LU	Hokies	Perio					
Biggest lead	0 (1 st 10:00)	62 (4 th 0:10)		7	23	Perio					TOT
Best Scoring Run	6(3 rd 5:52)	21(2 nd 0:26)	Paint	10	30		151	ZIIU	Jiu		1
Lead Changes	-	Ď	Second Chance	5	20	LU	4	6	11	7	28
Times Tied		1	Fast Breaks	0	20	Hokies	20	21	21	27	89
Time with Lead	00:00	38:11	Bench	8	23	nokies	20	21	21	21	09





GAME SEVEN: VIRGINIA TECH 85 - NEBRASKA 54

	744 _e 19ka - 54		Re	cord: 5-	3		01/2	2 Cas	ka at sell Co 23 Wor	lseur	n, Bla	cksbu					Offic	ials: M	aj Forsberg, Eric		lance: 2,
				FG	3P	FT			nds		uls	TP	ΔS	то	ST	Blo		+/-		ng By P	
	Name		Min	M-A	M-A	M-A			TOT	PF	FD	:			•	BS	BA		1st FG%	4-16	25.0
34	Isabelle Bourne	F	28:48	6-11	1-2	2-4	3	9	12	3	4	15	0	0	1	1	0	-25	3PT%	0-4	0.0
40	Alexis Markowski	C	25:33	3-10	1-3	0-0	0	1	1	4	1	7	0	2	0	2	0	-19	FT%	0-0	0
1	Jaz Shelley	G	32:39	2-10	0-4	0-0	0	3	3	0	1	4	6	1	0	0	1	-30	2 nd FG%	6-15	40.0
2	Trinity Brady	G	09:12	0-2	0-1	0-0	0	2	2	0	1	0	0	0	0	0	0	-6	3PT%	2-7	28.6
3	Allison Weidner	G	26:38	1-5	0-1	2-2	2	0	2	3	2	4	3	4	0	0	1	-15	FT%	2-3	66.7
15	Kendall Moriarty		17:50	1-2	0-0	0-0	0	2	2	2	1	2	1	1	0	0	0	-14	3rd FG%	7-14	50.0
21	Annika Stewart		18:27	3-10	2-5	2-2	0	1	1	3	0	10	1	1	0	0	0	-12	3PT%	2-4	50.0
42	Maddie Krull		21:44	2-6	1-2	2-2	0	3	3	1	2	7	1	0	1	0	0	-22	FT%	2-3	66.7
32	Kendall Coley		07:12	0-0	0-0	0-0	0	1	1	1	0	0	1	0	0	0	0	-6	4th FG%	3-14	21.4
14	Callin Hake		11:57	2-3	1-2	0-0	1	2	3	2	1	5	0	2	0	0	0	-6	3PT%	2-5	40.0
Tean	n						3	0	3			0		1					FT%	4-4	100
Tota	ls			20-59	6-20	8-10	9	24	33	19	13	54	13	12	2	3	2	-31	GM FG%	20-59	33.9
							_			_			Т	echr	ical	Fou	ls::N	ONE	3PT%	6-20	30.0
															u.			0.42	FT%	8-10	80.0

				FG	3P	FT	Re	bou	nds	Fo	uls	ΤD	46	то	СТ	Blo	cks	+/-
NO.	Name		Min	M-A	M-A	M-A	OR	DR	тот	PF	FD	IP.	AS	10	31	BS	ВА	+/-
13	Taylor Soule	F	30:50	6-9	2-2	4-4	3	2	5	4	4	18	1	2	0	0	2	30
33	Elizabeth Kitley	C	37:32	11-21	0-1	2-5	2	10	12	1	4	24	2	1	0	1	1	29
5	Georgia Amoore	G	39:40	8-15	4-10	4-6	2	8	10	0	5	24	11	1	0	0	0	32
15	Ashley Owusu	G	08:01	0-0	0-0	2-2	0	1	1	0	1	2	0	0	1	0	0	7
22	Cayla King	G	38:57	3-6	3-6	0-1	0	1	1	3	2	9	0	0	0	0	0	31
11	D'asia Gregg		32:09	1-4	1-2	2-2	0	7	7	3	2	5	3	3	0	1	0	22
10	Charlise Dunn		08:20	1-3	0-2	1-1	0	0	0	1	1	3	0	0	1	0	0	10
35	Taylor Geiman		04:31	0-1	0-1	0-0	0	0	0	1	0	0	0	0	0	0	0	-6
Tear	n						0	0	0			0		0				_
Tota	ils			30-59	10-24	15-21	7	29	36	13	19	85	17	7	2	2	3	31
							_			_			Te	chni	ical	Foul	s::N	ONE

	NEB	Hokies		NEB	Hokies	Perio	d by	Per	iod S	Scor	ina
		33 (4 th 1:42)		5	21		1st	2nd	3rd	4th	TOT
Best Scoring Run	6(2 nd 6:59)	20(4th 5:24)	Paint	26	34		Ι.				
Lead Changes	-	Ö	Second Chance	2	12	NEB	8	16	18	12	54
Times Tied		0	Fast Breaks	2	7	Hokies	-		20	20	O.E.
Time with I ead	00:00	39:46	Rench	24	8	nokies	121	144	20	30	03

GAME EIGHT: VIRGINIA TECH 59 - TENNESSEE 56

	nia Tech - 59		Do.	cord: 8-		12/04/22	Thom	pson-	Fech Boling a 3 Wom	Arena	a, Kno	xville.		essee	Offic	ials: /	Angelic	a Suff	en, R	oy Gulbeya		lance: 8,
riigii	iia recii - 05		ne	FG	3P	FT	Re	bou	nds	Fo	uls	TP				Blo	cks			Shootii	ng By Pe	eriod
NO.	Name		Min	M-A	M-A	M-A	OR	DR	тот	PF	FD	TP	AS	то	ST	BS	BA	+/-	15	FG%	8-18	44.4
13	Taylor Soule	F	36:59	2-4	0-1	0-1	4	3	7	4	3	4	4	0	1	0	0	4	1	3PT%	3-9	33.39
33	Elizabeth Kitley	С	39:28	3-13	0-1	0-0	4	5	9	3	0	6	1	1	0	3	3	5		FT%	4-4	1009
5	Georgia Amoore	G	35:18	2-14	2-12	4-5	0	4	4	3	7	10	7	6	1	0	1	7	2 ⁿ	d FG%	4-11	36.49
22	Cayla King	G	31:38	4-10	3-8	0-0	0	2	2	4	1	11	1	1	3	0	0	9		3PT%	3-7	42.99
23	Kayana Traylor	G	35:13	7-11	2-5	2-2	0	3	3	0	2	18	0	4	0	0	0	-2		FT%	0-1	09
11	D'asia Gregg		19:56	2-4	2-4	4-6	1	3	4	3	5	10	1	2	1	0	0	-5	375	FG%	5-14	35.79
35	Taylor Geiman		00:23	0-0	0-0	0-0	0	0	0	0	0	0	0	0	0	0	0	0	Г	3PT%	3-10	30.09
10	Charlise Dunn		01:05	0-1	0-1	0-0	0	0	0	0	0	0	0	0	0	0	0	-3		FT%	4-5	809
Tear	n						0	2	2			0		2					411	FG%	3-14	21.49
Tota	ls			20-57	9-32	10-14	9	22	31	17	18	59	14	16	6	3	4	3	T.	3PT%	0-6	0.09
													Te	echn	ical	Foul	s::N	ONE		FT%	2-4	509
																			GI	M FG%	20-57	35.19
																			1	зрт%	9-32	28.19
																				FT%	10-14	71.4

enn	essee - 56		Re	cord: 4-	5															Dead I	Ball Rebo	unds: 4, 1
				FG	3P	FT	Re	bou	nds	Fo	uls	τn	40	то	СТ	Blo	cks	+/-		Shootin	ng By Pe	riod
NO.	Name		Min	M-A	M-A	M-A	OR	DR	TOT	PF	FD	112	AS	10	31	BS	BA	+/-	15	FG%	5-14	35.7%
1	Sara Puckett	F	13:19	0-2	0-0	2-2	0	1	1	1	1	2	1	0	1	0	0	-12		3PT%	1-3	33.3%
20	Tamari Key	С	29:00	5-7	0-0	1-4	4	3	7	1	3	11	1	2	1	3	2	1		FT%	2-4	50%
15	Jasmine Powell	G	30:14	3-9	1-5	2-4	0	5	5	1	3	9	6	4	1	0	0	-2	2 ⁿ	d FG%	6-15	40.0%
21	Tess Darby	G	20:37	0-3	0-3	2-2	1	0	1	2	1	2	1	1	1	0	0	-6		3PT%	1-4	25.0%
25	Jordan Horston	G	38:03	9-24	1-3	7-8	0	11	11	2	4	26	2	3	2	0	0	-3		FT%	4-4	100%
11	Karoline Striplin		10:52	0-2	0-0	0-0	5	1	6	2	1	0	0	1	0	0	1	-5	311	FG%	4-14	28.6%
4	Jordan Walker		19:32	0-3	0-1	0-0	1	1	2	4	1	0	0	1	1	1	0	2	Г	3PT%	0-2	0.0%
13	Justine Pissott		02:29	0-0	0-0	0-0	0	0	0	0	0	0	0	0	0	0	0	-1		FT%	5-8	62.5%
33	Marta Suárez		31:52	3-10	0-2	0-0	5	4	9	2	3	6	0	4	0	0	0	8	411	FG%	5-17	29.4%
5	Kaiya Wynn		01:44	0-0	0-0	0-0	0	0	0	1	0	0	0	0	1	0	0	5	1	3PT%	0-5	0.0%
0	Brooklynn Miles		02:18	0-0	0-0	0-0	0	1	1	2	0	0	0	0	0	0	0	-2		FT%	3-4	75%
Tear	n				•		2	1	3			0		0					GI	M FG%	20-60	33.3%
Tota	ıls			20-60	2-14	14-20	18	28	46	18	17	56	11	16	8	4	3	-3	Ψ.	3PT%	2-14	14.3%
													Te	echn	ical	Fou	ls::N	ONE	1	FT%	14-20	70.0%
																				Dead	Ball Rebo	unds: 5. 0

	VTCH	TENN									
E			Points from	VTCH	TENN	Perio	od b	v Pei	riod	Sco	rina
Biggest lead	12 (1 st 4:27)	0 (1 st 10:00)	Turnovers	20	17		1st	2nd	3rd	4th	TOT
Best Scoring Run	10(3rd 6:33)	7(2 nd 2:14)	Paint	10	32		-	_	-	_	-
Lead Changes	-		Second Chance	7	11	VTCH	23	11	17	8	59
Times Tied	-)	Fast Breaks	2	6	TENN	1 10	17	10	10	EC
Time with Lead	38:38	00:00	Bench	10	6	IEN	113	17	13	13	36





2022-23 SEASON GAME-BY-GAME BOX SCORES

GAME NINE: VIRGINIA TECH 73 - BOSTON COLLEGE 58

Virginia Tech at Boston College NC44 NO. Name 13 Taylor Soule 33 Elizabeth Kitley 5 Georgia Amoore 22 Cayla King 23 Kayana Traylor 11 D'asia Gregg 35 Taylor Geiman 32 Clara Ford 10 Charlise Dunn FG M-A 4-7 9-18 2-5 5-8 4-9 2-5 1-1 1-1 Charlise Dunr

Bosto	n College - 58		Re	cord: 7-	4 (0-1)												
				FG	3P	FT	Re	bou	nds	Fo	uls	ΤP	AS			Blo	cks	
NO.	Name		Min	M-A	M-A	M-A	OR	DR	TOT	PF	FD	IP	AS	10	51	BS	BA	+/-
5	Maria Gakdeng	С	35:36	5-9	0-0	4-6	2	4	6	2	7	14	3	4	0	3	2	-11
4	JoJo Lacey	G	33:04	3-7	0-1	0-0	0	1	1	4	0	6	1	1	1	0	0	-18
20	Taina Mair	G	40:00	5-12	1-5	0-0	0	3	3	2	0	11	6	1	1	0	0	-15
21	Andrea Daley	G	36:26	4-9	1-1	6-8	3	3	6	2	7	15	2	4	1	1	0	-7
24	Dontavia Waggoner	G	33:02	5-13	0-0	0-0	1	4	5	4	3	10	0	1	6	0	1	-14
12	Ally VanTimmeren		20:45	0-4	0-2	2-2	0	0	0	0	1	2	0	1	0	0	0	-12
3	Ava McGee		01:07	0-0	0-0	0-0	0	0	0	0	0	0	0	0	0	0	0	2
Tear	n						3	3	6			0		0				
Tota	ls			22-54	2-9	12-16	9	18	27	14	18	58	12	12	9	4	3	-15

	VT	BC	Points from	VT	ВС	Dar	-	L D	!		orina
Biggest lead	19 (2 nd 0:06)	0 (1 st 10:00)	Turnovers	14	14						TOT
Best Scoring Run	10(1st 0:26)	5(2 nd 9:24)	Paint	26	30	-					
Lead Changes	()	Second Chance	10	5	VI	17	26	16	14	73
Times Tied		ļ.	Fast Breaks	6	9	вс	7	17	20	12	58
Time with Lead	38:46	00:00	Bench	9	2	ВС	1	17	22	12	58

GAME 10: VIRGINIA TECH 86 - UNC ASHEVILLE 48

NC	244					UI	NC.	ial Ba Ash 22 Cas 2022	eville	e at	Virg	ginia acksb	Te				Offici	als: Do	nise R	rooks, Salf	Game Du Attend	ance: 2,0
INC	Asheville - 48		Re	cord: 4-	4												Ome	uia. De		rooks, om	Lano, ma	Duiloux,
,,,,,,	ASILETINE - 40			FG	3P	FT	Re	bou	nde	Fo	ıle					Ric	cks		г	Shootii	ng By Pe	riod
NO.	Name		Min	M-A	M-A	M-A		DR			FD	TP	AS	то	ST	BS	BA	+/-	, 51	FG%	3-15	20.09
5	Nycerra Minn	is F	22:27	1-2	0-0	0-2	0	3	3	2	2	2	0	2	0	0	0	-24	ľ	3PT%	1-4	25.09
2	Faith Adams	G	07:25	1-4	1-2	0-0	0	0	0	0	1	3	1	0	0	0	1	-3		FT%	1-2	509
13	McKinley Bro		23:57	5-10	0-2	1-1	0	7	7	2	1	11	0	4	0	1	0	-20	2n	d FG%	4-12	33.39
	-	· G					-			_	-		-		_		-		Г	3PT%	1-5	20.09
23	Mallory Bruce			2-5	1-2	0-0	1	2	3	4	0	5	0	1	0	0	0	-14		FT%	2-2	1009
30	Jordaynia Ivie			5-10	2-3	4-6	2	0	2	3	4	16	3	3	3	1	1	-28	310	FG%	6-15	40.09
20	Dakota McCa		17:30	0-5	0-3	0-0	1	1	2	0	0	0	4	1	2	0	0	-18	ľ	3PT%	2-5	40.09
45			17:33	0-3	0-1	0-0	0	1	1	4	0	0	0	0	0	0	0	-14	1	FT%	1-2	509
10	Jamaya Blani	ks	19:01	4-8	1-1	0-0	1	3	4	2	0	9	0	2	0	0	0	-19	.11	FG%	6-14	42.99
11	Millie Brown		18:26	0-4	0-4	0-0	1	2	3	1	0	0	0	3	0	0	0	-19	4	3PT%	1-4	25.09
24	Jada Brigmar	1	10:17	0-0	0-0	0-0	0	1	1	1	0	0	0	1	0	0	0	-11		3P1% FT%	1-4	33.39
3	Jamia Blake		17:17	1-5	0-0	0-0	1	3	4	3	0	2	0	3	1	0	1	-20	L.	# FG%	19-56	
Tear	n						2	3	5			0		2					Gi		19-56 5-18	33.9°
Tota				19-56	5-18	5-9	9	26				40	8	22	6	2						27.6
	nia Tech - 86		Re	cord: 10	1-0				35	22	8	48		echi	_	_	3 Ils::N	-38 IONE	L		5-9 Ball Rebo	unds: 4
/irgir	nia Tech - 86			cord: 10	1-0 3P	F		Reb	ound	is F	oul	s _T	1	_	_	Fou	ocks	IONE	L	FT% Dead Shootii	5-9 Ball Rebo	unds: 4
/irgii	nia Tech - 86		Min	FG M-A	H-A	F1	Г	Reb	ound R TO	is F	oul	s Ti	PA	S TO	nica) S	Fou	ocks	+/-	151	FT% Dead Shootii	5-9 Ball Rebo ng By Pe 7-16	unds: 4
/irgir NO.	Name Taylor Soule	F	Min 27:03	FG M-A 7-10	3P M-A	F1 M-:	Γ A	Reb	ound R TO	is F	oul F F	S TI	P A	S TO	o S	BI BS	ocks	+/- 36	15	FT% Dead Shootii FG% 3PT%	5-9 Ball Rebo ng By Pe 7-16 1-6	unds: 4 eriod 43.8° 16.7°
NO.	Name Taylor Soule Elizabeth Kitle	y C	Min 27:03 24:24	FG M-A 7-10 6-9	3P M-A 1-2 0-1	F1 M-1 6-1	7 8	Rebi	ound R TO	is F	F F	S TI	P A	S TC	o S	BI BE	ocks BA	+/- 36 26	Ĺ	Dead Shootii FG% 3PT% FT%	5-9 Ball Rebo ng By Pe 7-16 1-6 2-2	43.8° 16.7°
NO. 13 33 5	Name Taylor Soule Elizabeth Kitle Georgia Amod	ry C ore G	Min 27:03 24:24 31:04	FG M-A 7-10 6-9 4-11	3P M-A 1-2 0-1 2-9	F1 M-1 6-1 6-1	7 8	Rebo	ound R TO 2 5 3 11	Is F	F F	S TI D 2 S 11 B 11	P A 1 2 3 1 0 1 1	S TO	o S	Bi Bis 0 0	ocks BA 0 0	#/- 36 26 39	Ĺ	Dead Shootii FG% 3PT% FT% d FG%	5-9 Ball Rebo ng By Pe 7-16 1-6 2-2 8-14	43.8° 16.7° 100° 57.1°
NO. 13 33 5 22	Name Taylor Soule Elizabeth Kitle Georgia Amod	ore G	Min 27:03 24:24 31:04 26:48	FG M-A 7-10 6-9 4-11 4-7	3P M-A 1-2 0-1 2-9 4-6	6-1 6-1 0-1	7 8 0	Rebi	Dund R TO 2 5 3 11 3 3	1s F	Foul F F 1 4 2 6 0 3 2 3	S TI D 2 S 11 B 11	P A 1 2 8 1 0 1 2 2 2	S TC) S'	BI BS 0 0 0	ocks BA 0 0	36 26 39 28	Ĺ	Dead Shootin FG% 3PT% FT% d FG% 3PT%	5-9 Ball Rebo ng By Pe 7-16 1-6 2-2 8-14 2-5	43.8° 16.7° 100° 57.1° 40.0°
NO. 13 33 5 22 23	nia Tech - 86 Name Taylor Soule Elizabeth Kitle Georgia Amor Cayla King Kayana Traylor	ore G	Min 27:03 24:24 31:04 26:48 26:28	FG M-A 7-10 6-9 4-11 4-7 4-12	3P M-A 1-2 0-1 2-9 4-6 1-3	6-1 6-1 0-1 1-1	7 8 0 1	Rebo 0R D 3 2 2 8 0 3 0 2	Dund R TO 2 5 3 11 3 3 2 2	Is F	F F F P P P P P P P P P P P P P P P P P	S TI D 2 6 11 8 11 8 11	P A 1 2 8 1 0 1 2 2 2 0 3	S TO) S	Bi Bi 0 0 0 1 1	ocks 0 0 0 1	#/- 36 26 39 28 21	2 ⁿ	FT% Dead Shootii FG% 3PT% FT% d FG% 3PT% FT%	5-9 Ball Rebo ng By Pe 7-16 1-6 2-2 8-14 2-5 6-8	43.8° 16.7° 100° 57.1° 40.0°
NO. 13 33 5 22 23 11	Name Taylor Soule Elizabeth Kitle Georgia Amog Cayla King Kayana Traylo D'asia Gregg	ey C ore G G or G	Min 27:03 24:24 31:04 26:48 26:28 24:08	7-10 6-9 4-11 4-7 4-12 4-6	3P M-A 1-2 0-1 2-9 4-6 1-3 2-3	6-1 6-1 0-1 1-1 0-1	7 8 0 1 2	Rebi	Dund R TO 2 5 3 11 3 3 2 2 1 2 6 7	1s F 0 2 3 (0 2 2 7	Foul F F 1 4 2 6 3 3 2 3 1 1	S TI D 2 6 11 8 11 1 11	P A 1 2 2 3 3 3 3 3 3 3 3 3 3 3 3 3 3 3 3 3	S TC	1 0 2 2 1 0 0	Bi Bi 0 0 0 1 1 1 0	0 0 0 1 1 0	#/- 36 26 39 28 21 25	2 ⁿ	Dead Shootii FG% 3PT% FT% 4 FG% 3PT% FT%	5-9 Ball Rebo ng By Pe 7-16 1-6 2-2 8-14 2-5 6-8 7-12	43.8° 16.7° 100° 57.1° 40.0° 75° 58.3°
NO. 13 33 5 22 23 11 35	nia Tech - 86 Name Taylor Soule Elizabeth Kitle Georgia Amor Cayla King Kayana Traylo D'asia Gregg Taylor Geima	ey C ore G G or G	Min 27:03 24:24 31:04 26:48 26:28 24:08 12:28	7-10 6-9 4-11 4-7 4-12 4-6 0-1	3P M-A 1-2 0-1 2-9 4-6 1-3 2-3 0-1	6-1 6-1 0-1 0-1 0-1	7 7 8 0 1 2 0	Rebi	Dund R TO 2 5 8 11 8 3 2 2 1 2 6 7	Is F OT P 5 0 2 3 0 2 2 2 7 0 0	Foul 4 2 6 3 3 4 4 5 6 6 6 6 6 6 6 6 6 6 6 6 6 6 6 6 6	S TI D 2 S 11 B 11 B 11 I 11 O 0	P A 1 2 2 2 2 2 3 3 0 2 2 1 0 0	S TC	1 0 2 2 1 0 1	BI BS 0 0 0 1 1 0 0 0	0 0 0 1 1 0 0 0	#/- 36 26 39 28 21 25 11	2 ⁿ	Dead Shootin FG% 3PT% FT% d FG% 3PT% FT% 1 FG% 3PT%	5-9 Ball Rebo ng By Pe 7-16 1-6 2-2 8-14 2-5 6-8 7-12 4-8	43.8° 16.7° 100° 57.1° 40.0° 75° 58.3°
NO. 13 33 5 22 23 11 35 10	Name Taylor Soule Elizabeth Kitle Georgia Amot Cayla King Kayana Traylo D'asia Gregg Taylor Geima Charlise Dunr	ey C ore G G or G	Min 27:03 24:24 31:04 26:48 26:28 24:08 12:28 12:21	7-10 6-9 4-11 4-7 4-12 4-6 0-1 0-2	1-2 0-1 2-9 4-6 1-3 2-3 0-1 0-2	6- 6- 6- 0- 1-: 0-1 0-1	7 8 0 11 2 0 0 0 0 0 0	Rebi 0 8 0 3 2 8 0 3 1 1 6 0 0	Dund R TO 2 5 3 11 3 3 2 2 1 2 6 7 0 0	1s F 0 2 3 (0 2 2 7 (0)	Foul 4 2 6 3 3 4 4 1 1 1 1 1 1 1 1 1 1 1 1 1 1 1 1	S TI D TI 1 2 6 1: 8 1: 1 1: 1 1: 1 1: 0 0	11 2 2 3 3 1 1 1 2 2 2 2 3 3 3 3 1 1 1 1	S TO 3 3 0 0 0 0 0 0 0 0 0 0 0 0 0 0 0 0 0) S' 11 00 22 21 10 00 11 11	Foundation Bit Bit	0 0 0 0 0 0 0 0 0 0 0 0 0 0 0 0 0 0 0	+/- 36 26 39 28 21 25 11	2 ⁿ	Dead Shootii FG% 3PT% FT% 3PT% FT% 3PT% FT% 3PT% FT% 3PT% FT% 5PT% FF%	5-9 Ball Rebo rng By Pe 7-16 1-6 2-2 8-14 2-5 6-8 7-12 4-8 6-9	43.8° 16.7° 100° 57.1° 40.0° 75° 58.3° 50.0° 66.7°
NO. 13 33 5 22 23 11 35 10 32	Name Taylor Soule Elizabeth Kitle Georgia Amot Cayla King Kayana Traylo D'asia Gregg Taylor Geima Charlise Dunr Clara Ford	py C pre G G pr G	Min 27:03 24:24 31:04 26:48 26:28 24:08 12:28 12:21 11:29	7-10 6-9 4-11 4-7 4-12 4-6 0-1 0-2 0-0	1-2 0-1 2-9 4-6 1-3 2-3 0-1 0-2 0-0	6- 6-i 0-i 0-i 0-i 0-i 0-i 0-i	7 7 88 0 1 1 2 2 0 0 0 0 2 2	Rebi	Dund R TO 2 5 3 11 3 3 2 2 1 2 6 7 0 0 0 0	15 P	F F F F F F F F F F F F F F F F F F F	S TI D 11 2 3 11 11 11 11 11 11 11 11 11 11 11 11 1	7 A A A A A A A A A A A A A A A A A A A	S TC	1 0 2 2 1 0 0 1 1 0 0	Foundation Bit Bit	0 0 0 1 1 0 0 0 0 0 0 0 0 0 0 0 0 0 0 0	36 26 39 28 21 25 11 1	2 ⁿ	FT% Dead Shootii FG% 3PT% FT% 3PT% FT% 3PT% FT% 3PT% FF% 3PT% FF% 3PT% FG% 3PT%	5-9 Ball Rebo ng By Pe 7-16 1-6 2-2 8-14 2-5 6-8 7-12 4-8 6-9 8-18	43.8° 16.7° 100° 57.1° 40.0° 75° 58.3° 50.0° 66.7° 44.4°
NO. 13 33 5 22 23 11 35 10 32 14	Name Taylor Soule Elizabeth Kitle Georgia Amod Cayla King Kayana Trayla D'asia Gregg Taylor Geima Charlise Dunr Clara Ford Maddie Vejsic	py C pre G G pr G	Min 27:03 24:24 31:04 26:48 26:28 24:08 12:28 12:21	7-10 6-9 4-11 4-7 4-12 4-6 0-1 0-2	1-2 0-1 2-9 4-6 1-3 2-3 0-1 0-2	6- 6- 6- 0- 1-: 0-1 0-1	7 7 88 0 1 1 2 2 0 0 0 0 2 2	Rebi	5 5 7 6 7 6 7 7 8 8 8 8 8 8 8 8 8 8 8 8 8 8	0 4 4 5 6 6 6 6 6 6 6 6 6 6 6 6 6 6 6 6 6	Foul 4 2 6 3 3 4 4 1 1 1 1 1 1 1 1 1 1 1 1 1 1 1 1	S TI 2 2 1 1 1 1 1 1 1 1 1 1 1 1 1 1 1 1 1	11 22 22 22 20 33 30 0 0 0 0 0 0 0 0 0 0 0	S TC 2 2 3 3 1 0 0 0 1 0 0 0 1 0 0 0 1 0 0 0 1 0 0 0 1 0 0 0 0 1 0 0 0 0 0 1 0) S' 11 00 22 21 10 00 11 11	Foundation Bit Bit	0 0 0 0 0 0 0 0 0 0 0 0 0 0 0 0 0 0 0	+/- 36 26 39 28 21 25 11	2 ⁿ	FT% Dead Shooting FG% 3PT% FT% 4 FG% 3PT% FT% 4 FG% 3PT% FT% 1 FG% 3PT% FT% 1 FG% 3PT% FG% 3PT%	5-9 Ball Rebo ng By Pe 7-16 1-6 2-2 8-14 2-5 6-8 7-12 4-8 6-9 8-18 4-9	43.8° 16.7° 100° 57.1° 40.0° 75° 58.3° 50.0° 44.4° 44.4°
NO. 13 33 5 22 23 11 35 10 32 14 Tear	Name Taylor Soule Elizabeth Kitle Georgia Amoc Cayla King Kayana Traylo D'asia Gregg Taylor Geima Charlise Dunr Clara Ford Maddie Vejsic	py C pre G G pr G	Min 27:03 24:24 31:04 26:48 26:28 24:08 12:28 12:21 11:29	7-10 6-9 4-11 4-7 4-12 4-6 0-1 0-2 0-0 1-2	3P M-A 1-2 0-1 2-9 4-6 1-3 2-3 0-1 0-2 0-0 1-1	F1 M-4 6-6-1-0-1-0-1-0-1-0-1-0-1-0-1-0-1-0-1-0-	7 8 0 1 2 2 0 0 0 2 2 0 0	Rebo 3 2 8 0 3 0 2 1 1 6 0 0 0 0 0 0	0 0 0 0 0 0 0 0 0 0 0 0 0 0 0 0 0 0 0	ds F 5 0 2 3 (0 2 2 2 2 (0 0 0 0 0 0 0 0 0 0 0 0 0 0 0 0 0 0 0	Foul 4 2 6 6 6 6 6 6 6 6 6 6 6 6 6 6 6 6 6 6	TI 2 3 15 15 15 15 15 15 15 15 15 15 15 15 15	P A 11 22 22 22 22 22 22 22 22 22 22 22 22	TC 2 2 3 3 3 3 3 3 3 3 3 3 3 3 3 3 3 3 3	1 0 2 2 1 1 0 0 1 1 1 0 0 0	Foundation Bit Bit	0 0 0 0 0 0 0 0 0 0 0 0 0 0 0 0 0 0 0	36 26 39 28 21 25 11 1 4	2 ⁿ 3 ^{rc}	FT% Dead Shooting FG% 3PT% FT% 3PT% FG% 3PT% FT% 3PT% FT% 3PT% FT% 3PT% FT% 3PT% FF% 3PT% FF%	5-9 Ball Rebo ng By Pe 7-16 1-6 2-2 8-14 2-5 6-8 7-12 4-8 6-9 8-18 4-9 1-1	43.8° 16.7° 100° 57.1° 40.0° 75° 58.3° 50.0° 66.7° 44.4° 100°
NO. 13 33 5 22 23 11 35 10 32 14	Name Taylor Soule Elizabeth Kitle Georgia Amoc Cayla King Kayana Traylo D'asia Gregg Taylor Geima Charlise Dunr Clara Ford Maddie Vejsic	py C pre G G pr G	Min 27:03 24:24 31:04 26:48 26:28 24:08 12:28 12:21 11:29	7-10 6-9 4-11 4-7 4-12 4-6 0-1 0-2 0-0 1-2	1-2 0-1 2-9 4-6 1-3 2-3 0-1 0-2 0-0	6- 6-i 0-i 0-i 0-i 0-i 0-i 0-i	7 8 0 1 2 2 0 0 0 2 2 0 0	Rebi	0 0 0 0 0 0 0 0 0 0 0 0 0 0 0 0 0 0 0	ds F 5 0 2 3 (0 2 2 2 2 (0 0 0 0 0 0 0 0 0 0 0 0 0 0 0 0 0 0 0	F F F F F F F F F F F F F F F F F F F	TI 2 3 15 15 15 15 15 15 15 15 15 15 15 15 15	11 2 2 2 2 2 2 2 2 2 2 2 2 2 2 2 2 2 2	TC 1 1 2 2 3 3 3 3 3 3 3 3 3 3 3 3 3 3 3 3	1 0 2 2 2 1 1 0 0 1 1 1 0 0 0	Fot Bi Bs 0 0 0 1 1 0 0 1 1 0 0	OCKS: BAA 0 0 0 0 1 1 1 0 0 0 0 0 0 0 0 0 0 0 0	+/- 36 26 39 28 21 25 11 1 4 -1	2 ⁿ 3 ^{rc}	FT% Dead Shootii FG% 3PT% FT% 4 FG% 3PT% FT% 5 FG% 3PT% FT% 5 FG% 3PT% FT% 1 FG% 3PT% 5 FG% 3PT% 5 FG% 3PT% 5 FG% 3PT% 5 FG% 5 FT% 5 FG% 5 FT% 6 FT%	5-9 Ball Rebo 7-16 1-6 2-2 8-14 2-5 6-8 7-12 4-8 6-9 8-18 4-9 1-1 30-60	43.8° 16.7° 100° 57.1° 40.0° 75° 58.3° 50.0° 66.7° 44.4° 100° 50.0°
NO. 13 33 5 22 23 11 35 10 32 14 Tear	Name Taylor Soule Elizabeth Kitle Georgia Amoc Cayla King Kayana Traylo D'asia Gregg Taylor Geima Charlise Dunr Clara Ford Maddie Vejsic	py C pre G G pr G	Min 27:03 24:24 31:04 26:48 26:28 24:08 12:28 12:21 11:29	7-10 6-9 4-11 4-7 4-12 4-6 0-1 0-2 0-0 1-2	3P M-A 1-2 0-1 2-9 4-6 1-3 2-3 0-1 0-2 0-0 1-1	F1 M-4 6-6-1-0-1-0-1-0-1-0-1-0-1-0-1-0-1-0-1-0-	7 8 0 1 2 2 0 0 0 2 2 0 0	Rebo 3 2 8 0 3 0 2 1 1 6 0 0 0 0 0 0	0 0 0 0 0 0 0 0 0 0 0 0 0 0 0 0 0 0 0	ds F 5 0 2 3 (0 2 2 2 2 (0 0 0 0 0 0 0 0 0 0 0 0 0 0 0 0 0 0 0	Foul 4 2 6 6 6 6 6 6 6 6 6 6 6 6 6 6 6 6 6 6	TI 2 3 15 15 15 15 15 15 15 15 15 15 15 15 15	11 2 2 2 2 2 2 2 2 2 2 2 2 2 2 2 2 2 2	TC 1 1 2 2 3 3 3 3 3 3 3 3 3 3 3 3 3 3 3 3	1 0 2 2 2 1 1 0 0 1 1 1 0 0 0	Fot Bi Bs 0 0 0 1 1 0 0 1 1 0 0	OCKS: BAA 0 0 0 0 1 1 1 0 0 0 0 0 0 0 0 0 0 0 0	36 26 39 28 21 25 11 1 4	2 ⁿ 3 ^{rc}	FT% Dead Shootiit FG% 3PT% FT% 4 FG% 3PT% FT% 5 PF% 3PT% 5 PF% 3PT% 4 FG% 3PT% 5 SPT%	5-9 Ball Rebo 7-16 1-6 2-2 8-14 2-5 6-8 7-12 4-8 6-9 8-18 4-9 1-1 30-60 11-28	43.8° 16.7° 100° 57.1° 40.0° 75° 58.3° 50.0° 66.7° 44.4° 100° 39.3°
NO. 13 33 5 22 23 11 35 10 32 14 Tear	Name Taylor Soule Elizabeth Kitle Georgia Amoc Cayla King Kayana Traylo D'asia Gregg Taylor Geima Charlise Dunr Clara Ford Maddie Vejsic	py C pre G G pr G	Min 27:03 24:24 31:04 26:48 26:28 24:08 12:28 12:21 11:29	7-10 6-9 4-11 4-7 4-12 4-6 0-1 0-2 0-0 1-2	3P M-A 1-2 0-1 2-9 4-6 1-3 2-3 0-1 0-2 0-0 1-1	F1 M-4 6-6-1-0-1-0-1-0-1-0-1-0-1-0-1-0-1-0-1-0-	7 8 0 1 2 2 0 0 0 2 2 0 0	Rebo 3 2 8 0 3 0 2 1 1 6 0 0 0 0 0 0	0 0 0 0 0 0 0 0 0 0 0 0 0 0 0 0 0 0 0	ds F 5 0 2 3 (0 2 2 2 2 (0 0 0 0 0 0 0 0 0 0 0 0 0 0 0 0 0 0 0	Foul 4 2 6 6 6 6 6 6 6 6 6 6 6 6 6 6 6 6 6 6	TI 2 3 15 15 15 15 15 15 15 15 15 15 15 15 15	11 2 2 2 2 2 2 2 2 2 2 2 2 2 2 2 2 2 2	TC 1 1 2 2 3 3 3 3 3 3 3 3 3 3 3 3 3 3 3 3	1 0 2 2 2 1 1 0 0 1 1 1 0 0 0	Fot Bi Bs 0 0 0 1 1 0 0 1 1 0 0	OCKS: BAA 0 0 0 0 1 1 1 0 0 0 0 0 0 0 0 0 0 0 0	+/- 36 26 39 28 21 25 11 1 4 -1	2 ⁿ 3 ^{rc}	FT% Dead Shootiit FG% 3PT% FT% 4 FG% 3PT% FT% 5 PF% 3PT% FT%	5-9 Ball Rebo ng By Pe 7-16 1-6 2-2 8-14 2-5 6-8 7-12 4-8 6-9 8-18 4-9 8-18 4-9 1-1 30-60 11-28 15-20	43.89 16.79 1009 57.19 40.09 759 58.39 50.09 44.49 1009 50.09 39.39 75.09
NO. 13 33 5 22 23 11 35 10 32 14 Tear	Name Taylor Soule Elizabeth Kitle Georgia Amoc Cayla King Kayana Traylo D'asia Gregg Taylor Geima Charlise Dunr Clara Ford Maddie Vejsic	py C pre G G pr G	Min 27:03 24:24 31:04 26:48 26:28 24:08 12:28 12:21 11:29	7-10 6-9 4-11 4-7 4-12 4-6 0-1 0-2 0-0 1-2	HO 3P M-A 1-2 0-1 1-29 4-6 1-3 2-3 0-1 0-2 0-0 1-1 11-28	F1 M 6- 6- 6- 1-: 0-1 0-1 0-1 2-: 0-1	7 8 0 0 11 22 0 0 0 22 0 0 20 20	Rebook 0 3 3 2 8 0 0 3 1 1 6 0 0 0 0 0 0 7 2	Dound R TO 2 5 5 3 1 1 2 2 2 2 2 2 2 2 2 3 3 3 3 3 3 3 3	ds F F F F F F F F F F F F F F F F F F F	Foul F F F F F F F F F F F F F F F F F F F	S TI 4 2 2 3 11 11 11 11 11 11 11 11 11 11 11 11 1	P A 11 22 22 23 20 22 20 22 20 22 20 22 20 22 20 22 20 22 20 20	S TC	1 0 2 2 1 0 0 1 1 1 0 0 0 0 8 8 mica	Foundation Bit Bit	OCKS	36 26 39 28 21 25 11 4 -1	2 ⁿ 3 ^{rc}	FT% Dead Shootiit FG% 3PT% FT% 4 FG% 3PT% FT% 5 PF% 3PT% FT%	5-9 Ball Rebo 7-16 1-6 2-2 8-14 2-5 6-8 7-12 4-8 6-9 8-18 4-9 1-1 30-60 11-28	43.89 16.79 1009 57.19 40.09 759 58.39 50.09 44.49 1009 50.09 39.39 75.09
7irgin NO. 13 33 5 22 23 11 35 10 32 14 Tear	nia Tech - 86 Name Taylor Soule Elizabeth Kille Georgia Amoc Cayla King Kayana Traylor D'asia Gregg Taylor Geria Charlise Dunr Clara Ford Maddie Vejsic n	ey Core G G or G n t	Min 27:03 24:24 31:04 26:48 26:28 24:08 12:28 12:21 11:29 03:47	FG M-A 7-10 6-9 4-11 4-7 4-12 4-6 0-1 0-2 0-0 1-2	M-A 1-2 0-1 2-9 4-6 1-3 2-3 0-1 0-2 0-0 1-1	F1 M6-6-6-6-6-1-1-1-1-1-1-1-1-1-1-1-1-1-1	7 8 0 0 11 22 0 0 0 22 0 0 20 20	Rebook 0 2 3 2 8 0 0 3 1 1 1 6 0 0 0 1 0 1 1 7 2 2	Dund R TO 2 5 3 11 2 2 5 7 0 0 0 0 3 3 3 1 1 1 1 7 3	ds F F F F F F F F F F F F F F F F F F F	Foul F F F F F F F F F F F F F F F F F F F	S TI 4 2 2 3 11 11 11 11 11 11 11 11 11 11 11 11 1	P A 11 22 22 23 20 22 20 22 20 22 20 22 20 22 20 22 20 22 20 20	S TC 1 1 2 2 3 3 1 0 0 3 1 0 0 0 0 0 0 9 0 9 9 0 9 1 1 by I	1 0 2 2 1 0 0 1 1 1 0 0 0 0 Peri	Foundaries Fou	OCKS BA 0 0 0 0 1 1 0 0 0 0	36 26 39 28 21 15 1 4 -1 38 38 IONE	2 ⁿ 3 ^{rc}	FT% Dead Shootiit FG% 3PT% FT% 4 FG% 3PT% FT% 5 PF% 3PT% FT%	5-9 Ball Rebo ng By Pe 7-16 1-6 2-2 8-14 2-5 6-8 7-12 4-8 6-9 8-18 4-9 8-18 4-9 1-1 30-60 11-28 15-20	43.8° 16.7° 100° 57.1° 40.0° 75° 58.3° 50.0° 66.7° 44.4° 100° 39.3° 75.0°
7irgii NO. 13 33 5 22 23 11 35 10 32 14 Tear Tota	nia Tech - 86 Name Taylor Soule Elizabeth Kitle Georgia Amot Cayla King Kayana Traylt Cayla King Kayana Traylt Charise Dunr Charise Dunr Charise Dunr Charise June Maddie Vejsich June June June June June June June June	ey C pre G G pr G n n t t t t t t t t t t t t t	Min 27:03 24:24 31:04 26:48 26:28 24:08 12:28 12:21 11:29 03:47 Hokie	FG MA 7-10 6-9 4-11 4-7 4-6 0-1 1-2 30-60 FS FS FT T	3P MA 1-2 0-1 2-9 4-6 1-3 2-3 0-1 0-2 0-0 1-1 11-28	F1 M6-6-6-6-6-1-1-1-1-1-1-1-1-1-1-1-1-1-1	7 8 0 0 11 22 0 0 0 22 0 0 20 20	Rebi	Dound R TO 2 5 5 3 1 1 2 5 5 7 7 3 5 5 7 3 5 5 5 6 5 7 7 3 5 5 6 7 7 3 5 6 7 7 3 5 6 7 7 3 5 6 7 7 3 5 6 7 7 3 5 6 7 7 3 6 7 7 7 3 6 7 7 7 3 6 7 7 7 3 6 7 7 7 7	15 F P P P P P P P P P P P P P P P P P P	Foul F F F F F F F F F F F F F F F F F F F	S TI 4 2 2 3 11 11 11 11 11 11 11 11 11 11 11 11 1	P A 11 22 22 23 20 22 20 22 20 22 20 22 20 22 20 22 20 22 20 20	S TC 1 1 2 2 3 3 1 0 0 3 1 0 0 0 0 0 0 9 0 9 9 0 9 1 1 by I	1 0 2 2 1 0 0 1 1 1 0 0 0 0 Peri	Foundaries Fou	OCKS	36 26 39 28 21 15 1 4 -1 38 38 IONE	2 ⁿ 3 ^{rc}	FT% Dead Shootiit FG% 3PT% FT% 4 FG% 3PT% FT% 5 PF% 3PT% FT%	5-9 Ball Rebo ng By Pe 7-16 1-6 2-2 8-14 2-5 6-8 7-12 4-8 6-9 8-18 4-9 8-18 4-9 1-1 30-60 11-28 15-20	43.8° 16.7° 100° 57.1° 40.0° 75° 58.3° 50.0° 66.7° 44.4° 100° 39.3° 75.0°
NO. 13 33 5 22 23 11 35 10 32 14 Tear Tota	nia Tech - 86 Name Taylor Soule Elizabeth Kitle Georgia Amot Cayla King Kayana Traylor D'asia Gregg Taylor Germa Charlise Dunr Clara Ford Maddie Vejsic n lis gest lead	ey Copre G G or G n n thicky UNCA 0 (1 st 10:00) 4 4(3 rd 3:14)	Min 27:03 24:24 31:04 26:48 26:28 24:08 12:28 12:21 11:29 03:47	FG MA 7-10 6-9 4-11 4-7 4-12 4-6 0-1 0-2 0-0 1-2 30-60	3P MA 1-2 0-1 2-9 4-6 1-3 2-3 0-1 1-128 Urnov Paint	FT M	7 8 8 0 0 1 1 2 2 0 0 0 0 2 2 0 0 0 0 2 2 0 0 0 0	Rebi	Dound R TO 2 5 5 3 11 2 2 2 2 2 1 2 2 5 5 7 7 3 4 5 7 7 3 4	Hoki	Foul F F F F F F F F F F F F F F F F F F F	S TI 2 2 3 11 11 11 11 11 11 11 11 11 11 11 11 1	11 2 2 2 2 3 3 3 3 3 4 4 5 6 1 2 1 1 1 1 1 1 1 1 1 1 1 1 1 1 1 1 1	S TC: 1 2 2 3 3 3 1 0 0 1 0 0 0 0 0 0 0 0 0 0 0 0 0	1 0 2 2 2 1 1 0 0 1 1 1 0 0 0 0 Peri	Found S S S S S S S S S	0 0 0 0 0 0 0 0 0 0 0 0 0 0 0 0 0 0 0	36 26 39 21 25 11 1 4 -1 38 JONE	2 ⁿ 3 ^{rc}	FT% Dead Shootiit FG% 3PT% FT% 4 FG% 3PT% FT% 5 PF% 3PT% FT%	5-9 Ball Rebo ng By Pe 7-16 1-6 2-2 8-14 2-5 6-8 7-12 4-8 6-9 8-18 4-9 8-18 4-9 1-1 30-60 11-28 15-20	43.8° 16.7° 100° 57.1° 40.0° 75° 58.3° 50.0° 66.7° 44.4° 100° 39.3° 75.0°
NO. 13 33 5 22 23 11 35 10 32 14 Tear Total	nia Tech - 96 Name Taylor Soule Elizabeth Kitle Georgia Amot Cayla King Kayana Traylo Dasia Gregg Taylor Geima Claria Ford Maddis Vejsich Is Jest Lead L Scoring Run J Changes	ey C G G G G G G G G G G G G G G G G G G	Min 27:03 24:24 31:04 26:48 26:28 24:08 12:28 12:21 11:29 03:47 Hokie	7-10 FG M-A 7-10 6-9 4-11 4-7 4-12 4-6 0-1 1-2 30-60 1-2 30-60	3P M-A 1-2 0-1 2-9 4-6 1-3 2-3 0-1 0-2 0-0 1-1 11-28	FI M	7 8 0 1 1 2 2 0 0 0 0 2 2 0 0 0 0 0 0 0 0 0	Rebook 0 3 3 2 8 0 3 0 3 1 1 6 0 0 0 0 0 0 0 0 7 2 2 0 0 0 0 0 0 0 0 0	Dound R TO 2 5 3 11 3 3 3 3 3 3 3 3 3 3 3 3 3 3 3 3	10 1 1 1 1 1 1 1 1 1 1 1 1 1 1 1 1 1 1	Foul F F F F F F F F F F F F F F F F F F F	S TI 2 2 3 11 11 11 11 11 11 11 11 11 11 11 11 1	P A 11 22 22 23 20 22 20 22 20 22 20 22 20 22 20 22 20 22 20 20	S TC: 11 22 33 33 33 33 33 33 33 33 33 33 33 33	1 0 2 2 1 0 0 1 1 1 0 0 0 0 Peri	Found S S S S S S S S S	0 0 0 0 0 0 0 0 0 0 0 0 0 0 0 0 0 0 0	36 26 39 28 21 15 1 4 -1 38 38 IONE	2 ⁿ 3 ^{rc}	FT% Dead Shootiit FG% 3PT% FT% 4 FG% 3PT% FT% 5 PF% 3PT% FT%	5-9 Ball Rebo ng By Pe 7-16 1-6 2-2 8-14 2-5 6-8 7-12 4-8 6-9 8-18 4-9 8-18 4-9 1-1 30-60 11-28 15-20	43.89 16.79 1009 57.19 40.09 759 58.39 50.09 44.49 1009 50.09 39.39 75.09
7/irgin NO. 13 33 5 22 23 11 35 10 32 14 Tear Tota Bigg Best	nia Tech - 86 Name Taylor Soule Elizabeth Kitle Georgia Amot Cayla King Kayana Traylor D'asia Gregg Taylor Germa Charlise Dunr Clara Ford Maddie Vejsic n lis gest lead	ey Copre G G or G n n thicky UNCA 0 (1 st 10:00) 4 4(3 rd 3:14)	Min 27:03 24:24 31:04 26:48 26:28 24:08 12:28 12:21 11:29 03:47 Hokie	FG M-A 7-10 6-9 4-11 4-7 4-12 4-6 0-1 1-2 30-60 SS F 7 7 4-43) F F F F F F F F F F F F F F F F F F F	3P MA 1-2 0-1 2-9 4-6 1-3 2-3 0-1 1-128 Urnov Paint	FI M	7 8 0 1 1 2 2 0 0 0 0 2 2 0 0 0 0 0 0 0 0 0	Rebi	Dound R TO 2 5 3 11 3 3 3 3 3 3 3 3 3 3 3 3 3 3 3 3	Hoki	Foul F F F F F F F F F F F F F F F F F F F	S TI 2 2 3 1 1 1 1 1 1 1 1 1 1 1 1 1 1 1 1 1	11 2 2 2 2 3 3 3 3 3 4 4 4 4 4 4 4 4 4 4 4	S TC 2 1 2 2 3 3 3 3 3 3 3 3 3 3 3 3 3 3 3 3	1 0 2 2 2 1 1 0 0 1 1 1 0 0 0 0 Peri	Found S S S S S S S S S	0 0 0 0 0 0 0 0 0 0 0 0 0 0 0 0 0 0 0	36 26 39 21 25 11 1 4 -1 38 JONE	2 ⁿ 3 ^{rc}	FT% Dead Shootiit FG% 3PT% FT% 4 FG% 3PT% FT% 5 PF% 3PT% FT%	5-9 Ball Rebo ng By Pe 7-16 1-6 2-2 8-14 2-5 6-8 7-12 4-8 6-9 8-18 4-9 8-18 4-9 1-1 30-60 11-28 15-20	43.89 16.79 1009 57.19 40.09 759 58.39 50.09 66.79 44.49 1009 50.09 39.39 75.09



GAME 11: VIRGINIA TECH 52 - NO. 5 NOTRE DAME 63

NC	44.					N	lotre 2/18/22	al Basi P Dar 2 Cassi 2022-23	ne a	at V	irgi n, Bla	nia 1 oksbu	Tech		Of	ficials	: Dee	Kantner	, Pual	ani Spurio:	Game Du	me: 4:00 l iration: 1 lance: 4,2 Bruce Moi
Notre D	ame - 63		Re	cord: 9-															_			
				FG	3P	FT		bour		Fo		TP	AS	то	ST	Blo		+/-	١.		ng By P	
NO. N		ı F	Min 31:12	M-A 5-11	M-A 0-2	M-A 0-1		DR 1	9	PF 4	FD 1	10	Ţ,	2	2	BS 2	BA 1	9	150	FG% 3PT%	3-15	20.09
	Maddy Westbeld Cylee Watson) -	19:23	1-6	0-2	0-1	1 2	3	5	3	0	2	1	1	1	3	2	-11		3P1% FT%	0-2 3-4	0.09 759
	Dara Mabrey	G		3-8	0-0	2-2	0	3	3	1	4	8	3	0	1	0	0	17		F 176	6-14	
	Dara Mabrey Dlivia Miles	G	35:39	6-17	1-3	3-4	0		13	0	3	16	7	2	5	1	1	11	2"	3PT%	6-14 0-1	42.99
	Sonia Citron	G		4-8	0-1	3-3	0	4	4	3	5	11	2	3	0	3	0	10		FT%	1-1	1009
	auren Ebo	u	22:00	7-10	0-0	1-1	2	3	5	3	1	15	0	2	0	0	0	14	-00	FG%	8-17	47.19
	KK Bransford		15:45	0-0	0-0	1-2	0	0	0	2	2	1	0	1	0	0	0	-1	3	3PT%	1-3	33.39
15 N	Natalija Marshall		04:10	0-1	0-0	0-0	0	0	0	0	0	0	0	0	0	0	1	6		FT%	1-3	33.39
Team	,,,,,,,,,,,,,,,,,,,,,,,,,,,,,,,,,,,,,,,				,		0	0	0			0		0	ì				ath	FG%	9-15	60.09
Totals	3			26-61	1-8	10-13	5	34	39	16	16	63	13	11	9	9	5	11	*	3PT%	0-2	0.09
							-					-		oohr	ioal	Eou	le:-N	ONE		FT%	5-5	1009
													-						GN	1 FG%	26-61	42.69
													•						GM	3PT%	1-8	12.59
													-						GN	3PT% FT%	1-8 10-13	12.59 76.99
/iraini	a Tach - 52		Da.	cord: 10	L1 /1.	10													GI	3PT% FT%	1-8	12.59 76.99
/irgini:	a Tech - 52		Re	cord: 10)-1 (1- 3P	1) FT	Re	bour	ıds	Fo	uls					Blo	cks		GM	3PT% FT% Dead	1-8 10-13	12.59 76.99 unds: 1
/irginia			Re			-	Re		ıds rot	Fo	uls FD	TP	AS	то	ST	Blo	cks BA	+/-		3PT% FT% Dead	1-8 10-13 Ball Rebi	12.59 76.99 nunds: 1,
NO. N		F	Min	FG	3P	FT						TP 5	AS 0	то	ST 1			+/-		3PT% FT% Dead	1-8 10-13 Ball Rebi	12.59 76.99 sunds: 1, eriod 33.39
NO. N	Name	F	Min	FG M-A	3P M-A	FT M-A	OR	DR 3	тот	PF	FD					BS	ВА			3PT% FT% Dead Shooti FG%	1-8 10-13 Ball Rebo ng By Pr 6-18	12.59 76.99 sunds: 1, eriod 33.39 25.09
NO. N	Name Faylor Soule	C	Min 34:18 40:00	FG M-A 2-13	3P M-A 0-1	FT M-A 1-2 4-6	OR 3	DR 3	гот 6	PF 2	FD 5	5	0	3	1	BS 1	ва 4	-4	151	3PT% FT% Dead Shooti FG% 3PT%	1-8 10-13 Ball Rebo ng By Po 6-18 2-8	12.59 76.99 sunds: 1, eriod 33.39 25.09 1009
NO. N 13 T 33 E 5 C	Name Faylor Soule Elizabeth Kitley	C	Min 34:18 40:00	FG M-A 2-13 6-12	3P M-A 0-1 0-0	FT M-A 1-2 4-6	3 3	3 17	6 20	PF 2	5 7	5	0 2 4 2	3 2	1	1 4	4 0	-4 -11	151	3PT% FT% Dead Shooti FG% 3PT% FT%	1-8 10-13 Ball Rebo ng By Pr 6-18 2-8 2-2	12.59 76.99 nunds: 1, eriod 33.39 25.09 1009 11.89
NO. N 13 T 33 E 5 C 22 C	Name Faylor Soule Elizabeth Kitley Georgia Amoore	C G	Min 34:18 40:00 35:29 32:42	FG M-A 2-13 6-12 8-20	3P M-A 0-1 0-0 4-11	FT M-A 1-2 4-6 0-0	3 3 1	3 17 1	6 20 2 3 2	2 1 4	5 7 3	5 16 20 0 9	0 2 4	3 2 3 1	1 0 0 1 1	1 4 0 0	4 0 0 1 2	-4 -11 -6	151	3PT% FT% Dead Shooti FG% 3PT% FT%	1-8 10-13 Ball Rebo ng By Pr 6-18 2-8 2-2 2-17	12.59 76.99 sunds: 1, eriod 33.39 25.09 1009 11.89 0.09
NO. N 13 T 33 E 5 C 22 C 23 H	Name Faylor Soule Elizabeth Kitley Georgia Amoore Cayla King	C G G	Min 34:18 40:00 35:29 32:42	FG M-A 2-13 6-12 8-20 0-5	3P M-A 0-1 0-0 4-11 0-5	FT M-A 1-2 4-6 0-0 0-0	3 3 1 1	3 17 1 2 2 4	6 20 2 3 2 5	PF 2 1 4 4 4	5 7 3 0	5 16 20 0 9	0 2 4 2	3 2 3 1	1 0 0	1 4 0 0	4 0 0	-4 -11 -6 -5	1 st	3PT% FT% Dead Shooti FG% 3PT% FT% d FG% 3PT%	1-8 10-13 Ball Rebo ng By Po 6-18 2-8 2-2 2-17 0-7	12.59 76.99 unds: 1
NO. N 13 T 33 E 5 C 22 C 23 H	Name Faylor Soule Elizabeth Kitley Georgia Amoore Cayla King Kayana Traylor	C G G	Min 34:18 40:00 35:29 32:42 36:35	FG M-A 2-13 6-12 8-20 0-5 3-12	3P M-A 0-1 0-0 4-11 0-5 2-6	FT M-A 1-2 4-6 0-0 0-0 1-2	3 3 1 1 0	3 17 1 2 2	6 20 2 3 2	PF 2 1 4 4 1	5 7 3 0	5 16 20 0 9 2	0 2 4 2 2	3 2 3 1	1 0 0 1 1	1 4 0 0	4 0 0 1 2	-4 -11 -6 -5 -19	1 st	3PT% FT% Dead Shooti FG% 3PT% FT% 3PT% 5FG% 3PT% FT%	1-8 10-13 Ball Rebs eng By Pr 6-18 2-8 2-2 2-17 0-7 2-4	12.59 76.99 sunds: 1, eriod 33.39 25.09 1009 11.89 0.09 509
NO. N 13 T 33 E 5 C 22 C 23 H 11 E	Name Faylor Soule Elizabeth Kitley Georgia Amoore Cayla King Kayana Traylor O'asia Gregg	C G G	Min 34:18 40:00 35:29 32:42 36:35	FG M-A 2-13 6-12 8-20 0-5 3-12	3P M-A 0-1 0-0 4-11 0-5 2-6	FT M-A 1-2 4-6 0-0 0-0 1-2 0-0	OR 3 3 1 1 0 1	3 17 1 2 2 4	6 20 2 3 2 5	PF 2 1 4 4 1	5 7 3 0 1 0	5 16 20 0 9	0 2 4 2 2	3 2 3 1 1 2	1 0 0 1 1	1 4 0 0	4 0 0 1 2	-4 -11 -6 -5 -19	1 st	3PT% FT% Dead Shooti FG% 3PT% FT% 4 FG% 3PT% FT%	1-8 10-13 Ball Rebi ng By Pr 6-18 2-8 2-2 2-17 0-7 2-4 8-16	12.59 76.99 sunds: 1, eriod 33.39 25.09 1009 50.09 50.09 66.79
NO. N 13 T 33 E 5 C 22 C 23 H 11 E	Name Faylor Soule Elizabeth Kitley Georgia Amoore Cayla King Kayana Traylor O'asia Gregg	C G G	Min 34:18 40:00 35:29 32:42 36:35	FG M-A 2-13 6-12 8-20 0-5 3-12 1-6	3P M-A 0-1 0-0 4-11 0-5 2-6 0-3	FT M-A 1-2 4-6 0-0 0-0 1-2 0-0	OR 3 3 1 1 0 1	3 17 1 2 2 4	6 20 2 3 2 5	PF 2 1 4 4 1 1 4	5 7 3 0 1 0	5 16 20 0 9 2	0 2 4 2 2 1	3 2 3 1 1 2 1	1 0 0 1 1 0	1 4 0 0 0 0	BA 4 0 0 1 2 2 9	-4 -11 -6 -5 -19	1 st	3PT% FT% Dead Shooti FG% 3PT% FT% 3PT% FT% FT% FF% 3PT% FT%	1-8 10-13 Ball Rebo ng By Po 6-18 2-8 2-2 2-17 0-7 2-4 8-16 4-6	12.5° reindd 33.3° 25.0° 100° 50.0° 50.0° 66.7° 50°
NO. N 13 T 33 E 5 C 22 C 23 H 11 E	Name Faylor Soule Elizabeth Kitley Georgia Amoore Cayla King Kayana Traylor O'asia Gregg	C G G	Min 34:18 40:00 35:29 32:42 36:35	FG M-A 2-13 6-12 8-20 0-5 3-12 1-6	3P M-A 0-1 0-0 4-11 0-5 2-6 0-3	FT M-A 1-2 4-6 0-0 0-0 1-2 0-0	OR 3 3 1 1 0 1	3 17 1 2 2 4	6 20 2 3 2 5	PF 2 1 4 4 1 1 4	5 7 3 0 1 0	5 16 20 0 9 2	0 2 4 2 2 1	3 2 3 1 1 2 1	1 0 0 1 1 0	1 4 0 0 0 0	BA 4 0 0 1 2 2 9	-4 -11 -6 -5 -19 -10	1 st	3PT% FT% Dead Shooti FG% 3PT% FT% 3PT% FT% FG% 3PT% FT%	1-8 10-13 Ball Rebo ng By Po 6-18 2-8 2-2 2-17 0-7 2-4 8-16 4-6 1-2	12.59 76.99 nunds: 1, eriod 33.39 25.09 1009 11.89 0.09 50.09 66.79 509 23.59
NO. N 13 T 33 E 5 C 22 C 23 H 11 E	Name Faylor Soule Elizabeth Kitley Georgia Amoore Cayla King Kayana Traylor O'asia Gregg	C G G	Min 34:18 40:00 35:29 32:42 36:35	FG M-A 2-13 6-12 8-20 0-5 3-12 1-6	3P M-A 0-1 0-0 4-11 0-5 2-6 0-3	FT M-A 1-2 4-6 0-0 0-0 1-2 0-0	OR 3 3 1 1 0 1	3 17 1 2 2 4	6 20 2 3 2 5	PF 2 1 4 4 1 1 4	5 7 3 0 1 0	5 16 20 0 9 2	0 2 4 2 2 1	3 2 3 1 1 2 1	1 0 0 1 1 0	1 4 0 0 0 0	BA 4 0 0 1 2 2 9	-4 -11 -6 -5 -19 -10	1 st	3PT% FT% Dead Shooti FG% 3PT% FT% 3PT% FG% 3PT% FG% 3PT% FG% 3PT% FG%	1-8 10-13 Ball Rebo eng By Pr 6-18 2-8 2-2 2-17 0-7 2-4 8-16 4-6 1-2 4-17 0-5 1-2	12.59 76.99 sunds: 1, eriod 33.39 25.09 1009 11.89 0.09 50.99
NO. N 13 T 33 E 5 C 22 C 23 H 11 E	Name Faylor Soule Elizabeth Kitley Georgia Amoore Cayla King Kayana Traylor O'asia Gregg	C G G	Min 34:18 40:00 35:29 32:42 36:35	FG M-A 2-13 6-12 8-20 0-5 3-12 1-6	3P M-A 0-1 0-0 4-11 0-5 2-6 0-3	FT M-A 1-2 4-6 0-0 0-0 1-2 0-0	OR 3 3 1 1 0 1	3 17 1 2 2 4	6 20 2 3 2 5	PF 2 1 4 4 1 1 4	5 7 3 0 1 0	5 16 20 0 9 2	0 2 4 2 2 1	3 2 3 1 1 2 1	1 0 0 1 1 0	1 4 0 0 0 0	BA 4 0 0 1 2 2 9	-4 -11 -6 -5 -19 -10	1 st 2 ⁿ	3PT% FT% Dead Shooti FG% 3PT% FT% 3PT% FG% 3PT% FG% 3PT% FG% 3PT% FG%	1-8 10-13 Ball Rebo eng By Pi 6-18 2-8 2-2 2-17 0-7 2-4 8-16 4-6 1-2 4-17 0-5 1-2 20-68	12.59 76.99 76.99 runds: 1, eriod 33.39 25.09 1009 11.89 0.09 50.09 66.79 50.99 23.59 0.09 29.49
NO. N 13 T 33 E 5 C 22 C 23 H 11 E	Name Faylor Soule Elizabeth Kitley Georgia Amoore Cayla King Kayana Traylor O'asia Gregg	C G G	Min 34:18 40:00 35:29 32:42 36:35	FG M-A 2-13 6-12 8-20 0-5 3-12 1-6	3P M-A 0-1 0-0 4-11 0-5 2-6 0-3	FT M-A 1-2 4-6 0-0 0-0 1-2 0-0	OR 3 3 1 1 0 1	3 17 1 2 2 4	6 20 2 3 2 5	PF 2 1 4 4 1 1 4	5 7 3 0 1 0	5 16 20 0 9 2	0 2 4 2 2 1	3 2 3 1 1 2 1	1 0 0 1 1 0	1 4 0 0 0 0	BA 4 0 0 1 2 2 9	-4 -11 -6 -5 -19 -10	1 st 2 ⁿ	3PT% FT% Dead Shooti FG% 3PT% FT% 4 FG% 3PT% FG% 3PT% FG% 3PT% FG% 3PT% 1 FG% 3PT%	1-8 10-13 Ball Rebo eng By Po 6-18 2-8 2-2 2-17 0-7 2-4 8-16 4-6 1-2 4-17 0-5 1-2 20-68 6-26	12.59 76.99 runds: 1, eriod 33.39 25.09 1009 11.89 0.09 50.09 66.79 50.99 23.59 0.09 23.19
NO.	Name Faylor Soule Elizabeth Kitley Georgia Amoore Cayla King Kayana Traylor O'asia Gregg	C G G	Min 34:18 40:00 35:29 32:42 36:35	FG M-A 2-13 6-12 8-20 0-5 3-12 1-6	3P M-A 0-1 0-0 4-11 0-5 2-6 0-3	FT M-A 1-2 4-6 0-0 0-0 1-2 0-0	OR 3 3 1 1 0 1	3 17 1 2 2 4	6 20 2 3 2 5	PF 2 1 4 4 1 1 4	5 7 3 0 1 0	5 16 20 0 9 2	0 2 4 2 2 1	3 2 3 1 1 2 1	1 0 0 1 1 0	1 4 0 0 0 0	BA 4 0 0 1 2 2 9	-4 -11 -6 -5 -19 -10	1 st 2 ⁿ	3PT% FT% Dead Shooti FG% 3PT% FT% 3PT% FG% 3PT% FG% 3PT% FG% 3PT% FG%	1-8 10-13 Ball Rebo eng By Pi 6-18 2-8 2-2 2-17 0-7 2-4 8-16 4-6 1-2 4-17 0-5 1-2 20-68	12.5° 76.9° sunds: 1 eriod 33.3° 25.0° 100° 50.0° 50.0° 66.7° 50° 23.5° 0.0° 50° 29.4°
NO.	Name Faylor Soule Elizabeth Kitley Georgia Amoore Cayla King Kayana Traylor O'asia Gregg	G G	Min 34:18 40:00 35:29 32:42 36:35 20:56	FG M-A 2-13 6-12 8-20 0-5 3-12 1-6	3P M-A 0-1 0-0 4-11 0-5 2-6 0-3	FT M-A 1-2 4-6 0-0 0-0 1-2 0-0	OR 3 3 1 1 0 1	3 17 1 2 2 4	6 20 2 3 2 5	PF 2 1 4 4 1 1 4	5 7 3 0 1 0	5 16 20 0 9 2	0 2 4 2 2 1	3 2 3 1 1 2 1	1 0 0 1 1 0	1 4 0 0 0 0	BA 4 0 0 1 2 2 9	-4 -11 -6 -5 -19 -10	1 st 2 ⁿ	3PT% FT% Dead Shooti FG% 3PT% FT% 4 FG% 3PT% FT% FG% 3PT% FG% 3PT% FG% 3PT% FG% 3PT% FG% 3PT% FG% 3PT% FG% 3PT% FT%	1-8 10-13 Ball Rebo eng By Po 6-18 2-8 2-2 2-17 0-7 2-4 8-16 4-6 1-2 4-17 0-5 1-2 20-68 6-26	12.5° 76.9°
NO.	Name Faylor Soule Elizabeth Kitley Georgia Amoore Cayla King Kayana Traylor O'asia Gregg	C G G	Min 34:18 40:00 35:29 32:42 36:35	FG M-A 2-13 6-12 8-20 0-5 3-12 1-6 20-68	3P M-A 0-1 0-0 4-11 0-5 2-6 0-3	FT M-A 1-2 4-6 0-0 0-0 1-2 0-0 6 6-10	OR 3 3 1 1 0 1 1 1 1 1 1 1 1 1 1 1 1 1 1 1	DR - 3 17 1 2 2 4 2 31	6 20 2 3 2 5 3 41	2 1 4 4 1 4 1 1 6	5 7 3 0 1 0	5 16 20 0 9 2 0 52	0 2 4 2 2 1	3 2 3 1 1 2 1 13 rechr	1 0 0 1 1 0 3	85 1 4 0 0 0 0 5 Fou	9 9 8 8	-4 -11 -6 -5 -19 -10	1 st 2 ⁿ	3PT% FT% Dead Shooti FG% 3PT% FT% 4 FG% 3PT% FT% FG% 3PT% FG% 3PT% FG% 3PT% FG% 3PT% FG% 3PT% FG% 3PT% FG% 3PT% FT%	1-8 10-13 Ball Rebo eng By Po 6-18 2-8 2-2 2-17 0-7 2-4 8-16 4-6 1-2 4-17 0-5 1-2 20-68 6-26 6-10	12.5' 76.9'
NO.	Vame Taylor Soule Elizabeth Kitley Georgia Amoore Zayla King (Ayana Traylor O'asia Gregg	G G G	Min 34:18 40:00 35:29 32:42 36:35 20:56	FG M-A 2-13 6-12 8-20 0-5 3-12 1-6 20-68	3P M-A 0-1 0-0 4-11 0-5 2-6 0-3	FT M-A 1-2 4-6 0-0 0-0 1-2 0-0 6 6-10	OR 3 3 1 1 0 1 1 1 1 1 1 1 1 1 1 1 1 1 1 1	3 17 1 2 2 4	6 20 2 3 2 5 3 41	2 1 4 4 1 4	5 7 3 0 1 0	5 16 20 0 9 2 0 52	0 2 4 2 2 1 1 TT	3 2 3 1 1 2 1 13 rechr	1 0 0 1 1 0 3 siical	8S 1 4 0 0 0 0 0 5 Four	BA 4 0 0 1 1 2 2 9 Is::N	-4 -11 -6 -5 -19 -10 ONE	1 st 2 ⁿ	3PT% FT% Dead Shooti FG% 3PT% FT% 4 FG% 3PT% FT% FG% 3PT% FG% 3PT% FG% 3PT% FG% 3PT% FG% 3PT% FG% 3PT% FG% 3PT% FT%	1-8 10-13 Ball Rebo eng By Po 6-18 2-8 2-2 2-17 0-7 2-4 8-16 4-6 1-2 4-17 0-5 1-2 20-68 6-26 6-10	12.5' 76.9'

GAME 12	: VIRGINIA TECH 86 - HIGH I	POINT 66
NCAA	Official Baskerball Box Score - Final Virginia Tech at High Point 12/21/22 Oubsin Center, High Point	Game Time: Game Durati Attendance

NC	'AA						irgi 12/2	nia 1/22 (Ketbai Tech Qubein 3 Worr	Cent	Hig er, Hi	h Po	int				Offic	lals: Kr	istie Weed. Cha	Attend	uration: 1:45 dance: 1,378
/irgir	nia Tech - 86		Re	cord: 11	-1																
				FG	3P	FT			unds		ouls	ΤP	AS	то	ST	Blo	cks	+/-		ng By Pe	riod
	Name		Min	M-A	M-A	M-A	OR			PF					-	BS	BA		1st FG%	7-17	41.2%
13	Taylor Soule			11-18	0-0	2-3	4	3	7	3	5	24	2	0	2	0	1	27	3PT%	1-6	16.7%
33	Elizabeth Kitle			11-14	0-0	3-4	4	3	7	2	10	25	7	2	0	4	1	28	FT%	2-2	100%
5	Georgia Amod			3-9	1-6	2-2	0	0	0	5	3	9	1	0	1	0	0	14	2 nd FG%	10-14	71.4%
22	Cayla King	G		0-4	0-4	0-0	0	2	2	2	0	0	1	1	0	1	0	11	3PT%	1-3	33.3%
23	Kayana Traylo	or G		7-10	3-6	5-5	0	3	3	1	3	22	7	1	1	0	0	24	FT%	4-4	100%
11	D'asia Gregg		22:42	2-5	0-1	0-0	1	4	5	0	0	4	2	5	0	1	0	4	3rd FG%	11-19	57.9%
35	Taylor Geimai	n	09:20	0-0	0-0	0-0	0	1	- 1	0	1	0	1	0	0	0	0	4	3PT%	2-5	40.0%
32	Clara Ford		06:17	0-1	0-0	0-0	2	0	2	1	0	0	0	0	0	0	0	-9	FT%	2-2	100%
10	Charlise Dunn		00:42	0-0	0-0	0-0	0	0	0	0	0	0	0	0	0	0	0	-3	4th FG%	6-11	54.5%
14	Maddie Vejsic	ky	01:46	0-0	0-0	2-2	0	0	0	0	-1	2	0	0	0	0	0	0	3PT%	0-3	0.0%
Tear	n						1	4	5			0		0					FT%	6-8	75%
Tota	ils			34-61	4-17	14-16	12	20	32	14	23	86	21	9	4	6	2	20	GM FG%	34-61	55.7%
					•								Te	chn	ical	Fou	s::N	ONE	3PT%	4-17	23.5%
ligh	Point - 66		Re	cord: 2-		l et l	Pol	hou	nde	En	ule					Blo		ONL			87.5% ounds: 1, 0
			Re	cord: 2-	3P M-A	FT M-A	Rel	boui	nds TOT	Fo	uls FD	ΤP	AS	то	ST	Blo		+/-	Dead		ounds: 1, 0
NO.	Name	ell C	Min	FG	3P								-	-			cks		Dead Shooti	Ball Rebo	ounds: 1, 0
NO. 2	Name Nakyah Terre		Min 22:47	FG M-A 4-7	3P M-A 0-0	M-A 2-2	OR 0	DR	тот	PF 1	FD 2	10	3	3	2	BS 1	cks BA	+/-	Shooti 1 st FG%	ng By Pe	ounds: 1, 0 eriod 50.0%
NO. 2 5	Name Nakyah Terre Claire Wyatt		Min 22:47 24:47	FG M-A 4-7 6-9	3P M-A 0-0 5-7	M-A 2-2 0-0	0 0	DR 5	тот	PF 1 5	FD		3 2	3	2	8S 1 0	cks BA	+/- -18 -10	Shooti 1st FG% 3PT% FT%	ng By Pe 6-12 2-4	ounds: 1, 0 eriod 50.0% 50.0% 100%
NO. 2	Name Nakyah Terre	rds G	Min 22:47 24:47 26:18	FG M-A 4-7	3P M-A 0-0 5-7 1-1	M-A 2-2	0 0 0	DR 5	тот 5	PF 1 5 2	FD 2 2	10 17 4	3 2 5	3 1 5	2 0 1	1 0 0	cks BA 2	+/- -18 -10 -22	Shooti 1st FG% 3PT% FT% 2nd FG%	Ball Rebo ng By Pe 6-12 2-4 2-2 7-11	50.0% 50.0% 50.0% 63.6%
NO. 2 5 11	Name Nakyah Terre Claire Wyatt Jordan Edwar Jenson Edwar	rds C	Min 22:47 24:47 26:18 30:48	FG M-A 4-7 6-9 1-5	3P M-A 0-0 5-7	M-A 2-2 0-0 1-2	0 0	5 1 2	тот 5 1 3	PF 1 5	2 2 1	10 17	3 2	3	2	8S 1 0	2 1 0	+/- -18 -10	Shooti 1st FG% 3PT% FT% 2nd FG% 3PT%	Ball Rebo ng By Pe 6-12 2-4 2-2 7-11 1-4	50.0% 50.0% 50.0% 100% 63.6% 25.0%
NO. 2 5 11	Name Nakyah Terre Claire Wyatt Jordan Edwar	rds G	Min 22:47 24:47 26:18 30:48	FG M-A 4-7 6-9 1-5 4-7	3P M-A 0-0 5-7 1-1 1-2	M-A 2-2 0-0 1-2 0-0	0 0 0 1	5 1 2	5 1 3	PF 1 5 2 4	2 2 1 2	10 17 4 9	3 2 5 0	3 1 5 4	2 0 1	1 0 0 0	2 1 0	+/- -18 -10 -22 -11	Shooti 1st FG% 3PT% FT% 2nd FG% 3PT% FT%	Ball Rebo ng By Pe 6-12 2-4 2-2 7-11 1-4 1-2	50.0% 50.0% 50.0% 100% 63.6% 25.0% 50%
NO. 2 5 11 12 21	Name Nakyah Terre Claire Wyatt Jordan Edwar Jenson Edwar Skyler Curran	rds C rds C	Min 22:47 24:47 26:18 30:48 325:28	FG M-A 4-7 6-9 1-5 4-7 3-9	3P M-A 0-0 5-7 1-1 1-2 0-5	M-A 2-2 0-0 1-2 0-0 1-1	0 0 0 1 0	5 1 2 1 3	5 1 3 1 3	PF 1 5 2 4 5	2 2 1 2 3	10 17 4 9 7	3 2 5 0	3 1 5 4 1	2 0 1 0 0	1 0 0 0	2 1 0 1	+/- -18 -10 -22 -11 -24 -10	Shooti 1st FG% 3PT% FT% 2nd FG% 3PT% FT% 3rd FG%	Ball Rebo 6-12 2-4 2-2 7-11 1-4 1-2 5-14	50.0% 50.0% 50.0% 100% 63.6% 25.0% 50%
NO. 2 5 11 12 21 10	Name Nakyah Terre Claire Wyatt Jordan Edwar Jenson Edwar Skyler Curran Callie Scheier Nevaeh Zaval	rds C rds C	Min 22:47 24:47 26:18 30:48 30:48 25:28 29:56	FG M-A 4-7 6-9 1-5 4-7 3-9 4-5	3P M-A 0-0 5-7 1-1 1-2 0-5 1-1	M-A 2-2 0-0 1-2 0-0 1-1 2-2	0 0 1 0 0 0	5 1 2 1 3 0	5 1 3 1 3 0	PF 1 5 2 4 5 1	2 2 1 2 3	10 17 4 9 7	3 2 5 0 0	3 1 5 4 1 0	2 0 1 0 0	8S 1 0 0 0 1 0	2 1 0 1 0	+/- -18 -10 -22 -11 -24	Dead Shooti 1st FG% 3PT% FT% 2nd FG% 3PT% FT% 3PT% 3PT% 3PT% 3PT%	Ball Rebo ng By Pe 6-12 2-4 2-2 7-11 1-4 1-2 5-14 3-5	50.0% 50.0% 50.0% 100% 63.6% 25.0% 50% 35.7% 60.0%
NO. 2 5 11 12 21 10 3	Name Nakyah Terre Claire Wyatt Jordan Edwar Jenson Edwar Skyler Curran Callie Scheier	rds C rds C rds C	Min 6 22:47 6 24:47 6 26:18 6 30:48 6 25:28 29:56 16:16	FG M-A 4-7 6-9 1-5 4-7 3-9 4-5 1-4	3P M-A 0-0 5-7 1-1 1-2 0-5 1-1 0-1	M-A 2-2 0-0 1-2 0-0 1-1 2-2 0-0	0 0 1 0 0 0 1	5 1 2 1 3 0	5 1 3 1 3 0	PF 1 5 2 4 5 1 2	2 2 1 2 3 1 0	10 17 4 9 7 11 2	3 2 5 0 0 2	3 1 5 4 1 0 0	2 0 1 0 0 1 1	0 0 0 1 0 0 0	2 1 0 1 0 0 1	+/18 -10 -22 -11 -24 -10 -7	Dead Shooti 1st FG% 3PT% FT% 2nd FG% 3PT% FT% 3rd FG% 3PT% FT%	Ball Rebo ng By Pe 6-12 2-4 2-2 7-11 1-4 1-2 5-14 3-5 1-1	50.0% 50.0% 50.0% 100% 63.6% 25.0% 50% 35.7% 60.0%
NO. 2 5 11 12 21 10 3 14	Name Nakyah Terrei Claire Wyatt Jordan Edwar Jenson Edwar Skyler Curran Callie Scheier Nevaeh Zaval Anna Hager	rds C rds C rds C r C	Min 22:47 24:47 26:18 30:48 25:28 29:56 16:16 15:12	FG M-A 4-7 6-9 1-5 4-7 3-9 4-5 1-4 1-2	3P M-A 0-0 5-7 1-1 1-2 0-5 1-1 0-1 0-0	M-A 2-2 0-0 1-2 0-0 1-1 2-2 0-0 1-1	0 0 0 1 0 0 0 1	5 1 2 1 3 0 0	5 1 3 1 3 0 1	PF 1 5 2 4 5 1 2 2	FD 2 2 1 2 3 1 0 2	10 17 4 9 7 11 2 3	3 2 5 0 0 2 0	3 1 5 4 1 0 0	2 0 1 0 0 1 1 1	1 0 0 0 1 0 0 0	2 1 0 1 0 0 1 1	+/18 -10 -22 -11 -24 -10 -7 -4	Dead Shooti 1st FG% 3PT% FT% 2nd FG% 3PT% FT% 3rd FG% 3PT% FT% 4th FG%	Ball Rebo ng By Pe 6-12 2-4 2-2 7-11 1-4 1-2 5-14 3-5 1-1 7-12	50.0% 50.0% 50.0% 100% 63.6% 25.0% 50% 35.7% 60.0% 100% 58.3%
NO. 2 5 11 12 21 10 3 14 1	Name Nakyah Terre Claire Wyatt Jordan Edwar Jenson Edwar Skyler Curran Callie Scheier Nevaeh Zaval Anna Hager Lalmani Simm	rds C rds C n C	Min 22:47 24:47 26:18 30:48 25:28 29:56 16:16 15:12 03:17	FG M-A 4-7 6-9 1-5 4-7 3-9 4-5 1-4 1-2 0-0	3P M-A 0-0 5-7 1-1 1-2 0-5 1-1 0-0 0-0	M-A 2-2 0-0 1-2 0-0 1-1 2-2 0-0 1-1 1-2	0 0 0 1 0 0 0 1 0	5 1 2 1 3 0 0 1 2	TOT 5 1 3 1 3 0 1 1 1 2	PF 1 5 2 4 5 1 2 2 0	2 2 1 2 3 1 0 2	10 17 4 9 7 11 2 3	3 2 5 0 0 2 0 1	3 1 5 4 1 0 0 2	2 0 1 0 0 1 1 1 0	1 0 0 0 1 0 0 0 0	2 1 0 1 0 0 1 1 0	+/18 -10 -22 -11 -24 -10 -7 -4 2	Dead Shooti 1st FG% 3PT% FT% 2nd FG% 3PT% FT% 3rd FG% 3PT% FT% 4th FG% 3PT%	Ball Rebo ng By Pe 6-12 2-4 2-2 7-11 1-4 1-2 5-14 3-5 1-1 7-12 2-4	50.0% 50.0% 50.0% 100% 63.6% 25.0% 50% 35.7% 60.0% 100% 58.3% 50.0%
NO. 2 5 11 12 21 10 3 14 1 22	Name Nakyah Terre Claire Wyatt Jordan Edwar Jenson Edwar Skyler Curran Callie Scheier Nevaeh Zaval Anna Hager Lalmani Simm Shakira Baskt Teegan Pifher	rds C rds C n C	Min 22:47 24:47 26:18 30:48 25:28 29:56 16:16 15:12 03:17 03:17	FG M-A 4-7 6-9 1-5 4-7 3-9 4-5 1-4 1-2 0-0 1-1	3P M-A 0-0 5-7 1-1 1-2 0-5 1-1 0-1 0-0 0-0	M-A 2-2 0-0 1-2 0-0 1-1 2-2 0-0 1-1 1-2 0-0	0R 0 0 1 0 0 0 1 0 0 0 0 0	5 1 2 1 3 0 0 1 2	5 1 3 1 3 0 1 1 1 2 0	PF 1 5 2 4 5 1 2 2 0 0	PD 2 2 1 2 3 1 0 2 1 0	10 17 4 9 7 11 2 3 1	3 2 5 0 0 2 0 1	3 1 5 4 1 0 0 2 0	2 0 1 0 0 1 1 0 0 0	BS 1 0 0 0 1 0 0 0 0 0 0 0 0 0 0	2 1 0 1 0 0 1 1 0 0	+/18 -10 -22 -11 -24 -10 -7 -4 2	Dead Shooti 1st FG% 3PT% FT% 2nd FG% 3PT% FT% 3rd FG% 3PT% 4th FG% 3PT% FT%	Ball Rebo ng By Pe 6-12 2-4 2-2 7-11 1-4 1-2 5-14 3-5 1-1 7-12 2-4 4-5	50.0% 50.0% 50.0% 100% 63.6% 25.0% 50% 35.7% 100% 50.0% 80%
NO. 2 5 11 12 21 10 3 14 1 22 30	Name Nakyah Terre Claire Wyatt Jordan Edwar Jenson Edwar Skyler Curran Callie Scheier Nevaeh Zaval Anna Hager Lalmani Simm Shakira Baske Teegan Pither	rds C rds C n C	Min 22:47 24:47 26:18 30:48 25:28 29:56 16:16 15:12 03:17 03:17	FG M-A 4-7 6-9 1-5 4-7 3-9 4-5 1-4 1-2 0-0 1-1	3P M-A 0-0 5-7 1-1 1-2 0-5 1-1 0-1 0-0 0-0	M-A 2-2 0-0 1-2 0-0 1-1 2-2 0-0 1-1 1-2 0-0	0R 0 0 1 0 0 0 0 1 0 0 0 0 0 0 0 0 0 0 0	5 1 2 1 3 0 0 1 2 0 0	5 1 3 1 3 0 1 1 2 0 0	PF 1 5 2 4 5 1 2 2 0 0	2 2 1 2 3 1 0 2 1 0 0	10 17 4 9 7 11 2 3 1 2	3 2 5 0 0 2 0 1	3 1 5 4 1 0 0 2 0 1 0	2 0 1 0 0 1 1 0 0 0	BS 1 0 0 0 1 0 0 0 0 0 0 0 0 0 0	2 1 0 1 0 0 1 1 0 0	+/18 -10 -22 -11 -24 -10 -7 -4 2	Dead Shooti 1st FG% 3PT% FT% 2nd FG% 3PT% FT% 3rd FG% 3PT% FT% 4th FG% 3PT%	Ball Rebo ng By Pe 6-12 2-4 2-2 7-11 1-4 1-2 5-14 3-5 1-1 7-12 2-4 4-5 25-49	50.0% 50.0% 50.0% 100% 63.6% 25.0% 50% 35.7% 60.0% 58.3% 50.0% 50.0% 50.0%
NO. 2 5 11 12 21 10 3 14 1 22 30 Tear	Name Nakyah Terre Claire Wyatt Jordan Edwar Jenson Edwar Skyler Curran Callie Scheier Nevaeh Zaval Anna Hager Lalmani Simm Shakira Baske Teegan Pither	rds C rds C n C	Min 22:47 24:47 26:18 30:48 25:28 29:56 16:16 15:12 03:17 03:17	FG M-A 4-7 6-9 1-5 4-7 3-9 4-5 1-4 1-2 0-0 1-1 0-0	3P M-A 0-0 5-7 1-1 1-2 0-5 1-1 0-1 0-0 0-0 0-0	M-A 2-2 0-0 1-2 0-0 1-1 2-2 0-0 1-1 1-2 0-0 0-0	0R 0 0 1 0 0 0 0 1 0 0 0 0 0 0 0 0 0 0 0	5 1 2 1 3 0 0 1 2 0 0 0 0 0	TOT 5 1 3 1 3 0 1 1 2 0 0 3	PF 1 5 2 4 5 1 2 2 0 0 1	2 2 1 2 3 1 0 2 1 0 0	10 17 4 9 7 11 2 3 1 2 0	3 2 5 0 0 2 0 0 1 0 0	3 1 5 4 1 0 0 2 0 1 0 0	2 0 1 0 0 1 1 0 0 0 0 0 0	BS 1 0 0 0 0 1 1 0 0 0 0 0 0 0 0 0 0 0 0	2 1 0 1 0 0 1 1 0 0 0 0	+/18 -10 -22 -11 -24 -10 -7 -4 2 2 2	Dead Shooti 1st FG% 3PT% FT% 2nd FG% 3PT% 5T% 4st FG% 3PT% FT% 4st FG% 3PT% FT% GM FG%	Ball Rebo ng By Pe 6-12 2-4 2-2 7-11 1-4 1-2 5-14 3-5 1-1 7-12 2-4 4-5	50.0% 50.0% 50.0% 100% 63.6% 25.0% 50% 60.0% 100% 58.3% 50.0% 80%
NO. 2 5 11 12 21 10 3 14 1 22 30 Tear	Name Nakyah Terre Claire Wyatt Jordan Edwar Jenson Edwar Skyler Curran Callie Scheier Nevaeh Zaval Anna Hager Lalmani Simm Shakira Baske Teegan Pither	rds C rds C n C	Min 22:47 24:47 26:18 30:48 25:28 29:56 16:16 15:12 03:17 03:17	FG M-A 4-7 6-9 1-5 4-7 3-9 4-5 1-4 1-2 0-0 1-1 0-0	3P M-A 0-0 5-7 1-1 1-2 0-5 1-1 0-1 0-0 0-0 0-0	M-A 2-2 0-0 1-2 0-0 1-1 2-2 0-0 1-1 1-2 0-0 0-0	0R 0 0 1 0 0 0 0 1 0 0 0 0 0 0 0 0 0 0 0	5 1 2 1 3 0 0 1 2 0 0 0 0 0	TOT 5 1 3 1 3 0 1 1 2 0 0 3	PF 1 5 2 4 5 1 2 2 0 0 1	2 2 1 2 3 1 0 2 1 0 0	10 17 4 9 7 11 2 3 1 2 0	3 2 5 0 0 2 0 0 1 0 0	3 1 5 4 1 0 0 2 0 1 0 0	2 0 1 0 0 1 1 0 0 0 0 0 0	BS 1 0 0 0 0 1 1 0 0 0 0 0 0 0 0 0 0 0 0	2 1 0 1 0 0 1 1 0 0 0 0	+/18 -10 -22 -11 -24 -10 -7 -4 2 2	Dead Shooti 1st FG% 3PT% FT% 2nd FG% 3PT% FT% 3rd FG% 3PT% FT% 4sth FG% 3PT% FT% GM FG% 3PT% FT% FT%	8all Rebx ng By Pe 6-12 2-4 2-2 7-11 1-4 1-2 5-14 3-5 1-1 7-12 2-4 4-5 25-49 8-17 8-10	50.0% 50.0% 50.0% 100% 63.6% 25.0% 50% 35.7% 60.0% 100% 58.3% 50.0% 80% 47.1%
NO. 2 5 11 12 21 10 3 14 1 22 30 Tear	Name Nakyah Terre Claire Wyatt Jordan Edwar Jenson Edwar Skyler Curran Callie Scheier Nevaeh Zaval Anna Hager Lalmani Simm Shakira Baske Teegan Pither	rds C rds C n C	Min 22:47 24:47 26:18 30:48 25:28 29:56 16:16 15:12 03:17 03:17	FG M-A 4-7 6-9 1-5 4-7 3-9 4-5 1-4 1-2 0-0 1-1 0-0	3P M-A 0-0 5-7 1-1 1-2 0-5 1-1 0-1 0-0 0-0 0-0 0-0	M-A 2-2 0-0 1-2 0-0 1-1 2-2 0-0 1-1 1-2 0-0 0-0	OR 0 0 1 0 0 0 0 0 3 5	5 1 2 1 3 0 0 1 2 0 0 0 0	5 1 3 1 3 0 1 1 2 0 0 0 3 20	PF 1 5 2 4 5 1 2 2 0 0 1 1 23	2 2 1 2 3 1 0 2 1 0 0	10 17 4 9 7 11 2 3 1 2 0	3 2 5 0 0 0 2 0 0 1 0 0 0 T6	3 1 5 4 1 0 0 2 0 1 0 0	2 0 1 0 0 1 1 1 0 0 0 0 0	85 1 0 0 0 0 1 1 0 0 0 0 0 0 0 0 0 0 0 0 Foul	2 1 0 1 0 0 1 1 0 0 0 0	+/18 -10 -22 -11 -24 -10 -7 -4 2 2 2	Dead Shooti 1st FG% 3PT% FT% 2nd FG% 3PT% FT% 3rd FG% 3PT% FT% 4sth FG% 3PT% FT% GM FG% 3PT% FT% FT%	8all Rebx ng By Pe 6-12 2-4 2-2 7-11 1-4 1-2 5-14 3-5 1-1 7-12 2-4 4-5 25-49 8-17 8-10	sounds: 1, 0 50.0% 50.0% 100% 63.6% 25.0% 50% 35.7% 60.0% 50.0% 50.0% 50.0% 40.0% 50.0% 80% 50.0% 80% 50.0% 80% 80% 80% 80% 80% 80% 80% 8
NO. 2 5 11 12 21 10 3 14 1 22 30 Tear	Name Nakyah Terre Claire Wyatt Jordan Edwar Jenson Edwar Skyler Curran Callie Scheier Nevaeh Zaval Anna Hager Lalmani Simm Shakira Baske Teegan Pither	ords Conditions Condit	Min 22:47 24:47 3 26:18 3 30:48 3 25:28 29:56 16:12 03:17 03:17 01:54	FG M-A 4-7 6-9 1-5 4-7 3-9 4-5 1-4 1-2 0-0 1-1 0-0	3P M-A 0-0 5-7 1-1 1-2 0-5 1-1 0-1 0-0 0-0 0-0 0-0 0-0	M-A 2-2 0-0 1-2 0-0 1-1 2-2 0-0 1-1 1-2 0-0 0-0 8-10	0R 0 0 1 0 0 0 0 0 0 3 5	5 1 2 1 3 0 0 1 2 0 0 0 1 5 1 7 7 7 8 7 9 9 9 9 9 9 9 9 9 9 9 9 9 9 9	TOT 5 1 3 1 3 0 1 1 1 2 0 0 0 3 20	PF 1 5 2 4 5 1 2 2 0 0 1 1 23	2 2 1 2 3 1 0 2 1 0 0	10 17 4 9 7 11 2 3 1 2 0 0	3 2 5 0 0 2 0 0 1 0 0 Te	3 1 5 4 1 0 0 2 0 1 0 0 1 0	2 0 1 0 0 1 1 1 0 0 0 0 0 0 0	85 1 0 0 0 0 1 0 0 0 0 0 0 0 0 0 0 Foul	2 1 0 1 0 0 1 1 0 0 0 0	+/18 -10 -22 -11 -24 -10 -7 -4 2 2 2	Dead Shooti 1st FG% 3PT% FT% 2nd FG% 3PT% FT% 3rd FG% 3PT% FT% 4sth FG% 3PT% FT% GM FG% 3PT% FT% FT%	8all Rebx ng By Pe 6-12 2-4 2-2 7-11 1-4 1-2 5-14 3-5 1-1 7-12 2-4 4-5 25-49 8-17 8-10	sounds: 1, 0 50.0% 50.0% 100% 63.6% 25.0% 50% 35.7% 60.0% 50.0% 50.0% 50.0% 40.0% 50.0% 80% 50.0% 80% 50.0% 80% 80% 80% 80% 80% 80% 80% 8
NO. 2 5 11 12 21 10 3 14 1 22 30 Tear	Name Nakyah Terre Claire Wyat Jordan Edwar Jenson Edwa Skyler Curran Callie Scheier Newaeh Zaval Anna Hager Lalmani Simm Shakira Baske Teegan Pither Is	rds C rds C rds C 	Min 22:47 24:47 3 26:18 3 30:48 3 25:28 29:56 16:12 03:17 03:17 01:54	FG M-A 4-7 6-9 1-5 4-7 3-9 4-5 1-4 1-2 0-0 1-1 0-0	3P M-A 0-0 5-7 1-1 1-2 0-5 1-1 0-1 0-0 0-0 0-0 0-0	M-A 2-2 0-0 1-2 0-0 1-1 2-2 0-0 1-1 1-2 0-0 0-0 8-10	0R 0 0 1 0 0 0 0 0 0 0 3 5	5 1 2 1 3 0 0 1 2 0 0 0 0	5 1 3 1 3 0 1 1 2 0 0 0 3 20	PF 1 5 2 4 5 1 2 2 0 0 1 1 23	2 2 1 2 3 1 0 2 1 0 0 0 Peri	10 17 4 9 7 11 2 3 1 2 0 0 66	3 2 5 0 0 0 2 0 0 1 1 0 0 13 Tee	3 1 5 4 1 0 0 2 0 1 0 0 1 7 echn	2 0 1 0 0 1 1 1 0 0 0 0 0 0 5	85 1 0 0 0 0 1 0 0 0 0 0 0 0 0 0 0 0 0 0 0	2 1 0 1 0 0 1 1 0 0 0 0	+/18 -10 -22 -11 -24 -10 -7 -4 2 2 2	Dead Shooti 1st FG% 3PT% FT% 2nd FG% 3PT% FT% 3rd FG% 3PT% FT% 4sth FG% 3PT% FT% GM FG% 3PT% FT% FT%	8all Rebx ng By Pe 6-12 2-4 2-2 7-11 1-4 1-2 5-14 3-5 1-1 7-12 2-4 4-5 25-49 8-17 8-10	sounds: 1, 0 50.0% 50.0% 100% 63.6% 25.0% 50% 35.7% 60.0% 50.0% 50.0% 50.0% 40.0% 50.0% 80% 50.0% 80% 50.0% 80% 80% 80% 80% 80% 80% 80% 8
NO. 2 5 11 12 21 10 3 14 1 22 30 Tear Tota	Name Nakyah Terre Nakyah Terre Claire Wyatt Jordan Edwar Jerson Edwar Jerson Edwar Skyler Curran Callie Scheise Nevaeh Zaval Anna Hager Lalmani Simm Shakira Baska Teegan Pither n Is	rds C rds C rds C 	Min 3 22:47 3 24:47 3 26:18 3 30:48 3 25:28 29:56 16:16 15:12 03:17 01:54 HPU 2 (1 st 8:	FG M-A 4-7 6-9 1-5 4-7 3-9 4-5 1-4 1-2 0-0 1-1 0-0	3P M-A 0-0 5-7 1-1 1-2 0-5 1-1 0-0 0-0 0-0 0-0 0-0	M-A 2-2 0-0 1-2 0-0 1-1 2-2 0-0 1-1 1-2 0-0 0-0 8-10 8-10	0R 0 0 1 0 0 0 1 0 0 0 0 3 5	5 1 2 1 3 0 0 1 2 0 0 0 1 5 1 7 7 7 7 7 7 7 7 7 7 7 7 7 7 7 7 7	TOT 5 1 3 1 3 0 1 1 1 2 0 0 0 3 20 HPU 8	PF 1 5 2 4 5 1 2 2 0 0 1 1 23	2 2 1 2 3 1 0 2 1 0 0	10 17 4 9 7 11 2 3 1 2 0 0	3 2 5 0 0 2 0 0 1 0 0 Te	3 1 5 4 1 0 0 2 0 1 0 0 1 0	2 0 1 0 0 1 1 1 0 0 0 0 0 0 0	85 1 0 0 0 0 1 0 0 0 0 0 0 0 0 0 0 Foul	2 1 0 1 0 0 1 1 0 0 0 0	+/18 -10 -22 -11 -24 -10 -7 -4 2 2 2	Dead Shooti 1st FG% 3PT% FT% 2nd FG% 3PT% FT% 3rd FG% 3PT% FT% 4sth FG% 3PT% FT% GM FG% 3PT% FT% FT%	8all Rebx ng By Pe 6-12 2-4 2-2 7-11 1-4 1-2 5-14 3-5 1-1 7-12 2-4 4-5 25-49 8-17 8-10	sounds: 1, 0 50.0% 50.0% 100% 63.6% 25.0% 50% 35.7% 60.0% 50.0% 50.0% 50.0% 40.0% 50.0% 80% 50.0% 80% 50.0% 80% 80% 80% 80% 80% 80% 80% 8
NO. 2 5 11 12 21 10 3 14 1 22 30 Team Tota	Name Nakyah Terre Nakyah Terre Claire Wyatt Jordan Edwar Joreson Edwar Joreson Edwar Skyler Curran Callie Scheier Nevaeh Zaval Anna Hager Lalman iSimn Teegan Pither Is Is	rds C rds C rds C 	Min 3 22:47 3 24:47 3 26:18 3 30:48 3 25:28 29:56 16:16 15:12 03:17 01:54 HPU 2 (1 st 8:	FG M-A 4-7 6-9 1-5 4-7 4-7 3-9 4-5 1-4 1-2 0-0 1-1 0-0	3P M-A 0-0 5-7 1-1 1-2 0-5 1-1 0-0 0-0 0-0 0-0 0-0	M-A 2-2 0-0 1-2 0-0 1-1 2-2 0-0 1-1 1-2 0-0 0-0 8-10 from	0R 0 0 1 0 0 0 1 0 0 0 0 3 5	5 1 2 1 3 0 0 1 2 0 0 0 15 15 VT 23 58	5 1 3 1 3 0 1 1 2 0 0 0 3 20 HPU 8 26	PF 1 5 2 4 5 1 2 2 0 0 1 1 23	2 2 1 2 3 1 0 2 1 0 0 0 Peri	10 17 4 9 7 11 2 3 1 2 0 0 66	3 2 5 0 0 0 2 0 0 1 1 0 0 13 Tee	3 1 5 4 1 0 0 2 0 1 0 0 1 7 echn	2 0 1 0 0 1 1 1 0 0 0 0 0 0 5	85 1 0 0 0 0 1 0 0 0 0 0 0 0 0 0 0 0 0 0 0	2 1 0 1 0 0 1 1 0 0 0 0	+/18 -10 -22 -11 -24 -10 -7 -4 2 2 2	Dead Shooti 1st FG% 3PT% FT% 2nd FG% 3PT% FT% 3rd FG% 3PT% FT% 4sth FG% 3PT% FT% GM FG% 3PT% FT% FT%	8all Rebx ng By Pe 6-12 2-4 2-2 7-11 1-4 1-2 5-14 3-5 1-1 7-12 2-4 4-5 25-49 8-17 8-10	sunds: 1, 0 50.0% 50.0% 100% 63.6% 25.0% 50.0% 35.7% 60.0% 50.0% 50.0% 51.0% 47.1% 80.0%



LIVESTATS



GAME ONE

45



CASSELL COLISEUM • BLACKSBURG, VA • NOV. 7, 2022 • ATTENDANCE: 2,104

BLACKSBURG - Cayla King sets a program record with nine made three's on the way to a 101-45 win against the Mount St. Mary's Mountaineers at home Monday.

The Hokies (1-0) had five players score in double figures, led by King, who had 33 points. Elizabeth Kitley tacked on 18 points, nine rebounds and six blocks and Taylor Soule chipped in as well with 14 points and four steals. Soule pulled down four offensive rebounds to lead an offense that racked up

Soule pulled down four offensive rebounds to lead an offense that racked up second chance opportunities for Virginia Tech, grabbing 13 boards and turning them into 19 second chance points.

Virginia Tech's defense held Mount St. Mary's to only 26.8 percent shooting from the field, including 24.2 percent from beyond the arc. The Hokies also limited Isabella Hunt to 3-of-12 shooting and six points in the game.

How It Happened

After jumping out to a 3-2 advantage, Virginia Tech went on a 20-0 run with 6:51 left in the first quarter, culminating in a three from King, to increase its lead to 23-2. The Hokies then lost some of that lead, but still entered the quarter break with a 23-5 advantage. Virginia Tech relied on its three-point shooting in the period, knocking down four shots to account for 12 of its 23 points. Virginia Tech kept its first quarter lead intact before going on a 12-0 run starting at the 8:12 mark in the second period, highlighted by a three from Georgia Amoore, to increase its lead to 37-10. The Mountaineers cut into that lead, but the Hokies still enjoyed a 43-19 advantage heading into halftime. Virginia Tech forced six Mount St. Mary's turnovers in the period and turned them into eight points.

Following intermission, Virginia Tech continued to expand its advantage, pushing it to 54-29 before going on a 12-0 run, punctuated by a basket from Kayana Traylor, to expand its lead further to 66-29 with 2:01 to go in the third. Before the conclusion of the third period, the Mountaineers had cut into that lead somewhat, but the Hokies still entered the fourth quarter with a 68-37 edge. Virginia Tech took advantage of six Mount St. Mary's turnovers in the quarter, scoring eight points off of takeaways.

Virginia Tech kept widening that lead, expanding it to 84-42 before going on a 17-0 run, finished off by Charlise Dunn's three, to grow the lead to 101-42 with 1:20 to go in the contest. The Mountaineers narrowed the margin somewhat before the game was over, but the Hokies still cruised the rest of the way for the 101-45 win. Virginia Tech fired away from deep in the quarter, knocking down six shots to account for 18 of its 33 points.

Game Notes

- » The Hokies made half of their attempts from three point range, knocking down 14 of 28 shots.
- » The Hokies held the Mountaineers to only 26.8 percent shooting from the field.
- » The Hokies never trailed after taking a 23-5 first quarter lead.
- » Virginia Tech tallied 21 total assists in the game.
- » Cayla King was deadly from behind the three point line, knocking down nine treys.
- » Five Virginia Tech players scored 10 or more points.
- » The Hokies turned 24 turnovers into 34 points on the offensive end.
- » Virginia Tech had a 45-23 edge on the boards in the win.
- » The Virginia Tech defense forced 24 turnovers.
- » The Hokies were active in affecting shots on the defensive end, tallying seven blocks as a team.
- » Virginia Tech cleaned up on the offensive glass, collecting 13 offensive boards in the game.
- » Cayla King led the Hokies with a game-high 33 points.
- » Virginia Tech got a game-high nine rebounds from Elizabeth Kitley.



BUCKNELL

Ш

CAME TWO

NO. 13 VIRGINIA TECH

CASSELL COLISEUM • BLACKSBURG, VA • NOV. 11, 2022 • ATTENDANCE: 2,268 BLACKSBURG • Elizabeth Kitley notched a double-double with 22 points and 13 rebounds to help the Virginia Tech women's basketball team defeat the Bucknell Bison 67-41 at home Friday.

In addition to Kitley's strong showing, the Hokies (2-0) were led by Cayla King, who had eight points and two steals, and by Georgia Amoore, who added 11 points and four assists.

Virginia Tech collected 37 rebounds in Friday's game compared to Bucknell's 28, led by Kitley's 13 boards. The Hokies also put in work on the offensive glass, turning 16 rebounds into 17 second chance points.

Virginia Tech forced 20 Bucknell turnovers while committing just seven themselves in Friday's game. The Hokies turned those takeaways into 23 points on the offensive end of the floor. King's two steals led the way for Virginia Tech.

How It Happened

Virginia Tech started out the scoring by going on a 6-0 run, culminating in a bucket from Kitley, to take an early lead with 8:21 left in the first quarter. The Hokies then lost some of that lead, but still entered the quarter break with a 13-11 advantage. Virginia Tech relied on its three-point shooting in the period, knocking down two shots to account for six of its 13 points.

Virginia Tech kept its first quarter lead intact before going on a 6-0 run starting at the 3:11 mark in the second period, highlighted by a bucket from Kayana Traylor, to increase its lead to 28-21. The Hokies proceeded to tack on one point to that lead and enjoyed a 31-23 advantage heading into halftime. Virginia Tech saw non-starters score five of its 18 total points off the bench in the quarter.

Virginia Tech continued to preserve its halftime lead before going on a 9-0 run, punctuated by a basket from Kitley, to expand its lead further to 40-26 with 4:51 to go in the third. Before the conclusion of the third period, the Bison had cut into that lead somewhat, but the Hokies still entered the fourth quarter with a 46-33 edge. Virginia Tech turned five offensive rebounds into six second chance points on the way to scoring 15 total points in the quarter.

Virginia Tech kept its lead intact before going on an 11-0 run to grow the lead to 57-35 with 5:09 to go in the contest. The Hokies kept expanding the margin and coasted the rest of the way for the 67-41 win. Virginia Tech took advantage of seven Bucknell turnovers in the quarter, scoring 10 points off of those takeaways.

- » Elizabeth Kitley notched an impressive double-double for the Hokies with 22 points and 13 rebounds.
- » The Hokies never trailed after taking a 13-11 first quarter lead.
- » The Hokies forced 20 Bucknell turnovers while committing only seven on the other end.
- » Virginia Tech had a 37-28 edge on the boards in the win.
- » The Virginia Tech defense forced 20 turnovers.
- » Virginia Tech cleaned up on the offensive glass, collecting 16 offensive boards in the game
- » Elizabeth Kitley led the Hokies with a game-high 22 points.
- » Virginia Tech got a game-high 13 rebounds from Elizabeth Kitley.

2022-23 GAME RECAPS

GAME THREE



KENTUCKY

74

GAME FOUR

NO. 11 VIRGINIA TECH

92

BAHA MAR CONVENTION CENTER • NASSAU, BAHAMAS • NOV. 21, 2022

NASSAU, BAHAMAS - Elizabeth Kitley secured a double-double with 25 points and 13 rebounds to help the Virginia Tech women's basketball team beat the Kentucky Wildcats 82-74 at Baha Mar Convention Center Monday.

The Hokies (4-0) had four players score in double figures, led by Kitley, who notched a double-double with 25 points and 13 rebounds. Ashley Owusu tacked on 16 points and six rebounds and Taylor Soule chipped in as well with 15 points and seven rebounds.

Led by Soule's five offensive rebounds, Virginia Tech did a great job crashing the offensive glass, pulling down 13 boards that resulted in 19 second chance points.

The Virginia Tech defense caused its share of mistakes in Monday's game, forcing 18 Kentucky turnovers. Those takeaways turned into 14 points on the other end of the floor. Kitley's one steal led the way individually for the Hokies.

How It Happened

After jumping out to a 13-6 advantage, Virginia Tech went on a 9-0 run with 3:04 left in the first quarter, culminating in a three from Cayla King, to increase its lead to 22-6. The Hokies then added five points to that lead by the end of the period and entered the quarter break with a 29-8 advantage. Virginia Tech relied on its three-point shooting in the period, knocking down four shots to account for 12 of its 29 points.

Virginia Tech kept its first quarter lead intact before going on a 7-0 run starting at the 6:47 mark in the second period to increase its lead to 42-14. The Wildcats cut into that lead, but the Hokies still enjoyed a 44-23 advantage heading into halftime. Virginia Tech dominated in the paint, scoring eight of its 15 points close to the basket.

After intermission, Virginia Tech held on to its advantage and owned a 67-49 lead heading into the fourth quarter. Virginia Tech played well near the basket, scoring 14 of its 23 points in the paint.

The Hokies then held on for the victory in the fourth quarter. Virginia Tech took advantage of its opportunities in the post, scoring eight of its 15 points in the paint.

Game Notes

- » Elizabeth Kitley notched an impressive double-double for the Hokies with 25 points and 13 rebounds.
- » The Hokies never trailed after taking a 29-8 first quarter lead.
- » Virginia Tech recorded 17 total assists in the game.
- » Virginia Tech had a 43-32 edge on the boards in the win.
- » The Virginia Tech defense forced 18 turnovers.
- » Virginia Tech cleaned up on the offensive glass, collecting 13 offensive boards in the game.
- » Elizabeth Kitley led the Hokies with a game-high 25 points.
- » Virginia Tech got a game-high 13 rebounds from Elizabeth Kitley.



USC UPSTATE 24 NO. 13 VIRGINIA TECH 7

CASSELL COLISEUM • BLACKSBURG, VA • NOV. 14, 2022 • ATTENDANCE: 1,486

BLACKSBURG - The Virginia Tech women's basketball team held South Carolina Upstate to just 7.7 percent from 3-point range in a 1-for-13 shooting performance on the way to a 79-24 victory against the Spartans at home Monday.

The Hokies (3-0) had five players score in double figures, led by Kayana Traylor, who had 17 points and three steals. Elizabeth Kitley tacked on a double-double with 13 points and 10 rebounds and Georgia Amoore helped out with 11 points, four assists and three steals.

Taylor Soule pulled down four offensive rebounds to pace an offense that racked up second chance opportunities for Virginia Tech, grabbing 15 boards and turning them into 19 second chance points.

Virginia Tech did a great job disrupting South Carolina Upstate shots in the contest, coming away with five blocks. Kitley's two rejections led the way individually for the Hokies.

How It Happened

After jumping out to a 6-2 advantage, Virginia Tech went on a 10-0 run with 5:55 left in the first quarter, culminating in a bucket from Kitley, to increase its lead to 16-2. The Hokies then added one point to that lead by the end of the period and entered the quarter break with a 20-5 advantage. Virginia Tech got a great contribution from its bench in the period, as non-starters accounted for seven of its 20 total points. Virginia Tech kept its first quarter lead intact before going on an 11-0 run starting at the 7:35 mark in the second period to increase its lead to 31-5. The Hokies proceeded to tack on one point to that lead and enjoyed a 36-9 advantage heading into halftime. Virginia Tech dominated in the paint, scoring eight of its 16 points close to the basket.

Following intermission, Virginia Tech continued to expand its advantage, pushing it to 41-11 before going on a 23-0 run, punctuated by a basket from Traylor, to expand its lead further to 64-11 with 1:44 to go in the third. Before the conclusion of the third period, the Spartans had cut into that lead somewhat, but the Hokies still entered the fourth quarter with a 64-15 edge. Virginia Tech knocked down four three-pointers in the quarter to score 12 of its 28 total points.

Virginia Tech kept widening that lead, expanding it to 69-17 before going on a 6-0 run, finished off by Soule's jumper, to grow the lead to 75-17 with 6:48 to go in the contest. The Spartans narrowed the margin somewhat before the game was over, but the Hokies still cruised the rest of the way for the 79-24 win. Virginia Tech took advantage of six South Carolina Upstate turnovers in the quarter, scoring four points off of those takeaways.

- » Elizabeth Kitley notched a double-double for the Hokies with 13 points and 10 rebounds
- » The Hokies held the Spartans to only 20.9 percent shooting from the field.
- » The Hokies never trailed after taking a 20-5 first quarter lead.
- » Virginia Tech had a stellar day defensively, holding South Carolina Upstate to 8 percent from beyond the arc on 13 attempts.
- » The Virginia Tech bench came alive by adding 26 points to its scoring output.
- » Five Virginia Tech players scored 10 or more points.
- » The Hokies forced 26 South Carolina Upstate turnovers while committing only nine on the other end.
- » Virginia Tech had a 45-31 edge on the boards in the win.
- » The Virginia Tech defense forced 26 turnovers.
- » The Hokies were active in affecting shots on the defensive end, tallying five blocks as a team.
- » Virginia Tech cleaned up on the offensive glass, collecting 15 offensive boards in the game.
- » Kayana Traylor led the Hokies with a game-high 17 points.
- » Virginia Tech got a team-high 10 rebounds from Elizabeth Kitley.

2022-23 GAME RECAPS

GAME FIVE



NO. 11 VIRGINIA TECH 73 MISSOURI 57

BAHA MAR CONVENTION CENTER • NASSAU, BAHAMAS • NOV. 21, 2022

NASSAU, BAHAMAS - The Virginia Tech women's basketball team got a 26-point showing from the bench on the way to a 73-57 victory against the Missouri Tigers at Baha Mar Convention Center Wednesday.

The Hokies (5-0) had three players score in double figures, led by Kayana Traylor, who had 18 points, six rebounds and four assists. Elizabeth Kitley tacked on a double-double with 17 points and 10 rebounds and Georgia Amoore chipped in as well with 15 points and six assists.

Virginia Tech collected 36 rebounds in Wednesday's game compared to Missouri's 24, led by Kitley's 10 boards. The Hokies also put in work on the offensive glass, turning 11 rebounds into 15 second chance points.

The Virginia Tech defense held Missouri shooters to just 37.5 percent from the field. The Tigers did not get many second opportunities on the offensive end, as they grabbed only six offensive rebounds and scored five second chance points while Virginia Tech pulled down 25 defensive rebounds.

How It Happened

After falling behind 3-0, Virginia Tech went on a 5-0 run with 8:53 left in the first quarter, culminating in a three from Amoore, to take a 5-3 lead. The Hokies then surrendered that lead and entered the second quarter down 14-11.

Missouri kept adding to that lead, building an 18-14 advantage before Virginia Tech went on a 5-0 run to take a 19-18 lead. The Tigers then came roaring back to take a 28-26 lead heading into halftime.

Virginia Tech came out of halftime on fire, going on a 7-0 run, punctuated by a three from Cayla King, to grab a 33-28 lead with 7:06 to go in the third. Before the third period was over, the Hokies added seven points to that lead and entered the fourth quarter with a 49-37 edge. Virginia Tech's bench made the most of its minutes in the period, as non-starters totaled 12 of the team's 23 third-quarter points.

Virginia Tech kept its lead intact before going on a 7-0 run, finished off by Amoore's jumper, to grow the lead to 61-44 with 4:38 to go in the contest. The Tigers narrowed the margin somewhat before the game was over, but the Hokies still cruised the rest of the way for the 73-57 win. Virginia Tech pulled down two offensive rebounds to score five second chance points out of 24 total in the period

Game Notes

- » Elizabeth Kitley notched a double-double for the Hokies with 17 points and 10 rebounds.
- » The Hokies held the Tigers to only 37.5 percent shooting from the field.
- » Virginia Tech never trailed in the second half on its way to victory.
- » Virginia Tech recorded 15 total assists in the game.
- » The Virginia Tech bench made an impact by scoring 26 points to its scoring output.
- » Virginia Tech had a 36-24 edge on the boards in the win.
- » Virginia Tech cleaned up on the offensive glass, collecting 11 offensive boards in the game.
- » Kayana Traylor led the Hokies with 18 points.
- » Virginia Tech got a game-high 10 rebounds from Elizabeth Kitley.

GAME STX



LONGWOOD

- 01

NO. 11 VIRGINIA TECH

CASSELL COLISEUM • BLACKSBURG, VA • NOV. 27, 2022 • ATTENDANCE: 1,913

BLACKSBURG - Elizabeth Kitley and Kayana Traylor both recorded double-doubles to help lead the Virginia Tech women's basketball team over the Longwood Lancers 89-28 at home Sunday.

The Hokies (6-0) had three players score in double figures, led by Kitley, who notched a double-double with 23 points and 14 rebounds. Ashley Owusu tacked on 21 points and Traylor helped out with a double-double off the bench with 11 points and 10 rebounds.

The Virginia Tech offense was very productive from deep, pouring in 10 threes on 28 attempts. Owusu was the most prolific shooter for the Hokies, draining four treys in the contest, a career-high.

Virginia Tech's defense held Longwood to only 16.7 percent shooting from beyond the arc and 16.7 percent from the field.

How It Happened

After playing to a 2-2 tie early in the game, Virginia Tech went on a 12-0 run with 6:20 left in the first quarter to take a 14-2 lead. The Hokies then added four points to that lead by the end of the period and entered the quarter break with a 20-4 advantage. Virginia Tech capitalized on five Longwood turnovers in the period, turning them into 12 points on the other end of the floor.

Virginia Tech kept its first quarter lead intact before going on a 21-0 run starting at the 7:30 mark in the second period, highlighted by a bucket from Charlise Dunn, to increase its lead to 41-7. The Lancers cut into that lead, but the Hokies still enjoyed a 41-10 advantage heading into halftime. Virginia Tech saw non-starters score six of its 21 total points off the bench in the guarter.

Virginia Tech continued to preserve its halftime lead before going on a 13-0 run to expand its lead further to 62-21 with 51 seconds to go in the third, a score which remained until the end of the third quarter. Virginia Tech knocked down three three-pointers in the quarter to score nine of its 21 total points.

Virginia Tech kept widening that lead, expanding it to 77-26 before going on a 10-0 run to grow the lead to 87-26 with 1:39 to go in the contest. The Hokies held onto that lead for the rest of the game for the 89-28 win. Virginia Tech got a boost from its bench in the period, with non-starters scoring nine of its 27 total points.

- » Virginia Tech got double-doubles from both Elizabeth Kitley and Kayana Traylor.
- » Virginia Tech found success from beyond the arc, knocking down 10 treys in the game.
- » The Hokies put together a stellar defensive performance, holding the Lancers to only 16.7 percent shooting from the field.
- » The Hokies never trailed after taking a 20-4 first quarter lead.
- » Virginia Tech tallied 18 total assists in the game.
- » Virginia Tech had a stellar day defensively, holding Longwood to 17 percent from three point land on 18 attempts.
- » Virginia Tech had a 55-30 edge on the boards in the win.
- » The Virginia Tech defense forced 17 turnovers.
- » The Hokies were active in affecting shots on the defensive end, recording seven blocks as a team.
- » Virginia Tech cleaned up on the offensive glass, collecting 14 offensive boards in the game.
- » Elizabeth Kitley had a game-high 23 points and Ashley Owusu added 21.
- » Elizabeth Kitley nabbed a game-high 14 rebounds to lead Virginia Tech and Kayana Traylor contributed 10.



NEBRASKA 54

NO. 9 VIRGINIA TECH

CASSELL COLISEUM • BLACKSBURG, VA • DEC. 1, 2022 • ATTENDANCE: 2,651

BLACKSBURG - Georgia Amoore showed out with a triple-double with 24 points, 10 rebounds and 11 assists to lead the Virginia Tech women's basketball team past the Nebraska Cornhuskers 85-54 at home Thursday.

The Hokies (7-0) had three players score in double figures, led by Elizabeth Kitley, who recorded a double-double with 24 points and 12 rebounds. Amoore tacked on a triple-double with 24 points, 10 rebounds and 11 assists and Taylor Soule helped out with 18 points.

Virginia Tech shared the ball well in Thursday's game, racking up 17 assists on 30 made field goals. Amoore's 11 assists paced the Hokies and D'asia Gregg also helped out with three assists of her own.

The Virginia Tech defense held Nebraska shooters to only 33.9 percent from the field, including 30 percent from three-point range. The Cornhuskers did not get many second opportunities on the offensive end, as they grabbed only nine offensive rebounds and scored two second chance points while Virginia Tech pulled down 29 defensive rebounds.

How It Happened

After jumping out to a 9-6 advantage, Virginia Tech went on a 9-0 run with 6:16 left in the first quarter to increase its lead to 18-6. The Hokies then added one point to that lead by the end of the period and entered the quarter break with a 21-8 advantage. Virginia Tech relied on its three-point shooting in the period, knocking down three shots to account for nine of its 21 points.

Virginia Tech kept its first quarter lead intact before going on a 5-0 run starting at the 9:20 mark in the second period, highlighted by a three from Amoore, to increase its lead to 26-10. The Cornhuskers cut into that lead, but the Hokies still enjoyed a 35-24 advantage heading into halftime. Virginia Tech was strong from deep in the period, knocking down three three-point shots to account for nine of its 14 points.

Virginia Tech wasted no time building on its lead, going on a 5-0 run, punctuated by a basket from Amoore, to expand its lead further to 40-24 with 8:30 to go in the third. Before the conclusion of the third period, the Cornhuskers had cut into that lead somewhat, but the Hokies still entered the fourth quarter with a 55-42 edge. Virginia Tech knocked down three three-pointers in the quarter to score nine of its 20 total points.

Virginia Tech started tacking on points in the fourth almost immediately, going on a 17-0 run to grow the lead to 72-42 with 5:24 to go in the contest. The Hokies kept expanding the margin and coasted the rest of the way for the 85-54 win. Virginia Tech took advantage of its opportunities in the post, scoring 16 of its 30 points in the paint.

Game Notes

- » Georgia Amoore had an amazing all-around day, recording 24 points, 10 rebounds and 11 assists for a triple-double in the contest.
- » Virginia Tech got double-doubles with over 20 points and 10 rebounds from both Elizabeth Kitley and .
- » The Hokies shot well from three point range, knocking down 10 of 24 long range attempts.
- » The Hokies held the Cornhuskers to only 33.9 percent shooting from the field.
- » The Hokies never trailed after taking a 21-8 first quarter lead.
- » Virginia Tech recorded 17 total assists in the game.
- » Elizabeth Kitley, Georgia Amoore, and Taylor Soule combined to account for 78 percent of the Hokies points.
- » Georgia Amoore recorded 11 assists for Virginia Tech.
- » Virginia Tech had a 36-33 edge on the boards in the win.
- $\ensuremath{\text{w}}$ Virginia Tech turned the ball over seven times while dishing out 17 assists.



NO. 9 VIRGINIA TECH TENNESSEE

EC

THOMPSON-BOLING ARENA • BLACKSBURG, VA • DEC. 1, 2022 • ATTENDANCE: 8,507

KNOXVILLE, TENN. - The Virginia Tech women's basketball team held Tennessee to just 14.3 percent from deep in a 2-for-14 shooting performance on the way to a 59-56 win over the Lady Volunteers on the road Sunday.

The Hokies (8-0) had four players score in double figures, led by Kayana Traylor, who had 18 points. Cayla King tacked on 11 points and three steals and D'asia Gregg chipped in as well with 10 points off the bench.

Virginia Tech's defense held Tennessee to only 14.3 percent shooting from beyond the arc and 33.3 percent from the field.

How It Happened

After jumping out to an 11-5 advantage, Virginia Tech went on a 6-0 run with 4:48 left in the first quarter, culminating in a three from Traylor, to increase its lead to 17-5. The Hokies then lost some of that lead, but still entered the quarter break with a 23-13 advantage. Virginia Tech capitalized on six Tennessee turnovers in the period, turning them into 12 points on the other end of the floor.

The Hokies maintained their lead in the game's second frame and entered halftime with a 34-30 edge. Virginia Tech was strong from deep in the period, knocking down three three-point shots to account for nine of its 11 points.

Virginia Tech continued to preserve its halftime lead before going on a 10-0 run, punctuated by a three from King, to expand its lead further to 46-34 with 6:33 to go in the third. Before the conclusion of the third period, the Lady Volunteers had cut into that lead somewhat, but the Hokies still entered the fourth quarter with a 51-43 edge. Virginia Tech knocked down three three-pointers in the quarter to score nine of its 17 total points.

The Hokies then held on for the victory in the fourth quarter. Virginia Tech took advantage of four Tennessee turnovers in the quarter, scoring two points off of those takeaways.

- » Virginia Tech found success from three point land, knocking down nine treys in the game.
- » The Hokies held the Lady Volunteers to only 33.3 percent shooting from the field.
- » The Hokies never trailed after taking a 23-13 first quarter lead.
- » The Hokies put on a passing clinic, recording an assist on 70 percent of made field goals.
- » Virginia Tech had a great day defensively, holding Tennessee to 14 percent from three point land on 14 attempts.
- » The Virginia Tech defense forced 16 turnovers.
- » Kayana Traylor led the Hokies with 18 points.
- » Virginia Tech got a team-high nine rebounds from Elizabeth Kitley.

2022-23 GAME RECAPS

GAME NINE



NO. 7 VIRGINIA TECH 73 BOSTON COLLEGE 58

CONTE FORUM • CHESTNUT HILL, MASS. • DEC. 7, 2022 • ATTENDANCE: 1,112 CHESTNUT HILL, MASS - The Virginia Tech women's basketball team shot 50 percent from three-point range on the way to a 73-58 win against the Boston College Eagles on the road Wednesday.

The Hokies (9-0, 1-0) had two players score in double figures, led by Elizabeth Kitley, who put together a double-double with 22 points and 12 rebounds. Cayla King added 16 points and Taylor Soule added nine points and two steals.

Soule pulled down three offensive rebounds to pace an offense that racked up second chance opportunities for Virginia Tech, grabbing 10 boards and turning them into 10 second chance points.

How It Happened

After jumping out to a 7-4 advantage, Virginia Tech went on a 10-0 run with 4:20 left in the first quarter, culminating in a bucket from Kayana Traylor, to increase its lead to 17-4. The Hokies then lost some of that lead, but still entered the quarter break with a 17-7 advantage. Virginia Tech got out and ran in the period, scoring four points on the break.

Virginia Tech kept its first quarter lead intact before going on a 6-0 run starting at the 6:02 mark in the second period, highlighted by a three from King, to increase its lead to 28-13. The Hokies proceeded to tack on four points to that lead and enjoyed a 43-24 advantage heading into halftime.

After intermission, Virginia Tech held on to its advantage and owned a 59-46 lead heading into the fourth quarter. Virginia Tech's bench made the most of its minutes in the period, as non-starters totaled five of the team's 16 third-quarter points.

Virginia Tech kept its lead intact before going on a 5-0 run, finished off by Kitley's layup, to grow the lead to 69-54 with 1:51 to go in the contest. The Hokies held onto that lead for the rest of the game for the 73-58 win. Virginia Tech took advantage of five Boston College turnovers in the quarter, scoring five points off of those takeaways.

Game Notes

- » Elizabeth Kitley notched an impressive double-double for the Hokies with 22 points and 12 rebounds.
- » The Hokies made half of their attempts from three point range, knocking down eight of 16 shots.
- » The Hokies never trailed after taking a 17-7 first quarter lead.
- » Virginia Tech tallied 19 total assists in the game.
- » Virginia Tech had a 34-27 edge on the boards in the win.
- » Virginia Tech cleaned up on the offensive glass, collecting 10 offensive boards in the game.
- » Elizabeth Kitley led the Hokies with a game-high 22 points.
- » Virginia Tech got a game-high 12 rebounds from Elizabeth Kitley.

GAME 10



UNC ASHEVILLE NO. 7 VTRGTNTA TECH

CASSELL COLISEUM • BLACKSBURG, VA • DEC. 11, 2022 • ATTENDANCE: 2,027

BLACKSBURG - Elizabeth Kitley and Georgia Amoore each recorded double-doubles to help lead the Virginia Tech women's basketball team past the UNC Asheville Bulldogs 86-48 at home Sunday.

The Hokies (10-0) had five players score in double figures, led by Taylor Soule, who had 21 points. Kitley added a double-double with 20 points and 10 rebounds and Cayla King helped out with 12 points and two steals. Virginia Tech did a great job taking care of the basketball, dishing out 20 assists while turning the ball over nine times. Amoore's 10 assists were the most for the Hokies. Kayana Traylor also added with three assists of her own. Virginia Tech forced 22 UNC Asheville turnovers while committing just nine themselves in Sunday's game. The Hokies turned those takeaways into 24 points on the offensive end of the floor. King led the way individually with two steals.

How It Happened

After jumping out to an 11-8 advantage, Virginia Tech went on a 6-0 run with 2:52 left in the first quarter, culminating in a bucket from Traylor, to increase its lead to 17-8, a score that would hold for the rest of the period. Virginia Tech did most of its first quarter damage in the paint, scoring 12 of its 17 points close to the basket.

Virginia Tech built that first quarter lead to 31-17 before going on an 8-0 run starting at the 2:16 mark in the second period to increase its lead to 39-17. The Hokies kept that lead for the remainder of the period and enjoyed a 41-19 advantage heading into halftime. Virginia Tech dominated in the paint, scoring 12 of its 24 points close to the basket.

Virginia Tech continued to preserve its halftime lead before going on a 12-0 run to expand its lead further to 56-23 with 4:43 to go in the third. Before the conclusion of the third period, the Bulldogs had cut into that lead somewhat, but the Hokies still entered the fourth quarter with a 65-34 edge. Virginia Tech knocked down four three-pointers in the quarter to score 12 of its 24 total points.

Virginia Tech kept widening that lead, expanding it to 77-44 before going on a 6-0 run, finished off by D'Asia Gregg's three, to grow the lead to 83-44 with 4:09 to go in the contest. The Bulldogs narrowed the margin somewhat before the game was over, but the Hokies still cruised the rest of the way for the 86-48 win. Virginia Tech fired away from deep in the quarter, knocking down four shots to account for 12 of its 21 points.

- » Virginia Tech got double-doubles from both Elizabeth Kitley and Georgia Amoore.
- » Virginia Tech lit it up from beyond the arc, knocking down 11 treys in the game.
- » The Hokies held the Bulldogs to only 33.9 percent shooting from the field.
- » The Hokies never trailed after taking a 17-8 first quarter lead.
- » Virginia Tech tallied 20 total assists in the game.
- » Georgia Amoore recorded 10 assists for Virginia Tech.
- » Five Virginia Tech players scored 10 or more points.
- » The Hokies forced 22 UNC Asheville turnovers while committing only nine on the other end.
- » The Virginia Tech defense forced 22 turnovers.
- » Virginia Tech turned the ball over nine times while dishing out 20 assists.
- » Taylor Soule had a game-high 21 points and Elizabeth Kitley added 20.
- » Virginia Tech got a game-high 10 rebounds from Elizabeth Kitley.

2022-23 GAME RECAPS

GAME 11



CASSELL COLISEUM • BLACKSBURG, VA • DEC. 18, 2022 • ATTENDANCE: 4,206

BLACKSBURG - Georgia Amoore scored 20 points and Elizabeth Kitley had 16 more, but the Hokies fell to the No. 5 Notre Dame Fighting Irish 63-52 at home Sunday.

The Hokies (10-1, 1-1) had two players score in double figures, led by Amoore, who had 20 points and four assists. Kitley tacked on a double-double with 16 points and 20 rebounds and Kayana Traylor added nine points.

Virginia Tech did a great job disrupting Notre Dame shots in the contest, coming away with five blocks. Kitley's four rejections led the way individually for the Hokies.

How It Happened

After jumping out to a 7-6 advantage, Virginia Tech went on a 5-0 run with 2:52 left in the first quarter to increase its lead to 12-6. The Hokies then added one point to that lead by the end of the period and entered the quarter break with a 16-9 advantage. Virginia Tech got out and ran in the period, scoring four points on the break.

The Hokies surrendered their lead in the second quarter and entered halftime with the score tied 22-22. Virginia Tech scored one of its six total points in the period on second chance opportunities created by pulling down three offensive rebounds.

The contest remained level after halftime before Virginia Tech went on a 5-0 run, punctuated by a three from Amoore, to grab a 43-38 lead with 1:16 to go in the third. Before the conclusion of the third period, the Fighting Irish had cut into that lead somewhat, but the Hokies still entered the fourth quarter with a 43-40 edge. Virginia Tech knocked down four three-pointers in the quarter to score 12 of its 21 total points.

Notre Dame then erased the Virginia Tech lead in the game's final quarter for a 63-52 comeback victory. Virginia Tech pulled down two offensive rebounds to score two second chance points out of nine total in the period

Game Notes

- » Elizabeth Kitley notched a double-double for the Hokies with 16 points and 20 rebounds.
- » Georgia Amoore, Elizabeth Kitley, and Kayana Traylor combined to account for 87 percent of the Hokies points.
- » Virginia Tech lost despite a 41-39 rebounding advantage.
- » The Hokies were active in affecting shots on the defensive end, tallying five blocks as a team.
- » Virginia Tech cleaned up on the offensive glass, collecting 10 offensive boards in the game.
- » Georgia Amoore led the Hokies with a game-high 20 points.
- » Elizabeth Kitley dominated the boards with a game-high 20 rebounds to lead Virginia Tech.





NO. 8 VIRGINA TECH

66

GAME 12

QUBEIN ARENA • HIGH POINT, NC • DEC. 21, 2022 • ATTENDANCE: 1,378

HIGH POINT - Elizabeth Kitley, Taylor Soule and Kayana Traylor each notched at least 20 points to help lead the Virginia Tech women's basketball team past the High Point Panthers 86-66 on the road Wednesday.

Kitley led the Hokies (11-1) with 25 points, seven rebounds, seven assists and four blocks. Soule tacked on 24 points, seven rebounds and two steals and Traylor chipped in as well with 22 points and seven assists.

Virginia Tech out-rebounded High Point 32-20 in Wednesday's game, led by Kitley's seven boards. The Hokies also collected 12 offensive rebounds and scored 10 second chance points.

Virginia Tech forced 17 High Point turnovers while committing only nine themselves in Wednesday's game. The Hokies turned those takeaways into 23 points on the offensive end of the floor. Soule's two steals led the way for Virginia Tech.

How It Happened

After falling behind 2-0, Virginia Tech went on a 7-0 run with 7:17 left in the first quarter, culminating in a bucket from Soule, to take a 7-2 lead. The Hokies then lost some of that lead, but still entered the quarter break with a 17-16 advantage. Virginia Tech did most of its first quarter damage in the paint, scoring 12 of its 17 points close to the basket.

The Hokies used the second period to increase their lead and entered halftime with a 42-32 edge. Virginia Tech dominated in the paint, scoring 18 of its 25 points close to the basket.

Following intermission, Virginia Tech continued to expand its advantage, pushing it to 58-46 before going on a 10-0 run, punctuated by a basket from Soule, to expand its lead further to 68-46 with 11 seconds to go in the third, a score which remained until the end of the third quarter. Virginia Tech played well near the basket, scoring 16 of its 26 points in the paint.

Virginia Tech kept its lead intact before going on a 6-0 run, finished off by Soule's layup, to grow the lead to 80-55 with 4:16 to go in the contest. The Panthers narrowed the margin somewhat before the game was over, but the Hokies still cruised the rest of the way for the 86-66 win. Virginia Tech took advantage of its opportunities in the post, scoring 12 of its 18 points in the paint.

- » The Hokies never trailed after taking a 17-16 first quarter lead.
- » Virginia Tech recorded 21 total assists in the game.
- » Elizabeth Kitley, Taylor Soule, and Kayana Traylor combined to account for 83 percent of the Hokies points.
- » Virginia Tech had a 32-20 edge on the boards in the win.
- » The Virginia Tech defense forced 17 turnovers.
- » The Hokies were active in affecting shots on the defensive end, recording six blocks as a team.
- » Virginia Tech turned the ball over nine times while dishing out 21 assists.
- » Virginia Tech cleaned up on the offensive glass, collecting 12 offensive boards in the game
- » The Hokies had three players score over 20 points in the contest. Elizabeth Kitley led the way with 25 points, Taylor Soule had 24, and Kayana Traylor added 22
- » Virginia Tech got a game-high seven rebounds from both Elizabeth Kitley and Taylor Soule.

ON VIRGINIA TECH'S BENCH



KENNY BROOKS HEAD COACH 7th SEASON



LINDSEY HICKS ASSISTANT COACH 3rd SEASON



RADVILE AUTUKAITE ASSISTANT COACH 1st SEASON



GREG WERNER STRENGTH COACH 7th SEASON



ERIN CASHATHLETIC TRAINER
7th SEASON



TIM CLARK CHIEF OF STAFF 7th SEASON



WILL SIMS
DIRECTOR OF PLAYER
PERSONNEL - 1st SEASON



MADDIE BAILEY
COORDINATOR OF
STUDENT-ATHLETE
ENGAGEMENT
1st SEASON



KENDALL DILLARD OPERATIONS ASSISTANT 1st SEASON