PORTATE MEN'S BASKETBAL

2 NATIONAL CHAMPIONSHIPS 27 NCAA TOURNAMENT APPEARANCES 17 CONFERENCE CHAMPIONSHIPS 20 ALL AMERICANS



O PACKMENSBBALL

GAME #32 \ TUESDAY. MARCH 8 \ 4:30 PM \ BARCLAYS CENTER







NC STATE WOLFPACK (11-20, 4-16)

Head Coach: Kevin Keatts Record at NC State: 90-67 (5th Year) Overall Record: 162-95 (8th Year)

CLEMSON TIGERS (16-15. 8-12)

Head Coach: Brad Brownell Record at Clemson: 217-165 (12th Year) Overall Record: 384-250 (20h Year)

PACK TRACKS

- The Pack ended the regular season with a 89-76 loss to Florida State on Saturday afternoon. The Pack forced a season-low eight turnovers, and the Seminoles outscored the Pack, 42-22, in points in the paint and had a 53-4 advantage in bench points.
- Freshman guard Terquavion Smith led NC State with 30 points against Florida State. He was 11-of-23 shooting, including 5-of-10 from three-point range. Smith has led the Pack in scoring in five consecutive games and eight of the last 10 games overall.
- Smith has scored 20 or more points in five consecutive games and is averaging 23.8 points per game during this stretch. He has hit 23 three-pointers (4.6 per game) and is shooting 46.9% (23-of-49) in the last five
- Smith has made 96 three-pointers this season, which is the most by a freshman in program history and the third-most in a single season in program history. He leads the ACC with an average of 3.1 three-pointers per game. He is aiming to be the first freshman to lead the ACC in three-pointers since Duke's JJ Redick in the 2002-03 season.
- Redshirt-sophomore guard **Dereon Seabron** leads NC State in scoring, rebounding, assists and steals. Seabron is one of only just three DI players - and the only power conference player - to lead his team in points, rebounds, assists and steals. He has led NC State in scoring 12 times this season, in rebounding 22 times, assists 17 times and steals nine times.

PROJECTED NC STATE STARTERS

(based on last game)

TERQUAVION SMITH 6-4 ■ 160 ■ Fr. ■ Greenville

PTS	REB	FG%	MPG
16.5	4.1	40.5	31.7



SMITH: ACC All-Rookie Team and All-ACC Honorable Mention ... named ACC Freshman of the Week 4x this season... leads ACC with 96 three-pointers ... career-high 34 points at North Carolina on 1/29 ... averaged 18.3 ppg, in conference games, 2nd in the ACC ... 2021 North Carolina Gatorade Boys Basketball Player of the Year & Mr. Basketball

DEREON SEABRON

6-7 ■ 180 ■ So. ■ Norfolk, Va.

PTS	REB	FG%	MPG
17.3	8.0	49.9	35.8



SEABRON: Named ACC's Most Improved Player and Second Team All-ACC ... named ACC Player of the Week 2x this season ... Leads team in points, rebounds, assists & steals ... 32 points on 12-14 FGs vs Florida St on 1/1 ... 39 points & 19 rebounds in 40T win over Nebraska ... 11 double-doubles this season ... 2nd in ACC in rebounding & 5th in scoring ... 11 20+ point games

JERICOLE HELLEMS 6-7 ■ 200 ■ Sr. ■ St. Louis, Mo

PTS REB FG% MPG 39.5 4.5 34.0



HELLEMS: Career-high 31 points, hitting career-best 6 3-pointers vs. La Tech on 11/27 ... Went over 1,000 career points vs. Miami on 12/29 ... Scored 25 points at UNC on 1/29, most in career against an ACC opponent ... Honorable Mention All-ACC selection last season ... Leading returning scorer ... Graduated from Chaminade HS in St. Louis, 3rd on school's all-time scoring list.

CASEY MORSELL

6-3 ■ 200 ■ Jr. ■ Ft. Washington, Md.

PTS	REB	3FG%	MPG
7.2	3.5	36.2	23.8



MORSELL: Averaged 12.8 points per game in first 8 games of season before being injured and missing two weeks ... Has scored in double figures in 5 of last 11 games, including 12 points on 5-7 FGs in win over former school Virginia on 1/22 ... Scored career-high 22 points in win over Colgate on 11/13 ... Originally a consensus four-star recruit in class of 2019.

EBENEZER DOWUONA

6-11 ■ 225 ■ So ■ Accra Ghana

PTS	REB	BLK	MPG
4.1	4.1	1.8	24.4



DOWUONA: Ranks 5th in ACC in blocks ... tied career-high in points (10) & rebounds (9) at Duke on 1/15 ... career-high 8 blocks vs. Nebraska on 12/1 ... scored career-high 10 points & had 6 blocks vs. LA Tech on 11/27 ... career-high 9 rebounds vs. Bucknell on 11/9 ... only appeared in nine games last season and played a total of 48 minutes.

2021-22 NC STATE SCHEDULE

RECORD	11-20
ACC	<u>4-16</u>
Non-Conference	7-4
Home	7-10
Neutral	1-3
Road	3-7

November (5-1)

Nov. 9	Bucknell	W, 88-70
Nov. 13	Colgate	W, 77-74
Nov. 16	vs. Central Connecticut-1	W, 79-65
Nov. 17	vs. Oklahoma State-1	L, 68-74
Nov. 21	Texas Southern	W, 65-57
Nov. 27	Louisiana Tech	W, 90-81

December (2-5)

Dec. 1	Nebraska-2	W, 104-100 (4ot)
Dec. 4	#rv/ Louisville	L, 68-73
Dec. 9	Bethune-Cookman	W, 65-48
Dec. 12	vs. #1/1 Purdue-3	L, 72-82 (ot)
Dec. 17	vs. Richmond-4	L, 74-83
Dec. 21	Wright State	L, 70-84
Dec. 29	at Miami	L, 83-91

l-6)	
Florida State	L, 81-83
at Virginia Tech	W, 68-63
Clemson	L, 65-70
at Louisville	W, 79-63
at #8/8 Duke	L, 73-88
Virginia Tech	L, 59-62
Virginia	W, 77-63
at Notre Dame	L, 65-73
at North Carolina	L, 80-100
	Florida State at Virginia Tech Clemson at Louisville at #8/8 Duke Virginia Tech Virginia at Notre Dame

February (1-6)

Feb. 2	Syracuse	L, 82-89
Feb. 5	Notre Dame	L, 57-69
Feb. 9	#rv/25 Wake Forest	L, 51-69
Feb. 12	at Pitt	L, 69-71
Feb. 15	at Georgia Tech	W, 76-61
Feb. 23	Boston College	L, 61-69
Feb. 26	North Carolina	L, 74-84

March (0-2)

INIGIOII (J- <u>~</u>		
Mar 2	at Wake Forest		L, 76-101
Mar 5	at Florida State		L, 76-89
Marg	ve Clamean-5	V C C NI	/1.30 n m

- 1 Basketball Hall of Fame Showcase (Uncasville, CT)
- 2 ACC/Big Ten Challenge
- 3 Basketball Hall of Fame Invitational (Brooklyn, NY)
- 4 Basketball Hall of Fame Shootout (Charlotte, NC)
- 5 ACC Tournament (Brooklyn, NY)

ACC NETWORK

Play-by-Play	Anish Shroff
Analyst	Jordan Cornette

RADIO (WOLFPACK SPORTS NETWORK)

Play-by-Play	Gary Hahn
Analyst	Tony Havnes

NC STATE COMMUNICATIONS

Director/MBB	Contact	Craig Hammel
Email/Cell	cwhamme2@n	csu.edu/317-292-0858

OUICK FACTS

Location	Raleigh, N.C.
	March 7, 1887
Enrollment:	36,304
Nickname:	Wolfpack
Mascot:	Mr. and Ms. WUF
School Colors:	Red (PMS 186) and White
Conference:	Atlantic Coast
Chancellor:	Dr. Randy Woodson
Athletics Director:	Boo Corrigan
Athletics Dept. Phone:	919-515-2101
Basketball Office Phone:	:919-515-3134
Ticket Office Phone:	919-865-1510

PNC ARENA

Capacity:	19,772
Record at PNC Arena:	258-115 (.692)
Record at PNC Arena (under Keatts)):52-25 (.675)

MEDIA INFORMATION

Credentials are issued to working members of the media only. Requests should be made online via NC State's application link (https://forms.gle/uefPdwFHcNpQmF228).

Any questions can be sent to Craig Hammel, Director of Athletics Communications.

Head coach Kevin Keatts and select players will regularly conduct media availabilitiesthroughout the season (via zoom for the 2021-22 season). Email Craig if you'd like to be added to the NC State men's basketball distribution list.

ACC COACHES WEEKLY ZOOM

ACC head basketball coaches will be featured on nine Monday zooms during the 2021-22 season. The season's first teleconference will take place with all 15 coaches on Monday, January 3, 2022. Each coach will have 10 minutes to make an opening statement and answer questions. Email Andy Fledderjohann (afledder@theacc. org) to receive the weekly zoom link.

Kevin Keatts' ACC Zoom Schedule

Monday, Jan. 3 - 10:40 a.m. Monday, Jan. 10 - 10:40 a.m. Monday, Jan. 17 - 10:40 a.m. Monday, Jan. 24 - 10:40 a.m. Monday, Jan. 31 - 10:40 a.m. Monday, Feb. 7 - 10:40 a.m. Monday, Feb. 14 - 10:40 a.m. Monday, Feb. 21 - 10:40 a.m. Monday, Feb. 28 - 10:40 a.m.

ATHLETICS COMMUNICATION STAFF



Craig Hammel
Email: cwhamme2@ncsu.edu
Cell: 317-292-0858
Twitter: @Hammel Craig



NC STATE NUMERICAL ROSTER

No.	Name	Pos.	Class	Ht.	Wt.	Hometown/High School (Previous College)
0	Terquavion Smith	G	Fr.	6-4	160	Greenville, N.C./Farmville Central
1	Dereon Seabron	G	R-So.	6-7	180	Norfolk, Va./Lake Taylor
3	Cam Hayes	G	So.	6-3	180	Greensboro, N.C./Greensboro Day School
4	Jericole Hellems	F	Sr.	6-7	200	St. Louis, Mo./Chaminade
5	Thomas Allen	G	R-Sr.	6-1	175	Raleigh, N.C./Brewster Academy (Nebraska)
10	Breon Pass	G	Fr.	6-0	175	Reidsville, N.C./Reidsville
11	Jaylon Gibson	F	So.	6-10	220	Zebulon, N.C./Grace Christian School
12	Chase Graham	G	Jr.	6-1	180	Raleigh, N.C./Athens Drive
14	Casey Morsell	G	Jr.	6-3	200	Ft. Washington, Md./St. John's College (Virginia)
15	Manny Bates	F	R-Jr.	6-11	230	Fayetteville, N.C./Northwood Temple Academy
20	Alex Nunnally	G	Fr.	6-2	180	Cary, N.C./Cary Academy
21	Ebenezer Dowuona	F	So.	6-11	225	Accra, Ghana/The Heritage School (Ga.)
23	Greg Gantt	F	Jr.	6-8	215	Fayetteville, N.C./Trinity Christian School (Providence)
24	Ernest Ross	F	Fr.	6-9	190	Alachua, Fla./Santa Fe

COACHING STAFF

Head Coach: Kevin Keatts, 5th Season (Marshall '11)

Assistant Coach: James Johnson, 5th Season (Ferrum College '93)

Assistant Coach: Roy Roberson, 4th Season (Lynchburg '92)

Assistant Coach: Mike Summey, 2nd Season (NC State '97)

Strength and Conditioning Coach: Pat Murphy, 5th Season (UNC-Wilmington '04)

Director of Operations: Steve Snell, 2nd Season (Radford '88)

Director of Player Personnel: Anthony Wright, 5th Season (Maine '99)

Director of Scouting/Quality Control: Billy O'Meara, 3rd Season (Louisville '11)

Video Coordinator: Jackson Hayzlett, 1st Season (Bowling Green '14)

Assistant Athletic Trainer: Ron Cooper, 3rd Season (Daemen College '13)

Assistant Director of Operations: Chris Zupko, 2nd Season (Roanoke College '95)

PRONUNCIATION GUIDE:

Ebenezer **Dowuona** (DUH-WANNA) Jericole **Hellems** (HELL-UMS) Alex **Nunnally** (NONE-UH-LEE)

Dereon (DARE - E - ON) Seabron (SEE - BRON)
Terquavion (TUR-KWAY-VEE-AHN) Smith
Roy Roberson (ROB - EHR - SIN)

RETURNEES (8)

Thomas Allen Manny Bates Ebenezer Dowuona Jaylon Gibson Chase Graham Cam Hayes Jericole Hellems Dereon Seabron

NEWCOMERS (6)

Greg Gantt
Casey Morsell
Alex Nunnally
Breon Pass
Ernest Ross
Terguavion Smith

2021-22 ACC AWARDS	
2021 ALL-ACC TEAM FIRST TEAM	
Name,School	Points
Armando Bacot, North Carolina	380
Alondes Williams, Wake Forest	373
Paolo Banchero, Duke	372
Kameron McGusty, Miami	315
Buddy Boeheim, Syracuse	241
SECOND TEAM	
Name, School	Points 100
Keve Aluma, Virginia Tech	192
Dereon Seabron, NC State Wendell Moore Jr., Duke	166 161
Blake Wesley, Notre Dame	148
Jake LaRavia, Wake Forest	140
Jake Landvid, Wake Fulest	147
THIRD TEAM Name,School	Points
Dane Goodwin, Notre Dame	131
Mark Williams, Duke	119
Isaiah Wong, Miami	119
Jayden Gardner, Virginia	106
Michael Devoe, Georgia Tech	105
HONORABLE MENTION	
Name,School	Points
Caleb Love, North Carolina	84
PJ Hall, Clemson	72
John Hugley, Pitt	54
Charlie Moore, Miami	42
Brady Manek, North Carolina	38
Kihei Clark, Virginia	22
AJ Griffin, Duke	22
Paul Atkinson Jr., Notre Dame	20
Terquavion Smith, NC State Reece Beekman, Virginia	15 15
ALL-DEFENSIVE TEAM	
Name, School	Points Points
Mark Williams, Duke	77
Reece Beekman, Virginia	69
Leaky Black, North Carolina	55
Charlie Moore, Miami	45
Wendell Moore Jr., Duke	33
ALL-ROOKIE TEAM	
Name, School	Points 77
Paolo Banchero, Duke	77
Terquavion Smith, NC State	73
Blake Wesley, Notre Dame	72
AJ Griffin, Duke	66
Trevor Keels, Duke	50
ACC PLAYER OF YEAR Alondes Williams, Wake Forest	
ACC FRESHMAN OF THE YEAR Paolo Bacheron, Duke	
COACH OF THE YEAR Steve Forbes, Wake Forest	
DEFENSIVE PLAYER OF THE YEAR Mark Williams, Duke	
MOST IMPROVED PLAYER Dereon Seabron, NC State	
SIXTH MAN OF THE YEAR Matthew Cleveland, Florida State	

SEABRON AND SMITH SCORE ACC ACCOLADES

- Dereon Seabron and Terquavion Smith both earned Atlantic Coast Conference accolades as the conference office announced the 2021-22 ACC postseason awards Monday morning. Seabron was named the ACC's Most Improved Player and earned All-ACC Second Team honors while Smith was named to the All-ACC Rookie Team and earned All-ACC Honorable Mention. Seabron is the first NC State player to win the conference's Most Improved Player honor.
- Seabron had a stellar sophomore season. He averaged 17.3 points and 8.0 rebounds per game while shooting 49.9 percent from the field. He led NC State in scoring, rebounding, assists and steals. He is one of just four players in NCAA Division I to lead his team in all four of those stat categories and the only player from a power conference to do so.
- Smith averaged 16.5 points, 4.1 rebounds, 2.0 assists and 1.4 steals per game. He also hit an ACC-best 96 three-pointers in the regular season. In conference only games, Smith upped his average to 18.3 points per game which was the second-best scoring average in the ACC. He also led all players in ACC-only games with 73 three-pointers, an average of 3.65 per game. Smith also ranked eighth in steals with an average of 1.55 per game.

NC STATE - CLEMSON SERIES

- Tuesday is the 161st meeting between the two programs. NC State leads the all-time series, 104-56.
- Kevin Keatts has a 4-4 record against Clemson as head coach of NC State, including a 1-0 record against the Tigers in the ACC Tournament
- NC State is 7-3 all-time against Clemson in the ACC Tournament
- Earlier Meeting this season: Clemson shot 58 percent in the second half to defeat NC State, 70-65. The Tigers outscored NC State, 44-20, in points in the paint. Dereon Seabron led the Pack with 27 points and added a team-high tying seven rebounds and finished with three assists and two steals. Terquavion Smith scored just two points in the game and was 0-7 shooting (all three-pointers).

<u>LAST TIME AGAINST CLEMSON IN THE ACC TOURNAMENT</u>

■ The Pack posted the second-largest halftime deficit comeback (16 points) in ACC Tournament history as it outscored Clemson 33-16 in the second half to win, 59-58, in the second round of the 2019 ACC Tournament in Charlotte. NC State held the Tigers to just 19 percent shooting from the field in the final 20 minutes. Junior guard Markell Johnson made two clutch free throws with 2.6 seconds remaining to give NC State the win. Johnson led all scorers with 23 points and four assists. Trailing by as many as 18 in the contest, NC State would reclaim the lead at the 5:38 mark in the second half following a 20-2 run.

CHART CLIMBING

- Career Scoring: Jericole Hellems is currently in 39th place on NC State's career scoring list. He is just 20 points away from moving up four spots into 35th place. He trails Tracy Smith by nine points for 38th place, 14 points to C.C Harrison in 37th, 18 points shy of Ernie Myers in 36th place and 19 points away from Kevin Thompson in 35th.
- Career Free Throw Percentage: Jericole Hellems is in 13th place on the Pack's career free throw percentage at 79.7 percent. He had his streak of 27 consecutive made free throws snapped in last Saturday's game vs. UNC. He enters the ACC Tournament having hit 34 of his last 36 free throws and ranks fourth in the ACC in free throw percentage this season at 84.5 percent.
- Single Season Three-Pointers: Terquavion Smith has 96 three-pointers on the season which is the most by a freshman in school history. He is currently third on the program's single-season chart. Scott Wood and Rodney Monroe are tied for first with 104.
- Single Season Points by a Freshman: Terquavion Smith has scored 513 points this season which is the third-most by a freshman in program history. The only freshmen in program history to score more points in a season are Brandon Costner (605 in 2006-07) and Dennis Smith, Jr. (580 in 2016-17).
- Single Season Blocks: Ebenezer Dowuona has 53 blocks on the season. He currently ranks 12th on the Pack's single-season block list. He trails C.J. Leslie (54 in 2011-12) by one block for 11th and needs three more blocks to move into a tie for ninth with Todd Fuller (56 in 1995-96) and Pano Fasoulas (56 in 1985-86).

<u>SMITH EARNS FOURTH ACC FRESHMAN OF THE WEEK HONOR</u>

■ Freshman guard Terquavion Smith was named ACC Freshman of the Week Monday afternoon after averaging 26.0 points per game in the Pack's games at Wake Forest and Florida State last week. He was 5-of-10 from three-point range in both games and now has 96 three-pointers on the season. He led the Pack with 22 points at Wake Forest and had 30 points - his second 30 or more performance of the season - at Florida State.

TERQUAVION SMITH CLIMBING FRESHMAN ACC THREE-POINT LIST

■ With 96 three-pointers, Terquavion Smith has the fifth-most three-pointers by a freshman in ACC history.

ACC Single-Season Three-Pointers by a Freshman

Name	Year	<u>3FG</u>
1. Curtis Staples, Virginia*	1994-95	103
2. Dennis Scott, Georgia Tech*	1987-88	98
3. Gary Trent, Jr., Duke	2017-18	97
4. Terquavion Smith, NC State	2021-22	96
5. J.J. Redick, Duke*	2002-03	95
6. Cam Reddish, Duke	2018-19	89
7. Stephon Marbury, Georgia Tech*	1995-96	88
8. Terrence Oglesby, Clemson	2007-08	85
9. Maverick Rowan, NC State	2015-16	81
10. Brandon Ingram, Duke	2015-16	80
* = Led ACC in 3-point FGs that seaso	n	

NC STATE CAREER STATS

(Stats in an	NC State	uniform)
--------------	----------	----------

(Otato III all 110 Otato alliforni)				
Scoring	Games	Points		
Jericole Hellems	123	1,231		
Dereon Seabron	55	660		
Terquavion Smith	31	513		
Cam Hayes	54	403		
Manny Bates	54	383		
Thomas Allen	43	226		
Casey Morsell	29	209		
Ebenezer Dowuona	39	127		
Jaylon Gibson	45	84		
Breon Pass	24	52		
Ernest Ross	14	23		
Chase Graham	26	16		
Alex Nunnally	6	0		

Rebounds	Games	Rebounds
Jericole Hellems	123	461
Dereon Seabron	55	332
Manny Bates	54	258
Ebenezer Dowuona	39	132
Cam Hayes	54	129
Terquavion Smith	31	127
Casey Morsell	29	100
Jaylon Gibson	45	89
Thomas Allen	43	73
Breon Pass	24	34
Ernest Ross	14	23
Chase Graham	26	1
Alex Nunnally	6	0

Assists	Games	Assists
Jericole Hellems	123	141
Cam Hayes	54	137
Dereon Seabron	55	115
Terquavion Smith	31	63
Thomas Allen	43	57
Manny Bates	54	24
Casey Morsell	29	22
Breon Pass	24	16
Jaylon Gibson	45	9
Ebenezer Dowuona	39	6
Chase Graham	26	0
Ernest Ross	14	0
Alex Nunnally	6	0

Steals	Games	Steals
Jericole Hellems	123	93
Dereon Seabron	55	59
Cam Hayes	54	54
Terquavion Smith	31	42
Thomas Allen	43	39
Casey Morsell	29	30
Manny Bates	54	25
Ebenezer Dowuona	39	12
Jaylon Gibson	45	9
Breon Pass	24	5
Chase Graham	26	3
Ernest Ross	14	3
Alex Nunnally	6	0

Blocks	Games	Blocks
Manny Bates	54	147
Ebenezer Dowuona	39	55
Jericole Hellems	123	41
Jaylon Gibson	45	15
Terquavion Smith	31	15
Dereon Seabron	55	9
Ernest Ross	14	6
Cam Hayes	54	5
Thomas Allen	43	4
Casey Morsell	29	2
Breon Pass	24	1
Chase Graham	26	0
Alex Nunnally	6	0

PACK HAS HIGHEST SCORING TRIO IN THE ACC

■ NC State's trio of Dereon Seabron, Jericole Hellems and Terquavion Smith is the highest scoring trio in the ACC. The three players combine to average 47.5 points per game this season. The trio is responsible for 64.8 percent of NC State's points this season.

- The trio is combined to average 47.8 points per game in 20 league games this season. They scored 67.1% of the Pack's points in the ACC regular season.
- In the Pack's 79-63 win over Louisville on Jan. 12, Seabron, Hellems and Smith combined for 58 of NC State's 79 points on a combined 68.8% (22-of-32) shooting. They scored 35 of NC State's 44 second half points.
- The trio has combined for 30 20+-point performances this season (Smith 13; Seabron 11; Hellems -6) and one of the three has led NC State in scoring in all but one game this season. (Casey Morsell led NC State with 22 points in the Pack's win over Colgate on Nov. 13).
- Seabron ranks fifth in the ACC in scoring at 17.3 points per game. The Norfolk, Va., native has the fourth-most 20-point performances by an ACC player this season with 11. Seabron's career-high coming into the season was 17 points. This season he has scored 17 or more points in 17 of 31 games. He scored a career-high 39 points in the Pack's 40T win over Nebraska.
- Smith is the second-highest true freshman scorer in the ACC at 16.5 ppg and ranks eighth overall in the ACC in scoring. The Farmville, N.C. native has started the last 24 games for NC State and is averaging 18.5 points per game when in the starting lineup. He's hit the most three-pointers this season (96) by an ACC player.
- Hellems averages 13.7 points per game. Against Miami on 12/29, he became the 55th player in program history to score over 1,000 points in their career.

Highest Scoring Trios in ACC

	•			
1. NC State Dereon Seabron (17.3), Terquavion Smith (16.5) & Jericole Hellems (13.7)				
2. Wake Forest	Alondes Williams (19.3), Jake LaRavia (14.9) & Daivien Williamson (12.6)	46.8		
3. Syracuse	Buddy Boeheim (19.0), Cole Swider (13.7) & Jimmy Boeheim (13.3)	46.0		
4. Miami	Kameron McGusty (17.4), Isaiah Wong (15.5) & Charlie Moore (12.5)	45.4		

DEREON SEABRON BREAKING OUT

- Redshirt sophomore guard Dereon Seabron has broken out as one of the ACC's best players this season.
- Seabron has the second-most double-doubles in the ACC with 11 this season He ranks second in rebounding (8.0), fourth in offensive rebounding (2.7), fifth scoring (17.3) and sixth in field goal percentage (49.9%)
- He leads NC State in scoring, rebounding, assists and steals. His 49.9 percent field goal shooting is also the best on the team. Seabron is one of just three players in Division I basketball and the only player in a power conference to lead their team in scoring, rebounding, assists and steals.
- Seabron averaged 5.2 points and 3.9 rebounds per game last season as a redshirt freshman. He saw limited time in the first two months of the season as minutes were hard to find with Devon Daniels playing ahead of him. Daniels was injured in the Pack's win over Wake Forest on Jan. 27. At that point in the season Seabron was averaging 3.8 points and 2.4 rebounds per game and had only played more than 15 minutes in a game two times. After Daniels went down, Seabron's minutes went up and he started to show flashes of what was to come this season. He averaged 8.4 points per game over last eight outings of the season and had all three double-digit scoring games of the season during that stretch. He ended the regular season by being named ACC Freshman of the Week on March 8 after posting then career-highs in points (17), rebounds (13) and blocks (3) in a win at Notre Dame

SECOND HALF SEABRON

■ Dereon Seabron has been unstoppable in the second half and overtime of games this season. He averages 10.8 points on 52.4 percent shooting and 4.8 rebounds in the final 20 minutes/OT of games this season.

Dereon Seabron First Half/Second Half Breakdown

	Points	Field Goal %	Rebounding	
First Half	6.5	48.0	3.4	
Second Half/OT	10.8	52.4	4.8	

SMITH'S THREE-POINT MARKSMANSHIP IN NC STATE RECORD BOOK

■ Freshman guard Terquavion Smith leads the ACC with 96 three-pointers and has hit the most three-pointers by a freshman in NC State history.

Most Three-Pointers by a Freshman in NC State History

<u>Kk</u>	Name	Year	3PTFG
1.	Terquavion Smith	2021-22	96
2.	Maverick Rowan	2015-16	81

NC State Single-Season Three-Pointers List

Rk	Name	Year	3PTFG
1.	Scott Wood	2012-13	104
	Rodney Monroe	1990-91	104
3.	Terquavion Smith	2021-22	96
4.	Scott Wood	2011-12	95
5.	Ralston Turner	2014-15	94
6.	Tom Gugliotta	1991-92	93

ACC 2021-22 PRESEASON POLL

///	
School (First-place votes in parentheses)	Points Points
1. Duke (47)	1132
2. Florida State (14)	1034
3. North Carolina (5)	1001
4. Virginia (9)	949
5. Virginia Tech (5)	857
6. Louisville (1)	791
7. Syracuse	781
8. Notre Dame	599
9. NC State	555
10. Georgia Tech	524
11. Clemson	430
12. Miami	428
13. Wake Forest	274
14. Pitt	253
15. Boston College	112

2021 PRESEASON ALL-ACC FIRST TEAM

Name,School	Points
Buddy Boeheim, Syracuse	68
Keve Aluma, Virginia Tech	52
Paolo Banchero, Duke	49
Armando Bacot, North Carolina	46
Isaiah Wong, Miami	37

2021 PRESEASON ALL-ACC SECOND TEAM

Name, School	Points
Michael Devoe, Georgia Tech	25
Kihei Clark, Virginia	23
Prentiss Hubb, Notre Dame	17
Mark Williams, Duke	12
Wendell Moore Jr., Duke	9
Malik Williams, Louisville	9
Caleb Love, North Carolina	9

ACC PRESEASON PLAYER OF YEAR

Paolo Banchero, Duke 28 Keve Aluma, Virginia Tech, 16 Buddy Boeheim, Syracuse, 13 Armando Bacot, North Carolina, 12 Kihei Clark, Virginia, 5 Wendell Moore Jr., Duke, 3 Caleb Love, North Carolina, 2 Mark Williams, Duke, 2

ACC PRESEASON FRESHMAN OF YEAR

Paolo Banchero, Duke 64 Trevor Keels, Duke, 5

Terguavion Smith, NC State, 3

Dontrez Styles, North Carolina, 3 Igor Milicic Jr., Virginia, 3 Wooga Poplar, Miami, 1 Benny Williams, Syracuse, 1 Cameron Hildreth, Wake Forest, 1

TEROUAVION SMITH IS A SHOOTING STAR

■ Terquavion Smith is making a name for himself as one of the best pure scorers in the entire freshman class. He is averaging 16.5 points per game this season which ranks as the second-most by a freshman in the ACC (Duke's Paolo Banchero -16.9) and eighth overall.

■ Smith has upped his scoring average to 18.3 points per game in ACC play, second in the ACC and the most by a freshman in conference games.

■ Smith has made 96 three-pointers this season which is the most by an ACC player this season. Smith has made the most three-pointers by a freshman in a power conference this season and has the second-most three-pointers of any freshman in NCAA DI (The Citadel's Jason Roche has made 106).

■ Smith scored 34 points in the Pack's loss to North Carolina on Jan. 29. He was 10-of-21 shooting and 11-of-13 at the foul line. The 34 points are the second-most by a freshman in program history, tied for 11th-most all-time by an ACC freshman and the most ever scored by a freshman in the Dean E. Smith Center.

■ Smith made his first start of the season in the Pack's game against Louisville on Dec. 4 and has stayed in the lineup since. In 24 games starting, Smith is averaging 18.5 points per game and has hit 83 three-pointers (3.46 per game). The Greenville, N.C., native has scored in double figures in 20 of 24 games since joining the starting lineup and has scored 20+-points in 12 of the 24 games.

■ He has been named ACC Freshman of the Week three times this season.

HELLEMS HAS SHOWN SUSTAINED IMPROVEMENT

■ NC State senior forward Jericole Hellems has improved his numbers every season of his collegiate career. After making a jump in every statistical category as a sophomore, Hellems made another jump as a junior as he has increased his output in every category.

■ The Saint Louis, Mo., native was the only NC State player last season to lead the team in at least one game in points, rebounds, assists, steals and blocks.

Hellems Year-by-Year Statistics

	PPG	FG%	3FG%	RPG	APG	SPG
Senior	13.7	39.5	39.1	4.5	1.4	1.1
Junior	12.8	45.7	39.7	5.1	1.8	1.1
Sophomore	9.5	40.4	33.0	3.4	1.0	0.6
Freshman	5.3	38.6	31.9	2.5	0.7	0.4

WHAT THE PACK IS MISSING IN MANNY BATES

■ Redshirt junior forward Manny Bates suffered a right shoulder dislocation just 57 seconds into the Pack's season-opener and will miss the rest of the regular season.

■ The Fayetteville, N.C. native had led the ACC in blocked shots in his freshman and sophomore seasons and was aiming to be the first ACC player since Duke's Shelden Williams (2004-06) to lead the conference in blocked shots in three consecutive seasons.

■ Bates registered his 100th career block in just his 34th career game. He is the fastest player in program history to 100 blocks and is the fastest ACC player to 100 career blocks in over 20 seasons. Since 1985-86, Wake Forest's Tim Duncan and Georgia's Tech Alvin Jones are the only ACC players to get to 100 blocks in less games than Bates.

■ Bates ranks third (83 - freshman season) and sixth (64 - sophomore season) on NC State's single-season blocked shot chart and is fourth on the program's career blocked shot list.

■ Bates has also been an efficient scorer for the Pack. Last season, Bates set the program's single-season field goal percentage record by shooting 64.1 percent (100-of-156) from the field. He also shot 68.6 percent from the free throw line, improving over 20 percentage points from his freshman campaign at the stripe.

■ For his career, Bates is shooting 64.7 percent (165-of-255) from the field. He needs 200 made field goals to qualify for the career field goals chart. His current shooting pace would shatter the current leader in career field goal percentage (Kevin Thompson, 1990-93 - 58.8%).

NC State Career Blocked Shot Chart

Rk	Name	Years	GP	Blk
1.	BeeJay Anya	2013-17	129	243
2.	Thurl Bailey	1980-83	123	207
3.	Kevin Thompson	1990-93	118	150
4.	Manny Bates	2019-pres.	54	147

NC State Single Season Field Goal Percentage Chart (minimum 100 made FGs)

Rk	Name	Years	FGM-A	FG%
1.	Manny Bates	2020-21	100-156	.641
2.	Kevin Thompson	1991-92	194-311	.624
3.	T.J. Warren	2012-13	186-299	.622
4.	D.J. Funderburk	2019-20	142-233	.609

TOP BENCH SCORING PERFORMANCES UNDER KEVIN KEATTS

Opponents	Bench Pts	Result
1. USC Upstate (12/22/18)	62	W, 98-71
2. Pitt (1/12/19)	54	W, 86-80
3. Maryland Eastern Shore (11/10/1	8) 50	W, 94-49
4. The Citadel (12/22/19)	45	W, 83-63
Loyola Maryland (12/28/18)	45	W, 97-64
6. Western Carolina (12/5/18)	44	W, 100-67
7. North Carolina (1/8/19)	43	L, 82-90
8. Saint Peter's (11/20/18)	42	W, 85-57
9. UNC Asheville (11/13/18)	41	W, 100-49
Louisville (3/3/18)	41	W, 76-69

EXPERIENCE LACKING BEHIND MANNY BATES

- The Pack does not have very much experience in the frontcourt with Bates out for the season. Bates injury means the Pack only has three players on its team that are 6'9" or taller available. Prior to this season, that trio (Ebenezer Dowuona, Jaylon Gibson and Ernest Ross) had played a combined 128 minutes of college basketball with zero starts.
- Ebenezer Dowuona has stepped into the starting lineup to replace Bates. As a freshman last season, Dowuona appeared in 9 of NC State's 25 games and played a total of 48 minutes. The Ghana native played 25 minutes in each of the Pack's first two games this season to surpass last season's total minutes played. For the season, Dowuona is averaging 4.1 points, 4.1 rebounds and 1.8 blocks per game. He ranks fifth in the ACC in blocked shots per game.
- Jaylon Gibson appeared in 17 games last season as a freshman and averaged 0.8 points and 0.9 rebounds in 4.7 minutes of action a game. He is averaging 14.1 minutes per game this season and has shown a knack for offensive rebounding, 42 of his 74 rebounds this season are offensive.

IMPORTANCE OF A DEEP BENCH

- Since Kevin Keatts arrival at NC State, the Pack has had one of the best benches in the country.
- In 157 games with Keatts as head coach, NC State's bench has averaged 21.3 points per game and has outscored the opponent's bench by 644 points (3,345 bench points for NC State and 2,701 for its opponents).
- Kevin Keatts teams have accounted for 11 of top-21 NC State bench scoring performances since 1999-2000 season, including the top-3. (see chart to left for best bench performances under Keatts).

PACK HAS BEEN ONE OF ACC'S BEST UNDER KEATTS IN TURNOVER MARGIN

■ In four seasons with Kevin Keatts, NC State has finished second twice, third place once and fourth place once in the ACC in turnover margin. The Pack had a +2.64 turnover margin in 2017-18 and a +3.08 turnover margin in 2018-19. In the Kevin Keatts era, NC State is 74-41 (64.3%) when it has the same or fewer turnovers than its opponent and just 16-26 when it has more turnovers than its opponent.

DEFENSIVE PRESSURE UNDER KEATTS

■ In the first two seasons under Kevin Keatts, the Pack led the ACC in forcing opponent turnovers. After ranking fifth in the ACC in his third season, the Pack was back towards the top, finishing in second place last season. In his first season with NC State in 2017-18, the Pack forced 487 opponent turnovers, an average of 14.8 per game. In 2018-19, NC State forced 560 turnovers, an average of 15.6 per game. The 560 opponent turnovers are the third-most forced turnovers in program history. In the Kevin Keatts era, NC State is 49-19 (72.1%) when it forces an opponent into 15 or more turnovers.

	Associated Press Top-25 (Feb. 28)			USA Today Coaches Poll Top-25 (Feb. 28)			N	NC State in the Polls		
RK	Team	Record	Pts.	RK	Team	Record	Pts.		AP	USA Today
1.	Gonzaga (46)	24-4	1504	1.	Gonzaga (20)	24-3	771	Preseason	-	-
2.	Arizona	25-3	1360	2.	Duke (9)	25-4	726	Nov. 15	-	-
3.	Baylor (4)	24-5	1342	3.	Arizona	25-3	707	Nov. 22	-	-
4.	Duke (11)	25-4	1306	4.	Baylor (1)	24-5	649	Nov. 29	-	-
5.	Auburn	25-4	1268	5.	Auburn (1)	25-4	643	Dec. 6	-	-
6.	Kansas	23-5	1224	6.	Kentucky (1)	23-6	638	Dec. 13	-	-
7.	Kentucky	23-6	1215	7.	Kansas	23-5	615	Dec. 20	-	-
8.	Purdue	24-5	1129	8.	Providence	24-3	596	Dec. 27	-	-
9.	Providence	24-3	1021	9.	Purdue	24-5	545	Jan. 3	-	-
10.	Wisconsin	23-5	865	10.	Wisconsin	23-5	522	Jan. 10	-	-
11.	Villanova	21-7	861	11.	Villanova	21-7	458	Jan. 17	-	-
12.	Texas Tech	22-7	850	12.	Texas Tech	22-7	415	Jan. 24	-	-
13.	Tennessee	21-7	770	13.	Tennessee	21-7	401	Jan. 31	-	-
14.	Houston	24-4	759	14.	Houston	24-4	376	Feb. 7	-	-
	Arkansas	23-6	759	15.	Arkansas	23-6	356	Feb. 14	-	-
16.	USC	25-4	557	16.	USC	25-4	319	Feb. 21	-	-
17.	UCLA	21-6	498	17.	Illinois	20-8	271	Feb. 28	-	-
18.	UConn	21-7	480	18.	UCLA	21-6	252			
19.	Saint Mary's	24-6	449	19.	UConn	21-7	244			
20.	Illinois	20-8	383	20.	Saint Mary's	24-6	220			
21.	Texas	21-8	364	21.	Texas	21-8	195			
22.	Murray State	28-2	333	22.	Murray State	28-2	166			
23.	Ohio State	18-8	191	23.	Ohio State	18-8	104			
24.	lowa	20-8	99	24.	Alabama	19-10	44			
25.	Alabama	19-10	90	25.	Iowa	20-8	42			

NC STATE IN ACC RANKINGS

(Thru 3/2/22)

Individual

17. 16.

8.

27

84.2

35.8

33.8

Stat

73.2 75.3 -2.1

72.4 41.5

46.9

34.3

-2.6

3.7

11.4

7 2

10.2 13.1

+2.7

	marviadai								
Sco	ring								
5.	Dereon Seabron								
8.	Terquavion Smith								
Rebounding									
2.	Dereon Seabron								

Offensive Rebounding

4. Dereon Seabron

15. Ebenezer Dowuona

Field Goal Percentage

6. Dereon Seabron

Three-Point Field Goals Per Game

1. Terquavion Smith

Three-Point Field Goal Percentage

3. Terquavion Smith

Free Throw Percentage

4. Jericole Hellems

Blocked Shots

5. Ebenezer Dowuona

Minutes

Dereon Seabron
 Jericole Hellems

Team

Category	Rank
Scoring Offense	6th
Scoring Defense	15th
Scoring Margin	13th
Free Throw %	10th
Field Goal %	15th
Field Goal % Defense	15th
3-Point FG Made/Game	6th
3-Point FG %	10th
Offensive Rebounds/Game	1st
Rebounding Margin	14th
Blocked Shots	8th
Assists	14th
Steals	4th
Turnovers	4th
Forcing Turnovers	4th
Turnover Margin	2nd
Assist/Turnover Ratio	10th

HELLEMS IS 55TH PLAYER IN PROGRAM HISTORY TO SCORE 1000 POINTS

■ Senior forward Jericole Hellems scored his 1,000th career point in the Pack's game at Miami on Dec. 29. He is the 55th player in program history to reach the 1,000-point plateau.

				NC Sta	te Caree
.3	Rk	Name	Years	GP	Points
.1	35.	Kevin Thompson	1990-93	118	1,250
	36.	Ernie Myers	1983-86	135	1,249
	37.	C.C. Harrison	1995-98	115	1,245
.2	38.	Tracy Smith	2008-11	106	1,240
	39.	Jericole Hellems	2018-pres.	123	1,231

REPLACE THE LEADING SCORER? NOTHING NEW FOR KEATTS

■ NC State lost its leading scorer from the previous season as Devon Daniels and his team-best 16.5 points per game average graduated. The loss of the previous season's leading scorer is nothing new for Keatts. Since he became head coach of the Pack in the spring of 2017 he has had to replace the team's leading scorer each season.

Replacing Leading Scorer under Keatts

	Season	Previous Season Leading Scorer	Leading Scorer That Season	
3.03	2017-18	Dennis Smith, Jr. (18.1)	Allerik Freeman (16.1)	
	2018-19	Allerik Freeman (16.1)	Torin Dorn (14.0)	
	2019-20	Torin Dorn (14.0)	C.J. Bryce (13.3)	
37.4	2020-21	C.J. Bryce (13.3)	Devon Daniels (16.50	
	2021-22	Devon Daniels (16.5)	?	

■ As a program, NC State has not had a player repeat as scoring leader since C.J. Leslie led the team in scoring in the 2011-12 and 2012-13 seasons.

DEREON SEABRON NAMED ACC PLAYER OF THE WEEK (TWO TIMES)

Redshirt sophomore guard Dereon Seabron has been named ACC Player of the Week on Monday, Nov. 15 and Monday, Dec. 6 to start this season.

■ Seabron posted double-doubles in NC State's two opening week wins. He had a then-career-high 18 points and 12 rebounds in the win over Bucknell. He followed up by resetting his career-high with 21 points and 10 rebounds against Colgate. Seabron hit the game-winning free throws, breaking a 74-74 tie, with two seconds remaining against Colgate.

■ In the first games of December, Seabron had career-highs in points (39) and rebounds (19) to lead the Pack to a 4 OT win over Nebraska on Dec. 1. He followed up with 11 points and nine rebounds in the Pack's ACC-opener against Louisville.

NC STATE ADDS THREE TALENTED SIGNEES IN 2021 CLASS TO THIS YEAR'S ROSTER

■ NC State has added three four-star freshmen to this year's roster in Breon Pass (Reidsville, N.C.), Ernest Ross (Alachua, Fla.) and Terquavion Smith (Greenville, N.C.)

■ Smith won three consecutive North Carolina Class 2A State Titles and was named North Carolina Mr. Basketball and North Carolina Gatorade Player of the Year. Ross was named Player of the Year in Florida by the coaches association and led his high school to the state championship game, while Pass is one of the more decorated dual-sport signees in NC State history. Pass had power five offers to play both college basketball and college football. Pass averaged 32.6 points and 12.3 rebounds per game on the basketball court and caught 35 passes for 758 yards and 11 touchdowns on the football field as a senior.

NC STATE ADDS TWO SIGNEES IN FALL CLASS

■ NC State signed two playes on the first day of the fall signing period on Nov. 10. The Pack added Shawn Phillips (Dayton, Ohio) and LJ Thomas (Stone Mountain, Ga.) to the program. Both players will join the team for the 2022-23 season

- Phillips is a four-star prospect according to ESPN and Rivals. He's ranked as the No. 98 overall prospect in the country according to Rivals and is playing his senior season at Dream City Christian School in Glendale, Ariz.

- Thomas is a four-star prospect by ESPN and the No. 138 overall recruit in the country according to 247Sports. He averaged 18.5 points, 4.2 assists and 3.5 rebounds per game while shooting 44 percent from the

PERCENTAGE RETURNING/LEADERS

Stat	Returning	Total	% Returning	Returning Leader	Last Season's Leader
Points	1015	1820	55.8%	Jericole Hellems (12.9)	Devon Daniels (16.5)
Rebounds	539	1142	47.2%	Manny Bates (5.9)	Manny Bates (5.9)
Assists	179	328	54.6%	Cam Hayes (3.1)	Cam Hayes (3.1)
Blocks	84	106	79.2%	Manny Bates (64)	Manny Bates (64)
Steals	107	202	53.0%	Cam Hayes (29)	Shakeel Moore (35)
Three-Point FGs	91	167	54.5%	Jericole Hellems (31)	Braxton Beverly (32)
Minutes Played	2989	5025	59.5%	Jericole Hellems (785)	Jericole Hellems (785)

	OVERALL RECORD: 73-57									
Date	Site	Seed	Opponent (Seed)	W/L	Score	Margin				
3/4/54	Raleigh, N.C.	4	North Carolina (5)	W	52-51	+1				
3/5/54	Raleigh, N.C.	4	Duke (1)	W	79-75	+4				
3/6/54	Raleigh, N.C.	4	Wake Forest (3)	W	82-80 ot	+2				
3/3/55	Raleigh, N.C.	1	Clemson (8)	W	101-76	+25				
3/4/55	Raleigh, N.C.	1 1	Wake Forest (4)	W	85-70 87-77	+15 +10				
3/5/55 3/1/56	Raleigh, N.C. Raleigh, N.C.	1	Duke (2) Clemson (8)	W	87-77 88-84	+10				
3/2/56	Raleigh, N.C.	1	Duke (4)	W	91-79	+12				
3/3/56	Raleigh, N.C.	i	Wake Forest (3)	W	76-64	+12				
3/7/57	Raleigh, N.C.	5	Wake Forest (4)	Ĺ	57-66	-9				
3/6/58	Raleigh, N.C.	2	South Carolina (7)	W	66-61	+5				
3/7/58	Raleigh, N.C.	2	North Carolina (3)	L	58-64	-6				
3/5/59	Raleigh, N.C.	1	South Carolina (8)	W	75-72 (ot)	+3				
3/6/59	Raleigh, N.C.	1	Virginia (5)	W	66-63	+3				
3/7/59	Raleigh, N.C.	1 6	North Carolina (2) Maryland (3)	W	80-56 74-58	+24 +16				
3/3/60 3/4/60	Raleigh, N.C. Raleigh, N.C.	6	Wake Forest (2)	L VV	66-71	+10 -5				
3/2/61	Raleigh, N.C.	3	South Carolina (6)	Ĺ	78-80	-3 -2				
3/1/62	Raleigh, N.C.	3	Clemson (6)	Ĺ	67-46	-21				
2/28/63	Raleigh, N.C.	5	Clemson (4)	W	79-78	+1				
3/1/63	Raleigh, N.C.	5	Duke (1)	L	65-82	-17				
3/5/64	Raleigh, N.C.	8	Duke (1)	L	44-75	-31				
3/4/65	Raleigh, N.C.	2	Virginia (7)	W	106-69	+37				
3/5/65	Raleigh, N.C.	2	Maryland (3)	W	76-67	+9				
3/6/65	Raleigh, N.C.	2	Duke (1)	W	91-85	+6				
3/3/66	Raleigh, N.C.	2	Virginia (7)	W	86-77	+9 +13				
3/4/66 3/5/66	Raleigh, N.C. Raleigh, N.C.	2	South Carolina (6) Duke (1)	W L	75-62 66-71	+13 -5				
3/9/67	Greensboro, N.C.	8	North Carolina (1)	Ĺ	53-56	-3				
3/7/68	Charlotte, N.C.	3	Maryland (6)	W	63-54	+9				
3/8/68	Charlotte, N.C.	3	Duke (2)	W	12-10	+2				
3/9/68	Charlotte, N.C.	3	North Carolina (1)	L	50-87	-37				
3/6/69	Charlotte, N.C.	4	Wake Forest (5)	L	73-81	-8				
3/5/70	Charlotte, N.C.	3	Maryland (6)	W	67-57	+10				
3/6/70	Charlotte, N.C.	3	Virginia (7)	W	67-66	+1				
3/7/70	Charlotte, N.C.	3	South Carolina (1)	W	42-39 (2ot)	+3				
3/11/71 3/12/71	Greensboro, N.C. Greensboro, N.C.	6 6	Duke (3) South Carolina (2)	W L	68-62 56-69	+7 -13				
3/9/72	Greensboro, N.C.	5	Duke (4)	Ĺ	60-73	-13				
3/9/73	Greensboro, N.C.	1	Virginia (5)	W	63-51	+12				
3/10/73	Greensboro, N.C.	1	Maryland (3)	W	76-74	+2				
3/8/74	Greensboro, N.C.	1	Virginia (4)	W	87-66	+21				
3/9/74	Greensboro, N.C.	1	Maryland (2)	W	103-100 (ot)	+3				
3/6/75	Greensboro, N.C.	4	Virginia (5)	W	91-85	+6				
3/7/75	Greensboro, N.C.	4	Maryland (1)	W	87-85	+2				
3/8/75	Greensboro, N.C.	4 3	North Carolina (2)	L L	66-70 75-63	-4 -12				
3/4/76 3/3/77	Landover, Md. Greensboro, N.C.	5 5	Virginia (6) Maryland (4)	W	75-65 82-72	+10				
3/4/77	Greensboro, N.C.	5	North Carolina (1)	Ľ	56-70	-14				
3/1/78	Greensboro, N.C.	3	Maryland (6)	Ĺ	108-109 (3ot					
3/1/79	Greensboro, N.C.	6	Virginia (3)	W	82-78	+4				
3/2/79	Greensboro, N.C.	6	Duke (2)	L	59-62	-3				
2/28/80	Greensboro, N.C.	3	Duke (6)	L	62-68	-6				
3/5/81	Landover, Md.	7	North Carolina (2)	L	54-69	-15				
3/5/82	Greensboro, N.C.	4	Maryland (5)	W	40-28	+12				
3/6/82	Greensboro, N.C.	4 4	North Carolina (1) Wake Forest (5)	L W	46-58	-12				
3/11/83 3/12/83	Atlanta, Ga. Atlanta, Ga.	4	North Carolina (1)	W	71-70 91-84 (ot)	+1 +7				
3/13/83	Atlanta, Ga.	4	Virginia (2)	W	81-78	+3				
3/9/84	Greensboro, N.C.	7	Maryland (2)	ï	63-69	-6				
3/8/85	Atlanta, Ga.	3	Clemson (6)	W	70-63	+7				
3/9/85	Atlanta, Ga.	3	North Carolina (2)	L	51-57	-6				
3/7/86	Greensboro, N.C.	4	Virginia (5)	L	62-64	-2				
3/6/87	Landover, Md.	6	Duke (3)	W	71-64 (ot)	+7				
3/7/87	Landover, Md.	6	Wake Forest (7)	W	77-73 (2ot)	+4				
3/8/87	Landover, Md.	6	North Carolina (1)	W	68-67	+1				
3/11/88	Greensboro, N.C.	2	Clemson (7)	W L	79-72	+7				
3/12/88 3/10/89	Greensboro, N.C. Atlanta, Ga.	2 1	Duke (3) Maryland (8)	L	71-73 49-71	-2 -22				
3/9/90	Charlotte, N.C.	6	Georgia Tech (3)	Ĺ	67-76	-22 -9				
3/8/91	Charlotte, N.C.	4	Georgia Tech (5)	W	82-68	+14				
3/9/91	Charlotte, N.C.	4	Duke (1)	Ľ	72-93	-21				
3/12/92	Charlotte, N.C.	7	Florida State (2)	Ĺ	80-93	-13				
3/11/93	Charlotte, N.C.	9	Maryland (8)	L	55-76	-21				
3/10/94	Charlotte, N.C.	9	Clemson (8)	L	63-76	-13				

ACC CHAMPIONSHIPS

Year	Site	Championship Game
1954	Raleigh, N.C.	NC State 82, Wake Forest 80 (ot)
1955	Raleigh, N.C.	NC State 87, Duke 77
1956	Raleigh, N.C.	NC State 76, Wake Forest 64
1959	Raleigh, N.C.	NC State 80, North Carolina 56
1965	Raleigh, N.C.	NC State 91, Duke 85
1970	Charlotte, N.C.	NC State 42, South Carolina 39 (2ot)
1973	Greensboro, N.C.	NC State 76, Maryland 74
1974	Greensboro, N.C.	NC State 103, Maryland 100 (ot)
1983	Atlanta, Ga.	NC State 81, Virginia 78
1987	Landover, Md.	NC State 68, North Carolina 67

VS. OPPONENTS

Boston College
Clemson
Duke9-17
Florida St5-1
Georgia Tech3-3
Maryland
Miami
North Carolina4-12
Pittsburgh2-0
Virginia
Virginia Tech2-0
Wake Forest 9-4
South Carolina
30uui Garoiiia4-2
<u>Syracuse</u> 1-1
<u>Syracuse</u> . <u>1-1</u> Total

NC STATE RECORD BY ROUND, SEED, SITE

Record By Round
First Round9-7
Second Round4-3
Quarterfinals
Semifinals
Championship
Record By Seed
#1 seed
#2 seed8-4
#3 seed6-7
#4 seed14-8
#5 seed8-8
#6 seed7-5
#7 seed5-7
#8 seed5-6
#9 seed1-4
#10 seed3-3
#11 seed2-1
#12 seed1-2
#13 seed0-1
Record By Opponent Seed
#1 seed9-14
#2 seed
#3 seed11-6
#4 seed8-2
#5 seed10-5
#6 seed5-6
#7 seed9-3
#8 seed
#9 seed2-1
#10 seed2-0
#11 seed
#12 seed2-2
#13 seed
Record By Site Raleigh
Greensboro
Charlotte
Landover, Md
Atlanta
Washington, D.C
Tampa, Fla
Brooklyn, N.Y
DIOUKIYII, IN.TU-Z

ACC TOURNAMENT MVP

Ronnie Shavlik, 1955
Vic Molodet, 1956
Lou Pucillo, 1959
Larry Worsley, 1965*
Vann Williford, 1970

Tommy Burleson, 1973
Sidney Lowe, 1983
Vinny Del Negro, 1987

*Renamed the Everett Case Award in 1965.

Date	Site	Seed	Opponent (Seed)	W/L	Score	Margin
3/9/95	Greensboro, N.C.	8	Duke (9)	L	70-83	-13
3/7/96	Greensboro, N.C.	9	Florida State (8)	W	80-65	+15
3/8/96	Greensboro, N.C.	9	Georgia Tech (1)	L	73-88	-15
3/6/97	Greensboro, N.C.	8	Georgia Tech (9)	W	60-46	+14
3/7/97	Greensboro, N.C.	8	Duke (1)	W	66-60	+6
3/8/97	Greensboro, N.C.	8	Maryland (5)	W	65-58	+7
3/9/97	Greensboro, N.C.	8	North Carolina (3)	L	54-64	-10
3/5/98	Greensboro, N.C.	8	Florida State (7)	W	65-63	+2
3/6/98	Greensboro, N.C.	8	North Carolina (2)	L	46-73	-27
3/5/99	Charlotte, N.C.	5	Wake Forest (4)	W	66-52	+14
3/6/99	Charlotte, N.C.	5	Duke (1)	L	68-83	-15
3/10/00	Charlotte, N.C.	6	Virginia (3)	W	76-65	+11
3/11/00	Charlotte, N.C.	6	Maryland (2)	L	61-64	-3
3/9/01	Atlanta, Ga.	7	Duke (2)	L	61-76	-3 -15
	Charlotte, N.C.	4		W	92-72	+20
3/8/02	Charlotte, N.C.	4	Virginia (5)	W	86-82	
3/9/02	Charlotte, N.C.	4	Maryland (1) Duke (2)	L VV	61-91	+4 20
3/10/02	Greensboro, N.C.		Georgia Tech (5)	W		-30
3/14/03	Greensboro, N.C.	4	•	W	71-65	+6
3/15/03	•	4	Wake Forest (1)		87-83	+4
3/16/03	Greensboro, N.C.	4	Duke (3)	L	77-84	-7
3/12/04	Greensboro, N.C.	2	Florida State (7)	W	78-71	+7
3/13/04	Greensboro, N.C.	2	Maryland (6)	L	82-85	-3
3/10/05	Washington, D.C.	7	Florida State (10)	W	70-54	+16
3/11/05	Washington, D.C.	7	Wake Forest (2)	W	81-65	+14
3/12/05	Washington, D.C.	7	Duke (3)	L	69-76	-7
3/10/06	Greensboro, N.C.	4	Wake Forest (12)	L	71-82	-11
3/8/07	Tampa, Fla.	10	Duke (7)	W	85-80 (ot)	+5
3/9/07	Tampa, Fla.	10	Virginia (2)	W	79-71	+8
3/10/07	Tampa, Fla.	10	Virginia Tech (3)	W	72-64	+8
3/11/07	Tampa, Fla.	10	North Carolina (1)	L	80-89	-9 10
3/13/08	Charlotte, N.C.	12	Miami (5)	L	50-63	-13
3/12/09	Atlanta, Ga.	10	Maryland (7)	L	69-74	-5
3/11/10	Greensboro, N.C.	11	Clemson (6)	W	59-57	+2
3/12/10	Greensboro, N.C.	11	Florida State (3)	W	58-52	+6
3/13/10	Greensboro, N.C.	11	Georgia Tech (7)	L	54-57	-3
3/10/11	Greensboro, N.C.	10	Maryland (7)	L	67-75	-8
3/8/12	Atlanta, Ga.	5	Boston College (12)	W	78-57	+21
3/9/12	Atlanta, Ga.	5	Virginia (4)	W	67-64	+3
3/10/12	Atlanta, Ga.	5	North Carolina (1)	L	67-69	-2
3/14/13	Greensboro, N.C.	5	Virginia Tech (12)	W	80-63	+17
3/15/13	Greensboro, N.C.	5	Virginia (4)	W	75-56	+19
3/16/13	Greensboro, N.C.	5	Miami (1)	L	71-81	-10
3/13/14	Greensboro, N.C.	7	Miami (10)	W	67-58	+9
3/14/14	Greensboro, N.C.	7	Syracuse (2)	W	66-63	+3
3/15/14	Greensboro, N.C.	7	Duke (3)	L	67-75	-8
3/11/15	Greensboro, N.C.	7	Pittsburgh (10)	W	81-70	+11
3/12/15	Greensboro, N.C.	7	Duke (2)	L	53-77	-24
3/8/16	Washington, D.C.	12	Wake Forest (13)	W	75-72	+3
3/9/16	Washington, D.C.	12	Duke (5)	L	89-92	-3
3/7/17	Brooklyn, N.Y.	13	Clemson (12)	L	61-75	-14
3/7/18	Brooklyn, N.Y.	5	Boston College (12)	L	87-91	-4
3/13/19	Charlotte, N.C.	8	Clemson (9)	W	59-58	+1
3/14/19	Charlotte, N.C.	8	Virginia (1)	L	56-76	-20
3/11/20	Greensboro, N.C.	5	Pitt (13)	W	73-58	+15
3/10/21	Greensboro, N.C.	9	Syracuse (8)	L	68-89	-21

NC STATE ACC TOURNAMENT SINGLE-GAME RECORDS

TEAM HIGH

Points: 108 vs. Maryland (1978)
FGs Attempted: 102 vs. Maryland (1978)

FGs Made: 45 vs. Virginia (1965); vs. Maryland (1978)

Field Goal Pct.: .610 (25-41) vs. Virginia (2000)

3pt FGs Attempted: 28 vs. Duke (1995) 3pt FGs Made: 13 vs. Virginia (2002)

3pt Field Goal Pct.: .722 (13-18) vs. Virginia (2002)

FTs Attempted: 51 vs. Florida State (1996)

FTs Made: 37 vs. Duke (1956)

FT Pct.: 1.000 (22-22) vs. Maryland (1965); (14-14) vs. North Carolina (1987)

Rebounds: 67 vs. Clemson (1955)

Assists: 22 vs. Clemson (1988), Maryland (2002)

TEAM LOWS

Fewest Points: 12 vs. Duke (1968)

Fewest FGs Attempted: 13 vs. Duke (1968)

Fewest FGs Made: 4 vs. Duke (1968)

Lowest FG Pct.: .268 (15-56) vs. Clemson (1962)

Fewest Assists: 0 vs. Duke, 1968 Fewest Rebounds: 12 vs Duke (1968)

Fewest FTs Att.: 5 vs. Duke (1963); vs. Maryland (1973)

Fewest FTs Made: 4 vs. Duke (1968); vs. Maryland (1973); vs. North

Carolina (1977)

Lowest FT Pct.: .389 (7-18) vs. Virginia (1976)

Fewest 3pt FGs Attempted: 3 vs. Clemson (1988)

Fewest 3pt FGs Made: 1 vs. Clemson (1988)

Lowest 3pt FG Pct.: .118 (2-17) vs. Maryland (2011)

INDIVIDUAL

Points: 38, Tommy Burleson vs. Maryland (1974); David Thompson vs.

Virginia (1975)

FGs Made: 18, Tommy Burleson vs. Maryland (1974)

FGs Attempted: 27, Vann Williford vs. Wake Forest (1969)

Field Goal %: 1.000, Art Jones (7-7) vs. Maryalnd; Mike Giomi (5-5) vs.

North Carolina (1987)

Free Throws Made: 13, Julius Hodge vs. Maryland (2004)

Free Throws Attempted: 17, Tiny Pinder vs. Virginia (1979)

Free Throw Percentage: 1.000, Tommy Mattocks (9-9) vs. South Carolina (1966); Vinny Del Negro (9-9) vs. Duke (1987); Ilian Evtimov (8-8) vs. Florida State (2004); Gavin Grant (11-11) vs. Virginia Tech (2007); Dennis Horner

(8-8) vs. Maryland (2009); Cat Barber (12-12) vs. Pittsburgh (2015)

3pt FGs Made: 7, Scott Wood vs. Virginia (2013)

3pt FGs Attempted: 12, Scott Wood vs. Virginia (2013)

Assists: 9, Phil DiNardo vs. Duke (1955); Herb Applebaum vs. Wake Forest (1954); Joe Cafferky vs. Duke (1972); Chris Corchiani vs. Georgia Tech

(1991)

Blocked Shots: 6, Josh Powell vs. Georgia Tech (2003)

Steals: 9, Justin Gainey vs. Virginia (2000)

Rebounds: 23, John Richter vs. South Carolina (1959)

Minutes Played: 50, Rick Anheuser vs. South Carolina (1970); Paul Coder vs. South Carolina (1970); Joe Dunning vs. South Carolina (1970); Ed Leftwich vs. South Carolina (1970); Vann Williford vs. South Carolina (1970)

_	NO CTATE TEARA	DECOL	DC CINCL	C A BAC	FEWEST FREE THROWS			
	<u>NC STATE TEAM</u>	KEUUI	<u> KD9 - 9INGLI</u>	E GAIVIE	1. North Carolina (3/9/97)	Final	Greensboro, N.C.	4
POII	NTS				North Carolina (3/4/77)	Semi	Greensboro, N.C.	4
Rk.		Round	Site	Total	Maryland (3/10/73)	Final	Greensboro, N.C.	4
1.	Maryland (3/1/78)	Quarter	Greensboro, N.C.	108	Duke (3/8/68)	Semi	Charlotte, N.C.	4
2.	Virginia (3/4/65)	Quarter	Raleigh, N.C.	106	Duke (5/6/00)	Sellii	Gilariotte, IV.G.	4
3.	Maryland (3/9/74)	Final	Greensboro, N.C.	103	FREE THROW ATTEMPTS			
	(0, 2, 1 1,					1-4 D-l	C N C	Г1
FEW	VEST POINTS				1. Florida State (3/7/96)	1st Rd.	Greensboro, N.C.	51
1.	Duke (3/8/68)	Semi	Charlotte, N.C.	12	Duke (3/5/54)	Semi	Raleigh, N.C.	51
2.	Maryland (3/5/82)	Quarter	Greensboro, N.C.	40	3. Duke (3/5/55)	Final	Raleigh, N.C.	43
3.	South Carolina (3/7/70)	Final	Charlotte, N.C.	42				
			•		FEWEST FREE THROW ATTEMP			
VIC	TORY MARGIN				1. North Carolina (3/9/97)	Final	Greensboro, N.C.	5
1.	Virginia (3/4/65)	Quarter	Raleigh, N.C.	37	Maryland (3/10/73)	Final	Greensboro, N.C.	5
2.	North Carolina (3/7/59)	Final	Raleigh, N.C.	24	Duke (3/1/63)	Semi	Raleigh, N.C.	5
3.	Boston College (3/8/12)	1st Rd.	Atlanta, Ga.	21				
	Virginia (3/8/74)	Semi	Greensboro, N.C.	21	FREE THROW PERCENTAGE			
					1. North Carolina (3/8/87)	Final	Landover, Md.	1.000 (14-14)
DEF	EAT MARGIN				North Carolina (3/6/82)	Semi	Greensboro, N.C.	1.000 (6-6)
1.	Duke (3/10/02)	Final	Charlotte, N.C.	30	Maryland (3/5/65)	Semi	Raleigh, N.C.	1.000 (22-22)
2.	North Carolina (3/6/98)	Final	Greensboro, N.C.	27	Duke (3/1/63)	Semi	Raleigh, N.C.	1.000 (5-5)
3.	Duke (3/12/15)	Quarter	Greensboro, N.C.	24				
					LOWEST FREE THROW PERCEN	TAGE		
POII	NTS IN A LOSS				1. North Carolina (3/9/85)	Semi	Atlanta, Ga.	.417 (5-12)
1.	Maryland (3/1/78)	Quarter	Greensboro, N.C.	108	2. Virginia (3/9/12)	Quarter	Atlanta, Ga.	.444 (8-18)
2.	Boston College (3/7/18)	2nd Rd.	Brooklyn, N.Y.	87	North Carolina (3/4/77)	Semi	Greensboro, N.C.	.444 (4-9)
3.	Maryland (3/13/04)	Semi	Greensboro, N.C.	82	1	Semi	Charlotte, N.C.	.444 (4-9)
	•				Duke (3/8/68)	Seiiii	Charlotte, N.C.	.444 (4-9)
FIEL	.D GOALS				a DOINT FIELD COAL O			
1.	Maryland (3/1/78)	Quarter	Greensboro, N.C.	45	3-POINT FIELD GOALS		0	
	Virginia (3/4/65)	Quarter	Raleigh, N.C.	45	1. Virginia (3/8/02)	Quarter	Charlotte, N.C.	13
3.	Maryland (3/9/74)	Final	Greensboro, N.C.	44	2. Florida State (3/13/92)	Quarter	Charlotte, N.C.	12
	•				Virginia (3/13/83)	Final	Atlanta, Ga.	12
FEW	VEST FIELD GOALS							
1.	Duke (3/8/68)	Semi	Charlotte, N.C.	4	FEWEST 3-POINT FIELD GOALS			
2.	Maryland (3/5/82)	Quarter	Greensboro, N.C.	9	1. Clemson (3/11/88)	Quarter	Greensboro, N.C.	1
3.	North Carolina (3/6/98)	Final	Greensboro, N.C.	13	2. Five Times			2
FIEL	<u>.D GOAL ATTEMPTS</u>				3-POINT ATTEMPTS			
1.	Maryland (3/1/78)	Quarter	Greensboro, N.C.	102	1. Florida State (3/13/92)	Quarter	Charlotte, N.C.	33
2.	Clemson (3/3/55)	Quarter	Raleigh, N.C.	97	2. Wake Forest (3/10/06)	Quarter	Greensboro, N.C.	29
3.	South Carolina (3/2/61)	Quarter	Raleigh, N.C.	85	3. Duke (3/9/95)	1st Rd.	Charlotte, N.C.	28
							,	
FEW	VEST FIELD GOAL ATTEMPTS	_			FEWEST 3-POINT ATTEMPTS			
1.	Duke (3/8/68)	Semi	Charlotte, N.C.	13	1. Clemson (3/11/88)	Quarter	Greensboro, N.C.	3
2.	Virginia Tech (3/10/07)	Semi	Tampa, Fla.	21	2. North Carolina (3/8/87)	Final	Landover, Md.	6
	Maryland (3/5/82)	Quarter	Greensboro, N.C.	21	Duke (3/6/87)	Quarter	Landover, Md.	6
					Duke (5/0/07)	Quarter	Landover, Iviu.	U
FIEL	.D GOAL PERCENTAGE				2 DOINT DEDCENTACE			
1.	Virginia (3/10/00)	Quarter	Charlotte, N.C.	.610 (25-41)	3-POINT PERCENTAGE	0 .	01 1 1 1 1 1 0	700 (10, 10)
2.	Duke (3/8/07)	1st Rd.	Tampa, Fla.	.608 (31-51)	1. Virginia (3/8/02)	Quarter	Charlotte, N.C.	.722 (13-18)
3.	Virginia (3/8/02)	Quarter	Charlotte, N.C.	.604 (29-48)	2. Duke (3/12/88)	Semi	Greensboro, N.C.	.625 (5-8)
					3. Virginia (3/13/83)	Final	Atlanta, Ga.	.545 (12-22)
	VEST FIELD GOAL PERCENTA							
1.	Clemson (3/1/62)	Quarter	Raleigh, N.C.	.268 (15-56)	LOWEST 3-POINT PERCENTAGE	_		
2.	North Carolina (3/6/98)	Final	Greensboro, N.C.	.283 (13-46)	1. Maryland (3/10/11)	1st Rd.	Greensboro, N.C.	.118 (2-17)
3.	North Carolina (3/9/68)	Final	Charlotte, N.C.	.293 (17-58)	2. Miami (3/13/08)	1st Rd.	Charlotte, N.C.	.133 (2-15)
					3. Virginia (3/14/19)	Quarter	Charlotte, N.C.	.150 (3-20)
<u>POII</u>	NTS/HALF							
1.	Virginia (3/4/65)	Quarter	Raleigh, N.C.	63	REBOUNDS			
2.	Virginia (3/8/74)	Semi	Greensboro, N.C.	58	1. Clemson (3/3/55)	Quarter	Raleigh, N.C.	67
3.	Boston College (3/7/18)	2nd Rd.	Brooklyn, N.Y.	56	2. South Carolina (3/2/61)	Quarter	Raleigh, N.C.	63
					South Carolina (3/5/59)	Quarter	Raleigh, N.C.	63
	<u>/EST POINTS/HALF</u>				Duke (3/5/55)	Final	Raleigh, N.C.	63
1.	Duke (3/8/68)	Semi	Charlotte, N.C.	2				
2.	Duke (3/8/68)	Semi	Charlotte, N.C.	10	FEWEST REBOUNDS			
3.	Maryland (3/5/82)	Quarter	Greensboro, N.C.	13		Semi	Charlotte, N.C.	1/1
	North Carolina (3/4/54)	Quarter	Raleigh, N.C.	13				14
					2. Maryland (3/8/97)	Semi	Greensboro, N.C.	20
	E THROWS				3. North Carolina (3/9/97)	Final	Greensboro, N.C.	21
1.	Duke (3/2/56)	Semi	Raleigh, N.C.	37	DEDOUBLD SAS DOUBL			
2.	Duke (3/5/55)	Final	Raleigh, N.C.	33	REBOUND MARGIN			
3.	Virginia (3/1/79)	Quarter	Greensboro, N.C.	32	1. South Carolina (3/2/61)	Quarter	Raleigh, N.C.	23
					Wake Forest (3/3/56)	Final	Raleigh, N.C.	23
					3. North Carolina (3/7/59)	Final	Raleigh, N.C.	22

ASS	SISTS			
1.	Maryland (3/9/02)	Semi	Charlotte, N.C.	22
	Clemson (3/11/88)	Quarter	Greensboro, N.C.	22
3.	Florida State (3/13/92)	Quarter	Charlotte, N.C.	21
FEV	VEST ASSISTS			
1.	Duke (3/8/68)	Semi	Charlotte, N.C.	0
2.	South Carolina (3/4/66)	Semi	Raleigh, N.C.	3
3.	Duke (3/5/66)	Final	Raleigh, N.C.	4
BLO	CKED SHOTS			
1.	Georgia Tech (3/14/03)	Quarter	Greensboro, N.C.	10
2.	Maryland (3/5/82)	Quarter	Greensboro, N.C.	6
3.	Miami (3/16/13)	Semi	Greensboro, N.C.	5
	Wake Forest (3/11/05)	Quarter	Washington, D.C.	5
	Georgia Tech (3/8/91)	Quarter	Charlotte, N.C.	5
STE	ALS			
1.	Florida State (3/5/98)	Semi	Greensboro, N.C.	13
	Florida State (3/7/96)	1st Rd.	Greensboro, N.C.	13
3.	Maryland (3/3/77)	Quarter	Greensboro, N.C.	12
FOU	LS			
1.	Virginia (3/4/65)	Quarter	Raleigh, N.C.	32
2.	Duke (2/28/80)	Quarter	Greensboro, N.C.	31
3.	Virginia (3/1/79)	Quarter	Greensboro, N.C.	29
	Virginia (3/4/76)	Quarter	Landover, Md.	29
	North Carolina (3/9/68)	Final	Charlotte, N.C.	29

OPPONENT TEAM RECORDS - SINGLE GAME

_	I I OITEITI IE/	III III OO	iibo oiita.	0/11/12
POII	NTS			
	Opponent (Date)	Round	Site	Total
1.	Maryland (3/1/78)	Quarter	Greensboro, N.C.	109
2.	Maryland (3/9/74)	Final	Greensboro, N.C.	100
3.	Florida State (3/13/92)	Quarter	Charlotte, N.C.	93
٥.	Duke (3/9/91)	Semi	Charlotte, N.C.	93
	Duke (5/5/51)	Sellii	Gilariotte, IV.C.	33
FIEL	D GOALS			
1.	Maryland (3/9/74)	Final	Greensboro, N.C.	47
2.	Maryland (3/1/78)	Quarter	Greensboro, N.C.	43
3.	Florida State (3/13/92)	Quarter	Charlotte, N.C.	39
	D GOAL ATTEMPTS			
1.	Duke (3/5/55)	Final	Raleigh, N.C.	102
2.	Duke (3/2/56)	Semi	Raleigh, N.C.	86
3.	Clemson (3/3/55)	Quarter	Raleigh, N.C.	83
FIEL	D GOAL PERCENTAGE			
1.	Duke (3/10/02)	Final	Charlotte, N.C.	.635 (33-52)
2.	Florida State (3/13/92)	Quarter	Charlotte, N.C.	.639 (39-61)
3.	Duke (3/9/91)	Semi	Charlotte, N.C.	.618 (34-55)
	E THROWS			
1.	Wake Forest (3/4/60)	Semi	Raleigh, N.C.	37
2.	Duke (2/28/80)	Quarter	Greensboro, N.C.	34
3.	Clemson (3/1/56)	Quarter	Raleigh, N.C.	30
FRFI	E THROW ATTEMPTS			
1.	Wake Forest (3/4/60)	Semi	Raleigh, N.C.	47
2.	Duke (3/2/56)	Semi	Raleigh, N.C.	41
3.	Duke (2/28/80)	Quarter	Greensboro, N.C.	40
Ο.	Duke (2/20/00)	Quarter	dicension, iv.c.	40
FREI	E THROW PERCENTAGE			
1.	North Carolina (3/11/07)	Final	Tampa, Fla.	.958 (23-24)
2.	South Carolina (3/4/66)	Semi	Raleigh, N.C.	.947 (18-19)
3.	Maryland (3/9/02)	Semi	Charlotte, N.C.	.870 (20-23)
	•			
3-P0	DINT FIELD GOALS			
1.	Syracuse (3/10/21	2nd Rd.	Greensboro, N.C.	14
2.	Duke (3/12/05)	Semi	Washington, D.C.	11
	Florida State (3/12/04)	Quarter	Greensboro, N.C.	11

3-P	OINT FIELD GOAL ATTEMPT	S		
1.	Syracuse (3/10/21)	2nd Rd.	Greensboro, N.C.	29
2.	Florida State (3/7/96)	1st Rd.	Greensboro, N.C.	25
3.	Clemson (3/13/19)	2nd Rd.	Charlotte, N.C.	23
	Boston College (3/8/12)	1st Rd.	Atlanta, Ga.	23
	Duke (3/8/07)	1st Rd.	Tampa, Fla.	23
	Duke (3/12/05)	Semi	Washington, D.C.	23
	Florida State (3/12/04)	Quarter	Greensboro, N.C.	23
	Duke (3/16/03)	Final	Greensboro, N.C.	23
2 DC	DINT FIELD GOAL PERCENTA	CE		
3-r t	North Carolina (3/11/07)	Final	Tampa, Fla.	.600 (6-10)
2.	Maryland (3/12/09)	1st Rd.	Atlanta, Ga.	.563 (9-16)
3.	Georgia Tech (3/8/96)	Quarter	Greensboro, N.C.	.529 (9-17)
J.	deorgia recir (5/0/30)	Quarter	dieensbord, N.C.	.323 (3-17)
REB	OUNDS			
1.	Clemson (3/1/62)	Quarter	Raleigh, N.C.	59
2.	Duke (3/5/55)	Final	Raleigh, N.C.	58
3.	Virginia (3/3/66)	Quarter	Raleigh, N.C.	55
	1070			
	ISTS	F: .	01 1 11 0	
1.	Duke (3/10/02)	Final	Charlotte, N.C.	24
2.	Florida State (3/13/92)	Quarter	Charlotte, N.C.	23
3.	Four Times			20
TUR	NOVERS			
1.	Maryland (3/1/78)	Quarter	Greensboro, N.C.	32
2.	Virginia (3/4/76)	Quarter	Landover, Md.	29
3.	Virginia (3/3/66)	Quarter	Raleigh, N.C.	24
٥.	· · · g · · · · · (0, 0, 00)	2		
BL0				
1.	Maryland (3/11/00)	Semi	Charlotte, N.C.	8
_	Clemson (3/10/94)	1st Rd.	Charlotte, N.C.	8
3.	Florida State (3/12/10)	Quarter	Greensboro, N.C.	7
	Maryland (3/1/78)	Quarter	Greensboro, N.C.	7
STE	ΔΙς			
1.	Miami (3/13/08)	1st Rd.	Charlotte, N.C.	11
١.	Georgia Tech (3/14/03)	Quarter	Charlotte, N.C.	11
	Duke (3/10/02)	Final	Charlotte, N.C.	11
	Maryland (3/9/02)	Semi	Charlotte, N.C.	11
	iviai yiailu (3/3/02)	Jeiiii	GHAHULLE, N.C.	11

ſ	NC STATE T	EAWI KEU	JKL	<u> 19 - 10</u>	UKNAN		- 3-P	POINT FIELD GOALS	
P0I	NTS		FRE		ATTEMPTED			. Name	Оррог
1.	2007 (4 games)	316	1.	1954 (3 gar	nes)	110	1.	Scott Wood	Virgin
2.	1956 (3 games)	255	2.	1956 (3 gar		106	2.	Scott Wood	Miam
3.	1997 (4 games)	245		1955 (3 gar	nes)	106		Scott Wood	Florid
							4.	6 Players Tied	(last A
SCC	RING AVG (MIN. 2 GA				PCT (MIN. 2 GAN			o i layers rica	(lust /
	1974 (2 games)	95.0	1.	2004 (2 gai		(36-44)	3-P	OINT FIELD GOAL ATTE	MPTS
	1965 (3 games)	91.0	2.	1963 (2 gar		(30-37)		. Name	Oppor
	1955 (3 games)	91.0	3.	1991 (2-ga	mes) .804	(37-46)	1.	Scott Wood	Virgin
				DOLLNO			"	Ilian Evtimov	Florid
	D GOALS MADE			BOUNDS		105	3.	Scott Wood	Miam
	1965 (3 games)	109	1.	1955 (3 gar		185	0.	Scott Wood	Florid
	2007 (4 games)	106	2.	1959 (3 gar		169 164		Cameron Bennerman	Wake
3.	1975 (3 games)	100	3.	1956 (3 gar	nes)	104		C.C. Harrison	North
	D 00 4 1 0 4TTF44D3	FED	DEI	DOLLNID AVA	MAIN 2 CABACO	•1		Danny Strong	Florid
	<u>.D GOALS ATTEMP1</u>		1.	1955 (3 gar	G (MIN. 2 GAMES	ย 61.7		Daility Ottoring	1 10110
	1955 (3 games)	236	2.			56.3	ERI	EE THROWS	
	1959 (3 games)	215	3.	1959 (3 gar 1956 (3 gar		56.3 54.7		. Name	Оррог
3.	1954 (3 games)	213	ا ا	1990 (9 gal	11091	34.7	1.	Julius Hodge	<u>Oppoi</u> Maryl
cie:	D COAL DCT /sais: o	CAMEC)	AC	<u>SISTS</u>			2.	Tiny Pinder	Virgin
	<u>.D GOAL PCT (MIN. 2</u> 2007 (4 games)		1.	<u>313 3</u> 2007 (4 gai	mes)	55	۷.	David Thompson	Virgin
	, ,	.555 (106-191)	'-	2007 (4 gai		55		David Frioriipson	virgin
	1979 (2 games) 1974 (2 games)	.544 (49-90)	3.	2002 (3 gar		48	EDI	EE TUDOW ATTEMATE	
3.	1974 (2 gaines)	.540 (81-150)	0.	2010 (0 gui	1103/	40		EE THROW ATTEMPTS	0
) D	DINTERS MADE		TIII	RNOVERS			Rk.		Oppor
	2002 (3 games)	30	1.	2007 (4 gai	mes)	61	1.	Tiny Pinder	Virgin
	2005 (3 games)	26	2.	2002 (3 gai		50	2.	Kenny Inge	Florid
	2003 (3 games)	26	3.	2003 (3 gai		45	3.	J.J. Hickson	Miam
	2003 (3 yannes)	20	•	2000 (0 ga.				Julius Hodge	Maryl
3_D(DINTERS ATTEMPT	EN	BLO	OCKS				David Thompson	Virgin
	2005 (3 games)	<u>LD</u> 71	1.	2003 (3 gai	mes)	15			
	1997 (4 games)	70	2.	2013 (3 gar		10		<u>BOUNDS</u>	
	2002 (3 games)	61		2005 (3 gai		10		. Name	Оррог
٥.	2002 (5 games)	01	4.	1982 (2 gar		9	1.	John Richter	South
3-Pi	DINT FG PCT (MIN. 2	GAMES)		, 3.	,		2.	Kenny Carr	Maryl
	1988 (2 games)	.545 (6-11)	STI	EALS				Ronnie Shavlik	Duke
	2002 (3 games)	.492 (30-61)	1.	2010 (3 gar	nes)	28			
	1991 (2 games)	.481 (13-27)		1997 (4 gar	nes)	28	AS	<u>SISTS</u>	
	· · · · · · · · · · · · · · · · · · ·	(10 =1)	3.	2012 (3 gar	nes)	26	Rk.	. Name	Оррог
FRE	E THROWS MADE						1.	Lorenzo Brown	Virgin
	1956 (3 games)	81					2.	Markell Johnson	Pitt (3
2.	2007 (4 games)	80					3.	Chris Corchiani	Georg
3.	1955 (3 games)	79						Joe Cafferky	Duke
	, ,							Herb Applebaum	Wake
	NIC CTATE			COODI	OC CINIC	NI E		Phil DiNardo	Duke
	NC STATE	INDIVIDU <i>F</i>	AL H	ieuuki	72 - 21IAC	JLE .			
		GA	ME				BL	<u>ocks</u>	
		<u> </u>		<u>-</u>			Rk.	. Name	Оррог
	<u>NTS</u>	_		_		_	1.	Josh Powell	Georg
	Name	Opponent			Round	Pts.	2.	Kevin Thompson	Georg
1.	David Thompson	Virginia (3/		-	luarter	38		Thurl Bailey	Maryl
	Tommy Burleson	Maryland (inal	38		•	
3.	David Thompson	Virginia (3/	B/74)	5	Semi	37	ST	EALS	
								. Name	Oppor
	<u>.D GOALS</u>	_		_			1.	Justin Gainey	Virgin
<u>Rk.</u>		Opponent	D / C / =		Round	<u>FG</u>	2.	C.C. Harrison	Florid
1.	Tommy Burleson	Maryland (inal	18	3.	Lorenzo Brown	Bosto
2.	David Thompson	Virginia (3/			Semi	16	3.	Javier Gonzalez	Florid
3.	Larry Worsley	Duke (3/6/6			inal	14		Ishua Benjamin	Duke
	Lou Pucillo	South Caro	lina (3	3/6/58) (luarter	14		ionua Denjamin	Duke
	D 0041 ATTENDE						М	NUTES	
	<u>.D GOAL ATTEMPTS</u>			_		F.C		. Name	0
	Name	Opponent			Round	FGA	1.	. Name Rick Anheuser	Oppor South
1.	Van Williford	Wake Fores			luarter Comi	27 26	1.	Paul Coder	South
,		Wirdinia 197							

2.

David Thompson

Hawkeye Whitney

David Thompson Tommy Burleson

Virginia (3/8/74)

Duke (3/9/72)

Duke (2/28/80) Maryland (3/9/74)

Quarter

Quarter

Finals

Semi

Rk.	Name	Opponent	Round	3FGM
1.	Scott Wood	Virginia (3/15/13)	Quarter	7
2.	Scott Wood	Miami (3/16/13)	Semi	6
	Scott Wood	Florida State (3/12/10)	Quarter	6
4.	6 Players Tied	(last A. Freeman 2018)	2nd. Rd.	5
	DINT FIELD GOAL ATTEN			
Rk.		Opponent	Round	3FGA
1.	Scott Wood	Virginia (3/15/13)	Quarter	12
	Ilian Evtimov	Florida State (3/10/05)	1st Rd.	11
3.	Scott Wood	Miami (3/16/13)	Semi	10
	Scott Wood	Florida State (3/12/10)	Quarter	10
	Cameron Bennerman	Wake Forest (3/10/06)	Quarter	10
	C.C. Harrison	North Carolina (3/6/98)	Quarter	10
	Danny Strong	Florida State (3/7/96)	1st Rd.	10
EDEI	TUDOWE			
	<u>E THROWS</u> Name	Opponent	Round	FTM
1.	Julius Hodge	Maryland (3/13/04)	Semi	13
2.	Tiny Pinder	Virginia (3/1/79)	Quarter	12
۷.	David Thompson	Virginia (3/6/75)	Quarter	12
	Davia i nompoon	v ii giiiia (5/ 5/ 7 5/	Quartor	
FREI	E THROW ATTEMPTS			
Rk.	Name	Opponent	Round	FTA
1.	Tiny Pinder	Virginia (3/1/79)	Quarter	17
2.	Kenny Inge	Florida State (3/5/98)	Quarter	16
3.	J.J. Hickson	Miami (3/13/08)	1st Rd.	15
	Julius Hodge	Maryland (3/13/04)	Semi	15
	David Thompson	Virginia (3/6/75)	Quarter	15
	OLINDO.			
	OUNDS Name	0	Daniel	D-L-
<u>кк.</u> 1.	Name John Richter	Opponent South Carolina (3/5/59)	Round Quarter	Rebs.
1. 2.	Kenny Carr	Maryland (3/3/77)	Quarter	23 21
۷.	Ronnie Shavlik	Duke (3/5/55)	Finals	21
	Holline Shaviik	Duke (5/5/5/	Tillais	21
ASS	ISTS			
Rk.	Name	Opponent	Round	Asts.
1.	Lorenzo Brown	Virginia Tech (3/14/13)	1st Rd.	12
2.	Markell Johnson	Pitt (3/11/20)	2nd Rd.	11
3.	Chris Corchiani	Georgia Tech (3/8/91)	Quarter	9
	Joe Cafferky	Duke (3/9/72)	Quarter	9
	Herb Applebaum	Wake Forest (3/6/54)	Finals	9
	Phil DiNardo	Duke (3/5/55)	Finals	9
BLU Rk.	<u>CKS</u> Name	Opponent	Round	Blks.
1.	Josh Powell	Georgia Tech (3/14/03)	Quarter	6
2.	Kevin Thompson	Georgia Tech (3/8/91)	Quarter	4
	Thurl Bailey	Maryland (3/5/82)	Quarter	4
	,	, (0, 2, 2=)		
STE	<u>ALS</u>			
Rk.	Name	Opponent	Round	Stls.
1.	Justin Gainey	Virginia (3/10/00)	Quarter	9
2.	C.C. Harrison	Florida State (3/5/98)	Semi	6
3.	Lorenzo Brown	Boston College (3/8/12)	1st Rd.	5
	Javier Gonzalez	Florida State (3/12/10)	Quarter	5
	Ishua Benjamin	Duke (3/9/95)	1st Rd.	5
MIN	UTES			
	Name	Opponent	Round	Mins.
1.	Rick Anheuser	South Carolina (3/7/70)	Finals	50
	Paul Coder	South Carolina (3/7/70)	Finals	50
	Joe Dunning	South Carolina (3/7/70)	Finals	50
	Ed Leftwich	South Carolina (3/7/70)	Finals	50
	Vann Williford	South Carolina (3/7/70)	Finals	50
	00011			

26

24

24

24

NC State's Record When At Home7-10
On the Road
Neutral
OT Game1-1
Day Game3-10
Night Game (after 6 p.m.)8-10
Lead at Halftime6-5
Trail at Halftime4-14
Tied at Halftime1-1
Scores 100+ Points 1-0 Scores 90+ Points 2-0
Scores 80+ Points
Scores 70+ Points8-11
Scores 60+ Points11-17
Scores less than 60 Points0-3
Opponent scores 100+ Points1-2
Opponent scores 90+ Points
Opponent scores 80+ Points2-11
Opponent scores 70+ Points4-16
Opponent scores 60+ Points9-20
Opponent scores less than 60 Points2-0
Games decided by 1 point
Games decided by 5 points or less
Games decided by 6-9 points2-6
Games decided by 10-19 points6-7
Games decided by more than 20 points0-2
Leads with 5 minutes to play10-2
Trails with 5 minutes to play1-15
Tied with 5 minutes to play0-3
Shoots 50% or better3-1
Shoots between 40-49%
Opponent shoots 50% or better1-14
Opponent shoots between 40-49%7-4
Opponent shoots under 40%3-2
Ch 200/ h 2 7 12
Shoots 30% or better from 3-point
Opponent shoots 30% or better from 3-point7-15
Opponent shoots under 30% from 3-point4-5
Shoots 70% or better from the FT line7-11 Shoots between 60-69% from the FT line2-6
Shoots under 60% from the FT line2-6
Opponent shoots 70% or better from the FT line7-16
Opponent shoots between 60-69% from the FT line3-2
Opponent shoots under 60% from the FT line 1-2
Committed 15 or more transpare
Commits 15 or more turnovers1-4 Commits fewer than 15 turnovers10-16
Forces 15+ turnovers2-4
Forces fewer than 15 turnovers9-16
Has fewer or same number of turnovers9-17
Outrebounds opponent6-4
Outrebounded by opponent4-14
Ties opponents in rebounding1-2
-
November5-1
December2-5
January
March0-2
Monday
Tuesday4-1
Wednesday2-8 Thursday1-0
Friday0-1
Saturday3-9
Sunday1-1

<u>Opponent</u>		Sta	rting Lineups			Result
Bucknell	Hayes	Morsell	Seabron	Hellems	Bates	W, 88-70
Colgate	Hayes	Morsell	Seabron	Hellems	Dowuona	W, 77-74
vs. Central Connecticut	Hayes	Morsell	Seabron	Hellems	Dowuona	W, 79-65
vs. Oklahoma State	Hayes	Morsell	Seabron	Hellems	Dowuona	L, 68-74
Texas Southern	Hayes	Morsell	Seabron	Hellems	Dowuona	W, 65-57
Louisiana Tech	Hayes	Morsell	Seabron	Hellems	Dowuona	W, 90-81
Nebraska	Hayes	Morsell	Seabron	Hellems	Dowuona	W, 104-100
Louisville	Hayes	Smith	Seabron	Hellems	Dowuona	L, 68-73
Bethune-Cookman	Hayes	Smith	Seabron	Hellems	Dowuona	W, 65-48
vs. Purdue	Hayes	Smith	Seabron	Hellems	Dowuona	L, 72-82
vs. Richmond	Hayes	Smith	Seabron	Hellems	Dowuona	L, 74-83
Wright State	Hayes	Smith	Seabron	Hellems	Dowuona	L, 70-84
at Miami	Hayes	Smith	Seabron	Hellems	Dowuona	L, 83-91
Florida State	Allen	Smith	Seabron	Hellems	Dowuona	L, 81-83
at Virginia Tech	Allen	Smith	Seabron	Hellems	Dowuona	W, 68-63
Clemson	Allen	Smith	Seabron	Hellems	Dowuona	L, 65-70
at Louisville	Allen	Smith	Seabron	Hellems	Dowuona	W, 79-63
at Duke	Allen	Smith	Seabron	Hellems	Dowuona	L, 73-88
Virginia Tech	Allen	Smith	Seabron	Hellems	Dowuona	L, 59-62
Virginia	Morsell	Smith	Seabron	Hellems	Dowuona	W, 77-63
at Notre Dame	Morsell	Smith	Seabron	Hellems	Dowuona	L, 65-73
at North Carolina	Morsell	Smith	Seabron	Hellems	Dowuona	L, 80-100
Syracuse	Morsell	Smith	Seabron	Hellems	Gibson	L, 82-89
Notre Dame	Morsell	Smith	Seabron	Hellems	Gibson	L, 57-69
Wake Forest	Morsell	Smith	Seabron	Hellems	Gibson	L, 51-69
at Pitt	Morsell	Smith	Seabron	Hellems	Gibson	L, 69-71
at Georgia Tech	Morsell	Smith	Seabron	Hellems	Dowuona	W, 76-61
Boston College	Morsell	Smith	Seabron	Hellems	Dowuona	L, 61-69
North Carolina	Morsell	Smith	Seabron	Hellems	Dowuona	L, 74-84
at Wake Forest	Morsell	Smith	Seabron	Hellems	Dowuona	L, 76-101
at Florida State	Morsell	Smith	Seabron	Hellems	Dowuona	L, 76-89

Starting Lineups

W-L

- 5-1 Dowuona, Hayes, Hellems, Morsell, Seabron
- 2-4 Allen, Dowuona, Hellems, Seabron, Smith
- Dowuona, Hellems, Morsell, Seabron, Smith 2-6
- Dowuona, Hayes, Hellems, Seabron, Smith 1-5
- 1-0 Bates, Hayes, Hellems, Morsell, Seabron
- Gibson, Hellems, Morsell, Seabron, Smith

n	110		-4	W:	-t-m	./n	efeat
IV	νia	rqiii	UI	VI	CLOIN	עוו	ereal

	1	2	3	4	5	6	7	8	9	10	11-15	16-19	20-24	25+
Wins	-	-	1	1	1	-	-	1	1	-	3	3	-	-
Losses	-	2	1	-	2	1	1	3	1	2	4	1	1	1

st First Half Points	Most Second Half Point

Most NC State 51 at Georgia Tech (2/15/22) NC State 49 2x; last at North Carolina (1/29/22) Opponents Opponents 56 North Carolina (1/29/22) 60 Wake Forest (3/2/22)

NC State

Opponents

Scored First Point

Jaylon Gibson

Cam Hayes

Fewest Second Half Points

23

19

10

6

5

3

3

2

1

vs. Wake Forest (2/9/22)

Bethune-Cookman (12/9/21)

Fewest First Half Points

vs. Virginia Tech (1/19/22) NC State 21

Pitt (2/12/22) Opponents 26

Largest Halftime Lead

at Georgia Tech (2/15/22) NC State 26 Opponents

Largest Margin of Victory

NC State 18 vs. Bucknell (11/9/21) 25 North Carolina (1/29/22) 25 Wake Forest (3/2/22) Opponents

How Scored First Points Lay-Up 12

Terquavion Smith Dereon Seabron Three-pointer 9 Ebenezer Dowuona 7 Jump Shot Jericole Hellems Dunk 2 Casey Morsell Free Throw Thomas Allen

@PACKMENSBBALL

ΙΝΠΙΝΙΝΙΙΔΙ	DOINTS-	REBOUNDS-ASSISTS
INUIVIUUML	ruinia-	KEBUUNUJ-NJJIJIJ

INUIVIUUAL	ruin	IIS-KE	RUUND2.	'H551	515									
	Thomas		Ebenezer	Greg	Jaylon	Chase	Cam	Jericole	Casey	Alex	Breon	Ernest	Dereon	Terquavion
	Allen	Bates	Dowuona	Gantt	Gibson	Grahan	n Hayes	Hellems	Morsell	Nunnally	Pass	Ross	Seabron	<u>Smith</u>
Bucknell	DNP	0-0-0	2-9-0	DNP	0-2-0	0-0-0	9-3-4	22-4-0	13-6-0	0-0-0	4-3-1	0-1-0	18-12-1	20-3-1
Colgate	0-0-0	INJ	4-4-0	DNP	4-3-1	DNP	10-1-1	4-4-2	22-4-0	DNP	0-0-1	DNP	21-10-4	12-4-2
vs. Central Connecticut		INJ	3-4-0	DNP	4-5-0	0-0-0	10-1-3	4-2-0	8-3-3	0-0-0	7-0-0	0-6-0	24-9-2	11-3-5
vs. Oklahoma State		INJ	2-3-0	DNP	5-4-0	DNP	16-3-1	18-4-0	8-7-2	DNP	DNP	0-0-0	19-10-3	0-2-2
Texas Southern	2-2-2	INJ	1-6-0	DNP	4-3-0	DNP	11-3-5	10-4-1	7-5-0	DNP	2-2-0	0-0-0	21-11-4	7-1-2
Louisiana Tech	DNP	INJ	10-1-0	DNP	2-5-0	DNP	14-3-5	31-4-0	14-3-1	DNP	0-0-1	0-0-0	10-7-5	9-4-4
Nebraska	5-3-0	INJ	4-8-0	DNP	0-0-0	DNP	13-4-2	15-7-4	14-4-0	DNP	3-7-1	2-3-0	39-19-4	9-11-1
	0-0-2	INJ	7-3-0	DNP	0-1-0	DNP	15-3-1	18-5-5	DNP	DNP	0-2-0	0-0-0	11-9-2	17-4-0
Bethune-Cookman	3-2-0	INJ	8-8-0	DNP	0-2-0	0-0-0	6-2-3	13-4-5	DNP	0-0-0	3-0-0	2-1-0	16-13-2	14-4-2
vs. Purdue	0-1-0	INJ	0-2-0	DNP	4-2-1	DNP	12-5-2	12-3-1	3-5-0	DNP	DNP	2-0-0	18-6-4	21-3-2
vs. Richmond	0-0-0	INJ	5-8-0	DNP	2-0-1	DNP	16-2-3	12-4-1	0-4-0	DNP	0-0-0	DNP	21-13-3	18-2-0
Wright State	0-0-0	INJ	4-8-0	DNP	0-1-1	DNP	5-5-3	14-7-1	6-4-1	DNP	0-0-0	4-4-0	10-5-3	27-2-1
at Miami	13-7-3	INJ	4-3-0	DNP	DNP	DNP	0-3-4	24-6-1	4-0-1	DNP	5-2-2	5-0-0	14-11-6	14-4-1
Florida State	9-2-3	INJ	0-3-0	DNP	0-2-0	DNP	2-0-1	8-2-1	2-1-1	DNP	5-4-1	DNP	32-7-7	23-5-3
at Virginia Tech	5-0-3	INJ	2-2-0	DNP	DNP	DNP	4-3-1	15-5-1	0-2-2	DNP	DNP	4-3-0	21-10-3	17-7-1
Clemson	10-3-1	INJ	2-2-0	DNP	0-0-0	DNP	7-3-0	8-7-1	9-4-2	DNP	0-2-0	0-0-0	27-7-3	2-3-1
at Louisville	8-0-4	INJ	6-1-0	DNP	DNP	DNP	3-2-4	19-6-0	0-1-1	DNP	DNP	4-5-0	15-7-5	24-5-1
at Duke	5-1-3	INJ	10-9-1	DNP	4-2-0	DNP	4-0-1	7-7-1	3-1-0	DNP	5-0-2	INJ	16-10-2	19-2-1
Virginia Tech	0-0-0	INJ	2-5-1	DNP	4-1-0	DNP	0-1-3	15-4-2	11-4-0	DNP	0-1-0	INJ	13-5-4	14-1-0
Virginia	0-0-2	INJ	6-5-0	DNP	0-1-0	0-0-0	0-0-0	21-2-3	12-7-0	DNP	5-1-1	INJ	13-6-5	20-2-3
at Notre Dame	0-0-0	INJ	6-6-0	DNP	0-0-0	DNP	10-2-1	14-4-2	10-8-0	DNP	0-1-2	INJ	21-8-1	4-7-2
at North Carolina		INJ	3-4-1	DNP	0-3-0	0-0-0	0-2-3	25-7-0	7-5-1	0-0-0	2-0-0	INJ	2-3-2	34-2-2
	11-3-1	INJ	DNP	DNP	14-6-0	DNP	0-0-5	3-1-2	9-1-2	DNP	3-2-2	INJ	17-8-5	25-6-3
Notre Dame	0-1-1	INJ	2-3-0	DNP	0-2-0	DNP	11-4-1	0-1-0	11-3-0	DNP	0-0-0	INJ	14-9-3	19-5-2
Wake Forest	0-0-0	INJ	6-0-0	DNP	2-11-2	DNP	2-6-3	9-3-1	2-3-1	DNP	0-0-0	INJ	22-7-1	8-2-4
	14-1-1	INJ	5-2-0	DNP	4-0-0	DNP	7-2-0	10-4-1	6-1-0	DNP	DNP	INJ	17-5-3	6-7-6
	0-4-1	INJ	4-2-0	DNP	0-2-0	0-0-0	14-5-2	15-7-1	6-4-2	0-0-0	DNP	INJ	11-10-0	26-8-3
•	0-0-0	INJ	4-7-2	DNP	0-2-0	DNP	2-0-1	8-4-1	6-2-1	DNP	0-3-1	INJ	20-3-2	21-7-2
North Carolina	INJ	INJ	4-1-0	DNP	4-3-2	DNP	16-4-2	11-3-1	4-1-1	DNP	4-3-1	INJ	11-2-1	20-5-2
at Wake Forest	INJ	INJ	4-2-1	DNP	10-3-0	0-0-0	3-1-0	18-6-3	10-7-0	DNP	4-1-0	INJ	5-3-1	22-3-4
at Florida State	INJ	INJ	2-3-0	DNP	3-8-1	DNP	1-1-0	21-7-0	2-2-0	DNP	DNP	INJ	17-4-5	30-3-0
at i ioi iaa otato			200	5111	001	D.111		2170		5141	5141		17 10	00 0 0
Points Leader*		ason	Career		Blocks Lead		Season	Career		20+ Rebo	unds	Seaso	n C	areer
Jericole Hellems		6	17		Manny Bate		10	41		40. A:-	4-	C	0	
Dereon Seabron		12 12	13 12		Ebenezer D		18 9	18 14		10+ Assis	its	Seaso	n c	areer
Terquavion Smith Thomas Allen	I	12	3		Jericole He Terquavion		9	9		Double-D	oubles	Seaso	. r	areer
Cam Hayes			2		Jaylon Gibs		3 7	8		Dereon S		36asu 11	II 6	12
Manny Bates			1		Dereon Sea		1	3		Manny B				2
Casey Morsell		1	i 1		Thomas Alle		1	2		Jericole I				1
04007 111010011		•	•		Cam Hayes		i	<u>-</u>						-
Rebounds Leade	r* Se	ason	Career		Casey Mors	ell	1	1		Triple-Do	ubles	Seaso	n C	areer
Dereon Seabron		22	26							•				
Manny Bates			13		10+ Points		Season	Career						
Jericole Hellems		2	14		Jericole He		22	61			ws in Fin	al 4 Min	utes of 2ı	nd Half (&
Ebenezer Dowud	na	3	3		Dereon Sea		29	32		OT)	_			
Casey Morsell	_	3	3		Terquavion		23	23		Jaylon Gi		2-2		1.000
Terquavion Smith	1	3	3		Thomas Alle	2 11	4	19		Jericole I		18-20		.900
Jaylon Gibson Thomas Allen		2	2 1		Cam Hayes Manny Bate	10	13	19 14		Thomas A		5-6		.833
Homas Allen			1		Casey Mors	دة الم	9	14		Casey Mo		4-5		.800
Assists Leader*	Sa	ason	Career		Ebenezer D		2	2		Dereon S		37-52		.712
Dereon Seabron		18	19		Jaylon Gibs		2	2		Terquavio		11-17		.647
Cam Hayes		8	18		24,1011 0103		_	_		Cam Hay	es	6-10		.600
Jericole Hellems	;	4	9		20+ Points		Season	Career		Ebenezer	Dowuona			.500
Terquavion Smith		8	8		Terquavion	Smith	13	13		Ernest Ro	SS	2-4		.500
Thomas Allen		2	5		Dereon Sea		11	11		Breon Pa	SS	2-4		.500
Manny Bates			1		Jericole He		6	10						
Ebenezer Dowuo	na	1	1		Manny Bate	es		1		-includes t	ies/NC Sta	te only		
Jaylon Gibson		1	1		Cam Hayes		1	1				,		
Breon Pass		1	1		Casey Mors	ell	1	1						
Ctoolalas da*			C		20. Dai-4-		C	C						
Steals Leader*		ason	Career		30+ Points	bron	Season	Career						
Jericole Hellems Dereon Seabron		9 10	24 13		Dereon Sea Terguavion		2 2	2 2						
Terquavion Smith		10	13		Jericole He		1	1						
Cam Hayes		4	10		JUNE 118		'	'						
Casey Morsell		7	7		10+ Reboun	ds	Season	Career						
Thomas Allen		2	5		Dereon Sea		11	12						
Ebenezer Dowuo	na	4	4		Manny Bate			3						
Manny Bates			1		Jericole He			1						
•														

NC STATE GAME	-BY-GAME RESULT	E LEADERS POINTS	REBOUNDS	ASSISTS	STEALS	BLOCKS
Bucknell	W, 88-80	Jericole Hellems - 24	Dereon Seabron - 12	Cam Hayes - 4	Terguavion Smith - 4	Ebenezer Dowuona - 2
Colgate	W, 77-74	Casey Morsell - 22	Dereon Seabron - 10	Dereon Seabron - 4	Jericole Hellems - 2	Jericole Hellems - 1 Terquavion Smith - 1
vs. Central Connecticut	W, 79-65	Dereon Seabron - 24	Dereon Seabron - 9	Terquavion Smith - 5	Dereon Seabron - 3	Ebenezer Dowuona - 1 Casey Morsell - 1 Terquavion Smith - 1
vs. Oklahoma State	L, 68-74	Dereon Seabron - 19	Dereon Seabron - 10	Dereon Seabron - 3	Ebenezer Dowuona - 3	Jaylon Gibson - 2
Texas Southern	W, 65-57	Dereon Seabron - 21	Dereon Seabron - 11	Cam Hayes - 5	Dereon Seabron - 3	Cam Hayes - 2 Jericole Hellems - 2
Louisiana Tech	W, 90-81	Jericole Hellems - 31	Dereon Seabron - 7	Cam Hayes - 5 Dereon Seabron - 5	Dereon Seabron - 5	Ebenezer Dowuona - 6
Nebraska	W, 104-100	Dereon Seabron - 39	Dereon Seabron - 19	Jericole Hellems - 4 Dereon Seabron - 4	Ebenezer Dowuona - 2 Casey Morsell - 2 Dereon Seabron - 2	Ebenezer Dowuona - 8
Louisville	L, 68-73	Jericole Hellems -18	Dereon Seabron - 9	Jericole Hellems - 5	Jericole Hellems - 3	Ebenezer Dowuona - 2
Bethune-Cookman	W, 65-48	Dereon Seabron - 16	Dereon Seabron - 13	Jericole Hellems - 5	Jericole Hellems - 3	Ebenezer Dowuona - 4
vs. Purdue	L, 72-82	Terquavion Smith - 21	Dereon Seabron - 6	Dereon Seabron - 4	Terquavion Smith - 2	Ebenezer Dowuona - 2
vs. Richmond	L, 74-83	Dereon Seabron - 21	Dereon Seabron - 13	Cam Hayes - 3 Dereon Seabron - 3	Jericole Hellems - 3	Ebenezer Dowuona - 3
Wright State	L, 74-83	Terquavion Smith - 27	Ebenezer Dowuona - 8	- · · / · · ·	Jericole Hellems -2	Ebenezer Dowuona - 1
at Miami	L 02 04	Jericole Hellems - 24	Dereon Seabron - 11	Dereon Seabron - 3 Dereon Seabron - 6	Terquavion Smith - 2 Terquavion Smith - 3	Jericole Hellems - 1
at Miami Florida State	<u>L, 83-91</u> L. 81-83	Dereon Seabron - 32	Dereon Seabron - 11	Dereon Seabron - 6	Dereon Seabron - 2	Ebenezer Dowuona - 2 Ebenezer Dowuona - 2
at Virginia Tech	W. 68-63	Dereon Seabron - 21	Dereon Seabron - 10	Thomas Allen - 3	Cam Hayes - 2	Ebenezer Dowuona - 2
at virginia 16011	¥¥, 00-03	Dereon Seabion - 21	Detecti deabtoil - 10	Dereon Seabron - 3	Jericole Hellems - 2 Terguavion Smith - 2	Ebellezel Downolla - 5
Clemson	L, 65-70	Dereon Seabron - 27	Dereon Seabron - 7	Dereon Seabron - 3	Jericole Hellems - 4	Jaylon Gibson - 1 Dereon Seabron - 1
at Louisville	W, 79-63	Terquavion Smith - 24	Dereon Seabron - 7	Dereon Seabron - 5	Terquavion Smith - 3	Jericole Hellems - 3
at Duke	L, 73-88	Terquavion Smith - 19	Dereon Seabron - 10	Thomas Allen - 3	Cam Hayes - 3	Ebenezer Dowuona - 1 Jaylon Gibson - 1 Terguavion Smith - 1
Virginia Tech	L, 59-62	Jericole Hellems - 15	Ebenzer Dowuona - 5 Dereon Seabron - 5	Dereon Seabron - 4	Casey Morsell - 3 Terquavion Smith - 3	Jericole Hellems - 1
Virginia	W, 77-63	Jericole Hellems - 21	Casey Morsell - 7	Dereon Seabron - 5	Casey Morsell - 2 Dereon Seabron - 2 Terquavion Smith - 2	Jericole Hellems - 2
at Notre Dame	L, 65-73	Dereon Seabron - 21	Casey Morsell - 8 Dereon Seabron - 8	Jericole Hellems - 2 Breon Pass - 2 Terguavion Smith - 2	Terquavion Smith - 2	Terquavion Smith - 1
at North Carolina	L, 80-100	Terquavion Smith - 34	Jerciole Hellems - 7	Cam Hayes -3	Terquavion Smith - 4	Thomas Allen - 1 Jaylon Gibson - 1 Terguavion Smith - 1
Syracuse	L, 82-89	Terquavion Smith - 25	Dereon Seabron - 8	Cam Hayes - 5 Dereon Seaborn - 5	Thomas Allen - 2 Dereon Seabron - 2	Jaylon Gibson - 1 Terquavion Smith - 1
Notre Dame	L, 57-69	Terquavion Smith - 19	Dereon Seabron - 9	Dereon Seabron - 3	Dereon Seabron - 3	Ebenezer Dowuona - 1 Jaylon Gibson - 1 Jericole Hellems - 1 Terguavion Smith - 1
Wake Forest	L, 51-69	Dereon Seabron - 22	Jaylon Gibson - 11	Terquavion Smith - 4	Ebenezer Dowuona - 1 Cam Hayes - 1 Dereon Seabron - 1	Jaylon Gibson - 2
at Pitt	L, 69-71	Dereon Seabron - 17	Terquavion Smith - 7	Terquavion Smith - 6	Terquavion Smith - 2	Ebenezer Dowuona - 3
at Georgia Tech	W, 76-61	Terquavion Smith - 26	Dereon Seabron - 10	Terquavion Smith - 3	Thomas Allen - 1 Ebenezer Dowuona - 1 Cam Hayes - 1 Jericole Hellems - 1 Terquavion Smith - 1	Ebenezer Dowuona - 3
Boston College	L, 61-69	Terquavion Smith - 21	Ebenezer Dowuona - 7 Terquavion Smith - 7	Ebenezer Dowuona - 2 Dereon Seabron - 2 Terguavion Smith - 2	Casey Morsell - 2	Ebenezer Dowuona - 5
North Carolina	L, 74-84	Terquavion Smith - 20	Terquavion Smith - 5	Jaylon Gibson - 2 Cam Hayes - 2	Jericole Hellems - 2 Casey Morsell - 2	Ebenezer Dowuona - 1 Jericole Hellems - 1
at Wake Forest	L, 76-101	Terquavion Smith - 22	Casey Morsell - 7	Terquavion Smith - 2 Terquavion Smith - 4	Dereon Seabron - 2 Casey Morsell - 3	Terquavion Smith - 1 Terquavion Smith - 2
at wake Forest at Florida State	L, 76-101 L, 76-89	Terquavion Smith - 30	Jaylon Gibson - 8	Dereon Seabron - 5	Casey Morsell - 2	Jericole Hellems - 2
at i iviiud Stale	L, /U-0J	rerquavion Silliti - 30	อลงเบเเ นเมริบเเ - 0	PELEOU SEADIOU - 3	Casey MUISEII - Z	Jenicole Hellellis - Z

TEAM GAME-BY-GAME STATS

TEMPI OMPLE D									REBOUNDS								PTS. AT
	DATE	RESULT	FG-A	PCT.	3FG-A		FT-A	PCT.	O-D-TOTAL	PF	PTS.	A	TO	BLK	ST	MIN.	HALF
Bucknell			29-63	.460	9-31	.290	3-4	.750	8-24-32	17	70	14	17	1	1	200	40
at NC State	Nov. 9	W, 88-70	33-72	.458	7-25	.280	15-20	.750	17-26-43	12	88	7	88	2	13	200	<u>40</u>
Colgate			25-55	.455	12-28	.429	12-15	.800	10-19-29	18	74	19	11	2	3	200	37
at NC State		W, 77-74	28-57	.491	4-15	.267	17-21	.810	10-21-31	12	77	11	6	2	6	200	38
Central Connecticut		W 70 CE	22-55	.400	9-24	.375	12-19	.632	9-26-35	20	65	12	14	1	4	200	33
vs. NC State	NOV. 16	W, 79-65	27-60	.450	11-23	.478	14-23	.609	12-28-40	18	79	15	11	3	6	200	<u>32</u>
Oklahoma State	No. 17	L. 68-74	24-62	.387	2-13	.154	24-31	.774	16-28-44	27	74 68	14	12	10	8 7	200	31 25
vs. NC State Texas Southern	NOV. 17	L, 68-74	17-56 20-65	. 304 .308	5-20	. 250 .462	29-35	. 829 .550	15-24-39 18-30-48	23 25	68 57	8 8	17 14	<u>5</u> 4	3	200 200	25 31
at NC State	Nov 21	W, 65-57	20-00 22-55	.300 . 400	6-13 4-21	.402 . 190	11-20 17-29	.586	9-32-41	20 21	65	o 14	9	8	ა 9	200 200	28
Louisiana Tech	INUV. ZI	VV, 03-37	30-59	.508	6-18	.333	15-18	.833	12-24-36	16	81	14	_ 14	3	3	200	33
at NC State	Nov 27	W. 90-81	32-62	. 516	11-23	.478	15-10 15-19	.789	9-19-28	15	90	16	6	7	10	200	41
Nebraska	1407. 27	¥¥, 30 01	40-96	.417	9-37	.243	11-15	.733	14-35-49	29	100	18	16	4	11	300	39
at NC State	Dec. 1	W, 104-100		.367	6-35	.171	32-43	.744	25-45-70	19	104	12	20	11	9	300	<u>38</u>
Louisville	D 001 1	11/ 101 100	25-60	.417	11-28	.393	12-15	.800	14-32-46	16	73	15	13	3	4	200	43
at NC State	Dec. 4	L, 68-73	24-60	.400	8-28	.286	12-18	.667	7-23-30	16	68	10	6	3	6	200	29
Bethune-Cookman		•	21-58	.362	2-13	.154	4-6	.667	12-26-38	16	48	8	14	3	5	200	29
at NC State	Dec. 9	W, 65-48	24-60	.400	7-23	.304	10-16	.625	12-26-38	8	65	12	9	6	8	200	34
Purdue		•	30-60	.500	5-21	.238	17-25	.680	11-32-43	16	82	18	14	9	6	225	27
vs. NC State	Dec. 12	L, 72-82	26-62	.419	8-21	.381	12-15	.800	7-23-30	24	72	10	13	3	7	225	31
Richmond			31-59	.525	7-19	.368	14-18	.778	6-27-33	21	83	19	10	3	5	200	39
vs. NC State	Dec. 17	L, 74-83	23-61	.377	7-22	.318	21-34	.618	15-22-37	19	74	8	7	3	5	200	<u>35</u>
Wright State			31-59	.525	7-18	.389	15-16	.938	8-31-39	15	84	15	13	4	5	200	37
at NC State	Dec. 21	L, 70-84	29-73	.397	7-25	.280	5-9	.556	15-21-36	17	70	10	9	3	6	200	38
at Miami			31-56	.554	10-19	.526	19-26	.731	6-26-32	15	91	15	9	4	7	200	40
NC State	Dec. 29	L, 83-91	30-72	.417	8-27	.296	15-19	.789	18-23-41	19	83	18	7	3	8	200	41
Florida State			29-57	.509	6-15	.400	19-26	.731	13-25-38	15	83	14	15	4	8	200	43
at NC State	<u>Jan. 1</u>	L, 81-83	28-54	.519	12-27	.444	13-19	.684	7-21-28	22	81	17	15	2	5	200	41
at Virginia Tech			23-53	.434	8-23	.348	9-11	.818	8-18-26	13	63	14	10	3	3	200	33
NC State	Jan. 4	W, 68-63	26-59	.441	9-24	.375	7-9	.778	14-22-36	16	68	11_	9	3	6	200	<u>29</u>
Clemson			28-57	.491	3-10	.300	11-13	.846	7-29-36	17	70	10	16	5	9	200	30
at NC State	Jan. 8	L, 65-70	19-60	.317	9-28	.321	18-23	.783	13-23-36	18	65	8	15	2	12	200	<u>28</u>
at Louisville	lam 12	W 70 C2	23-50	.460	6-14	.429	11-18	.611	9-23-32	15	63 79	15	14	0	5	200	27 25
NC State at Duke	Jan. 12	W, 79-63	32-57 35-60	. 561 .583	12-25 4-13	. 480 .308	3-6 14-24	. 500 .583	5-23-28 15-23-38	19 10	- 79 - 88	15 23	8 12	5 10	7 8	200 200	35 45
NC State	lan 15	L, 73-88	31-75	.413	5-19	.263	6-10	.600	22-16-38	17	73	11	11	3	0 10	200	36
Virginia Tech	Jan. 13	L, 73-00	26-53	.491	7-24	.292	3-4	.750	12-25-37	17	62	13	17	5	5	200	35
at NC State	Jan 19	L, 59-62	23-56	.411	8-27	.296	5-4 5-9	. 556	11-15-26	11	5 9	10	9	1	11	200	21
Virginia	oun. 13	L, 33 02	23-55	.418	10-17	.588	7-9	.778	14-14-28	10	63	16	10	3	5	200	32
at NC State	Jan. 22	W. 77-63	30-50	.600	12-22	.545	5-6	.833	6-19-25	9	77	14	9	4	7	200	43
at Notre Dame			22-57	.386	11-28	.393	18-24	.750	11-29-40	11	73	14	11	3	6	200	30
NC State	Jan. 26	L, 65-73	26-61	.426	6-19	.316	7-12	.583	9-28-37	19	65	8	13	1	5	200	30
at North Carolina			34-62	.548	15-27	.556	17-24	.708	10-29-39	17	100	17	12	9	7	200	56
NC State	Jan. 29	L, 80-100	26-67	.388	10-25	.400	18-21	.857	12-20-32	17	80	9	10	3	7	200	<u>31</u>
Syracuse			32-54	.593	11-19	.579	14-18	.778	6-27-33	14	89	16	11	4	3	200	42
at NC State	Feb. 2	L, 82-89	29-67	.433	16-39	.410	8-8	1.000	11-19-30	15	82	20	7	2	8	200	<u>45</u>
Notre Dame			27-51	.529	6-17	.353	9-11	.818	4-34-38	13	69	12	14	0	5	200	33
at NC State	Feb. 5	L, 57-69	20-67	.299	7-24	.292	10-14	.714	13-21-34	13	57	7	7	4	6	200	28
Wake Forest			27-50	.540	9-21	.429	6-13	.462	3-31-34	16	69	18	12	4	8	200	31
at NC State	Feb. 9	L, 51-69	19-59	.322	3-22	.136	10-15	.667	11-24-35	14	51	12	12	2	3	200	28
at Pitt			22-55		4-14	.286	23-25	.920	15-30-45	15	71	12	14	5	3	200	26
NC State	Feb. 12	L, 69-71	23-58	.397	9-24	.375	14-16	.875	7-18-25	18	69	11_	9	5	5	200	<u>31</u>
at Georgia Tech			24-64	.375	5-22	.227	8-11	.727	10-25-35	15	61	11	11	4	9	200	25
NC State	Feb. 15	W, 76-61	26-62		11-29	.379	13-18	.722	11-33-44	12	76	9	13	3	5	200	<u>51</u>
Boston College	F.1 00	1 04 00	28-52		5-15	.333	8-12	.667	9-20-29	14	69	14	13	2	13	200	33
at NC State	Feb. 23	L, 61-69	23-54		9-22	.409	6-8	.750	12-19-31	14	61	10	17	8	5	200	<u>31</u>
North Carolina	F. L. 00	1 74 04	29-56		5-19	.263	21-23	.913	13-33-46	16	84	13	16	5	5	200	46
at NC State	reb. 26	L, 74-84	25-66	.379	9-27	.333	15-17	.882	10-15-25	17	74	10	7	3	8	200	<u>29</u>
at Wake Forest	Mar 2	I 76 101	39-64	.609 . 403	10-27	.370 . 480	13-15	.867 . 667	9-33-42	18	101 76	20 9	10 8	4 2	3	200 200	41 40
NC State at Florida State	ivial Z	L, 76-101	25-62 32-62		12-25 8-22	. 480 .364	14-21 17-21	.810	10-17-27 10-29-39	19 20	89	9 21	8	9	6	200	40 46
NC State	More	L, 76-89	32-62 23-59		8-22 11-25		17-21 19-26	.810 . 731		20 15	76	6	8 8	9 3	0 3	200 200	46 35
110 3tdt	C IDIVI	L, /U-03	۷٦-၁٦	.530	11-23	.440	13-20	./31	11-21-32	13	10	U	0	J	J	200	

^{* -} Overtime

SPECIALTY SCORING STATS

			THE PAINT	-	OINTS (OFF TOS			E POINTS			K POINTS		H POINTS
	ST	<u>OPP</u>	MARGIN	<u>ST</u>	<u>OPP</u>	MARGIN	ST	OPP	MARGIN	ST	<u>OPP</u>	MARGIN	ST OI	P MARGIN
Bucknell	40	28	+12	23	12	+11	18	9	+9	17	9	+8	26 9	+17
Colgate	34	24	+10	15	11	+4	12	4	+8	16	7	+9	16 2	5 -9
vs. Central Connecticut	30	24	+6	17	12	+5	5	7	-2	24	11	+13	30 2	5 +5
vs. Oklahoma State	24	42	-18	13	15	-2	14	13	+1	15	32	-17	5 5	<u>-51</u>
Texas Southern	32	26	+6	10	5	+5	2	11	-9	20	11	+9	15 2	1 -9
Louisiana Tech	30	48	-18	17	4	+13	6	13	-7	12	15	-3	11 2	l -10
Nebraska	46	52	-6	22	13	+9	21	7	+14	21	22	-1	19 3	l -12
Louisville	30	26	+4	12	7	+5	5	10	-5	12	11	+1	0 2	3 -28
Bethune-Cookman	28	34	-6	15	8	+7	16	8	+8	19	9	+10	8 9	-1
vs. Purdue	34	50	-16	19	14	+5	9	14	-5	11	10	+1	9 3	30 -30
vs. Richmond	30	46	-16	6	9	-3	14	3	+11	12	2	+10	2 1	2 -10
Wright State	32	46	-14	13	14	-1	12	14	-2	13	10	+3	10 4	+6
at Miami	38	40	-2	8	10	-2	21	10	+11	24	17	+7	27 1	3 +9
Florida State	32	46	-14	15	19	-4	8	14	-6	18	16	+2	9 3	-26
at Virginia Tech	26	28	-2	12	12	-	16	11	+5	4	4	-	8 7	+1
Clemson	20	44	-24	15	9	+6	14	6	+8	15	14	+1	16 1	5 +1
at Louisville	36	34	+2	20	9	+11	7	9	-2	4	0	+4	7 5	2 -45
at Duke	38	58	-20	16	8	+8	16	21	-5	15	16	-1	16 1	3 -2
Virginia Tech	22	34	-12	21	11	+10	11	13	-2	20	7	+13	15 1	7 -2
Virginia	34	16	+18	14	16	-2	4	14	-10	9	2	+7	5 1	-11
at Notre Dame	36	20	+16	9	20	-11	10	13	-3	13	7	+6	10 4	+6
at North Carolina	28	22	+6	13	18	-5	10	13	-3	11	25	-14	9 2	2 -13
Syracuse	24	36	-12	17	11	+6	6	9	-3	14	8	+6	14 (+14
Notre Dame	26	38	-12	13	11	+2	14	4	+10	9	20	-11	13 1	5 -2
Wake Forest	30	34	-4	9	9	-	7	2	+5	11	10	+1	8 1	3 -5
at Pitt	26	32	-6	15	8	+7	6	9	-3	4	4	-	26	+22
at Georgia Tech	28	38	-10	15	8	+7	14	12	+2	11	12	-1	14 7	+7
Boston College	28	36	-8	9	23	-14	14	11	+3	9	10	-1	2 9	-7
North Carolina	28	44	-16	22	14	+8	14	13	+1	23	13	+10	24 1	6+ 6
at Wake Forest	22	50	-28	6	11	-5	10	12	-2	7	7	-	17 1	6 +1
at Florida State	22	42	-20	8	12	-4	7	12	-5	5	17	-12	4 5	3 -49

LEAD/DEFICIT BREAKDOWN GAME-BY-GAME

	FIRS	ST HAL	F SCORE							LAR	GEST	TIMES	LEAD	TIME LED
	ST	OPP	MARGIN	ST	OPP	MARGIN	ST	OPP	MARGIN	LEAD	DEFICIT	TIED	CHANGES	MIN.
Bucknell	40	40	-	48	30	+18	88	70	+18	21	12	3	3	19:47
Colgate	38	37	+1	39	37	+2	77	74	+3	10	2	7	12	31:56
vs. Central Connecticut	32	33	-1	47	32	+15	79	65	+14	17	6	4	6	26:50
vs. Oklahoma State	25	31	-6	43	43	-	68	74	-6	9	14	1	1	15:01
Texas Southern	28	31	-3	37	26	+11	65	57	+8	10	5	4	6	28:05
Louisiana Tech	41	33	+8	49	48	+1	90	81	+9	15	2	1	1	38:47
Nebraska	38	39	-1	32	31	+1	104	100	+4	9	14	14	13	20:20
Louisville	29	43	-14	39	30	+9	68	73	-5	5	15	4	7	15:54
Bethune-Cookman	34	29	+5	31	19	+12	65	48	+17	17	-	-	-	39:31
vs. Purdue	31	27	+4	35	39	-4	72	82	-10	13	10	11	2	38:33
vs. Richmond	35	39	-4	39	44	-5	74	83	-9	8	10	-	3	14:31
Wright State	38	37	+1	32	47	-15	70	84	-14	3	16	2	7	3:09
at Miami	41	40	+1	42	51	-9	83	91	-8	8	11	5	10	18:33
Florida State	41	43	-2	40	40	-	81	83	-2	7	5	5	14	25:00
at Virginia Tech	29	33	-4	39	30	+9	68	63	+5	10	7	3	6	29:50
Clemson	28	30	-2	37	40	-3	65	70	-5	9	9	3	3	13:56
at Louisville	35	27	+8	44	36	+8	79	63	+16	18	5	4	4	29:06
at Duke	36	45	-9	37	43	-6	73	88	-15	7	19	4	3	5:55
Virginia Tech	21	35	-14	38	27	+11	59	62	-3	-	18	-	-	0:00
<u>Virginia</u>	43	32	+11	34	31	+3	77	63	+14	21	8	3	3	26:17
at Notre Dame	30	30	-	35	43	-8	65	73	-8	5	10	7	9	12:06
at North Carolina	31	56	-25	49	44	+5	80	100	-20	-	35	-	-	0:00
<u>Syracuse</u>	45	42	+3	37	47	-10	82	89	-7	7	11	4	10	17:51
Notre Dame	28	33	-5	29	36	-7	57	69	-12	3	17	1	2	1:07
Wake Forest	28	31	-3	23	38	-15	51	69	-18	2	18	5	11	0:40
at Pitt	31	26	+5	38	45	-7	69	71	-2	7	10	9	19	12:55
at Georgia Tech	51	25	+26	25	36	-11	76	61	+15	30	-	-	-	39:34
Boston College	31	33	-2	30	36	-6	61	69	-8	2	13	2	4	2:19
North Carolina	29	46	-17	45	38	+7	74	84	-10	-	25	-	-	0:00
at Wake Forest	40	41	-1	36	60	-24	76	101	-25	11	25	3	8	1:59
at Florida State	35	46	-11	41	43	-2	76	89	-13	-	17	2	-	0:00

@PACKMENSBBALL

Single-Game Highs & Lows - NC State vs. Opponents

		igic danic mgiis & Lows 14			5 ppononto
TEAM HIGHS	NC STATE	N. J. (40/4/04)		NENTS	F (0/0/00)
POINTS FG MADE		Nebraska (12/1/21) Nebraska (12/1/21)	101 40		Forest (3/2/22)
rg IVIADE		Nebraska (12/1/21) Bucknell (11/9/21)	40	ivenia	ska (12/1/21)
FG ATTEMPTS		Nebraska (12/1/21)	96	Nohras	ska (12/1/21)
FG%		Virginia (30-of-50) (1/22/22)	.609		Forest (39-of-64) (3/2/22)
3FG MADE		Syracuse (2/2/22)	15		Carolina (1/29/22)
3FG ATTEMPTS		Syracuse (2/2/22)	37		ska (12/1/21)
3FG%		Virginia (12-of-22) (1/22/22)	.588	Virgini	a (10-of-17) (1/22/22)
FREE THROWS MADE		Nebraska (12/1/21)	24		oma State (11/17/21)
FREE THROW ATTEMPTS		Nebraska (12/1/21)	31	Oklaho	oma State (11/17/21)
FREE THROW %		Syracuse (8-of-8) (2/2/22)	.938		t State (15-of-16) (12/21/21)
REBOUNDS		Nebraska (12/1/21)	49		ska (12/1/21)
OFFENSIVE REBOUNDS		Nebraska (12/1/21)	18		Southern (11/21/21)
ASSISTS		Syracuse (2/2/22)	23		1/15/22)
STEALS PLOCKED SHOTS		Bucknell (11/9/21)	13		n College (2/23/22)
BLOCKED SHOTS TURNOVERS		Nebraska (12/1/21) Nebraska (12/1/21)	10 17	2x; last	t by Duke (1/15/22) t by Virginia Tech (1/19/22)
FOULS		Purdue (12/12/21)	29		ska (12/1/21)
10010	2T V3.1	urdue (12/12/21)	23	Nebia	SKU (12/1/21)
TEAM LOWS	NC STATE		OPPO	NENTS	
POINTS	51 vs. \	Wake Forest (2/9/22)	48		ne-Cookman (12/9/21)
FG MADE		Oklahoma State (11/17/21)	20	Texas	Southern (11/21/21)
FG ATTEMPTS	50 vs. \	Virginia (1/22/22)	50	2x; last	t by Wake Forest (2/9/22)
FG%		Notre Dame (20-of-67) (2/5/22)	.308		Southern (20-of-65) (11/21/21)
3FG MADE	3 vs. \	Wake Forest (2/9/22)	2		ne-Cookman (12/9/21)
					oma State (11/17/21)
3FG ATTEMPTS		Colgate (11/13/21)	10		on (1/8/22)
3FG%		Wake Forest (3-of-22) (2/9/22)	.154		t by Bethune-Cookman (2-of-13) (12/9/21)
FREE THROWS MADE FREE THROW ATTEMPTS		ouisville (1/12/22) Virginia (1/22/22)	3	zx; iasi	t by Virginia Tech (1/19/22)
THEE THRUVY ATTEMPTS		ouisville (1/12/22)	4	2v. lact	t by Virginia Tech (1/19/22)
FREE THROW %		ouisville (3-of-6) (1/12/22)	.462		Forest (6-of-13) (2/9/22)
REBOUNDS		North Carolina (2/26/22)	26		a Tech (1/4/22)
		itt (2/12/22)		· · · · · · · · · · · · · · · · · ·	
		Virginia (1/22/22)			
OFFENSIVE REBOUNDS		ouisville (1/12/22)	3	Wake	Forest (2/9/22)
ASSISTS	6 at F	lorida State (3/5/22)	8	2x; last	t by Bethune-Cookman (12/9/21)
STEALS		lorida State (3/5/22)	11	Buckn	ell (11/9/21)
		Wake Forest (2/9/22)			
BLOCKED SHOTS		lotre Dame (1/26/22)	0		Dame (2/5/22)
TURNOVERS		Virginia Tech (1/19/22)	8		ille (1/12/22)
IUNIVUVENS		Louisville (12/4/21) Louisiana Tech (11/27/21)	0	Fiorida	state (3/5/22)
		Colgate (11/13/21)			
FOULS		Bethune-Cookman (12/9/21)	10	2x: last	t by Virginia (1/22/22)
		50man (12, 0, 21, 1		2/1/100	z 2 y 1 g
INDIVIDUAL HIGHS	NC STATE		OPP0	NENTS	
POINTS	39	Dereon Seabron, vs. Nebraska (12/1/21)	36		Kenneth Lofton, Jr., Louisiana Tech (11/27/21)
FG MADE	12	Dereon Seabron, vs. Florida State (1/1/22)	14		Kenneth Lofton, Jr., Louisiana Tech (11/27/21)
FO ATTEMPTO	24	Terquavion Smith, vs. Wright State (12/21/21)	00		D M. C N. N. L. /40/4/04\
FG ATTEMPTS	24 1.000 (5-5)	Terquavion Smith, vs. Wright State (12/21/21)	23	0.10\	Bryce McGowens, Nebraska (12/1/21)
FG% (min. 5 made) 3FG MADE	7	Ebenezer Dowuona, vs. Louisiana Tech (11/27/21) Terquavion Smith, vs. Syracuse (2/2/22)	.900 (9 5	9-10)	Quinten Post, Boston College (2/23/22) Daivien Williamson, Wake Forest (3/2/22)
JI G WIADL	,	Terquavion Smith, vs. Syracuse (2/2/22)	J		Brady Manek, North Carolina (1/29/22)
		rerquavion omitin, vs. rionaa otate (1/1/22)			Keisei Tominaga, Nebraska (12/1/21)
					Nelly Cummings, Colgate (11/13/21)
3FG ATTEMPTS	15	Terquavion Smith, vs. Syracuse (2/2/22)	11		Keisei Tominaga, Nebraska (12/1/21)
3FG% (MIN. 3 MADE)	.800 (4-5)	Cam Hayes, vs. North Carolina (2/26/22)	1.000	(4-4)	Cole Swider, Syracuse (2/2/22)
FREE THROWS MADE	17	Dereon Seabron, vs. Nebraska (12/1/21)	13		John Hugley, Pitt (2/12/22)
FREE THROW ATTEMPTS	20	Dereon Seabron, vs. Nebraska (12/1/21)	15		John Hugley, Pitt (2/12/22)
FT% (MIN. 3 MADE)) Jericole Hellems, vs. Oklahoma State (11/17/21)	1.000	(7-7)	Joe Girard III, Syracuse (2/2/22)
REBOUNDS	19	Dereon Seabron, vs. Nebraska (12/1/21)	18		Armando Bacot, North Carolina (2/26/22)
OFFENSIVE REBOUNDS	9	Ebenezer Dowuona, at Duke (1/15/22)	8		Kenneth Lofton, Jr., Louisiana Tech (11/27/21)
ASSISTS	7	Dereon Seabron, vs. Florida State (1/1/22)	11		Alondes Williams, Wake Forest (3/2/22)
CTEALC		Dergen Cookren vo Louisiana Task /11/27/24\	r		Alonzo Verge Jr., Nebraska (12/1/21)
STEALS BLOCKED SHOTS	5 8	Dereon Seabron, vs. Louisiana Tech (11/27/21)	5 8		Trevor Keels, Duke (1/15/22)
TURNOVERS	7	Ebenezer Dowuona, vs. Nebraska (12/1/21) Dereon Seabron, vs. Nebraska (12/1/21)	8 6		Mark Williams, Duke (1/15/22) 3x; last by Paul Atkinson, Jr., Notre Dame (2/5/22)
IONINOVENO	1	Detecti Scantoli, vs. Nentaska (12/1/21)	U		on, iast by r aut Athinson, Jr., Notie Danie (2/5/22)

GAME NOTES GAME 32: CLEMSON

NC STATE 88, BUCKNELL 70 GAME 1: NOVEMBER 9, 2021 ◆ PNC ARENA



Official Basketball Box Score – Game Totals – Final Statistics Bucknell vs NC State 11/09/21 8:00 pm at Raleigh, NC



*	•	•	
nell 70 · 0-1,0-0 Patriot			

			Total	3-Ptr											
**	Player		FG-FGA	FG-FGA	FT-FTA	Off	Def	Tot	PF	TP	Α	TO	Blk	Stl	Min
32	Jake van der Heijden	f	4-7	3-5	0-0	2	- 1	3	2	11	- 1	2	0	0	24
23	Andre Screen	С	5-8	0-0	0-0	- 1	7	8	3	10	2	- 1	1	0	23
10	Andrew Funk	g	6-15	2-9	0-0	0	4	4	3	14	3	3	0	0	33
11	Josh Adoh	g	4-7	2-5	2-3	1	- 1	2	3	12	0	- 1	0	- 1	20
21	Xander Rice	g	6-12	1-5	1-1	0	3	3	2	14	6	4	0	0	32
01	Ian Motta		0-4	0-4	0-0	0	2	2	0	0	0	1	0	0	12
03	Malachi Rhodes		0-3	0-2	0-0	0	4	4	2	0	0	2	0	0	14
05	Elvin Edmonds IV		2-3	1-1	0-0	0	0	0	1	5	- 1	1	0	0	17
12	Brock Newton		0-0	0-0	0-0	0	0	0	0	0	0	0	0	0	2
13	Josh Bascoe		0-0	0-0	0-0	0	2	2	0	0	- 1	1	0	0	6
40	Alex Timmerman		2-4	0-0	0-0	2	0	2	1	4	0	1	0	0	17
	Team					2	0	2							
	Totals		29-63	9-31	3-4	8	24	32	17	70	14	17	1	1	200

NC State	88 •	1-0,0-0	ACC
----------	------	---------	-----

**	Player		FG-FGA	FG-FGA	FT-FTA	Off	Def	Tot	PF	TP	Α	TO	Blk	Stl	Min
04	Jericole Hellems	f	7-13	3-7	5-5	1	3	4	3	22	0	0	0	- 1	34
15	Manny Bates	f	0-0	0-0	0-0	0	0	0	0	0	0	0	0	0	1
01	Dereon Seabron	g	8-13	0-1	2-4	6	6	12	1	18	- 1	2	0	3	29
03	Cam Hayes	g	3-11	1-5	2-2	1	2	3	0	9	4	- 1	0	- 1	22
14	Casey Morsell	g	4-8	1-4	4-7	3	3	6	0	13	0	3	0	- 1	26
00	Terquavion Smith		9-17	2-5	0-0	1	2	3	3	20	1	- 1	0	4	31
10	Breon Pass		1-3	0-2	2-2	0	3	3	4	4	- 1	0	0	- 1	11
11	Jaylon Gibson		0-1	0-0	0-0	0	2	2	0	0	0	0	0	0	14
12	Chase Graham		0-1	0-1	0-0	0	0	0	0	0	0	0	0	0	1
20	Alex Nunnally		0-0	0-0	0-0	0	0	0	0	0	0	0	0	0	1
21	Ebenezer Dowuona		1-4	0-0	0-0	4	5	9	0	2	0	0	2	- 1	25
24	Ernest Ross		0-1	0-0	0-0	1	0	- 1	1	0	0	- 1	0	- 1	5
	Team					0	0	0							
	Totals		33-72	7-25	15-20	17	26	43	12	88	7	8	2	13	200
:	FG % 1st Half: 15-38 39.5% 3FG % 1st Half: 4-15 26.7% FT % 1st Half: 6-7 85.7%	2r	d half: 3	1-34 52.9 -10 30.0 -13 69.2	0% Ga	me:	33-72 7-25 15-20	2	5.8% 8.0% 5.0%						Deadball lebounds 3

Rebounds

Officials: Ryan Sassano, Raymie Styons, Jamie Luckie Technical fouls: Bucknell-None. NC State-None. Attendance: 13131 2021-22 Men's Basketball. Round: 0. Bucknell vs NC State. Played at PNC Arena.

Score by periods	1st	2nd	Total	İ	In
Bucknell	40	30	70	Points BUCK	Pair
NC State	40	48	88	BUCK	28 40

FG % 1st Half: 17-34 50.0% 2nd half: 12-29 41.4% Game: 29-63 3FG % 1st Half: 5-16 31.3% 2nd half: 4-15 26.7% Game: 9-31 FT % 1st Half: 1-1 100.0% 2nd half: 2-3 66.7% Game: 3-4

Total 3-Ptr

Last FG - BUCK 2nd-02:23, ST 2nd-01:09. Largest lead - BUCK by 12 1st-15:14, ST by 21 2nd-04:42. BUCK led for 18:38. ST led for 19:47. Game was tied for 01:35

NC STATE 77, COLGATE 74 GAME 2: NOVEMBER 13, 2020 ◆ PNC ARENA



Official Basketball Box Score -- Game Totals -- Final Statistics Colgate vs NC State 11/13/21 2:00 pm at Raleigh, NC



Colgate 74 · 1-1,0-0 Patriot

			Total	3-Ptr											
0.0	Player		FG-FGA	FG-FGA	FT-FTA	Off	Def	Tot	PF	TP	Α	TO	Blk	Stl	Min
04	Ryan Moffatt	f	2-4	1-2	2-2	1	1	2	1	7	2	3	0	0	31
14	Keegan Records	f	3-4	0-0	0-0	2	- 1	3	2	6	- 1	2	1	0	18
00	Nelly Cummings	g	6-13	5-7	2-2	3	0	3	5	19	0	3	0	- 1	35
13	Jack Ferguson	g	4-9	2-6	3-3	0	3	3	0	13	3	0	0	1	32
15	Tucker Richardson	g	1-8	1-7	1-2	1	7	8	2	4	6	- 1	0	1	33
30	Sam Thomson		0-1	0-1	0-0	2	2	4	1	0	0	0	0	0	9
33	Oliver Lynch-Daniels		4-8	3-5	0-0	0	3	3	3	11	4	0	0	0	20
55	Jeff Woodward		5-8	0-0	4-6	0	2	2	4	14	3	2	1	0	22
	Team					1	0	1							
	Totals		25-55	12-28	12-15	10	19	29	18	74	19	11	2	3	200

FG % 1st Half: 13-25 52.0% 2nd half: 12-30 40.0% Game: 25-55 45.5% 3FG % 1st Half: 6-14 42.9% 2nd half: 6-14 42.9% Game: 12-28 42.9% FT % 1st Half: 5-8 62.5% 2nd half: 7-7 100.0% Game: 12-15 80.0%

NC State 77 · 2-0.0-0 ACC

			lotai	3-Ptr											
##	Player		FG-FGA	FG-FGA	FT-FTA	Off	Def	Tot	PF	TP	Α	TO	Blk	Stl	Min
04	Jericole Hellems	f	2-7	0-1	0-0	0	4	4	4	4	2	2	1	2	36
21	Ebenezer Dowuona	f	0-0	0-0	4-6	2	2	4	4	4	0	0	0	1	25
01	Dereon Seabron	g	9-16	0-2	3-3	3	7	10	0	21	4	0	0	0	34
03	Cam Hayes	g	5-12	0-2	0-0	1	0	1	1	10	1	0	0	1	26
14	Casey Morsell	g	6-9	2-4	8-10	1	3	4	1	22	0	0	0	1	29
00	Terquavion Smith		4-10	2-6	2-2	0	4	4	0	12	2	- 1	1	0	24
05	Thomas Allen		0-0	0-0	0-0	0	0	0	0	0	0	0	0	0	3
10	Breon Pass		0-0	0-0	0-0	0	0	0	1	0	1	2	0	0	8
11	Jaylon Gibson		2-3	0-0	0-0	2	1	3	1	4	1	- 1	0	1	15
	Team					1	0	1							
	Totals		28-57	4-15	17-21	10	21	31	12	77	11	6	2	6	200
	FG % 1st Half: 16-30 53.3%	2r	nd half: 12	2-27 44	1% Gai	me.	28-57	4	9.1%						Deadhall

FG % 1st Half: 16-30 53.3% 2nd half: 12-27 44.4% Game: 28-57 49.1% SFG % 1st Half: 2-9 22.2% 2nd half: 2-6 33.3% Game: 4-15 26.7% FT % 1st Half: 4-6 66.7% 2nd half: 13-15 86.7% Game: 17-21 81.0% Rebounds

Officials: Tommy Morrissey, A.J. Desai, Brian Dorsey Technical fouls: Colgate-None. NC State-None. Attendance: 11949 2021-22 Men's Basketball. Round: 0. Colgate vs NC State. Played at PNC Arena.

Score by periods	1st	2nd	Total		In	Off	2nd	Fast	
Colgate	37	37	74	Points	Paint	T/O	Chance	Break	Bench
NC State	38	39	77	COLG ST	24 34	11	4 12	16	25 16

Last FG - COLG 2nd-00:11, ST 2nd-01:21. Largest lead - COLG by 2 2nd-04:44, ST by 10 1st-14:55. COLG led for 05:45. ST led for 31:56. Game was tied for 02:19.

Score tied - 7 times. Lead changed - 12 times.

NC STATE 79, CENTRAL CONNECTICUT 65 GAME 3: NOVEMBER 16, 2021 ◆ MOHEGAN SUN



NC State 79 · 3-0.0-0 ACC

Official Basketball Box Score - Game Totals -- Final Statistics NC State vs Central Conn. St. 11/16/21 8:00 pm at Uncasville, CT





	·														
			Total	3-Ptr	i		boun								
**	Player		FG-FGA	FG-FGA	FT-FTA	Off	Def	Tot	PF	TP	Α	TO	Blk	StI	Min
04	Jericole Hellems	f	1-5	1-3	1-2	0	2	2	5	4	0	3	0	0	14
21	Ebenezer Dowuona	f	1-1	0-0	1-2	1	3	4	0	3	0	- 1	1	0	20
01	Dereon Seabron	g	8-12	0-1	8-10	1	8	9	0	24	2	2	0	3	33
03	Cam Hayes	g	3-5	2-3	2-4	0	- 1	- 1	1	10	3	0	0	- 1	22
14	Casey Morsell	9	3-11	2-4	0-0	0	3	3	2	8	3	0	1	0	28
00	Terquavion Smith		4-11	3-7	0-1	0	3	3	3	11	5	3	- 1	- 1	24
05	Thomas Allen		3-5	2-3	0-0	0	0	0	2	8	2	0	0	- 1	21
10	Breon Pass		3-5	1-1	0-0	0	0	0	1	7	0	- 1	0	0	12
11	Jaylon Gibson		1-2	0-0	2-4	2	3	5	3	4	0	0	0	0	20
12	Chase Graham		0-0	0-0	0-0	0	0	0	0	0	0	0	0	0	0+
20	Alex Nunnally		0-0	0-0	0-0	0	0	0	0	0	0	0	0	0	0+
24	Ernest Ross		0-3	0-1	0-0	3	3	6	1	0	0	- 1	0	0	6
	Team					5	2	7							
	Totals		27-60	11-23	14-23	12	28	40	18	79	15	11	3	6	200

Dead	45.0%	27-60	Game:	56.7%	17-30	2nd half:	33.3%	10-30	FG % 1st Half:
Rebou	47.8%	11-23	Game:	58.3%	7-12	2nd half:	36.4%	4-11	3FG % 1st Half:
4	60.9%	14-23	Game:	54.5%	6-11	2nd half:	66.7%	8-12	FT % 1st Half:

Central Conn. St. 65 • 0-3,0-0 NEC Total 3-Ptr

			Total	3-Ptr		. ne	DOUN	us .							
**	Player		FG-FGA	FG-FGA	FT-FTA	Off	Def	Tot	PF	TP	Α	TO	Blk	StI	Min
12	Arian Dehnavi	С	0-1	0-0	1-2	2	2	4	4	- 1	0	0	0	0	14
01	Nigel Scantlebury	g	3-7	1-3	0-0	0	3	3	3	7	4	3	0	2	31
03	lan Krishnan	g	3-10	3-6	0-0	0	2	2	3	9	- 1	1	0	0	21
11	Tre Mitchell	g	3-8	2-5	6-8	0	3	3	2	14	0	- 1	0	0	29
21	Andre Snoddy	g	4-5	0-0	1-2	1	2	3	3	9	2	4	0	- 1	26
00	Joe Ostrowsky		0-1	0-1	0-0	0	3	3	0	0	2	3	0	0	12
02	Davonte Sweatman		0-0	0-0	0-0	0	0	0	0	0	0	0	0	0	1
10	Zach Newkirk		1-6	0-2	0-1	0	2	2	1	2	- 1	- 1	0	0	24
20	Stephane Ayangma		3-9	0-1	4-6	2	6	8	3	10	- 1	0	1	0	22
22	Trenton McLaughlin		5-8	3-6	0-0	0	2	2	1	13	- 1	- 1	0	- 1	20
	Team					4	- 1	5							
	Totals		22-55	9-24	12-19	9	26	35	20	65	12	14	1	4	200
	FG % 1st Half: 12-27 44.4% FG % 1st Half: 5-13 38.5% FT % 1st Half: 4-8 50.0%	2r	nd half: 4	1-28 35. -11 36. -11 72.	4% Gar	me:	22-55 9-24 12-19	3	0.0% 7.5% 3.2%						Deadball lebounds 3

Officials: Ryan Corbett, Mike Kitts Jr., Bill Covington Technical fouls: NG State-None. Central Conn. St.-None. Attendance: 1000 Attendance: 1

Score tied - 4 times. Lead changed - 6 times.

OKLAHOMA STATE 74, NC STATE 68 GAME 4: NOVEMBER 17, 2021 ◆ MOHEGAN SUN



Official Basketball Box Score -- Game Totals -- Final Statistics Oklahoma St. vs NC State 11/17/21 8:00 pm at Uncasville, CT



Oklahoma St. 74 • 4-1,0-0 Big 12

			Total	3-Ptr		Re	boun	ds							
**	Player		FG-FGA	FG-FGA	FT-FTA	Off	Def	Tot	PF	TP	Α	TO	Blk	StI	Min
12	Matthew-Alexander Mo	f	2-4	0-0	0-0	0	2	2	4	4	0	2	0	0	9
33	Moussa Cisse	С	0-1	0-0	0-2	1	0	1	3	0	- 1	2	1	0	7
00	Avery Anderson, III	g	1-8	0-2	2-3	1	2	3	3	4	2	2	1	2	29
01	Bryce Thompson	g	1-2	0-0	2-2	0	5	5	1	4	3	- 1	0	0	23
13	Isaac Likekele	g	2-8	0-0	2-4	2	5	7	5	6	- 1	- 1	1	1	34
05	Rondel Walker		4-8	2-4	6-6	1	4	5	0	16	0	- 1	0	2	21
14	Bryce Williams		0-6	0-4	3-4	2	2	4	2	3	4	- 1	1	2	30
20	Keylan Boone		1-4	0-2	5-6	2	3	5	3	7	2	- 1	0	0	15
22	Kalib Boone		8-14	0-0	4-4	2	2	4	4	20	0	- 1	5	1	18
23	Tyreek Smith		5-7	0-1	0-0	5	0	5	2	10	- 1	0	1	0	14
	Team					0	3	3							
	Totals	Ī	24-62	2-13	24-31	16	28	44	27	74	14	12	10	8	200

FG % 1st Half: 10-32 31.3% 2nd half: 14-30 46.7% 3FG % 1st Half: 1-7 14.3% 2nd half: 1-6 16.7% FT % 1st Half: 10-14 71.4% 2nd half: 14-17 82.4% Game: 24-62 38.7% Game: 2-13 15.4% Game: 24-31 77.4%

NC State 68 · 3-1,0-0 ACC

		· IOtal	0-1 11			Douil	uo ,							
##	Player	FG-FGA	FG-FGA	FT-FTA	Off	Def	Tot	PF	TP	Α	TO	Blk	StI	Min
04	Jericole Hellems f	3-11	2-5	10-10	- 1	3	4	5	18	0	4	0	1	36
21	Ebenezer Dowuona f	1-1	0-0	0-0	1	2	3	5	2	0	0	1	3	17
01	Dereon Seabron g	6-11	0-1	7-9	4	6	10	2	19	3	4	0	2	36
03	Cam Hayes g	4-16	2-7	6-6	0	3	3	2	16	1	2	1	1	31
14	Casey Morsell g	2-6	1-3	3-5	2	5	7	4	8	2	3	0	0	29
00	Terquavion Smith	0-5	0-2	0-1	0	2	2	2	0	2	3	0	0	16
05	Thomas Allen	0-1	0-1	0-0	0	0	0	0	0	0	0	0	0	12
11	Jaylon Gibson	1-3	0-0	3-4	3	1	4	2	5	0	- 1	2	0	16
24	Ernest Ross	0-2	0-1	0-0	0	0	0	1	0	0	0	1	0	7
	Team				4	2	6							
	Totals	17-56	5-20	29-35	15	24	39	23	68	8	17	5	7	200

Total 3-Ptr

FG % 1st Half: 9-28 32.1% 2nd half: 8-28 28.6% Game: 17-56 30.4% 3FG % 1st Half: 2-8 25.0% 2nd half: 3-12 25.0% Game: 5-20 25.0% FT% 1st Half: 5-9 5.5% 2nd half: 24-26 92.3% Game: 29-35 82.9%

Officials: Mike Kitts Jr., Brooks Wells, Bill Covington Technical fouls: Oklahoma St.-None. NC State-None. Attendance: 1500 2021-22 Men's Basketball. Round: 0. NC State vs Oklahoma St.. Played at Mohega

Score by periods	1st	2nd	Total
Oklahoma St.	31	43	74
NC State	25	43	68

Last FG - OSU 2nd-00:49, ST 2nd-00:43. Largest lead - OSU by 14 2nd-10:32, ST by 9 1st-11:15. OSU led for 21:50. ST led for 15:01. Game was tied for 03:09.

Score tied - 1 time. Lead changed - 1 time.

NC STATE 65, TEXAS SOUTHERN 57 GAME 5: NOVEMBER 21, 2021 ◆ PNC ARENA



Official Basketball Box Score -- Game Totals -- Final Statistics
Texas Southern vs NC State 11/21/21 6:00 pm at Raleigh, NC





GAME 6: NOVEMBER 27, 2021 ◆ PNC ARENA

NC STATE 90, LOUISIANA TECH 81

Official Basketball Box Score -- Game Totals -- Final Statistics Louisiana Tech vs NC State 11/27/21 2:00 pm at Raleigh, NC



Toyac	Southorn	67	· 0-5.0-0 SWAC
rexas	Southern	٥/	* U-5,U-U 5WAC

			· IOIAI	. o•ru		. ne	Douil	us .							
**	Player		FG-FGA	FG-FGA	FT-FTA	Off	Def	Tot	PF	TP	Α	TO	Blk	StI	Min
05	Joirdon Karl Nichola	f	2-9	0-0	1-3	1	4	5	3	5	0	2	1	0	15
24	John Walker III	f	2-8	0-0	1-2	1	3	4	4	5	0	- 1	0	0	17
03	PJ Henry	g	5-9	2-2	0-4	- 1	- 1	2	5	12	2	3	0	- 1	33
11	Jordan Gilliam	g	3-10	1-3	0-0	2	0	2	4	7	2	2	0	0	25
15	Justin Hopkins	g	1-4	1-2	1-2	1	1	2	3	4	- 1	2	0	0	26
00	Yahuza Rasas		3-7	0-0	2-3	5	8	13	2	8	2	1	- 1	1	28
02	A.J. Lawson		0-5	0-1	0-0	1	3	4	0	0	0	2	0	0	12
04	Bryson Etienne		2-7	1-3	2-2	1	3	4	2	7	- 1	1	0	1	12
12	John Jones		1-3	1-2	0-0	0	0	0	0	3	0	0	0	0	12
44	Brison Gresham		1-3	0-0	4-4	4	5	9	2	6	0	0	2	0	20
	Team					- 1	2	3							
	Totals		20-65	6-13	11-20	18	30	48	25	57	8	14	4	3	200
3	FG % 1st Half: 11-38 28.9% FG % 1st Half: 3-7 42.9% FT % 1st Half: 6-10 60.0%	2r	d half: 3	-27 33.3 3-6 50.0 -10 50.0	0% Ga	me:	20-65 6-13 11-20	4	0.8% 6.2% 5.0%						Deadbal Rebound 4

NC State 65 · 4-1,0-0 ACC

			Total	3-Ptr		Re	boun	ds							
**	Player		FG-FGA	FG-FGA	FT-FTA	Off	Def	Tot	PF	TP	Α	TO	Blk	StI	Min
04	Jericole Hellems	f	2-9	1-3	5-6	- 1	3	4	5	10	- 1	2	2	0	22
21	Ebenezer Dowuona	f	0-3	0-0	1-2	1	5	6	4	- 1	0	1	- 1	0	22
01	Dereon Seabron	g	8-15	1-4	4-8	2	9	11	2	21	4	2	0	3	39
03	Cam Hayes	g	5-7	0-2	1-3	0	3	3	2	11	5	0	2	1	25
14	Casey Morsell	g	2-7	0-3	3-4	0	5	5	3	7	0	0	0	- 1	30
00	Terquavion Smith		2-7	2-6	1-2	0	1	1	2	7	2	0	- 1	1	17
05	Thomas Allen		1-4	0-2	0-2	0	2	2	0	2	2	0	1	2	22
10	Breon Pass		0-1	0-1	2-2	0	2	2	1	2	0	1	0	1	4
11	Jaylon Gibson		2-2	0-0	0-0	3	0	3	1	4	0	2	1	0	18
24	Ernest Ross		0-0	0-0	0-0	0	0	0	1	0	0	0	0	0	1
	Team					2	2	4				- 1			
	Totals		22-55	4-21	17-29	9	32	41	21	65	14	9	8	9	200
	FG % 1st Half: 8-28 28.6%	2r	nd half: 14	-27 51.	9% Ga	me:	22-55	4	0.0%					Г	Deadball
	3FG % 1st Half: 2-12 16.7%			9 22.			4-21		9.0%					R	lebounds
	FT % 1st Half: 10-16 62.5%	2r	nd half: 7	-13 53.8	8% Ga	me:	17-29	5	8.6%						6

Officials: Jernel Spearman, Jerry Heater, Raymie Styons Technical fouls: Texas Southern-PJ Henry. NC State-Jericole Hellems; Cam

Score by periods	1st	2nd	Total
Texas Southern	31	26	57
NC State	28	37	65

Last FG - TSU 2nd-00:32, ST 2nd-01:54. Largest lead - TSU by 5 2nd-19:32, ST by 10 2nd-00:41. TSU led for 07:51. ST led for 28:05. Game was tied for 03:45.

Off 2nd Fast T/O Chance Break Bench 5 11 11 24 10 2 20 15

AC STATE
23
100
7

Louisiana Tech 81 · 4-2.0-0 C-USA

		Total	3-Ptr		Re	boun	ds							
##	Player	FG-FGA	FG-FGA	FT-FTA	Off	Def	Tot	PF	TP	Α	TO	Blk	Stl	Min
02	Kenneth Lofton, Jr.	14-19	0-0	8-11	8	9	17	4	36	4	3	- 1	1	33
00	Keaston Willis	1-8	1-7	4-4	1	2	3	1	7	2	5	0	2	34
03	Amorie Archibald	3-9	0-2	3-3	0	2	2	- 1	9	3	- 1	0	0	35
21	Exavian Christon	2-3	2-2	0-0	0	3	3	2	6	1	0	1	0	32
24	Cobe Williams	1-8	0-2	0-0	1	2	3	4	2	2	2	0	0	23
01	Kenny Hunter	2-3	0-0	0-0	1	2	3	0	4	0	0	1	0	7
04	Kaleb Stewart	4-5	2-3	0-0	0	0	0	2	10	1	0	0	0	17
11	LaDamien Bradford	3-3	1-1	0-0	0	2	2	0	7	1	0	0	0	11
23	David Green	0-1	0-1	0-0	0	0	0	2	0	0	- 1	0	0	8
	Team				1	2	3				2			
	Totals	30-59	6-18	15-18	12	24	36	16	81	14	14	3	3	200

NC State 90 · 5-1,0-0 ACC

		Total	3-Ptr		Rebounds									
**	Player	FG-FGA	FG-FGA	FT-FTA	Off	Def	Tot	PF	TP	Α	TO	Blk	Stl	Min
04	Jericole Hellems	10-19	6-8	5-5	1	3	4	4	31	0	- 1	0	0	32
21	Ebenezer Dowuona	5-5	0-0	0-0	0	- 1	1	4	10	0	0	6	1	27
01	Dereon Seabron	5-6	0-0	0-0	2	5	7	2	10	5	2	0	5	37
03	Cam Hayes	3-7	0-2	8-8	0	3	3	1	14	5	- 1	0	2	27
14	Casey Morsell	5-13	3-6	1-2	2	- 1	3	1	14	1	0	0	2	34
00	Terquavion Smith	3-8	2-6	1-2	1	3	4	0	9	4	0	0	0	25
10	Breon Pass	0-1	0-1	0-0	0	0	0	0	0	1	1	0	0	5
11	Jaylon Gibson	1-3	0-0	0-2	3	2	5	3	2	0	- 1	1	0	12
24	Ernest Ross	0-0	0-0	0-0	0	0	0	0	0	0	0	0	0	1
	Team				0	- 1	1							
	Totals	32-62	11-23	15-19	9	19	28	15	90	16	6	7	10	200

Officials: Tim Clougherty,Brian O'Connell,Mark Schnur Technical fouls: Louisiana Tech-None. NC State-None. Attendance: 10919 2021-22 Men's Basketball. Round: 0. Louisiana Tech vs NC State. Played at PNC

Score by periods	1st	2nd	Total
Louisiana Tech	33	48	81
NC State	41	49	90

Last FG - LATECH 2nd-00:13, ST 2nd-02:10. Largest lead - LATECH by 2 1st-19:37, ST by 15 1st-09:30. LATECH led for 00:28. ST led for 38:47. Game was tied for 00:45.

Score tied - 1 time. Lead changed - 1 time

NC STATE 104, NEBRASKA 100 (40T) GAME 7: DECEMBER I, 2021 ◆ PNC ARENA



Official Basketball Box Score -- Game Totals -- Final Statistics Nebraska vs NC State 12/01/21 7:15 pm at Raleigh, NC





GAME 8: DECEMBER 4, 2021 ◆ PNC ARENA



Nebraska 100 · 5-3,0-0 Big Ten

			Total	3-Ptr		Re	boun	ds							
**	Player		FG-FGA	FG-FGA	FT-FTA	Off	Def	Tot	PF	TP	Α	то	Blk	Stl	Min
11	Lat Mayen	f	3-7	2-6	0-0	- 1	3	4	4	8	1	2	0	1	17
13	Derrick Walker	f	5-8	0-0	2-2	4	9	13	4	12	4	3	2	2	50
23	Keon Edwards	f	0-1	0-1	0-0	- 1	0	1	0	0	0	0	0	0	4
01	Alonzo Verge Jr.	g	11-22	0-0	3-4	1	8	9	5	25	11	5	0	3	54
05	Bryce McGowens	g	9-23	1-5	5-7	2	7	9	3	24	0	0	1	0	58
00	C.J. Wilcher		1-8	0-7	0-0	0	4	4	5	2	2	0	0	2	37
10	Kobe Webster		3-7	1-4	0-0	0	0	0	2	7	0	- 1	0	0	22
30	Keisei Tominaga		5-14	5-11	1-1	- 1	- 1	2	- 1	16	0	2	0	2	44
32	Wilhelm Breidenbach		3-6	0-3	0-1	1	- 1	2	5	6	0	2	1	1	14
	Team					3	2	5				1			
	Totals		40-96	9-37	11-15	14	35	49	29	100	18	16	4	11	300

FG % 1st Half: 16-28 57.1% 2nd half: 13-35 37.1% OT: 11-33 33.3% Game: 40-96 41.7% Deachail 3FG % ist Half: 3-11 27.3% 2nd half: 4-14 22.6% OT: 2-12 16.7% Game: 9-37 24.3% Pebbundter FT% 1st Half: 4-4 100.0% 2nd half: 1-1 100.0% OT: 6-10 60.0% Game: 11-15 73.3% 1

NC State 104 · 6-1.0-0 ACC

		lotai	3-Ptr		Hebounds									
##	Player	FG-FGA	FG-FGA	FT-FTA	Off	Def	Tot	PF	TP	Α	TO	Blk	StI	Min
04	Jericole Hellems f	5-18	2-8	3-5	2	5	7	5	15	4	4	0	0	50
21	Ebenezer Dowuona f	2-2	0-0	0-0	5	3	8	3	4	0	0	8	2	46
01	Dereon Seabron g	11-21	0-2	17-20	7	12	19	4	39	4	7	0	2	56
03	Cam Hayes g	5-14	0-6	3-3	- 1	3	4	1	13	2	2	0	- 1	25
14	Casey Morsell g	5-11	2-5	2-3	1	3	4	2	14	0	- 1	1	2	32
00	Terquavion Smith	3-14	2-10	1-4	3	8	11	2	9	1	3	0	0	46
05	Thomas Allen	1-1	0-0	3-4	2	- 1	3	0	5	0	0	0	1	8
10	Breon Pass	1-7	0-4	1-2	0	7	7	1	3	1	0	1	- 1	23
11	Jaylon Gibson	0-2	0-0	0-0	0	0	0	0	0	0	- 1	0	0	5
24	Ernest Ross	0-0	0-0	2-2	2	- 1	3	1	2	0	1	1	0	9
	Team				2	2	4				- 1			
	Totals	33-90	6-35	32-43	25	45	70	19	104	12	20	11	9	300

FG % 1st Half: 13-31 41.9% 2nd half: 11-31 35.5% OT: 9-28 32.1% Game: 33-90 36.7% Deadball 3FG % 1st Half: 4-11 36.4% 2nd half: 1-13 7.7% OT: 1-11 9.1% Game: 6-35 17.1% Rebounds FT % 1st Half: 9-9 88.9% 2nd half: 9-15 60.0% OT: 15-19 78.9% Game: 32-43 74.4% 8

Officials: Tony Henderson,Bill Covington Jr.,Ted Valentine Technical fouls: Nebraska-Lat Mayen. NC State-Cam Hayes.

Attendance: 11562 2021-22 Men's Basketball. Round: 0. NC State vs Nebraska. Played at PNC Arena.

Score by periods	1st	2nd	ОТ	OT2	ОТЗ	OT4	Total
Nebraska	39	31	4	12	6	8	100
NC State	38	32	4	12	6	12	104

Last EG - NERR OT4-00:02 ST OT4-00:46 Largest lead - NEBR by 14 2nd-09:51, ST by 9 1st-10:05. NEBR led for 30:40. ST led for 20:20. Game was tied for 09:00.

Off 2nd Fast T/O Chance Break Bench 13 7 22 31 22 21 21 19 Score tied - 14 times. Lead changed - 13 times.

Official Basketball Box Score -- Game Totals -- Final Statistics Louisville vs NC State 12/04/21 2:00 pm at Raleigh, NC

LOUISVILLE 73, NC STATE 68



		lotai	3-Ptr		. He	boun	as .							
##	Player	FG-FGA	FG-FGA	FT-FTA	Off	Def	Tot	PF	TP	Α	TO	Blk	StI	Min
05	Malik Williams f	6-8	2-3	0-0	2	10	12	2	14	2	0	0	1	27
14	Dre Davis f	5-13	1-3	0-0	5	2	7	3	11	3	2	1	1	27
24	Jae'Lyn Withers f	1-6	0-2	1-1	2	3	5	2	3	0	- 1	0	0	17
00	Noah Locke g	4-13	4-8	0-0	0	2	2	0	12	- 1	- 1	0	1	31
13	Jarrod West g	1-3	0-1	3-4	0	5	5	2	5	6	3	0	0	29
03	El Ellis	3-5	1-2	4-4	0	2	2	2	11	- 1	2	0	0	19
04	Roosevelt Wheeler	0-0	0-0	0-0	0	0	0	0	0	0	0	0	0	2
10	Samuell Williamson	0-0	0-0	0-2	1	1	2	0	0	0	- 1	0	0	4
11	Mason Faulkner	1-4	0-3	0-0	0	1	1	2	2	2	- 1	0	- 1	10
23	Gabe Wiznitzer	1-1	0-0	0-0	0	1	1	2	2	0	0	0	0	9
33	Matt Cross	3-7	3-6	4-4	3	4	7	1	13	0	- 1	2	0	25
	Team				1	1	2				1			
	Totals	25-60	11-28	12-15	14	32	46	16	73	15	13	3	4	200

NC State 68 · 6-2.0-1 ACC

		Total	3-Ptr		Re	boun	ds .							
##	Player	FG-FGA	FG-FGA	FT-FTA	Off	Def	Tot	PF	TP	Α	TO	Blk	StI	Min
04	Jericole Hellems f	5-16	3-11	5-6	1	4	5	3	18	5	1	0	3	35
21	Ebenezer Dowuona f	3-3	0-0	1-2	1	2	3	5	7	0	0	2	0	33
00	Terquavion Smith g	7-10	3-5	0-1	0	4	4	3	17	0	3	1	- 1	34
01	Dereon Seabron g	4-14	0-1	3-5	2	7	9	1	11	2	- 1	0	0	35
03	Cam Hayes g	5-12	2-6	3-4	0	3	3	3	15	1	0	0	- 1	26
05	Thomas Allen	0-4	0-4	0-0	0	0	0	0	0	2	0	0	1	17
10	Breon Pass	0-1	0-1	0-0	0	2	2	0	0	0	1	0	0	13
11	Jaylon Gibson	0-0	0-0	0-0	1	0	1	1	0	0	0	0	0	5
24	Ernest Ross	0-0	0-0	0-0	0	0	0	0	0	0	0	0	0	2
	Team				2	- 1	3							
	Totals	24-60	8-28	12-18	7	23	30	16	68	10	6	3	6	200

FG % 1st Half: 10-28 35.7% 2nd half: 14-32 43.8% 3FG % 1st Half: 4-15 26.7% 2nd half: 4-13 30.8% FT % 1st Half: 5-6 83.3% 2nd half: 7-12 58.3% Game: 24-60 Game: 8-28 Game: 12-18

Officials: A.J. Desai,Pat Driscoll,Lee Cassell Technical fouls: Louisville-None. NC State-None.

Score by periods	1st	2nd	Total
Louisville	43	30	73
NC State	29	39	68

Last FG - LOU 2nd-00:28, ST 2nd-03:03. Largest lead - LOU by 15 1st-02:16, ST by 5 1st-18:51. LOU led for 21:20. ST led for 15:54. Game was tied for 02:46.

NC STATE 65, BETHUNE-COOKMAN 48 GAME 9: DECEMBER 9, 2021 ◆ REYNOLDS COLISEUM



Official Basketball Box Score -- Game Totals -- Final Statistics Bethune-Cookman vs NC State 12/09/21 6:30 pm at Reynolds Coliseum (Raleigh, NC)



#1/I PURDUE 82, NC STATE 72 (OT) GAME 10: DECEMBER 12, 2021 ◆ BARCLAYS CENTER

Official Basketball Box Score -- Game Totals -- Final Statistics Purdue vs NC State 12/12/21 2:00 pm at Barclays Center (Brooklyn, NY)



Bethune-Cookman 48 ·	1-8,0-0 SWAC
----------------------	--------------

			Total	3-Pt		ne	Doun	us .							
**	Player		FG-FGA	FG-FGA	FT-FTA	Off	Def	Tot	PF	TP	Α	TO	Blk	Stl	Min
13	Calvin Poulina	f	1-3	0-1	0-0	- 1	- 1	2	2	2	0	0	0	1	23
22	Dylan Robertson	f	5-10	0-0	0-0	1	4	5	3	10	- 1	- 1	- 1	- 1	34
03	Marcus Garrett	g	2-8	0-2	0-0	1	5	6	- 1	4	3	2	0	- 1	24
05	Damani McEntire	g	3-8	0-1	3-4	2	4	6	4	9	2	3	- 1	1	32
30	Joe French	g	6-17	2-8	0-0	0	4	4	2	14	0	3	0	0	38
00	Mikey West		2-7	0-1	1-2	0	5	5	- 1	5	2	2	- 1	0	25
02	Jakolby Long		2-5	0-0	0-0	3	- 1	4	3	4	0	- 1	0	- 1	22
10	Shakur Poteat		0-0	0-0	0-0	0	0	0	0	0	0	0	0	0	- 1
15	Matthew Mondesir		0-0	0-0	0-0	0	- 1	- 1	0	0	0	0	0	0	- 1
23	Quavon Blackwood		0-0	0-0	0-0	0	0	0	0	0	0	0	0	0	0+
	Team					4	- 1	5				2			
	Totals		21-58	2-13	4-6	12	26	38	16	48	8	14	3	5	200

NC State 65 • 7-2,0-1 ACC

		Total	3-Ptf		. ne	Doun	us .							
**	Player	FG-FGA	FG-FGA	FT-FTA	Off	Def	Tot	PF	TP	Α	TO	Blk	Stl	Min
04	Jericole Hellems f	5-9	2-5	1-2	0	4	4	3	13	5	3	- 1	3	32
21	Ebenezer Dowuona f	3-4	0-0	2-3	5	3	8	2	8	0	- 1	4	0	31
00	Terquavion Smith g	5-12	3-7	1-1	-1	3	4	1	14	2	- 1	0	- 1	35
01	Dereon Seabron g	8-14	0-2	0-2	4	9	13	0	16	2	2	0	2	36
03	Cam Hayes g	1-10	0-3	4-4	0	2	2	1	6	3	- 1	0	0	28
05	Thomas Allen	1-4	1-2	0-0	0	2	2	0	3	0	- 1	0	0	18
10	Breon Pass	1-4	1-3	0-0	0	0	0	0	3	0	0	0	0	8
11	Jaylon Gibson	0-2	0-0	0-0	1	1	2	0	0	0	0	- 1	1	5
12	Chase Graham	0-0	0-0	0-0	0	0	0	0	0	0	0	0	- 1	1
20	Alex Nunnally	0-0	0-0	0-0	0	0	0	0	0	0	0	0	0	- 1
24	Ernest Ross	0-1	0-1	2-4	- 1	0	- 1	1	2	0	0	0	0	5
	Team				0	2	2							
	Totals	24-60	7-23	10-16	12	26	38	8	65	12	9	6	8	200

FG % 1st Half: 14-32 43.8% 2nd half: 10-28 35.7% Game: 24-60 40.0% 3FG % 1st Half: 4111 36.4% 2nd half: 31-12 25.0% Game: 7-23 30.4% FT% 1st Half: 2-5 40.0% 2nd half: 8-11 72.7% Game: 10-16 62.5%

Officials: Clare Aubry,Bill Covington Jr.,Jamie Luckie Technical fouls: Bethune-Cookman-None. NC State-None Attendance: 5429

Score by periods	1st	2nd	Total
Bethune-Cookman	29	19	48
NC State	34	31	65

Last FG - BCU 2nd-01:56, ST 2nd-01:26. Largest lead - BCU None, ST by 17 2nd-00:13. BCU led for 00:00. ST led for 39:31. Game was tied for 00:29.

Points	In Paint	Off T/O	2nd Chance	Fast Break	Bench
BCU	34	8	8	9	9
ST	28	15	16	19	

Score tied - 0 times. Lead changed - 0 times.

Purdue 82 • 9-1,1-1 Big Ten

		Total	3-Ptr	Rebounds										
**	Player	FG-FGA	FG-FGA	FT-FTA	Off	Def	Tot	PF	TP	Α	TO	Blk	Stl	Min
03	Caleb Furst	0-1	0-0	0-0	0	- 1	1	1	0	1	3	0	0	13
15	Zach Edey	4-7	0-0	1-3	1	6	7	0	9	0	2	2	0	12
11	Isaiah Thompson	0-1	0-1	0-0	1	0	1	2	0	2	0	0	2	16
23	Jaden Ivey	7-16	2-6	6-9	0	7	7	3	22	2	2	3	0	39
55	Sasha Stefanovic	3-7	2-6	4-4	0	2	2	3	12	2	2	0	0	30
00	Mason Gillis	3-5	1-2	2-2	2	2	4	4	9	0	0	0	0	21
02	Eric Hunter Jr.	1-3	0-2	0-0	1	0	1	1	2	0	2	0	2	29
05	Brandon Newman	0-4	0-4	0-0	0	0	0	0	0	0	0	0	0	8
25	Ethan Morton	2-2	0-0	2-2	0	- 1	1	1	6	2	0	0	0	24
50	Trevion Williams	10-14	0-0	2-5	4	8	12	1	22	9	3	4	2	33
	Team				2	5	7							
	Totals	30-60	5-21	17-25	11	32	43	16	82	18	14	9	6	225

NC State 72 · 7-3.0-1 ACC

		Total	3-Ptr		Re	boun	ds .							
##	Player	FG-FGA	FG-FGA	FT-FTA	Off	Def	Tot	PF	TP	Α	TO	Blk	StI	Min
04	Jericole Hellems f	5-11	2-5	0-1	0	3	3	4	12	1	2	1	1	42
21	Ebenezer Dowuona f	0-3	0-0	0-0	0	2	2	5	0	0	0	2	0	22
00	Terquavion Smith g	6-13	3-7	6-8	0	3	3	1	21	2	1	0	2	40
01	Dereon Seabron g	6-16	0-2	6-6	2	4	6	2	18	4	4	0	- 1	38
03	Cam Hayes g	5-9	2-3	0-0	0	5	5	2	12	2	3	0	1	30
05	Thomas Allen	0-2	0-2	0-0	0	1	1	0	0	0	0	0	1	9
11	Jaylon Gibson	2-3	0-0	0-0	2	0	2	3	4	1	0	0	1	19
14	Casey Morsell	1-4	1-2	0-0	- 1	4	5	4	3	0	2	0	0	21
24	Ernest Ross	1-1	0-0	0-0	0	0	0	2	2	0	- 1	0	0	4
	Team				2	1	3							
	Totals	26-62	8-21	12-15	7	23	30	23	72	10	13	3	7	225

FG % 1st Half: 11-24 45.8% 2nd half: 12-28 42.9% OT: 3-10 3FG % 1st Half: 4-10 40.0% 2nd half: 4-8 50.0% OT: 0-3 FT % 1st Half: 5-7 71.4% 2nd half: 7-7 100.0% OT: 0-1

Score by periods	1st	2nd	ОТ	Total
Purdue	27	39	16	82
NC State	31	35	6	72

Last FG - PURDUE OT-01:41, ST OT-00:43. Largest lead - PURDUE by 10 OT-00:23, ST by 13 2nd-09:10. PURDUE led for 04:45. ST led for 38:38. Game was tied for 01:37

Points Paint PURDUE 50 ST 34

Score tied - 2 times. Lead changed - 1 time

RICHMOND 83, NC STATE 74 GAME II: DECEMBER 17, 2021 ◆ SPECTRUM CENTER



Official Basketball Box Score -- Game Totals -- Final Statistics Richmond vs NC State
12/17/21 6:30 pm at Spectrum Center (Charlotte, NC)



Official Basketball Box Score -- Game Totals -- Final Statistics Wright St. vs NC State 12/21/21 7:00 pm at PNC Arena (Raleigh, NC)

WRIGHT STATE 84, NC STATE 70



5 200

Richmond 83 · 7-4,0-0 Atlantic

		Total	3-Ptr		Re	boun	ds							
**	Player	FG-FGA	FG-FGA	FT-FTA	Off	Def	Tot	PF	TP	Α	TO	Blk	Stl	Min
03	Tyler Burton f	6-11	2-4	2-4	1	7	8	3	16	- 1	1	0	0	28
04	Nathan Cayo f	7-12	0-0	0-0	2	2	4	5	14	4	0	1	1	30
33	Grant Golden f	8-15	0-3	3-3	0	7	7	3	19	2	3	0	0	31
00	Jacob Gilyard g	3-7	1-4	6-6	0	6	6	2	13	10	3	0	2	39
21	Isaiah Wilson g	3-3	2-2	1-2	0	2	2	3	9	1	2	0	0	28
05	Nick Sherod	1-6	1-4	0-1	0	2	2	- 1	3	0	0	0	- 1	19
13	Connor Crabtree	0-1	0-1	0-0	0	0	0	1	0	0	0	0	0	7
15	Matt Grace	2-2	1-1	0-0	1	- 1	2	0	5	1	0	2	1	10
22	Andre Gustavson	0-1	0-0	2-2	0	0	0	1	2	0	1	0	0	6
24	Dji Bailey	1-1	0-0	0-0	0	0	0	2	2	0	0	0	0	2
	Team				2	0	2							
	Totals	31-59	7-19	14-18	6	27	33	21	83	19	10	3	5	200

FG % 1st Half: 18-33 54.5% 2nd half: 13-26 50.0% 3FG % 1st Half: 2-8 25.0% 2nd half: 5-11 45.5% FT % 1st Half: 1-1 100.0% 2nd half: 13-17 76.5% Game: 31-59 52.5% Game: 7-19 36.8% Game: 14-18 77.8%

NC State 74 • 7-4,0-1 ACC

			lotal	3-Ptr		Re	boun	as							
**	Player		FG-FGA	FG-FGA	FT-FTA	Off	Def	Tot	PF	TP	Α	TO	Blk	Stl	Min
04	Jericole Hellems	f	2-6	1-3	7-10	1	3	4	3	12	1	- 1	0	3	39
21	Ebenezer Dowuona	f	2-3	0-0	1-2	4	4	8	3	5	0	0	3	0	31
00	Terquavion Smith	g	4-14	1-5	9-10	0	2	2	2	18	0	2	0	0	33
01	Dereon Seabron	g	8-16	1-2	4-10	5	8	13	3	21	3	3	0	0	36
03	Cam Hayes	g	6-14	4-8	0-0	0	2	2	5	16	3	0	0	0	27
05	Thomas Allen		0-0	0-0	0-0	0	0	0	0	0	0	0	0	1	3
10	Breon Pass		0-2	0-1	0-0	0	0	0	0	0	0	1	0	0	4
11	Jaylon Gibson		1-1	0-0	0-0	0	0	0	1	2	1	0	0	1	9
14	Casey Morsell		0-5	0-3	0-2	1	3	4	2	0	0	0	0	0	18
	Team					4	0	4							
	Totals		23-61	7-22	21-34	15	22	37	19	74	8	7	3	5	200

2nd half: 11-31 35.5% 2nd half: 2-15 13.3% 2nd half: 15-26 57.7% Game: 23-61 Game: 7-22 Game: 21-34

Officials: Tim Clougherty, Mike Roberts, Jamie Luckie Technical fouls: Richmond-None. NC State-None. Attendance:

Score by periods	1st	2nd	Total	1	In	0
Richmond	39	44	83	Points	Paint	T/
NC State	35	39	74	UR ST	46 30	

Last FG - UR 2nd-01:22, ST 2nd-03:05. Largest lead - UR by 10 2nd-15:45, ST by 8 1st-13:07. UR led for 24:05. ST led for 14:31. Game was tied for 01:14.



Score tied - 0 times. Lead changed - 3 times

GAME 12: DECEMBER 21, 2021 ◆ PNC ARENA



Player 00 Grant Basile 12 AJ Braun

23 Team Totals

TP A TO Blk Stl Min FG-FGA FG-FGA FT-FTA Off Def Tot PF 1 15 4 3 1 2 2-4 0-0 3-3 1-1 23 4 13 2 6-10 Trey Calvin
Tanner Holden
Tim Finke
Keaton Norris 3-6 1-2 1-4 0-0 0 0 1 0 6-13 4-4 3 2 2 2 0 1 5-9 3-6 0-0 7-8 0-0 0-0 38 35 24 2 0 0 0 0 0 0 0-1 0-0 0-0 0 0 Andrew Welage James Manns 0-1 2-3 0-1 0-1 0-0 0-0 31

39 15

Rehounde

15-16 55.2% 50.0% 90.9% FG % 1st Half: 15-30 50.0% FG % 1st Half: 2-8 25.0% FT % 1st Half: 5-5 100.0% 2nd half: 2nd half: 2nd half: 16-29 5-10 10-11

31-59 7-18

NC State 70 · 7-5.0-1 ACC

C.J. Wilbourn

Wright St. 84 · 4-7.1-1 Horizon

		Total	3-PII		ne	Doun	us							
**	Player	FG-FGA	FG-FGA	FT-FTA	Off	Def	Tot	PF	TP	Α	TO	Blk	StI	Min
04	Jericole Hellems f	6-11	2-4	0-1	2	5	7	3	14	1	- 1	1	2	40
21	Ebenezer Dowuona f	2-2	0-0	0-0	4	4	8	3	4	0	- 1	- 1	0	25
00	Terquavion Smith g	12-24	3-10	0-2	0	2	2	4	27	1	2	0	2	35
01	Dereon Seabron g	4-13	1-1	1-2	3	2	5	2	10	3	3	0	- 1	37
03	Cam Hayes g	2-12	1-6	0-0	- 1	4	5	4	5	3	- 1	0	1	26
05	Thomas Allen	0-1	0-0	0-0	0	0	0	0	0	0	0	0	0	4
10	Breon Pass	0-1	0-1	0-0	0	0	0	0	0	0	0	0	0	1
11	Jaylon Gibson	0-1	0-0	0-0	1	0	1	0	0	1	0	0	0	5
14	Casey Morsell	1-5	0-2	4-4	2	2	4	1	6	1	- 1	0	0	17
24	Ernest Ross	2-3	0-1	0-0	2	2	4	0	4	0	0	1	0	10
	Team				0	0	0							
	Totals	29-73	7-25	5-9	15	21	36	17	70	10	9	3	6	200

FG % 1st Half: 15-40 37.5% 2nd half: 14-33 42.4% 3FG % 1st Half: 3-10 30.0% 2nd half: 4-15 26.7% FT % 1st Half: 5-7 71.4% 2nd half: 0-2 0.0%

Officials: Chance Moore, John Gaffney, Tony Henderson Technical fouls: Wright St.-None. NC State-None. Attendance: 11344

Score by periods	1st	2nd	Total
Wright St.	37	47	84
NC State	38	32	70

Last FG - WSU 2nd-00:32, ST 2nd-00:20. Largest lead - WSU by 16 2nd-00:32, ST by 3 1st-14:11. WSU led for 35:20. ST led for 03:09. Game was tied for 01:31.

Score tied - 2 times. Lead changed - 7 times.

WRIGHT STATE 84. NC STATE 70 GAME 12: DECEMBER 21, 2021 ◆ PNC ARENA



FLORIDA STATE 83. NC STATE 81 GAME 14: JANUARY 1, 2022 ◆ PNC ARENA



Official Basketball Box Score -- Game Totals -- Final Statistics NC State vs Miami (FL) 12/29/21 9:00 pm at Watsco Center (Coral Gables, FL)

Rehounds

Total 3-Ptr

Official Basketball Box Score -- Game Totals -- Final Statistics Florida St. vs NC State 01/01/22 4:00 pm at PNC Arena (Raleigh, NC)



NIC	Ctata	02	. 7 6		400
NC	State	ೲ	• /-0),U-Z	ACC

			· I Otal	. 0 1 11		. 110	Douil	uo.							
**	Player		FG-FGA	FG-FGA	FT-FTA	Off	Def	Tot	PF	TP	Α	TO	Blk	Stl	Min
04	Jericole Hellems	f	9-17	2-6	4-4	3	3	6	4	24	1	0	0	2	37
21	Ebenezer Dowuona	f	0-2	0-0	4-4	0	3	3	- 1	4	0	0	2	0	17
00	Terquavion Smith	g	5-17	3-9	1-3	2	2	4	2	14	1	2	0	3	25
01	Dereon Seabron	g	6-9	0-0	2-2	7	4	11	2	14	6	3	0	0	31
03	Cam Hayes	g	0-6	0-4	0-0	1	2	3	3	0	4	1	0	- 1	24
05	Thomas Allen		6-10	1-4	0-0	0	7	7	3	13	3	- 1	0	1	27
10	Breon Pass		1-3	1-2	2-2	0	2	2	3	5	2	0	0	0	12
14	Casey Morsell		1-5	1-2	1-2	0	0	0	0	4	1	0	0	0	15
24	Ernest Ross		2-3	0-0	1-2	0	0	0	1	5	0	0	1	1	12
	Team					5	0	5							
	Totals		30-72	8-27	15-19	18	23	41	19	83	18	7	3	8	200
	FG % 1st Half: 15-38 39.5% FG % 1st Half: 3-14 21.4% FT % 1st Half: 8-9 88.9%	2n	d half: 5	i-34 44.: -13 38.! -10 70.0	5% Gai	me:	30-72 8-27 15-19	2	1.7% 9.6% 8.9%						Deadball ebounds 1

Miami (FL) 91 · 10-3,2-0 ACC

			Total	3-Ptr		Re	boun	ds							
00	Player		FG-FGA	FG-FGA	FT-FTA	Off	Def	Tot	PF	TP	Α	TO	Blk	Stl	Min
22	Deng Gak		1-1	0-0	0-0	0	- 1	- 1	1	2	1	0	0	0	16
02	Isaiah Wong		7-13	2-4	3-6	1	4	5	2	19	4	- 1	0	0	37
03	Charlie Moore		2-8	1-4	2-2	0	- 1	- 1	- 1	7	4	2	0	3	29
11	Jordan Miller		9-16	4-6	3-5	2	3	5	3	25	0	3	2	0	37
23	Kameron McGusty		6-11	2-3	6-7	0	11	11	1	20	5	2	0	2	37
01	Anthony Walker		4-4	0-0	3-4	1	3	4	3	11	0	0	2	- 1	23
04	Bensley Joseph		2-3	1-2	2-2	0	- 1	- 1	3	7	1	0	0	- 1	18
14	Rodney Miller Jr.		0-0	0-0	0-0	0	0	0	- 1	0	0	0	0	0	3
	Team					2	2	4				- 1			
	Totals		31-56	10-19	19-26	6	26	32	15	91	15	9	4	7	200
	FG % 1st Half: 13-28 3FG % 1st Half: 7-13 FT % 1st Half: 7-10	53.8%	2nd half: 3	3-28 64.3 3-6 50.0 2-16 75.0	0% Gai	me:	31-56 10-19 19-26	5	5.4% 2.6% 3.1%						Deadball lebounds 3,1

Officials: Jerry Heater,Raymie Styons,Jamie Luckie Technical fouls: NC State-None. Miami (FL)-None. Attendance: 3014

Score by periods	1st	2nd	Total
NC State	41	42	83
Miami (FL)	40	51	91

Last FG - ST 2nd-00:31, MIAMI 2nd-01:02. Largest lead - ST by 8 2nd-12:27, MIAMI by 11 2nd-01:45. ST led for 18:18. MIAMI led for 17:08. Game was tied for 04:19.

N Esser
· ·

Florida St. 83 • 7-4.1-1 ACC

			Total	3-Ptr		Re	boun	ds							
**	Player		FG-FGA	FG-FGA	FT-FTA	Off	Def	Tot	PF	TP	Α	TO	Blk	Stl	Min
10	Malik Osborne	f	5-10	2-4	7-8	1	6	7	0	19	0	1	0	1	31
22	John Butler	f	1-5	1-3	0-0	0	0	0	0	3	1	2	0	0	12
00	RayQuan Evans	g	2-3	0-0	2-2	0	4	4	4	6	2	- 1	- 1	1	18
02	Anthony Polite	g	2-8	1-4	2-3	2	1	3	3	7	1	0	2	1	30
04	Caleb Mills	g	5-10	1-3	2-3	1	2	3	2	13	2	- 1	0	1	30
01	Jalen Warley		0-0	0-0	2-2	0	2	2	2	2	4	2	0	0	16
21	Cam'Ron Fletcher		6-8	1-1	1-3	2	4	6	1	14	0	6	0	3	23
24	Naheem McLeod		3-3	0-0	0-0	1	0	1	- 1	6	0	0	0	0	9
31	Wyatt Wilkes		0-0	0-0	0-0	0	1	1	1	0	2	0	0	0	4
35	Matthew Cleveland		5-10	0-0	3-5	5	5	10	1	13	2	- 1	- 1	- 1	27
	Team					1	0	1				- 1			
	Totals		29-57	6-15	19-26	13	25	38	15	83	14	15	4	8	200
	FG % 1st Half: 16-30 53.	3% 2r	d half: 13	3-27 48.	I% Gai	me:	29-57	5	0.9%						Deadbal

3FG % 1st Half: 4-10 40.0% 2nd half: 2-5 40.0% Game: 6-15 40.0% FT % 1st Half: 7-10 70.0% 2nd half: 12-16 75.0% Game: 19-26 73.1%

NC State 81 · 7-7,0-3 ACC

				Total	3-Ptr		Re	boun	ds .							
1	10	Player		FG-FGA	FG-FGA	FT-FTA	Off	Def	Tot	PF	TP	Α	TO	Blk	StI	Min
	04	Jericole Hellems	f	1-4	0-2	6-8	1	- 1	2	4	8	1	- 1	0	0	29
- 2	21	Ebenezer Dowuona	f	0-0	0-0	0-0	1	2	3	5	0	0	0	2	0	29
	00	Terquavion Smith	g	8-15	7-13	0-0	0	5	5	3	23	3	- 1	0	1	30
	01	Dereon Seabron	g	12-14	1-2	7-11	1	6	7	3	32	7	6	0	2	34
	05	Thomas Allen	g	3-10	3-6	0-0	1	1	2	2	9	3	- 1	0	1	32
	03	Cam Hayes		1-4	0-2	0-0	0	0	0	2	2	1	4	0	1	15
	10	Breon Pass		2-4	1-1	0-0	1	3	4	1	5	1	- 1	0	0	9
	11	Jaylon Gibson		0-0	0-0	0-0	0	2	2	2	0	0	- 1	0	0	10
	14	Casey Morsell		1-3	0-1	0-0	1	0	1	0	2	1	0	0	0	12
		Team					1	1	2							
		Totals		28-54	12-27	13-19	7	21	28	22	81	17	15	2	5	200

FG % 1st Half: 15-30 50.0% 2nd half: 13-24 54.2% 3FG % 1st Half: 7-16 43.8% 2nd half: 5-11 45.5% FT % 1st Half: 4-7 57.1% 2nd half: 9-12 75.0%

Officials: Jeff Pon,Ted Valentine,Bert Smith Technical fouls: Florida St.-None. NC State-None Attendance: 12529

Score by periods	1st	2nd	Total
Florida St.	43	40	83
NC State	41	40	81

Last FG - FSU 2nd-01:31, ST 2nd-00:00. Largest lead - FSU by 5 2nd-05:38, ST by 7 1st-15:50. FSU led for 12:11. ST led for 25:00. Game was tied for 02:49.

Score tied - 5 times. Lead changed - 14 times.

NC STATE 68, VIRGINIA TECH 63 GAME 15: JANUARY 4, 2022 ◆ CASSELL COLISEUM

Points ST MIAMI



Official Basketball Box Score -- Game Totals -- Final Statistics NC State vs Virginia Tech 01/04/22 7:00 pm at Cassell Coliseum (Blacksburg, VA)



Score tied - 5 times. Lead changed - 10 times

CLEMSON 70, NC STATE 65



Official Basketball Box Score -- Game Totals -- Final Statistics



NC State 68 · 8-7,1-3 ACC

		Total	3-Ptr		Re	boun	ds .							
**	Player	FG-FGA	FG-FGA	FT-FTA	Off	Def	Tot	PF	TP	Α	TO	Blk	Stl	Min
04	Jericole Hellems f	6-16	3-6	0-0	3	2	5	1	15	1	0	0	2	40
21	Ebenezer Dowuona f	1-2	0-0	0-0	- 1	- 1	2	5	2	0	3	3	0	25
00	Terquavion Smith g	6-13	4-9	1-1	2	5	7	3	17	1	- 1	0	2	37
01	Dereon Seabron g	8-14	1-2	4-4	3	7	10	3	21	3	3	0	0	38
05	Thomas Allen g	2-4	1-2	0-0	0	0	0	0	5	3	0	0	0	15
03	Cam Hayes	1-6	0-4	2-3	2	- 1	3	2	4	1	2	0	2	24
14	Casey Morsell	0-2	0-1	0-0	- 1	- 1	2	1	0	2	0	0	0	6
24	Ernest Ross	2-2	0-0	0-1	- 1	2	3	1	4	0	0	0	0	15
	Team				- 1	3	4							
	Totals	26-59	9-24	7-9	14	22	36	16	68	11	9	3	6	200

FG % 1st Half: 11-26 42.3% 2nd half: 15-33 45.5% Game: 26-59 44.1% 3FG % 1st Half: 4-11 36.4% 2nd half: 5-13 38.5% Game: 9-24 37.5% FT % 1st Half: 3-3 100.0% 2nd half: 4-6 66.7% Game: 7-9 77.8%

Virginia Tech 63 · 8-6.0-3 ACC

	lotal	. 3-Ptr		. He	boun	ds							
Player	FG-FGA	FG-FGA	FT-FTA	Off	Def	Tot	PF	TP	Α	TO	Blk	Stl	Min
Keve Aluma	7-14	1-3	3-5	4	2	6	3	18	2	2	0	0	34
Justyn Mutts	3-7	0-0	0-0	1	6	7	4	6	2	6	2	2	35
Hunter Cattoor	3-7	3-7	0-0	0	3	3	2	9	0	0	0	0	38
Nahiem Alleyne	2-11	1-7	4-4	0	2	2	1	9	0	0	0	0	31
Storm Murphy g	5-8	2-3	2-2	0	- 1	- 1	1	14	5	- 1	0	0	28
David N'Guessan	1-1	0-0	0-0	0	2	2	2	2	- 1	- 1	0	0	11
Sean Pedulla	1-2	0-1	0-0	1	0	- 1	0	2	3	0	0	0	12
Darius Maddox	1-3	1-2	0-0	0	2	2	0	3	- 1	0	- 1	1	11
Team				2	0	2							
Totals	23-53	8-23	9-11	8	18	26	13	63	14	10	3	3	200
	Keve Aluma full state of the st	Player FG-FGA Keve Aluma f 7-14 Justyn Mutts f 3-7 Hunter Cattoor g 3-7 Nahiem Alleyne g 2-11 Storm Murphy g 5-8 David N'Guessan 1-1 Sean Pedulta 1-2 Darius Maddox 1-3 Team 1-3	Player	Player	Player FG-FGA FG-FGA FT-FTA Off Keve Aluma f 7-14 1-3 3-5 0-0 0-0 1 Justyn Mutts f 3-7 0-0 0-0 0 1 Hunter Cattoor g 3-7 3-7 0-0 0 0 Nahiem Alleyne g 2-11 1-7 4-4 0 Storm Murphy g 5-8 2-3 2-2 0 David N'Guessan 1-1 0-0 0 0 Sean Pedulta 1-2 0-1 0-0 1 Darius Maddox 1-3 1-2 0-0 0 Team 2 2-1 0 0 0	Player	Player	Player	Player FG-FGA FG-FGA FT-FTA Off Def Tot PF TP	Player	Player	Player	Player

FG % 1st Half: 12-31 38.7% 2nd half: 11-22 50.0% Game: 23-53 43.4% 3FG % 1st Half: 5-14 35.7% 2nd half: 3-9 33.3% Game: 8-23 34.8% FT % 1st Half: 4-4 100.0% 2nd half: 5-7 71.4% Game: 9-11 81.8%

Officials: Earl Walton,Brian O'Connell,Lee Cassell Technical fouls: NC State-None. Virginia Tech-None Attendance: 5148

Score by periods	1st	2nd	Total
NC State	29	39	68
Virginia Tech	33	30	63

Last FG - ST 2nd-00:22, HOKIES 2nd-00:01. Largest lead - ST by 10 1st-05:11, HOKIES by 7 2nd-19:44. ST led for 29:50. HOKIES led for 08:17. Game was tied for 01:53.

Points	In Paint	Off T/O	2nd Chance	Fast Break	Bench
ST	26	12	16	4	8
HOKIES	28	12	9		7

GAME 16: JANUARY 8, 2022 ◆ PNC ARENA



Clemson vs NC State 01/08/22 12:00 pm at PNC Arena (Raleigh, NC)

Clemson 70 · 10-5,2-2 ACC

		Total	3-Ptr		Re	boun	ds .							
**	Player	FG-FGA	FG-FGA	FT-FTA	Off	Def	Tot	PF	TP	Α	TO	Blk	StI	Min
05	Hunter Tyson	3-7	0-1	0-1	2	5	7	4	6	2	2	0	0	30
24	PJ Hall	10-16	0-1	0-0	2	3	5	3	20	0	3	4	1	33
02	Al-Amir Dawes	6-10	2-2	2-2	0	5	5	1	16	2	2	0	3	37
04	Nick Honor	2-10	0-3	4-4	0	0	0	1	8	2	2	1	1	33
13	David Collins g	2-6	0-1	1-2	1	10	11	4	5	2	3	0	3	28
01	Ian Schieffelin	0-1	0-0	0-0	0	0	0	1	0	0	0	0	0	2
03	Chase Hunter	3-3	1-1	0-0	0	- 1	1	2	7	0	- 1	0	0	14
12	Alex Hemenway	0-1	0-1	3-3	0	0	0	0	3	0	0	0	0	7
33	Naz Bohannon	2-3	0-0	1-1	0	4	4	1	5	2	3	0	1	16
	Team				2	1	3							
	Totals	28-57	3-10	11-13	7	29	36	17	70	10	16	5	9	200

3FG % 1st Half: 2-8 25.0% 2nd half: 1-2 50.0% Game: 3-10 30.0% FT % 1st Half: 2-3 66.7% 2nd half: 9-10 90.0% Game: 11-13 84.6%

NC State 65 · 8-8,1-4 ACC

		Total	3-Ptr		Re	boun	ds							
**	Player	FG-FGA	FG-FGA	FT-FTA	Off	Def	Tot	PF	TP	Α	TO	Blk	Stl	Min
04	Jericole Hellems f	2-9	2-6	2-2	1	6	7	2	8	- 1	3	0	4	38
21	Ebenezer Dowuona f	0-3	0-0	2-2	1	1	2	4	2	0	2	0	0	25
00	Terquavion Smith g	0-7	0-7	2-2	- 1	2	3	1	2	1	5	0	2	20
01	Dereon Seabron g	9-20	2-5	7-11	5	2	7	3	27	3	2	1	2	34
05	Thomas Allen g	4-9	2-4	0-0	1	2	3	3	10	1	0	0	1	27
03	Cam Hayes	2-5	1-2	2-2	0	3	3	0	7	0	- 1	0	1	18
10	Breon Pass	0-0	0-0	0-0	1	1	2	1	0	0	0	0	0	2
11	Jaylon Gibson	0-0	0-0	0-0	0	0	0	0	0	0	- 1	1	0	10
14	Casey Morsell	2-7	2-4	3-4	2	2	4	3	9	2	- 1	0	2	22
24	Ernest Ross	0-0	0-0	0-0	0	0	0	1	0	0	0	0	0	4
	Team				1	4	5							
	Totals	19-60	0-28	18-23	13	23	36	18	65	R	15	2	12	200

FG % 1st Half: 8-27 29.6% 2nd half: 11-33 33.3% Game: 19-60 31.7% 3FG % 1st Half: 6-16 37.5% 2nd half: 3-12 25.0% Game: 9-28 32.1% 7F% 1st Half: 6-8 75.0% 2nd half: 12-15 80.0% Game: 18-23 78.3% 78.3%

Officials: Justin Porterfield, Doug Sirmons, Tony Henderson Technical fouls: Clemson-None. NC State-None. Attendance: 13425

Score by periods	1st	2nd	Total
Clemson	30	40	70
NC State	28	37	65

Last FG - CLEM 2nd-02:33, ST 2nd-00:01. Largest lead - CLEM by 9 2nd-03:31, ST by 9 1st-17:16. CLEM led for 23:54. ST led for 13:56. Game was tied for 02:10.

Score tied - 3 times. Lead changed - 3 times.

NC STATE 79. LOUISVILLE 63 GAME 17: JANUARY 12, 2022 ◆ KFC YUM! CENTER



Official Basketball Box Score -- Game Totals -- Final Statistics NC State vs Louisville 01/12/22 9:00 pm at KFC Yum! Center (Louisville, KY)



NC State 79 · 9-8,2-4 ACC		

FG % 1st Half: 14-30 46.7% 2nd half: 18-27 66.7% Game: 32-57 56.1% 3FG % 1st Half: 7-16 48.8% 2nd half: 5-9 55.0% Game: 12-25 48.0% FT% 1st Half: 0-0 0.0% 2nd half: 3-6 50.0% Game: 3-6 50.0%

		· I Ottai	. 0-1 11			Douil	uo .							
**	Player	FG-FGA	FG-FGA	FT-FTA	Off	Def	Tot	PF	TP	Α	TO	Blk	Stl	Min
04	Jericole Hellems f	7-10	5-7	0-0	1	5	6	3	19	0	2	3	1	40
21	Ebenezer Dowuona f	3-3	0-0	0-0	0	1	1	1	6	0	0	0	- 1	22
00	Terquavion Smith g	9-13	6-9	0-0	2	3	5	3	24	- 1	- 1	0	3	30
01	Dereon Seabron g	6-9	0-2	3-5	- 1	6	7	2	15	5	3	0	0	38
05	Thomas Allen g	4-10	0-2	0-0	0	0	0	1	8	4	0	0	0	21
03	Cam Hayes	1-7	1-4	0-0	0	2	2	2	3	4	- 1	0	0	19
14	Casey Morsell	0-2	0-1	0-0	0	1	1	3	0	1	0	0	- 1	12
24	Ernest Ross	2-3	0-0	0-1	- 1	4	5	4	4	0	- 1	2	- 1	18
	Team				0	_ 1	1							
	Totals	32-57	12-25	3-6	5	23	28	19	79	15	8	5	7	200

Louisville 63 · 10-6.4-2 ACC

		Total	3-Ptr		Re	boun	ds							
**	Player	FG-FGA	FG-FGA	FT-FTA	Off	Def	Tot	PF	TP	Α	TO	Blk	Stl	Min
05	Malik Williams f	1-5	1-3	1-2	0	3	3	1	4	1	1	0	1	13
10	Samuell Williamson f	0-4	0-1	0-0	1	2	3	0	0	1	- 1	0	0	11
33	Matt Cross f	1-2	0-1	0-0	3	1	4	1	2	0	4	0	0	15
03	El Ellis g	1-6	1-2	0-0	0	1	1	0	3	1	- 1	0	0	16
13	Jarrod West g	1-2	0-1	0-0	0	0	0	3	2	2	0	0	- 1	23
00	Noah Locke	4-8	3-5	2-3	1	3	4	2	13	3	0	0	2	32
04	Roosevelt Wheeler	0-0	0-0	0-0	0	- 1	1	0	0	0	0	0	0	2
11	Mason Faulkner	1-3	1-1	1-2	0	0	0	1	4	4	2	0	0	28
14	Dre Davis	4-7	0-0	5-7	1	4	5	4	13	2	3	0	- 1	32
21	Sydney Curry	10-13	0-0	2-4	2	8	10	3	22	- 1	0	0	0	25
24	Jae'Lyn Withers	0-0	0-0	0-0	0	0	0	0	0	0	- 1	0	0	3
	Team				1	0	1				1			
	Totals	23-50	6-14	11-18	9	23	32	15	63	15	14	0	5	200

FG % 1st Half: 9-27 33.3% 2nd half: 14-23 60.9% Game: 23-50 46.0% 3FG % 1st Half: 3-8 37.5% 2nd half: 3-6 50.0% Game: 6-14 42.9% FT % 1st Half: 6-9 66.7% 2nd half: 5-9 55.6% Game: 11-18 61.1%

Officials: Lamar Simpson, John Gaffney, Jamie Luckie Technical fouls: NC State-None. Louisville-None. Attendance: 11973

Score by periods	1st	2nd	Total
NC State	35	44	79
Louisville	27	36	63

Last FG - ST 2nd-00:26, LOU 2nd-00:17. Largest lead - ST by 18 2nd-00:26, LOU by 5 1st-12:08. ST led for 29:06. LOU led for 05:56. Game was tied for 04:58.

Points ST LOU	In Of Paint T/0 36 20 34 9) Chance	Fast Break 4 0	Bench 7 52
---------------------	-------------------------------------	----------	-------------------------	------------------

Score tied - 4 times. Lead changed - 4 times.

#8/8 DUKE 88. NC STATE 73 GAME 18: JANUARY 15, 2022 ◆ CAMERON INDOOR STADIUM



Official Basketball Box Score -- Game Totals -- Final Statistics NC State vs Duke 01/15/22 2:00 pm at Cameron Indoor Stadium (Durham, NC)



NC State 73 · 9-9.2-5 ACC

			Total	3-Ptr		Re	boun	ds							
##	Player		FG-FGA	FG-FGA	FT-FTA	Off	Def	Tot	PF	TP	Α	TO	Blk	Stl	Min
04	Jericole Hellems	f	2-5	1-2	2-2	2	5	7	4	7	1	3	0	1	33
21	Ebenezer Dowuona	f	5-11	0-0	0-2	9	0	9	4	10	1	0	1	0	27
00	Terquavion Smith	g	8-21	1-9	2-3	0	2	2	2	19	1	- 1	1	0	36
01	Dereon Seabron	g	7-17	0-0	2-3	4	6	10	1	16	2	3	0	2	40
05	Thomas Allen	g	2-5	1-3	0-0	0	- 1	1	0	5	3	- 1	0	1	19
03	Cam Hayes		2-6	0-1	0-0	0	0	0	1	4	1	3	0	3	10
10	Breon Pass		2-4	1-2	0-0	0	0	0	4	5	2	0	0	1	11
11	Jaylon Gibson		2-2	0-0	0-0	2	0	2	1	4	0	0	1	0	13
14	Casey Morsell		1-4	1-2	0-0	0	- 1	1	0	3	0	0	0	2	11
	Team					5	- 1	6							
	Totals		31-75	5-19	6-10	22	16	38	17	73	11	11	3	10	200

FG % 1st Half: 16-34 47.1% 2nd half: 15-41 36.6% 3FG % 1st Half: 2-10 20.0% 2nd half: 3-9 33.3% FT % 1st Half: 2-2 100.0% 2nd half: 4-8 50.0% Deadball Rebounds

Duke 88 • 14-2,4-1 ACC

		Total	3-Ptr		Rel	boun	ds .							
##	Player	FG-FGA	FG-FGA	FT-FTA	Off	Def	Tot	PF	TP	Α	TO	Blk	Stl	Min
00	Wendell Moore Jr. f	6-8	0-0	3-3	1	3	4	2	15	1	4	0	1	33
05	Paolo Banchero f	8-11	0-0	5-8	2	6	8	0	21	4	4	1	1	32
21	AJ Griffin f	1-6	1-4	0-0	- 1	1	2	2	3	2	0	0	0	27
15	Mark Williams c	9-12	0-0	1-3	6	5	11	0	19	2	- 1	8	1	27
01	Trevor Keels g	5-13	2-6	0-0	2	3	5	3	12	9	2	0	5	35
03	Jeremy Roach	0-1	0-0	2-2	1	0	1	2	2	4	0	0	0	23
12	Theo John	4-4	0-0	2-4	- 1	1	2	1	10	0	0	1	0	11
13	Joey Baker	2-5	1-3	1-4	- 1	- 1	2	0	6	- 1	0	0	0	12
34	Bates Jones	0-0	0-0	0-0	0	0	0	0	0	0	- 1	0	0	0+
	Team				0	3	3							
	Totals	35-60	4-13	14-24	15	23	38	10	88	23	12	10	8	200

FG % 1st Half: 19-33 57.6% 2nd half: 16-27 59.3% Game: 35-60 58.3% 3FG % 1st Half: 3-8 37.5% 2nd half: 1-5 20.0% Game: 4-13 30.8% 17% 17% 1st Half: 4-8 50.0% 2nd half: 10-16 62.5% Game: 14-24 58.5%

Officials: Jeb Hartness Bert Smith Bon Groover Technical fouls: NC State-None. Duke-None Attendance: 9314

Score by periods	1st	2nd	Total
NC State	36	37	73
Duke	45	43	88

Last FG - ST 2nd-02:50, DUKE 2nd-01:10. Largest lead - ST by 7 1st-17:23, DUKE by 19 2nd-12:11. ST led for 05:55. DUKE led for 30:21. Game was tied for

VIRGINIA TECH 62. NC STATE 59 GAME 19: JANUARY 19, 2022 ◆ PNC ARENA



Official Basketball Box Score -- Game Totals -- Final Statistics Virginia Tech vs NC State 01/19/22 7:00 pm at PNC Arena (Raleigh, NC)





Official Basketball Box Score -- Game Totals -- Final Statistics Virginia vs NC State 01/22/22 4:00 pm at PNC Arena (Raleigh, NC)

NC STATE 77, VIRGINIA 63



Virginia Tech 62 · 10-7.2-4 ACC

	•		Total	3-Ptr		Re	boun	ds							
**	Player		FG-FGA	FG-FGA	FT-FTA	Off	Def	Tot	PF	TP	Α	то	Blk	Stl	Min
22	Keve Aluma	f	5-7	0-1	0-0	3	8	11	3	10	- 1	3	- 1	0	28
25	Justyn Mutts	f	6-8	1-1	0-0	4	5	9	2	13	4	4	2	0	33
00	Hunter Cattoor	g	3-5	2-4	0-0	0	3	3	3	8	4	0	0	2	36
04	Nahiem Alleyne	g	3-14	2-9	1-2	0	6	6	2	9	0	5	0	0	32
05	Storm Murphy	g	2-8	1-6	0-0	1	1	2	3	5	3	2	0	2	30
01	David N'Guessan		3-3	0-0	0-0	2	1	3	2	6	0	0	2	1	16
03	Sean Pedulla		2-4	1-2	2-2	0	- 1	- 1	1	7	- 1	- 1	0	0	11
13	Darius Maddox		1-3	0-1	0-0	0	0	0	1	2	0	0	0	0	11
21	John Ojiako		1-1	0-0	0-0	1	0	- 1	0	2	0	0	0	0	3
	Team					1	0	- 1				2			
	Totals		26-53	7-24	3-4	12	25	37	17	62	13	17	5	5	200

NC State 59 · 9-10.2-6 ACC

		Total	3-Ptr		Re	boun	ds							
**	Player	FG-FGA	FG-FGA	FT-FTA	Off	Def	Tot	PF	TP	Α	TO	Blk	Stl	Min
04	Jericole Hellems f	6-10	1-5	2-2	2	2	4	2	15	2	- 1	- 1	1	38
21	Ebenezer Dowuona f	1-4	0-0	0-0	3	2	5	0	2	1	0	0	1	31
00	Terquavion Smith g	5-16	4-12	0-0	0	1	1	4	14	0	- 1	0	3	35
01	Dereon Seabron g	5-10	0-0	3-4	1	4	5	2	13	4	5	0	2	38
05	Thomas Allen g	0-2	0-2	0-0	0	0	0	0	0	0	0	0	0	6
03	Cam Hayes	0-4	0-2	0-2	0	1	- 1	1	0	3	0	0	- 1	13
10	Breon Pass	0-1	0-1	0-0	0	1	- 1	0	0	0	- 1	0	0	4
11	Jaylon Gibson	2-2	0-0	0-0	1	0	- 1	1	4	0	0	0	0	9
14	Casey Morsell	4-7	3-4	0-1	- 1	3	4	- 1	11	0	0	0	3	26
	Team				3	- 1	4				- 1			
	Totals	23-56	8-26	5-9	11	15	26	11	59	10	9	1	11	200

FG % 1st Half: 8-25 32.0% 2nd half: 5-31 48.4% Game: 23-56 41.1% 3FG % 1st Half: 2-13 15.4% 2nd half: 6-13 46.2% Game: 8-26 30.8% FT % 1st Half: 3-3 100.0% 2nd half: 2-6 33.3% Game: 5-9 55.6%

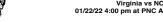
Officials: Keith Kimble, Tony Henderson, Jeffrey Anderson Technical fouls: Virginia Tech-None. NC State-Cam Hayes. Attendance: 13286

Score by periods	1st	2nd	Total
Virginia Tech	35	27	62
NO OLIV	21	20	EO

Last FG - HOKIES 2nd-02:16, ST 2nd-00:21. Largest lead - HOKIES by 18 1st-02:32, ST None. HOKIES led for 39:13. ST led for 00:00. Game was tied for 00:47.



GAME 20: JANUARY 22, 2022 ◆ PNC ARENA





			Total	3-Ptr		Re	boun	ds į							
##	Player		FG-FGA	FG-FGA	FT-FTA	Off	Def	Tot	PF	TP	Α	TO	Blk	Stl	Min
01	Jayden Gardner	f	5-12	0-0	3-3	1	2	3	2	13	3	3	0	0	34
22	Francisco Caffaro	С	1-2	0-0	0-2	2	6	8	1	2	0	0	0	0	23
00	Kihei Clark	g	2-7	2-3	0-0	0	- 1	- 1	0	6	6	2	0	1	36
02	Reece Beekman	g	4-9	2-3	2-2	2	1	3	3	12	2	- 1	0	3	30
04	Armaan Franklin	g	4-10	4-7	2-2	0	0	0	2	14	2	- 1	0	0	33
10	Taine Murray		0-3	0-2	0-0	2	0	2	0	0	0	0	0	1	8
21	Kadin Shedrick		4-8	0-0	0-0	3	1	4	2	8	0	- 1	3	0	17
23	Kody Stattmann		3-4	2-2	0-0	3	0	3	0	8	2	2	0	0	15
24	lgor MiliĕićJr.		0-0	0-0	0-0	0	0	0	0	0	0	0	0	0	2
33	Carson McCorkle		0-0	0-0	0-0	0	0	0	0	0	- 1	0	0	0	2
	Team					- 1	3	4							
	Totals		23-55	10-17	7-9	14	14	28	10	63	16	10	3	5	200
3	FG % 1st Half: 13-26 FG % 1st Half: 5-7 FT % 1st Half: 1-3	71.4% 2r	d half: 5	1-29 34.5 -10 50.0 i-6 100.0	0% Gai	me:	23-55 10-17 7-9	5	1.8% 8.8% 7.8%						Deadball Rebounds 1,1

NC State 77 · 10-10.3-6 ACC

			Total	3-Ptr		Re	boun	ds							
##	Player		FG-FGA	FG-FGA	FT-FTA	Off	Def	Tot	PF	TP	Α	TO	Blk	StI	Min
04	Jericole Hellems	f	8-12	5-9	0-0	0	2	2	1	21	3	2	2	0	39
21	Ebenezer Dowuona	f	3-6	0-0	0-0	2	3	5	4	6	0	- 1	1	0	30
00	Terquavion Smith	9	8-13	4-7	0-0	0	2	2	1	20	3	- 1	1	2	32
01	Dereon Seabron	9 l	4-6	0-0	5-6	1	5	6	1	13	5	3	0	2	34
14	Casey Morsell	g	5-7	2-3	0-0	2	5	7	0	12	0	- 1	0	2	30
03	Cam Hayes		0-0	0-0	0-0	0	0	0	0	0	0	0	0	- 1	8
05	Thomas Allen		0-0	0-0	0-0	0	0	0	0	0	2	0	0	0	5
10	Breon Pass		2-2	1-1	0-0	0	- 1	1	2	5	- 1	0	0	0	9
11	Jaylon Gibson		0-2	0-0	0-0	0	- 1	1	0	0	0	0	0	0	10
12	Chase Graham		0-2	0-2	0-0	0	0	0	0	0	0	0	0	0	2
20	Alex Nunnally		0-0	0-0	0-0	0	0	0	0	0	0	0	0	0	1
	Team					1	0	1				- 1			
	Totals	Т	30-50	12-22	5-6	6	19	25	9	77	14	9	4	7	200

FG % 1st Half: 17-26 65.4% 2nd half: 13-24 54.2% Game: 30-50 60.0% 3FG % 1st Half: 9-14 64.3% 2nd half: 3-8 37.5% Game: 12-22 54.5% FT% 1st Half: 0-0 0.0% 2nd half: 5-6 83.3% Game: 5-6 83.3%

Officials: Brent Hampton,Pat Driscoll,Jamie Luckie Technical fouls: Virginia-None. NC State-None. Attendance: 12811

Score by periods	1	st	2nd	Total
Virginia	3	32	31	63
NC State	4	l3	34	77

NOTRE DAME 73, NC STATE 65 GAME 21: JANUARY 26, 2022 ◆ PURCELL PAVILION



NORTH CAROLINA 100, NC STATE 80 GAME 22: JANUARY 29, 2022 ◆ DEAN E. SMITH CENTER

Official Basketball Box Score -- Game Totals -- Final Statistics NC State vs Notre Dame 01/26/22 9:00 pm at Purcell Pavilion (Notre Dame, IN)

		Total	3-Ptr		Re	boun	ds							
##	Player	FG-FGA	FG-FGA	FT-FTA	Off	Def	Tot	PF	TP	Α	TO	Blk	Stl	Min
04	Jericole Hellems f	5-15	2-6	2-2	0	4	4	5	14	2	2	0	1	35
21	Ebenezer Dowuona f	3-5	0-0	0-0	3	3	6	3	6	0	0	0	0	28
00	Terquavion Smith g	1-9	1-5	1-2	1	6	7	1	4	2	4	1	2	35
01	Dereon Seabron g	9-16	1-2	2-4	2	6	8	2	21	1	0	0	0	36
14	Casey Morsell g	3-4	2-2	2-4	3	5	8	5	10	0	0	0	- 1	21
03	Cam Hayes	5-9	0-2	0-0	0	2	2	1	10	1	4	0	0	25
05	Thomas Allen	0-1	0-1	0-0	0	0	0	0	0	0	0	0	0	6
10	Breon Pass	0-1	0-1	0-0	0	- 1	- 1	1	0	2	2	0	1	10
11	Jaylon Gibson	0-1	0-0	0-0	0	0	0	- 1	0	0	0	0	0	4
	Team				0	1	- 1				- 1			
	Totals	26-61	6-19	7-12	9	28	37	19	65	8	13	1	5	200

Game: 6-19 Game: 7-12

FG % 1st Half: 13-34 38.2% 2nd half: 13-27 48.1% 3FG % 1st Half: 3-14 21.4% 2nd half: 3-5 60.0% FT % 1st Half: 1-2 50.0% 2nd half: 6-10 60.0%

Notre Dame 73 • 13-6,6-2 ACC

			Total	3-Ptr		Re	boun	ds							
##	Player		FG-FGA	FG-FGA	FT-FTA	Off	Def	Tot	PF	TP	Α	TO	Blk	StI	Min
14	Nate Laszewski	f	6-9	4-5	2-2	1	10	11	2	18	1	- 1	1	0	35
20	Paul Atkinson Jr.	f	3-4	0-0	2-2	3	0	3	1	8	2	3	0	1	19
00	Blake Wesley	g	3-16	1-6	8-12	3	3	6	2	15	4	- 1	0	2	33
03	Prentiss Hubb	g	4-12	2-6	1-2	0	3	3	1	11	5	0	2	0	40
23	Dane Goodwin	g	6-12	4-7	1-2	2	6	8	1	17	1	2	0	- 1	38
02	Trey Wertz		0-1	0-1	0-0	0	0	0	1	0	0	2	0	0	8
05	Cormac Ryan		0-3	0-3	4-4	1	7	8	3	4	1	2	0	2	27
	Team					1	0	1							
	Totals		22-57	11-28	18-24	11	29	40	11	73	14	11	3	6	200
3	FG % 1st Half: 11-29 FG % 1st Half: 5-15 FT % 1st Half: 3-6	33.3% 2	nd half: 6	I-28 39. -13 46. 5-18 83.	2% Gai	me:	22-57 11-28 18-24	3	8.6% 9.3% 5.0%						Deadball Rebounds 2

Officials: Joe Lindsay, John Gaffney, Ron Groover Technical fouls: NC State-None. Notre Dame-None Attendance: 6881

Score by periods	1st	2nd	Total
NC State	30	35	65
Notre Dame	30	43	73

Last FG - ST 2nd-00:15, ND 2nd-00:55. Largest lead - ST by 5 1st-11:41, ND by 10 2nd-14:03. ST led for 12:06. ND led for 20:10. Game was tied for 07:44.

NC State 80 · 10-12,3-8 ACC

Official Basketball Box Score -- Game Totals -- Final Statistics NC State vs North Carolina 01/29/22 2:00 pm at Smith Center (Chapel Hill, NC)



		IOlai	3"F II		ne	Douil	us .							
##	Player	FG-FGA	FG-FGA	FT-FTA	Off	Def	Tot	PF	TP	Α	TO	Blk	Stl	Min
04	Jericole Hellems f	9-17	5-9	2-2	2	5	7	3	25	0	0	0	0	39
21	Ebenezer Dowuona f	1-2	0-0	1-2	2	2	4	4	3	- 1	- 1	0	0	15
00	Terquavion Smith g	10-21	3-9	11-13	0	2	2	1	34	2	2	1	4	34
01	Dereon Seabron g	1-6	0-0	0-0	1	2	3	1	2	2	2	0	0	23
14	Casey Morsell g	3-6	1-1	0-0	2	3	5	4	7	- 1	- 1	0	0	23
03	Cam Hayes	0-6	0-1	0-0	0	2	2	0	0	3	2	0	0	20
05	Thomas Allen	2-5	1-3	2-2	0	- 1	1	2	7	0	- 1	- 1	2	18
10	Breon Pass	0-2	0-2	2-2	0	0	0	0	2	0	0	0	0	11
11	Jaylon Gibson	0-2	0-0	0-0	1	2	3	1	0	0	0	1	- 1	15
12	Chase Graham	0-0	0-0	0-0	0	0	0	1	0	0	- 1	0	0	1
20	Alex Nunnally	0-0	0-0	0-0	0	0	0	0	0	0	0	0	0	1
	Team				4	- 1	5							
	Totals	26-67	10-25	18-21	12	20	32	17	80	9	10	3	7	200

FG % 1st Half: 12-40 30.0% 2nd half: 14-27 51.9% Game: 26-07-3FG % 1st Half: 5-13 38.5% 2nd half: 5-12 41.7% Game: 10-25 FT % 1st Half: 2-4 50.0% 2nd half: 16-17 94.1% Game: 18-21

North Carolina 100 · 15-6.7-3 ACC

		lotai	3-Ptr		. He	boun	as .							
10	Player	FG-FG	FG-FGA	FT-FTA	Off	Def	Tot	PF	TP	Α	TO	Blk	Stl	Min
05	Armando Bacot	5-10	0-1	8-10	2	11	13	- 1	18	0	- 1	6	- 1	28
15	Brady Manek	6-8	5-7	0-0	0	2	2	2	17	3	- 1	- 1	2	27
01	Leaky Black	2-4	1-3	0-0	0	4	4	3	5	4	3	- 1	0	36
)2	Caleb Love	6-16	4-6	5-5	0	0	0	1	21	5	- 1	0	2	28
04	RJ Davis	6-8	3-4	2-4	1	2	3	1	17	4	- 1	0	- 1	28
03	Dontrez Styles	3-4	0-0	0-1	3	- 1	4	1	6	0	0	0	0	6
11	D'Marco Dunn	0-0	0-0	0-0	0	0	0	1	0	0	- 1	0	0	3
14	Puff Johnson	3-5	1-2	1-2	2	4	6	3	8	- 1	- 1	- 1	0	17
15	Rob Landry	0-0	0-0	0-0	0	0	0	0	0	0	0	0	0	1
22	Justin McKoy	0-0	0-0	0-0	0	0	0	2	0	0	- 1	0	0	3
24	Kerwin Walton	2-5	1-4	0-0	0	2	2	2	5	0	0	0	0	19
25	Creighton Lebo	0-0	0-0	0-0	0	0	0	0	0	0	0	0	0	1
30	Jackson Watkins	0-1	0-0	1-2	0	0	0	0	- 1	0	0	0	- 1	1
34	Duwe Farris	1-1	0-0	0-0	1	0	1	0	2	0	0	0	0	1
35	Ryan McAdoo	0-0	0-0	0-0	0	0	0	0	0	0	0	0	0	1
	Team				1	3	4				2			
	Totals	34-62	15-27	17-24	10	29	39	17	100	17	12	9	7	200
FG % 1st Half: 20-32 62.5% 2nd half: 14-30 46.7% Game: 34-62 54.8% Deadball														

3FG % 1st Half: 10-15 66.7% 2nd half: 5-12 41.7% Game: 15-27 55.6% FT % 1st Half: 6-9 66.7% 2nd half: 11-15 73.3% Game: 17-24 70.8%

Officials: Mark Schnur, Jerry Heater, Ted Valentine Technical fouls: NC State-None: North Carolina-None Attendance: 21750

Score by periods 1st 2nd Total NC State North Carolina 31 49 **80** 56 44 **100**

Last FG - ST 2nd-00:30, UNC 2nd-00:50. Largest lead - ST None, UNC by 35 2nd-14:53. ST led for 00:00. UNC led for 39:06. Game was

Score tied - 0 times. Lead changed - 0 times.

SYRACUSE 89. NC STATE 82 GAME 23: FEBRUARY 2, 2022 ◆ PNC ARENA



Official Basketball Box Score -- Game Totals -- Final Statistics Syracuse vs NC State 02/02/22 9:00 pm at PNC Arena (Raleigh, NC)



Score tied - 7 times. Lead changed - 9 times.



Notre Dame vs NC State 02/05/22 3:00 pm at PNC Arena (Raleigh, NC)



Syracuse 89 • 11-11 5-6 ACC

			Total	3-Ptr		Re	boun	ds							
**	Player		FG-FGA	FG-FGA	FT-FTA	Off	Def	Tot	PF	TP	Α	TO	Blk	Stl	Min
00	Jimmy Boeheim	f	7-9	1-1	1-2	2	4	6	1	16	1	2	0	0	35
21	Cole Swider	f	7-9	4-4	1-1	- 1	7	8	2	19	0	3	- 1	0	36
14	Jesse Edwards	С	8-9	0-0	3-6	1	5	6	3	19	2	0	3	- 1	26
11	Joseph Girard III	g	4-10	3-6	7-7	0	4	4	3	18	8	- 1	0	2	31
35	Buddy Boeheim	g	6-16	3-8	2-2	- 1	4	5	1	17	3	3	0	0	33
05	Frank Anselem		0-0	0-0	0-0	- 1	0	- 1	3	0	0	0	0	0	4
10	Symir Torrence		0-0	0-0	0-0	0	1	- 1	1	0	1	2	0	0	10
13	Benny Williams		0-1	0-0	0-0	0	0	0	0	0	- 1	0	0	0	25
	Team					0	2	2							
	Totals		32-54	11-19	14-18	6	27	33	14	89	16	11	4	3	200
	FG % 1st Half: 15-31 BFG % 1st Half: 4-10 FT % 1st Half: 8-8	40.0% 2	nd half: 7	7-23 73.9 7-9 77.1 -10 60.0	3% Gar	ne:	32-54 11-19 14-18	5	9.3% 7.9% 7.8%						Deadball Rebounds 1

NC State 82 · 10-13,3-9 ACC

			IUlai	. J-F II		. ne	Douil	us .							
**	Player		FG-FGA	FG-FGA	FT-FTA	Off	Def	Tot	PF	TP	Α	TO	Blk	Stl	Min
04	Jericole Hellems	f	1-6	1-4	0-0	0	- 1	1	3	3	2	- 1	0	0	12
11	Jaylon Gibson	f	6-9	0-0	2-2	4	2	6	0	14	0	0	- 1	1	37
00	Terquavion Smith	g	9-19	7-15	0-0	0	6	6	1	25	3	3	- 1	- 1	38
01	Dereon Seabron	g	5-11	1-3	6-6	3	5	8	1	17	5	2	0	2	37
14	Casey Morsell	g	3-7	3-6	0-0	0	- 1	1	4	9	2	- 1	0	- 1	30
03	Cam Hayes		0-4	0-3	0-0	0	0	0	2	0	5	0	0	1	18
05	Thomas Allen		4-9	3-6	0-0	2	1	3	3	11	1	0	0	2	17
10	Breon Pass		1-2	1-2	0-0	0	2	2	1	3	2	0	0	0	11
	Team					2	- 1	3							
	Totals		29-67	16-39	8-8	11	19	30	15	82	20	7	2	8	200
	FG % 1st Half: 15-30			1-37 37.			29-67		3.3%						Deadball
	FG % 1st Half: 10-20			-19 31.		me:	16-39		1.0%					В	ebounds
	FT % 1st Half: 5-5	100.0% 2	nd half: 3	3-3 100.	0% Gar	me:	8-8	10	0.0%						0

Officials: Brent Hampton,Brian O'Connell,Bert Smith Technical fouls: Syracuse-None. NC State-None. Attendance: 12634

Score by periods	1st	2nd	Total
Syracuse	42	47	89
NC State	45	37	82

Last FG - SYR 2nd-01:41, ST 2nd-03:37. Largest lead - SYR by 11 2nd-13:15, ST by 7 1st-09:02. SYR led for 20:33. ST led for 17:51. Game was tied for 01:36

	In	Off	2nd	Fast	
Points	Paint	T/O	Chance	Break	Bench
SYR	36	11	9	8	0
ST	24	17	6	14	14

Score tied - 4 times. Lead changed - 10 times.

GAME 24: FEBRUARY 5, 2022 ◆ PNC ARENA Official Basketball Box Score -- Game Totals -- Final Statistics

NOTRE DAME 69. NC STATE 57



		Total	3-Ptr		Re	boun	ds .							
##	Player	FG-FGA	FG-FGA	FT-FTA	Off	Def	Tot	PF	TP	Α	TO	Blk	StI	Min
14	Nate Laszewski	0-0	0-0	0-0	0	0	0	0	0	0	0	0	0	5
20	Paul Atkinson Jr.	5-10	0-0	5-7	1	9	10	4	15	0	6	0	0	36
00	Blake Wesley	7-13	0-2	0-0	0	4	4	2	14	1	3	0	1	25
03	Prentiss Hubb	5-10	3-6	0-0	0	2	2	1	13	4	0	0	2	37
23	Dane Goodwin	5-10	0-4	2-2	2	8	10	3	12	3	2	0	0	39
02	Trey Wertz	4-6	2-3	2-2	0	3	3	2	12	1	0	0	2	26
05	Cormac Ryan	1-2	1-2	0-0	0	7	7	1	3	3	- 1	0	0	32
	Team				1	- 1	2				2			
	Totals	27-51	6-17	9-11	4	34	38	13	69	12	14	0	5	200

NC State 57 • 10-14,3-10 ACC

			Total	3-Ptr		Re	boun	ds							
##	Player		FG-FGA	FG-FGA	FT-FTA	Off	Def	Tot	PF	TP	Α	TO	Blk	Stl	Min
04	Jericole Hellems	f	0-6	0-2	0-0	0	1	1	4	0	0	0	1	1	18
11	Jaylon Gibson	f	0-1	0-0	0-0	0	2	2	1	0	0	0	- 1	0	18
00	Terquavion Smith	g	6-12	3-6	4-4	0	5	5	0	19	2	2	1	1	37
01	Dereon Seabron	g	5-16	0-1	4-6	4	5	9	3	14	3	2	0	3	38
14	Casey Morsell	g	4-14	3-8	0-0	1	2	3	1	11	0	0	0	1	35
03	Cam Hayes		5-13	1-5	0-0	1	3	4	2	11	1	2	0	0	21
05	Thomas Allen		0-5	0-2	0-0	0	1	1	0	0	1	0	0	0	13
10	Breon Pass		0-0	0-0	0-0	0	0	0	0	0	0	0	0	0	3
21	Ebenezer Dowuona		0-0	0-0	2-4	2	1	3	2	2	0	0	1	0	17
	Team					5	- 1	6				- 1			
	Totals		20-67	7-24	10-14	13	21	34	13	57	7	7	4	6	200

FG % 1st Half: 8-31 25.8% 2nd half: 12-36 33.3% Game: 20-67 29.9% 3FG % 1st Half: 5-13 38.5% 2nd half: 2-11 18.2% Game: 7-24 29.2% 17.4% FT% 1st Half: 7-10 70.0% 2nd half: 3-4 75.0% Game: 10-14 71.4%

Score by periods	1st	2nd	Total
Notre Dame	33	36	69
NC State	28	29	57

Last FG - ND 2nd-00:53, ST 2nd-00:33. Largest lead - ND by 17 1st-09:49, ST by 3 2nd-14:26. ND led for 37:21. ST led for 01:07. Game was tied for 01:32.

WAKE FOREST 69. NC STATE 51 GAME 25: FEBRUARY 9, 2022 ◆ PNC ARENA







Official Basketball Box Score -- Game Totals -- Final Statistics Wake Forest vs NC State 02/09/22 7:00 pm at PNC Arena (Raleigh, NC)

Official Basketball Box Score -- Game Totals -- Final Statistics NC State vs Pittsburgh 02/12/22 3:00 pm at Petersen Events Center (Pittsburgh, PA)



Wake Forest 69 · 20-5,10-4 ACC

NC State 51 · 10-15,3-11 ACC

		IUlai	3-1 ti		ne	oouii	uo .							
##	Player	FG-FGA	FG-FGA	FT-FTA	Off	Def	Tot	PF	TP	Α	TO	Blk	Stl	Min
01	Isaiah Mucius f	4-10	4-9	1-2	0	2	2	2	13	- 1	0	0	3	30
13	Dallas Walton c	4-7	1-1	0-0	0	5	5	3	9	0	0	2	0	17
00	Jake LaRavia g	2-7	0-1	2-4	0	7	7	2	6	8	2	- 1	2	38
04	Daivien Williamson g	4-8	1-3	2-3	0	2	2	- 1	11	0	0	0	0	35
31	Alondes Williams	7-10	2-4	1-4	1	9	10	1	17	7	3	0	- 1	38
11	Carter Whitt	0-0	0-0	0-0	0	0	0	0	0	2	4	0	- 1	6
20	Khadim Sy	6-7	1-2	0-0	2	4	6	4	13	0	- 1	- 1	0	28
30	Damari Monsanto	0-1	0-1	0-0	0	- 1	- 1	3	0	0	0	0	- 1	8
	Team				0	- 1	- 1				2			
	Totals	27-50	9-21	6-13	3	31	34	16	69	18	12	4	8	200

FG % 1st Half: 12-23 52.2% 2nd half: 15-27 55.6% 3FG % 1st Half: 4-10 40.0% 2nd half: 5-11 45.5% FT % 1st Half: 3-6 50.0% 2nd half: 3-7 42.9%

				Total	3-Ptr		Re	boun	ds							
4	g	Player		FG-FGA	FG-FGA	FT-FTA	Off	Def	Tot	PF	TP	Α	TO	Blk	Stl	Min
()4	Jericole Hellems	f	3-12	1-7	2-2	0	3	3	3	9	1	3	0	0	40
1	1	Jaylon Gibson	f	1-4	0-0	0-0	6	5	11	2	2	2	3	2	0	30
0	00	Terquavion Smith	g	3-16	2-10	0-0	1	1	2	5	8	4	0	0	0	29
0)1	Dereon Seabron	g	8-15	0-0	6-10	2	5	7	1	22	1	2	0	- 1	38
1	4	Casey Morsell	g	1-7	0-4	0-0	0	3	3	- 1	2	- 1	- 1	0	0	30
0	03	Cam Hayes		0-2	0-1	2-3	0	6	6	1	2	3	3	0	- 1	20
0)5	Thomas Allen		0-0	0-0	0-0	0	0	0	0	0	0	0	0	0	2
1	0	Breon Pass		0-0	0-0	0-0	0	0	0	0	0	0	0	0	0	1
2	21	Ebenezer Dowuona		3-3	0-0	0-0	0	0	0	1	6	0	0	0	- 1	10
		Team					2	- 1	3							
		Totals		19-59	3-22	10-15	11	24	35	14	51	12	12	2	3	200
		FG % 1st Half: 11-36 30.6% FG % 1st Half: 3-14 21.4% FT % 1st Half: 3-5 60.0%	2r	nd half: 0	-23 34.8 -8 0.0 -10 70.0	0% Gai	me:	19-59 3-22 10-15	13	2.2% 3.6% 6.7%						Deadball Rebounds 2

Officials: Kipp Kissinger,Jeffrey Anderson,Lee Cassell Technical fouls: Wake Forest-None. NC State-None. Attendance: 11635

Score by periods	1st	2nd	Total
Wake Forest	31	38	69
NC State	28	23	51

Last FG - WAKE 2nd-00:40, ST 2nd-06:02. Largest lead - WAKE by 18 2nd-00:40, ST by 2 1st-19:32. WAKE led for 34:38. ST led for 00:33. Game was tied for 04:49.

	In	Off	2nd	Fast	
Points	Paint	T/O	Chance	Break	Bench
WAKE	34	9	2	10	13
ST	30	9	7	11	8

Score tied - 5 times. Lead changed - 1 time.



NC State 69 · 10-16.3-12 ACC

			Total	3-Ptr		Re	boun	ds ,							
##	Player		FG-FGA	FG-FGA	FT-FTA	Off	Def	Tot	PF	TP	Α	TO	Blk	Stl	Min
04	Jericole Hellems	f	3-7	2-3	2-2	1	3	4	4	10	- 1	3	0	0	22
11	Jaylon Gibson	f	2-2	0-0	0-0	0	0	0	1	4	0	- 1	- 1	0	9
00	Terquavion Smith	g	2-12	2-8	0-0	- 1	6	7	4	6	6	3	- 1	2	35
01	Dereon Seabron	g	5-10	0-1	7-9	2	3	5	0	17	3	0	0	1	32
14	Casey Morsell	g	3-8	0-3	0-0	1	0	1	0	6	0	0	0	1	25
03	Cam Hayes		3-7	1-2	0-0	0	2	2	1	7	0	- 1	0	0	17
05	Thomas Allen		4-9	4-7	2-2	1	0	1	3	14	1	0	0	1	29
21	Ebenezer Dowuona		1-3	0-0	3-3	0	2	2	5	5	0	- 1	3	0	31
	Team					1	2	3							
	Totals		23-58	9-24	14-16	7	18	25	18	69	11	9	5	5	200

FG % 1st Half: 12-27 44.4% 2nd half: 11-31 35.5% FG % 1st Half: 5-13 38.5% 2nd half: 4-11 36.4% FT % 1st Half: 2-2 100.0% 2nd half: 12-14 85.7%

Pittsburgh 71 • 10-16,5-10 ACC

		Total	3-Ptr		Re	boun	ds į							
##	Player	FG-FGA	FG-FGA	FT-FTA	Off	Def	Tot	PF	TP	Α	TO	Blk	StI	Min
15	Mouhamadou Gueye f	3-8	2-3	0-0	3	4	7	5	8	0	0	1	0	18
23	John Hugley f	4-11	0-3	13-15	5	5	10	2	21	6	3	2	2	36
02	Femi Odukale g	2-6	0-1	0-0	- 1	8	9	3	4	3	2	1	0	35
11	Jamarius Burton g	5-11	1-1	6-6	0	4	4	2	17	- 1	4	1	0	39
12	Ithiel Horton g	6-14	1-5	4-4	2	1	3	1	17	2	- 1	0	1	39
03	Noah Collier	1-2	0-0	0-0	1	0	1	0	2	0	0	0	0	4
24	William Jeffress	1-3	0-1	0-0	0	5	5	1	2	0	2	0	0	22
31	Onyebuchi Ezeakudo	0-0	0-0	0-0	1	0	1	1	0	0	- 1	0	0	7
	Team				2	3	5				- 1			
	Totals	22-55	4-14	23-25	15	30	45	15	71	12	14	5	3	200
	EC 9/ 1 at Half: 9 29 29 59 59	nd holf: 1	107 51		mo: '	22 55		0.00/						Daadhall

FG % 1st Half: 8-28 28.6% 2nd half: 14-27 51.9% Game: 22-55 40.0% 3FG % 1st Half: 1-6 16.7% 2nd half: 3-8 37.5% Game: 4-14 28.6% FT % 1st Half: 9-11 81.8% 2nd half: 14-14 100.0% Game: 23-25 92.0% Deadball Rebounds

Officials: Jeff Pon,A.J. Desai,Brian Dorsey Technical fouls: NC State-None. Pittsburgh-None. Attendance: 8027

Score by periods	1st	2nd	Total
NC State	31	38	69
Pittsburgh	26	45	71

Last FG - ST 2nd-00:10, PITT 2nd-00:17. Largest lead - ST by 7 1st-04:35, PITT by 10 2nd-12:24. ST led for 12:55. PITT led for 20:16. Game was tied for 06:49.

Points ST PITT

Score tied - 9 times. Lead changed - 19 times

NC STATE 76. GEORGIA TECH 61 GAME 27: FEBRUARY 15, 2022 ◆ McCAMISH PAVILION



Official Basketball Box Score – Game Totals – Final Statistics NC State vs Georgia Tech 02/15/22 8:00 pm at McCamish Pavilion (Atlanta, GA)



Boston College 69 · 11-16,6-11 ACC

			Total	3-Ptr		Re	boun	ds ,							
##	Player		FG-FGA	FG-FGA	FT-FTA	Off	Def	Tot	PF	TP	Α	TO	Blk	StI	Min
12	Quinten Post	f	9-10	0-0	0-0	0	4	4	2	18	1	3	2	0	30
33	James Karnik	С	5-11	0-0	1-2	4	4	8	2	11	- 1	- 1	0	- 1	30
03	Jaeden Zackery	g	6-9	3-5	1-2	0	3	3	2	16	4	2	0	3	39
11	Makai Ashton-Langfor	g	3-8	0-3	4-6	0	5	5	4	10	3	- 1	0	3	28
51	Brevin Galloway	g	2-6	1-4	0-0	0	0	0	1	5	2	- 1	0	2	33
04	Kanye Jones	ì	0-0	0-0	0-0	0	1	1	1	0	0	0	0	0	8
05	DeMarr Langford		3-8	1-3	2-2	2	3	5	2	9	3	2	0	4	32
	Team					3	0	3				3			
	Totals		28-52	5-15	8-12	9	20	29	14	69	14	13	2	13	200

BOSTON COLLEGE 69. NC STATE 61

GAME 28: FEBRUARY 23, 2022 ◆ PNC ARENA

Official Basketball Box Score -- Game Totals -- Final Statistics Boston College vs NC State 02/23/22 7:00 pm at PNC Arena (Raleigh, NC)

FG % 1st Half: 15-29 3FG % 1st Half: 3-9 FT % 1st Half: 0-0 2nd half: 13-23 56.5% 2nd half: 2-6 33.3% 2nd half: 8-12 66.7%

NC State 61 · 11-17.4-13 ACC

		Total	3-Ptr		Re	boun	ds į							
##	Player	FG-FGA	FG-FGA	FT-FTA	Off	Def	Tot	PF	TP	Α	TO	Blk	StI	Min
04	Jericole Hellems f	3-9	2-7	0-0	0	4	4	4	8	- 1	2	1	0	34
21	Ebenezer Dowuona f	2-3	0-0	0-0	5	2	7	4	4	2	- 1	5	0	33
00	Terquavion Smith g	8-18	4-10	1-2	3	4	7	4	21	2	- 1	1	- 1	28
01	Dereon Seabron g	7-13	1-1	5-6	0	3	3	0	20	2	6	1	1	35
14	Casey Morsell g	2-5	2-3	0-0	0	2	2	0	6	1	2	0	2	32
03	Cam Hayes	1-3	0-1	0-0	0	0	0	0	2	- 1	3	0	0	18
05	Thomas Allen	0-0	0-0	0-0	0	0	0	0	0	0	0	0	0	2
10	Breon Pass	0-2	0-0	0-0	2	1	3	2	0	- 1	0	0	0	11
11	Jaylon Gibson	0-1	0-0	0-0	- 1	1	2	0	0	0	2	0	1	7
	Team				- 1	2	3							
	Totals	23-54	9-22	6-8	12	19	31	14	61	10	17	8	5	200

FG % 1st Half: 12-25 48.0% 2nd half: 11-29 37.9% Game: 23-54 42.6% 3FG % 1st Half: 3-8 37.5% 2nd half: 61-14 42.9% Game: 9-22 40.9% FT% 1st Half: 4-5 80.0% 2nd half: 2-3 66.7% Game: 6-8 75.0%

Officials: Clarence Armstrong,Lee Cassell,Jamie Luckie Technical fouls: Boston College-None. NC State-None. Attendance: 11282

Score by periods	1st	2nd	Total
Boston College	33	36	69
NC State	31	30	61

Last FG - BC 2nd-02:26, ST 2nd-00:26. Largest lead - BC by 13 2nd-06:50, ST by 2 2nd-15:49. BC led for 34:04. ST led for 02:19. Game was tied for 03:37.

NC State 76 · 11-16,4-12 ACC

			Total	3-Ptr		Re	boun	ds							
**	Player		FG-FGA	FG-FGA	FT-FTA	Off	Def	Tot	PF	TP	Α	то	Blk	Sti	Min
04	Jericole Hellems	f	3-16	3-11	6-6	- 1	6	7	3	15	- 1	5	0	- 1	39
21	Ebenezer Dowuona	f	2-4	0-0	0-0	0	2	2	2	4	0	0	3	- 1	23
00	Terquavion Smith	g	9-13	6-8	2-2	2	6	8	4	26	3	- 1	0	- 1	24
01	Dereon Seabron	g	3-6	0-1	5-9	2	8	10	0	11	0	- 1	0	0	35
14	Casey Morsell	g	3-7	0-2	0-0	- 1	3	4	1	6	2	0	0	0	23
03	Cam Hayes		6-13	2-6	0-1	0	5	5	0	14	2	0	0	- 1	25
05	Thomas Allen		0-2	0-1	0-0	2	2	4	0	0	- 1	- 1	0	- 1	14
11	Jaylon Gibson		0-1	0-0	0-0	2	0	2	1	0	0	2	0	0	15
12	Chase Graham		0-0	0-0	0-0	0	0	0	1	0	0	- 1	0	0	1
20	Alex Nunnally		0-0	0-0	0-0	0	0	0	0	0	0	0	0	0	1
	Team					1	- 1	2				2			
	Totals		26-62	11-29	13-18	11	33	44	12	76	9	13	3	5	200
	FG % 1st Half: 19-32 59.4% FG % 1st Half: 8-14 57.1%			-30 23.0 -15 20.0			26-62 11-29		1.9% 7.9%						Deadball Rebounds
	FT % 1st Half: 5-5 100 0%	2r	nd half: 8-	13 61 5	5% Gar	me:	13-18	7	2 2%						5

Georgia Tech 61 · 10-15,3-11 ACC

			Total	3-Ptr		Re	boun	ds							
**	Player		FG-FGA	FG-FGA	FT-FTA	Off	Def	Tot	PF	TP	Α	TO	Blk	Sti	Min
04	Jordan Usher	f	3-12	0-2	2-2	0	3	3	0	8	2	3	0	0	24
12	Khalid Moore	f	2-3	0-0	0-1	0	4	4	2	4	0	4	0	- 1	22
24	Rodney Howard	С	7-8	0-0	0-1	5	6	11	5	14	- 1	0	2	0	33
00	Michael Devoe	g	7-17	2-8	2-2	- 1	- 1	2	1	18	4	2	- 1	- 1	36
01	Kyle Sturdivant	g	2-9	2-5	4-4	- 1	2	3	2	10	3	0	0	- 1	28
05	Deivon Smith		0-3	0-0	0-0	0	- 1	- 1	1	0	- 1	0	0	3	15
10	Dallan "Deebo" Colem		1-6	1-4	0-0	0	2	2	3	3	0	0	0	0	27
13	Miles Kelly		1-4	0-3	0-1	0	2	2	0	2	0	- 1	0	2	7
14	Jalon Moore		1-2	0-0	0-0	0	0	0	1	2	0	0	1	- 1	6
23	Jordan Meka		0-0	0-0	0-0	0	0	0	0	0	0	0	0	0	2
	Team					3	4	7				- 1			
	Totals		24-64	5-22	8-11	10	25	35	15	61	11	11	4	9	200
	FG % 1st Half: 10-28 35.7% FG % 1st Half: 1-10 10.0% FT % 1st Half: 4-5 80.0%	2r	nd half: 4	1-36 38.1 -12 33.1 1-6 66	3% Gar	ne:	24-64 5-22 8-11	2	7.5% 2.7% 2.7%						Deadball lebounds 0

Officials: Matt Potter,Pat Driscoll,Ted Valentine Technical fouls: NC State-None. Georgia Tech-None Attendance: 4568

Score by periods	1st	2nd	Total
NC State	51	25	76
Georgia Tech	25	36	61

Last FG - ST 2nd-07:08, GATECH 2nd-00:37. Largest lead - ST by 30 2nd-17:27, GATECH None. ST led for 39:34. GATECH led for 00:00. Game was tied for 00:26.

| In Off 2nd Fast | Points | Paint Ti/O Chance Break | ST 28 15 16 11 | GATECH 38 8 12 12 |

@PACKMENSBBALL

NORTH CAROLINA 84, NC STATE 74 GAME 29: FEBRUARY 26, 2022 ◆ PNC ARENA



WAKE FOREST 101, NC STATE 76 GAME 30: MARCH 2, 2022 ◆ LJVM COLISEUM



Official Basketball Box Score -- Game Totals -- Final Statistics North Carolina vs NC State 02/26/22 2:00 pm at PNC Arena (Raleigh, NC)

Official Basketball Box Score -- Game Totals -- Final Statistics NC State vs Wake Forest 03/02/22 9:00 pm at LJVM Coliseum (Winston-Salem, NC)



North	Carolina	04.	21-8,13-5	
NOLLII	Carolina	04 .	21-0,13-0	ACC

			Total	3-Ptr		Re	boun	ds							
ø	Player		FG-FGA	FG-FGA	FT-FTA	Off	Def	Tot	PF	TP	Α	TO	Blk	Stl	Mir
5	Armando Bacot	f	11-13	0-0	6-7	5	13	18	4	28	1	5	5	2	36
5	Brady Manek	f	6-9	2-5	2-2	3	3	6	2	16	5	2	0	0	32
1	Leaky Black	g	1-1	0-0	0-0	0	- 1	1	1	2	0	0	0	0	14
2	Caleb Love	g	4-14	1-7	7-7	0	6	6	2	16	2	4	0	- 1	40
4	RJ Davis	g	3-8	0-3	0-0	0	3	3	2	6	3	- 1	0	- 1	38
13	Dontrez Styles		0-2	0-0	0-0	2	- 1	3	2	0	0	- 1	0	0	6
1	D'Marco Dunn		0-0	0-0	0-0	0	0	0	0	0	1	- 1	0	0	2
4	Puff Johnson		4-9	2-4	6-7	1	4	5	3	16	1	- 1	0	1	29
4	Kerwin Walton		0-0	0-0	0-0	0	- 1	- 1	0	0	0	- 1	0	0	3
	Team					2	- 1	3							
	Totals		29-56	5-19	21-23	13	33	46	16	84	13	16	5	5	200

NC State 76 • 11-19,4-15 ACC

0.0	Player		FG-FGA	FG-FGA	FT-FTA	Off	Def	Tot	PF	TP	Α	TO	Blk	Stl	Min
04	Jericole Hellems	f	5-12	3-7	5-6	- 1	5	6	3	18	3	2	0	- 1	31
1	Ebenezer Dowuona	f	2-3	0-0	0-0	2	0	2	5	4	- 1	0	0	0	15
0	Terquavion Smith	9	6-18	5-10	5-9	- 1	2	3	1	22	4	2	2	1	38
1	Dereon Seabron	9	2-8	0-0	1-2	- 1	2	3	0	5	1	0	0	0	38
4	Casey Morsell	9	3-10	2-4	2-2	4	3	7	2	10	0	- 1	0	3	30
3	Cam Hayes		1-2	1-2	0-0	0	1	1	2	3	0	3	0	0	13
0	Breon Pass		1-1	1-1	1-2	0	- 1	- 1	1	4	0	0	0	0	11
1	Jaylon Gibson		5-6	0-0	0-0	0	3	3	5	10	0	0	0	1	23
2	Chase Graham		0-2	0-1	0-0	0	0	0	0	0	0	0	0	0	- 1
	Team					1	0	- 1							
	Totals		25-62	12-25	14-21	10	17	27	19	76	9	8	2	6	200
	FG % 1st Half: 14-30 46.7% 2	2n	d half: 11	-32 34.4	4% Gar	me:	25-62	4	0.3%						Deadba

3FG % 1st Half: 7-15 46.7% 2nd half: 5-10 50.0% Game: 12-25 48.0% FT % 1st Half: 5-5 100.0% 2nd half: 9-16 56.3% Game: 14-21 66.7%

NC State 74 · 11-18.4-14 ACC

			Total	3-Ptr		Re	boun	ds							
##	Player		FG-FGA	FG-FGA	FT-FTA	Off	Def	Tot	PF	TP	Α	TO	Blk	Stl	Min
04	Jericole Hellems	f	3-12	2-8	3-4	0	3	3	3	11	1	2	1	2	38
21	Ebenezer Dowuona	f	1-1	0-0	2-2	1	0	- 1	4	4	0	- 1	1	0	24
00	Terquavion Smith	g	7-22	3-11	3-3	3	2	5	1	20	2	- 1	- 1	- 1	39
01	Dereon Seabron	g	5-12	0-0	1-2	1	- 1	2	2	11	1	0	0	2	27
14	Casey Morsell	g	1-5	0-3	2-2	0	1	- 1	2	4	1	0	0	2	21
03	Cam Hayes		5-11	4-5	2-2	0	4	4	2	16	2	2	0	- 1	23
10	Breon Pass		1-1	0-0	2-2	1	2	3	2	4	1	0	0	0	16
11	Jaylon Gibson		2-2	0-0	0-0	2	- 1	3	1	4	2	0	0	0	12
	Team					2	- 1	3				_ 1			
	Totals		25-66	9-27	15-17	10	15	25	17	74	10	7	3	8	200
	FG % 1st Half: 8-31 25.8% 3FG % 1st Half: 4-15 26.7% FT % 1st Half: 9-9 100.0%	2r	nd half: 5	-35 48. -12 41. i-8 75.	7% Gai	me:	25-66 9-27 15-17	3	7.9% 3.3% 8.2%						Deadball lebounds 0

Officials: Tony Henderson, Mike Roberts, Brian Dorsey Technical fouls: North Carolina-None. NC State-None. Attendance: 16704

Score by periods	1st	2nd	Total
North Carolina	46	38	84
NC State	29	45	74

Last FG - UNC 2nd-02:19, ST 2nd-00:16. Largest lead - UNC by 25 2nd-07:19, ST None. UNC led for 39:45. ST led for 00:00. Game was tied for 00:15.

Points	In Paint	Off T/O	2nd Chance	Fast Break	Bench
UNC	44	14	13	13	16
ST	28	22	14	23	24

		Total	3-Ptr		Re	boun	ds							
**	Player	FG-FGA	FG-FGA	FT-FTA	Off	Def	Tot	PF	TP	Α	TO	Blk	Stl	Min
01	Isaiah Mucius f	4-10	2-7	2-2	- 1	- 1	2	3	12	0	0	- 1	0	34
13	Dallas Walton c	8-9	1-1	3-3	1	11	12	0	20	1	0	0	0	25
00	Jake LaRavia g	2-6	0-2	4-4	1	1	2	4	8	5	- 1	1	0	25
04	Daivien Williamson g	11-14	5-7	1-1	0	3	3	0	28	2	3	0	0	37
31	Alondes Williams g	7-14	0-5	3-5	2	4	6	2	17	11	5	0	1	37
02	Cameron Hildreth	1-1	0-0	0-0	0	0	0	1	2	0	0	0	0	4
20	Khadim Sy	3-6	0-2	0-0	1	7	8	4	6	- 1	0	- 1	- 1	15
23	Lucas Taylor	0-0	0-0	0-0	0	0	0	0	0	0	0	0	0	2
25	Robert McCray	1-1	0-0	0-0	- 1	0	- 1	0	2	0	- 1	1	0	2
30	Damari Monsanto	2-2	2-2	0-0	1	2	3	4	6	0	0	0	- 1	14
33	Matthew Marsh	0-0	0-0	0-0	0	- 1	- 1	0	0	0	0	0	0	2
45	Anthony Mathis Jr	0-1	0-1	0-0	0	0	0	0	0	0	0	0	0	1
55	Miles Lester	0-0	0-0	0-0	0	2	2	0	0	0	0	0	0	2
	Team				- 1	- 1	2							
	Totals	39-64	10-27	13-15	9	33	42	18	101	20	10	4	3	200

FG % 1st Half: 15-27 55.6% 2nd half: 24-37 64.9% Game: 39-64 60.9% 3FG % 1st Half: 5-13 88.5% 2nd half: 5-14 35.7% Game: 10-27 37.0% FT% 1st Half: 6-7 85.7% 2nd half: 7-8 87.5% Game: 13-15 86.7%

Officials: Jeffery Clark, Bill Covington, Roger Ayers
Technical fouls: NC State-Jaylon Gibson; Casey Morsell. Wake Forest-Damari
Monsanto; Isaiah Mucius.
Attendance: 6917

Score by periods	1st	2nd	Total		In	Off	2nd	Fast	
NC State	40	36	76	Points	Paint	T/O	Chance	Break	Е
Wake Forest	41	60	101	ST WAKE	22 50	6	10 12	7	

Last FG - ST 2nd-01:34, WAKE 2nd-00:35. Largest lead - ST by 1 1st-18:57, WAKE by 25 2nd-01:38.

Score tied - 3 times. Lead changed - 8 times.

FLORIDA STATE 89, NC STATE 76 GAME 31: MARCH 5, 2022 ◆ DONALD L. TUCKER CIVIC CENTER



Official Basketball Box Score -- Game Totals -- Final Statistics NC State vs Florida St. 03/05/22 2:00 pm at Tucker Civic Center (Tallahassee, FL)



NC State 76 • 11-20,4-16 ACC

			Total	3-Ptr		Re	boun	ds .							
**	Player		FG-FGA	FG-FGA	FT-FTA	Off	Def	Tot	PF	TP	Α	TO	Blk	StI	Min
04	Jericole Hellems	f	7-14	5-9	2-2	0	7	7	4	21	0	2	2	0	39
21	Ebenezer Dowuona	f	1-2	0-0	0-0	2	1	3	3	2	0	- 1	0	0	12
00	Terquavion Smith	g	11-23	5-10	3-5	2	- 1	3	2	30	0	0	0	0	40
01	Dereon Seabron	g	3-12	1-2	10-12	0	4	4	0	17	5	2	0	1	36
14	Casey Morsell	g	0-5	0-4	2-2	0	2	2	3	2	0	1	0	2	27
03	Cam Hayes		0-2	0-0	1-2	0	1	- 1	0	1	0	- 1	1	0	18
11	Jaylon Gibson		1-1	0-0	1-3	5	3	8	3	3	- 1	- 1	0	0	28
	Team					2	2	4							
	Totals		23-59	11-25	19-26	11	21	32	15	76	6	8	3	3	200

FG % 1st Half: 11-30 36.7% 2nd half: 12-29 41.4% Game: 23-59 39.0% 3FG % 1st Half: 5-13 38.5% 2nd half: 6-12 50.0% Game: 11-25 44.0% FT % 1st Half: 8-12 66.7% 2nd half: 11-14 78.6% Game: 19-26 73.1%

Florida St. 89 • 17-13.10-10 ACC

	., .		Total	3-Ptr		Ba	boun	de							
**	Player			FG-FGA	FT-FTA			Tot	PF	TP	А	то	Blk	StI	Min
31	Wyatt Wilkes	-	3-7	1-5	0-0	0	2	2	0	7		0	0	0.	15
11	Tanor Ngom	C	2-7	0-1	6-6	4	3	7	4	10	0	2	2	0	16
00	RayQuan Evans	g	2-7	1-1	0-0	0	5	5	1	5	10	2	1	1	28
02	Anthony Polite	g	5-11	2-6	2-4	3	7	10	2	14	3	0	0	2	26
12	Justin Lindner	g	0-0	0-0	0-0	0	ó	0	0	0	0	0	0	0	3
01	Jalen Warley		2-5	1-3	0-0	1	0	1	4	5	3	0	1	2	17
04	Caleb Mills		7-8	0-0	5-5	0	3	3	0	19	2	2	0	0	19
15	Quincy Ballard		0-0	0-0	0-0	0	0	0	1	0	0	0	0	0	3
22	John Butler		3-8	2-5	3-4	0	3	3	3	11	- 1	0	3	0	28
30	Harrison Prieto		3-4	1-1	0-0	2	3	5	3	7	0	0	0	0	17
35	Matthew Cleveland		5-9	0-0	1-2	0	2	2	2	11	- 1	2	2	1	28
	Team					0	1	1							
	Totals		32-62	8-22	17-21	10	29	39	20	89	21	8	9	6	200

Officials: Jemel Spearman,Tommy Morrissey,Ron Groover Technical fouls: NC State-Jericole Hellems. Florida St.-None. Attendance: 8845

Score by periods	1st	2nd	Total
NC State	35	41	76
Florida St.	46	43	89

Last FG - ST 2nd-00:11, FSU 2nd-00:06. Largest lead - ST None, FSU by 17 2nd-07:39. ST led for 00:00. FSU led for 37:36. Game was tied for 02:24.

Off 2nd Fast T/O Chance Break Bench 8 7 5 4 12 12 17 53

(15) NC STATE VS. (10) CLEMSON GAME 32: MARCH 8, 2022 ◆ BARCLAYS CENTER



THE KEATTS FILE

NC STATE

(2017 - pres.) RECORD: 79-47 (38-34 ACC)

2018
Regular season ACC finish: tie for third place
NCAA Tournament bid

UNC WILMINGTON (2014 - 2017) RECORD: 72-28 (41-13 CAA) 2016, 2017

CAA Regular Season & Tournament Champions

CAA Regular Season Champions

LOUISVILLE

Assistant Coach (2011 - 2014) RECORD: 96-21

2014

AAC Regular Season & Tournament Champions NCAA Sweet 16 2012

Big East Tournament Champions NCAA Final Four

HARGRAVE MILITARY ACADEMY

(1999 - 2001 & 2003 - 2011) RECORD: 263-17

2010

National Prep Final Four

2009 National Prep Runner-Up

2008

National Prep Champions 2007

National Prep Final Four 2006

National Pren Runner-Un

2005

National Prep Runner-Up **2004**

National Prep Champions

Head Coach N KEATTS

CAREER HIGHLIGHTS

- · Hired by NC State on March 17, 2017 as the 20th head coach in program history.
- · Led the team to averages of over 80 points per game in his first two seasons. 2018-19 team averaged 80.1 points per game and scored second-most points in a single season in program history with 2,882.
- · Winning percentage of 56% in conference play is the best for an NC State coach in the first two years of his career since Press Maravich went 19-9 from 1964-66.
- Led the team to five wins over ranked opponents and an 11-7 record in the ACC to finish in a tie for third place in his debut season in 2017-18.
- Finished the 2017-18 season with 21 wins, tying Everett Case for the most regular season wins by a first year head coach in program history.
- First coach in Colonial Athletic Association history to win Coach of the Year in back-to-back seasons (2015, 2016).
- · Won two national prep championships (2004, 2008) as head coach at Hargrave Military Academy.
- · Coached 14 players that have gone on to the NBA.

KEATTS YEAR-BY-YEAR AS A HEAD COACH									
YEAR	SCHOOL	RECORD	CONF.	CONF. FINISH	POSTSEASON				
2014-15	UNC Wilmington	18-14	12-6	T-lst	CIT - First Round				
2015-16	UNC Wilmington	25-8	14-4	T-lst	NCAA - First Round				
2016-17	UNC Wilmington	29-6	15-3	lst	NCAA - First Round				
2017-18	NC State	21-12	11-7	T - 3rd	NCAA - First Round				
2018-19	NC State	24-12	9-9	8th	NIT - Quarterfinals				
2019-20	NC State	20-12	10-10	5th					
2020-21	NC State	14-11	9-8	9th	NIT - Quarterfinals				
2021-22	NC State	11-20	4-16						

TOTALS	8 seasons	162-95	<u> </u>	84-63		
TOTALO	0 30030113			DIVISION I TE	VMC	
TEAM		RECORD	PCT.	Minnesota	0-1	.000
Alcorn St		1-0	1.000	Mount St. Mary's	1-0	1.000
Appalach	ian State	1-0	1.000	Nebraska	1-0	1.000
Arizona		1-0	1.000	North Carolina	2-8	.200
Auburn		1-1	.500	North Florida	1-0	1.000
Bethune-		1-0	1.000	Northeastern	6-2	.750
Boston Co	ollege	5-3	.625	Northern Iowa	0-1	.000
Bryant		1-0	1.000	Notre Dame	4-3	.571
Bucknell		1-0	1.000	Ohio	0-1	.000
Campbell		3-1	.750	Old Dominion	0-1	.000
	onnecticut	1-0	1.000	Oklahoma State	0-1	.000
	n Southern	2-0	1.000	Penn State	2-0	1.000
The Citad	el	1-0	1,000	Pitt	7-1	.875
Clemson		4-5	.444	Presbyterian	1-0	1.000
Colgate		1-0	1.000	Purdue	0-1	.000
	f_Charleston	8-1	.889	Radford	1-1	.500
Colorado		0-1	.000	Richmond	0-1	.000
Davidson		1-1	.500	Robert Morris	1-0	1.000
Delaware		6-1	.857	Saint Louis	0-1	.000
Detroit M	ercy	1-0	1.000	Saint Peter's	1-0	1.000
Drexel		5-1	.833	Sam Houston State	0-1	.000
Duke		2-5	.286	Seton Hall	0-1	.000
East Caro		2-1	.667	South Carolina State	1-0	1.000
	essee State	2-0	1.000	St. Bonaventure	1-0	1.000
Eastern K	entucky	2-0	1.000	St. Francis Brooklyn	1-0	1.000
Elon		4-2	.667	Syracuse	3-4	.429
Evansville)	1-0	1.000	Tennessee	0-1	.000
FIU		1-0	1.000	Texas Southern	1-0	1.000
Florida St		1-5	.167	<u>T</u> oledo	1-0	1.000
Georgeto		0-1	.000	Towson	5-1	.833
Georgia T	ech	1-4	.200	UMass Lowell	1-0	1.000
Harvard		1-0	1.000	UMKC	2-0	1.000
Hofstra		6-2	.750	UNCA	1-0	1.000
Jacksonv		1-0	1.000	UNCG	2-1	.667
James M	adison	6-0	1.000	USC Upstate	1-0	1.000
Liberty		1-0	1.000	Utah Valley	1-0	1.000
Lipscomb		0-1	.000	Vanderbilt	1-0	1.000
Little Roc		1-0	1.000	Virginia	3-5	.375
Louisiana	Tech	1-0	1.000	Virginia Tech	1-3	.250
Louisville		2-4	.333	VMI	2-0	1.000
Loyola Ma	aryland	1-0	1.000	Wake Forest	7-3	.700
Maine	•	1-0	1.000	Western Carolina	1-0	1.000
Maryland	Eastern Shore	1-0	1.000	Western Michigan	2-0	1.000
Memphis		0-1	.000	William & Mary	3-4	.429
Mercer		1-0	1.000	Wisconsin	1-1	.500
Miami		3-2	.600	Wright State	0-1	.000



TERQUAVION SMITH

GUARD • FRESHMAN • 6-4 • 160 LBS. GREENVILLE, N.C. FARMVILLE CENTRAL

SEASON STATS

NOTING SMITH

- Named to ACC All-Rookie Team and ACC Honorable Mention
- Averaging 18.5 points per game since moving into the starting lineup; has hit 3 or more three-pointers in 18 of the 24 games that he's started
- Second-highest scoring true freshman in the ACC (behind Duke's Paolo Banchero) and highest scoring freshman in ACC-only games Leads ACC in three-pointers made in all games (96) and ACC-only games (73) Has hit multiple three-pointers in 25 of 31 games this season

- 96 three-pointers are the most in program history by a freshman and currently rank as sixth-most in single season in program history
 Named ACC Freshman of the Week on 3/7 after averaging 26.0 points per game in games at Wake Forest and at Florids State, including 30-point effort

- Named ACC Freshman of the Week on 2/21 after scoring 26 points on 9-of-14 shooting and had nine rebounds in win over Georgia Tech
 Named Co-ACC Freshman of the Week on 12/13 after scoring season-best 21 points against top-ranked Purdue
 Named ACC Freshman of the Week on 12/6 after scoring 17 points on 7-of-10 FGs vs. Louisville 6 grabbing career-high 11 rebounds in win over Nebraska
 Scored 34 points on 10-of-21 shooting and 11-of-13 shooting at the foul line at North Carolina on 1/29. The 34 points are the second-most by a freshman in program history (35 by Ernie Myers on 1/26/83 vs. Duke), tied for the 11th-most by a freshman in ACC history and the most ever by a freshman at the
- Dean Smith Center. The 34 points are also the most scored by an ACC player in a conference game this season.

 Tied his career-high with seven three-pointers vs. Syracuse on 2/2. Finished with 25 points against the Orange.

 Scored 24 points, hitting 9-of-13 shots, including 6-of-9 from three-point range at Louisville on 1/12
- Scored 23 points, hitting 7 three-pointers against Florida State on 1/1. Seven three-pointers tie for the seventh-most by a freshman in program history.

 Scored 27 points on 12-of-24 shooting vs. Wright State on 12/21

 Burst onto the scene with 20 points on 9-of-17 shooting and a team-high four steals in season-opening win over Bucknell on 11/9

- Durist are the fifth-best freshman debut in program history.
 Ranked as No. 77 overall recruit in the nation by 2475ports, No. 3 prospect in the state of North Carolina by 2475ports |
 Led Farmville Central to three-straight North Carolina Class 2A State Championships. FC went 76-2 in his last three years of HS
 As a senior averaged 25.6 points, 6.0 rebounds, 5.8 assists and 3.2 steals per game to lead Farmville Central to perfect record
 Capped high school career with 33 points, 10 assists and nine rebounds in 2A State Championship game to be named Charlie Adams 2A Men's Basket-
- Dam Championship Myr Named 2021 North Carolina Gatorade Boys Basketball Player of the Year 6 North Carolina Mr. Basketball by Charlotte Observer Named State Player of the Year by the North Carolina Basketball Coaches Association

- Named State Prayer of the Food State State 2021-22 GAME-BY-GAME STATS ST MIN FG-FGA Pct

Date	e Opponent	ST	MIN	FG-FGA	Pct.	3FG-FGA	Pct.	FT-FTA	Pct.	O-D-T	PF	Α	TO	BLK	STL	PTS
<u>11/9</u>	Bucknell		31	9-17	.529	2-5	.400	0-0	.000	1-2-3	3	1	1_	0	4	20
11/13	3 Colgate		24	4-10	.400	2-6	.333	5-5	1.000	0-4-4	0	2	1	1	0	12
11/10	<u> 3 vs. Central Connecti</u>	cut	24	4-11	.364	3-7	.429	0-1	.000	0-3-3	3	5	3	1	1	11
11/1	vs. Oklahoma State		16	0-5	.000	0-2	.000	0-1	.000	0-2-2	2	2	3	0	0	0
11/2	l Texas Southern		17	2-7	.286	2-6	.333	1-2	.500	0-1-1	2	2	0	1	1	7
11/2	7 Louisiana Tech		25	3-8	.375	2-6	.333	4-8	.500	1-3-4	0	4	0	0	0	9
12/1	Nebraska		46	3-14	.2114	2-10	.200	1-4	.250	3-8-11	2	1	3	0	0	9 17
12/4	Louisville	*	34	7-10	.700	3-5	.600	0-1	.000	0-4-4	3	0	3	1	1	
12/9	Bethune-Cookman	*	35	5-12	.417	3-7	.429	1-1	1.000	1-3-4	1	2	1	0	1	14
12/1	2 vs. Purdue	*	40	6-13	.462	3-7	.429	6-8	.750	0-3-3	1	2	1	0	2	21
12/1	7 vs. Richmond	*	33	4-14	.286	1-5	.200	9-10	.900	0-2-2	2	0	2	0	0	18
12/2	1 Wright State	*	35	12-24	.500	3-10	.300	0-2	.000	0-2-2	4	1	2	0	2	18 27
12/2	9 at Miami	*	25	5-17	.294	3-9	.333	1-3	.333	2-2-4	2	1	2	0	3	14
1/1	Florida State	*	30	8-15	.533	7-13	.538	0-0	.000	0-5-5	3	3	1	0	1	23
1/4	at Virginia Tech	*	37	6-13	.462	4-9	.444	1-1	1.000	2-5-7	3	1	1	0	2	17
1/8	Clemson	*	20	0-7	.000	0-7	.000	2-2	1.000	1-2-3	1	1	5	0	2	2
1/12	at Louisville	*	30	9-13	.692	6-9	.667	0-0	.000	2-3-5	3	1	1	0	3	24
1/15	at Duke	*	36	8-21	.381	1-9	.111	2-3	.667	0-2-2	2	1	1	1	0	19
1/19	Virginia Tech	*	35	5-16	.313	4-12	.333	0-0	.000	0-1-1	4	0	1	0	3	14
1/22	Virginia	*	32	8-13	.615	4-7	.571	0-0	.000	0-2-2	1	3	1	1	2	20
1/26	at Notre Dame	*	35	1-9	.111	1-5	.200	1-2	.500	1-6-7	1	2	4	1	2	4
1/29	at North Carolina	*	34	10-21	.476	3-9	.333	11-13	.846	0-2-2	1	2	2	1	4	34
2/2	Syracuse	*	38	9-19	.474	7-15	.467	0-0	.000	0-6-6	1	3	3	1	1	25
2/5	Notre Dame	*	37	6-12	.500	3-6	.500	4-4	1.000	0-5-5	0	2	2	1	1	19
2/9	Wake Forest	*	29	3-16	.188	2-10	.200	0-0	.000	1-1-2	5	4	0	0	0	8
2/12	at Pitt	*	35	2-12	.167	2-8	.250	0-0	.000	1-6-7	4	6	3	1	2	8 6 26
2/15	at Georgia Tech	*	24	9-14	.643	6-8	.750	2-2	1.000	3-6-9	4	3	1	0	1	26
2/23	Boston College	*	28	8-18	.444	4-10	.400	1-2	.500	3-4-7	4	2	1	1	1	21
2/26	North Carolina	*	39	7-22	.318	3-11	.273	3-3	1.000	3-2-5	1	2	1	1	1	20
3/2	at Wake Forest	*	38	6-18	.333	5-10	.500	5-9	.556	1-2-3	1	4	2	2	1	22
3/5	at Florida State	*	40	11-23	.478	5-10	.500	3-5	.600	2-1-3	2	0	0	0	0	30

SMITH'S SINGLE-GAME BESTS

ornin o om	OLL OFFILE DEGIG
POINTS Season	34, at North Carolina (1/29/22)
	34, at North Carolina (1/29/22)
REBOUNDS	
SeasonACC	
FG MADE	70
	12, vs. Wright State (12/21/21) 11, at Florida State (3/5/22)
FG ATTEMPTED	
	24, vs. Wright State (12/21/21) 23, at Florida State (3/5/22)
3FG MADE	
ACCACC	.7 (2x), last vs. Syracuse (2/2/22) .7 (2x), last vs. Syracuse (2/2/22)
3FG ATTEMPTED	
	15, vs. Syracuse (2/2/22) 15, vs. Syracuse (2/2/22)
FT MADE	
	11, at North Carolina (1/29/22) 11, at North Carolina (1/29/22)
FT ATTEMPTED	
	13, at North Carolina (1/29/22) 13, at North Carolina (1/29/22)
ASSISTS	(-1-1-)
	6, at Pitt (2/12/22) 6, at Pitt (2/12/22)
STEALS	
), last at North Carolina (1/29/22) 4, at North Carolina (1/29/22)
BLOCKS	0
	2, at Wake Forest (3/2/22) 2, at Wake Forest (3/2/22)
MINUTES	110 N. I. (10/1/01)

Games with 10+ points	53
Games with 20+ points	
Games with 10+ rebounds	
Games with 3+ assists	
Games with 2+ steals	
Games with 2+ blocks	1
Double-Doubles	0
Games led NCSU in points	12
Games led NCSU in rebounds	
Games led NCSU in assists	8
Games led NCSU in steals	12
Games led NCSU in blocks	8

SMITH'S CAREER STATS																		
Year	GP-GS	Min	Avg	FG-FGA	Pct	3FG-FGA	Pct	FT-FTA	Pct	Off-Def	Tot-Avg	PF-FO	Α	TO	Blk	Stl	Pts	Avg
2021-22	31-24	982	31.7	180-444	.405	96-253	.379	57-83	.687	28-100	128-4.1	66-1	63	52	15	42	513	16.5



DEREON SEABRON

GUARD • SOPHOMORE • 6-7 • 180 LBS. NORFOLK, VA. LAKE TAYLOR

SEASON STATS



NOTING SEABRON

- Named ACC's Most Improved Player and Second-Team All-ACC selection
- Currently ranks second in the ACC in rebounds (8.2), third in offensive rebounding (2.7), fifth in scoring (17.3) and sixth in field goal percentage (49.9)
- Has posted double-doubles in 11 games this season. 11 double-doubles are second-most in the ACC
- Leads team in scoring, rebounding and assists and steals. 1 of only 16 players in NCAA DI to lead team in points, rebounds and assists. 1 of only 5 players in NCAA DI to lead team in points, rebounds assists and steals
- Scored 32 points against Florida State on 1/1, hitting 12-of-14 field goal attempts
- Named ACC Player of the Week on Dec. 6 after career-highs in points (39) and rebounds (19) in win over Nebraska on 12/1
- Named ACC Player of the Week on Nov. 15 for his efforts in wins over Bucknell and Colgate to open season
- Had a then career-high 21 points and added 10 rebounds in win over Colgate.
- Posted second career double-double in season-opening win over Bucknell with a then career-high 18 points and 12 rebounds.
- Last season as a redshirt freshman, appeared in 24 games, making eight starts. Averaged 5.2 points and 3.9 rebounds per game
- Settled in as season progressed, averaging 8.4 points per game over last eight outings of the season and had all three double-digit scoring games of the season during that stretch
- -Led team in scoring once, rebounds four times, assists once, steals three times and blocks once
- Named ACC Freshman of the Week on March 8 after posting career-highs in points (17), rebounds (13) and blocks (3) in win at Notre Dame
- Ranked as four-star and #102 overall recruit by 247Sports.com

2021-22 GAME-BY-GAME STATS


	Opponent	ST	MIN	FG-FGA	Pct.	3FG-FGA	Pct.	FT-FTA	Pct.	0-D-T	PF	A	TO	BLK	STL	PTS
	Bucknell	*	29	8-13	.615	0-1	.000	2-4	.500	6-6-12		<u> </u>	_2_	0	3_	18
	3 Colgate		34	9-16	.563	0-2	.000	3-3	1.000	3-7-10	0_	_4_	0_	0	0_	21
	3 vs. Central Connecticu		33	8-12	.667	0-1	.000	8-10	.800	1-8-9	0_	2	5	0	3_	24
11/17		*	36	6-11	.545	0-1	.000	7-9	.778	4-6-10	2	3	4	0	2	19
	Texas Southern	*	39	8-15	.533	1-4	.250	4-8	.500	2-9-11	2	4	2	0	3	21
11/27		*	37	5-6	.833	0-0	.000	0-0	.000	2-5-7	2	5	2	0	5	10
12/1	Nebraska	*	56	11-21	.524	0-2	.000	17-20	.850	7-12-19	4	4	7_	0	2	39
12/4	Louisville	*	35	4-14	.286	0-1	.000	3-5	.600	2-7-9	_1_	2	_1_	0	0	11
12/9	Bethune-Cookman	*	36	8-14	.571	0-2	.000	0-2	.000	4-9-13	0	2	2	0	2	16
	2 vs. Purdue	*	38	6-16	.375	0-2	.000	6-6	1.000	2-4-6	2	4	4	0	11	18
<u>12/17</u>	vs. Richmond	*	36	8-16	.500	1-2	.500	4-10	.400	5-8-13	3	3	3	0	0	21
<u>12/21</u>	l Wright State	*	37	4-13	.308	<u>l-l</u>	1.000	1-2	.500	3-2-5	2	3	3	0	1	10
<u>12/29</u>	9 at Miami	*	31	6-9	.667	0-0	.000	5-5	1.000	7-4-11	2	6	3	0	0	14
1/1	Florida State	*	34	12-14	.857	1-2	.500	7-11	.636	1-6-7	3	7	6	0	2	32
<u>1/4</u>	at Virginia Tech	*	38	8-14	.571	1-2	.500	4-4	1.000	3-7-10	3	3	3	0	0	21
1/8	Clemson	*	34	9-20	.450	2-5	.400	7-11	.636	5-2-7	3	3	2	1	2	27
1/12	at Louisville	*	38	6-9	.667	0-2	.000	3-5	.600	1-6-7	2	5	3	0	0	15
1/15	at Duke	*	40	7-17	.412	0-0	.000	2-3	.667	4-6-10	1	2	3	0	2	16
1/19	Virginia Tech	*	38	5-10	.500	0-0	.000	3-4	.750	1-4-5	2	4	5	0	2	13
1/22	Virginia	*	34	4-6	.667	0-0	.000	5-6	.833	1-5-6	1	5	3	0	2	13
1/26	at Notre Dame	*	36	9-16	.563	1-2	.500	2-4	.500	2-6-8	2	1	0	0	0	21
1/29	at North Carolina	*	23	1-6	.167	0-0	.000	0-0	.000	1-2-3	1	2	2	0	0	2
2/2	Syracuse	*	37	5-11	.455	1-3	.333	6-6	1.000	3-5-8	1	5	2	0	2	17
2/5	Notre Dame	*	38	5-16	.313	0-1	.000	4-6	.667	4-5-9	3	3	2	0	3	14
2/9	Wake Forest	*	38	8-15	.533	0-0	.000	6-10	.600	2-5-7	1	1	2	0	1	55
2/12	at Pitt	*	32	5-10	.500	0-1	.000	7-9	.778	2-3-5	0	3	0	0	1	17
2/15	at Georgia Tech	*	35	3-6	.500	0-1	.000	5-9	.556	2-8-10	0	0	1	0	0	11
2/23	Boston College	*	35	7-13	.538	1-1	1.000	5-6	.833	0-3-3	0	2	6	1	1	20
2/26	North Carolina	*	27	5-12	.417	0-0	.000	1-2	.500	1-1-2	2	1	0	0	2	11
3/2	at Wake Forest	*	38	2-8	.250	0-0	.000	1-2	.500	1-2-3	0	1	0	0	0	5
3/5	at Florida State	*	36	3-12	.250	0-0	.000	10-12	.833	0-4-4	0	5	2	0	1	17

SEABRON'S SINGLE-GAME BESTS

SEMBKUN S SIN	ALE-ANME DESIS
POINTS	
	39, vs. Nebraska (12/1/21)
	39, vs. Nebraska (12/1/21)
AUU	32, vs. Florida State (1/1/22)
DEDOUNDE	
REBOUNDS	10 Naharaha (19/1/91)
	19, vs. Nebraska (12/1/21)
	19, vs. Nebraska (12/1/21)
ACC	13, at Notre Dame (3/3/21)
FO 144 DF	
FG MADE	30 FL 11 Oc. (3/3/00)
	12, vs. Florida State (1/1/22)
	12, vs. Florida State (1/1/22)
ACC	12, vs. Florida State (1/1/22)
FO ATTEMPTED	
FG ATTEMPTED	03 11 1 (30/3/03)
Season	21, vs. Nebraska (12/1/21)
Career	21, vs. Nebraska (12/1/21)
ACC	20, vs. Clemson (1/8/22)
3FG MADE	
	2, vs. Clemson (1/8/22)
Career	2, vs. Clemson (1/8/22)
ACC	2, vs. Clemson (1/8/22)
3FG ATTEMPTED	
Season	5, vs. Clemson (1/8/22)
	5, vs. Clemson (1/8/22)
ACC	5, vs. Clemson (1/8/22)
FT MADE	
Season	17, vs. Nebraska (12/1/21)
Career	17. vs. Nebraska (12/1/21)
	10, at Florida State (3/5/22)
7100	10, at 11011da otato (0/0/22)
FT ATTEMPTED	
Season	20, vs. Nebraska (12/1/21)
	20, vs. Nebraska (12/1/21)
ACC	12, at Florida State (3/5/22)
AUU	IL, at Horida State (5/5/LL)
ASSISTS	
	7, vs. Florida State (1/1/22)
Corpor	7, vs. Florida State (1/1/22)
ACC	7, vs. Florida State (1/1/22)
AUU	1, VS. FIUITUA STATE (1/1/EE)
STEALS	
	5, vs. Louisiana Tech (11/27/21)
	5, vs. Louisiana Tech (11/27/21) 5. vs. Louisiana Tech (11/27/21)
AUU	4, at Wake Forest (2/20/21)
BLOCKS	
Concer 1 (0) I	t vs. Boston College (2/23/22)
	3, at Notre Dame (3/3/21)
AUU	3, at Notre Dame (3/3/21)
MATHUTTO	
MINUTES	EQ Notes de (10/2/02)
	56, vs. Nebraska (12/1/21)
	56, vs. Nebraska (12/1/21)
AUU	40, at Duke (1/15/22)

Games with 10+ points	32
Games with 20+ points	11
Games with 10+ rebounds	12
Games with 3+ assists	22
Games with 2+ steals	17
Games with 2+ blocks	1
Double-Doubles	12
Games led NCSU in points	13
Games led NCSU in rebounds	26
Games led NCSU in assists	19
Games led NCSU in steals	13
Games led NCSU in blocks	2

					5	EABRON	'S CA	REER STA	ats									
Year	GP-GS	Min	Avg	FG-FGA	Pct	3FG-FGA	Pct	FT-FTA	Pct	Off-Def	Tot-Avg	PF-FO	Α	TO	Blk	Stl	Pts	Avg
2020-21	24-8	418	17.4	50-103	.485	5-20	.250	19-33	.576	27-56	83-3.5	26-1	19	29	7	16	124	5.2
2021-22	31-31	1110	35.8	195-391	.499	11-41	.268	135-191	.707	82-167	249-8.0	46-0	96	77	2	43	536	17.3
TOTALS	55-39	1529	27.8	245-494	.496	16-61	.262	154-224	.688	109-223	332-6.0	72-1	115	106	9	59	660	12.0



3 CAM HAYES

GUARD • SOPHOMORE • 6-3 • 180 LBS. GREENSBORO, N.C. GREENSBORO DAY

SEASON STATS

PPG	RPG	A	PG	FG%	3	FG%	FT%
7.2	2.4	2.1		33.5	25.	.0	77.6

NOTING HAYES

- Scored in double figures in 9 of first 11 games this season
- Snapped streak of 9 straight games without double figures scoring with 10 points at Notre Dame on 1/26
- Tied career-high with four three-pointers and tied season-high with 16 points vs. North Carolina on 2/26
- Had a career-high four three-pointers and tied season-high with 16 points vs. Richmond on 12/17
- Season-high 16 points vs. Oklahoma State on 11/17
- ACC Honor Roll and Academic All-ACC Team selection last season as a true freshman
- Appeared in 23 games, making 14 starts
- Averaged 7.8 points land led team in assists at 3.1 per game.
- Ranked 14th in the ACC with 1.57 assist-to-turnover ratio
- Led team in assists in 10 games, in steals in six games and in scoring twice

2021-22 GAME-BY-GAME STATS

Date Opponent	ST	MIN	FG-FGA	Pct.	3FG-FGA	Pct.	FT-FTA	Pct.	O-D-T	PF	Α	TO	BLK	STL	PTS
11/9 Bucknell	*	22	3-11	.273	1-5	.200	2-2	1.000	1-2-3	0	4	1	0	1	9
11!3 Colgate	*	26	5-12	.417	0-2	.000	0-0	.000	1-0-1	1	1	0	0	1	10
11/16 vs. Central Connectic	ut *	55	3-5	.600	2-3	.667	2-4	.500	0-1-1	1	3	0	0	1	10
11/17 vs. Oklahoma State	*	31	4-16	.250	2-7	.286	6-6	1.000	0-3-3	2	1	2	1	1	16
11/21 Texas Southern	*	25	5-7	.714	0-2	.000	1-3	.333	0-3-3	2	5	0	2	1	11
11/27 Louisiana Tech	*	27	3-7	.429	0-2	.000	8-8	1.000	0-3-3	1	5	1	0	2	14
12/1 Nebraska	*	25	5-14	.357	0-6	.000	3-3	1.000	1-3-4	1	2	2	0	1	13
12/4 Louisville	*	26	5-12	.417	2-6	.333	3-4	.750	0-3-3	3	1	0	0	1	<u>15</u>
12/9 Bethune-Cookman	*	28	1-10	.100	0-3	.000	4-4	1.000	0-2-2	1	3	1	0	0	6
12/12 vs. Purdue	*	30	5-9	.556	2-3	.667	0-0	.000	0-5-5	2	2	3	0	1	12
12/17 vs. Richmond	*	27	6-14	.429	4-8	.500	0-0	.000	0-2-2	5	3	0	0	0	16
12/21 Wright State	*	26	2-12	.167	1-6	.167	0-0	.000	1-4-5	4	3	1	0	1	5
12/29 at Miami	*	24	0-6	.000	0-4	.000	0-0	.000	1-2-3	3	4	1	0	1	0
1/1 Florida State		15	1-4	.250	0-2	.000	0-0	.000	0-0-0	2	1	4	0	1	2
1/4 at Virginia Tech		24	1-6	.167	0-4	.000	2-3	.667	2-1-3	2	1	2	0	2	4
1/8 Clemson		18	2-5	.400	1-2	.500	2-2	1.000	0-3-3	0	0	1	0	1	7
1/12 at Louisville		19	1-7	.143	1-4	.250	0-0	.000	0-5-5	2	4	1	0	0	3
<u>1/15 at Duke</u>		10	2-6	.333	0-1	.000	0-0	.000	0-0-0	1	1	3	0	3	4
1/19 Virginia Tech		13	0-4	.000	0-2	.000	0-2	.000	0-1-1	1	3	0	0	1	0
1/22 Virginia		8	0-0	.000	0-0	.000	0-0	.000	0-0-0	0	0	0	0	1	0
1/26 at Notre Dame		25	5-9	.556	0-2	.000	0-0	.000	0-5-5	1	1	4	0	0	10
1/29 at North Carolina		50	0-6	.000	0-1	.000	0-0	.000	0-5-5	0	3	2	0	0	0
2/2 Syracuse		18	0-4	.000	0-3	.000	0-0	.000	0-0-0	2	5	0	0	1	0
2/5 Notre Dame		21	5-13	.385	1-5	.200	0-0	.000	1-3-4	2	1	2	0	0	11
2/9 Wake Forest		20	0-2	.000	0-1	.000	2-3	.667	0-6-6	1	3	3	0	1	2
2/12 at Pitt		17	3-7	.429	1-2	.500	0-0	.000	0-2-2	1	0	1	0	0	7
2/15 at Georgia Tech		25	6-13	.462	2-6	.333	0-1	.000	0-5-5	0	2	0	0	1	14
2/23 Boston College		18	1-3	.333	0-1	.000	0-0	.000	0-0-0	0	1	3	0	0	2
2/26 North Carolina		23	5-11	.455	4-5	.800	2-2	1.000	0-4-4	2	2	2	0	1	16
3/2 at Wake Forest		13	1-2	.500	1-2	.500	0-0	.000	0-1-1	2	0	3	0	0	3
3/5 at Florida State		18	0-2	.000	0-0	.000	1-2	.500	0-1-1	0	0	1	1	0	<u>l</u>

HAVES' SINGLE-GAME BESTS

HAYES SINGLE-GAME BESIS
POINTS
Season
Career
ACC20, at Notre Dame (3/3/21)
REBOUNDS
Season
Career
ACC6, vs. Wake Forest (2/9/22)
FG MADE
Season
Career
ACC7, at Notre Dame (3/3/21)
FG ATTEMPTED
Season16, vs. Oklahoma State (11/17/21) Career16, vs. Oklahoma State (11/17/21)
ACC13 (2x), last at Georgia Tech (2/15/22)
Acc15 (EX), last at beurgia recii (E/15/EE)
3FG MADE
Season
Career
ACC4, vs. North Carolina (2/26/22)
3FG ATTEMPTED
Season
Career
Acc (3x), last at bedryla lecii (E/13/EE)
FT MADE
Season
Career8, vs. Louisiana Tech (11/27/21)
ACC7, at Virginia (2/24/21)
FT ATTEMPTED
FT ATTEMPTED Season
Career
ACC
Accimination (LA), last at virginia (L/L4/L1)
ASSISTS
Season
Career
ACC
CTEALC
STEALS Season3, at Duke (1/15/22)
Career
ACC3 (3x), last at Duke (1/15/22)
7.00 (0A), 1436 41 BURG (1/10/LL)
BLOCKS
Season2, vs. Texas Southern (11/21/21)
Career2, vs. Texas Southern (11/21/21)
ACC1, at Florida State (3/5/22)

MISCELLANEOUS CAREER STATS

...31, vs. Oklahoma State (11/17/21)36, vs. Davidson (3/18/21)34, vs. Pitt (2/28/21) Season

MINUTES

Career

Games with 10+ points	18
Games with 20+ points	1
Games with 10+ rebounds	0
Games with 3+ assists	25
Games with 2+ steals	10
Games with 2+ blocks	1
Double-Doubles	0
Games led NCSU in points	2
Games led NCSU in rebounds	0
Games led NCSU in assists	18
Games led NCSU in steals	8
Games led NCSU in blocks	1

						HAYES'	CARE	ER STAT	5									
Year	GP-GS	Min	Avg	FG-FGA	Pct	3FG-FGA	Pct	FT-FTA	Pct	Off-Def	Tot-Avg	PF-FO	Α	TO	Blk	Stl	Pts	Avg
2020-21	23-14	540	23.5	61-158	.386	28-77	.364	30-41	.732	6-49	55-2.4	36-1	72	46	1	29	180	7.8
2021-22	31-13	667	21.5	80-239	.335	25-100	.250	38-49	.776	8-66	74-2.4	45-1	65	44	4	25	223	7.2
TOTALS	54-27	1208	22.4	141-397	.355	53-177	.299	68-90	.756	14-115	129-2.4	81-2	137	90	5	54	403	7.5



4 JERICOLE HELLEMS

FORWARD • SENIOR • 6-7 • 200 LBS. ST. LOUIS, MO. CHAMINADE

SEASON STATS



NOTING HELLEMS

- Ranks fourth in free throw percentage (84.5%), has hit 34 of his last 36 free throw attempts
- Scored 25 points (career-best against an ACC opponent) at North Carolina on 1/29
- Scored 19 points on 7-of-10 shooting, including 5-of-7 from long-range and added a career-best 3 blocks in win at Louisville on 1/12
- Eclipsed 1,000 career point mark in game at Miami on 12/29, 55th player in program history to reach 1,000 points
- Scored 24 points and added six rebounds and two steals at Miami on 12/29
- Scored career-high 31 points in win over Louisiana Tech on 11/27. Made a career-best 10 field goals, while connecting on a career-high 6 three-pointers. Six three-pointers tie for the most by an ACC player this season
- Scored 18 points, hitting a perfect 10-of-10 from the foul line vs. Oklahoma State on 11/17
- Led team with 22 points on 7-13 shooting in season-opening win over Bucknell.
- Team's top returning scorer
- Named Honorable Mention All-ACC for the 2020-21 season
- One of only two players on last year's team to play in all 25 games ... Made 24 starts and averaged 12.9 points and 5.0 rebounds
- Hit 31 three-pointers, second-most on the team, and led team in three-point field goal percentage at 38.3 percent
- Played at Chaminade High School in St. Louis. Finished career ranked third in school history in career points.

2021-22 GAME-BY-GAME STATS

Date Opponent	ST	MIN	FG-FGA	Pct.	3FG-FGA	Pct.	FT-FTA	Pct.	0-D-T	PF	Α	TO	BLK	STL	PTS
11/9 Bucknell	*	34	7-13	.538	3-7	.429	5-5	1.000	1-3-4	3	0	0	0	1	22
11/13 Colgate	*	36	2-7	.286	0-1	.000	0-0	.000	0-4-4	4	2	2	1	2	4
11/16 vs. Central Connection	cut *	14	1-5	.200	1-3	.333	1-2	.500	0-2-2	5	0	3	0	0	4
11/17 vs. Oklahoma State	*	36	3-11	.273	2-5	.400	10-10	1.000	1-3-4	5	0	4	0	1	18
11/21 Texas Southern	*	22	2-9	.222	1-3	.333	5-6	.833	1-3-4	5	1	2	2	0	10
11/27 Louisiana Tech	*	32	10-19	.526	6-8	.750	5-5	1.000	1-3-4	4	0	1	0	0	31
12/1 Nebraska	*	50	5-18	.278	2-8	.250	3-5	.600	2-5-7	5	4	4	0	0	15
12/4 Louisville	*	35	5-16	.313	3-11	.273	5-6	.833	1-4-5	3	5	1	0	3	18
12/9 Bethune-Cookman	*	32	5-9	.556	2-5	.400	1-2	.500	0-4-4	3	5	3	1	3	13
12/12 vs. Purdue	*	42	5-11	.455	2-5	.400	0-1	.000	0-3-3	4	1	2	1	1	12
12/17 vs. Richmond	*	39	2-6	.333	1-3	.333	7-10	.700	1-3-4	3	1	1	0	3	12
12/21 Wright State	*	40	6-11	.545	2-4	.500	0-1	.000	2-5-7	3	1	1	1	2	14
12/29 at Miami	*	37	9-17	.529	2-6	.333	4-4	1.000	3-3-6	4	1	0	0	2	24
1/1 Florida State	*	29	1-4	.250	0-2	.000	6-8	.750	1-1-2	4	1	1	0	0	8
1/4 at Virginia Tech	*	40	6-16	.375	3-6	.500	0-0	.000	3-2-5	1	1	0	0	2	15
1/8 Clemson	*	38	2-9	.222	2-6	.333	2-2	1.000	1-6-7	2	1	3	0	4	8
1/12 at Louisville	*	40	7-10	.700	5-7	.714	0-0	.000	1-5-6	3	0	2	3	1	19
<u>1/15 at Duke</u>	*	33	2-5	.400	1-2	.500	2-2	1.000	2-5-7	4	1	3	0	1	7
1/19 Virginia Tech	*	38	6-10	.600	1-5	.200	2-2	1.000	2-2-4	2	2	1	1	1	15
1/22 Virginia	*	39	8-12	.667	5-9	.556	0-0	.000	0-2-2	1	3	2	2	0	21
1/26 at Notre Dame	*	35	5-15	.333	2-6	.333	2-2	1.000	0-4-4	5	2	2	0	1	14
1/29 at North Carolina	*	39	9-17	.529	5-9	.556	2-2	1.000	2-5-7	3	0	0	0	0	25
2/2 Syracuse	*	12	1-6	.167	1-4	.250	0-0	.000	0-1-1	3	2	1	0	0	3
2/5 Notre Dame	*	18	0-6	.000	0-2	.000	0-0	.000	0-1-1	4	0	0	1	1	0
2/9 Wake Forest	*	40	3-12	.250	1-7	.143	2-2	1.000	0-3-3	3	1	3	0	0	9
2/12 at Pitt	*	22	3-7	.429	2-3	.667	2-2	1.000	1-3-4	4	1	3	0	0	10
2/15 at Georgia Tech	*	39	3-16	.188	3-11	.273	6-6	1.000	1-7-8	3	1	5	0	1	15
2/23 Boston College	*	34	3-9	.333	2-7	.286	0-0	.000	0-4-4	4	1	2	1	0	8
2/26 North Carolina	*	38	3-12	.250	2-8	.250	3-4	.750	0-3-3	3	1	2	1	2	11
3/2 at Wake Forest	*	31	5-12	.417	3-7	.429	5-6	.833	1-5-6	3	3	2	0	1	18
3/5 at Florida State	*	39	7-14	.500	5-9	.556	2-2	1.000	0-7-7	4	0	2	2	0	21

HELLEMS' SINGLE-GAME BESTS

HELLEM	5`SINGLE-GAME BESIS
POINTS	
	31, vs. Louisiana Tech (11/27/21)
	31, vs. Louisiana Tech (11/27/21)
AUU	25, at North Carolina (1/29/22)
REBOUNDS	
	8, at Georgia Tech (2/15/22)
ACC	9 (2x), last vs. Pitt (2/28/21)
FG MADE	
	10, vs. Louisiana Tech (11/27/21)
	10, vs. Louisiana Tech (11/27/21)
ACC	9 (4x), last at North Carolina (1/29/22)
FG ATTEMPTED	
	19, vs. Louisiana Tech (11/27/21)
	19 (2x), last vs. Louisiana Tech (11/27/21)
AUU	19, at Syracuse (1/31/21)
3FG MADE	
	6, vs. Louisiana Tech (11/27/21)
Career	6, vs. Louisiana Tech (11/27/21)
AUU	
3FG ATTEMPTED	
	11 (2x), last at Georgia Tech (2/15/22)
Lareer	11 (2x), last at Georgia Tech (2/15/22) 11 (2x), last at Georgia Tech (2/15/22)
A00	11 (EX), last at beorgia letil (E/15/EE.
FT MADE	
	10, vs. Oklahoma State (11/17/21)
7UL	10, vs. Oklahoma State (11/17/21) 9, vs. Boston College (12/30/20)
A00	
FT ATTEMPTED	10 (0.) Last Plater at (10/17/01)
	10 (2x), last vs. Richmond (12/17/21) 11, vs. Boston College (12/30/20)
	11, vs. Boston College (12/30/20)
ASSISTS	i (2x), last vs Bethune-Cookman (12/9/21)
Career	6, vs. Little Rock (11/23/19)
ACC	
Sassan	4, vs. Clemson (1/8/22)
Career	
ACC	4, vs. Clemson (1/8/22)
BLOCKS	
PLUCKS	0

MISCELLANEOUS CAREER STATS

. 3, at Louisville (1/12/22) . 3, at Louisville (1/12/22)

3, at Louisville (1/12/22)

.50, vs. Nebraska (12/1/21)

.....50, vs. Nebraska (12/1/21) ...40 (2x), last at Louisville (1/12/22)

Season

Career

MINUTES

Career ...

Games with 10+ points	61
Games with 20+ points	10
Games with 10+ rebounds	0
Games with 3+ assists	16
Games with 2+ steals	27
Games with 2+ blocks	5
Double-Doubles	0
Games led NCSU in points	18
Games led NCSU in rebounds	12
Games led NCSU in assists	9
Games led NCSU in steals	22
Games led NCSU in blocks	13

						HELLEM:	5' CAR	EER STA	TS									
Year	GP-GS	Min	Avg	FG-FGA	Pct	3FG-FGA	Pct	FT-FTA	Pct	Off-Def	Tot-Avg	PF-FO	Α	TO	Blk	Stl	Pts	Avg
2018-19	36-0	491	13.6	71-184	.386	22-69	.319	27-36	.750	34-57	91-2.5	66-1	24	36	10	13	191	5.3
2019-20	31-17	791	25.5	103-255	.404	34-103	.330	53-68	.779	41-65	106-3.4	89-1	31	42	8	50	293	9.5
2020-21	25-24	786	31.4	119-263	.452	31-81	.383	54-70	.771	36-90	126-5.0	70-4	44	50	6	27	323	12.9
2021-22	31-31	1055	34.0	136-344	.395	70-179	.391	82-97	.845	28-110	138-4.5	107-5	43	58	17	33	424	13.7
TOTALS	123-72	3122	25.4	429-1046	.410	157-432	.363	216-271	.797	139-322	461-3.7	332-11	143	186	41	93	1231	10.0



5 THOMAS ALLEN

GUARD • SENIOR • 6-1 • 175 LBS. RALEIGH, N.C. BREWSTER ACADEMY (NEBRASKA)

SEASON STATS



NOTING ALLEN

- Has 29 assists and just 6 turnovers this season
- Scored a season-high 14 points, hitting a season-best four three-pointers at Pitt on 2/12
- Scored 11 points, knocking down three three-pointers vs. Syracuse on 2/2
- Scored 13 points in 27 minutes off-the-bench at Miami on 12/29
- Appeared in 17 games, making 15 starts last season for the Pack
- Missed final eight games of the season because of an ankle injury
- Averaged 7.4 points and 2.5 rebounds per game
- Sat out 2019-20 season as a transfer from Nebraska
- Averaged 8.7 points per game as a sophomore for the Cornhuskers. Also averaged 2.0 assists and 1.3 steals per game. Ranked eighth in the Big Ten in steals per game
- Originally signed with NC State in fall of 2016, but was released from NLI after Kevin Keatts became head coach. After two years at Nebraska, Allen chose to comeback to his hometown and transfered to NC State
- Was top-100 prospect in Class of 2017

2021-22 GAME-BY-GAME STATS

Date	Opponent	ST	MIN	FG-FGA	Pct.	3FG-FGA	Pct.	FT-FTA	Pct.	O-D-T	PF	Α	TO	BLK	STL	PTS
11/9	Bucknell					DID	NOT PL	.AY								
11/13	Colgate		3	0-0	.000	0-0	.000	0-0	.000	0-0-0	0	0	0	0	0	0
11/16	vs. Central Connecti	icut	21	3-5	.600	2-3	.667	0-0	.000	0-0-0	2	2	0	0	1	8
11/17	vs. Oklahoma State		12	0-1	.000	0-1	.000	0-0	.000	0-0-0	0	0	0	0	0	0
11/21	Texas Southern		55	1-4	.250	0-2	.000	0-2	.000	0-5-5	0	2	0	1	2	2
11/27	Louisiana Tech					DID	NOT PL	.AY								
12/1	Nebraska		8	1-1	1.000	0-0	.000	3-4	.750	2-1-3	0	0	0	0	_1_	<u>5</u>
12/4	Louisville		17	0-4	.000	0-4	.000	0-0	.000	0-0-0	0	2	0	0	1	0
12/9	Bethune-Cookman		18	1-4	.250	1-2	.500	0-0	.000	0-5-5	0	0	1	0	0	3
12/12	vs. Purdue		9	0-2	.000	0-2	.000	0-0	.000	0-1-1	0	0	0	0	1	0
	vs. Richmond		3	0-0	.000	0-0	.000	0-0	.000	0-0-0	0	0	0	0	11	0
12/21	Wright State		4	0-1	.000	0-0	.000	0-0	.000	0-0-0	0	0	0	0	0	0
12/29	l at Miami		27	6-10	.600	1-4	.250	0-0	.000	0-7-7	3	3	1	0	1	13
1/1	Florida State	*	32	3-10	.300	3-6	.500	0-0	.000	1-1-2	2	3	1	0	1	9
1/4	at Virginia Tech	*	15	2-4	.500	1-2	.500	0-0	.000	0-0-0	0	3	0	0	0	5
1/8	Clemson	*	27	4-9	.444	2-4	.500	0-0	.000	1-2-3	3	1	0	0	11	10
1/12	at Louisville	*	21	4-10	.400	0-2	.000	0-0	.000	0-0-0	1	4	0	0	0	8
1/15	at Duke	*	19	2-5	.400	1-3	.333	0-0	.000	0-1-1	0	3	1	0	1	5
1/19	Virginia Tech	*	6	0-2	.000	0-2	.000	0-0	.000	0-0-0	0	0	0	0	0	0
1/22	Virginia		5	0-0	.000	0-0	.000	0-0	.000	0-0-0	0	2	0	0	0	0
1/26	at Notre Dame		6	0-1	.000	0-1	.000	0-0	.000	0-0-0	0	0	0	0	0	0
1/29	at North Carolina		18	2-5	.400	1-3	.333	2-2	1.000	0-1-1	2	0	1	1	2	7
2/2	Syracuse		17	4-9	.444	3-6	.500	0-0	.000	2-1-3	3	1	0	0	2	11
<u>2/5</u>	Notre Dame		13	0-5	.000	0-2	.000	0-0	.000	0-1-1	0	1	0_	00	0	0
2/9	Wake Forest		2	0-0	.000	0-0	.000	0-0	.000	0-0-0	0	0	0	0	0	0
2/12	at Pitt		29	4-9	.444	4-7	.571	2-2	1.000	1-0-1	3	1	0	0	11	14
2/15	at Georgia Tech		14	0-2	.000	0-1	.000	0-0	.000	2-2-4	0	1	1	0	1	0
2/23	Boston College		2	0-0	.000	0-0	.000	0-0	.000	0-0-0	0	0	0	0	0	0
2/26	North Carolina					DID	NOT PL	.AY								
3/2	at Wake Forest						NOT PL									
3/5	at Florida State					DID	NOT PL	.AY								

ALLEN'S SINGLE-GAME BESTS

HLLEN 5 SINULE-UHME	DEJIJ
POINTS	
Season14	at Pitt (2/12/22)
Career	
ACC17, vs. 5	
AUU11, VS. 3	oyracuse (c/s/c1)
DEDOUNDE	
REBOUNDS	M:: (10/00/01)
Season7, at	
Career 9, vs. Mir	
ACC7, at	Miami (12/29/21)
FG MADE	
Season	Miami (12/29/21)
Career	eighton (12/8/18)
ACC 6 (2x), last at	Miami (12/29/21)
FG ATTEMPTED	
Season10 (3x), last at Lo	nuisville (1/12/22)
Career12, a	
ACC10 (4x), last at Lo	
70010 (7x), last at Lt	Jul341116 (1/11/11)
3FG MADE	
Season4	a+ Di++ (1/11/11)
Career 5, a	L Purdue (2/9/19)
ACC4 (4x), last	at Pitt (2/12/22)
3FG ATTEMPTED	
Season7	, at Pitt (2/12/22)
Career 8, vs. 9	
ACC	Syracuse (2/9/21)
FT MADE	
FT MADE Season	ebraska (12/1/21)
Season3, vs. N	ebraska (12/1/21) Svracuse (2/9/21)
Season	Syracuse (2/9/21)
Season3, vs. N	Syracuse (2/9/21)
Season 3, vs. Nr Career 5, vs. Sr ACC 5, vs. Sr	Syracuse (2/9/21)
Season 3, vs. Nr Career 5, vs. Sr ACC 5, vs. Sr	Syracuse (2/9/21) Syracuse (2/9/21)
Season 3, vs. Nr. Career 5, vs. St. ACC 5, vs. St. FT ATTEMPTED 4, vs. Nr. Season 4, vs. Nr.	Gyracuse (2/9/21) Gyracuse (2/9/21) ebraska (12/1/21)
Season 3, vs. Nr Career 5, vs. S ACC 5, vs. S FT ATTEMPTED Season 4, vs. Nr Career 6, vs. S	Gyracuse (2/9/21) Gyracuse (2/9/21) ebraska (12/1/21) Gyracuse (2/9/21)
Season 3, vs. Nr. Career 5, vs. St. ACC 5, vs. St. FT ATTEMPTED 4, vs. Nr. Season 4, vs. Nr.	Gyracuse (2/9/21) Gyracuse (2/9/21) ebraska (12/1/21) Gyracuse (2/9/21)
Season 3, vs. Nr Career 5, vs. S ACC 5, vs. S FT ATTEMPTED Season 4, vs. Nr Career 6, vs. S ACC 6, vs. S	Gyracuse (2/9/21) Gyracuse (2/9/21) ebraska (12/1/21) Gyracuse (2/9/21)
Season 3, vs. Nr Career 5, vs. S ACC 5, vs. S FT ATTEMPTED Season 4, vs. Nr Career 6, vs. S ACC 6, vs. S	Gyracuse (2/9/21) Gyracuse (2/9/21) ebraska (12/1/21) Gyracuse (2/9/21) Gyracuse (2/9/21)
Season	Syracuse (2/9/21) Syracuse (2/9/21) ebraska (12/1/21) Syracuse (2/9/21) Syracuse (2/9/21)
Season	Syracuse (2/9/21) Syracuse (2/9/21) ebraska (12/1/21) Syracuse (2/9/21) Syracuse (2/9/21) suisville (1/12/22) n State (2/19/19)
Season	Syracuse (2/9/21) Syracuse (2/9/21) ebraska (12/1/21) Syracuse (2/9/21) Syracuse (2/9/21) suisville (1/12/22) n State (2/19/19)
Season	Syracuse (2/9/21) Syracuse (2/9/21) ebraska (12/1/21) Syracuse (2/9/21) Syracuse (2/9/21) suisville (1/12/22) n State (2/19/19)
Season	Syracuse (2/9/21) Syracuse (2/9/21) Ebraska (12/1/21) Syracuse (2/9/21) Syracuse (2/9/21) Syracuse (2/9/21) Duisville (1/12/22) In State (2/19/19) Duisville (1/12/22)
Season	byracuse (2/9/21) byracuse (2/9/21) ebraska (12/1/21) byracuse (2/9/21) byracuse (2/9/21) byracuse (2/9/21) buisville (1/12/22) byracuse (2/19/19) buisville (1/12/22)
Season	byracuse (2/9/21) byracuse (2/9/21) ebraska (12/1/21) byracuse (2/9/21) byracuse (2/9/21) cuisville (1/12/22) n State (2/19/19) puisville (1/12/22) byracuse (2/2/22) State (11/19/18)
Season	byracuse (2/9/21) byracuse (2/9/21) ebraska (12/1/21) byracuse (2/9/21) byracuse (2/9/21) cuisville (1/12/22) n State (2/19/19) puisville (1/12/22) byracuse (2/2/22) State (11/19/18)
Season	byracuse (2/9/21) byracuse (2/9/21) ebraska (12/1/21) byracuse (2/9/21) byracuse (2/9/21) cuisville (1/12/22) n State (2/19/19) puisville (1/12/22) byracuse (2/2/22) State (11/19/18)
Season	byracuse (2/9/21) byracuse (2/9/21) ebraska (12/1/21) byracuse (2/9/21) byracuse (2/9/21) cuisville (1/12/22) n State (2/19/19) puisville (1/12/22) byracuse (2/2/22) State (11/19/18)
Season	byracuse (2/9/21) byracuse (2/9/21) ebraska (12/1/21) byracuse (2/9/21) byracuse (2/9/21) cuisville (1/12/22) n State (2/19/19) nuisville (1/12/22) byracuse (2/2/22) State (11/19/18) n College (2/6/21)
Season	Syracuse (2/9/21) Syracuse (2/9/21) ebraska (12/1/21) Syracuse (2/9/21) Syracuse (2/9/21) Surisville (1/12/22) n State (2/19/19) suisville (1/12/22) Syracuse (2/2/22) State (11/19/18) c College (2/6/21)
Season	byracuse (2/9/21) byracuse (2/9/21) ebraska (12/1/21) byracuse (2/9/21) byracuse (2/9/21) byracuse (2/9/21) buisville (1/12/22) buisville (1/12/22) byracuse (2/2/22) State (11/19/18) college (2/6/21) college (2/6/21)
Season	byracuse (2/9/21) byracuse (2/9/21) ebraska (12/1/21) byracuse (2/9/21) byracuse (2/9/21) byracuse (2/9/21) buisville (1/12/22) buisville (1/12/22) byracuse (2/2/22) State (11/19/18) college (2/6/21) college (2/6/21)
Season	byracuse (2/9/21) byracuse (2/9/21) ebraska (12/1/21) byracuse (2/9/21) byracuse (2/9/21) byracuse (2/9/21) buisville (1/12/22) buisville (1/12/22) byracuse (2/2/22) State (11/19/18) college (2/6/21) college (2/6/21)
Season	byracuse (2/9/21) byracuse (2/9/21) ebraska (12/1/21) byracuse (2/9/21) byracuse (2/9/21) byracuse (2/9/21) buisville (1/12/22) n State (2/19/19) puisville (1/12/22) byracuse (2/2/22) d State (11/19/18) d College (2/6/21) c College (2/6/21)
Season	byracuse (2/9/21) byracuse (2/9/21) ebraska (12/1/21) byracuse (2/9/21) byracuse (2/9/21) byracuse (2/9/21) buisville (1/12/22) n State (2/19/19) buisville (1/12/22) byracuse (2/2/22) state (11/19/18) n College (2/6/21) college (2/6/21) da State (1/1/22)
Season	byracuse (2/9/21) byracuse (2/9/21) ebraska (12/1/21) byracuse (2/9/21) byracuse (2/9/21) byracuse (2/9/21) buisville (1/12/22) n State (2/19/19) buisville (1/12/22) byracuse (2/2/22) State (11/19/18) n College (2/6/21) college (2/6/21) da State (1/12/22) vestern (2/16/19)
Season	byracuse (2/9/21) byracuse (2/9/21) ebraska (12/1/21) byracuse (2/9/21) byracuse (2/9/21) byracuse (2/9/21) buisville (1/12/22) n State (2/19/19) buisville (1/12/22) byracuse (2/2/22) i State (11/19/18) n College (2/6/21) college (2/6/21) da State (1/1/22) vestern (2/16/19)

Games with 10+ points	19
Games with 20+ points	0
Games with 10+ rebounds	0
Games with 3+ assists	20
Games with 2+ steals	21
Games with 2+ blocks	1
Double-Doubles	0
Games led NCSU in points	3
Games led NCSU in rebounds	1
Games led NCSU in assists	5
Games led NCSU in steals	4
Games led NCSU in blocks	2

					4	ALLEN'S	CARE	ER STAT	5									
Year	GP-GS	Min	Avg	FG-FGA	Pct	3FG-FGA	Pct	FT-FTA	Pct	Off-Def	Tot-Avg	PF-F0	Α	TO	Blk	Stl	Pts	Avg
2017-18 (at Nebraska)	32-0	318	9.9	34-86	.395	17-48	.354	16-20	.800	5-26	31-1.Ō	8-0	17	50	0	7	101	3.2
2018-19 (at Nebraska)	29-25	874	30.1	96-220	.436	36-99	.364	25-29	.862	10-71	81-2.8	29-0	59	29	6	38	253	8.7
2020-21	17-15	450	26.5	43-118	.364	25-66	.379	15-19	.789	7-35	42-2.5	24-0	28	22	2	22	126	7.4
2021-22	26-6	370	14.2	37-103	.359	19-57	.333	7-10	.700	9-22	31-1.2	19-0	29	6	2	17	100	3.8
TOTALS	104-46	2012	19.3	210-527	.398	97-270	.359	63-78	.808	31-154	185-1.8	80-0	133	77	10	84	580	5.6



IO BREON PASS

GUARD • FRESHMAN • 6-0 • 175 LBS. REIDSVILLE, N.C. REIDSVILLE

SEASON STATS

 PPG
 RPG
 APG
 FG%
 3FG%
 FT%

 2.2
 1.4
 0.7
 33.3
 28.6
 85.7

NOTING PASS

- Played season-high 23 minutes, including a majority of the 40Ts, grabbed season-best 7 rebounds in win over Nebraska on 12/1.
- Made program-debut on 11/9 against Bucknell, finished with four points, one steal and one assist in in 11 minutes.
- One of the top dual-sport athletes in the class of 2021
- Had Power-5 offers to play college football and basketball
- Ranked as a four-star prospect by 247Sports ... No. 125 overall prospect and No. 6 prospect in the state of North Carolina by 247Sports
- Named 2021 North Carolina High School Athletic Association Male Athlete of the Year
- Finished his career in high school, owning 13 school and county records in basketball
- Finished with 2,219 career points which is a school and county record
- Had numerous football scholarship offers, including NC State, North Carolina, South Carolina, Tennessee, Texas A&M and Virginia Tech
- Finished high school career with 118 receptions for 2,194 yards and 48 touchdowns
- Won three consecutive state football championships
- Caught 35 passes for 758 yards and 11 touchdowns, earning HighSchoolOT All-State honors as a senior

2021-22 GAME-BY-GAME STATS

Date Opponent	ST MI	N FG-FG <i>P</i>	Pct.	3FG-FGA	Pct.	FT-FTA	Pct.	O-D-T	PF	Α	TO	BLK	STL	PTS
11/9 Bucknell	11	1-3	.333	0-2	.000	2-2	1.000	0-3-3	4	1	0	0	1	4
11/13 Colgate	8	0-0	.000	0-0	.000	0-0	.000	0-0-0	1	1	2	0	0	0
11/16 vs. Central Connection	cut 12	3-5	.600	1-1	1.000	0-0	.000	0-0-0	1	0	1	0	0	7
11/17 vs. Oklahoma State					[DID NOT PL	.AY							
11/21 Texas Southern	4	0-1	.000	0-1	.000	2-2	1.000	0-5-5	1	0	1	0	1	2
11/27 Louisiana Tech	5		.000	0-1	.000	0-0	.000	0-0-0	0	1	1	0	0	0
12/1 Nebraska	23	1-7	.143	0-4	.000	1-2	.500	0-7-7	1	1	0	1	1	3
12/4 Louisville	13	0-1	.000	0-1	.000	0-0	.000	0-2-2	0	0	1	0	0	0
12/9 Bethune-Cookman	8	1-4	.250	1-3	.333	0-0	.000	0-0-0	0	0	0	0	0	3
12/12 vs. Purdue					[DID NOT PL	.AY							
12/17 vs. Richmond	4	0-2	.000	0-1	.000	0-0	.000	0-0-0	0	0	1	0	0	0
12/21 Wright State	1	0-1	.000	0-1	.000	0-0	.000	0-0-0	0	0	0	0	0	0
12/29 at Miami	12	1-3	.333	1-2	.500	2-2	1.000	0-2-2	3	2	0	0	0	<u>5</u>
1/1 Florida State	9	2-4	.500	1-1	1.000	0-0	.000	1-3-4	1	1	1	0	0	<u>5</u>
1/4 at Virginia Tech					[DID NOT PL	.AY							
1/8 Clemson	2	0-0	.000	0-0	.000	0-0	.000	1-1-2	1	0	0	0	0	0
1/12 at Louisville					[DID NOT PL	.AY							
1/15 at Duke	11	2-4	.500	1-2	.500	0-0	.000	0-0-0	4	2	0	0	1	<u>5</u>
1/19 Virginia Tech	4	0-1	.000	0-1	.000	0-0	.000	0-1-1	0	0	1	0	0	0
1/22 Virginia	9	2-2	1.000	1-1	1.000	0-0	.000	0-1-1	2	1	0	0	0	5
1/26 at Notre Dame	10	0-1	.000	0-1	.000	0-0	.000	0-1-1	1	2	2	0	1	0
1/29 at North Carolina	11	. 0-2	.000	0-2	.000	2-2	1.000	0-0-0	0	0	0	0	0	2
2/2 Syracuse	11	1-2	.500	1-2	.500	0-0	.000	0-5-5	1	2	0	0	0	3
2/5 Notre Dame	3	0-0	.000	0-0	.000	0-0	.000	0-0-0	0	0	0	0	0	0
2/9 Wake Forest	1	0-0	.000	0-0	.000	0-0	.000	0-0-0	0	0	0	0	0	0
2/12 at Pitt					[<u>DID NOT PI</u>	.AY							
2/15 at Georgia Tech					[DID NOT PL	.AY							
2/23 Boston College	11	. 0-2	.000	0-0	.000	0-0	.000	2-1-3	2	1	0	0	0	0
2/26 North Carolina	16	1-1	1.000	0-0	.000	2-2	1.000	1-2-3	2	1	0	0	0	4
3/2 at Wake Forest	11	1-1	1.000	1-1	1.000	1-2	.500	0-1-1	1	0	0	0	0	4
3/5 at Florida State					[DID NOT PL	_AY							

PASS' SINGLE-GAME BESTS

ı	THOS SINGLE SHIFTE BESTS
I	POINTS
I	Season7, vs. Central Connecticut (11/16/21) ACC5 (4x), last vs. Virginia (1/22/22)
I	•
I	REBOUNDS Season7, vs. Nebraska (12/1/21)
I	ACC4, vs. Florida State (1/1/22)
I	FG MADE
I	Season
I	ACC2 (3x), last vs. Virginia (1/22/22)
I	FG ATTEMPTED
I	Season7, vs. Nebraska (12/1/21)
I	ACC4 (2x), last at Duke (1/15/22)
I	3FG MADE
I	Season
I	AGG (OX), last at wake Forest (O/L/LL)
I	3FG ATTEMPTED Season4, vs. Nebraska (12/1/21)
I	ACC
I	ET MADE
I	FT MADE Season
I	ACC2 (3x), last vs. North Carolina (2/26/22)
I	FT ATTEMPTED
I	Season2 (7x), last at Wake Forest (3/2/22)
I	ACC2 (4x), last at Wake Forest (3/2/22)
I	ASSISTS
I	Season2 (4x), last vs. Syracuse (2/2/22) ACC2 (4x), last vs. Syracuse (2/2/22)
I	
I	<u>STEALS</u> Season
I	ACC
I	
I	BLOCKS Season
	ACC
	MINUTES
I	Season23, vs. Nebraska (12/1/21)
J	ACC16, vs. North Carolina (2/26/22)

Games with 10+ points0
Games with 20+ points0
Games with 10+ rebounds0
Games with 3+ assists0
Games with 2+ steals0
Games with 2+ blocks0
Double-Doubles0
Games led NCSU in points0
Games led NCSU in rebounds0
Games led NCSU in assists1
Games led NCSU in steals0
Games led NCSU in blocks0

						PASS'	CAREE	R STATS	5									
Year	GP-GS	Min	Avg	FG-FGA	Pct	3FG-FGA	Pct	FT-FTA	Pct	Off-Def	Tot-Avg	PF-FO	Α	TO	Blk	Stl	Pts	Avg
2021-22	24-0	210	8.8	16-48	.333	8-28	.286	12-14	.857	5-29	34-1.4	26-0	16	11	1	5	52	2.2



JAYLON GIBSON

FORWARD • SOPHOMORE • 6-10 • 220 LBS. ZEBULON, N.C. GRACE CHRISTIAN SCHOOL

SEASON STATS

UL/IU	UII	UIN	IJ						
PPG		RPG		BPG		FG%	3FG%		FT%
2.5		2.6		0.5	/	52.5	-	/	53.3

NOTING GIBSON

- Made first career start vs. Syracuse on 2/2 and had a career-game. Had career-highs in points (14) and rebounds (6) while playing career-high (37) minutes
- Scored 10 points on 5-of-6 shooting at Wake Forest on 3/2
- Appeared in 17 games as a true freshman last season. Averaged 0.8 points and 0.9 rebounds per game.
- Ranked as one of top seniors in North Carolina in Class of 2020
- Played junior and senior seasons of high school at Grace Christian School in Cary
- Averaged 16 points and 11 rebounds as a senior to lead Eagles to 21-12 record
- Averaged 15.1 points, 8.5 rebounds and 2.7 blocks per game, while shooting 64 percent from the floor as a junior

2021-22 GAME-BY-GAME STATS


Date Opponent	ST	MIN	FG-FGA	Pct.	3FG-FGA	Pct.	FT-FTA	Pct.	O-D-T	PF	Α	TO	BLK	STL	PTS
11/9 Bucknell		14	0-1	.000	0-0	.000	0-0	.000	0-5-5	0	0	0	0	0	0
<u>11/13 Colgate</u>		15	2-3	.667	0-0	.000	0-0	.000	2-1-3	1	1	1	0	1	4
11/16 vs. Central Connection	cut	20	1-2	.500	0-0	.000	2-4	.500	2-3-5	3	0	0	0	0	4
11/17 vs. Oklahoma State		16	1-3	.333	0-0	.000	3-4	.750	3-1-4	2	0	1	2	0	<u>5</u>
11/21 Texas Southern		18	5-5	1.000	0-0	.000	0-0	.000	3-0-3	1	0	2	1	0	4
11/27 Louisiana Tech		12	1-3	.333	0-0	.000	0-2	.000	3-2-5	3	0	1	1	0	2
12/1 Nebraska		5	0-2	.000	0-0	.000	0-0	.000	0-0-0	0	0	1	0	0	0
12/4 Louisville		5	0-0	.000	0-0	.000	0-0	.000	1-0-1	1	0	0	0	0	0
12/9 Bethune-Cookman		5	0-2	.000	0-0	.000	0-0	.000	1-1-2	0	0	0	1	1	0
12/12 vs. Purdue		19	2-3	.667	0-0	.000	0-0	.000	5-0-5	3	1	0	0	1	4
12/17 vs. Richmond		9	1-1	1.000	0-0	.000	0-0	.000	0-0-0	1	1	0	0	1	2
12/21 Wright State		5	0-1	.000	0-0	.000	0-0	.000	1-0-1	0	1	0	0	0	0
<u>12/29 at Miami</u>						[ID NOT PL	AY							
1/1 Florida State		10	0-0	.000	0-0	.000	0-0	.000	0-5-5	2	0	1	0	0	0
1/4 at Virginia Tech						[ID NOT PL	.AY							
1/8 Clemson		10	0-0	.000	0-0	.000	0-0	.000	0-0-0	0	0	1	1	0	0
1/12 at Louisville						[ID NOT PL	.AY							
<u>1/15 at Duke</u>		13	5-5	1.000	0-0	.000	0-0	.000	5-0-5	1	0	0	1	0	4
1/19 Virginia Tech		9	2-2	1.000	0-0	.000	0-0	.000	1-0-1	1	0	0	0	0	4
1/22 Virginia		10	0-2	.000	0-0	.000	0-0	.000	0-1-1	0	0	0	0	0	0
1/26 at Notre Dame		4	0-1	.000	0-0	.000	0-0	.000	0-0-0	1	0	0	0	0	0
1/29 at North Carolina		15	0-2	.000	0-0	.000	0-0	.000	1-2-3	1	0	0	1	1	0
2/2 Syracuse	*	37	6-9	.667	0-0	.000	5-5	1.000	4-2-6	0	0	0	1	1	14
2/5 Notre Dame	*	18	0-1	.000	0-0	.000	0-0	.000	0-5-5	1	0	0	1	0	0
2/9 Wake Forest	*	30	1-4	.250	0-0	.000	0-0	.000	6-5-11	2	2	3	2	0	2
2/12 at Pitt	*	9	2-2	1.000	0-0	.000	0-0	.000	0-0-0	1	0	1	1	0	4
2/15 at Georgia Tech		15	0-1	.000	0-0	.000	0-0	.000	5-0-5	1	0	2	0	0	0
2/23 Boston College		7	0-1	.000	0-0	.000	0-0	.000	1-1-2	0	0	2	0	1	0
2/26 North Carolina		12	2-2	1.000	0-0	.000	0-0	.000	2-1-3	1	2	0	0	0	4
3/2 at Wake Forest		23	5-6	.833	0-0	.000	0-0	.000	0-3-3	5	0	0	0	1	10
3/5 at Florida State		28	1-1	1.000	0-0	.000	1-3	.333	5-3-8	3	1	1	0	0	3

GIBSON'S SINGLE-GAME BESTS

DIDUUN J	SINULE-UMME DESIS
POINTS	
	14, vs. Syracuse (2/2/22)
	14, vs. Syracuse (2/2/22)
ACC	14, vs. Syracuse (2/2/22)
REBOUNDS	
	11, vs. Wake Forest (2/9/22)
	11, vs. Wake Forest (2/9/22)
	11, vs. Wake Forest (2/9/22)
FO 144.DF	
FG MADE	
Caroor	6, vs. Syracuse (2/2/22)
ACC	6, vs. Syracuse (2/2/22)
FG ATTEMPTED	0 0 (0/0/00)
	9, vs. Syracuse (2/2/22) 9, vs. Syracuse (2/2/22)
AUU	3, vs. syracuse (c/c/cc)
3FG MADE	
Season	
ACC	
3FG ATTEMPTED	
Career	1, vs. Charleston Southern (11/26/20)
ACC	
FT MADE	
Career 3 (a	2x), last vs. Oklahoma State (11/17/21)
	2, vs. Syracuse (2/2/22)
FT ATTEMPTED	2x), last vs. Oklahoma State (11/17/21)
	4x), last vs. Oklahoma State (11/17/21)
	2, vs. Syracuse (2/2/22)
700	
<u>ASSISTS</u>	
Season2	(2x), last vs. North Carolina (2/26/22)
Career 2	(2x), last vs. North Carolina (2/26/22)
AUU2	(2x), last vs. North Carolina (2/26/22)
STEALS	
Season	1 (8x), last at Wake Forest (3/2/22)
Career	1 (9x), last at Wake Forest (3/2/22)
ACC	1 (4x), last at Wake Forest (3/2/22)
BLOCKS	
	2 (2x), last vs. Wake Forest (2/9/22)
Career	2 (2x), last vs. Wake Forest (2/9/22)
	2, vs. Wake Forest (2/9/22)
BATAILITEO	
MINUTES	27 vs. Evragues (n/n/nn)
Season	37, vs. Syracuse (2/2/22)
Season Career	37, vs. Syracuse (2/2/22) 37, vs. Syracuse (2/2/22) 37, vs. Syracuse (2/2/22)

Games with 10+ points	2
Games with 20+ points	0
Games with 10+ rebounds	1
Games with 3+ assists	0
Games with 2+ steals	0
Games with 2+ blocks	2
Double-Doubles	0
Games led NCSU in points	0
Games led NCSU in rebounds	2
Games led NCSU in assists	1
Games led NCSU in steals	0
Games led NCSU in blocks	5

	GIBSON'S CAREER STATS																	
Year	GP-GS	Min	Avg	FG-FGA	Pct	3FG-FGA	Pct	FT-FTA	Pct	Off-Def	Tot-Avg	PF-FO	Α	TO	Blk	Stl	Pts	Avg
2020-21	17-0	81	4.7	5-11	.455	0-1	.000	4-11	.364	6-9	15-0.9	7-0	0	6	2	1	14	0.8
2021-22	28-4	395	14.1	31-59	.525	0-0	.000	8-15	.533	42-32	74-2.6	35-1	9	17	13	8	70	2.5
TOTALS	45-4	476	10.6	36-70	.514	0-1	.000	12-26	.462	48-41	89-2.0	42-1	9	23	15	9	84	1.9



12 CHASE GRAHAM

GUARD • JUNIOR • 6-1 • 180 LBS. RALEIGH, N.C. ATHENS DRIVE

SEASON STATS



NOTING GRAHAM

- NC State is 24-2 in games that Graham has made an appearance in
- Put up five points in one minute in the Pack's win vs. Wake Forest on 3/6/20, including a steal that led to an easy lay-in.
- Played on varsity for two seasons at Athens Drive.
- Averaged 9.5 points per game as a senior to help lead the team to an 18-8 record and a berth in the North Carolina 4A Boys Basketball Championship.
- Named Student-Athlete of the Year in 2017-18.
- 2019 Raleigh Sports club Scholarship Recipient.

2021-22 GAME-BY-GAME STATS

Date Opponent ST	MIN	FG-FGA		3FG-FGA		FT-FTA		O-D-T	PF	Α	TO	BLK	STL	PTS
11/9 Bucknell	1	0-1	.000	0-1	.000	0-0	.000	0-0-0	0	0	0	0	0	0
11/13 Colgate						DID NOT PL	AY							
11/16 vs. Central Connecticut	0	0-0	.000	0-0	.000	0-0	.000	0-0-0	0	0	0	0	0	0
11/17 vs. Oklahoma State						DID NOT PL	AY							
11/21 Texas Southern					[DID NOT PL	AY							
11/27 Louisiana Tech					[DID NOT PL	AY							
12/1 Nebraska						DID NOT PL	AY							
12/4 Louisville						DID NOT PL	AY							
12/9 Bethune-Cookman	1	0-0	.000	0-0	.000	0-0	.000	0-0-0	0	0	0	0	1	0
12/12 vs. Purdue						DID NOT PL	AY							
12/17 vs. Richmond						DID NOT PL								
12/21 Wright State						DID NOT PL								
12/29 at Miami						DID NOT PL	AY							
1/1 Florida State						DID NOT PL	ΑY							
1/4 at Virginia Tech						DID NOT PL								
1/8 Clemson						DID NOT PL	AY							
1/12 at Louisville						DID NOT PL	AY							
<u>1/15</u> at Duke						DID NOT PL								
1/19 Virginia Tech						DID NOT PL								
1/22 Virginia	2	0-2	.000	0-2	.000	0-0	.000	0-0-0	0	0	0	0	0	0
1/26 at Notre Dame						OID NOT PL								
1/29 at North Carolina	1	0-0	.000	0-0	.000	0-0	.000	0-0-0	1	0	1_	0	0	0
2/2 Syracuse						DID NOT PL								
2/5 Notre Dame						DID NOT PL								
2/9 Wake Forest						DID NOT PL	AY							
<u>2/12</u> at Pitt						OID NOT PL	AY							
2/15 at Georgia Tech	1	0-0	.000	0-0	.000	0-0	.000	0-0-0	1	0	1	0	0	0
2/23 Boston College						DID NOT PL	AY							
2/26 North Carolina						DID NOT PL								
3/2 at Wake Forest	1	0-2	.000	0-1	.000	0-0	.000	0-0-0	0	0	0	0	0	0
3/5 at Florida State						DID NOT PL	AY							
						ODAII								

GRAHAM'S SINGLE-GAME BESTS

POINTS
Season
Career5, vs. Wake Forest (3/6/20
ACC
7.00
REBOUNDS
Season
Career 1, vs. The Citadel (12/22/19
ACC
FG MADE
Season
Career1 (2x), last at Wake Forest (2/20/21
ACC
FG ATTEMPTED
FB ATTEMPTED Season2, vs. Virginia (1/22/22
Career2 (5x), last vs. Virginia (1/22/22
ACC2 (3x), last vs. Virginia (1/22/22
AGGE (3X), IdSt VS. VII YIIIId (1/EE/EE
3FG MADE
Season
Career1 (4x), last at Wake Forest (2/20/21
ACC
7.00mmmmmm
3FG ATTEMPTED
Season2, vs. Virginia (1/22/22
Season2, vs. Virginia (1/22/22 Career2 (4x), last vs. Virginia (1/22/22
ACC2 (3x), last vs. Virginia (1/22/22
FT MADE
Season
Career2, vs. Charleston Southern (11/25/20
ACC
FT ATTEMPTED
Season
Career2, vs. Charleston Southern (11/25/20
ACC
ASSISTS
Season
Career
100

ACC.....

Season.

Career ... ACC...... BLOCKS Season .. Career ...

MINUTES

Season..... Career

MISCELLANEOUS CAREER STATS

.1, vs Bethune-Cookman (12/9/21)

...1 (3x), last vs Bethune-Cookman (12/9/21)1 (2x), vs. Wake Forest (3/6/20)

Games with 10+ points0
Games with 20+ points0
Games with 10+ rebounds0
Games with 3+ assists0
Games with 2+ steals0
Games with 2+ blocks0
Double-Doubles0
Games led NCSU in points0
Games led NCSU in rebounds0
Games led NCSU in assists0
Games led NCSU in steals0
Games led NCSU in blocks0

	GRAHAM'S CAREER STATS																	
Year	GP-GS	Min	Avg	FG-FGA	Pct	3FG-FGA	Pct	FT-FTA	Pct	Off-Def	Tot-Avg	PF-FO	Α	TO	Blk	Stl	Pts	Avg
2019-20	13-0	19	1.5	3-7	.429	2-5	.400	0-1	.000	0-1	1-0.1	1-0	0	2	0	2	8	0.6
2020-21	6-0	11	1.8	2-6	.333	2-5	.400	5-5	1.000	0-0	0-0.0	1-0	0	0	0	0	8	1.3
2021-22	7-0	7	1.0	0-5	.000	0-4	.000	0-0	.000	0-0	0-0.0	5-0	0	2	0	1	0_	0.0
TOTALS	26-0	37	1.4	5-18	.278	4-14	.308	2-3	.667	0-1	1-0.0	4-0	0	4	0	3	16	0.6



14 CASEY MORSELL

GUARD • JUNIOR • 6-3 • 200 LBS. FT. WASHINGTON, MD. ST. JOHN'S COLLEGE (VIRGINIA)

SEASON STATS

02/10	,,,,,	• • • • • • • • • • • • • • • • • • • •						
PPG		RPG	APG	FG%		3FG%		FT%
7.2	3	.5	0.8	35.6	2	36.2	S E	58.5

NOTING MORSELL

- Has 9 steals in last 4 games
- Has made multiple three-pointers in 13 of 29 games this season. In 53 career games at UVA, only had three games with multiple three-pointers made.
- Scored 10 points and added career-high eight rebounds at Notre Dame on 1/26
- Scored 12 points, shooting 5-of-7 from the field and added a then career-high tying seven rebounds in win over Virginia on 1/22
- Posted double figures for first time since returning from Dec. 1 ankle injury with 11 points and tied career-highs in steals (3) and three-pointers made (3) vs. Virginia Tech on 1/19
- Hit career-high tying 3 3-pointers in win over Louisiana Tech on 11/27.
- Scored career-high 22 points on 6-of-9 shooting in win over Colgate.
- Made program-debut on 11/9 against Bucknell and had 13 points, and a career-high tying six rebounds.
- Transfer from Virginia after playing freshman and sophomore seasons there
- Appeared in 23 games, making three starts at UVA last season. Averaged 4.4 points and 1.3 rebounds per game.
- As a true freshman, appeared in 30 games, making 13 starts. Averaged 4.0 points and 1.7 rebounds per game.
- Named the 2019 Gatorade Player of the Year and USA Today Player of the Year for Washington, D.C.

2021-22 GAME-BY-GAME STATS

Date Opponent	ST	MIN	FG-FGA	Pct.	3FG-FGA	Pct.	FT-FTA	Pct.	0-D-T	PF	Α	TO	BLK	STL	PTS
11/9 Bucknell	*	26	4-8	.500	1-4	.250	4-7	.571	3-3-6	0	0	3	0	1	13
11/13 Colgate	*	29	6-9	.667	2-4	.500	8-10	.800	1-3-4	1	0	0	0	1	22
11/16 vs. Central Connection	cut *	28	3-11	.273	2-4	.500	0-0	.000	0-3-3	2	3	0	1	0	8
11/17 vs. Oklahoma State	*	29	2-6	.333	1-3	.333	3-5	.600	2-5-7	4	2	3	0	0	8
11/21 Texas Southern	*	30	2-7	.286	0-3	.000	3-4	.750	0-5-5	3	0	0	0	1	7
11/27 Louisiana Tech	*	34	5-13	.385	3-6	.500	1-2	.500	2-1-3	1	1	0	0	2	14
12/1 Nebraska	*	32	5-11	.455	2-5	.400	2-3	.667	1-3-4	2	0	1	1	2	14
12/4 Louisville						[DID NOT PL	.AY							
12.8 Bethune-Cookman							DID NOT PL	.AY							
12/12 vs. Purdue		21	1-4	.250	1-2	.500	0-0	.000	1-4-5	4	0	2	0	0	3
12/17 vs. Richmond		18	0-5	.000	0-3	.000	0-2	.000	1-3-4	2	0	0	0	0	0
12/21 Wright State		17	1-5	.200	0-2	.000	4-4	1.000	2-2-4	1	1	1	0	0	6
12/29 at Miami		15	1-5	.200	1-2	.500	1-2	.500	0-0-0	1	0	0	0	0	4
1/1 Florida State		12	1-3	.333	0-1	.000	0-0	.000	1-0-1	0	1	0	0	0	2
1/4 at Virginia Tech		6	0-2	.000	0-1	.000	0-0	.000	1-12	1	2	0	0	0	0
1/8 Clemson		55	2-7	.286	2-4	.500	3-4	.750	2-2-4	3	2	1	0	2	9
1/12 at Louisville		12	0-2	.000	0-1	.00	0-0	.000	0-1-1	3	1	0	0	1	0
<u>1/15 at Duke</u>		11	1-4	.250	1-2	.500	0-0	.000	0-1-1	0	0	0	0	2	3
1/19 Virginia Tech		26	4-7	.571	3-4	.750	0-1	.000	1-3-4	1	0	0	0	3	11
1/22 Virginia	*	29	5-7	.714	2-3	.667	0-0	.000	2-5-7	0	0	1	0	2	12
1/26 at Notre Dame	*	21	3-4	.750	2-2	1.000	2-4	.500	3-5-8	5	0	0	0	1	10
1/29 at North Carolina	*	23	3-6	.500	1-1	1.000	0-0	.000	2-3-5	4	1	1	0	0	7
2/2 Syracuse	*	30	3-7	.429	3-6	.500	0-0	.000	0-1-1	4	2	1	0	1	9
2/5 Notre Dame	*	35	4-14	.286	3-8	.375	0-0	.000	1-2-3	1	0	0	0	1	11
2/9 Wake Forest	*	30	1-7	.143	0-4	.000	0-0	.000	0-3-3	1	1	1	0	0	2
2/12 at Pitt	*	25	3-8	.375	0-3	.000	0-0	.000	1-0-1	0	0	0	0	1	6
2/15 at Georgia Tech	*	23	3-7	.429	0-2	.000	0-0	.000	1-2-3	1	2	0	0	0	6
2/23 Boston College	*	32	2-5	.400	2-3	.667	0-0	.000	0-2-2	0	1	2	0	2	6
2/26 North Carolina	*	21	1-5	.200	0-3	.000	2-2	1.000	0-1-1	2	1	0	0	2	4
3/2 at Wake Forest	*	30	3-10	.300	2-4	.500	2-2	1.000	4-3-7	2	0	1	0	3	10
3/5 at Florida State	*	27	0-5	.000	0-4	.000	2-2	1.000	0-2-2	3	0	1	0	2	2

MORSELL'S SINGLE-GAME BESTS

MURSELL'S SINGLE-GAME BESTS
POINTS
Season22, vs. Colgate (11/13/2
Career22, vs. Colgate (11/13/2
ACC15, vs. Notre Dame (1/13/2
REBOUNDS
Season
Career
ACC8, at Notre Dame (1/26/2)
FG MADE
Season6, vs. Colgate (11/13/2
Career 7, vs. Arizona Štate (11/24/19
ACC6, vs. Notre Dame (1/13/2
FG ATTEMPTED
Season14, vs. Notre Dame (2/5/2)
Career14, vs. Notre Dame (2/5/2)
ACC14, vs. Notre Dame (2/5/2)
3FG MADE
Season3 (4x), last vs. Notre Dame (2/5/2)
Career3 (5x), last vs. Notre Dame (2/5/2
ACC3 (4x), last vs. Notre Dame (2/5/2
3FG ATTEMPTED
Season 8, vs. Notre Dame (2/5/2)
Career8, vs. Notre Dame (2/5/2)
ACC8, vs. Notre Dame (2/5/2)
FT MADE
Season
Career
ACC3, vs. Clemson (1/8/2)
FT ATTEMPTED
Season
Career
ACC4 (2x), last at Notre Dame (1/26/2
ACCICTO
ASSISTS Season3, vs. Central Connecticut (11/16/2
Career3 (2x), last vs. Central Connecticut (11/16/2
ACC2 (6x), last at Georgia Tech (2/15/2)
ACC c (OX), last at beurgia recii (c/13/ci
STEALS
Season3 (2x), last at Wake Forest (3/2/2
Career3 (3x), last at Wake Forest (3/2/2i
ACC3 (3x), last at Wake Forest (3/2/2i
Noo U (OA), last at wake I UIESt (J/E/EI
BLOCKS
Season
Career
ACC
(17), race vo. Wildill (0/1/L
MINUTES
Season35, vs. Notre Dame (2/5/2i
Carper 38 (2v) last vs Arizona State (11/24/19

MISCELLANEOUS CAREER STATS

Games with 10+ points	13
Games with 20+ points	1
Games with 10+ rebounds	0
Games with 3+ assists	2
Games with 2+ steals	14
Games with 2+ blocks	0
Double-Doubles	0
Games led NCSU in points	1
Games led NCSU in rebounds	32
Games led NCSU in assists	0
Games led NCSU in steals	7
Games led NCSU in blocks	1

	MORSELL'S CAREER STATS																	
Year	GP-GS	Min	Avg	FG-FGA	Pct	3FG-FGA	Pct	FT-FTA	Pct	Off-Def	Tot-Avg	PF-FO	Α	TO	Blk	Stl	Pts	Avg
2019-20 (at Virginia)	30-13	654	21.8	46-166	.277	15-85	.176	12-14	.857	8-43	51-1.7	49-0	55	26	5	18	119	4.0
2020-21 (at Virginia)	23-3	345	15.0	42-106	.396	10-38	.263	7-11	.636	6-25	31-1.3	24-0	14	13	6	8	101	4.4
2021-22	29-19	692	23.8	69-194	.356	34-94	.362	37-54	.685	32-70	102-3.5	51-1	22	19	2	30	209	7.2
TOTALS	82-35	1692	20.6	157-466	.337	59-217	.272	56-79	.709	46-138	184-2.2	124-1	58	58	13	56	429	5.2



15 MANNY BATES

FORWARD • JUNIOR • 6-11 • 230 LBS. FAYETTEVILLE, N.C. NORTHWOOD TEMPLE ACADEMY

SEASON STATS



NOTING BATES

- Left against Bucknell 57 seconds because of injury and did not return to the game. Was later declared out for the season because of a right shoulder dislocation.
- Through two seasons is on pace to become the program's all-time leader in blocked shots and have the best field goal percentage in program history
- Enters junior season with 147 career blocks which is fourth all-time on the program's career blocked shot chart
- Was named to the 2020-21 ACC All-Defensive Team after leading the conference in blocks.
- Has led the ACC in blocks as a freshman and sophomore. Aiming to be first ACC player since Duke's Shelden Williams (2004-06) to lead the ACC in blocked shots in three consecutive seasons.
- Only two ACC players (Wake Forest's Tim Duncan and Georgia Tech's Alvin Jones) have gotten to 100 career blocks faster than Bates (34 games) since the 1985-86 season.
- On pace to shatter program's career field goal percentage record. For his career, he is 64.7 percent field goal shooter (165-of-255). Current field goal percentage leader in program history is Kevin Thompson (1990-93) at 58.8 percent. Bates qualifies for the career field goal percentage chart once he makes 200 career field goals.
- Set single-season field goal percentage mark at NC State last season with 64.1% shooting.

2021-22 GAME-BY-GAME STATS

Date Opponent	ST	MIN	FG-FGA	Pct.	3FG-FGA	Pct.	FT-FTA	Pct.	O-D-T	PF	Α	TO	BLK	STL	PTS
11/9 Bucknell	*	1	0-0	.000	0-0	.000	0-0	.000	0-0-0	0	0	0	0	0	0

WILL MISS REST OF THE SEASON BECAUSE OF INJURY IN FIRST GAME

BATES' SINGLE-GAME BESTS

DHIEJ JINULE-UNME DEJIJ
POINTS
Season
Career20, at Saint Louis (12/17/20)
ACC17, at Syracuse (1/31/21)
DEDOUMDO
REBOUNDS
Season
ACC
A0017, at Jylacuse (1/01/L1)
FG MADE
Season
Career
ACC7 (2x), last at Syracuse (1/31/21)
FG ATTEMPTED
Season
Career
ACC
•
3FG MADE
Season
Career
ACC
3FG ATTEMPTED
Season
Career
ACC
FT MADE
Season
Career
ACC
-
<u>FT ATTEMPTED</u>
Season
ACC 5 (3x), last at Syracuse (1/31/21)
Acc J (JX), last at Jylacuse (1/J1/E1)
ASSISTS
Season
Career3 (2x), last at Virginia (2/24/21)
ACC3 (2x), last at Virginia (2/24/21)
STEALS
Season
Career
ACC
· ·,
<u>BLOCKS</u>
Season

MISCELLANEOUS CAREER STATS

Career

MINUTES


...8, at Saint Louis (12/17/20)

7, at North Carolina (1/23/21)

..38, at Syracuse (1/31/21)

Games with 10+ points	15
Games with 20+ points	1
Games with 10+ rebounds	3
Games with 3+ assists	2
Games with 2+ steals	3
Games with 2+ blocks	40
Double-Doubles	2
Games led NCSU in points	1
Games led NCSU in rebounds	13
Games led NCSU in assists	0
Games led NCSU in steals	1
Games led NCSU in blocks	42

	BATES' CAREER STATS																	
Year	GP-GS	Min	Avg	FG-FGA	Pct	3FG-FGA	Pct	FT-FTA	Pct	Off-Def	Tot-Avg	PF-F0	Α	TO	Blk	Stl	Pts	Avg
2019-20	29-26	536	18.5	65-99	.657	0-0	.000	18-37	.486	50-67	117-4.0	74-4	8	17	83	13	148	5.1
2020-21	24-23	656	27.3	100-156	.641	0-0	.000	35-51	.686	51-90	141-5.9	63-1	16	30	64	12	235	9.8
2021-22	1-1	1	1.0	0-0	.000	0-0	.000	0-0	.000	0-0	0-0.0	0-0	0	0	0	0	0	0.0
TOTALS	54-59	1191	22.1	165-255	.647	0-0	.000	53-88	.602	101-157	258-4.8	137-5	24	47	147	25	383	7.1



20 ALEX NUNNALLY

GUARD • FRESHMAN • 6-2 • 180 LBS. CARY, N.C. CARY ACADEMY

SEASON STATS

7

NOTING NUNNALLY

- Made program-debut on 11/9 against Bucknell
- Originally signed with Division III Juniata College out of high school
- Enrolled in NC State for Fall 2021 semester
- Four-year varsity player for head coach Lason Perkins at Cary Academy
- As a senior was team captain and averaged 15.1 points, 5.0 rebounds and 2.3 assists per game
- Hit 81 three-pointers to overtake Trey Murphy III (2021 NBA First Round Draft Selection) for most single-season three-pointers in program history

2021-22 GAME-BY-GAME STATS

Date Opponent ST	MIN	FG-FGA	Pct.	3FG-FGA	Pct.	FT-FTA	Pct.	0-D-T	PF	Α	TO	BLK	STL	PTS
11/9 Bucknell	1	0-0	.000	0-0	.000	0-0	.000	0-0-0	0	0	0	0	0	0_
11/13 Colgate					D	ID NOT PL	AY							
11/16 vs. Central Connecticut	0	0-0	.000	0-0	.000	0-0	.000	0-0-0	0	0	0	0	0	0_
11/17 vs. Oklahoma State					D	ID NOT PL	AY							
11/21 Texas Southern					D	ID NOT PL	AY							
11/27 Louisiana Tech					D	ID NOT PL	AY							
12/1 Nebraska					D	ID NOT PL	AY							
12/4 Louisville					D	ID NOT PL	AY							
12/9 Bethune-Cookman	1	0-0	.000	0-0	.000	0-0	.000	0-0-0	0	0	0	0	0	0_
12/12 vs. Purdue`					D	ID NOT PL	AY							
12/17 vs. Richmond					D	ID NOT PL	AY							
12/21 Wright State					D	ID NOT PL	AY							
12/29 at Miami					D	ID NOT PL	AY							
1/1 Florida State					D	ID NOT PL	AY							
1/4 at Virginia Tech					D	ID NOT PL	AY							
1/8 Clemson						ID NOT PL								
<u>1/12</u> at Louisville						ID NOT PL								
<u>1/15</u> at Duke					D	ID NOT PL	AY							
1/19 Virginia Tech						ID NOT PL								
1/22 Virginia	1	0-0	.000	0-0	.000	0-0	.000	0-0-0	0	0	0	0	0	0_
1/26 at Notre Dame						ID NOT PL								
<u>1/29</u> at North Carolina	1	0-0	.000	0-0	.000	0-0	.000	0-0-0	0	0	0	0	0	0_
2/2 Syracuse					D	ID NOT PL	AY							
2/5 Notre Dame						ID NOT PL								
2/9 Wake Forest						ID NOT PL								
<u>2/12</u> at Pitt						ID NOT PL								
2/15 at Georgia Tech	1	0-0	.000	0-0	.000	0-0	.000	0-0-0	0	0	0	0	0	0_
2/23 Boston College					D	ID NOT PL	AY							
2/26 North Carolina						ID NOT PL								
3/2 at Wake Forest					D	ID NOT PL	AY							
3/5 at Florida State					D	ID NOT PL	AY							
														-

NUNNALLY'S SINGLE-GAME BESTS

MOMMINED O CHICEL CHILL DECI-
POINTS Season
ACC
REBOUNDS Season
COA

Season.....ACC.....

FG MADE

FG ATTEMPTED Season.....ACC.

3FG MADE
Season

3FG ATTEMPTED
Season
ACC

FT MADE
0
5eason

ACC
FT ATTEMPTED

ACC
ASSISTS

Season ACC
STEALS

Season
ACC

DLUCKS
Season
ACC

	MATAULTEO
.	MINUTES
	Season
-	Season

Games with 10+ points0
Games with 20+ points0
Games with 10+ rebounds0
Games with 3+ assists0
Games with 2+ steals0
Games with 2+ blocks0
Double-Doubles0
Games led NCSU in points0
Games led NCSU in rebounds0
Games led NCSU in assists0
Games led NCSU in steals0
Games led NCSU in blocks0

NUNNALLY'S CAREER STATS																		
Year	GP-GS	Min	Avg	FG-FGA	Pct	3FG-FGA	Pct	FT-FTA	Pct	Off-Def	Tot-Avg	PF-FO	Α	TO	Blk	Stl	Pts	Avg
2021-22	6-0	5	0.8	0-0	.000	0-0	.000	0-0	.000	0-0	0-0.0	0-0	0	0	0	0	0	0.0



21 EBENEZER DOWUONA

FORWARD • SOPHOMORE • 6-11 • 225 LBS. ACCRA, GHANA
THE HERITAGE SCHOOL

SEASON STATS

UL	rivu	IN SIN	10					
F	PG	RPG		BPG	FG%		3FG%	FT%
4.1		4.1		1.8	55.7	<u> </u>	-	56.7

NOTING DOWUONA

- Ranks fifth in ACC in blocks with 1.8 per game average
- Tied career-highs in points (10) and rebounds (9) at Duke on 1/15 ... Nine offensive rebounds against the Blue Devils are tied for fourth-most in a single game in program history
- Had a career-high eight blocks and added eight rebounds, five offensive, in win over Nebraska on 12/1
- Had best game of career with career-high 10 points on 5-of-5 shooting and added 6 blocks in win over Louisiana Tech on 11/27
- Had career-high three steals vs. Oklahoma State on 11/17
- Made first career start against Colgate on 11/13. Scored career-high four points on 4-of-6 free throw shooting in win.
- Played in a career-best 25 minutes in season-opener and had career-highs in rebounds (9) and blocks (2). Had more rebounds in the season-opener against Bucknell than he did all of last year as a true freshman (8).
- Appeared in nine games as a true freshman last season. Averaged 0.6 points and 0.9 rebounds per game
- Ranked as a four-star recruit and the No. 20 center in the 2020 class by ESPN
- Played on varsity team at The Heritage School in Newnan, Ga., since eighth grade
- Older brother, Emmanuel spent three seasons at Purdue and is now a redshirt junior at Tennessee State.

2021-22 GAME-BY-GAME STATS

Date Opponent	ST	MIN	FG-FGA	Pct.	3FG-FGA	Pct.	FT-FTA	Pct.	0-D-T	PF	Α	TO	BLK	STL	PTS
11/9 Bucknell		25	1-4	.250	0-0	.000	0-0	.000	4-5-9	0	0	0	2	1	2
11/13 Colgate	*	25	0-0	.000	0-0	.000	4-6	.667	2-2-4	4	0	0	0	1	4
11/16 vs. Central Connection	cut *	20	1-1	1.000	0-0	.000	1-2	.500	1-3-4	0	0	1	1	0	3
11/17 vs. Oklahoma State	*	17	1-1	1.000	0-0	.000	0-0	.000	1-2-3	5	0	0	1	3	2
11/21 Texas Southern	*	22	0-3	.000	0-0	.000	1-2	.500	1-5-6	4	0	1	1	0	1
11/27 Louisiana Tech	*	27	5-5	1.000	0-0	.000	0-0	.000	0-1-1	4	0	0	6	1	10
12/1 Nebraska	*	46	2-2	1.000	0-0	.000	0-0	.000	5-3-8	3	0	0	8	2	4
12/4 Louisville	*	33	3-3	1.000	0-0	.000	1-2	.500	1-2-3	5	0	0	2	0	7
12/9 Bethune-Cookman	*	31	3-4	.750	0-0	.000	2-3	.667	5-3-8	2	0	1	4	0	8
12/12 vs. Purdue	*	21	0-3	.000	0-0	.000	0-0	.000	0-5-5	5	0	0	2	0	0
12/17 vs. Richmond	*	31	2-3	.667	0-0	.000	1-2	.500	4-4-8	3	0	0	3	0	5
12/21 Wright State	*	25	2-2	1.000	0-0	.000	0-0	.000	4-4-8	3	0	1	1	0	4
12/29 at Miami	*	17	0-2	.000	0-0	.000	4-4	1.000	0-3-3	1	0	0	2	0	4
1/1 Florida State	*	29	0-0	.000	0-0	.000	0-0	.000	1-2-3	5	0	0	2	0	0
1/4 at Virginia Tech	*	25	1-2	.500	0-0	.000	0-0	.000	1-1-2	5	0	3	3	0	2
1/8 Clemson	*	25	0-3	.000	0-0	.000	2-2	1.000	1-1-2	4	0	2	0	0	2
1/12 at Louisville	*	22	3-3	1.000	0-0	.000	0-0	.000	0-1-1	1	0	0	0	1	6
1/15 at Duke	*	27	5-11	.455	0-0	.000	0-2	.000	9-0-9	4	1	0	1	0	10
1/19 Virginia Tech	*	31	1-4	.250	0-0	.000	0-0	.000	3-2-5	0	1	0	0	1	2
1/22 Virginia	*	30	3-6	.500	0-0	.000	0-0	.000	2-3-5	4	0	1	1	0	6
1/26 at Notre Dame	*	28	3-5	.600	0-0	.000	0-0	.000	3-3-6	3	0	0	0	0	6
1/29 at North Carolina	*	15	1-2	.500	0-0	.000	1-2	.500	2-2-4	4	1	1	0	0	3
2/2 Syracuse							ID NOT PL	AY							
2/5 Notre Dame		17	0-0	.000	0-0	.000	2-4	.500	2-1-3	2	0	0	1	0	2
2/9 Wake Forest		10	3-3	1.000	0-0	.000	0-0	.000	0-0-0	1	0	0	0	1	<u>6</u>
2/12 at Pitt		31	1-3	.333	0-0	.000	3-3	1.000	0-5-5	5	0	1	3	0	<u>5</u>
2/15 at Georgia Tech	*	23	2-4	.500	0-0	.000	0-0	.000	0-5-5	2	0	0	3	1	4
2/23 Boston College	*	33	2-3	.667	0-0	.000	0-0	.000	5-2-7	4	2	1	5	0	4
2/26 North Carolina	*	24	1-1	1.000	0-0	.000	2-2	1.000	1-0-1	4	0	1	1	0	4
3/2 at Wake Forest	*	15	2-3	.667	0-0	.000	0-0	.000	2-0-2	5	1	0	0	0	4
3/5 at Florida State	*	12	1-2	.500	0-0	.000	0-0	.000	2-1-3	3	0	1	0	0	2

DOWUONA'S SINGLE-GAME BESTS

DUVVUUNA'S SINGLE-GAME BESIS
POINTS
Season
Career
ACC
,
REBOUNDS
Season
Career
ACC9 at Duke (1/15/22)
FORMARE
FG MADE
Season
ACC5. at Duke (1/15/22)
AUG
FG ATTEMPTED
Season
Career
ACC
,
3FG MADE
Season
Career
ACC
3FG ATTEMPTED
Season
Career
ACC
A00
FT MADE
Season
Career4 (2x), last at Miami (12/29/21)
ACC4, at Miami (12/29/21)
FT ATTEMPTED
Season
Career
ACC4 (2x), last vs. Notre Dame (2/5/22)
ASSISTS
Season2, vs. Boston College (2/23/22)
Career2, vs. Boston College (2/23/22)
ACC2. vs. Boston College (2/23/22)
STEALS
Season3, vs. Oklahoma State (11/17/21)
C (11/17/21)
Career3, vs. Oklahoma State (11/17/21)
ACC

MISCELLANEOUS CAREER STATS

.. 8, vs. Nebraska (12/1/21) .. 8, vs. Nebraska (12/1/21)

.5, vs. Boston College (2/23/22)

...46, vs. Nebraska (12/1/21)

......46, vs. Nebraska (12/1/21) ..33 (2x), last vs. Boston College (2/23/22)

Season.

Career

MINUTES

Career ...

Games with 10+ points	2
Games with 20+ points	0
Games with 10+ rebounds	0
Games with 3+ assists	0
Games with 2+ steals	2
Games with 2+ blocks	13
Double-Doubles	0
Games led NCSU in points	0
Games led NCSU in rebounds	1
Games led NCSU in assists	1
Games led NCSU in steals	3
Games led NCSU in blocks	

	DOWUONA'S CAREER STATS																	
Year	GP-GS	Min	Avg	FG-FGA	Pct	3FG-FGA	Pct	FT-FTA	Pct	Off-Def	Tot-Avg	PF-FO	Α	TO	Blk	Stl	Pts	Avg
2020-21	9-0	48	5.3	2-8	.250	0-0	.000	1-2	.500	2-6	8-0.9	8-0	0	1	2	0	5	0.6
2021-22	30-26	732	24.4	49-88	.557	0-0	.000	24-36	.667	62-62	124-4.1	95-7	6	15	53	12	122	4.1
TOTALS	39-26	780	20.0	51-96	.531	0-0	.000	25-38	.658	64-68	132-3.4	103-7	6	16	55	12	127	3.3

Game 32: Clemson



FORWARD • JUNIOR • 6-8 • 215 LBS. FAYETTEVILLE, N.C. TRINITY CHRISTIAN SCHOOL (PROVIDENCE)

SEASON STATS



NOTING GANTT

- Transfer from Providence after playing freshman and sophomore seasons there
- Appeared in 26 games, making seven starts at Providence last season. Averaged 4.0 points, 3.1 rebounds and 1.7 assists per game.
- Made 5 starts and played in 27 games as a true freshman at Providence. Averaged 2.6 points and 2.3 assists per game.
- Rated as a four-star recruit in Class of 2019
- Ranked as No. 62 overall recruit by 247sports and No. 66 overall recruit by ESPN.com
- Named valedictorian of his high scholl graduating class.

2021-22 GAME-BY-GAME STATS

11/9 Bucknell	Date	Opponent	ST	MIN	FG-FGA	Pct.	3FG-FGA	Pct.	FT-FTA Pc	t. O-D-T	PF	Α	TO	BLK	STL	PTS
11/16 vs. Central Connecticut	11/9	Bucknell							DID NOT PLAY							
11/17 vs. Oklahoma State	11/13	Colgate							DID NOT PLAY							
11/21 Texas Southern	11/16	vs. Central Connecti	cut						DID NOT PLAY							
11/27	11/17	vs. Oklahoma State							DID NOT PLAY							
12/1 Nebraska	11/21	Texas Southern							DID NOT PLAY							
12/4 Louisville	11/27	Louisiana Tech							DID NOT PLAY							
12/9 Bethune-Cookman 12/12 vs. Purdue DID NOT PLAY 12/17 vs. Richmond DID NOT PLAY 12/21 Wright State DID NOT PLAY 12/29 at Miami DID NOT PLAY 1/1 Florida State DID NOT PLAY 1/4 at Virginia Tech DID NOT PLAY 1/8 Clemson DID NOT PLAY 1/12 at Louisville DID NOT PLAY 1/13 tignia Tech DID NOT PLAY 1/14 at Notre Dame DID NOT PLAY 1/22 Virginia DID NOT PLAY 1/23 at North Carolina DID NOT PLAY 2/2 Syracuse DID NOT PLAY 2/5 Notre Dame DID NOT PLAY 2/5 Notre Dame DID NOT PLAY 2/12 at Pitt DID NOT PLAY 2/12 at Pitt DID NOT PLAY 2/15 at Georgia Tech DID NOT PLAY	12/1	Nebraska							DID NOT PLAY							
12/12 vs. Purdue	12/4	Louisville							DID NOT PLAY							
12/17 vs. Richmond DID NOT PLAY 12/21 Wright State DID NOT PLAY 12/29 at Miami DID NOT PLAY 1/1 Florida State DID NOT PLAY 1/4 at Virginia Tech DID NOT PLAY 1/8 Clemson DID NOT PLAY 1/12 at Louisville DID NOT PLAY 1/15 at Duke DID NOT PLAY 1/15 at Duke DID NOT PLAY 1/19 Virginia Tech DID NOT PLAY 1/22 Virginia DID NOT PLAY 1/23 at Norte Dame DID NOT PLAY 1/29 at North Carolina DID NOT PLAY 2/2 Syracuse DID NOT PLAY 2/5 Notre Dame DID NOT PLAY 2/5 Notre Dame DID NOT PLAY 2/9 Wake Forest DID NOT PLAY 2/12 at Pitt DID NOT PLAY 2/15 at Georgia Tech DID NOT PLAY									DID NOT PLAY							
12/21 Wright State									DID NOT PLAY							
12/29 at Miami DID NOT PLAY 1/1 Florida State DID NOT PLAY 1/4 at Virginia Tech DID NOT PLAY 1/8 Clemson DID NOT PLAY 1/12 at Louisville DID NOT PLAY 1/15 at Duke DID NOT PLAY 1/19 Virginia Tech DID NOT PLAY 1/22 Virginia DID NOT PLAY 1/26 at Notre Dame DID NOT PLAY 1/29 at North Carolina DID NOT PLAY 2/2 Syracuse DID NOT PLAY 2/5 Notre Dame DID NOT PLAY 2/9 Wake Forest DID NOT PLAY 2/12 at Pitt DID NOT PLAY 2/15 at Georgia Tech DID NOT PLAY 2/15 at Georgia Tech DID NOT PLAY	12/17	vs. Richmond														
1/1 Florida State DID NOT PLAY 1/4 at Virginia Tech DID NOT PLAY 1/8 Clemson DID NOT PLAY 1/12 at Louisville DID NOT PLAY 1/15 at Duke DID NOT PLAY 1/19 Virginia Tech DID NOT PLAY 1/22 Virginia DID NOT PLAY 1/26 at Notre Dame DID NOT PLAY 1/29 at North Carolina DID NOT PLAY 2/2 Syracuse DID NOT PLAY 2/5 Notre Dame DID NOT PLAY 2/9 Wake Forest DID NOT PLAY 2/12 at Pitt DID NOT PLAY 2/15 at Georgia Tech DID NOT PLAY	12/21	Wright State							DID NOT PLAY							
1/4 at Virginia Tech DID NOT PLAY 1/8 Clemson DID NOT PLAY 1/12 at Louisville DID NOT PLAY 1/15 at Duke DID NOT PLAY 1/19 Virginia Tech DID NOT PLAY 1/22 Virginia DID NOT PLAY 1/26 at Notre Dame DID NOT PLAY 1/29 at North Carolina DID NOT PLAY 2/2 Syracuse DID NOT PLAY 2/5 Notre Dame DID NOT PLAY 2/9 Wake Forest DID NOT PLAY 2/12 at Pitt DID NOT PLAY 2/15 at Georgia Tech DID NOT PLAY	12/29	at Miami							DID NOT PLAY							
1/8 Clemson DID NOT PLAY 1/12 at Louisville DID NOT PLAY 1/15 at Duke DID NOT PLAY 1/19 Virginia Tech DID NOT PLAY 1/22 Virginia DID NOT PLAY 1/26 at Notre Dame DID NOT PLAY 1/29 at North Carolina DID NOT PLAY 2/2 Syracuse DID NOT PLAY 2/5 Notre Dame DID NOT PLAY 2/9 Wake Forest DID NOT PLAY 2/12 at Pitt DID NOT PLAY 2/15 at Georgia Tech DID NOT PLAY																
1/12 at Louisville DID NOT PLAY 1/15 at Duke DID NOT PLAY 1/19 Virginia Tech DID NOT PLAY 1/22 Virginia DID NOT PLAY 1/26 at Notre Dame DID NOT PLAY 1/29 at North Carolina DID NOT PLAY 2/2 Syracuse DID NOT PLAY 2/5 Notre Dame DID NOT PLAY 2/9 Wake Forest DID NOT PLAY 2/12 at Pitt DID NOT PLAY 2/15 at Georgia Tech DID NOT PLAY																
1/15 at Duke DID NOT PLAY 1/19 Virginia Tech DID NOT PLAY 1/22 Virginia DID NOT PLAY 1/26 at Notre Dame DID NOT PLAY 1/29 at North Carolina DID NOT PLAY 2/2 Syracuse DID NOT PLAY 2/5 Notre Dame DID NOT PLAY 2/9 Wake Forest DID NOT PLAY 2/12 at Pitt DID NOT PLAY 2/15 at Georgia Tech DID NOT PLAY																
1/19 Virginia Tech DID NOT PLAY 1/22 Virginia DID NOT PLAY 1/26 at Notre Dame DID NOT PLAY 1/29 at North Carolina DID NOT PLAY 2/2 Syracuse DID NOT PLAY 2/5 Notre Dame DID NOT PLAY 2/9 Wake Forest DID NOT PLAY 2/12 at Pitt DID NOT PLAY 2/15 at Georgia Tech DID NOT PLAY																
1/22 Virginia DID NOT PLAY 1/26 at Notre Dame DID NOT PLAY 1/29 at North Carolina DID NOT PLAY 2/2 Syracuse DID NOT PLAY 2/5 Notre Dame DID NOT PLAY 2/9 Wake Forest DID NOT PLAY 2/12 at Pitt DID NOT PLAY 2/15 at Georgia Tech DID NOT PLAY	1/15	at Duke							DID NOT PLAY							
1/26 at Notre Dame DID NOT PLAY 1/29 at North Carolina DID NOT PLAY 2/2 Syracuse DID NOT PLAY 2/5 Notre Dame DID NOT PLAY 2/9 Wake Forest DID NOT PLAY 2/12 at Pitt DID NOT PLAY 2/15 at Georgia Tech DID NOT PLAY																
1/29 at North Carolina DID NOT PLAY 2/2 Syracuse DID NOT PLAY 2/5 Notre Dame DID NOT PLAY 2/9 Wake Forest DID NOT PLAY 2/12 at Pitt DID NOT PLAY 2/15 at Georgia Tech DID NOT PLAY																
2/2 Syracuse DID NOT PLAY 2/5 Notre Dame DID NOT PLAY 2/9 Wake Forest DID NOT PLAY 2/12 at Pitt DID NOT PLAY 2/15 at Georgia Tech DID NOT PLAY																
2/5 Notre Dame DID NOT PLAY 2/9 Wake Forest DID NOT PLAY 2/12 at Pitt DID NOT PLAY 2/15 at Georgia Tech DID NOT PLAY	_,															
2/9 Wake Forest DID NOT PLAY 2/12 at Pitt DID NOT PLAY 2/15 at Georgia Tech DID NOT PLAY																
2/12 at Pitt DID NOT PLAY 2/15 at Georgia Tech DID NOT PLAY																
2/15 at Georgia Tech DID NOT PLAY																
· · · · · · · · · · · · · · · · · · ·																
2/23 Boston College DTD NOT PLAY																
· ·		Boston College														
2/26 North Carolina DIO NOT PLAY																
3/2 at Wake Forest DID NOT PLAY	3/2	at Wake Forest							DID NOT PLAY							

GANTT'S SINGLE-GAME BESTS
POINTS Season 9 (3x), last vs. Creighton (1/2/21) Career 9, vs. Creighton (1/2/21)
REBOUNDS Season 9, vs. Seton Hall (2/15/20) Career 9, vs. Seton Hall (2/15/20) Conference 9, vs. Seton Hall (2/15/20)
F6 MADE Season
F6 ATTEMPTED Season 8, vs. DePaul (12/27/20) Career 8, vs. DePaul (12/27/20) Conference 8, vs. DePaul (12/27/20)

Career .. Conference

3FG MADE	
Season	
Career	2, vs. Creighton (1/2/21
Conformac	1 vo Craighton (1/2/21

3FG ATTEMPTED

Season	
Career	4, at Creighton (1/18/20)
Conference	4 at Creighton (1/18/20)

FT MADE

Season					
Career	5.	at	Seton	Hall	(1/22/20)
					(1/22/20)

FT ATTEMPTED

5eason					
Career	6,	at	Seton	Hall	(1/22/20)
Conference	B	at	Soton	Holl	(1/22/20)

ASSISTS

Season	
	5 (2x), last at Xavier (1/10/21)
	5 at Xavier (1/10/21

STEALS

Career	3 (3x), last at TCU (1/12/19)
Conference	

BLOCKS


JE05UII								
Career	2 ([2x],	last	at	Seton	Hall	(12/20)	/20
Conference	.21	[2x],	last	at	Seton	Hall	(12/20)	/20

MINUTES

Season						
Career	35,	at	Seton	Hall	(12/20	/20
Conformed	25	٥ŧ	Coton	Lall	(าว/วก	חפו

Games with 10+ points	0
Games with 20+ points	0
Games with 10+ rebounds	0
Games with 3+ assists	6
Games with 2+ steals	9
Games with 2+ blocks	2
Double-Doubles	0
Games led NCSU in points	0
Games led NCSU in rebounds	0
Games led NCSU in assists	0
Games led NCSU in steals	0
Games led NCSU in blocks	0

	GANTT'S CAREER STATS																	
Year	GP-GS	Min	Avg	FG-FGA	Pct	3FG-FGA	Pct	FT-FTA	Pct	Off-Def	Tot-Avg	PF-FO	Α	TO	Blk	Stl	Pts	Avg
2019-20 (at Providence)	27-5	335	12.4	25-58	.431	6-20	.300	13-19	.684	26-36	62-2.3	46-0	9	20	7	19	69	2.6
2020-21 (at Providence)	26-7	557	21.4	39-94	.315	8-35	.229	18-26	.692	21-60	81-3.1	57-2	43	26	8	16	104	4.0
<u>2021-22</u> Totals	53-12	892	16.8	64-152	.421	14-55	.255	31-45	.689	47-96	143-2.7	103-2	52	46	15	35	173	3.3



24 ERNEST ROSS

FORWARD • FRESHMAN • 6-9 • 190 LBS. ALACHUA, FLA. SANTA FE

SEASON STATS



- Team announced on 1/19 that Ross had a fractured right ankle and will miss the rest of the season
- Had played double-digit minutes in four of the last 6 games prior to season-ending injury
- Played season-high 18 minutes at Louisville on 1/12 and finished with four points, five rebounds and two blocks
- Played 15 minutes at Virginia Tech, recoring 4 points and 3 rebounds ... Had key offensive rebound and bucket with 40 seconds left in 68-63 win over the Hokies
- Made program-debut on 11/9 against Bucknell
- Consensus four-star recruit in Class of 2021
- Ranked as the No. 58 overall recruit in the nation by 247Sports No. 68 by ESPN and No. 87 by Rivals
- Averaged 17.9 points, 10.3 rebounds and 2.7 blocks per game as a senior
- Led Santa Fe high school to a 20-6 record and state runner-up finish in Florida High School Athletic Association Class 4A
- Scored 18 points and grabbed 15 rebounds in double overtime state championship game loss
- Named Player of The Year By the Florida Athletic Coaches Association

2021-22 GAME-BY-GAME STATS

Date Upponent	51	MTM	FG-FGA	Pct.	3FG-FGA	Pct.	FI-FIA	Pct.	U-D-1	PF	Α	IU	RLK	SIL	PIS
11/9 Bucknell		5	0-1	.000	0-0	.000	0-0	.000	1-0-1	1	0	1	0	1	0
11/13 Colgate							DID NOT PL	AY							
11/16 vs. Central Connec	ticut	6	0-3	.000	0-1	.000	0-0	.000	3-3-6	1	0	1	0	0	0
11/17 vs. Oklahoma State	9	7	0-2	.000	0-1	.000	0-0	.000	0-0-0	1	0	0	1	0	0
11/21 Texas Southern		1	0-0	.000	0-0	.000	0-0	.000	0-0-0	1	0	0	0	0	0
11/27 Louisiana Tech		1	0-0	.000	0-0	.000	0-0	.000	0-0-0	0	0	0	0	0	0
12/1 Nebraska		9	0-0	.000	0-0	.000	2-2	1.000	2-1-3	1	0	1	1	0	2
12/4 Louisville		2	0-0	.000	0-0	.000	0-0	.000	0-0-0	0	0	0	0	0	0
12/9 Bethune-Cookman		5	0-1	.000	0-1	.000	2-4	.500	1-0-1	1	0	0	0	0	2
12/12 vs. Purdue		4	1-1	1.000	0-0	.000	0-0	.000	0-0-0	2	0	1	0	0	2
12/17 vs. Richmond							DID NOT PL	AY							
12/21 Wright State		10	2-3	.667	0-1	.000	0-0	.000	2-2-4	0	0	0	1	0	4
12/29 at Miami		12	2-3	.667	0-0	.000	1-2	.500	0-0-0	1	0	0	1	1	<u>5</u>
1/1 Florida State							DID NOT PL	AY							
1/4 at Virginia Tech		15	2-2	1.000	0-0	.000	0-1	.000	1-2-3	1	0	0	0	0	4
1/8 Clemson		4	0-0	.000	0-0	.000	0-0	.000	0-0-0	1	0	0	0	0	0
1/12 at Louisville		18	2-3	.667	0-0	.00	0-1	.00	1-4-5	4	0	1	2	1	4

WILL MISS REST OF THE SEASON WITH RIGHT ANKLE FRACTURE

ROSS' SINGLE-GAME BESTS

POINTS	
Season	5, at Miami (12/29/21)
ACC	5, at Miami (12/29/21)
REBOUNDS	
	6, vs. Central Connecticut (11/16/21)
	5, vs. central connecticut (11/16/21)
Λυυ	, at Louisville (1/1L/LL)
FG MADE	
	2 (4x), last at Louisville (1/12/22)
ALL	2 (3x), last at Louisville (1/12/22)
CO ATTEMPTED	
FG ATTEMPTED	0 (11) 1 1 1 1 1 1 1 1 (2 /2 0 /0 0)
	3 (4x), last at Louisville (1/12/22)
ACC	3 (2x), last at Louisville (1/12/22)
3FG MADE	
Season	
ACC	
3FG ATTEMPTED	
	1 (4x), last vs. Wright State (12/21/21)
	1 (1/1), tast vs. wright state (12/12/17)
A00	
FT MADE	
	(2) I+ D-+b CI (12/0/21)
Season2	(2x), last vs. Bethune-Cookman (12/9/21)
Season2	(2x), last vs. Bethune-Cookman (12/9/21) 1, at Miami (12/29/21)
Season2 ACC2	
Season2 ACC2	1, at Miami (12/29/21)
Season	
Season	4, vs. Bethune-Cookman (12/29/21) 4, vs. Bethune-Cookman (12/9/21) 2, at Miami (12/29/21)
Season	4, vs. Bethune-Cookman (12/29/21) 4, vs. Bethune-Cookman (12/9/21) 2, at Miami (12/29/21)
Season	4, vs. Bethune-Cookman (12/9/21) 2, at Miami (12/29/21)
Season	
Season	4, vs. Bethune-Cookman (12/9/21) 2, at Miami (12/29/21)
Season	

Games with 10+ points0
Games with 20+ points0
Games with 10+ rebounds0
Games with 3+ assists0
Games with 2+ steals0
Games with 2+ blocks1
Double-Doubles0
Games led NCSU in points0
Games led NCSU in rebounds0
Games led NCSU in assists0
Games led NCSU in steals0
Games led NCSU in blocks1

	ROSS' CAREER STATS																	
Year	GP-GS	Min	Avg	FG-FGA	Pct	3FG-FGA	Pct	FT-FTA	Pct	Off-Def	Tot-Avg	PF-FO	Α	TO	Blk	Stl	Pts	Avg
2021-22	14-0	99	7.1	9-19	.474	0-4	.000	5-10	.500	11-12	23-1.6	15-0	0	5	6	3	23	1.6



2021-22 NC State Men's Basketball Combined Team Statistics All games

Page 1/1 as of Mar 05, 2022

Game Records

Record	Overall	Home	Away	Neutral
ALL GAMES	11-20	7-10	3-7	1-3
CONFERENCE	4-16	1-9	3-7	0-0
NON-CONFERENCE	7-4	6-1	0-0	1-3

Score by Periods

	Team	1st	2nd	ОТ	тот
l	NC State	1062	1170	40	2272
١	Opponents	1113	1190	46	2349

Team Box Score

NI -	Diaman				Total		3-Poi	nt	F-Thre	ow _		Reb	ounds									
NO.	Player	GP-GS	MIN	AVG	FG-FGA	FG%	3FG-3FGA	3FG%	FT-FTA	FT%	OFF	DEF	тот	AVG	PF	DQ	Α	то	BLK	STL	PTS	AVG
1	SEABRON, Dereon	31-31	1110:13	35.8	195-391	.499	11-41	.268	135-191	.707	82	167	249	8.0	46	0	96	77	2	43	536	17.3
0	SMITH, Terquavion	31-24	981:44	31.7	180-444	.405	96-253	.379	57-83	.687	28	100	128	4.1	66	1	63	52	15	42	513	16.5
4	HELLEMS, Jericole	31-31	1054:33	34.0	136-344	.395	70-179	.391	82-97	.845	28	110	138	4.5	107	5	43	58	17	33	424	13.7
14	MORSELL, Casey	29-19	691:36	23.8	69-194	.356	34-94	.362	37-54	.685	32	70	102	3.5	51	1	22	19	2	30	209	7.2
3	HAYES, Cam	31-13	667:21	21.5	80-239	.335	25-100	.250	38-49	.776	8	66	74	2.4	45	1	65	44	4	25	223	7.2
21	DOWUONA, Ebenezer	30-26	731:46	24.4	49-88	.557	0-0	.000	24-36	.667	62	62	124	4.1	95	7	6	15	53	12	122	4.1
5	ALLEN, Thomas	26-6	375:57	14.5	37-103	.359	19-57	.333	7-10	.700	9	22	31	1.2	19	0	29	6	2	17	100	3.8
11	GIBSON, Jaylon	28-4	395:20	14.1	31-59	.525	0-0	.000	8-15	.533	42	32	74	2.6	35	1	9	17	13	8	70	2.5
10	PASS, Breon	24-0	212:03	8.8	16-48	.333	8-28	.286	12-14	.857	5	29	34	1.4	26	0	16	11	1	5	52	2.2
24	ROSS, Ernest	14-0	100:16	7.2	9-19	.474	0-4	.000	5-10	.500	11	12	23	1.6	15	0	0	5	6	3	23	1.6
12	GRAHAM, Chase	7-0	07:32	1.1	0-5	.000	0-4	.000	0-0	.000	0	0	0	0.0	2	0	0	2	0	1	0	0.0
20	NUNNALLY, Alex	6-0	05:42	0.9	0-0	.000	0-0	.000	0-0	.000	0	0	0	0.0	0	0	0	0	0	0	0	0.0
15	BATES, Manny	1-1	00:57	1.0	0-0	.000	0-0	.000	0-0	.000	0	0	0	0.0	0	0	0	0	0	0	0	0.0
Tea	am										60	37	97					9				
Tot	tal	31	6335		802-1934	.415	263-760	.346	405-559	.725	367	707	1074	34.6	507	16	349	315	115	219	2272	73.3
Op	ponents	31	6335		862-1819	.474	228-629	.362	397-530	.749	322	837	1159	37.4	517	9	464	397	130	176	2349	75.8

Team Statistics

	NCSU	OPI
Scoring	2272	2349
Points per game	73.3	75.8
Scoring margin	-2.5	-
Field goals-att	802-1934	862-1819
Field goal pct	.415	.474
3 point fg-att	263-760	228-629
3-point FG pct	.346	.362
3-pt FG made per game	8.5	7.4
Free throws-att	405-559	397-530
Free throw pct	.725	.749
F-Throws made per game	13.1	12.8
Rebounds	1074	1159
Rebounds per game	34.6	37.4
Rebounding margin	-2.7	-
Assists	349	464
Assists per game	11.3	15.0
Turnovers	315	397
Turnovers per game	10.2	12.8
Turnover margin	+2.6	-
Assist/turnover ratio	1.1	1.2
Steals	219	176
Steals per game	7.1	5.7
Blocks	115	130
Blocks per game	3.7	4.2
Winning streak	0	
Home win streak	0	-
Attendance	207165	86437
Home games-Avg/Game	17-12186	10-8644
Neutral site-Avg/Game	-	4-625

Team Results

Date	Opponent		Score	Att.
11/09/2021	Bucknell	w	88-70	13131
11/13/2021	Colgate	W	77-74	11949
11/16/2021	vs Central Conn. St.	w	79-65	1000
11/17/2021	vs Oklahoma St.	L	68-74	1500
11/21/2021	Texas Southern	w	65-57	11806
11/27/2021	Louisiana Tech	w	90-81	10919
12/01/2021	Nebraska	Wot4	104-100	11562
12/04/2021	Louisville	L	68-73	13029
12/09/2021	Bethune-Cookman	w	65-48	5429
12/12/2021	vs Purdue	Lot	72-82	0
12/17/2021	vs Richmond	L	74-83	0
12/21/2021	Wright St.	L	70-84	11344
12/29/2021	at Miami (FL)	L	83-91	3014
01/01/2022	Florida St.	L	81-83	12529
01/04/2022	at Virginia Tech	W	68-63	5148
01/08/2022	Clemson	L	65-70	13425
01/12/2022	at Louisville	w	79-63	11973
01/15/2022	at Duke	L	73-88	9314
01/19/2022	Virginia Tech	L	59-62	13286
01/22/2022	Virginia	W	77-63	12811
01/26/2022	at Notre Dame	L	65-73	6881
01/29/2022	at North Carolina	L	80-100	21750
02/02/2022	Syracuse	L	82-89	12634
02/05/2022	Notre Dame	L	57-69	13690
02/09/2022	Wake Forest	L	51-69	11635
02/12/2022	at Pittsburgh	L	69-71	8027
02/15/2022	at Georgia Tech	W	76-61	4568
02/23/2022	Boston College	L	61-69	11282
02/26/2022	North Carolina	L	74-84	16704
03/02/2022	at Wake Forest	L	76-101	6917
03/05/2022	at Florida St.	L	76-89	8845





2021-22 NC State Men's Basketball Combined Team Statistics In Conference games

Page 1/1 as of Mar 05, 2022

Game Records

Record	Overall	Home	Away	Neutral
ALL GAMES	4-16	1-9	3-7	0-0
CONFERENCE	4-16	1-9	3-7	0-0
NON-CONFERENCE	0-0	0-0	0-0	0-0

Score by Periods				
Team	1st	2nd	ОТ	тот
NC State	682	738	0	1420
Opponents	737	794	0	1531

Team Box Score

Na	Player				Tota	l	3-Poir	nt	F-Thr	ow		Rebo	ounds	3								
NO.	Piayer	GP-GS	MIN	AVG	FG-FGA	FG%	3FG-3FGA	3FG%	FT-FTA	FT%	OFF	DEF	TOT	AVG	PF	DQ	Α	то	BLK	STL	PTS	AVG
0	SMITH, Terquavion	20-20	657:35	32.9	128-309	.414	73-182	.401	36-50	.720	22	67	89	4.5	46	1	41	35	12	31	365	18.3
1	SEABRON, Dereon	20-20	696:32	34.8	114-238	.479	8-23	.348	83-117	.709	43	91	134	6.7	28	0	61	46	2	21	319	16.0
4	HELLEMS, Jericole	20-20	676:59	33.8	88-225	.391	48-127	.378	45-50	.900	19	72	91	4.6	63	1	28	35	11	20	269	13.5
14	MORSELL, Casey	19-12	427:08	22.5	40-115	.348	22-58	.379	12-17	.706	19	38	57	3.0	31	1	15	9	0	23	114	6.0
3	HAYES, Cam	20-2	376:38	18.8	38-122	.311	13-53	.245	12-19	.632	4	38	42	2.1	25	0	33	33	1	15	101	5.1
5	ALLEN, Thomas	17-6	272:57	16.1	31-85	.365	16-47	.340	4-4	1.000	7	16	23	1.4	17	0	25	5	1	11	82	4.8
21	DOWUONA, Ebenezer	19-16	442:51	23.3	32-60	.533	0-0	.000	15-21	.714	35	28	63	3.3	62	5	6	11	24	4	79	4.2
11	GIBSON, Jaylon	17-4	256:48	15.1	21-36	.583	0-0	.000	3-5	.600	25	22	47	2.8	21	1	5	11	8	4	45	2.6
24	ROSS, Ernest	5-0	51:23	10.3	6-8	.750	0-0	.000	1-4	.250	2	6	8	1.6	7	0	0	1	3	2	13	2.6
10	PASS, Breon	15-0	133:19	8.9	10-24	.417	6-14	.429	7-8	.875	5	17	22	1.5	18	0	12	5	0	2	33	2.2
20	NUNNALLY, Alex	3-0	03:09	1.1	0-0	.000	0-0	.000	0-0	.000	0	0	0	0.0	0	0	0	0	0	0	0	0.0
12	GRAHAM, Chase	4-0	04:40	1.2	0-4	.000	0-3	.000	0-0	.000	0	0	0	0.0	2	0	0	2	0	0	0	0.0
Tea	m										40	25	65					7				
Tot	al	20	4000		508-1226	.414	186-507	.367	218-295	.739	221	420	641	32.1	320	9	226	200	62	133	1420	71.0
Op	ponents	20	4000		559-1128	.496	154-394	.391	259-343	.755	198	535	733	36.7	297	2	305	248	86	122	1531	76.6

Team Statistics

	NCSU	OPF
Scoring	1420	1531
Points per game	71.0	76.6
Scoring margin	-5.6	-
Field goals-att	508-1226	559-1128
Field goal pct	.414	.496
3 point fg-att	186-507	154-394
3-point FG pct	.367	.391
3-pt FG made per game	9.3	7.7
Free throws-att	218-295	259-343
Free throw pct	.739	.755
F-Throws made per game	10.9	13.0
Rebounds	641	733
Rebounds per game	32.1	36.7
Rebounding margin	-4.6	-
Assists	226	305
Assists per game	11.3	15.3
Turnovers	200	248
Turnovers per game	10.0	12.4
Turnover margin	+2.4	-
Assist/turnover ratio	1.1	1.2
Steals	133	122
Steals per game	6.7	6.1
Blocks	62	86
Blocks per game	3.1	4.3
Winning streak	0	-
Home win streak	0	-
Attendance	131025	86437
Home games-Avg/Game	10-13103	10-8644
Neutral site-Avg/Game	-	0-0

Team Results

Date	Opponent	Score	Att.	
12/04/2021	Louisville	L	68-73	13029
12/29/2021	at Miami (FL)	L	83-91	3014
01/01/2022	Florida St.	L	81-83	12529
01/04/2022	at Virginia Tech	W	68-63	5148
01/08/2022	Clemson	L	65-70	13425
01/12/2022	at Louisville	W	79-63	11973
01/15/2022	at Duke	L	73-88	9314
01/19/2022	Virginia Tech	L	59-62	13286
01/22/2022	Virginia	W	77-63	12811
01/26/2022	at Notre Dame	L	65-73	6881
01/29/2022	at North Carolina	L	80-100	21750
02/02/2022	Syracuse	L	82-89	12634
02/05/2022	Notre Dame	L	57-69	13690
02/09/2022	Wake Forest	L	51-69	11635
02/12/2022	at Pittsburgh	L	69-71	8027
02/15/2022	at Georgia Tech	W	76-61	4568
02/23/2022	Boston College	L	61-69	11282
02/26/2022	North Carolina	L	74-84	16704
03/02/2022	at Wake Forest	L	76-101	6917
03/05/2022	at Florida St.	L	76-89	8845



2021-22 NC STATE MEN'S BASKETBALL TV ROSTER



Terquavion Smith G · 6-4 · 160 · FR Greenville, NC



Dereon Seabron G · 6-7 · 180 · SO Norfolk, VA



Cam Hayes G · 6-3 · 180 · SO Greensboro, NC



Jericole Hellems F · 6-7 · 200 · SR St. Louis, MO



Thomas Allen
G · 6-1 · 175 · SR
Raleigh, NC



Breon Pass
G · 6-0 · 175 · FR
Reidsville, NC



Jaylon Gibson F · 6-10 · 220 · SO Zebulon, NC



Chase Graham G · 6-1 · 180 · JR Raleigh, NC



Casey Morsell
G · 6-3 · 200 · JR
Ft. Washington, MD



Manny Bates
F · 6-11 · 230 · JR
Fayetteville, NC



Alex Nunnally
G · 6-2 · 180 · FR
Cary, NC



Ebenezer Dowuona F · 6-11 · 225 · SO Accra, Ghana



Greg Gantt
F · 6-8 · 215 · JR
Fayetteville, NC



Ernest Ross F · 6-9 · 190 · FR Alachua, FL



Kevin Keatts Head Coach Fifth Season



James Johnson Assistant Coach Fifth Season



Roy Roberson Assistant Coach Fourth Season



Mike Summey Assistant Coach Second Season