# VIRGINIA TECH

2021-22 WOMEN'S BASKETBALL

#### **NO. 23 VIRGINIA TECH** 21-8. 13-5 ACC



CLEMSON TIGERS 10-20, 3-15 ACC

Head Coach: Kenny Brooks (James Madison, 1992) Record at VT: 122-67 (6th season) Career Record: 459-189 (20th season) Record vs. Opp at VT: 5-3 Head Coach: Amanda Butler Record at Clemson: 49-70 Career Record: 279-229

#### GAME 30 • VIRGINIA TECH vs. CLEMSON • MARCH 3, 2022 • 11 AM • GREENSBORO COLISEUM

**LIVE STATS** 

stats.hokiesports.com



#### **BROADCAST INFORMATION**

TV | REGIONAL SPORTS

Jenn Hildreth, PxP

LaChina Robinson, Color



RADIO | VT Sports Network

Evan Hughes, PxP

#### @ClemsonWBB

#### @HokiesWBB Key StoryLines

#### **THE SERIES**

- VT is 14-13 all-time against Clemson.
- VT is 0-3 against the Tigers in ACC Tournament play. The last time that the two clubs matched up in this competition was in 2019 when the Hokies fell 80-79 in an OT contest.
- VT beat Clemson 73-42 on Feb. 8 at Cassell Coliseum. In that game, Aisha Sheppard scored 23 points on 8-12 shooting and Azana Baines scored 20 points on 10-11 FG.

#### A WIN WOULD...

 Move the Hokies into the Quarterfinal Round of the ACC Tournament for the second consecutive season.

#### **MISCELLANEOUS PROGRAM NOTES**

- Elizabeth Kitley earned the ACC's
   Player of the Year, becoming the
   first VT woman to earn the honor.
   She is the fifth woman in ACC WBB
   history to win both Freshman of
   the Year and POY in a career. The
   others to accomplish the feat are;
   Dawn Staley (Virginia), Alana Beard
   (Duke), Crystal Langhorne and Alyssa
   Thomas (Maryland).
- Kitley was also honored with the Kay Yow Scholar Athlete of the Year Award recognizing the top upperclassman student-athlete.

- Aisha Sheppard became the program's all-time leading scorer on Feb. 20 after passing VT Hall of Famer Renee Dennis. She is now the only VT player to score over 1,800 points.
- Sheppard passed Louisville legend Asia Durr to become the conference's all-time leader in 3-point field goals earlier this season. She now has 391 for her career. Her 85 this season is two shy of her own school record of 87 in a single season that she set last year
- The Hokies have set numerous program records this season including; most ACC wins in a single season, most wins by 10+ in ACC play, most wins by 20+ in ACC play, most road wins in ACC play, and most victories over ranked opponents in a single season with four. The 102 points scored at Syracuse was the most in program history in an ACC contest, as was the 49-point margin in the game.
- Eleven of the Hokies' 13 ACC victories have come by double digits. The lone exceptions were a five-point victory over No. 23 UNC and a seven-point win over Miami.

#### VIRGINIA TECH'S PROJECTED STARTERS (THIS FIVE IS 11-5 WHEN STARTING THIS SEASON)

| Vii | rgini | a Tech Hokies    | Ht. | Yr. | Hometown            | PPG  | RPG  | Other   |
|-----|-------|------------------|-----|-----|---------------------|------|------|---|
| G   | 5     | Georgia Amoore   | 5-6 | So. | Victoria, Australia | 10.6 | 2.3  | Led ACC in 3FG% at .403   |
| G   | 2     | Aisha Sheppard   | 5-9 | Gr. | Alexandria, Va.     | 13.1 | 3.2  | ACC's all-time leader in 3FG (391)                                |
| G   | 22    | Cayla King       | 6-0 | Jr. | Greensboro, N.C.    | 7.5  | 3.1  | Second in ACC at .400 on 3FG                                      |
| G   | 15    | Azana Baines     | 6-1 | Jr. | Blackwood, N.J.     | 5.2  | 6.2  | Scored career-best 20 pts vs. Clemson                             |
| С   | 33    | Elizabeth Kitley | 6-6 | Jr. | Summerfield, N.C.   | 17.7 | 10.2 | ACC Player of the Year and Kay Yow<br>Scholar Athlete of the Year |

# 2021-22 SCHEDULE

GAME

| RECORD         | 21-8 |
|----------------|------|
| ACC            | 13-5 |
| NON-CONFERENCE | 8-3  |
| HOME           | 12-2 |
| AWAY           | 8-5  |
| NEUTRAL        | H    |

| Date           | Opponent              | TV       | TIME      |
|----------------|-----------------------|----------|-----------|
| N9             | Davidson              | ACCNX    | W, 76-57  |
| N11            | at George Washington  | ESPN+    | W, 75-38  |
| N14            | at George Mason       | ESPN+    | W, 81-52  |
| N17            | Coppin State          | ACCNX    | W, 85-32  |
| N20            | Campbell              | ACCNX    | W, 84-39  |
| N26            | Missouri State^       | FloHoops | L, 68-76  |
| N27            | UT-Martin^            | FloHoops | W, 54-49  |
| D1             | at Wisconsin          | BTN+     | W, 70-60  |
| D5             | No. 11 Tennessee      | ACCN     | L, 58-64  |
| D7             | at Liberty            | ESPN+    | L, 40-59  |
| D12            | Radford               | ACCNX    | W, 89-40  |
| D19            | at Florida State*     | ACCN     | W, 92-75  |
| D30            | No. 15 Duke*          | ACCN     | W, 77-55  |
| J2             | at Wake Forest*       | ACCN     | W, 66-53  |
| <del>J6</del>  | Virginia*             | ACCNX    | 7 PM      |
| J9             | at No. 19 UNC*        | ACCN     | L, 46-71  |
| J13            | at No. 16 Duke*       | ACCN     | W, 65-54  |
| <del>J16</del> | Clemson*              | ACCN     | 6 PM      |
| J18            | Virginia*             | ACCN     | W, 69-52  |
| J20            | Pitt*                 | ACCN     | W, 75-65  |
| J23            | at No. 4 NC State*    | ACCN     | L, 45-51  |
| J27            | at Virginia*          | ACCNX    | W, 71-42  |
| F3             | at No. 20 Notre Dame* | ACCN     | L, 55-68  |
| F6             | Boston College*       | RSN      | W, 85-62  |
| F8             | Clemson*              | ACCNX    | W, 73-42  |
| F10            | No. 11 Georgia Tech*  | RSN      | W, 73-63  |
| F13            | No. 23 UNC*           | ACCNX    | W, 66-61  |
| F17            | at Syracuse*          | ACCNX    | W, 102-53 |
| F20            | at No. 3 Louisville*  | ACCN     | L, 56-70  |
| F24            | Miami*                | RSN      | W, 70-63  |
| F27            | No. 3 NC State*       | ACCN     | L, 66-68  |
| M3             | Clemson/Syracuse#     | RSN      | 11 a.m.   |

All times Eastern

Denotes ACC contests\*

Denotes San Juan Shootout in Puerto Rico<sup>^</sup> Denotes ACC Tourney in Greensboro, NC #

# **FOLLOW THE HOKIES**









# **@HOKIESWBB**

#### **MEDIA CONTACT INFO**

#### Carter W. Brown

Associate Director, Creative Communications Phone: (804) 551-0457 Email: cart315@vt.edu

### **OUICK FACTS**

#### THE BASICS

University Name: Virginia Tech Location: Blacksburg, Va. Founded: 1872 Enrollment: 36,000+ President: Dr. Timothy Sands Director of Athletics: Whit Babcock Nickname: Hokies Mascot: Hokie Bird Colors: Chicago Maroon and Burnt Orange Affiliation: NCAA Division I Conference: Atlantic Coast

#### **FACILITY FACTS**

CASSELL COLISEUM Capacity: 8,925 Record in Arena: 445-209 (.676)

#### **TEAM INFORMATION**

2020-21 Record: 15-10
Home/Away/Neutral: 9-5/4-3/2-2
Conference Record: 8-8
Home/Away: 4-5/4-3
Conference Finish: 7th
Conference Tournament: Lost in quarterfinals
Starters Returning/Lost: 5/0
Letterwinners Returning/Lost: 8/4
Newcomers: 5

Total seasons: 46
First season: 1976/77
All-Time Record: 744-613
All-Time ACC Record: 92-188
All-Time ACC Tournament Record: 7-17
ACC Championship Game Appearances: 0
NCAA Tournament Appearances (Last): 10 (2021)
All-Time NCAA Record: 9-10



## **MEDIA INFORMATION**

#### **CREDENTIALS**

Outlets interested in obtaining credentials to cover Virginia Tech women's basketball home games must apply for credentials via email:

cart315@vt.edu

All credentials for Virginia Tech home games this season will be issued on a single-game basis, and media seating is limited.

#### **INTERVIEW POLICY**

Gamedays: Coach Kenny Brooks and requested student-athletes will be available to the media after the game and following a 10-minute cooling off period. For home games, interviews of Coach Brooks and players will be conducted in-person in the Cassell Coliseum media center.

Non-Gamedays: All coach and player interview requests need to be arranged through the Virginia Tech Creative Communications Office - contact Carter W. Brown (c: 804-551-0457; e: cart315@vt.edu). Players and coaches should not be contacted directly under any circumstances.



#### 2021-22 VIRGINIA TECH NUMERICAL ROSTER

| No. | Name             | CI.   | Pos. | Ht.  | Hometown                      | Previous School                          |
|-----|------------------|-------|------|------|-------------------------------|--|
| 2   | Aisha Sheppard   | Gr.   | G    | 5-10 | Alexandria, Va.               | St. John's                               |
| 3   | Chloe Brooks     | r-Jr. | G    | 5-9  | Harrisonburg,Va.              | Spotswood                                |
| 5   | Georgia Amoore   | So.   | G    | 5-6  | Ballarat, Victoria, Australia | Loretto College Ballarat (Ballarat Rush) |
| 11  | D'asia Gregg     | Sr.   | F    | 6-2  | Florence, S.C.                | Wilson (Georgia Tech/Gulf Coast State)   |
| 15  | Azana Baines     | Jr.   | G    | 6-1  | Blackwood, N.J.               | Gloucester Catholic (Duke)               |
| 21  | Shamarla King    | r-Fr. | G    | 6-0  | Hartford, Ct.                 | The Watkinson School                     |
| 22  | Cayla King       | Jr.   | G    | 6-0  | Greensboro, N.C.              | Northwest Guilford                       |
| 23  | Kayana Traylor   | Sr.   | G    | 5-10 | Martinsville, Ind.            | Martinsville (Purdue)                    |
| 24  | Emily Lytle      | Gr.   | G/F  | 5-11 | Memphis, Tenn.                | Evangelical Christian School (Liberty)   |
| 31  | Rochelle Norris  | r-So. | С    | 6-5  | Stafford, Va.                 | New Hope Academy (West Virginia)         |
| 33  | Elizabeth Kitley | Jr.   | С    | 6-6  | Summerfield, N.C.             | Northwest Guilford                       |
| 35  | Taylor Geiman    | Jr.   | G/F  | 6-0  | Hanover, Pa.                  | South Western                            |

#### COACHING & SUPPORT STAFF

Head Coach: Kenny Brooks (James Madison, 1992) Record at VT: 105-59 (6th Year)

Overall Record: 442-181 (20th Year)

Associate Head Coach: Shawn Poppie (6th Year) Assistant Coach: Lindsey Hicks (2nd Year) Assistant Coach: Camille Collier (1st Year) Director of Operations: Tim Clark (6th Year)

Player Personnel Specialist: Radvile Autukaite (4th Year) Video Coordinator: Chase Sanchez (1st Year)

Assistant Director of Operations: Kendyl Brooks (1st Year) **Assistant to the Head Coach:** Abby Daniels (6th Year) Strength & Conditioning: Greg Werner (6th Year)

Athletic Trainer: Erin Cash (6th Year)

#### PRONUNCIATION GUIDE

| AISHA Sheppard | Asia                   |
|----------------|------------------------|
| Georgia AMOORE | Aye-more               |
| D'ASIA Gregg   | Dee-asia               |
| AZANA Baines   | Uh-zohn-uh             |
| KAYANA Traylor | Vary on much Travellar |
| KATANA Haylor  | Kay-on-nuh Tray-lor    |
| Emily LYTLE    | Light-ul               |
| •              |                        |

| ROSTER BY CLASS |                  |                  |                             |  |  |
|-----------------|------------------|------------------|-----------------------------|--|--|
| Freshmen (1)    | Sophomores (2)   | Juniors (5)      | Seniors (4)                 |  |  |
| Shamarla King*  | Georgia Amoore   | Azana Baines     | D'asia Gregg                |  |  |
|                 | Rochelle Norris* | Chloe Brooks*    | Emily Lytle <sup>^</sup>    |  |  |
|                 |                  | Taylor Geiman    | Aisha Sheppard <sup>^</sup> |  |  |
|                 |                  | Cayla King       | Kayana Traylor              |  |  |
|                 |                  | Elizabeth Kitley |                             |  |  |
| * - Dodshirt    |                  |                  |                             |  |  |

^ = Graduate Student

#### COMPARING THE WINS AND LOSSES STATISTICALLY

391

Aisha Sheppard owns a program record 391 3-pointers. She now owns the ACC's record for 3FGs for a female student-athlete.

Sheppard's 387 3's are fourth amongst active players.

210

Elizabeth Kitley has made 203 FGs this season, a mark that is 15th in the nation and first in the conference. Her four ACC Player of the Week awards this season are the most in the conference. Kitley is the first woman since Alana Beard in 2001-02 to win four of the league's frst eight POW

1,824

VT graduate student Aisha Sheppard became the program's all-time leading scorer with 1,792 points in her illustrious career where she is the ACC's leader in 3FG. She has been an All-ACC performer and was Honorobale Mention All-America in 2021.

#### **IN VIRGINIA TECH'S WINS**

- In their 21 wins this season the Hokies have shot 47.0% from the field.
- VT is averaging 9.4 made 3's in their victories.
- The Hokies have assisted on better than 57.4% of their FGs.
- Their two top scorers, Elizabeth Kitley and Aisha Sheppard have averaged 33.3 ppg. They have combined to score 30+ 16 times and they have both been in double figures 15 times.
- Tech has had three or more double digit scorers in 19 of their 21 wins this season. At FSU, five players scored 10+.

#### **IN VIRGINIA TECH'S LOSSES**

- In their eight losses this season the Hokies have shot 35.5% from the field.
- VT is averaging 6.8 made 3's in their losses.
- The Hokies have assisted on 55.1% of their FGs.
- Their two top scorers, Elizabeth Kitley and Aisha Sheppard have averaged 24.1 ppg. They have combined to score 30+ three times and they have both been in double figures once (vs. NC State).
- In none of the eight losses, has Tech had more than two players score in double figures.

#### **NATIONAL POLLS**

#### **ASSOCIATED PRESS POLL**

| -           | ed: Feb. 28         |        |        |
|-------------|---------------------|--------|--------|
| Rank        | School              | Record | Points |
| 1           | South Carolina (30) | 27-1   | 750    |
| 2           | Stanford            | 25-3   | 719    |
| 3           | NC State            | 26-3   | 687    |
| 4           | Louisville          | 25-3   | 659    |
| 5           | Baylor              | 23-5   | 626    |
| 6           | LSU                 | 25-4   | 567    |
| 7           | UConn               | 22-5   | 555    |
| 8           | Iowa State          | 24-4   | 527    |
| 9           | Texas               | 21-6   | 510    |
| 10          | Michigan            | 22-5   | 492    |
| 11          | Maryland            | 21-7   | 460    |
| 12          | lowa                | 20-7   | 395    |
| 13          | Ohio State          | 22-5   | 329    |
| <u>T-14</u> | Indiana             | 19-7   | 327    |
| <u>T-14</u> | Arizona             | 20-6   | 327    |
| 16          | North Carolina      | 23-5   | 300    |
| 17          | BYU                 | 25-2   | 258    |
| 18          | Tennessee           | 22-7   | 245    |
| 19          | Oklahoma            | 22-6   | 244    |
| 20          | Notre Dame          | 21-7   | 224    |
| 21          | Virginia Tech       | 21-8   | 113    |
| 22          | FGCU                | 26-2   | 103    |
| 23          | Florida             | 20-9   | 89     |
| 24          | Georgia             | 20-8   | 51     |
| 25          | Georgia Tech        | 20-9   | 50     |

**Receiving Votes:** Princeton, UCF, Villanova, Oregon, Washington State, Dayton, Colorado, Kansas State, Ole Miss, Kansas, South Dakota State

#### **USA TODAY COACHES' POLL**

| Updat     | ed: March 1         |        |           |
|-----------|---------------------|--------|-----------|
| Rank      | School              | Record | Points    |
| 1         | South Carolina (31) | 27-1   | 799       |
| 2         | Stanford (1)        | 25-3   | 766       |
| 3         | NC State            | 26-3   | 734       |
| 4         | Louisville          | 26-3   | 708       |
| 5         | Baylor              | 24-5   | 659       |
| 6         | LSU                 | 25-4   | 603       |
| 7         | Iowa State          | 24-5   | 586       |
| 8         | UConn               | 22-5   | 570       |
| 9         | Michigan            | 22-5   | 565       |
| 10        | Texas               | 21-6   | 491       |
| 11        | Maryland            | 21-7   | 464       |
| 12        | Indiana             | 19-7   | 414       |
| 13        | Arizona             | 20-6   | 394       |
| 14        | BYU                 | 25-2   | 362       |
| <u>15</u> | Tennessee           | 22-7   | 331       |
| <u>16</u> | Ohio State          | 22-5   | 330       |
| <u>17</u> | North Carolina      | 23-5   | 261       |
| <u>18</u> | lowa                | 20-7   | 259       |
| 19        | Oklahoma            | 22-6   | 234       |
| 20        | Notre Dame          | 21-7   | 194       |
| 21        | Georgia             | 20-8   | 178       |
| 22        | FGCU                | 26-2   | 150       |
| 23        | UCF                 | 21-3   | 73        |
| 24        | Virginia Tech       | 21-8   | 64        |
| 25        | Georgia Tech        | 20-9   | <u>56</u> |

Receiving Votes: Florida, Drexel, Ole Miss, Liberty, Oregon, Princeton, Rhode Island, Dayton, Nebraska, South Dakota State, South Florida, Stony Brook, Washington State, Gonzaga, Colorado, South Dakota, Utah

Dropped Out: No. 21 Florida

#### TRACKING TECH

|                | AP | Coaches |
|----------------|----|---------|
| Preseason      | 24 | RV      |
| Nov. 15-16     | 25 | No Poll |
| Nov. 23-24     | 24 | RV      |
| Nov. 29-30     | RV | RV      |
| Dec. 6-7       | RV | RV      |
| Dec. 13-14     | NR | NR      |
| Dec. 20-21     | NR | NR      |
| Dec. 27-28     | NR | NR      |
| Jan. 3-4       | RV | RV      |
| Jan. 10-11     | RV | NR      |
| Jan. 17-18     | RV | RV      |
| Jan. 24-25     | RV | RV      |
| Jan. 31-Feb. 1 | RV | RV      |
| Feb. 7-8       | RV | RV      |
| Feb. 14-15     | 23 | 24      |
| Feb. 21-22     | 23 | RV      |
| Feb. 28-Mar. 1 | 21 | 24      |
|                |    |         |

#### MORE ON TECH IN THE NON-CONFERENCE

- Since his arrival in 2016, Coach Brooks has owned the non-conference portion of the schedule, accumulating a 74-15 record.
- He has reached the ACC season unbeaten in the non-conference four times at VT.
- VT is 12-6 against schools from the other Power Five conferences during his tenure, including an impressive 7-2 mark vs. the Big Ten, 4-2 vs. the SEC and a 1-2 record vs. the Big 12. He is yet to face a squad from the Pac 12.

#### **BROOKS LEADS A VETERAN GROUP**

 Virginia Tech's roster heads into the 2020-21 season with a combined 14,343 minutes of D1 action under its belt; Sheppard (3,349), Lytle (2,679), Traylor (2,431), Kitley (1,695), Cayla King (1,189), Baines (886), Amoore (787), Norris (607), Gregg (422), Geiman (251), Brooks (47).

#### **MORE ON SHEPPARD AND KITLEY**

- The Hokies could boast two All-Americans by March in guard Aisha Sheppard and center Elizabeth Kitley. Sheppard was an AP Honorable Mention selection in 2021. That duo is one of the best in the nation, combining for an ACC-high 35.9 points per game last season.
- They combined to score 30 or more in 20 of Tech's 25 games last season, helping the team go 14-6 in those situations. When they were held below 30, Tech was just 1-4. Their combined point total was between 21 and 54 points in every game.
- Kitley will once again be in the conversation for the Lisa Leslie Award, honoring the
  nation's top center, which she was a finalist for in 2021. During that season, Kitley
  averaged 18.2 points, 10.4 rebounds and shot better than 53% from the field. In fact, she
  was the only Power Five sophomore to average 18 and 10 and furthermore was one of six
  P5 athletes to score 455 points and pull down 259 rebounds.
- Sheppard led the ACC and was fifth nationally with 87 made 3's on the season, breaking her own VT single-season record. Already a 1,000-point scorer, Sheppard moved into sixth all-time at VT with 1,445 career points and stands 347 points away from breaking Hall of Famer Renee Dennis' (Class of 1987) record of 1,791 points.

#### **MULTIPLE 1,000-POINT SCORERS THIS YEAR**

- In addition to Aisha Sheppard and Emily Lytle who came into the season with 1,000 career points, Elizabeth Kitley (Radford game) and Kayana Traylor (Clemson game) have also reached the mark this season. It will be the first time in three seasons that the Hokies have put multiple 1,000-point scorers on the court at the same time.
- VT is one of six schools in D1 to feature four or more active athletes with 1,000 career points.

#### **BIG TEN/ACC CHALLENGE RENEWED**

- After a one-year hiatus, the Big Ten/ACC Challenge was renewed this season with a full slate of matchups.
- Tech defeated Wisconsin 70-60 for their sixth condecutive victory in the competition, helping the ACC secure another win in The Challenge.
- The Hokies are one of two programs across the leagues to boast a six-game streak in The Challenge (Florida State).
- Coach Brooks is 5-0 in the competition, owning wins over Nebraska, Illinois, Rutgers, Purdue and Wisconsin by an average margin of 19.0 points.

#### **SPECIALTY STATS ON CENTER ELIZABETH KITLEY**

- Tech is 17-6 when Kitley scores 20+
- Tech is 30-7 when Kitley records 10+ rebounds
- Tech is 27-6 when Kitley records a double-double
- Tech is 36-20 when Kitley shoots 10+ FGs
- Tech is 19-13 when Kitey shoots 5+ FTs

#### **SPECIALTY STATS ON GUARD AISHA SHEPPARD**

- Tech is 9-9 when Sheppard scores 20+
- Tech is 14-8 when Sheppard scores 5+ 3FG
- Tech is 16-13 when Sheppard shoots 15+ FGs
- Tech is 11-5 when Sheppard shoots 5+ FTs



#### **CONFERENCE STANDINGS**

|     | TEAM           | ACC  | PCT  | OVERALL |
|-----|----------------|------|------|---------|
| 1.  | NC State       | 17-1 | .944 | 26-3    |
| 2.  | Louisville     | 16-2 | .889 | 25-3    |
| 3.  | North Carolina | 13-5 | .722 | 23-5    |
|     | Notre Dame     | 13-5 | .722 | 21-7    |
|     | Virginia Tech  | 13-5 | .722 | 21-8    |
| 6.  | Georgia Tech   | 11-7 | .611 | 20-9    |
| 7.  | Boston College | 10-8 | .556 | 19-10   |
|     | Miami          | 10-8 | .556 | 17-11   |
|     | Florida State  | 10-8 | .556 | 16-12   |
| 10. | Duke           | 7-11 | .389 | 16-12   |
| 11. | Wake Forest    | 4-14 | .222 | 14-15   |
|     | Syracuse       | 4-14 | .222 | 11-17   |
| 13. | Clemson        | 3-15 | .167 | 9-20    |
| 14. | Pitt           | 2-16 | .111 | 11-18   |
|     | Virginia       | 2-16 | .111 | 5-21    |

#### PREDICTED ORDER OF FINISH

|     | TEAM (FIRST-PLACE VOTES) | POINTS |
|-----|--------------------------|--------|
| 1.  | NC State (50)            | 847    |
| 2.  | Louisville (7)           | 789    |
| 3.  | Georgia Tech             | 691    |
| 4.  | Virginia Tech            | 644    |
| 5.  | Florida State            | 607    |
| 6.  | Notre Dame               | 580    |
| 7.  | North Carolina           | 488    |
| 8.  | Duke                     | 464    |
| 9.  | Miami                    | 355    |
| 10. | Clemson                  | 324    |
| 11. | Boston College           | 297    |
| 12. | Wake Forest              | 250    |
| 13. | Syracuse                 | 227    |
| 14. | Pitt                     | 160    |
| 15. | Virginia                 | 117    |

#### PRESEASON ALL-ACC TEAM

#### Ten-member Team

Taylor Soule, Boston College Delicia Washington, Clemson Lorela Cubaj, Georgia Tech Lotta-Maj Lahtinen, Georgia Tech Hailey Van Lith, Louisville Jakia Brown-Turner, NC State Elissa Cunane, NC State Maddy Westbeld, Notre Dame Elizabeth Kitley, Virginia Tech Aisha Sheppard, Virginia Tech

#### PRESEASON ACC PLAYER OF THE YEAR

Elissa Cunane, NC State

#### **NEWCOMER WATCH LIST**

Payton Verhulst, Louisville Teonni Key, North Carolina Diamond Johnson, NC State Olivia Miles, Notre Dame Sonia Citron, Notre Dame





#### PROFICIENT AT THE LONG BALL

- VT owns a 208 game streak making a 3-point FG. The streak began on December 30, 2015 vs. Furman.
- The 208-game streak is the longest in program histroy since 3FG began in 1987.
- Tech's second-best streak was 87 straight contests (January 14, 1989 January 25, 1992).

#### **CURRENT ATHLETES IN THE VIRGINIA TECH RECORD BOOK**

Aisha Sheppard

- Ranks first in scoring with 1,824 points.
- Ranks seventh in FG made with 591.
- Ranks first in 3FG with 391.
- Ranks seventh in FT percentage at .818.
- Ranks first in GP with 155.
- Ranks second in minutes played with 4,230.

#### Elizabeth Kitley

- Ranks second in scoring average at 16.0 points per game.
- · Ranks eigth in FG made with 537.
- Ranks second in FG% at .540.
- Ranks seventh in rebounds with 773.
- Ranks second in rebounding average at 9.3.
- Ranks third in blocks with 182.

#### Cayla King

- Ranks third in assist to turnover ratio at 1.4.
- Ranks ninth in 3FG with 143.

#### VIRGINIA TECH PROGRAM NOTES

- The Hokies have won games in many different styles. Their 102 points scored at Syracuse are the most in an ACC game this season. They have also won in conference when scoring in the sixties (4-1), seventies (4-0), eighties (1-0) and nineties (1-0). Tech is 0-3 in ACC play when scoring 55 or less.
- VT played seven of its first 10 ACC games on the road this season.
- Aisha Sheppard's 155 games played is a program record.
- Elizabeth Kitley's 33 total double-doubles rank second in school history behind only Regan Magarity who tallied 55.
- The Hokies posted a 3.60 GPA in the fall semester, setting a program record.

#### **VIRGINIA TECH SEASON TRENDS**

- VT is 18-0 this season when three or more athletes score in double figures. Tech is 2-4 with two athletes scoring 10+ and 0-4 when only one Hokie reaches double figures.
- Tech is averaging 70.1 points per contest this season. On average the starters have scored 56.1 while the bench has provided better than 14.2 points per game.
- The Hokies have utilized four different starting lineups this season, the most common of which being Amoore, Sheppard, Cayla King, Baines and Kitley. That group is 11-5 when starting from the jump.
- The Hokies' five ACC wins by 20+ is a program record for a single season.

#### **HOW SPECIAL IS KITLEY?**

- Center Elizabeth Kitley averages 17+ points, 10 rebounds and 2.73 blocks while shooting 53% from the field.
- She is one of two P5 players to put up those numbers, the other being Kansas State's Ayoka Lee.
- Kitley's 10 20-point games leads the ACC as do her points, rebounds and block totals in ACC play. She is also the league leader in double-doubles with 10 and has earned the most Player of the Week crowns with four so far this season.

| VT ALL-TIME SCORING LEADERS | POINTS  | YEARS     |
|-----------------------------|---------|-----------|
| Aisha Sheppard              | 1,808   | 17-pres   |
| Renee Dennis                | 1,791   | 83-87     |
| Tere Williams               | 1,750   | 97-01     |
| Regan Magarity              | 1,651   | 14-19     |
| Ieva Kublina                | 1,647   | 00-04     |
| <b>VT COACHES MOST WINS</b> | WINS    | LOSSES    |
| Carol Alfano                | 278     | 262       |
| Bonnie Hendrickson          | 158     | 62        |
| Kenny Brooks                | 122     | 66        |
| Beth Dunkenberger           | 110     | 104       |
| Dennis Wolff                | 61      | 93        |
| Carolyn Owen                | 8       | 16        |
| John Wetzel                 | 7       | 9         |
| BROOKS' HOKIES              | 2021-22 | VT CAREER |
| When scoring 49 or less     | 0-3     | 0-6       |
| When scoring 50-59          | 1-3     | 5-21      |
| When scoring 60-69          | 4-2     | 26-25     |
| When scoring 70-79          | 9-0     | 46-13     |
| When scoring 80-89          | 5-0     | 31-2      |
| When scoring 90-99          | 1-0     | 12-0      |
| When scoring 100+           | 1-0     | 2-0       |
|                             |         |           |

#### **SCOORING NOTES ON THE HOKIES**

- In the ACC era, VT WBB has scored 90+ on 22 occasions, winning each time. Kenny Brooks has been the head coach for 15 of those games.
- Brooks has had at least one such game in each of his six seasons in Blacksburg, including four each during the 2017-18 and 2018-19 seasons.

#### **LISA LESLIE IS WATCHING**

- For the second conseuctive season, C Elizabeth Kitley is on the Lisa Leslie Award Watch List, which honors the nation's top center. In 2020-21 she played her way onto the list and was a finalist in March for the accolade.
- Now in her junior season, Kitley is a Top 10 finalist once again.

#### **TECH EARNS VALIDATION AFTER SENSATIONAL 2020-21 SEASON**

- For the first time since 1999, VT is ranked in the preseason AP Poll, coming in at No. 24.
- It is the first time that the Hokies have been ranked since January 23, 2017, which was Coach Brooks' first season in charge in Blacksburg.
- The Hokies not only earned the respect of the national media, but they were voted fourth in the preseason ACC Poll, representing the highest preseason predicted order of finish for the program since joining the conference in 2004. Tech has never earned the four seed at the ACC Tournament, although they did finish T-4 in 2019-20 when they set a program record with 11 ACC victories.

#### **DANCING AGAIN**

- Tech ended a 15-year drought with its 2021 NCAA Tournament appearance, the program's 10th overall.
- In a unique Tournament played in the greater San Antonio region, the Hokies, a seven seed matchup up with Marquette in the first round. The Hokies earned a 70-63 victory behind 23 points and eight rebounds from Elizabeth Kitley and timely 3-point shooting from Da'Ja Green who made her only two shots of the game. Tech led by 15 with 5:28 to play in the game but the Eagles made a furious rally to cut the lead to just three in the final minute before Tech put the game away from the free throw line.
- Tech was beaten 90-48 in the second round by defending NCAA Champs Baylor who shot 50% from the field and had a +30 advantage on the glass. In that game Georgia Amoore led the Hokies with 18 points on 4-for-9 shooting from beyond the arc.

#### KITLEY A DOUBLE-DOUBLE MACHINE

- After registering 13 her sophomore season, Kitley owns 14 already this season, a mark that is tops in the league.
- Her 33 career double-doubles are second most all-time at VT.

#### **CAYLA THE KING OF THE LONG BALL**

- Junior G Cayla King scored 60 3-pointers last season and upped her scoring average to 8.7 points per game.
- For her career, 144 of her 159 field goals have come from beyond the arc where she shoots better than 38%.
- After not registering a game of 10+ points in her freshman season, King eclipsed double figures nine times in 2020-21. In those games VT was 8-1, with the only loss coming at No. 2 NC State by two points.
- In 2021-22 she has registered 10+ in five games this season, all Hokie wins. Three of the five games came in the ACC season and in each of those contests the Hokies were wearing their gray uniforms.

#### **SHEPPARD'S CAREER SENIOR SEASON**

- Aisha Sheppard scored 20 or more points in nine contests last season, second-most in the conference behind only ACC Player of the Year Dana Evans. Like Evans, she scored in double figures in every regular season contest prior to playing the conference tournament in Greensboro.
- Her Honorable Mention All-America nod made her the first Hokie to earn the accolade since 1999 and just the fourth overall.

#### **GREGG MAKES AN IMPACT OFF THE BENCH**

- F D'asia Gregg suffered several DNP's (coaches decision) early in the 2020-21 season as she became acclimated with the Hokies' system on the court.
- Coach Brooks later praised Gregg, affectionately called D-Mo, for her patience and perseverance. She is frequently the loudest player on the bench, calling out plays, screens and cheering on her teammates.
- She began to play a greater role on the court in the middle of the season and ended up securing her first career double-double in the ACC Tournament victory over Miami with 13 points and 10 rebounds.
- VT is 7-2 when D-Moe plays 20+ minutes.
- VT is 9-1 when D-Moe grabs 5+ rebounds.

#### JUNIOR TAYLOR GEIMAN BACK ON THE FLOOR FOR BROOKS AND CO.

- Hanover, Pennsylvania native Taylor Geiman has played in just 19 career games, suffering season-ending knee injuries in both of her seasons in Blacksburg.
- Back healthy, the G/F is poised to make an impact once again on the court for the Hokies.
- Praised as a 'Swiss Army' knife by Coach Brooks, Geiman can play nearly any poistion on the floor.

#### EMILY LYTLE, A FAMILIAR FACE NOW IN MAROON AND ORANGE

- Graduate student Emily Lytle joined the Hokies in the summer of 2021 after a stellar career at nearby Liberty. While with the Flames, she faced the Hokies three times.
- In those contests, all VT victories, Lytle averaged 15.3 points and 3.6 rebounds.

#### **KITLEY ON NUMEROUS WATCH LISTS THIS SEASON**

- Center Elizabeth Kitley has been included in the following already this year; Preseason All-ACC, Lisa Leslie Award Watch List, ESPN Top 25, Wade Watch List, Wooden Award Top 50, Naisimith Trophy Women's Watch List, Naismith Defensive Player of the Year.
- She made the Wooden Award Late Season Top 20 Watch List on Janiary 31st.

#### **SHEPPARD ON THE WOODEN AWARD AS WELL**

 G Aisha Sheppard is also a Preseason All-ACC selection and was placed on the Wooden Award Top 50, making VT one of 12 schools and three in the ACC with multiple athletes on the list.

#### **SHEPPARD A SENIOR CLASS AWARD NOMINEE**

- The Senior CLASS Award announced their top 30 candidates on December 7, with Hokie guard Aisha Sheppard amongst that group.
- Virginia Tech is one of three schools to have a candidate on both the men's and women's side (F Justyn Mutts).



| <b>BROOKS BY SITUATION</b> | 2021-22 | AT VT |
|----------------------------|---------|-------|
| vs. ranked opp             | 4-5     | 7-29  |
| Day games                  | 7-4     | 56-37 |
| Night games (tip 5 p.m.)   | 14-4    | 65-29 |
| In November                | 6-1     | 34-4  |
| In December                | 4-2     | 30-6  |
| In January                 | 5-1     | 19-26 |
| In February                | 6-3     | 25-19 |
| In March                   | 0-0     | 15-10 |
| On Monday                  | 0-0     | 5-0   |
| On Tuesday                 | 3-1     | 11-2  |
| On Wednesday               | 2-0     | 11-3  |
| On Thursday                | 8-1     | 36-24 |
| On Friday                  | 0-1     | 12-4  |
| On Saturday                | 2-0     | 9-4   |
| On Sunday                  | 6-4     | 38-28 |
| White uniforms             | 7-0     | 63-18 |
| Maroon uniforms            | 2-2     | 23-22 |
| Orange uniforms            | 0-0     | 16-6  |
| Black uniforms             | 5-3     | 12-17 |
| Retro White uniforms       | 2-2     | 2-2   |
| Gray uniforms              | 5-0     | 5-0   |

## **CAREER RECORDS**

| Overall Record        | 459-189 |
|-----------------------|---------|
| Conference Games      | 241-109 |
| Non-Conference Games  | 218-80  |
| Conference Tournament | 30-14   |
| ACC Tournament        | 3-5     |
| NCAA Tournament       | 2-7     |
| WNIT                  | 20-7    |
| Overtime Games        | 19-12   |
|                       |         |

## **KENNY VS. THE ACC**

| School         | Record | Streak |
|----------------|--------|--------|
| Boston College | 5-0    | W5     |
| Clemson        | 5-3    | W3     |
| Duke           | 4-3    | W3     |
| Florida State  | 1-5    | W1     |
| Georgia Tech   | 3-3    | W1     |
| Louisville     | 0-7    | L7     |
| Miami          | 5-5    | W5     |
| NC State       | 1-9    | L3     |
| North Carolina | 7-3    | W1     |
| Notre Dame     | 1-6    | L3     |
| Pitt           | 6-1    | W6     |
| Syracuse       | 4-3    | W2     |
| Virginia       | 4-6    | W2     |
| Wake Forest    | 5-3    | W1     |
| Total          | 51-57  | L1     |

## **KENNY AT CASSELL**

| Year           | Record      | ACC          |  |  |
|----------------|-------------|--------------|--|--|
| 2016-17        | 14-6        | 2-6          |  |  |
| 2017-18        | 15-9        | 4-4          |  |  |
| 2018-19        | 13-5        | 3-5          |  |  |
| 2019-20        | 13-2        | 7-2          |  |  |
| 2020-21        | 9-5         | 4-5          |  |  |
| 2021-22        | 12-2        | 8-2          |  |  |
| Total          | 76-24       | 28-23        |  |  |
| Overall Record |             | 76-24 (.760) |  |  |
| Conference Ga  | mes         | 28-22 (.549) |  |  |
| Non-Conference | 48-1 (.979) |              |  |  |

# COACH BROOKS: CAREER BREAKDOWN

| Season  | School        | Overall |      | Confe   | erence | Finish | Postseason            | Final AP | RPI/NET |
|---------|---------------|---------|------|---------|--------|--------|-----------------------|----------|---------|
| 2002-03 | JMU           | 16-10   | .615 | 11-7    | .611   | 4th    | -                     | -        | 134     |
| 2003-04 | JMU           | 13-18   | .419 | 7-11    | .389   | 7th    | -                     | -        | 170     |
| 2004-05 | JMU           | 18-11   | .620 | 10-8    | .556   | 4th    | -                     | -        | 105     |
| 2005-06 | JMU           | 24-7    | .774 | 14-4    | .778   | 2nd    | WNIT First Round      | -        | 55      |
| 2006-07 | JMU           | 27-6    | .818 | 16-2    | .889   | 2nd    | NCAA First Round      | -        | 26      |
| 2007-08 | JMU           | 24-10   | .705 | 14-4    | .778   | 2nd    | WNIT Round of 16      | -        | 45      |
| 2008-09 | JMU           | 24-10   | .705 | 14-4    | .778   | 3rd    | WNIT Second Round     | -        | 57      |
| 2009-10 | JMU           | 26-7    | .787 | 13-5    | .722   | 2nd    | NCAA First Round      | -        | 44      |
| 2010-11 | JMU           | 26-8    | .764 | 16-2    | .889   | 1st    | NCAA First Round      | -        | 37      |
| 2011-12 | JMU           | 29-8    | .783 | 14-4    | .778   | 2nd    | WNIT Finals           | -        | 29      |
| 2012-13 | JMU           | 25-11   | .694 | 15-3    | .824   | 2nd    | WNIT Quarterfinals    | -        | 63      |
| 2013-14 | JMU           | 29-6    | .828 | 15-1    | .938   | 1st    | NCAA Second Round     | -        | 38      |
| 2014-15 | JMU           | 29-4    | .878 | 17-1    | .944   | 1st    | NCAA First Round      | -        | 31      |
| 2015-16 | JMU           | 27-6    | .818 | 17-1    | .944   | 1st    | NCAA First Round      | -        | 34      |
| Totals  | 14 Seasons    | 337-122 | .734 | 193-57  | .772   |        |                       |          |         |
|         |               |         |      |         |        |        |                       |          |         |
| 2016-17 | Virginia Tech | 20-14   | .588 | 4-12    | .250   | T11th  | WNIT Round of 16      | -        | 77      |
| 2017-18 | Virginia Tech | 23-14   | .621 | 6-10    | .375   | T9th   | WNIT Finals           | -        | 47      |
| 2018-19 | Virginia Tech | 22-12   | .647 | 6-10    | .375   | T10th  | WNIT Round of 16      | -        | 66      |
| 2019-20 | Virginia Tech | 21-9    | .700 | 11-7    | .611   | T4th   | *No postseason played | -        | 38      |
| 2020-21 | Virginia Tech | 15-10   | .600 | 8-8     | .500   | 7th    | NCAA Second Round     | -        | 33      |
| 2021-22 | Virginia Tech | 21-8    | .724 | 13-5    | .722   | T3rd   | -                     | -        | -       |
| Totals  | 6 Seasons     | 122-65  | .652 | 48-52   | .480   |        |                       |          |         |
|         |               |         |      |         |        |        |                       |          |         |
| Overall | 20 Seasons 4  | 459-189 | .708 | 241-109 | .688   |        |                       |          |         |
|         |               |         |      |         |        |        |                       |          |         |

# ► THE BROOKS FILE

| Born            |                | 12/20/1968       |
|-----------------|----------------|------------------|
| <u>Hometown</u> | Wayr           | esboro, Virginia |
| Wife            |                | Chrissy          |
| Children        | Kendyl, Chloe, | Gabby, Nicholas  |
| Education       |                | JMU, 1992        |
| Joined Tech St  | taff           | 3/28/2016        |
| Years as Colle  | ge Head Coach  | 25               |
| Years as Colle  | ge Coach       | 20               |
|                 |                |                  |

#### **Coaching Career**

| <u>1994-98</u> | Assistant Coach, VMI (men's) |
|----------------|------------------------------|
| 1998-02        | Assistant Coach, JMU         |
| 2002-03        | Interim Head Coach, JMU      |
| 2003-16        | Head Coach, JMU              |
| 2016-pr.       | Head Coach, Virginia Tech    |

## **► ACCOMPLISHMENTS**

#### Seven NCAA Tournaments

2007, 2010, 2011, 2014, 2015, 2016, 2021

**Five CAA Tournament Championships** 2010, 2011, 2014, 2015, 2016

**Four CAA Regular Season Titles** 2011, 2014, 2015, 2016

Four-time CAA Coach of the Year 2007, 2014, 2015, 2016

#### Six CAA Players of the Year

Meredith Alexis (07), Tamera Young (08), Dawn Evans (11), Kirby Burkholder (14), Precious Hall (15) & Jazmon Gwathmey (16)



#### **BIOGRAPHY IN BULLETS**

- Kenny Brooks was named the seventh head women's basketball coach in Virginia Tech women's basketball history on March 28, 2016 and concluded his fifth season at the helm of the Hokies' program in 2021. He won his 100th game as a Hokie at the 2021 ACC Tournament with a 72-64 victory over Miami.
- Since Brooks' arrival in Blacksburg, the Hokies have enjoyed five consecutive winning seasons, and made a return to the NCAA Tournament in 2021 after a 15-year absence.
- Tech's 2020-21 season was a special one in several regards, with the Hokies winning their First Round NCAA Tournament game against Marquette, the team securing the program's first win over an AP top four team, a program record six-game winning streak in ACC play, and for the first time, two student-athletes were honored as First Team All-ACC performers.
- The Hokies set numerous program records in 2019-20, most notably winning 11 ACC games for the first time and earning the five seed at the conference's tournament.
- To begin his tenure, Brooks and the Hokies reeled off 15 straight wins to open the 2016-17 season, Tech's strongest start to a season in 18 years. Behind that strong start, Tech climbed to as high as No. 15 in the AP Poll.
- Brooks has ushered in a new era of uptempo basketball at Virginia Tech, as his Hokies have reset the program scoring record twice and surpassed the mark for 3-pointers made.
- During his time in Blacksburg, brooks has recruited and developed All-ACC performer Taylor Emery, who set the single season scoring record in 2017-18 at 667 points. She also scored the most field goals in a single campaign with 236. She became the fastest player to 1,000 points (55 games) and was the first Hokie to earn first team All-ACC honors when she did so in 2019.
- Five Hokies have reached 1,000 points since Brooks joined Tech including All-ACC performers Emery, Regan Magarity, Aisha Sheppard and Elizabeth Kitley. Magarity graduated in 2019 with her name imprinted all throughout the record book, with over 1,600 points and an ACC record 1,299 rebounds.
- Brooks joined the Hokies after an impressive 14-seasons at his alma mater, James Madison. He compiled a record of 337-122 (.756) making him the winningest coach in JMU program history. He guided the Dukes to 11 consecutive postseason appearances that included six NCAA bids and five trips to the WNIT.
- Over an 11-year stretch (2005-16), Brooks' squads never won fewer than 24 games, averaging 26.3 wins per year. The Dukes won three consecutive CAA championships under Brooks' tutelage (2014-16) and captured a total of five conference titles.
- During those final three seasons in Harrisonburg, Brooks and the Dukes compiled an impressive 60-3 record in conference play.
- He was named CAA Coach of the Year for a fourth time in 2015-16, while his student-athletes also garnered CAA Player and Rookie of the Year

honors

- Under Brooks, JMU tallied six CAA Players of the Year, three Rookies
  of the Year and two Defensive Players of the Year. The Dukes also
  recorded 31 All-CAA selection, 11 Defensive Team and 10 All-Rookie
  Team selections during his tenure.
- The Waynesboro, Virginia native has coached four WNBA Draft picks; Tamera Young, Lauren Okafor anf Jazmon Gwathmey from JMU and Regan Magarity from Tech (2019).
- BA 1992 graduate of JMU, Brooks played for three seasons under legendary coach Lefty Driessel and made two NIT appearances while earning a degree in business management. He began his coaching career as a part-time assistant for the 1993-94 JMU men's squad that won the CAA Tournament and advanced to the NCAA Tournament.
- After four seasons as an assistant for the men's program at VMI (1994-98), he moved back to his alma mater as a men's assistant from 1998-2002. He was named interim women's head coach on Dec. 6, 2002 before taking over those duties on a full-time basis on March 21, 2003.

#### STATISTICALLY THE BEST

 Brooks has coached his team to leading the nation in a statistical category at both schools: JMU led D1 in rebound margin (+12.9) in 2008 and VT led D1 in free throw percentage in 2019 at 80%.

#### **DEFENDING CASSELL, KENNY'S FORTRESS**

- In his six seasons in Blacksburg, Coach Brooks has enjoyed a 76-24 (.760) record in home games played on Carilion Clinic Court at Cassell Coliseum.
- He owns 21 victories by 30+ points against non-conference foes at home and is 48-1 against them in all competitions.

#### **COMMONWEALTH COMPETITION**

- Brooks is 15-8 against the eight in-state foes that he has faced while at VT.
- This season the Hokies will face George Mason, Liberty and Virginia
- He is 4-0 against Radford, 3-0 vs. George Mason, 3-1 against Liberty, 2-0 vs. Richmond, 1-0 against Longwood and VCU, 4-6 vs. Virginia and 0-1 against JMU.
- Including games played at Cassell, Brooks is 74-28 (.717) in the state of Virginia as the head coach of the Hokies.

#### MR. MARCH

- Brooks' career record in the month of March is 70-33 (.690).
- In his 19 completed seasons of being a head coach his teams have won five or more games in March seven times, most recently in 2017-18 when the Hokies were runners up in the WNIT.

#### **CAREER GAMES STARTED**

|                              | Stroak | 21-22 | Career | ACC |
|------------------------------|--------|-------|--------|-----|
| Aisha Sheppard               | 94     | 29    | 105    | 61  |
| Chloe Brooks                 | 0      | 0     | 0      | 0   |
| Georgia Amoore               | 44     | 29    | 52     | 33  |
| D'Asia Gregg                 | 0      | 0     | 0      | 0   |
| Azana Baines <sup>1</sup>    | 10     | 16    | 36     | 26  |
| Shamarla King                | 0      | 0     | 0      | 0   |
| Cayla King                   | 22     | 28    | 51     | 32  |
| Kayana Traylor <sup>2</sup>  | 0      | 7     | 77     | 6   |
| Emily Lytle <sup>3</sup>     | 0      | 6     | 95     | 0   |
| Rochelle Norris <sup>4</sup> | 0      | 0     | 11     | 0   |
| Elizabeth Kitley             | 84     | 29    | 84     | 52  |
| <u>Taylor Geiman</u>         | 0      | 0     | 0      | 0   |

- <sup>1</sup> includes games played for Duke
- <sup>2</sup> includes games played for Purdue
- <sup>3</sup> includes games played for Liberty
- <sup>4</sup> includes games played for West Virginia



#### NON-CONFERENCE BREAKDOWN

| Team                 | NET | Result   |
|----------------------|-----|----------|
| Davidson             | 131 | W, 76-57 |
| at George Washington | 213 | W, 75-38 |
| at George Mason      | 246 | W, 81-52 |
| Coppin State         | 240 | W, 85-32 |
| Campbell             | 199 | W, 84-39 |
| vs. Missouri State*  | 40  | L, 68-76 |
| vs. UT-Martin*       | 204 | W, 54-49 |
| at Wisconsin         | 202 | W, 70-60 |
| Tennessee            | 17  | L, 58-64 |
| at Liberty           | 72  | L, 40-59 |
| Radford              | 340 | W, 89-40 |
|                      |     |          |

Tech played in San Juan, Puerto Rico for the second time in three years, this time at the San Juan Shootout.





#### THE LAST TIME IN VIRGINIA TECH WOMEN'S BASKETBALL HISTORY

|                         | SCORING                                       | ASSISTS               |                                   |  |  |  |  |
|-------------------------|---|-----------------------|-----------------------------------|--|--|--|--|
| Player scored 20 points | at Louisville (2/20/22), 21 -Elizabeth Kitley | Player had 10 assists | vs. Duke (2/27/20) - 10 Taja Cole |  |  |  |  |
| Player scored 25 points | vs. BC Eagles (2/6/22), 27 - Elizabeth Kitley | Player had 15 assists | NEVER                             |  |  |  |  |

Player scored 30 points at Florida State (12/19/21) - 34 Elizabeth Kitley Player scored 35 points vs. Clemson (3/7/19), 35 Taylor Emery

Player scored 40 points **NEVER** 

Player attempted 10+ 3FG

Two players scored 20 pts vs. Clemson (2/8/22) - 23 Sheppard/20 Baines

Three players scored 20 pts vs. ODU (12/3/02) at Florida State (12/19/21) Five in double figures Six in double figures vs. Delaware State (12/30/16) Seven or more in dbl figures vs. Wagner (11/10/17)

FIELD GOAL SHOOTING **BLOCKED SHOTS** Player made every shot from the field (minimum 7) Player had 5 blocks at Wake Forest (2/13/22) - 5 Elizabeth Kitley vs. George Washington (12/1/20) Elizabeth Kitley (7-for-7) Player had 6 or more blocks vs. Virginia (1/18/22) - 6 Elizabeth Kitley

**3-POINT SHOOTING DOUBLE-DOUBLES** Player made every shot from the field (minimum 4) Points and rebounds vs. Miami (2/24/22) - 18 & 12 Elizabeth Kitley vs. Duke (2/27/20) - 10 & 10 Taja Cole vs. Furman (12/30/15) Hannah Young (4-for-4) Points and assists Two players double-doubles vs. Radford (12/12/21) - 14 & 12 Azana Baines vs. UNC (2/13/22) - Georgia Amoore Player made 5 3FG 22 & 10 Elizabeth Kitley Player made 6 3FG at Clemson (2/25/21) - Aisha Sheppard vs. Witchita State (12/21/19) - Trinity Baptiste, Three players dbl-dbls vs. Tennessee (12/5/21) - Aisha Sheppard Player made 7 3FG Taja Cole and Lydia Rivers vs. Virginia (2/23/21) - Aisha Sheppard Player made 8 3FG

FREE THROW SHOOTING **TRIPLE DOUBLES** Player made every shot from the free throw line (minimum 10) Points and rebounds **NEVER NEVER** at North Carolina (2/9/20) Dara Mabrey (10-for-10) Points and assists

Player had 15 rebounds vs. BC Eagles (2/6/22), 15 - Elizabeth Kitley Player had 20 rebounds vs. Wake Forest (1/17/21) 21 - Elizabeth Kitley Two players with 10+ at Duke (1/13/22) - 16 Azana Baines, 12 Elizabeth Kitley

vs. Radford (12/12/21) - 11 Aisha Sheppard

Three players with 10+ vs. Georgia Southern (11/10/18)

#### 2021-2022 Virginia Tech Women's Basketball Overall Statistics (as of Feb 27, 2022)

Overall Record: 21-8 Conf: 13-5 Home: 12-2 Away: 8-5 Neutral: 1-1

|     |                   |       |      |       | FG       |      | 3РТ     | •    | FT      |      | Rebounds |     |      |      |     |    |     |     |     |     |      |       |
|-----|-------------------|-------|------|-------|----------|------|---------|------|---------|------|----------|-----|------|------|-----|----|-----|-----|-----|-----|------|-------|
| #   | Player            | GP-GS | MIN  | AVG   | FG-FGA   | FG%  | 3FG-FGA | 3FG% | FT-FTA  | FT%  | OFF      | DEF | тот  | AVG  | PF  | DQ | Α   | то  | BLK | STL | PTS  | AVG   |
| 33  | Kitley, Elizabeth | 29-29 | 950  | 32.8  | 210-390  | .538 | 1-6     | .167 | 92-127  | .724 | 78       | 217 | 295  | 10.2 | 60  | 1  | 45  | 59  | 76  | 17  | 513  | 17.7  |
| 02  | Sheppard, Aisha   | 29-29 | 879  | 30.3  | 124-319  | .389 | 85-219  | .388 | 46-52   | .885 | 11       | 83  | 94   | 3.2  | 51  | 1  | 75  | 72  | 4   | 23  | 379  | 13.1  |
| 05  | Amoore, Georgia   | 29-29 | 940  | 32.4  | 111-276  | .402 | 60-149  | .403 | 25-34   | .735 | 3        | 64  | 67   | 2.3  | 64  | 1  | 126 | 64  | 1   | 28  | 307  | 10.6  |
| 23  | Traylor, Kayana   | 29-8  | 762  | 26.3  | 89-204   | .436 | 27-83   | .325 | 81-101  | .802 | 12       | 58  | 70   | 2.4  | 52  | 0  | 52  | 39  | 0   | 16  | 286  | 9.9   |
| 22  | King, Cayla       | 28-28 | 805  | 28.8  | 66-168   | .393 | 58-145  | .400 | 17-20   | .850 | 20       | 67  | 87   | 3.1  | 61  | 2  | 43  | 24  | 5   | 21  | 207  | 7.4   |
| 15  | Baines, Azana     | 27-16 | 558  | 20.7  | 62-116   | .534 | 0-1     | .000 | 17-39   | .436 | 52       | 116 | 168  | 6.2  | 50  | 0  | 28  | 48  | 9   | 9   | 141  | 5.2   |
| 24  | Lytle, Emily      | 29-6  | 449  | 15.5  | 38-109   | .349 | 16-62   | .258 | 28-40   | .700 | 33       | 44  | 77   | 2.7  | 38  | 0  | 22  | 26  | 4   | 11  | 120  | 4.1   |
| 11  | Gregg, D'asia     | 28-0  | 363  | 13.0  | 22-58    | .379 | 3-18    | .167 | 22-26   | .846 | 22       | 75  | 97   | 3.5  | 36  | 0  | 17  | 23  | 5   | 5   | 69   | 2.5   |
| 35  | Geiman, Taylor    | 11-0  | 82   | 7.5   | 3-9      | .333 | 1-7     | .143 | 3-6     | .500 | 3        | 7   | 10   | 0.9  | 4   | 0  | 5   | 2   | 3   | 3   | 10   | 0.9   |
| 21  | King, Shamarla    | 4-0   | 12   | 3.0   | 0-1      | .000 | 0-1     | .000 | 0-0     | .000 | 0        | 3   | 3    | 0.8  | 0   | 0  | 0   | 1   | 1   | 0   | 0    | 0.0   |
| Tot | al                | 29    | 5800 | 200.0 | 725-1650 | .439 | 251-691 | .363 | 331-445 | .744 | 277      | 799 | 1076 | 37.1 | 416 | 5  | 413 | 369 | 108 | 133 | 2032 | 70.07 |
| Opp | onents            |       | 5800 | 200.0 | 610-1702 | .358 | 148-463 | .320 | 266-363 | .733 | 310      | 678 | 988  | 34.1 | 505 | 13 | 283 | 398 | 82  | 172 | 1634 | 56.34 |

| Team Statistics       | Hokies   | OPP      |
|-----------------------|----------|----------|
| SCORING               | 2032     | 1634     |
| Points Per Game       | 70.1     | 56.3     |
| Scoring Margin        | 13.8     | -        |
| FIELD GOALS-ATT       | 725-1650 | 610-1702 |
| Field Goal Pct        | .439     | .358     |
| 3 POINT FG-ATT        | 251-691  | 148-463  |
| 3PT FG Pct            | .363     | .320     |
| 3PT Made Per Game     | 8.7      | 5.1      |
| FREE THROWS-ATT       | 331-445  | 266-363  |
| FT Pct                | .744     | .733     |
| FT Made Per Game      | 11.4     | 9.2      |
| REBOUNDS              | 1076     | 988      |
| Rebounds Per Game     | 37.1     | 34.1     |
| Rebounds Margin       | 3.0      | -        |
| ASSISTS               | 413      | 283      |
| Assists Per Game      | 14.2     | 9.8      |
| TURNOVERS             | 369      | 398      |
| Turnovers Per Game    | 12.7     | 13.7     |
| Turnovers Margin      | 1.0      | -        |
| Assist/Turnover Ratio | 1.1      | 0.7      |
| STEALS                | 133      | 172      |
| Steals Per Game       | 4.6      | 5.9      |
| BLOCKS                | 108      | 82       |
| Blocks Per Game       | 3.7      | 2.8      |
| ATTENDANCE            | 24,346   | 34,257   |
| Dates/Avg Per Date    | 14-1,739 | 13-2,635 |
| Neutral Site #/Avg    | -        | 2-200    |

| Score by Periods | 1st | 2nd | 3rd | 4th | Total |
|------------------|-----|-----|-----|-----|-------|
| Virginia Tech    | 522 | 460 | 524 | 526 | 2032  |
| Opponents        | 423 | 370 | 429 | 412 | 1634  |

| Conf | Date     | Opponent             | W/L | Score  | Att.   |
|------|----------|----------------------|-----|--------|--------|
|      | 11/09/21 | DAVIDSON             | W   | 76-57  | 1,487  |
|      | 11/11/21 | at George Washington | W   | 75-38  | 366    |
|      | 11/14/21 | at George Mason      | W   | 81-52  | 1,239  |
|      | 11/17/21 | COPPIN ST.           | W   | 85-32  | 1,202  |
|      | 11/20/21 | CAMPBELL             | W   | 84-39  | 1,263  |
|      | 11/26/21 | vs Missouri St.      | L   | 68-76  | 200    |
|      | 11/27/21 | vs UT Martin         | W   | 54-49  | 200    |
|      | 12/01/21 | at Wisconsin         | W   | 70-60  | 2,096  |
|      | 12/05/21 | TENNESSEE            | L   | 58-64  | 2,631  |
|      | 12/07/21 | at Liberty           | L   | 40-59  | 1,265  |
|      | 12/12/21 | RADFORD              | W   | 89-40  | 1,489  |
| *    | 12/19/21 | at Florida St.       | W   | 92-75  | 2,155  |
| *    | 12/30/21 | DUKE                 | W   | 77-55  | 1,664  |
| *    | 01/02/22 | at Wake Forest       | W   | 66-53  | 776    |
| *    | 01/09/22 | at North Carolina    | L   | 46-71  | 1,547  |
| *    | 01/13/22 | at Duke              | W   | 65-54  | 2,209  |
| *    | 01/18/22 | VIRGINIA             | W   | 69-52  | 1,518  |
| *    | 01/20/22 | PITTSBURGH           | W   | 75-65  | 1,472  |
| *    | 01/23/22 | at NC State          | L   | 45-51  | 5,500  |
| *    | 01/27/22 | at Virginia          | W   | 71-42  | 1,779  |
| *    | 02/03/22 | at Notre Dame        | L   | 55-68  | 4,230  |
| *    | 02/06/22 | BOSTON COLLEGE       | W   | 85-62  | 1,649  |
| *    | 02/08/22 | CLEMSON              | W   | 73-42  | 1,232  |
| *    | 02/10/22 | GEORGIA TECH         | W   | 73-63  | 1,551  |
| *    | 02/13/22 | NORTH CAROLINA       | W   | 66-61  | 1,964  |
| *    | 02/17/22 | at Syracuse          | W   | 102-53 | 801    |
| *    | 02/20/22 | at Louisville        | L   | 56-70  | 10,294 |
| *    | 02/24/22 | MIAMI (FL)           | W   | 70-63  | 1,522  |
| *    | 02/27/22 | NC STATE             | L   | 66-68  | 3,702  |

<sup>\* =</sup> Conference game



#### 2021-22 Virginia Tech Women's Basketball Combined Team Statistics In Conference games

Page 1/1 as of Feb 28, 2022

 Game Records

 Record
 Overall
 Home
 Away
 Neutral

 ALL GAMES
 13-5
 8-1
 5-4
 0-0

 CONFERENCE
 13-5
 8-1
 5-4
 0-0

 NON-CONFERENCE
 0-0
 0-0
 0-0
 0-0

| Score by Periods |     |     |     |     |    |      |
|------------------|-----|-----|-----|-----|----|------|
| Team             | 1st | 2nd | 3rd | 4th | ОТ | тот  |
| Virginia Tech    | 310 | 285 | 323 | 334 | 0  | 1252 |
| Opponents        | 277 | 244 | 277 | 270 | 0  | 1068 |

#### **Team Box Score**

|     | III DOX SCOLE     |       |        |      |          |       |          |       |         |      |     |      |      |      |     |    |     |     |     |     |      |      |
|-----|-------------------|-------|--------|------|----------|-------|----------|-------|---------|------|-----|------|------|------|-----|----|-----|-----|-----|-----|------|------|
| NI. | Diamen            |       |        |      | Tota     | l     | 3-Poi    | nt    | F-Thre  | w    |     | Rebo | unds |      |     |    |     |     |     |     |      |      |
| NO. | Player            | GP-GS | MIN    | AVG  | FG-FGA   | FG%   | 3FG-3FGA | 3FG%  | FT-FTA  | FT%  | OFF | DEF  | TOT  | AVG  | PF  | DQ | Α   | то  | BLK | STL | PTS  | AVG  |
| 33  | KITLEY, Elizabeth | 18-18 | 601:50 | 33.4 | 123-240  | .513  | 0-4      | .000  | 77-88   | .875 | 43  | 151  | 194  | 10.8 | 35  | 0  | 24  | 38  | 42  | 10  | 323  | 17.9 |
| 5   | AMOORE, Georgia   | 18-18 | 608:06 | 33.8 | 77-184   | .418  | 44-101   | .436  | 24-30   | .800 | 3   | 38   | 41   | 2.3  | 37  | 1  | 73  | 35  | 1   | 18  | 222  | 12.3 |
| 2   | SHEPPARD, Aisha   | 18-18 | 559:42 | 31.1 | 68-186   | .366  | 46-126   | .365  | 35-41   | .854 | 5   | 54   | 59   | 3.3  | 32  | 1  | 47  | 46  | 2   | 12  | 217  | 12.1 |
| 23  | TRAYLOR, Kayana   | 18-7  | 455:56 | 25.3 | 54-123   | .439  | 11-43    | .256  | 61-75   | .813 | 6   | 34   | 40   | 2.2  | 29  | 0  | 27  | 30  | 0   | 9   | 180  | 10.0 |
| 22  | KING, Cayla       | 18-18 | 523:10 | 29.1 | 42-107   | .393  | 34-88    | .386  | 12-15   | .800 | 14  | 35   | 49   | 2.7  | 41  | 1  | 29  | 13  | 2   | 15  | 130  | 7.2  |
| 15  | BAINES, Azana     | 16-11 | 341:00 | 21.3 | 33-64    | .516  | 0-1      | .000  | 11-20   | .550 | 29  | 71   | 100  | 6.3  | 26  | 0  | 21  | 29  | 4   | 3   | 77   | 4.8  |
| 24  | LYTLE, Emily      | 18-0  | 225:20 | 12.5 | 14-51    | .275  | 7-29     | .241  | 16-24   | .667 | 17  | 26   | 43   | 2.4  | 22  | 0  | 7   | 13  | 2   | 7   | 51   | 2.8  |
| 11  | GREGG, D'asia     | 18-0  | 262:19 | 14.6 | 15-40    | .375  | 2-11     | .182  | 15-16   | .938 | 19  | 51   | 70   | 3.9  | 23  | 0  | 13  | 15  | 2   | 2   | 47   | 2.6  |
| 35  | GEIMAN, Taylor    | 3-0   | 22:38  | 7.5  | 2-2      | 1.000 | 1-1      | 1.000 | 0-0     | .000 | 0   | 0    | 0    | 0.0  | 2   | 0  | 1   | 0   | 0   | 1   | 5    | 1.7  |
| Tea | ım                |       |        |      |          |       |          |       |         |      | 23  | 37   | 60   |      |     |    |     | 8   |     |     |      |      |
| To  | :al               | 18    | 3600   |      | 428-997  | .429  | 145-404  | .359  | 251-309 | .812 | 159 | 497  | 656  | 36.4 | 247 | 3  | 242 | 227 | 55  | 77  | 1252 | 69.6 |
| Op  | ponents           | 18    | 3600   |      | 411-1106 | .372  | 88-287   | .307  | 158-215 | .735 | 206 | 426  | 632  | 35.1 | 316 | 7  | 175 | 225 | 56  | 102 | 1068 | 59.3 |

#### **Team Statistics**

|                        | HOKIES  | OPP      |
|------------------------|---------|----------|
| Scoring                | 1252    | 1068     |
| Points per game        | 69.6    | 59.3     |
| Scoring margin         | +10.2   | -        |
| Field goals-att        | 428-997 | 411-1106 |
| Field goal pct         | .429    | .372     |
| 3 point fg-att         | 145-404 | 88-287   |
| 3-point FG pct         | .359    | .307     |
| 3-pt FG made per game  | 8.1     | 4.9      |
| Free throws-att        | 251-309 | 158-215  |
| Free throw pct         | .812    | .735     |
| F-Throws made per game | 13.9    | 8.8      |
| Rebounds               | 656     | 632      |
| Rebounds per game      | 36.4    | 35.1     |
| Rebounding margin      | +1.3    | -        |
| Assists                | 242     | 175      |
| Assists per game       | 13.4    | 9.7      |
| Turnovers              | 227     | 225      |
| Turnovers per game     | 12.6    | 12.5     |
| Turnover margin        | -0.1    | -        |
| Assist/turnover ratio  | 1.1     | 0.8      |
| Steals                 | 77      | 102      |
| Steals per game        | 4.3     | 5.7      |
| Blocks                 | 55      | 56       |
| Blocks per game        | 3.1     | 3.1      |
| Winning streak         | 0       | -        |
| Home win streak        | 0       | -        |
| Attendance             | 16274   | 29291    |
| Home games-Avg/Game    | 9-1808  | 9-3255   |
| Neutral site-Avg/Game  | -       | 0-0      |

#### Team Results

| ream Results |                   |                  |        |       |  |  |  |  |
|--------------|-------------------|------------------|--------|-------|--|--|--|--|
| Date         | Opponent          |                  | Score  | Att.  |  |  |  |  |
| 12/19/2021   | at Florida St.    | at Florida St. W |        |       |  |  |  |  |
| 12/30/2021   | Duke              | W                | 77-55  | 1664  |  |  |  |  |
| 01/02/2022   | at Wake Forest    | w                | 66-53  | 776   |  |  |  |  |
| 01/09/2022   | at North Carolina | L                | 46-71  | 1547  |  |  |  |  |
| 01/13/2022   | at Duke           | W                | 65-54  | 2209  |  |  |  |  |
| 01/18/2022   | Virginia          | W                | 69-52  | 1518  |  |  |  |  |
| 01/20/2022   | Pittsburgh        | W                | 75-65  | 1472  |  |  |  |  |
| 01/23/2022   | at NC State       | L                | 45-51  | 5500  |  |  |  |  |
| 01/27/2022   | at Virginia       | W                | 71-42  | 1779  |  |  |  |  |
| 02/03/2022   | at Notre Dame     | L                | 55-68  | 4230  |  |  |  |  |
| 02/06/2022   | Boston College    | W                | 85-62  | 1649  |  |  |  |  |
| 02/08/2022   | Clemson           | W                | 73-42  | 1232  |  |  |  |  |
| 02/10/2022   | Georgia Tech      | W                | 73-63  | 1551  |  |  |  |  |
| 02/13/2022   | North Carolina    | W                | 66-61  | 1964  |  |  |  |  |
| 02/17/2022   | at Syracuse       | W                | 102-53 | 801   |  |  |  |  |
| 02/20/2022   | at Louisville     | L                | 56-70  | 10294 |  |  |  |  |
| 02/24/2022   | Miami (FL)        | W                | 70-63  | 1522  |  |  |  |  |
| 02/27/2022   | NC State          | L                | 66-68  | 3702  |  |  |  |  |



#### **VIRGINIA TECH IN THE NCAA RANKINGS**

#### NCAA Statistics

Virginia Tech - 2021-22 Women's Basketball Ranking Summary thru games 02/28/2022

| Statistic                                      | National<br>Rank | Conference<br>Rank | Value | National Leader     | Value      | Conference<br>Leader | Value |
|--|------------------|--------------------|-------|---------------------|------------|----------------------|-------|
| Assist Turnover Ratio (348 ranked)             | 35               | 5                  | 1.12  | Creighton           | 1.63       | NC State             | 1.15  |
| Assists (348 ranked)                           | 66               | 6                  | 413   | Creighton<br>DePaul | 587<br>587 | Notre Dame           | 486   |
| Assists Per Game (348 ranked)                  | 100              | 7                  | 14.2  | Creighton           | 21.0       | Notre Dame           | 17.4  |
| Blocked Shots (348 ranked)                     | 74               | 7                  | 108   | South Carolina      | 224        | Notre Dame           | 154   |
| Blocked Shots Per Game (348 ranked)            | 107              | 9                  | 3.7   | South Carolina      | 8.0        | Notre Dame           | 5.5   |
| Defensive Rebounds per Game (30 ranked)        |                  |                    |       | Troy                | 32.3       | NC State             | 30.2  |
| Fewest Fouls (345 ranked)                      | 115              | 5                  | 416   | Delaware St.        | 277        | Notre Dame           | 359   |
| Fewest Turnovers (348 ranked)                  | 62               | 2                  | 369   | Colorado St.        | 267        | NC State             | 362   |
| Field-Goal Percentage (348 ranked)             | 41               | 5                  | 43.9  | lowa                | 50.5       | NC State             | 46.7  |
| Field-Goal Percentage Defense (348 ranked)     | 25               | 4                  | 35.8  | South Carolina      | 32.7       | North Carolina       | 34.4  |
| Free Throw Attempts (348 ranked)               | 155              | 7                  | 445   | Troy                | 684        | North Carolina       | 551   |
| Free Throws Made (348 ranked)                  | 113              | 6                  | 331   | Troy                | 504        | North Carolina       | 391   |
| Free-Throw Percentage (348 ranked)             | 72               | 3                  | 74.4  | lowa                | 84.6       | Syracuse             | 81.1  |
| Offensive Rebounds per Game (30 ranked)        |                  |                    |       | Troy                | 19.2       | Pittsburgh           | 15.7  |
| Personal Fouls Per Game (348 ranked)           | 42               | 4                  | 14.3  | Murray St.          | 11.1       | Notre Dame           | 12.8  |
| Rebound Margin (348 ranked)                    | 104              | 8                  | 3.0   | South Carolina      | 17.4       | NC State             | 9.0   |
| Rebounds (348 ranked)                          | 74               | 10                 | 1,076 | Troy                | 1,496      | Pittsburgh           | 1,276 |
| Rebounds Per Game (348 ranked)                 | 156              | 10                 | 37.10 | Troy                | 51.59      | Pittsburgh           | 44.00 |
| Scoring Defense (348 ranked)                   | 35               | 4                  | 56.3  | UCF                 | 48.1       | Georgia Tech         | 51.6  |
| Scoring Margin (348 ranked)                    | 25               | 4                  | 13.7  | FGCU                | 21.6       | NC State             | 19.3  |
| Scoring Offense (348 ranked)                   | 76               | 7                  | 70.1  | DePaul              | 88.4       | NC State             | 76.9  |
| Steals (348 ranked)                            | 340              | 15                 | 133   | San Diego           | 377        | Syracuse             | 283   |
| Steals Per Game (348 ranked)                   | 347              | 15                 | 4.6   | Niagara             | 13.4       | Syracuse             | 10.1  |
| Three Pt FG Defense (348 ranked)               | 253              | 10                 | 32.0  | Houston Baptist     | 22.7       | North Carolina       | 25.7  |
| Three-Point Field Goals Attempted (149 ranked) | 28               | 1                  | 691   | FGCU                | 1,021      | Virginia Tech        | 691   |
| Three-Point Field Goals Made (348 ranked)      | 12               | 1                  | 251   | FGCU                | 332        | Virginia Tech        | 251   |
| Three-Point Field Goals Per Game (348 ranked)  | 18               | 1                  | 8.7   | FGCU                | 11.9       | Virginia Tech        | 8.7   |
| Three-Point Field-Goal Percentage (348 ranked) | 15               | 3                  | 36.3  | South Dakota St.    | 39.5       | NC State             | 37.7  |
| Turnover Margin (348 ranked)                   | 142              | 7                  | 1.00  | FGCU                | 8.50       | North Carolina       | 5.68  |
| Turnovers Forced (348 ranked)                  | 302              | 15                 | 13.72 | Niagara             | 25.48      | North Carolina       | 19.36 |
| Turnovers Per Game (348 ranked)                | 21               | 2                  | 12.7  | Colorado St.        | 9.9        | NC State             | 12.5  |
| Won-Lost Percentage (348 ranked)               | 65               | 5                  | 72.4  | South Carolina      | 96.4       | NC State             | 89.7  |

#### INDIVIDUAL ATHLETES IN THE NCAA RANKINGS

| On all all a                                   | DI                                 | National C | onference | 14-1-            | Netter al I and a              | Conference  | 1/-1-    |
|--|------------------------------------|------------|-----------|------------------|--------------------------------|---|----------|
| Statistic                                      | Player                             | Rank       | Rank      | Value            | National Leader                | Value Leader  | Value    |
| Assist Turnover Ratio (250 ranked)             | Georgia Amoore                     | 56         | 2         | 1.97             | Clair Steele, Lehigh           | 4.03 Lorela Cubaj, Georgia Tech                           | 2.13     |
| Assists (145 ranked)                           | Georgia Amoore                     | 54         | 3         | 126              | Caitlin Clark, Iowa            | 225 Olivia Miles, Notre Dame                              | 197      |
| Assists Per Game (250 ranked)                  | Georgia Amoore                     | 87         | 3         | 4.3              | Caitlin Clark, Iowa            | 8.3 Olivia Miles, Notre Dame                              | 7.0      |
| Blocked Shots (142 ranked)                     | Elizabeth Kitley                   | 8          | 2         | 76               | Tamari Key, Tennessee          | 108 Maya Dodson, Notre Dame                               | 78       |
| Blocked Shots Per Game (248 ranked)            | Elizabeth Kitley                   | 11         | 2         | 2.62             | Lucy Cochrane, Portland        | 4.00 Maya Dodson, Notre Dame                              | 2.79     |
| Defensive Rebounds per Game (30 ranked)        | Elizabeth Kitley                   | 22         | 2         | 7.5              | Aijha Blackwell, Missouri      | 10.7 Lorela Cubaj, Georgia Tech                           | 9.4      |
| Double Doubles (41 ranked)                     | Elizabeth Kitley                   | 19         | 1         | 14               | Aneesah Morrow, DePaul         | 26 Elizabeth Kitley, Virginia Tech                        | 14       |
| Field Goal Attempts (148 ranked)               | Elizabeth Kitley                   | 64         | 5         | 390              | Dyaisha Fair, Buffalo          | 565 Jewel Spear, Wake Forest                              | 446      |
| Field Goals Made (149 ranked)                  | Elizabeth Kitley                   | 15         | 1         | 210              | Aneesah Morrow, DePaul         | 267 Elizabeth Kitley, Virginia Tech                       | 210      |
| Field-Goal Percentage (250 ranked)             | Elizabeth Kitley                   | 30         | 1         | 53.8             | Celena Taborn, Butler          | 68.8 Elizabeth Kitley, Virginia Tech                      | 53.8     |
| Final Points (199 ranked)                      | Elizabeth Kitley                   | 30         | 2         | 513              | Caitlin Clark, Iowa            | 743 Jewel Spear, Wake Forest                              | 533      |
| Free Throw Attempts (146 ranked)               | Elizabeth Kitley                   | 93         | 4         | 127              | Cierra Hooks, Ohio             | 216 Taylor Soule, Boston College                          | 159      |
| Free Throws Made (145 ranked)                  | Elizabeth Kitley                   | 103        | 4         | 92               | Caitlin Clark, Iowa            | 174 Deja Kelly, North Carolina                            | 107      |
|  |                                    |            |           |                  |                                | Taylor Soule, Boston College                              | 107      |
| Free-Throw Percentage (250 ranked)             | Kayana Traylor<br>Elizabeth Kitley | 113<br>240 | 8<br>10   | 80.2<br>72.4     | Haley Cavinder, Fresno St.     | 98.1 Deja Kelly, North Carolina                           | 85.6     |
| Minutes Played (150 ranked)                    | Elizabeth Kitley<br>Georgia Amoore | 73<br>86   | 5<br>6    | 947:41<br>941:04 | Katie Nelson, Wisconsin        | 1071:40 Chrislyn Carr, Syracuse                           | 1020:36  |
| Minutes Played Per Game (150 ranked)           |                                    |            |           |                  | Courtney Whitson, Middle Tenn. | 38.63 Amandine Toi, Virginia                              | 36.63    |
| Offensive Rebounds per Game (28 ranked)        |                                    |            |           |                  | Aneesah Morrow, DePaul         | 5.9 Maya Dodson, Notre Dame                               | 3.8      |
| Points Per Game (249 ranked)                   | Elizabeth Kitley                   | 64         | 2         | 17.7             | Caitlin Clark, Iowa            | 27.5 Jewel Spear, Wake Forest                             | 18.4     |
| Rebounds (149 ranked)                          | Elizabeth Kitley                   | 18         | 2         |                  | Aneesah Morrow, DePaul         | 434 Lorela Cubai, Georgia Tech                            | 333      |
| Rebounds Per Game (250 ranked)                 | Elizabeth Kitley                   | 32         | 2         |                  | Aneesah Morrow, DePaul         | 14.0 Lorela Cubaj, Georgia Tech                           | 11.5     |
| Steals (141 ranked)                            |                                    |            |           |                  | Veronica Burton, Northwestern  | 111 Emily Engstler, Louisville<br>Teisha Hyman, Syracuse  | 70<br>70 |
| Steals Per Game (247 ranked)                   |                                    |            |           |                  | Veronica Burton, Northwestern  | 4.11 Emily Engstler, Louisville<br>Teisha Hyman, Syracuse | 2.50     |
| Three-Point Field Goals Attempted (144 ranked) | Aisha Sheppard                     | 8          | 2         | 219              | Sara Scalia, Minnesota         | 237 Jewel Spear, Wake Forest                              | 227      |
| Three-Point Field Goals Made (144 ranked)      | Aisha Sheppard                     | 6          | 1         | 85               | Taylor Robertson, Oklahoma     | 105 Aisha Sheppard, Virginia Tech                         | 85       |
|  | Georgia Amoore                     | 71         | 4         | 60               |                                | , , , , , , , , , , , , , , , , , , ,                     |          |
|  | Cayla King                         | 90         | 6         | 58               |                                |   |          |
| Three-Point Field Goals Per Game (250 ranked)  |                                    | 10         | 1         |                  | Taylor Robertson, Oklahoma     | 3.75 Aisha Sheppard, Virginia Tech                        | 2.93     |
|  | Cayla King                         | 131        | 5         | 2.07             |                                |   |          |
|  | Georgia Amoore                     | _          | 7         | 2.07             |                                |   |          |
| Three-Point Field-Goal Percentage (156 ranked) |                                    |            | 1         |                  | Hayley Frank, Missouri         | 47.5 Georgia Amoore, Virginia Tech                        | 40.3     |
|  | Cayla King<br>Aisha Sheppard       | 41<br>55   | 2         | 40.0<br>38.8     |                                |   |          |
| Triple Doubles (7 ranked)                      | листа опорраги                     | 55         | 3         | 33.0             | Caitlin Clark, Iowa            | 5 Teisha Hyman, Syracuse<br>Olivia Miles, Notre Dame      | 1        |

#### ► VIRGINIA TECH'S SINGLE GAME PROGRAM RECORDS AT THE ACC TOURNAMENT

#### **TEAM RECORDS - ACC TOURNAMENT GAME**

Most points
Most points combined
Most points (Qtr)
Most points (Half)
Fewest points scored
Fewest points (Qtr)
Fewest points (Half)
Fewest points combined
Largest margin of victory
Worst defeat

Largest margin of victory Worst defeat Most points in a loss Most points allowed Fewest points allowed Most FG made Most FG attempts Best FG% Most 3FG made Most 3FG attempts Most 3FG attempts Most 3FG attempts

Most 3s att. combined Most FT made Most FT attempted Best FT% Most total rebounds Most assists Fewest turnovers Most turnovers Most steals Most blocks 85 vs. Syracuse (3/2/2018) 155 vs. Syracuse (3/2/2018) 29 (Q4) vs. Syracuse (3/2/2018) 51 (first) vs. Syracuse (3/2/2018) 37 vs. Boston College (3/2/2016) 7 (2x) last Q2 vs. NC State (3/5/2021)

8 (first) vs. Miami (3/7/2013) 84 vs. Miami (3/7/2013) 15 vs. Syracuse (3/2/2018) 39 vs. FSU (3/6/2015) 74 vs. Wake Forest (3/1/2012) 90 vs. UNC (3/2/2017)

45 (2x) last vs. Pitt (3/5/2015) 32 vs. Wake Forest (3/2/2006) 67 vs. Wake Forest (3/4/2005) 52.5% vs. Wake Forest (3/2/2006) 10 vs. Louisville (3/2/2018) 25 (2x) last vs. Miami (3/5/2021)

17 vs. Syracuse (3/2/2018) 61 vs. Syracuse (3/2/2018) 17 vs. Syracuse (3/2/2018) 25 vs. Virginia (3/5/2009) 100% (10-10) vs. NC State (3/5/2021) 51 vs. Wake Forest (3/4/2005)

15 vs. Wake Forest (3/2/2006) 8 vs. Wake Forest (3/4/2005) 33 vs. Georgia Tech (3/3/2011) 11 vs. Duke (3/3/2006) 9 vs. Clemson (3/1/2017) **INDIVIDUAL RECORDS - ACC TOURNAMENT GAME** 

 Most points
 28 - Taylor E

 Most FG made
 11 - Taylor En

 Most FG attempts
 20 (2x) last

Best FG %

Most 3FG made Most 3FG attempts Most FT made Most FT attempts Best FT %

Most rebounds Most assists Most turnovers Most steals Most blocks Most minutes played 28 - Taylor Emery vs. Syracuse (3/2/2018) 11 - Taylor Emery vs. Syracuse (3/2/2018) 20 (2x) last Taylor Emery vs. Syracuse (3/2/2018)

75% - Dawn Chriss (9-12) vs. Wake Forest (3/2/2006)

5 - Aisha Sheppard vs. Syracuse (3/2/2018) 12 - Aisha Sheppard vs. Syracuse (3/2/2018) 9 - Nare Diawara vs. UNC (3/2/2007) 9 (2x) last Nare Diawara vs. UNC (3/2/2007) 100 (6x) last Elizabeth Kitley (6-6) vs. NC Statte (3/5/2021)

15 - Kerri Gardin vs. Duke (3/3/2006)

8 - Vanessa Panousis vs. NC State (3/4/2021) 8 - Monet Tellier vs. Georgia Tech (3/3/2021)

6 - Kirby Copeland vs. Duke (3/3/2016)6 - Regan Magarity vs. Clemson (3/1/2017)40 (7x) last Georgia Amoore and Cayla King

vs. NC State (3/5/2021)

#### ► VIRGINIA TECH'S PROGRAM TRENDS SURROUNDING THE ACC TOURNAMENT

#### **TECH BY SEED**

| SEED | APPS | RECORD |
|------|------|--------|
| 1    | NONE | N/A    |
| 2    | NONE | N/A    |
| 3    | NONE | N/A    |
| 4    | NONE | N/A    |
| 5    | 2    | 0-1    |
| 6    | NONE | N/A    |
| 7    | 4    | 3-4    |
| 8    | NONE | N/A    |
| 9    | 1    | 1-1    |
| 10   | 4    | 1-4    |
| 11   | 2    | 0-2    |
| 12   | 4    | 0-4    |
| 13   | NONE | N/A    |
| 14   | NONE | N/A    |
| 15   | 1    | 2-1    |
|      |      |        |
|      |      |        |

#### **RECORD VS OPPONENT**

| SCHOOL Boston College Clemson Duke Florida State Georgia Tech Louisville Miami North Carolina NC State Notre Dame Pitt Syracuse Virginia Wake Forest | RECORD  1-3  0-3  0-1  0-1  0-1  1-1  0-1  1-1  N/A  1-0  1-0  0-1  2-3 |
|--|---|
| wake Forest  | 2-5   |

#### **RECORD BY VENUE**

| ARENA               | RECORD |
|---------------------|--------|
| Greensboro Coliseum | 7-16   |
| HTC Center          | 0-1    |

## **RECORD BY STATE**

| STATE          | RECORE |
|----------------|--------|
| North Carolina | 7-16   |
| South Carolina | 0-1    |

## **RECORD BY COACH**

| HEAD COACH                | RECORD |
|---------------------------|--------|
| Beth Dunkenberger (05-11) | ) 2-7  |
| Dennis Wolff (12-16)      | 2-5    |
| Kenny Brooks (17-present) | 3-5    |

# 2 AISHA SHEPPARD

# **GRAD STUDENT** Guard | 5-10 Alexandria, VA (St. John's)



#### **POINTS**

Season 30, vs. Tennessee (12/5/21) Career 32, vs. UVA (2/23/20)

#### REBOUNDS

Season 9, at Liberty (12/7/21) Career 9, at Liberty (12/7/21)

#### **ASSISTS**

Season 6, at George Wash. (11/11/21) Career 6 (5x), last at George Wash. (11/11/21)

#### **BLOCKS**

Season 1 (2x), last at Notre Dame (2/3/22) Career 3, at Monmouth (12/12/17)

#### STEALS

Season 3 (2x), last at FSU (12/19/21) Career 3 (12x), last at FSU (12/19/21)

#### **MINUTES**

Season 40, vs. UT-Martin (11/27/21) Career 42 (2x), last vs. GT (2/13/20)

#### **FIELD GOALS MADE**

Season 9, vs. Tennessee (12/5/21) Career 10 (2x), last vs. UVA (2/23/20)

#### FIELD GOALS ATTEMPTED

Season 21, vs. Tennessee (12/5/21) Career 26, vs. Notre Dame (1/21/20)

#### **3-PT. FIELD GOALS MADE**

Season 7 (2x), last vs. Tennessee (12/5/21) Career 8 (2x), last vs. UVA (2/23/20)

#### 3-PT. FIELD GOALS ATTEMPTED

Season 17, vs. Tennessee (12/5/21) Career 20, vs. Notre Dame (1/21/20)

#### **FREE THROWS MADE**

Season 5 (2x), last vs. Virginia (1/18/22) Career 12, vs. NC State (1/28/21)

#### **FREE THROWS ATTEMPTED**

Season 5, vs. Tennessee (12/5/21) Career 14, vs. NC State (1/28/21)

#### **CAREER HONORS**

- First in VT history in points (1,824)
- Ranks first all-time in ACC WBB history with 391 3FG.
- Senior CLASS Award candidate
- Preseason All-ACC, Wooden Award Watch List member.
- Recognized as a Skelton Award winner for Academic Excellence in Athletics in 2021
- 2021 AP All-America Honorable Mention
- First Team All-ACC 2020 (Coaches) and 2021 (Blue Ribbon Panel and Coaches)
- 2021 VaSID First Team selection
- ACC All-Academic 2020, 2021
- Set the program record with 87 made 3's in a single season in 2020-21

#### • 2020-21 (SENIOR)

- Started all 25 games averaging 17.7 points, 2.7 rebounds and 3.0 assists.
- Scored 20 or more points in nine games.
- Broke her own single season 3-point record with 87. Ranked fifth in NCAA in that category.
- Scored 28 points, including 18 in the overtime period of the program's highest AP ranked win, over No. 2 NC State on Jan. 28, 2021.

#### PFRSANAI

- Born on Nov. 13, the daughter of Darlene Sheppard, she has three siblings.
- Sheppard owns a bachelor's degree in broadcast journalism and a Masterr's in agricultural and life sciences

#### 2021-22 GAME-BY-GAME STATS

| OPPONENT           | DATE    | GP | GS | MIN   | FG-FGA | PCT  | 3FG-FGA | PCT  | FT-FTA | PCT   | OFF | DEF | TOT | Α | T/O | BLK | STL | PTS |
|--------------------|---------|----|----|-------|--------|------|---------|------|--------|-------|-----|-----|-----|---|-----|-----|-----|-----|
| Davidson           | Nov. 9  | Υ  | Υ  | 31:59 | 8-17   | .470 | 7-10    | .700 | 2-2    | 1.000 | 0   | 1   | 0   | 4 | 1   | 0   | 1   | 25  |
| at George Wash     | Nov. 11 | Υ  | Υ  | 31:53 | 4-10   | .400 | 2-7     | .285 | 0-0    | .000  | 0   | 3   | 3   | 6 | 3   | 0   | 3   | 10  |
| at George Mason    | Nov. 14 | Υ  | Υ  | 30:57 | 6-14   | .428 | 4-7     | .428 | 0-0    | .000  | 3   | 4   | 7   | 4 | 4   | 0   | 1   | 16  |
| Coppin State       | Nov. 17 | Υ  | Υ  | 22:15 | 6-12   | .500 | 4-7     | .428 | 1-1    | 1.000 | 1   | 5   | 6   | 0 | 1   | 0   | 0   | 17  |
| Campbell           | Nov. 20 | Υ  | Υ  | 26:39 | 5-8    | .625 | 3-4     | .750 | 3-3    | 1.000 | 0   | 3   | 3   | 4 | 2   | 0   | 0   | 16  |
| vs. Missouri St.   | Nov. 26 | Υ  | Υ  | 31:35 | 3-10   | .300 | 3-8     | .375 | 0-0    | .000  | 0   | 2   | 2   | 3 | 4   | 0   | 1   | 9   |
| vs. UT-Martin      | Nov. 27 | Υ  | Υ  | 40:00 | 1-9    | .111 | 0-7     | .000 | 0-0    | .000  | 0   | 1   | 1   | 3 | 2   | 0   | 0   | 2   |
| at Wisconsin       | Dec. 1  | Υ  | Υ  | 16:45 | 2-8    | .250 | 1-7     | .142 | 0-0    | .000  | 1   | 0   | 1   | 1 | 1   | 0   | 0   | 5   |
| Tennessee          | Dec. 5  | Υ  | Υ  | 35:02 | 9-21   | .428 | 7-17    | .411 | 5-5    | 1.000 | 0   | 2   | 2   | 1 | 3   | 1   | 2   | 30  |
| at Liberty         | Dec. 7  | Υ  | Υ  | 34:43 | 6-10   | .600 | 5-8     | .625 | 0-0    | .000  | 1   | 8   | 9   | 0 | 5   | 1   | 2   | 17  |
| Radford            | Dec. 12 | Υ  | Υ  | 21:36 | 6-14   | .428 | 3-11    | .272 | 0-0    | .000  | 0   | 0   | 0   | 2 | 0   | 0   | 1   | 15  |
| at Florida State*  | Dec. 19 | Υ  | Υ  | 27:52 | 4-9    | .444 | 2-7     | .285 | 1-1    | 1.000 | 0   | 3   | 3   | 2 | 2   | 0   | 3   | 11  |
| Duke*              | Dec. 30 | Υ  | Υ  | 26:12 | 2-9    | .222 | 2-6     | .333 | 3-3    | 1.000 | 0   | 3   | 3   | 3 | 1   | 0   | 1   | 9   |
| at Wake Forest*    | Jan. 2  | Υ  | Υ  | 37:42 | 5-12   | .416 | 2-8     | .250 | 1-2    | .500  | 0   | 4   | 4   | 0 | 2   | 1   | 2   | 15  |
| at North Carolina* | Jan. 9  | Υ  | Υ  | 21:51 | 1-7    | .142 | 0-5     | .000 | 0-0    | .000  | 0   | 1   | 1   | 3 | 1   | 0   | 0   | 2   |
| at Duke*           | Jan. 13 | Υ  | Υ  | 33:02 | 4-12   | .333 | 3-6     | .500 | 2-3    | .666  | 1   | 1   | 2   | 2 | 4   | 0   | 0   | 13  |
| Virginia*          | Jan. 18 | Υ  | Υ  | 33:22 | 2-14   | .143 | 2-9     | .222 | 5-6    | .830  | 1   | 1   | 2   | 5 | 1   | 0   | 0   | 11  |
| Pitt*              | Jan. 20 | Υ  | Υ  | 34:53 | 2-10   | .200 | 1-5     | .200 | 2-4    | .500  | 2   | 0   | 2   | 4 | 0   | 0   | 0   | 7   |
| at NC State*       | Jan. 23 | Υ  | Υ  | 29:44 | 3-12   | .250 | 2-7     | .285 | 0-0    | .000  | 0   | 5   | 5   | 0 | 4   | 0   | 0   | 8   |
| at Virginia*       | Jan. 27 | Υ  | Υ  | 31:52 | 6-11   | .545 | 5-9     | .555 | 3-3    | 1.000 | 0   | 5   | 5   | 3 | 4   | 0   | 1   | 20  |
| at Notre Dame*     | Feb. 3  | Υ  | Υ  | 21:26 | 1-6    | .167 | 0-4     | .000 | 0-0    | .000  | 1   | 0   | 1   | 2 | 4   | 1   | 1   | 2   |
| Boston College*    | Feb. 6  | Υ  | Υ  | 34:21 | 3-9    | .333 | 2-6     | .333 | 4-4    | 1.000 | 0   | 1   | 1   | 1 | 3   | 0   | 0   | 12  |
| Clemson*           | Feb. 8  | Υ  | Υ  | 36:04 | 8-12   | .666 | 5-8     | .625 | 2-2    | 1.000 | 0   | 5   | 5   | 5 | 3   | 0   | 1   | 23  |
| Georgia Tech*      | Feb. 10 | Υ  | Υ  | 34:51 | 3-7    | .428 | 2-5     | .400 | 4-4    | 1.000 | 0   | 5   | 5   | 3 | 2   | 0   | 0   | 12  |
| North Carolina*    | Feb. 13 | Υ  | Υ  | 33:39 | 5-12   | .416 | 4-8     | .500 | 0-0    | .000  | 0   | 4   | 4   | 3 | 6   | 0   | 0   | 14  |
| at Syracuse*       | Feb. 17 | Υ  | Υ  | 28:33 | 6-11   | .545 | 6-11    | .545 | 0-0    | .000  | 0   | 4   | 4   | 4 | 2   | 0   | 0   | 18  |
| at Louisville*     | Feb. 20 | Υ  | Υ  | 28:02 | 3-6    | .500 | 0-2     | .000 | 2-3    | .666  | 0   | 2   | 2   | 0 | 0   | 0   | 1   | 8   |
| Miami*             | Feb. 24 | Υ  | Υ  | 29:39 | 5-11   | .454 | 4-8     | .500 | 2-2    | 1.000 | 0   | 4   | 4   | 4 | 3   | 0   | 0   | 16  |
| NC State*          | Feb. 27 | Υ  | Υ  | 36:36 | 4-14   | .285 | 4-12    | .333 | 4-4    | 1.000 | 0   | 6   | 6   | 3 | 4   | 0   | 1   | 16  |

#### PRODUCTION TRACKER

|                      | i nis Season | Career |
|----------------------|--------------|--------|
| Scored 10+ Points    | 20           | 90     |
| Scored 20+ Points    | 4            | 18     |
| Scored 30+ Points    | 1            | 2      |
| Led Tech in Scoring  | 6            | 28     |
| Made 5+ 3FGs         | 6            | 22     |
| Led Tech in 3FGM     | 14           | 72     |
| Shot over 40% on 3FG | 13           | 69     |
| Had a Double-Double  | 0            | 0      |
| Had 5+ Assists       | 3            | 10     |
| Had Multiple Steals  | 4            | 38     |
|                      |              |        |



|         | GP-GS   | MIN  | AVG  | FG-FGA   | FG%  | 3FG-FGA  | 3FG% | FT-FTA  | FT%  | OFF-DEF-TOT | AVG | AST | AVG | TO  | BLK | STL | PTS  | AVG  |
|---------|---------|------|------|----------|------|----------|------|---------|------|-------------|-----|-----|-----|-----|-----|-----|------|------|
| 2017-18 | 37-11   | 743  | 20.3 | 103-265  | .389 | 76-203   | .374 | 26-35   | .743 | 7-54-61     | 1.6 | 46  | 1.2 | 64  | 16  | 30  | 308  | 8.3  |
| 2018-19 | 34-11   | 801  | 21.8 | 80-211   | .379 | 59-156   | .378 | 33-40   | .825 | 8-58-66     | 1.9 | 67  | 1.5 | 66  | 9   | 23  | 252  | 7.4  |
| 2019-20 | 30-30   | 995  | 33.1 | 149-385  | .387 | 84-227   | .370 | 61-79   | .772 | 25-69-94    | 3.1 | 47  | 1.6 | 72  | 4   | 36  | 443  | 14.8 |
| 2020-21 | 25-25   | 812  | 32.5 | 135-353  | .382 | 87-246   | .354 | 85-101  | .842 | 11-57-68    | 2.7 | 75  | 2.7 | 53  | 3   | 27  | 442  | 17.7 |
| 2021-22 | 29-29   | 883  | 30.4 | 124-319  | .389 | 85-219   | .388 | 46-52   | .885 | 11-83-94    | 3.2 | 75  | 2.6 | 72  | 4   | 23  | 379  | 13.1 |
| TOTAL   | 155-105 | 4232 | 27.3 | 591-1533 | .386 | 391-1051 | .372 | 251-307 | .818 | 62-321-383  | 2.5 | 293 | 1.9 | 327 | 36  | 139 | 1824 | 11.8 |

# **3 CHLOE BROOKS**



**POINTS**Season

Career 3, vs. Miami (2/2/20)

**REBOUNDS**Season

Career 3. vs. Gardner-Webb (12/6/20)

ASSISTS

Season Career

3, vs. Richmond (11/25/20)

**BLOCKS** 

Season

Career 1 (2x), last vs. G-Webb (12/6/20)

STEALS

Season -Career Never

**MINUTES** 

Season

Career 10, vs. Gardner-Webb (12/6/20)

**FIELD GOALS MADE** 

Season -

Career 1, vs. Miami (2/2/20)

FIELD GOALS ATTEMPTED

Season

Career 2, vs. Richmond (11/25/20)

**3-PT. FIELD GOALS MADE** 

Season -

Career 1, vs. Miami (2/2/20)

**3-PT. FIELD GOALS ATTEMPTED** 

Season Career

2, vs. Richmond (11/25/20)

**FREE THROWS MADE** 

Season

Career Never

FREE THROWS ATTEMPTED

Season

Career Never

#### 2021-22 (R-JUNIOR)

• Will not feature on the court for the Hokies.

#### **2020-21 (R-SOPHOMORE)**

- Appeared in seven games, playing a career-high 10 minutes in the Hokies' victory over Gardner-Webb where she pulled down three rebounds.
- Brooks had three assists in Tech's win over Richmond.

#### 2020-21 (R-FRESHMAN)

- Made her first career appearance in a contest vs.
   Wichita State at the Cogui Classic in Puerto Rico.
- Knocked down her only shot attempt, a 3-pointer in transition in the win over Miami.

#### 2020-21 (FRESHMAN)

• Sat out due to injury and earned a medical redshirt.

#### PERSONAL

- Born on April 15, she is the second daughter of Kenny and Chrissy Brooks. She has three siblings, including Kendyl, a former guard on the Virginia Tech women's basketball team.
- Her father Kenny is the head coach of the Hokies, in his sixth year following a highly successful tenure at his alma mater James Madison.
- Her uncle Cory Alexander played basketball at the University of Virginia before playing in the NBA and her father Kenny played hoops at James Madison.
- Brooks earned her degree in human development in December of 2021.

#### 2021-22 GAME-BY-GAME STATS

| OPPONENT           | DATE    | GP | GS | MIN | FG-FGA | PCT | 3FG-FGA | PCT | FT-FTA | PCT | OFF | DEF | TOT | Α | T/O | BLK | STL | PTS |
|--------------------|---------|----|----|-----|--------|-----|---------|-----|--------|-----|-----|-----|-----|---|-----|-----|-----|-----|
| Davidson           | Nov. 9  | N  | N  | DNP |        |     |         |     |        |     |     |     |     |   |     |     |     |     |
| at George Wash.    | Nov. 11 | N  | N  | DNP |        |     |         |     |        |     |     |     |     |   |     |     |     |     |
| at George Mason    | Nov. 14 | N  | N  | DNP |        |     |         |     |        |     |     |     |     |   |     |     |     |     |
| Coppin State       | Nov. 17 | N  | N  | DNP |        |     |         |     |        |     |     |     |     |   |     |     |     |     |
| Campbell           | Nov. 20 | N  | N  | DNP |        |     |         |     |        |     |     |     |     |   |     |     |     |     |
| vs. Missouri St.   | Nov. 26 | N  | N  | DNP |        |     |         |     |        |     |     |     |     |   |     |     |     |     |
| vs. UT-Martin      | Nov. 27 | N  | N  | DNP |        |     |         |     |        |     |     |     |     |   |     |     |     |     |
| at Wisconsin       | Dec. 1  | N  | N  | DNP |        |     |         |     |        |     |     |     |     |   |     |     |     |     |
| Tennessee          | Dec. 5  | N  | N  | DNP |        |     |         |     |        |     |     |     |     |   |     |     |     |     |
| at Liberty         | Dec. 7  | N  | N  | DNP |        |     |         |     |        |     |     |     |     |   |     |     |     |     |
| Radford            | Dec. 12 | N  | N  | DNP |        |     |         |     |        |     |     |     |     |   |     |     |     |     |
| at Florida State*  | Dec. 19 | N  | N  | DNP |        |     |         |     |        |     |     |     |     |   |     |     |     |     |
| Duke*              | Dec. 30 | N  | N  | DNP |        |     |         |     |        |     |     |     |     |   |     |     |     |     |
| at Wake Forest*    | Jan. 2  | N  | N  | DNP |        |     |         |     |        |     |     |     |     |   |     |     |     |     |
| at North Carolina* | Jan. 9  | N  | N  | DNP |        |     |         |     |        |     |     |     |     |   |     |     |     |     |
| at Duke*           | Jan. 13 | N  | N  | DNP |        |     |         |     |        |     |     |     |     |   |     |     |     |     |
| Virginia*          | Jan. 18 | N  | N  | DNP |        |     |         |     |        |     |     |     |     |   |     |     |     |     |
| Pitt*              | Jan. 20 | N  | Ν  | DNP |        |     |         |     |        |     |     |     |     |   |     |     |     |     |
| at NC State*       | Jan. 23 | N  | N  | DNP |        |     |         |     |        |     |     |     |     |   |     |     |     |     |
| at Virginia*       | Jan. 27 | N  | N  | DNP |        |     |         |     |        |     |     |     |     |   |     |     |     |     |
| at Notre Dame*     | Feb. 3  | N  | N  | DNP |        |     |         |     |        |     |     |     |     |   |     |     |     |     |
| Boston College*    | Feb. 6  | N  | N  | DNP |        |     |         |     |        |     |     |     |     |   |     |     |     |     |
| Clemson*           | Feb. 8  | N  | N  | DNP |        |     |         |     |        |     |     |     |     |   |     |     |     |     |
| Georgia Tech*      | Feb. 10 | N  | N  | DNP |        |     |         |     |        |     |     |     |     |   |     |     |     |     |
| North Carolina*    | Feb. 13 | N  | N  | DNP |        |     |         |     |        |     |     |     |     |   |     |     |     |     |
| at Syracuse*       | Feb. 17 | N  | N  | DNP |        |     |         |     |        |     |     |     |     |   |     |     |     |     |
| at Louisville*     | Feb. 20 | N  | N  | DNP |        |     |         |     |        |     |     |     |     |   |     |     |     |     |
| Miami*             | Feb. 24 | N  | N  | DNP |        |     |         |     |        |     |     |     |     |   |     |     |     |     |
| NC State*          | Feb. 27 | N  | N  | DNP |        |     |         |     |        |     |     |     |     |   |     |     |     |     |

This Season Career

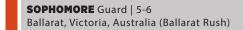
#### **PRODUCTION TRACKER**


|                      | iiiis Seasoii | Career |
|----------------------|---------------|--------|
| Scored 10+ Points    | -             | 0      |
| Scored 20+ Points    | -             | 0      |
| Scored 30+ Points    | -             | 0      |
| Led Tech in Scoring  | -             | 0      |
| Made 5+ 3FGs         | -             | 0      |
| Led Tech in 3FGM     | -             | 0      |
| Shot over 40% on 3FG | -             | 1      |
| Had a Double-Double  | -             | 0      |
| Had 5+ Assists       | -             | 0      |
| Had Multiple Steals  | -             | 0      |
|                      |               |        |



|         | GP-GS | MIN | AVG | FG-FGA | FG%   | 3FG-FGA | 3FG%  | FT-FTA | FT%  | OFF-DEF-TOT | AVG | AST | AVG | TO | BLK | STL | PTS | AVG |
|---------|-------|-----|-----|--------|-------|---------|-------|--------|------|-------------|-----|-----|-----|----|-----|-----|-----|-----|
| 2018-19 | 0-0   | 0.0 | 0.0 | 0-0    | .000  | 0-0     | .000  | 0-0    | .000 | 0-0-0       | 0.0 | 0   | 0.0 | 0  | 0   | 0   | 0   | 0.0 |
| 2019-20 | 4-0   | 12  | 3.0 | 1-1    | 1.000 | 1-1     | 1.000 | 0-0    | .000 | 0-1-1       | 0.3 | 1   | 0.3 | 1  | 0   | 0   | 3   | 0.8 |
| 2020-21 | 7-0   | 35  | 5.0 | 0-5    | .000  | 0-5     | .000  | 0-0    | .000 | 1-3-4       | 0.6 | 4   | 0.6 | 3  | 2   | 0   | 0   | 0.0 |
| 2021-22 | 0-0   | 0   | 0.0 | 0-0    | .000  | 0-0     | .000  | 0-0    | .000 | 0-0-0       | 0.0 | 0   | 0.0 | 0  | 0   | 0   | 0   | 0.0 |
| TOTAL   | 11-0  | 47  | 4.3 | 1-6    | .167  | 1-6     | .167  | 0-0    | .000 | 1-4-5       | 0.5 | 5   | 0.5 | 4  | 2   | 0   | 3   | 0.3 |

# **5 GEORGIA AMOORE**





#### **POINTS**

Season 21 (2x), last vs. GaTech (2/10/22) Career 23, at Notre Dame (12/17/20)

#### REBOUNDS

Season 6 (2x), last at NC State (1/23/22) Career 6 (2x), last at NC State (1/23/22)

#### **ASSISTS**

Season 9, at George Mason (11/14/21) Career 9, at George Mason (11/14/21)

#### **BLOCKS**

Season 1, at Syracuse (2/17/22) Career 2, vs. North Carolina (1/31/21)

#### STEALS

Season 2 (4x), last vs. Virginia (1/18/22) Career 4, at Miami (2/11/21)

#### **MINUTES**

Season 38, at Virginia (1/27/22) Career 40 (4x), last vs. Baylor (3/23/21)

#### **FIELD GOALS MADE**

Season 8, at Virginia (1/27/22) Career 9, at Notre Dame (12/17/20)

#### FIELD GOALS ATTEMPTED

Season 16, at Virginia (1/27/22) Career 19, at Notre Dame (12/17/20)

#### **3-PT. FIELD GOALS MADE**

Season 5 (3x), last vs. UNC (2/13/22) Career 5 (5x), last vs. UNC (2/13/22)

#### 3-PT. FIELD GOALS ATTEMPTED

Season 10, at Virginia (1/27/22) Career 12, at Notre Dame (12/17/20)

#### **FREE THROWS MADE**

Season 3, at FSU (12/19/21)

Career 4 (4x), last vs. Mquette (3/21/21)

#### FREE THROWS ATTEMPTED

Season 4 (4x), last vs. GT (2/10/22) Career 4 (8x), last vs. GT (2/10/22)

#### **CAREER HONORS**

- ACC Co-Player of the Week Feb. 14, 2022
- 2021 ACC All-Freshman Team
- 2021 ACC All-Academic Team

#### **2021-22 (SOPHOMORE)**

Began ACC play with consecutive 20-point performances.

#### 2020-21 (FRESHMAN)

- Started in 23 of 25 games and averaged 11.8 points, 4.6 assists and 2.4 rebounds per game.
- Was fourth among ACC players in assists on the season.
- Named ACC Freshman of the Week on Feb.

15, 2021.

• Amongst the league leaders with 57 3's, shooting at a 39.6% rate.

#### PRIOR TO TECH

 Competed for the Australian National Team at different youth levels winning a gold medal at the U-16 Asian Cup and a bronze medal at the U-18 World Cup. She played for Ballarat Rush and earned the Rising Star Award in 2019.

#### 2021-22 GAME-BY-GAME STATS

| EGET EE GUINE      | DI OAIV | IE J | IMIG | ,     |        |      |         |      |        |       |     |     |     |   |     |     |     |     |
|--------------------|---------|------|------|-------|--------|------|---------|------|--------|-------|-----|-----|-----|---|-----|-----|-----|-----|
| OPPONENT           | DATE    | GP   | GS   | MIN   | FG-FGA | PCT  | 3FG-FGA | PCT  | FT-FTA | PCT   | OFF | DEF | TOT | Α | T/O | BLK | STL | PTS |
| Davidson           | Nov. 9  | Υ    | Υ    | 30:39 | 4-10   | .400 | 2-5     | .400 | 0-0    | .000  | 0   | 5   | 5   | 6 | 3   | 0   | 0   | 10  |
| at George Wash     | Nov. 11 | Υ    | Υ    | 33:11 | 2-5    | .400 | 1-2     | .500 | 0-0    | .000  | 0   | 1   | 1   | 6 | 2   | 0   | 1   | 5   |
| at George Mason    | Nov. 14 | Υ    | Υ    | 29:43 | 0-4    | .000 | 0-2     | .000 | 0-0    | .000  | 0   | 3   | 3   | 9 | 2   | 0   | 2   | 0   |
| Coppin State       | Nov. 17 | Υ    | Υ    | 27:01 | 4-12   | .333 | 2-7     | .285 | 1-2    | .500  | 0   | 3   | 3   | 8 | 4   | 0   | 1   | 11  |
| Campbell           | Nov. 20 | Υ    | Υ    | 25:56 | 5-8    | .625 | 4-6     | .666 | 0-0    | .000  | 0   | 4   | 4   | 4 | 1   | 0   | 2   | 14  |
| vs. Missouri St.   | Nov. 26 | Υ    | Υ    | 29:13 | 4-14   | .285 | 1-6     | .166 | 0-0    | .000  | 0   | 0   | 0   | 5 | 4   | 0   | 1   | 9   |
| vs. UT-Martin      | Nov. 27 | Υ    | Υ    | 30:07 | 2-4    | .500 | 0-0     | .000 | 0-0    | .000  | 0   | 3   | 3   | 2 | 1   | 0   | 2   | 4   |
| at Wisconsin       | Dec. 1  | Υ    | Υ    | 32:16 | 3-8    | .375 | 3-6     | .500 | 0-0    | .000  | 0   | 3   | 3   | 3 | 3   | 0   | 0   | 9   |
| Tennessee          | Dec. 5  | Υ    | Υ    | 34:43 | 5-9    | .555 | 2-4     | .500 | 0-0    | .000  | 0   | 0   | 0   | 3 | 6   | 0   | 0   | 12  |
| at Liberty         | Dec. 7  | Υ    | Υ    | 33:45 | 2-10   | .200 | 0-5     | .000 | 0-0    | .000  | 0   | 2   | 2   | 3 | 1   | 0   | 0   | 4   |
| Radford            | Dec. 12 | Υ    | Υ    | 26:24 | 3-8    | .375 | 1-5     | .200 | 0-2    | .000  | 0   | 2   | 2   | 4 | 2   | 0   | 1   | 7   |
| at Florida State*  | Dec. 19 | Υ    | Υ    | 37:41 | 6-12   | .500 | 5-7     | .714 | 3-4    | .750  | 0   | 4   | 4   | 8 | 1   | 0   | 1   | 20  |
| Duke*              | Dec. 30 | Υ    | Υ    | 36:44 | 7-12   | .583 | 4-8     | .500 | 2-2    | 1.000 | 0   | 6   | 6   | 6 | 1   | 0   | 0   | 20  |
| at Wake Forest*    | Jan. 2  | Υ    | Υ    | 36:32 | 4-9    | .444 | 2-5     | .400 | 4-4    | 1.000 | 0   | 1   | 1   | 3 | 1   | 0   | 0   | 14  |
| at North Carolina* | Jan. 9  | Υ    | Υ    | 33:31 | 3-7    | .428 | 1-3     | .333 | 0-0    | .000  | 0   | 0   | 0   | 1 | 4   | 0   | 3   | 7   |
| at Duke*           | Jan. 13 | Υ    | Υ    | 29:23 | 4-12   | .333 | 1-5     | .200 | 1-2    | .500  | 0   | 0   | 0   | 2 | 1   | 0   | 0   | 10  |
| Virginia*          | Jan. 18 | Υ    | Υ    | 37:03 | 3-9    | .333 | 1-2     | .500 | 0-0    | .000  | 1   | 1   | 2   | 4 | 1   | 0   | 2   | 7   |
| Pitt*              | Jan. 20 | Υ    | Υ    | 34:33 | 4-11   | .363 | 2-6     | .333 | 4-4    | 1.000 | 0   | 1   | 1   | 5 | 3   | 0   | 0   | 14  |
| at NC State*       | Jan. 23 | Υ    | Υ    | 35:21 | 5-12   | .416 | 3-5     | .600 | 0-0    | .000  | 1   | 5   | 6   | 4 | 3   | 0   | 1   | 13  |
| at Virginia*       | Jan. 27 | Υ    | Υ    | 38:48 | 8-16   | .500 | 4-10    | .400 | 1-2    | .500  | 0   | 2   | 2   | 3 | 1   | 0   | 2   | 21  |
| at Notre Dame*     | Feb. 3  | Υ    | Υ    | 23:44 | 2-8    | .250 | 1-3     | .333 | 0-0    | .000  | 0   | 1   | 1   | 2 | 1   | 0   | 1   | 5   |
| Boston College*    | Feb. 6  | Υ    | Υ    | 36:35 | 5-13   | .384 | 3-7     | .428 | 1-1    | 1.000 | 0   | 0   | 0   | 4 | 1   | 0   | 1   | 14  |
| Clemson*           | Feb. 8  | Υ    | Υ    | 30:30 | 5-11   | .454 | 3-7     | .428 | 1-2    | .500  | 0   | 3   | 3   | 4 | 1   | 0   | 2   | 14  |
| Georgia Tech*      | Feb. 10 | Υ    | Υ    | 36:20 | 7-11   | .636 | 5-6     | .830 | 2-4    | .500  | 0   | 2   | 2   | 6 | 3   | 0   | 2   | 21  |
| North Carolina*    | Feb. 13 | Υ    | Υ    | 38:22 | 6-14   | .428 | 5-11    | .454 | 0-0    | .000  | 0   | 4   | 4   | 1 | 1   | 0   | 2   | 17  |
| at Syracuse*       | Feb. 17 | Υ    | Υ    | 28:23 | 2-5    | .400 | 2-4     | .500 | 3-3    | 1.000 | 0   | 3   | 3   | 6 | 2   | 1   | 1   | 9   |
| at Louisville*     | Feb. 20 | Υ    | Υ    | 29:54 | 1-6    | .166 | 1-4     | .250 | 2-2    | 1.000 | 0   | 1   | 1   | 3 | 3   | 0   | 0   | 5   |
| Miami*             | Feb. 24 | Υ    | Υ    | 27:05 | 1-3    | .333 | 0-2     | .000 | 0-0    | .000  | 0   | 2   | 2   | 5 | 5   | 0   | 0   | 2   |
| NC State*          | Feb. 27 | Υ    | Υ    | 37:37 | 4-13   | .307 | 1-6     | .167 | 0-0    | .000  | 1   | 2   | 3   | 6 | 2   | 0   | 0   | 9   |
|                    |         |      |      |       |        |      |         |      |        |       |     |     |     |   |     |     |     |     |

#### **PRODUCTION TRACKER**

|                      | This Season | Career |
|----------------------|-------------|--------|
| Scored 10+ Points    | 15          | 29     |
| Scored 20+ Points    | 4           | 6      |
| Scored 30+ Points    | 0           | 0      |
| Led Tech in Scoring  | 4           | 8      |
| Made 5+ 3FGs         | 3           | 4      |
| Led Tech in 3FGM     | 9           | 15     |
| Shot over 40% on 3FG | 16          | 29     |
| Had a Double-Double  | 0           | 0      |
| Had 5+ Assists       | 12          | 27     |
| Had Multiple Steals  | 8           | 12     |



|         | GP-GS | MIN  | AVG  | FG-FGA  | FG%  | 3FG-FGA | 3FG% | FT-FTA | FT%  | OFF-DEF-TOT | AVG | AST | AVG | TO  | BLK | STL | PTS | AVG  |
|---------|-------|------|------|---------|------|---------|------|--------|------|-------------|-----|-----|-----|-----|-----|-----|-----|------|
| 2020-21 | 25-23 | 788  | 31.5 | 102-262 | .389 | 57-144  | .396 | 34-41  | .829 | 8-52-60     | 2.4 | 115 | 4.6 | 75  | 4   | 20  | 295 | 11.8 |
| 2021-22 | 29-29 | 941  | 32.4 | 111-276 | .402 | 60-149  | .403 | 25-34  | .735 | 3-64-67     | 2.3 | 126 | 4.3 | 64  | 1   | 28  | 307 | 10.6 |
| TOTAL   | 54-52 | 1728 | 32.0 | 213-538 | .396 | 117-293 | .399 | 59-75  | .787 | 11-116-127  | 2.4 | 241 | 4.5 | 139 | 5   | 48  | 602 | 11.2 |



POINTS

Season 8, at Syracuse (2/17/22) Career 13, vs. Miami (3/4/21)

REBOUNDS

Season 12, at Syracuse (2/17/22) Career 12, at Syracuse (2/17/22)

**ASSISTS** 

Season 2 (4x), last at Syracuse (2/17/22) Career 4, vs. Syracuse (2/21/21)

**BLOCKS** 

Season 2, vs. UT-Martin (11/27/21) Career 1, vs. Miami (3/4/21)

STEALS

Season 1 (2x), last at George Wash. (11/11/21) Career 1 (3x), last at George Wash. (11/11/21)

**MINUTES** 

Season 24, at Virginia (1/27/22) Career 29, vs. Miami (3/4/21)

**FIELD GOALS MADE** 

Season 3, at Syracuse (2/17/22) Career 3 (2x), last at Syracuse (2/17/22)

**FIELD GOALS ATTEMPTED** 

Season 6, vs. Coppin St. (11/17/21) Career 6, at NC State (1/24/21)

**3-PT. FIELD GOALS MADE** 

Season 1, vs. UT-Martin (11/27/21) Career 1 (8x), last vs. vs. UT-Martin (11/27/21)

3-PT. FIELD GOALS ATTEMPTED

Season 2 (3x), last at UNC (1/9/22) Career 3 (3x), last vs. Baylor (3/23/21)

**FREE THROWS MADE** 

Season 4, vs. Boston College (2/6/22) Career 6, vs. Miami (3/4/21)

FREE THROWS ATTEMPTED

Season 4 (2x), last vs. BC (2/6/22) Career 7, vs. Miami (3/4/21)

#### NICKNAME

• Known around the program as "D Mo"

#### 2020-21 (JUNIOR)

- Gregg played in 17 contests, contributing 3.4 points and 3.6 rebounds.
- Recorded a double-double with season-high totals in points (13) and rebounds (10) in the Hokies' win at Miami.

#### **PRIOR TO TECH**

 Gregg spent a season at Georgia Tech averaging 2.5 points and 1.2 rebounds before transferring to Gulf Coast State where she helped the Commodores to a top 10 ranking and a bye in the NJCAA Division I Women's National Championship.

 In 2019-20 she averaged 15.3 points per game while shooting 47% from the field and 6.1 rebounds per contest.

#### **PERSONAL**

• Enrolled in public health courses.

#### 2021-22 GAME-BY-GAME STATS

| OPPONENT                       | DATE               | GP | GS     | MIN   | FG-FGA | PCT   | 3FG-FGA | PCT   | FT-FTA | PCT   | OFF | DEF | TOT | Α | T/O | BLK | STL | PTS |
|--------------------------------|--------------------|----|--------|-------|--------|-------|---------|-------|--------|-------|-----|-----|-----|---|-----|-----|-----|-----|
| Davidson                       | Nov. 9             | Υ  | Ν      | 16:45 | 0-1    | .000  | 0-1     | .000  | 0-0    | .000  | 0   | 3   | 3   | 0 | 1   | 0   | 0   | 0   |
| at George Wash                 | Nov. 11            | Υ  | N      | 6:50  | 0-1    | .000  | 0-1     | .000  | 0-0    | .000  | 0   | 4   | 4   | 0 | 0   | 0   | 1   | 0   |
| at George Mason                | Nov. 14            | Υ  | N      | 7:54  | 1-3    | .333  | 0-2     | .000  | 0-0    | .000  | 1   | 3   | 4   | 0 | 0   | 0   | 0   | 2   |
| Coppin State                   | Nov. 17            | Υ  | N      | 20:15 | 2-6    | .333  | 0-2     | .000  | 1-2    | .500  | 1   | 5   | 6   | 2 | 1   | 0   | 0   | 5   |
| Campbell                       | Nov. 20            | Υ  | N      | 13:22 | 0-0    | .000  | 0-0     | .000  | 3-4    | .750  | 0   | 1   | 1   | 1 | 1   | 0   | 0   | 3   |
| vs. Missouri St.               | Nov. 26            | Υ  | N      | 7:26  | 0-0    | .000  | 0-0     | .000  | 0-0    | .000  | 0   | 1   | 1   | 1 | 0   | 0   | 0   | 0   |
| vs. UT-Martin                  | Nov. 27            | Υ  | N      | 13:29 | 2-4    | .500  | 1-2     | .500  | 2-2    | 1.000 | 0   | 3   | 3   | 0 | 2   | 2   | 0   | 7   |
| at Wisconsin                   | Dec. 1             | Υ  | N      | 0:59  | 0-0    | .000  | 0-0     | .000  | 0-0    | .000  | 0   | 0   | 0   | 0 | 1   | 0   | 0   | 0   |
| Tennessee                      | Dec. 5             | N  | N      | DNP   |        |       |         |       |        |       |     |     |     |   |     |     |     |     |
| at Liberty                     | Dec. 7             | Υ  | Υ      | 6:56  | 0-0    | .000  | 0-0     | .000  | 0-0    | .000  | 1   | 1   | 2   | 0 | 2   | 0   | 0   | 0   |
| Radford                        | Dec. 12            | Υ  | N      | 11:31 | 2-3    | .666  | 0-0     | .000  | 1-2    | .500  | 0   | 3   | 3   | 0 | 0   | 1   | 1   | 5   |
| at Florida State*              | Dec. 19            | Υ  | N      | 15:48 | 1-2    | .500  | 0-1     | .000  | 0-0    | .000  | 1   | 2   | 3   | 2 | 1   | 0   | 0   | 2   |
| Duke*                          | Dec. 30            | Υ  | N      | 19:28 | 1-2    | .500  | 0-1     | .000  | 0-0    | .000  | 0   | 4   | 4   | 1 | 2   | 0   | 0   | 2   |
| at Wake Forest*                | Jan. 2             | Υ  | N      | 3:37  | 1-1    | 1.000 | 0-0     | .000  | 0-0    | .000  | 0   | 0   | 0   | 0 | 1   | 0   | 0   | 2   |
| at North Carolina*             | Jan. 9             | Υ  | N      | 7:43  | 0-2    | .000  | 0-2     | .000  | 0-0    | .000  | 0   | 0   | 0   | 0 | 2   | 1   | 0   | 0   |
| at Duke*                       | Jan. 13            | Υ  | N      | 7:03  | 0-1    | .000  | 0-0     | .000  | 0-0    | .000  | 0   | 0   | 0   | 0 | 0   | 0   | 0   | 0   |
| Virginia*                      | Jan. 18            | Υ  | N      | 4:59  | 0-0    | .000  | 0-0     | .000  | 0-0    | .000  | 1   | 1   | 2   | 1 | 1   | 0   | 1   | 0   |
| Pitt*                          | Jan. 20            | Υ  | N      | 6:41  | 1-3    | .333  | 0-1     | .000  | 0-0    | .000  | 0   | 0   | 0   | 0 | 0   | 0   | 0   | 0   |
| at NC State*                   | Jan. 23            | Υ  | N      | 5:04  | 0-1    | .000  | 0-1     | .000  | 0-0    | .000  | 0   | 0   | 0   | 0 | 0   | 0   | 0   | 0   |
| at Virginia*                   | Jan. 27            | Υ  | N      | 24:00 | 0-2    | .000  | 0-1     | .000  | 1-2    | .500  | 1   | 2   | 3   | 0 | 1   | 0   | 0   | 1   |
| at Notre Dame*                 | Feb. 3             | Υ  | N      | 17:59 | 0-2    | .000  | 0-0     | .000  | 2-2    | 1.000 | 1   | 2   | 3   | 2 | 0   | 0   | 0   | 2   |
| Boston College*                | Feb. 6             | Υ  | N      | 21:20 | 1-3    | .333  | 0-0     | .000  | 4-4    | 1.000 | 1   | 5   | 6   | 1 | 1   | 0   | 1   | 6   |
| Clemson*                       | Feb. 8             | Υ  | N      | 15:06 | 0-0    | .000  | 0-0     | .000  | 0-0    | .000  | 2   | 5   | 7   | 0 | 0   | 0   | 0   | 0   |
| Georgia Tech*                  | Feb. 10            | Υ  | N      | 17:09 | 1-2    | .500  | 1-1     | 1.000 | 0-0    | .000  | 0   | 4   | 4   | 0 | 0   | 0   | 0   | 3   |
| North Carolina*                | Feb. 13            | Υ  | N      | 17:44 | 1-5    | .200  | 0-1     | .000  | 2-2    | 1.000 | 2   | 4   | 6   | 0 | 1   | 0   | 0   | 4   |
|                                | Feb. 17            | Υ  | N      | 19:42 | 3-5    | .600  | 0-2     | .000  | 2-2    | 1.000 | 4   | 8   | 12  | 2 | 0   | 1   | 0   | 8   |
| at Syracuse*                   |                    |    |        | 10.51 | 1-2    | .500  | 0-0     | .000  | 0-0    | .000  | 0   | 4   | 4   | 1 | 2   | 0   | 0   | 2   |
| at Syracuse*<br>at Louisville* | Feb. 20            | Υ  | Ν      | 16:51 | 1-2    | .500  | 0 0     | .000  |        |       |     | -   | -   |   | ~   | U   | 0   |     |
|                                | Feb. 20<br>Feb. 24 | Y  | N<br>N | 23:47 | 2-4    | .500  | 0-0     | .000  | 0-0    | .000  | 3   | 4   | 7   | 0 | 1   | 0   | 0   | 6   |

#### **PRODUCTION TRACKER**

|                      | This Season | VT Career |
|----------------------|-------------|-----------|
| Scored 10+ Points    | 0           | 1         |
| Scored 20+ Points    | 0           | 0         |
| Scored 30+ Points    | 0           | 0         |
| Led Tech in Scoring  | 0           | 0         |
| Had 10+ Rebounds     | 1           | 2         |
| Led Tech in Rebounds | 1           | 2         |
| Had a Double-Double  | 0           | 1         |
| Had 5+ Assists       | 0           | 0         |
| Had Multiple Steals  | 0           | 0         |
| Had Multiple Blocks  | 1           | 1         |



|         | GP-GS | MIN | AVG  | FG-FGA | FG%  | 3FG-FGA | 3FG% | FT-FTA | FT%  | OFF-DEF-TOT | AVG | AST | AVG | TO | BLK | STL | PTS | AVG |
|---------|-------|-----|------|--------|------|---------|------|--------|------|-------------|-----|-----|-----|----|-----|-----|-----|-----|
| 2018-19 | 22-0  | 151 | 6.8  | 18-56  | .321 | 7-24    | .291 | 11-16  | .687 | 14-13-27    | 1.2 | 7   | 0.3 | 16 | 0   | 5   | 54  | 2.4 |
| 2020-21 | 17-0  | 274 | 16.1 | 16-49  | .327 | 7-27    | .259 | 18-22  | .818 | 14-47-61    | 3.6 | 15  | 0.8 | 13 | 1   | 1   | 57  | 3.4 |
| 2021-22 | 28-0  | 367 | 13.1 | 22-58  | .379 | 3-18    | .167 | 22-26  | .846 | 22-75-97    | 3.5 | 17  | 0.6 | 23 | 5   | 5   | 69  | 2.5 |
| TOTAL   | 67-0  | 789 | 11.8 | 56-163 | .344 | 17-69   | .246 | 51-64  | .797 | 50-135-185  | 2.8 | 39  | 0.6 | 52 | 6   | 11  | 180 | 2.7 |

#### NICKNAME

• Known around the program as "Z"

#### 2020-21 (SOPHOMORE)

- · Could not participate for the first seven games of the season until her waiver was approved. Made her debut vs. Florida State scoring nine points in 18 minutes.
- Started for the first time as as Hokie against second-ranked Louisville, scoring eight points.
- Had 16 starts in 18 games, averaging 6.5 points and
- Scored 16 points in the Hokies' OT victory over No. 2 NC State.
- Recorded her first career double-double against North Carolina (Feb. 28) with 12 points and 11 rebounds.

#### 2019-20 (FRESHMAN AT DUKE)

• Started four of 29 contests, averaging 4.8 points and 3.2 rebounds per game. She posted five double-digit scoring performances including a career-high 15 twice and a 12-point effort at sixthranked Texas A&M. Baines played a season-high 35 minutes at seventh-ranked Louisville.

- Born on September 23 in Vorhees, N.J. Is the daughter of Charles Cordy and Erika Baines and has six sisters; Mystique, Khaaliyah, Anisa, Ajan'ee, Alonsa and Adaya.
- She is enrolled in sociology courses and wants to pursue a Master's degree in sport psychology.

#### 2021-22 GAME-BY-GAME STATS

| OPPONENT           | DATE    | GP | GS | MIN   | FG-FGA | PCT   | 3FG-FGA | PCT  | FT-FTA | PCT   | OFF | DEF | TOT | Α | T/O | BLK | STL | PTS |
|--------------------|---------|----|----|-------|--------|-------|---------|------|--------|-------|-----|-----|-----|---|-----|-----|-----|-----|
| Davidson           | Nov. 9  | Υ  | Υ  | 22:13 | 2-3    | .666  | 0-0     | .000 | 0-0    | .000  | 2   | 6   | 8   | 0 | 3   | 0   | 0   | 4   |
| at George Wash     | Nov. 11 | Υ  | Υ  | 17:00 | 0-3    | .000  | 0-0     | .000 | 0-0    | .000  | 0   | 1   | 1   | 0 | 2   | 0   | 1   | 0   |
| at George Mason    | Nov. 14 | Υ  | N  | 13:24 | 3-4    | .750  | 0-0     | .000 | 0-0    | .000  | 2   | 5   | 7   | 0 | 2   | 0   | 0   | 6   |
| Coppin State       | Nov. 17 | Υ  | N  | 20:26 | 2-4    | .500  | 0-0     | .000 | 0-3    | .000  | 1   | 5   | 6   | 1 | 2   | 1   | 0   | 4   |
| Campbell           | Nov. 20 | Υ  | N  | 11:19 | 1-2    | .500  | 0-0     | .000 | 1-4    | .250  | 2   | 2   | 4   | 1 | 1   | 0   | 0   | 4   |
| vs. Missouri St.   | Nov. 26 | Υ  | N  | 22:21 | 3-7    | .428  | 0-0     | .000 | 0-1    | .000  | 5   | 2   | 7   | 1 | 1   | 0   | 1   | 6   |
| vs. UT-Martin      | Nov. 27 | Υ  | N  | 14:50 | 2-2    | 1.000 | 0-0     | .000 | 0-0    | .000  | 0   | 5   | 5   | 1 | 3   | 0   | 0   | 4   |
| at Wisconsin       | Dec. 1  | Υ  | N  | 29:26 | 8-11   | .727  | 0-0     | .000 | 3-7    | .428  | 3   | 7   | 10  | 0 | 1   | 2   | 1   | 19  |
| Tennessee          | Dec. 5  | Υ  | Υ  | 18:42 | 1-5    | .200  | 0-0     | .000 | 0-0    | .000  | 2   | 2   | 4   | 0 | 1   | 1   | 0   | 2   |
| at Liberty         | Dec. 7  | Υ  | Υ  | 22:07 | 0-3    | .000  | 0-0     | .000 | 2-4    | .500  | 3   | 1   | 4   | 1 | 3   | 1   | 2   | 2   |
| Radford            | Dec. 12 | Υ  | Υ  | 25:13 | 7-8    | .875  | 0-0     | .000 | 0-0    | .000  | 3   | 9   | 12  | 1 | 0   | 0   | 0   | 14  |
| at Florida State*  | Dec. 19 | Υ  | Υ  | 25:18 | 0-2    | .000  | 0-1     | .000 | 0-0    | .000  | 0   | 2   | 2   | 2 | 2   | 0   | 0   | 0   |
| Duke*              | Dec. 30 | N  | N  | DNP   |        |       |         |      |        |       |     |     |     |   |     |     |     |     |
| at Wake Forest*    | Jan. 2  | N  | N  | DNP   |        |       |         |      |        |       |     |     |     |   |     |     |     |     |
| at North Carolina* | Jan. 9  | Υ  | N  | 10:16 | 2-3    | .666  | 0-0     | .000 | 0-0    | .000  | 3   | 2   | 5   | 1 | 3   | 0   | 0   | 4   |
| at Duke*           | Jan. 13 | Υ  | N  | 27:26 | 3-5    | .600  | 0-0     | .000 | 2-3    | .666  | 5   | 11  | 16  | 0 | 0   | 1   | 0   | 8   |
| Virginia*          | Jan. 18 | Υ  | N  | 21:16 | 1-2    | .500  | 0-0     | .000 | 0-0    | .000  | 1   | 6   | 7   | 2 | 1   | 1   | 0   | 2   |
| Pitt*              | Jan. 20 | Υ  | N  | 32:06 | 1-4    | .250  | 0-0     | .000 | 0-0    | .000  | 6   | 6   | 12  | 1 | 5   | 1   | 0   | 2   |
| at NC State*       | Jan. 23 | Υ  | N  | 21:03 | 1-5    | .200  | 0-0     | .000 | 0-0    | .000  | 1   | 4   | 5   | 1 | 0   | 0   | 0   | 2   |
| at Virginia*       | Jan. 27 | Υ  | Υ  | 29:11 | 1-4    | .250  | 0-0     | .000 | 0-0    | .000  | 4   | 7   | 11  | 2 | 3   | 0   | 0   | 2   |
| at Notre Dame*     | Feb. 3  | Υ  | Υ  | 27:30 | 3-4    | .750  | 0-0     | .000 | 0-1    | .000  | 1   | 7   | 8   | 2 | 3   | 0   | 0   | 6   |
| Boston College*    | Feb. 6  | Υ  | Υ  | 17:46 | 3-3    | 1.000 | 0-0     | .000 | 3-3    | 1.000 | 3   | 4   | 7   | 3 | 1   | 1   | 0   | 9   |
| Clemson*           | Feb. 8  | Υ  | Υ  | 27:15 | 10-11  | .909  | 0-0     | .000 | 0-0    | .000  | 1   | 6   | 7   | 1 | 2   | 0   | 0   | 20  |
| Georgia Tech*      | Feb. 10 | Υ  | Υ  | 19:03 | 1-2    | .500  | 0-0     | .000 | 0-0    | .000  | 0   | 2   | 2   | 1 | 0   | 0   | 1   | 2   |
| North Carolina*    | Feb. 13 | Υ  | Υ  | 22:08 | 2-5    | .400  | 0-0     | .000 | 1-2    | .500  | 3   | 3   | 6   | 1 | 4   | 0   | 0   | 5   |
| at Syracuse*       | Feb. 17 | Υ  | Υ  | 23:11 | 3-5    | .600  | 0-0     | .000 | 3-7    | .428  | 1   | 6   | 7   | 3 | 1   | 0   | 1   | 9   |
| at Louisville*     | Feb. 20 | Υ  | Υ  | 11:08 | 0-2    | .000  | 0-0     | .000 | 0-0    | .000  | 0   | 1   | 1   | 0 | 1   | 1   | 0   | 2   |
| Miami*             | Feb. 24 | Υ  | Υ  | 12:50 | 0-3    | .000  | 0-0     | .000 | 1-2    | .500  | 0   | 2   | 2   | 0 | 2   | 0   | 0   | 1   |
| NC State*          | Feb. 27 | Υ  | Υ  | 13:34 | 2-4    | .500  | 0-0     | .000 | 0-0    | .000  | 0   | 2   | 2   | 0 | 1   | 0   | 1   | 4   |

#### **PRODUCTION TRACKER**

|                      | This Season | VT Career |
|----------------------|-------------|-----------|
| Scored 10+ Points    | 3           | 6         |
| Scored 20+ Points    | 1           | 1         |
| Scored 30+ Points    | 0           | 0         |
| Led Tech in Scoring  | 1           | 1         |
| Had 10+ Rebounds     | 5           | 6         |
| Led Tech in Rebounds | 5           | 6         |
| Had a Double-Double  | 2           | 3         |
| Had 5+ Assists       | 0           | 0         |
| Had Multiple Steals  | 0           | 1         |
| Had Multiple Blocks  | 1           | 1         |
|                      |             |           |



#### **POINTS**

Season 20, vs. Clemson (2/8/22) 20, vs. Clemson (2/8/22) Career

#### REBOUNDS

16, at Duke (1/13/22) Season 16, at Duke (1/13/22) Career

**SEASON/ VT CAREER BESTS** 

#### ASSTSTS

Season 3, vs. Boston College (2/6/22) Career 4, at NC State (1/28/21)

#### **BLOCKS**

2, at Wisconsin (12/1/21) Season Career 2, at Wisconsin (12/1/21)

1 (4x), last vs. GT (2/10/22) Season 4, at North Carolina (1/14/21) Career

#### MINUTES

32, vs. Pitt (1/20/22) Season 37, vs. NC State (1/28/21) Career

#### FIELD GOALS MADE

10, vs. Clemson (2/8/22) Season 10, vs. Clemson (2/8/22) Career

#### FIELD GOALS ATTEMPTED

11 (2x), last vs. Clemson (2/8/22) Season Career 12, vs. NC State (1/28/21)

#### **3-PT. FIELD GOALS MADE**

Season

1 (6x), last vs. UNC (1/28/21) Career

#### **3-PT. FIELD GOALS ATTEMPTED**

Season Career

4, at North Carolina (1/14/21)

#### **FREE THROWS MADE**

3, at Wisconsin (12/1/21) Season 4, vs. NC State (1/28/21) Career

#### FREE THROWS ATTEMPTED

7 (2x), last at Syracuse (2/17/22) Season Career 7 (2x), last at Syracuse (2/17/22)

|         | GP-GS | MIN  | AVG  | FG-FGA  | FG%  | 3FG-FGA | 3FG% | FT-FTA | FT%  | OFF-DEF-TOT | AVG | AST | AVG | то  | BLK | STL | PTS | AVG |
|---------|-------|------|------|---------|------|---------|------|--------|------|-------------|-----|-----|-----|-----|-----|-----|-----|-----|
| 2019-20 | 29-4  | 432  | 14.9 | 49-133  | .368 | 5-29    | .172 | 35-54  | .648 | 30-62-92    | 3.2 | 23  | 0.8 | 46  | 14  | 16  | 138 | 4.8 |
| 2020-21 | 18-16 | 454  | 25.2 | 50-118  | .424 | 6-25    | .240 | 11-23  | .478 | 31-75-106   | 5.9 | 31  | 1.7 | 33  | 3   | 9   | 117 | 6.5 |
| 2021-22 | 27-15 | 558  | 20.7 | 62-116  | .535 | 0-1     | .000 | 17-39  | .435 | 52-116-168  | 6.2 | 28  | 1.1 | 48  | 9   | 9   | 141 | 5.2 |
| TOTAL   | 74-36 | 1443 | 19.5 | 161-367 | .439 | 11-55   | .200 | 63-116 | .543 | 113-253-366 | 5.0 | 82  | 1.1 | 127 | 26  | 34  | 396 | 5.4 |



POINTS

Season -Career Same

REBOUNDS

Season 2, vs. Campbell (11/20/21) Career Same

ASSISTS

Season -Career Same

**BLOCKS** 

Season 1, vs. Campbell (11/20/21)

Career Same

STEALS

Season -Career Same

**MINUTES** 

Season 3, vs. Coppin St. (11/17/21)

Career Same

FIELD GOALS MADE

Season -Career Same

FIELD GOALS ATTEMPTED

Season -Career Same

**3-PT. FIELD GOALS MADE** 

Season -Career Same

**3-PT. FIELD GOALS ATTEMPTED** 

Season -Career Same

**FREE THROWS MADE** 

Season -Career Same

**FREE THROWS ATTEMPTED** 

Season -Career Same

#### **NICKNAME**

• Known around the program as "Marla"

#### 2020-21 (R-FRESHMAN)

- Made her VT debut at George Washington, playing for two minutes and grabbing one rebound.
- Played for a season-high 3:45 against Campbell.

#### 2020-21 (FRESHMAN)

• Did not play as she recovered from an injury.

#### **HIGH SCHOOL**

- A 6-foot guard from Hartford, Connecticut, King played club ball for CT Heights.
- For the Watkinson School, King has won three

varsity letters, winning MVP awards in 2016 and 2017

• Last season she collected the Coaches Award.

#### **PERSONAL**

- Born on October 28, she is the daughter of Shawnette Guthrie and has two siblings, Ravan and Yumiko
- King wants to give back to the community by helping students.
- She is enrolled in liberal arts and is undecided on a specific major.

#### 2021-22 GAME-BY-GAME STATS

| OPPONENT           | DATE    | GP | GS | MIN  | FG-FGA | PCT  | 3FG-FGA | PCT  | FT-FTA | PCT  | OFF | DEF | TOT | Α | T/O | BLK | STL | PTS |
|--------------------|---------|----|----|------|--------|------|---------|------|--------|------|-----|-----|-----|---|-----|-----|-----|-----|
| Davidson           | Nov. 9  | Ν  | Ν  | DNP  |        |      |         |      |        |      |     |     |     |   |     |     |     |     |
| at George Wash     | Nov. 11 | Υ  | N  | 2:41 | 0-0    | .000 | 0-0     | .000 | 0-0    | .000 | 0   | 1   | 1   | 0 | 0   | 0   | 0   | 0   |
| at George Mason    | Nov. 14 | Υ  | N  | 1:34 | 0-0    | .000 | 0-0     | .000 | 0-0    | .000 | 0   | 0   | 0   | 0 | 0   | 0   | 0   | 0   |
| Coppin State       | Nov. 17 | Υ  | N  | 3:21 | 0-1    | .000 | 0-1     | .000 | 0-0    | .000 | 0   | 0   | 0   | 0 | 0   | 0   | 0   | 0   |
| Campbell           | Nov. 20 | Υ  | Ν  | 3:45 | 0-0    | .000 | 0-1     | .000 | 0-0    | .000 | 0   | 2   | 2   | 0 | 0   | 1   | 0   | 0   |
| vs. Missouri St.   | Nov. 26 | Ν  | Ν  | DNP  |        |      |         |      |        |      |     |     |     |   |     |     |     |     |
| vs. UT-Martin      | Nov. 27 | Ν  | Ν  | DNP  |        |      |         |      |        |      |     |     |     |   |     |     |     |     |
| at Wisconsin       | Dec. 1  | Ν  | Ν  | DNP  |        |      |         |      |        |      |     |     |     |   |     |     |     |     |
| Tennessee          | Dec. 5  | Ν  | Ν  | DNP  |        |      |         |      |        |      |     |     |     |   |     |     |     |     |
| at Liberty         | Dec. 7  | Ν  | Ν  | DNP  |        |      |         |      |        |      |     |     |     |   |     |     |     |     |
| Radford            | Dec. 12 | Ν  | Ν  | DNP  |        |      |         |      |        |      |     |     |     |   |     |     |     |     |
| at Florida State*  | Dec. 19 | Ν  | Ν  | DNP  |        |      |         |      |        |      |     |     |     |   |     |     |     |     |
| Duke*              | Dec. 30 | Ν  | Ν  | DNP  |        |      |         |      |        |      |     |     |     |   |     |     |     |     |
| at Wake Forest*    | Jan. 2  | Ν  | Ν  | DNP  |        |      |         |      |        |      |     |     |     |   |     |     |     |     |
| at North Carolina* | Jan. 9  | Ν  | Ν  | DNP  |        |      |         |      |        |      |     |     |     |   |     |     |     |     |
| at Duke*           | Jan. 13 | Ν  | Ν  | DNP  |        |      |         |      |        |      |     |     |     |   |     |     |     |     |
| Virginia*          | Jan. 18 | Ν  | N  | DNP  |        |      |         |      |        |      |     |     |     |   |     |     |     |     |
| Pitt*              | Jan. 20 | Ν  | Ν  | DNP  |        |      |         |      |        |      |     |     |     |   |     |     |     |     |
| at NC State*       | Jan. 23 | Ν  | Ν  | DNP  |        |      |         |      |        |      |     |     |     |   |     |     |     |     |
| at Virginia*       | Jan. 27 | Ν  | N  | DNP  |        |      |         |      |        |      |     |     |     |   |     |     |     |     |
| at Notre Dame*     | Feb. 3  | Ν  | Ν  | DNP  |        |      |         |      |        |      |     |     |     |   |     |     |     |     |
| Boston College*    | Feb. 6  | Ν  | Ν  | DNP  |        |      |         |      |        |      |     |     |     |   |     |     |     |     |
| Clemson*           | Feb. 8  | Ν  | N  | DNP  |        |      |         |      |        |      |     |     |     |   |     |     |     |     |
| Georgia Tech*      | Feb. 10 | Ν  | N  | DNP  |        |      |         |      |        |      |     |     |     |   |     |     |     |     |
| North Carolina*    | Feb. 13 | Ν  | N  | DNP  |        |      |         |      |        |      |     |     |     |   |     |     |     |     |
| at Syracuse*       | Feb. 17 | Ν  | N  | DNP  |        |      |         |      |        |      |     |     |     |   |     |     |     |     |
| at Louisville*     | Feb. 20 | Ν  | N  | DNP  |        |      |         |      |        |      |     |     |     |   |     |     |     |     |
| Miami*             | Feb. 24 | Ν  | N  | DNP  |        |      |         |      |        |      |     |     |     |   |     |     |     |     |
| NC State*          | Feb. 27 | Ν  | N  | DNP  |        |      |         |      |        |      |     |     |     |   |     |     |     |     |

#### **PRODUCTION TRACKER**

|                      | This Season | Career |
|----------------------|-------------|--------|
| Scored 10+ Points    | -           | -      |
| Scored 20+ Points    | -           | -      |
| Scored 30+ Points    | -           | -      |
| Led Tech in Scoring  | -           | -      |
| Made 5+ 3FGs         | -           | -      |
| Led Tech in 3FGM     | -           | -      |
| Shot over 40% on 3FG | -           | -      |
| Had a Double-Double  | -           | -      |
| Had 5+ Assists       | -           | -      |
| Had Multiple Steals  | -           | -      |



|         | GP-GS | MIN  | AVG | FG-FGA | FG%  | 3FG-FGA | 3FG% | FT-FTA | FT%  | OFF-DEF-TOT | AVG | AST | AVG | TO | BLK | STL | PTS | AVG |
|---------|-------|------|-----|--------|------|---------|------|--------|------|-------------|-----|-----|-----|----|-----|-----|-----|-----|
| 2020-21 | 0-0   | 0.0  | 0.0 | 0-0    | .000 | 0-0     | .000 | 0-0    | .000 | 0-0-0       | 0.0 | 0   | 0.0 | 0  | 0   | 0   | 0   | 0.0 |
| 2021-22 | 4-0   | 12   | 3.0 | 0-1    | .000 | 0-1     | .000 | 0-0    | .000 | 0-3-3       | .75 | 0   | 0.0 | 1  | 1   | 0   | 0   | 0.0 |
| TOTAL   | 4-0   | 12.0 | 3.0 | 0-1    | .000 | 0-1     | .000 | 0-0    | .000 | 0-3-3       | .75 | 0   | 0.0 | 1  | 1   | 0   | 0   | 0.0 |

# SEASON/CAREER BESTS

#### POINTS

Season 15, at George Mason (11/14/21) Career 29, vs. Pitt (12/10/21)

#### REBOUNDS

Season 9, vs. Campbell (11/20/21) Career 8, at George Wash. (11/11/21)

#### **ASSISTS**

Season 4 (3x), last vs. UNC (2/13/22) Career 4 (4x), last vs. UNC (2/13/22)

#### BLOCKS

Season 1 (4x), last at Virginia (1/27/22) Career 1 (13x), last at Virginia (1/27/22)

#### STEALS

Season 4, vs. Boston College (2/6/22) Career 4, vs. Boston College (2/6/22)

#### **MINUTES**

Season 35, at Duke (1/13/22) Career 40, vs. NC State (3/5/21)

#### **FIELD GOALS MADE**

Season 5 (2x), last at Syracuse (2/17/22) Career 7, vs. Pitt (12/10/20)

#### FIELD GOALS ATTEMPTED

Season 9, at George Mason (11/14/21) Career 12, vs. Pitt (12/10/20)

#### 3-PT. FIELD GOALS MADE

Season 5, at George Mason (11/14/21)

Career 7, vs. Pitt (12/10/20)

#### **3-PT. FIELD GOALS ATTEMPTED**

Season 8, vs. Coppin St. (11/17/21) Career 12, vs. Pitt (12/10/20)

#### **FREE THROWS MADE**

Season 4, at Wisconsin (12/1/21) Career 8, vs. Pitt (12/10/20)

#### FREE THROWS ATTEMPTED

Season 4, at Wisconsin (12/1/21) Career 10, vs. Pitt (12/10/20)

#### **CAREER HONORS**

- 2021 ACC All-Academic Team
- Ranks in the top five in program history with a 1.2 assist to turnover ratio.

#### 2021-22 (JUNIOR)

- Leads the ACC at 42% on 3FG.
- Ranks 10th all-time at VT in 3's with 128.

#### 2020-21 (SOPHOMORE)

- Started 23 of 25 contests and averaged 8.7 points and 3.0 rebounds.
- One of the best shooters in the league, she made 60 3-pointers while shooting 38.5% from beyond the arc.
- Dropped 29 points and hit seven 3's in Tech's home win over Pitt on December 10, 2020. That game

was her first career ACC start.

#### 2019-20 (FRESHMAN)

- Played in all 30 games averaging 2.9 points and 1.3 rebounds.
- Scored a career-best nine points on 3-4 shooting beyond the arc in the win against Rice at the Coqui Classic in Puerto Rico.

#### **PERSONAL**

- Born on Jan. 9, King is the daughter of Tom and Elda King. She has one brother, Ryan King.
- King is enrolled in human nutrition, foods and exercise.

#### 2021-22 GAME-BY-GAME STATS

| OPPONENT           | DATE    | GP | GS | MIN   | FG-FGA | PCT   | 3FG-FGA | PCT   | FT-FTA | PCT   | OFF | DEF | TOT | Α | T/O | BLK | STL | PTS |
|--------------------|---------|----|----|-------|--------|-------|---------|-------|--------|-------|-----|-----|-----|---|-----|-----|-----|-----|
| Davidson           | Nov. 9  | Υ  | Υ  | 23:14 | 3-7    | .428  | 3-7     | .428  | 0-0    | .000  | 0   | 0   | 0   | 0 | 1   | 0   | 0   | 9   |
| at George Wash     | Nov. 11 | Υ  | Υ  | 28:24 | 3-6    | .500  | 3-6     | .500  | 0-0    | .000  | 0   | 8   | 8   | 0 | 1   | 0   | 0   | 9   |
| at George Mason    | Nov. 14 | Υ  | Υ  | 24:48 | 5-9    | .555  | 5-7     | .714  | 0-0    | .000  | 3   | 1   | 4   | 3 | 3   | 0   | 2   | 15  |
| Coppin State       | Nov. 17 | Υ  | Υ  | 25:57 | 3-8    | .375  | 3-8     | .375  | 0-0    | .000  | 1   | 4   | 5   | 1 | 0   | 1   | 0   | 9   |
| Campbell           | Nov. 20 | Υ  | Υ  | 28:19 | 2-4    | .500  | 2-4     | .500  | 0-0    | .000  | 1   | 8   | 9   | 2 | 1   | 1   | 1   | 6   |
| vs. Missouri St.   | Nov. 26 | Υ  | Υ  | 34:46 | 2-5    | .400  | 2-5     | .400  | 0-0    | .000  | 0   | 1   | 1   | 1 | 2   | 0   | 1   | 6   |
| vs. UT-Martin      | Nov. 27 | Ν  | N  | DNP   |        |       |         |       |        |       |     |     |     |   |     |     |     |     |
| at Wisconsin       | Dec. 1  | Υ  | Υ  | 37:21 | 2-5    | .400  | 2-5     | .400  | 4-4    | 1.000 | 0   | 3   | 3   | 1 | 0   | 0   | 0   | 10  |
| Tennessee          | Dec. 5  | Υ  | Υ  | 25:56 | 2-4    | .500  | 2-4     | .500  | 1-1    | 1.000 | 0   | 3   | 3   | 1 | 0   | 0   | 0   | 7   |
| at Liberty         | Dec. 7  | Υ  | Υ  | 24:19 | 0-7    | .000  | 0-6     | .000  | 0-0    | .000  | 0   | 2   | 2   | 2 | 2   | 1   | 1   | 0   |
| Radford            | Dec. 12 | Υ  | Υ  | 30:38 | 2-6    | .333  | 2-5     | .400  | 0-0    | .000  | 1   | 2   | 3   | 3 | 1   | 0   | 0   | 6   |
| at Florida State*  | Dec. 19 | Υ  | Υ  | 30:51 | 4-4    | 1.000 | 3-3     | 1.000 | 0-0    | .000  | 0   | 3   | 3   | 1 | 0   | 0   | 0   | 11  |
| Duke*              | Dec. 30 | Υ  | Υ  | 27:43 | 1-4    | .250  | 1-3     | .333  | 0-0    | .000  | 0   | 5   | 5   | 1 | 1   | 0   | 1   | 3   |
| at Wake Forest*    | Jan. 2  | Υ  | Υ  | 25:51 | 1-5    | .200  | 1-3     | .333  | 0-0    | .000  | 1   | 1   | 2   | 1 | 1   | 0   | 1   | 3   |
| at North Carolina* | Jan. 9  | Υ  | Υ  | 34:09 | 3-7    | .428  | 2-6     | .333  | 0-0    | .000  | 2   | 3   | 5   | 1 | 2   | 0   | 1   | 8   |
| at Duke*           | Jan. 13 | Υ  | Υ  | 35:56 | 3-8    | .375  | 2-6     | .333  | 0-1    | .000  | 1   | 0   | 1   | 1 | 0   | 0   | 1   | 8   |
| Virginia*          | Jan. 18 | Υ  | Υ  | 29:24 | 2-6    | .333  | 2-5     | .400  | 2-2    | 1.000 | 2   | 3   | 5   | 2 | 1   | 0   | 0   | 8   |
| Pitt*              | Jan. 20 | Υ  | Υ  | 18:54 | 3-5    | .600  | 3-5     | .600  | 2-3    | .666  | 0   | 2   | 2   | 1 | 0   | 0   | 0   | 11  |
| at NC State*       | Jan. 23 | Υ  | Υ  | 28:24 | 2-7    | .285  | 2-6     | .333  | 0-0    | .000  | 1   | 4   | 5   | 1 | 2   | 0   | 1   | 6   |
| at Virginia*       | Jan. 27 | Υ  | Υ  | 19:58 | 2-6    | .333  | 2-6     | .333  | 0-0    | .000  | 1   | 1   | 2   | 1 | 0   | 1   | 1   | 6   |
| at Notre Dame*     | Feb. 3  | Υ  | Υ  | 23:47 | 3-6    | .500  | 2-5     | .400  | 0-0    | .000  | 1   | 0   | 1   | 0 | 2   | 0   | 0   | 8   |
| Boston College*    | Feb. 6  | Υ  | Υ  | 27:34 | 2-7    | .285  | 1-6     | .166  | 3-3    | 1.000 | 1   | 2   | 3   | 0 | 0   | 0   | 4   | 8   |
| Clemson*           | Feb. 8  | Υ  | Υ  | 33:43 | 3-8    | .375  | 2-6     | .333  | 0-0    | .000  | 0   | 1   | 1   | 4 | 1   | 0   | 1   | 8   |
| Georgia Tech*      | Feb. 10 | Υ  | Υ  | 30:56 | 1-3    | .333  | 1-2     | .500  | 0-0    | .000  | 0   | 1   | 1   | 4 | 0   | 0   | 1   | 3   |
| North Carolina*    | Feb. 13 | Υ  | Υ  | 32:38 | 2-4    | .500  | 2-4     | .500  | 0-0    | .000  | 0   | 3   | 3   | 4 | 1   | 1   | 1   | 6   |
| at Syracuse*       | Feb. 17 | Υ  | Υ  | 30:34 | 5-8    | .625  | 4-6     | .666  | 0-0    | .000  | 1   | 1   | 2   | 3 | 2   | 0   | 0   | 14  |
| at Louisville*     | Feb. 20 | Υ  | Υ  | 25:26 | 1-5    | .200  | 1-5     | .200  | 0-0    | .000  | 1   | 1   | 2   | 2 | 0   | 0   | 0   | 3   |
| Miami*             | Feb. 24 | Υ  | Υ  | 36:18 | 2-6    | .333  | 2-6     | .333  | 3-4    | .750  | 1   | 2   | 3   | 1 | 0   | 0   | 2   | 9   |
| NC State*          | Feb. 27 | Υ  | Υ  | 31:03 | 2-8    | .250  | 1-5     | .200  | 0-0    | .000  | 1   | 2   | 3   | 1 | 0   | 0   | 0   | 5   |

#### **PRODUCTION TRACKER**


|                      | iiiis Seasoii | Career |
|----------------------|---------------|--------|
| Scored 10+ Points    | 5             | 14     |
| Scored 20+ Points    | 0             | 1      |
| Scored 30+ Points    | 0             | 0      |
| Led Tech in Scoring  | 0             | 1      |
| Made 5+ 3FGs         | 1             | 4      |
| Led Tech in 3FGM     | 6             | 13     |
| Shot over 40% on 3FG | 13            | 37     |
| Had a Double-Double  | 0             | 0      |
| Had 5+ Assists       | 0             | 0      |
| Had Multiple Steals  | 3             | 9      |
|                      |               |        |

This Season Career



|         | GP-GS | MIN  | AVG  | FG-FGA  | FG%  | 3FG-FGA | 3FG% | FT-FTA | FT%  | OFF-DEF-TOT | AVG | AST | AVG | TO | BLK | STL | PTS | AVG |
|---------|-------|------|------|---------|------|---------|------|--------|------|-------------|-----|-----|-----|----|-----|-----|-----|-----|
| 2019-20 | 30-0  | 413  | 13.7 | 28-90   | .311 | 26-80   | .325 | 5-7    | .714 | 21-19-40    | 1.3 | 13  | 0.4 | 17 | 3   | 9   | 87  | 2.9 |
| 2020-21 | 25-23 | 773  | 30.9 | 66-171  | .386 | 60-156  | .385 | 25-32  | .781 | 20-55-75    | 3.0 | 29  | 1.2 | 19 | 6   | 18  | 217 | 8.7 |
| 2021-22 | 28-28 | 807  | 28.8 | 66-168  | .393 | 58-145  | .400 | 17-20  | .850 | 20-67-87    | 3.1 | 43  | 1.5 | 24 | 5   | 21  | 207 | 7.4 |
| TOTAL   | 83-51 | 1995 | 24.0 | 160-429 | .373 | 144-381 | .378 | 47-59  | .796 | 61-141-202  | 2.4 | 85  | 1.0 | 60 | 14  | 48  | 511 | 6.2 |

# 23 KAYANA TRAYLOR



POINTS

Season 18, vs. Davidson (11/9/21) Career 31, at Michigan State (2/21/21)

REBOUNDS

Season 6 (2x), last vs. Pitt (1/20/22) Career 8, vs. Valparaiso (12/6/20)

**ASSISTS** 

Season 4 (3x), last at FSU (12/19/21) Career 9, vs. Northern Illinois (11/24/19)

BLOCKS

Season ·

Career 2 (3x), last vs. Wisco (1/21/21)

STEALS

Season 2, vs. Davidson (11/9/21) Career 4, at Indiana (3/3/19)

MINUTES

Season 38, vs. UT-Martin (11/27/21) Career 40, vs. Iowa (3/10/21)

FIELD GOALS MADE

Season 7, vs. Davidson (11/9/21) Career 10, at Michigan State (2/21/21)

FIELD GOALS ATTEMPTED

Season 10, vs. Davidson (11/9/21) Career 20, at Michigan State (2/21/21)

**3-PT. FIELD GOALS MADE** 

Season 3 (3x), last vs. Coppin St. (11/17/21) Career 4 (2x), last at Mich. St. (2/21/21)

**3-PT. FIELD GOALS ATTEMPTED** 

Season 5 (2x), last at George Wash. (11/11/21)

Career 7 (4x)

FREE THROWS MADE

Season 8, at FSU (12/19/21) Career 10, at Michigan State (2/21/21)

**FREE THROWS ATTEMPTED** 

Season 10, at FSU (12/19/21)

Career 13, at Michigan State (2/21/21)

#### **NICKNAME**

· Known around the program as "KT"

#### **CAREER HONORS (VIRGINIA TECH)**

 Scored the 1,000th point of her career Feb. 8, 2022 vs. Clemson.

#### **CAREER HONORS (PURDUE)**

- Appeared in 88 games with 70 starts
- Averaged 8.8 points, 3.5 assists and 2.2 rebounds over 27.6 minutes per game
- Moved up to 17th in program history with 311 career assists, just the 18th player to top 300 assists at Purdue
- Ranked 14th in program history with a career assist-to-turnover ratio at 1.25
- Dished out 221 assists over the first two seasons, becoming the sixth player in program history to

amass 100 dimes as a freshman and a sophomore

- Career 38.8% shooter from the field with a 29.8% clip from distance
- Topped 10 points in 34 career games, with four over 20 points
- Notched 29 games with at least five assists, 39 games with a 3-pointer and 17 with multiple triples
- Led the team in scoring 17 times, rebounds twice, assists 43 times, steals 18 times and blocks three times
- Second Team All-Big Ten by the coaches and Honorable Mention All-Big Ten by the media
- Two-time Academic All-Big Ten honoree

#### 2021-22 GAME-BY-GAME STATS

| OPPONENT           | DATE    | GP | GS | MIN   | FG-FGA | PCT  | 3FG-FGA | PCT   | FT-FTA | PCT   | OFF | DEF | TOT | Α | T/O | BLK | STL | PTS |
|--------------------|---------|----|----|-------|--------|------|---------|-------|--------|-------|-----|-----|-----|---|-----|-----|-----|-----|
| Davidson           | Nov. 9  | Υ  | Ν  | 20:28 | 7-10   | .700 | 3-5     | .600  | 1-3    | .333  | 0   | 2   | 2   | 1 | 0   | 0   | 2   | 18  |
| at George Wash     | Nov. 11 | Υ  | N  | 20:37 | 3-8    | .375 | 3-5     | .600  | 2-2    | 1.000 | 0   | 1   | 1   | 3 | 1   | 0   | 0   | 11  |
| at George Mason    | Nov. 14 | Υ  | N  | 24:50 | 1-6    | .166 | 1-4     | .250  | 3-4    | .750  | 0   | 3   | 3   | 4 | 1   | 0   | 1   | 6   |
| Coppin State       | Nov. 17 | Υ  | N  | 21:50 | 6-7    | .857 | 3-4     | .750  | 0-0    | .000  | 0   | 3   | 3   | 2 | 1   | 0   | 0   | 15  |
| Campbell           | Nov. 20 | Υ  | N  | 29:11 | 1-6    | .166 | 0-2     | .000  | 4-4    | 1.000 | 1   | 5   | 6   | 4 | 0   | 0   | 0   | 6   |
| vs. Missouri St.   | Nov. 26 | Υ  | N  | 27:20 | 3-5    | .600 | 2-2     | 1.000 | 4-5    | .800  | 0   | 2   | 2   | 1 | 2   | 0   | 1   | 12  |
| vs. UT-Martin      | Nov. 27 | Υ  | Υ  | 38:16 | 4-14   | .285 | 2-8     | .250  | 1-2    | .500  | 1   | 2   | 3   | 2 | 0   | 0   | 1   | 11  |
| at Wisconsin       | Dec. 1  | Υ  | N  | 34:48 | 4-7    | .571 | 1-2     | .500  | 1-2    | .500  | 0   | 3   | 3   | 2 | 0   | 0   | 0   | 10  |
| Tennessee          | Dec. 5  | Υ  | N  | 24:19 | 0-2    | .000 | 0-1     | .000  | 0-0    | .000  | 0   | 3   | 3   | 2 | 0   | 0   | 0   | 0   |
| at Liberty         | Dec. 7  | Υ  | Ν  | 24:22 | 1-7    | .142 | 0-4     | .000  | 0-0    | .000  | 0   | 1   | 1   | 2 | 2   | 0   | 1   | 2   |
| Radford            | Dec. 12 | Υ  | N  | 30:13 | 5-9    | .555 | 1-3     | .333  | 4-4    | 1.000 | 1   | 2   | 3   | 2 | 2   | 0   | 1   | 15  |
| at Florida State*  | Dec. 19 | Υ  | N  | 23:36 | 3-7    | .428 | 0-2     | .000  | 8-10   | .800  | 1   | 1   | 2   | 4 | 3   | 0   | 0   | 14  |
| Duke*              | Dec. 30 | Υ  | Υ  | 32:20 | 3-8    | .375 | 1-3     | .333  | 6-6    | 1.000 | 0   | 1   | 1   | 2 | 2   | 0   | 0   | 13  |
| at Wake Forest*    | Jan. 2  | Υ  | Υ  | 34:47 | 5-10   | .500 | 2-5     | .400  | 3-4    | .750  | 0   | 2   | 2   | 1 | 4   | 0   | 2   | 15  |
| at North Carolina* | Jan. 9  | Υ  | Υ  | 31:12 | 2-9    | .222 | 0-4     | .000  | 1-2    | .500  | 0   | 5   | 5   | 1 | 2   | 0   | 0   | 5   |
| at Duke*           | Jan. 13 | Υ  | Υ  | 25:01 | 2-6    | .333 | 1-2     | .500  | 2-2    | 1.000 | 0   | 1   | 1   | 3 | 0   | 0   | 1   | 7   |
| Virginia*          | Jan. 18 | Υ  | Υ  | 32:20 | 5-10   | .500 | 2-5     | .400  | 5-5    | 1.000 | 0   | 1   | 1   | 1 | 1   | 0   | 0   | 17  |
| Pitt*              | Jan. 20 | Υ  | Υ  | 32:49 | 2-7    | .285 | 1-1     | 1.000 | 7-7    | 1.000 | 0   | 6   | 6   | 1 | 1   | 0   | 0   | 12  |
| at NC State*       | Jan. 23 | Υ  | Υ  | 33:08 | 3-7    | .428 | 0-3     | .000  | 0-0    | .000  | 0   | 3   | 3   | 0 | 1   | 0   | 0   | 4   |
| at Virginia*       | Jan. 27 | Υ  | Ν  | 29:22 | 3-7    | .428 | 0-1     | .000  | 1-2    | .500  | 1   | 3   | 4   | 0 | 0   | 0   | 1   | 7   |
| at Notre Dame*     | Feb. 3  | Υ  | Ν  | 28:28 | 5-11   | .454 | 1-2     | .500  | 5-7    | .714  | 1   | 1   | 2   | 1 | 3   | 0   | 1   | 16  |
| Boston College*    | Feb. 6  | Υ  | Ν  | 19:49 | 2-3    | .667 | 0-1     | .000  | 3-4    | .750  | 0   | 1   | 1   | 1 | 3   | 0   | 0   | 7   |
| Clemson*           | Feb. 8  | Υ  | Ν  | 25:07 | 2-7    | .286 | 0-4     | .000  | 2-4    | .500  | 1   | 3   | 4   | 3 | 2   | 0   | 1   | 6   |
| Georgia Tech*      | Feb. 10 | Υ  | Ν  | 18:41 | 5-6    | .830 | 0-1     | .000  | 4-6    | .666  | 0   | 3   | 3   | 2 | 0   | 0   | 0   | 14  |
| North Carolina*    | Feb. 13 | Υ  | Ν  | 13:24 | 1-5    | .200 | 0-3     | .000  | 1-2    | .500  | 0   | 0   | 0   | 0 | 1   | 0   | 0   | 3   |
| at Syracuse*       | Feb. 17 | Υ  | N  | 19:23 | 4-7    | .571 | 2-2     | 1.000 | 4-4    | 1.000 | 0   | 2   | 2   | 2 | 1   | 0   | 0   | 14  |
| at Louisville*     | Feb. 20 | Υ  | Ν  | 23:55 | 2-4    | .500 | 1-2     | .500  | 6-7    | .857  | 0   | 0   | 0   | 2 | 3   | 0   | 0   | 11  |
| Miami*             | Feb. 24 | Υ  | N  | 17:49 | 3-5    | .600 | 0-1     | .000  | 0-1    | .000  | 1   | 0   | 1   | 1 | 2   | 0   | 0   | 6   |
| NC State*          | Feb. 27 | Υ  | Ν  | 14:44 | 2-4    | .500 | 0-1     | .000  | 3-3    | 1.000 | 1   | 1   | 2   | 2 | 1   | 0   | 0   | 7   |

#### PRODUCTION TRACKER

|                      | This Season | VI Career |
|----------------------|-------------|-----------|
| Scored 10+ Points    | 16          | Same      |
| Scored 20+ Points    | 0           | Same      |
| Scored 30+ Points    | 0           | Same      |
| Led Tech in Scoring  | 2           | Same      |
| Made 5+ 3FGs         | 0           | Same      |
| Led Tech in 3FGM     | 4           | Same      |
| Shot over 40% on 3FG | 12          | Same      |
| Had a Double-Double  | 0           | Same      |
| Had 5+ Assists       | 0           | Same      |
| Had Multiple Steals  | 1           | Same      |
|                      |             |           |



|         | GP-GS  | MIN  | AVG  | FG-FGA  | FG%  | 3FG-FGA | 3FG% | FT-FTA  | FT%  | OFF-DEF-TOT | AVG | AST | AVG | TO  | BLK | STL | PTS  | AVG  |
|---------|--------|------|------|---------|------|---------|------|---------|------|-------------|-----|-----|-----|-----|-----|-----|------|------|
| 2018-19 | 33-22  | 846  | 25.6 | 68-178  | .382 | 17-60   | .283 | 64-90   | .711 | 15-49-64    | 1.9 | 119 | 3.7 | 88  | 7   | 32  | 217  | 6.6  |
| 2019-20 | 32-25  | 783  | 24.5 | 67-169  | .396 | 18-54   | .333 | 58-79   | .734 | 10-58-68    | 2.1 | 109 | 3.2 | 91  | 2   | 19  | 210  | 6.6  |
| 2020-21 | 23-23  | 802  | 34.9 | 111-287 | .387 | 26-91   | .286 | 96-120  | .800 | 12-52-64    | 2.8 | 90  | 3.9 | 69  | 5   | 27  | 344  | 15.0 |
| 2021-22 | 29-8   | 752  | 25.9 | 89-204  | .436 | 27-83   | .325 | 81-101  | .802 | 12-58-70    | 2.4 | 52  | 1.8 | 39  | 0   | 16  | 286  | 9.9  |
| TOTAL   | 117-78 | 3183 | 27.2 | 335-838 | .399 | 88-288  | .306 | 299-390 | .767 | 49-217-266  | 2.3 | 363 | 3.1 | 287 | 14  | 94  | 1057 | 9.0  |

# 24 EMILY LYTLE

Memphis, TN (Evangelical Christian School/Little Rock/Liberty)



**POINTS** 

Season 13, at George Mason (11/14/21) Career 30, at Memphis (12/6/20)

REBOUNDS

Season 6, at George Wash. (11/11/21) Career 10 (3x), last at Hampton (12/14/19)

ASSISTS

Season 3, at George Wash. (11/11/21) Career 6, vs. Lipscomb (1/2/21)

**BLOCKS** 

Season 1 (2x), last at Virginia (1/27/22)

Career 2 (5x)

STEALS

Season 2, at Wake Forest (1/2/22) Career 4, at Memphis (12/6/20)

**MINUTES** 

Season 28, at Louisville (2/20/22)

Career \*Unavailable

**FIELD GOALS MADE** 

Season 5, at George Mason (11/14/21) Career 12, at Memphis (12/6/20)

**FIELD GOALS ATTEMPTED** 

Season 10 (2x), last at UNC (1/9/22) Career 20, at Memphis (12/6/20)

3-PT. FIELD GOALS MADE

Season 3 (2x), last vs. Miami (2/24/22) Career 6, vs. Stetson (2/28/21)

**3-PT. FIELD GOALS ATTEMPTED** 

Season 7, at George Mason (11/14/21) Career 12 (4x)

....

**FREE THROWS MADE** 

Season 4, vs. Coppin St. (11/17/21) Career 12 (2x), last vs Kenn. St. (3/7/20)

FREE THROWS ATTEMPTED

Season 4 (2x), last vs. Campbell (11/20/21) Career 16, vs. Kennesaw State (3/7/20) Lytle starred at Liberty for the past three years scoring 1,153 points and shooting better than 42% from the field. Adept at the long ball, Lytle scored 171 3's during her time with the Flames.

"I choose Tech because I've played against them the past three years and I've always admired their style of play," Lytle said of signing with the Hokies. "I know that Coach Brooks is a family man, a man of faith and I felt at peace throughout the whole recruiting process at Virginia Tech. I am excited to start this next chapter!"

Lytle, a 5-foot-11 guard/forward from Memphis, led the Flames to a 19-8 record in 2020-21, earning First Team All-Conference honors after averaging 14.7 points per game and 5.0 rebounds, both career highs.

For her career in Lynchburg, Lytle started in 86 of 90 games played, scored 12.8 points per game and pulled down 4.4 rebounds. She has a career shooting percentage of 42%, which includes 35% from 3-point range.

Lytle suited up against the Hokies in each of the last three seasons, scoring 13, 19 and 14 points respectively in those contests.

Her name is plastered across the Flame record books as she occupies 13th all-time in scoring, owns the single season record for 3-pointers with 64 in 2019, her 39.1% mark from beyond the arc in 2021 is the best for a single campaign and her 34 consecutive made free throws in 2020 are also a program best.

#### 2021-22 GAME-BY-GAME STATS

| OPPONENT           | DATE    | GP | GS | MIN   | FG-FGA | PCT  | 3FG-FGA | PCT  | FT-FTA | PCT   | OFF | DEF | TOT | Α | T/O | BLK | STL | PTS |
|--------------------|---------|----|----|-------|--------|------|---------|------|--------|-------|-----|-----|-----|---|-----|-----|-----|-----|
| Davidson           | Nov. 9  | Υ  | Ν  | 17:28 | 2-4    | .500 | 0-2     | .000 | 0-0    | .000  | 1   | 1   | 2   | 2 | 1   | 0   | 0   | 4   |
| at George Wash     | Nov. 11 | Υ  | N  | 23:43 | 3-5    | .600 | 0-1     | .000 | 0-0    | .000  | 2   | 4   | 6   | 3 | 2   | 0   | 0   | 6   |
| at George Mason    | Nov. 14 | Υ  | Υ  | 26:36 | 5-10   | .500 | 3-7     | .428 | 0-0    | .000  | 2   | 3   | 5   | 0 | 1   | 0   | 0   | 13  |
| Coppin State       | Nov. 17 | Υ  | Υ  | 19:10 | 2-7    | .285 | 1-5     | .200 | 4-4    | 1.000 | 2   | 1   | 3   | 2 | 0   | 0   | 0   | 9   |
| Campbell           | Nov. 20 | Υ  | Υ  | 27:53 | 2-8    | .250 | 1-2     | .500 | 2-4    | .500  | 3   | 2   | 5   | 1 | 1   | 0   | 0   | 7   |
| vs. Missouri St.   | Nov. 26 | Υ  | Υ  | 12:16 | 1-3    | .333 | 0-2     | .000 | 3-3    | 1.000 | 1   | 0   | 1   | 0 | 2   | 0   | 1   | 5   |
| vs. UT-Martin      | Nov. 27 | Υ  | Υ  | 21:17 | 3-6    | .500 | 1-4     | .250 | 0-0    | .000  | 1   | 1   | 2   | 1 | 1   | 0   | 1   | 7   |
| at Wisconsin       | Dec. 1  | Υ  | Υ  | 21:23 | 2-5    | .400 | 0-2     | .000 | 0-1    | .000  | 1   | 1   | 2   | 2 | 2   | 0   | 0   | 4   |
| Tennessee          | Dec. 5  | Υ  | N  | 21:18 | 1-2    | .500 | 1-2     | .000 | 0-0    | .000  | 2   | 2   | 4   | 2 | 1   | 0   | 1   | 3   |
| at Liberty         | Dec. 7  | Υ  | N  | 18:43 | 2-6    | .333 | 1-4     | .250 | 3-4    | .750  | 0   | 1   | 1   | 0 | 2   | 1   | 1   | 8   |
| Radford            | Dec. 12 | Υ  | Υ  | 16:45 | 1-2    | .500 | 1-2     | .500 | 0-0    | .000  | 1   | 2   | 3   | 2 | 0   | 0   | 0   | 3   |
| at Florida State*  | Dec. 19 | Υ  | N  | 2:19  | 0-0    | .000 | 0-0     | .000 | 0-0    | .000  | 0   | 0   | 0   | 0 | 0   | 0   | 0   | 0   |
| Duke*              | Dec. 30 | Υ  | N  | 11:49 | 0-1    | .000 | 0-1     | .000 | 0-0    | .000  | 0   | 2   | 2   | 1 | 1   | 0   | 0   | 0   |
| at Wake Forest*    | Jan. 2  | Υ  | N  | 22:40 | 0-3    | .000 | 0-2     | .000 | 2-2    | 1.000 | 1   | 4   | 5   | 1 | 1   | 0   | 2   | 2   |
| at North Carolina* | Jan. 9  | Υ  | N  | 20:05 | 1-10   | .100 | 1-4     | .250 | 3-4    | .750  | 2   | 3   | 5   | 2 | 1   | 0   | 1   | 6   |
| at Duke*           | Jan. 13 | Υ  | N  | 3:59  | 0-2    | .000 | 0-1     | .000 | 0-0    | .000  | 1   | 0   | 1   | 0 | 0   | 0   | 0   | 0   |
| Virginia*          | Jan. 18 | Υ  | Ν  | 3:01  | 0-1    | .000 | 0-1     | .000 | 0-0    | .000  | 0   | 0   | 0   | 0 | 1   | 0   | 0   | 0   |
| Pitt*              | Jan. 20 | Υ  | Ν  | 4:55  | 0-0    | .000 | 0-0     | .000 | 0-0    | .000  | 0   | 0   | 0   | 0 | 0   | 0   | 0   | 0   |
| at NC State*       | Jan. 23 | Υ  | N  | 10:01 | 0-1    | .000 | 0-1     | .000 | 2-2    | 1.000 | 1   | 2   | 3   | 0 | 0   | 0   | 0   | 2   |
| at Virginia*       | Jan. 27 | Υ  | N  | 18:38 | 3-6    | .500 | 0-1     | .000 | 1-4    | .250  | 4   | 1   | 5   | 0 | 1   | 1   | 1   | 7   |
| at Notre Dame*     | Feb. 3  | Υ  | Ν  | 26:20 | 3-5    | .600 | 2-4     | .500 | 0-0    | .000  | 0   | 1   | 1   | 1 | 2   | 0   | 0   | 8   |
| Boston College*    | Feb. 6  | Υ  | N  | 8:53  | 0-1    | .000 | 0-0     | .000 | 2-2    | 1.000 | 2   | 1   | 3   | 0 | 2   | 0   | 0   | 2   |
| Clemson*           | Feb. 8  | Υ  | N  | 2:42  | 0-2    | .000 | 0-2     | .000 | 0-0    | .000  | 0   | 0   | 0   | 0 | 0   | 0   | 0   | 0   |
| Georgia Tech*      | Feb. 10 | Υ  | N  | 5:23  | 0-0    | .000 | 0-0     | .000 | 0-0    | .000  | 1   | 2   | 3   | 0 | 0   | 0   | 0   | 0   |
| North Carolina*    | Feb. 13 | Υ  | N  | 5:21  | 0-1    | .000 | 0-1     | .000 | 0-0    | .000  | 1   | 0   | 1   | 0 | 1   | 0   | 0   | 2   |
| at Syracuse*       | Feb. 17 | Υ  | N  | 14:40 | 1-3    | .333 | 0-1     | .000 | 2-2    | 1.000 | 1   | 1   | 2   | 0 | 0   | 0   | 0   | 4   |
| at Louisville*     | Feb. 20 | Υ  | N  | 28:16 | 2-6    | .333 | 1-4     | .250 | 1-4    | .250  | 2   | 4   | 6   | 0 | 1   | 1   | 0   | 6   |
| Miami*             | Feb. 24 | Υ  | N  | 21:40 | 4-8    | .500 | 3-5     | .600 | 1-2    | .500  | 1   | 4   | 5   | 2 | 2   | 0   | 1   | 12  |
| NC State*          | Feb. 27 | Υ  | N  | 14:39 | 0-1    | .000 | 0-1     | .000 | 0-0    | .000  | 0   | 1   | 1   | 0 | 0   | 0   | 1   | 0   |

This Season VT Career

#### PRODUCTION TRACKER

| Scored 10+ Points    | 2 | Same |
|----------------------|---|------|
| Scored 20+ Points    | 0 | Same |
| Scored 30+ Points    | 0 | Same |
| Led Tech in Scoring  | 0 | Same |
| Made 5+ 3FGs         | 0 | Same |
| Led Tech in 3FGM     | 1 | Same |
| Shot over 40% on 3FG | 4 | Same |
| Had a Double-Double  | 0 | Same |
| Had 5+ Assists       | 0 | Same |
| Had Multiple Steals  | 1 | Same |



|         | GP-GS  | MIN  | AVG  | FG-FGA   | FG%  | 3FG-FGA | 3FG% | FT-FTA  | FT%  | OFF-DEF-TOT | AVG | AST | AVG | TO  | BLK | STL | PTS  | AVG  |
|---------|--------|------|------|----------|------|---------|------|---------|------|-------------|-----|-----|-----|-----|-----|-----|------|------|
| 2016-17 | 22-3   | 222  | 10.1 | 16-50    | .320 | 7-28    | .250 | 7-10    | .700 | 17-7-24     | 1.1 | 10  | 0.5 | 24  | 2   | 4   | 46   | 2.1  |
| 2017-18 | 0-0    | 0.0  | 0.0  | 0-0      | .000 | 0-0     | .000 | 0-0     | .000 | 0-0-0       | 0.0 | 0   | 0.0 | 0   | 0   | 0   | 0    | 0.0  |
| 2018-19 | 32-32  | 862  | 26.9 | 122-296  | .412 | 64-172  | .372 | 89-118  | .754 | 49-71-120   | 3.8 | 31  | 0.9 | 74  | 12  | 31  | 397  | 12.4 |
| 2019-20 | 31-27  | 902  | 29.1 | 118-328  | .360 | 53-174  | .305 | 71-87   | .816 | 48-100-148  | 4.8 | 42  | 1.3 | 75  | 6   | 23  | 360  | 11.6 |
| 2020-21 | 27-27  | 692  | 25.6 | 139-277  | .502 | 54-138  | .391 | 64-74   | .865 | 41-94-135   | 5.0 | 36  | 1.3 | 46  | 4   | 20  | 396  | 14.7 |
| 2021-22 | 29-6   | 452  | 15.6 | 38-109   | .349 | 16-62   | .258 | 28-40   | .700 | 33-44-77    | 2.7 | 22  | 0.9 | 26  | 4   | 11  | 120  | 4.2  |
| TOTAL   | 141-96 | 3130 | 22.2 | 433-1060 | .409 | 194-574 | .338 | 259-329 | .787 | 188-316-504 | 3.6 | 141 | 1.1 | 245 | 28  | 89  | 1319 | 9.4  |

# 31 ROCHELLE NORRIS



**POINTS** 

Season

10 (3x), last vs. Norfolk St (12/15/19) Career

REBOUNDS Season

9, vs. Oklahoma State (1/16/21) Career

**ASSISTS** 

Season

2, vs. James Madison (12/13/20)

Career **BLOCKS** 

Season

Career 3 (3x), last at low St. (2/29/20)

STEALS

Season

Career 2, vs. Michigan State (12/21/19)

MINUTES

Season

Career

FIELD GOALS MADE

Season

5 (2x), last vs. New Mexico (11/29/19) Career

**FIELD GOALS ATTEMPTED** 

Season

8, vs. Saint Francis (11/7/19) Career

**3-PT. FIELD GOALS MADE** 

Season

Career

**3-PT. FIELD GOALS ATTEMPTED** 

Season

Career

**FREE THROWS MADE** 

Season

Career 2 (4x)

**FREE THROWS ATTEMPTED** 

Season

Career 3, vs. James Madison (12/13/20)

#### **NICKNAME**

• Known around the program as "Ro"

#### 2021-22 (R-SOPHOMORE)

• Will not feature this season as she rehabs from a knee injury suffered in the summer of 2021.

#### **PRIOR TO TECH**

Norris, a 6-foot-5 center from Stafford, Virginia, played for three seasons at West Virginia where she featured in 39 games, starting 11 times.

"I chose Virginia Tech because I believe they have the ability to get me to where I need to be," Norris said of her commitment. "It's a family atmosphere and I'm excited to get started."

This past season, she suited up 13 times for the Mountaineers scoring 42 points and pulling down 46 rebounds. She also posted 11 blocks in limited action.

For her WVU career, Norris averaged 3.4 points, shooting 53.7% and had 4.0 rebounds per contest.

During her prep career, Norris was rated the No. 70 overall recruit in the 2018 HoopGurlz Recruiting rankings and 15th for post players.

#### 2021-22 GAME-BY-GAME STATS

| OPPONENT           | DATE    | GP | GS | MIN | FG-FGA | PCT | 3FG-FGA | PCT | FT-FTA | PCT | OFF | DEF | TOT | Α | T/O | BLK | STL | PTS |
|--------------------|---------|----|----|-----|--------|-----|---------|-----|--------|-----|-----|-----|-----|---|-----|-----|-----|-----|
| Davidson           | Nov. 9  | Ν  | Ν  | DNP |        |     |         |     |        |     |     |     |     |   |     |     |     |     |
| at George Wash     | Nov. 11 | Ν  | Ν  | DNP |        |     |         |     |        |     |     |     |     |   |     |     |     |     |
| at George Mason    | Nov. 14 | Ν  | Ν  | DNP |        |     |         |     |        |     |     |     |     |   |     |     |     |     |
| Coppin State       | Nov. 17 | N  | N  | DNP |        |     |         |     |        |     |     |     |     |   |     |     |     |     |
| Campbell           | Nov. 20 | Ν  | Ν  | DNP |        |     |         |     |        |     |     |     |     |   |     |     |     |     |
| vs. Missouri St.   | Nov. 26 | Ν  | Ν  | DNP |        |     |         |     |        |     |     |     |     |   |     |     |     |     |
| vs. UT-Martin      | Nov. 27 | Ν  | N  | DNP |        |     |         |     |        |     |     |     |     |   |     |     |     |     |
| at Wisconsin       | Dec. 1  | Ν  | N  | DNP |        |     |         |     |        |     |     |     |     |   |     |     |     |     |
| Tennessee          | Dec. 5  | N  | N  | DNP |        |     |         |     |        |     |     |     |     |   |     |     |     |     |
| at Liberty         | Dec. 7  | Ν  | N  | DNP |        |     |         |     |        |     |     |     |     |   |     |     |     |     |
| Radford            | Dec. 12 | N  | N  | DNP |        |     |         |     |        |     |     |     |     |   |     |     |     |     |
| at Florida State*  | Dec. 19 | N  | N  | DNP |        |     |         |     |        |     |     |     |     |   |     |     |     |     |
| Duke*              | Dec. 30 | Ν  | N  | DNP |        |     |         |     |        |     |     |     |     |   |     |     |     |     |
| at Wake Forest*    | Jan. 2  | N  | N  | DNP |        |     |         |     |        |     |     |     |     |   |     |     |     |     |
| at North Carolina* | Jan. 9  | N  | N  | DNP |        |     |         |     |        |     |     |     |     |   |     |     |     |     |
| at Duke*           | Jan. 13 | Ν  | N  | DNP |        |     |         |     |        |     |     |     |     |   |     |     |     |     |
| Virginia*          | Jan. 18 | N  | N  | DNP |        |     |         |     |        |     |     |     |     |   |     |     |     |     |
| Pitt*              | Jan. 20 | Ν  | N  | DNP |        |     |         |     |        |     |     |     |     |   |     |     |     |     |
| at NC State*       | Jan. 23 | Ν  | N  | DNP |        |     |         |     |        |     |     |     |     |   |     |     |     |     |
| at Virginia*       | Jan. 27 | N  | N  | DNP |        |     |         |     |        |     |     |     |     |   |     |     |     |     |
| at Notre Dame*     | Feb. 3  | Ν  | N  | DNP |        |     |         |     |        |     |     |     |     |   |     |     |     |     |
| Boston College*    | Feb. 6  | Ν  | N  | DNP |        |     |         |     |        |     |     |     |     |   |     |     |     |     |
| Clemson*           | Feb. 8  | N  | N  | DNP |        |     |         |     |        |     |     |     |     |   |     |     |     |     |
| Georgia Tech*      | Feb. 10 | N  | N  | DNP |        |     |         |     |        |     |     |     |     |   |     |     |     |     |
| North Carolina*    | Feb. 13 | Ν  | N  | DNP |        |     |         |     |        |     |     |     |     |   |     |     |     |     |
| at Syracuse*       | Feb. 17 | N  | N  | DNP |        |     |         |     |        |     |     |     |     |   |     |     |     |     |
| at Louisville*     | Feb. 20 | N  | N  | DNP |        |     |         |     |        |     |     |     |     |   |     |     |     |     |
| Miami*             | Feb. 24 | N  | N  | DNP |        |     |         |     |        |     |     |     |     |   |     |     |     |     |
| NC State*          | Feb. 27 | Ν  | N  | DNP |        |     |         |     |        |     |     |     |     |   |     |     |     |     |

This Season VT Career

#### **PRODUCTION TRACKER**

|                      | 11113 3643011 | VI Career |
|----------------------|---------------|-----------|
| Scored 10+ Points    | -             | -         |
| Scored 20+ Points    | -             | -         |
| Scored 30+ Points    | -             | -         |
| Led Tech in Scoring  | -             | -         |
| Made 5+ 3FGs         | -             | -         |
| Led Tech in 3FGM     | -             | -         |
| Shot over 40% on 3FG | -             | -         |
| Had a Double-Double  | -             | -         |
| Had 5+ Assists       | -             | -         |
| Had Multiple Steals  | -             | -         |
|                      |               |           |



|         | GP-GS | MIN | AVG  | FG-FGA | FG%  | 3FG-FGA | 3FG% | FT-FTA | FT%  | OFF-DEF-TOT | AVG | AST | AVG | TO | BLK | STL | PTS | AVG |
|---------|-------|-----|------|--------|------|---------|------|--------|------|-------------|-----|-----|-----|----|-----|-----|-----|-----|
| 2018-19 | 0-0   | 0.0 | 0.0  | 0-0    | .000 | 0-0     | .000 | 0-0    | .000 | 0-0-0       | 0.0 | 0   | 0.0 | 0  | 0   | 0   | 0   | 0.0 |
| 2019-20 | 26-9  | 429 | 16.5 | 40-72  | .556 | 0-0     | .000 | 11-19  | .579 | 29-81-110   | 4.2 | 2   | 0.1 | 36 | 31  | 6   | 91  | 3.5 |
| 2020-21 | 13-2  | 177 | 13.6 | 18-36  | .500 | 0-0     | .000 | 6-13   | .462 | 15-31-46    | 3.5 | 4   | 0.3 | 12 | 11  | 3   | 42  | 3.2 |
| 2021-22 | 0-0   | 0   | 0.0  | 0-0    | .000 | 0-0     | .000 | 0-0    | .000 | 0-0-0       | 0.0 | 0   | 0.0 | 0  | 0   | 0   | 0   | 0.0 |
| TOTAL   | 39-11 | 608 | 15.6 | 58-108 | .537 | 0-0     | .000 | 17-32  | .531 | 44-112-156  | 4.0 | 6   | 0.2 | 48 | 42  | 9   | 133 | 3.4 |



#### POINTS

Season 34 (2x), last at FSU (12/19/21) Career 34 (2x), last at FSU (12/19/21)

#### REBOUNDS

Season 18, at Wake Forest (1/2/22) Career 21, vs. Wake Forest (1/17/21)

#### **ASSISTS**

Season 4, at George Mason (11/14/21) Career 6, vs. Pitt (12/10/21)

#### **BLOCKS**

Season 6 (2x), last vs. Virginia (1/18/22) Career 8, at Notre Dame (2/20/20)

#### STEALS

Season 2 vs. Missouri State (11/26/21) Career 3 (10x), last vs. Louisville (1/7/20)

#### MINUTES

Season 40, vs. Tennessee (12/5/21) Career 43, vs. NC State (1/28/21)

#### **FIELD GOALS MADE**

Season 17, at George Wash. (11/11/21) Career 17, at George Wash. (11/11/21)

#### FIELD GOALS ATTEMPTED

Season 21, at George Wash. (11/11/21) Career 22, at NC State (1/24/21)

#### 3-PT. FIELD GOALS MADE

Season 1, vs. Campbell (11/20/21) Career 1 (5x), last vs. Campbell (11/20/21)

#### 3-PT. FIELD GOALS ATTEMPTED

Season 2, at Notre Dame 2/3/22) Career 2 (2x), last at ND Irish (2/3/22)

#### **FREE THROWS MADE**

Season 11, vs. Boston College (2/6/22) Career 11, vs. Boston College (2/6/22)

#### FREE THROWS ATTEMPTED

Season 12, vs. Boston College (2/6/22) Career 12, vs. Boston College (2/6/22)

#### NICKNAME

Known around the program as "Liz"

#### 2021-22

- Lisa Leslie Award Top 10
- Wooden Award Late Season Top 20 Watch List
- Naismith Defensive Player of the Year Watch List
- Preseason All-ACC. Wooden Award Watch List
- Four-time ACC Player of the Week

#### **CAREER HONORS**

- Second in VT history in double-doubles (32)
- 2021 First Team All-ACC
- 2021 finalist for the Lisa Leslie Award
- 2021 VaSID Player of the Year
- 2021 ACC All-Tournament Team second team
- 2020 ACC Freshman of the Year

- ACC All-Academic Team 2020, 2021
- Three-time ACC Freshman of the Week (Nov. 11, Feb. 17, Feb. 24)
- Set the program record with a .573 FG% for an ACC season and 41 blocks

#### MISC. NOTE HEADING INTO THE SEASON

 In good company, Liz is one of two returning P5 players to average 18 points, 10 rebounds and shoot 53% from the field (Michigan's Naz Hillman).

#### PERSONAL

 Born on Sept. 17, Kitley is the daughter of Ralph and Loretta Kitley.

#### 2021-22 GAME-BY-GAME STATS

| OPPONENT           | DATE    | GP | GS | MIN   | FG-FGA | PCT  | 3FG-FGA | PCT   | FT-FTA | PCT   | OFF | DEF | TOT | Α | T/O | BLK | STL | PTS |
|--------------------|---------|----|----|-------|--------|------|---------|-------|--------|-------|-----|-----|-----|---|-----|-----|-----|-----|
| Davidson           | Nov. 9  | Υ  | Υ  | 30:27 | 3-11   | .272 | 0-0     | .000  | 0-4    | .000  | 3   | 7   | 10  | 1 | 0   | 6   | 0   | 6   |
| at George Wash     | Nov. 11 | Υ  | Υ  | 27:08 | 17-21  | .809 | 0-0     | .000  | 0-0    | .000  | 4   | 5   | 9   | 3 | 1   | 2   | 0   | 34  |
| at George Mason    | Nov. 14 | Υ  | Υ  | 32:06 | 11-17  | .647 | 0-0     | .000  | 1-2    | .500  | 0   | 10  | 10  | 4 | 1   | 4   | 0   | 23  |
| Coppin State       | Nov. 17 | Υ  | Υ  | 23:06 | 6-10   | .600 | 0-0     | .000  | 1-2    | .500  | 6   | 7   | 13  | 1 | 0   | 4   | 0   | 13  |
| Campbell           | Nov. 20 | Υ  | Υ  | 24:43 | 12-17  | .705 | 1-1     | 1.000 | 3-4    | .750  | 4   | 3   | 7   | 2 | 3   | 2   | 1   | 28  |
| vs. Missouri St.   | Nov. 26 | Υ  | Υ  | 38:42 | 10-18  | .555 | 0-0     | .000  | 1-6    | .166  | 3   | 6   | 9   | 3 | 4   | 2   | 2   | 21  |
| vs. UT-Martin      | Nov. 27 | Υ  | Υ  | 38:16 | 9-13   | .692 | 0-0     | .000  | 1-3    | .333  | 7   | 7   | 14  | 2 | 2   | 5   | 1   | 19  |
| at Wisconsin       | Dec. 1  | Υ  | Υ  | 26:53 | 5-8    | .625 | 0-0     | .000  | 3-6    | .500  | 1   | 2   | 3   | 3 | 5   | 1   | 0   | 13  |
| Tennessee          | Dec. 5  | Υ  | Υ  | 40:00 | 1-12   | .083 | 0-1     | .000  | 2-6    | .333  | 1   | 8   | 9   | 2 | 3   | 3   | 2   | 4   |
| at Liberty         | Dec. 7  | Υ  | Υ  | 32:59 | 3-7    | .428 | 0-0     | .000  | 1-2    | .500  | 3   | 4   | 7   | 0 | 2   | 2   | 0   | 7   |
| Radford            | Dec. 12 | Υ  | Υ  | 31:30 | 10-16  | .625 | 0-0     | .000  | 2-4    | .500  | 3   | 7   | 10  | 0 | 0   | 3   | 1   | 22  |
| at Florida State*  | Dec. 19 | Υ  | Υ  | 36:25 | 13-19  | .684 | 0-0     | .000  | 8-10   | .800  | 5   | 8   | 13  | 1 | 0   | 4   | 0   | 34  |
| Duke*              | Dec. 30 | Υ  | Υ  | 35:45 | 9-18   | .500 | 0-0     | .000  | 9-9    | 1.000 | 4   | 9   | 13  | 0 | 1   | 3   | 0   | 27  |
| at Wake Forest*    | Jan. 2  | Υ  | Υ  | 38:51 | 5-12   | .416 | 0-0     | .000  | 3-4    | .750  | 4   | 14  | 18  | 1 | 3   | 5   | 0   | 13  |
| at North Carolina* | Jan. 9  | Υ  | Υ  | 36:30 | 6-13   | .461 | 0-0     | .000  | 2-2    | 1.000 | 4   | 13  | 17  | 0 | 5   | 1   | 0   | 14  |
| at Duke*           | Jan. 13 | Υ  | Υ  | 38:10 | 8-19   | .421 | 0-1     | .000  | 3-5    | .600  | 4   | 8   | 12  | 2 | 2   | 2   | 2   | 19  |
| Virginia*          | Jan. 18 | Υ  | Υ  | 38:35 | 10-18  | .550 | 0-0     | .000  | 4-4    | 1.000 | 3   | 7   | 10  | 2 | 2   | 6   | 1   | 24  |
| Pitt*              | Jan. 20 | Υ  | Υ  | 35:09 | 10-17  | .588 | 0-1     | .000  | 7-7    | 1.000 | 0   | 7   | 7   | 4 | 2   | 0   | 0   | 27  |
| at NC State*       | Jan. 23 | Υ  | Υ  | 37:15 | 3-13   | .230 | 0-0     | .000  | 2-2    | 1.000 | 1   | 7   | 8   | 2 | 2   | 2   | 1   | 8   |
| at Virginia*       | Jan. 27 | Υ  | Υ  | 8:11  | 2-5    | .400 | 0-0     | .000  | 2-2    | 1.000 | 2   | 3   | 5   | 3 | 0   | 2   | 0   | 6   |
| at Notre Dame*     | Feb. 3  | Υ  | Υ  | 30:46 | 3-10   | .300 | 0-2     | .000  | 2-2    | 1.000 | 2   | 10  | 12  | 0 | 2   | 3   | 0   | 8   |
| Boston College*    | Feb. 6  | Υ  | Υ  | 33:42 | 8-13   | .615 | 0-0     | .000  | 11-12  | .916  | 2   | 13  | 15  | 0 | 4   | 1   | 1   | 27  |
| Clemson*           | Feb. 8  | Υ  | Υ  | 29:33 | 0-2    | .000 | 0-0     | .000  | 2-2    | 1.000 | 3   | 5   | 8   | 1 | 3   | 0   | 1   | 2   |
| Georgia Tech*      | Feb. 10 | Υ  | Υ  | 37:37 | 9-20   | .450 | 0-0     | .000  | 0-0    | .000  | 0   | 5   | 5   | 0 | 3   | 0   | 2   | 18  |
| North Carolina*    | Feb. 13 | Υ  | Υ  | 36:44 | 6-9    | .666 | 0-0     | .000  | 3-3    | 1.000 | 3   | 5   | 8   | 1 | 1   | 5   | 2   | 15  |
| at Syracuse*       | Feb. 17 | Υ  | Υ  | 27:38 | 11-17  | .647 | 0-0     | .000  | 2-2    | 1.000 | 1   | 10  | 11  | 4 | 0   | 0   | 0   | 24  |
| at Louisville*     | Feb. 20 | Υ  | Υ  | 36:28 | 7-12   | .583 | 0-0     | .000  | 7-10   | .700  | 2   | 11  | 13  | 1 | 4   | 3   | 0   | 21  |
| Miami*             | Feb. 24 | Υ  | Υ  | 30:52 | 6-14   | .428 | 0-0     | .000  | 6-6    | 1.000 | 2   | 10  | 12  | 1 | 3   | 0   | 0   | 18  |
| NC State*          | Feb. 27 | Υ  | Υ  | 33:29 | 7-9    | .778 | 0-0     | .000  | 4-6    | .667  | 1   | 6   | 7   | 1 | 1   | 4   | 0   | 18  |

#### **PRODUCTION TRACKER**

|                      | inis season | Career |
|----------------------|-------------|--------|
| Scored 10+ Points    | 24          | 63     |
| Scored 20+ Points    | 12          | 23     |
| Scored 30+ Points    | 2           | 4      |
| Led Tech in Scoring  | 17          | 38     |
| Had 10+ Rebounds     | 16          | 36     |
| Led Tech in Rebounds | 21          | 49     |
| Shot over 50% on FG  | 17          | 52     |
| Had a Double-Double  | 14          | 33     |
| Had 5+ Assists       | 0           | 1      |
| Had Multiple Blocks  | 21          | 39     |



|         | GP-GS | MIN  | AVG  | FG-FGA   | FG%  | 3FG-FGA | 3FG% | FT-FTA  | FT%  | OFF-DEF-TOT | AVG  | AST | AVG | TO  | BLK | STL | PTS  | AVG  |
|---------|-------|------|------|----------|------|---------|------|---------|------|-------------|------|-----|-----|-----|-----|-----|------|------|
| 2019-20 | 30-30 | 802  | 26.7 | 154-274  | .562 | 1-5     | .200 | 66-99   | .667 | 64-162-226  | 7.5  | 22  | 0.7 | 65  | 63  | 6   | 375  | 12.5 |
| 2020-21 | 25-25 | 892  | 35.7 | 180-339  | .531 | 3-7     | .429 | 92-118  | .780 | 61-198-259  | 10.4 | 49  | 2.0 | 69  | 47  | 13  | 455  | 18.2 |
| 2021-22 | 29-29 | 947  | 32.7 | 210-390  | .539 | 1-6     | .167 | 92-127  | .724 | 78-217-295  | 10.2 | 45  | 1.6 | 59  | 76  | 17  | 513  | 17.7 |
| TOTAL   | 84-84 | 2642 | 31.5 | 544-1003 | .542 | 5-18    | .277 | 250-344 | .727 | 203-577-780 | 9.3  | 116 | 1.4 | 193 | 186 | 36  | 1343 | 15.9 |

# **35 TAYLOR GEIMAN**



**POINTS** 

Season 3, vs. Duke (12/30/21) Career 11, vs. Wichita State (12/21/19)

REBOUNDS

Season 4, vs. Coppin St. (11/17/21) Career 7 (3x), last at Clemson (2/25/21)

**ASSISTS** 

Season 3, vs. Radford (12/12/21) Career 3 (2x), last vs. Radford (12/12/21)

**BLOCKS** 

Season 2, vs. Davidson (11/9/21) Career 3, at Monmouth (12/12/17)

STEALS

Season 1 (2x), last vs. Duke (12/30/21) Career 3 (10x), last vs. Louisville (1/7/20)

**MINUTES** 

Season 16, vs. Coppin St. (11/17/21) Career 22, vs. App State (12/4/21)

**FIELD GOALS MADE** 

Season 1 (2x), last vs. Duke (12/30/21) Career 4, vs. Wichita State (12/21/19)

**FIELD GOALS ATTEMPTED** 

Season 2 (2x), last vs. Radford (12/12/21) Career 6, vs. Wichita State (12/21/19)

3-PT. FIELD GOALS MADE

Season 1, vs. Duke (12/30/21) Career 3, vs. Wichita State (12/21/19)

3-PT. FIELD GOALS ATTEMPTED

Season 2, vs. Radford (12/12/21) Career 5, vs. Wichita State (12/21/19)

**FREE THROWS MADE** 

Season 2, vs. Radford (12/12/21) Career 3, vs. Belmont (11/30/19)

FREE THROWS ATTEMPTED

Season 2 (3x), last vs. Radford (12/12/21) Career 4, vs. Belmont (11/30/19)

#### 2021-22 (JUNIOR)

- Returned to the court after missing much of her sophomore season with an injury.
- Connected on a 3-point FG in the win over No.
   15 Duke.

#### 2020-21 (SOPHOMORE)

- Played in the first eight games of the season before an injury sidelined her.
- Averaged 0.9 points, 1.8 rebounds and 1.3 assists.

#### 2019-20 (FRESHMAN)

- Played in 11 games before her season was cut short due to injury.
- Averaged 2.1 points and 1.5 rebounds.

• Scored 11 points on 3-5 shooting beyond the arc in 20 minutes (all season highs) in the win over Wichita State at the Cogui Classic in Puerto Rico.

#### **PERSONAL**

- Born on Aug. 22, she is the daughter of Jeff and Shannon Geiman.
- Her brother Brock Geiman plays basketball at Christopher Newport.
- Her mother, Shannon, played basketball for West Virginia University.
- Geiman is majoring in biomedical engineering.

#### 2021-22 GAME-BY-GAME STATS

| OPPONENT           | DATE    | GP     | GS | MIN   | FG-FGA | PCT   | 3FG-FGA | PCT   | FT-FTA | PCT   | OFF | DEF | тот | Α | T/O | RI K | STL | PTS           |
|--------------------|---------|--------|----|-------|--------|-------|---------|-------|--------|-------|-----|-----|-----|---|-----|------|-----|---------------|
| Davidson           | Nov. 9  | Y      | N  | 6:47  | 0-0    | .000  | 0-0     | .000  | 0-0    | .000  | 0   | 0   | 0   | 0 | 0   | 2    | 1   | 0             |
| at George Wash     | Nov. 11 |        | N  | 8:03  | 0-1    | .000  | 0-0     | .000  | 0-0    | .000  | 0   | 1   | 1   | 0 | 0   | 0    | 0   |               |
| at George Mason    | Nov. 14 | ·<br>Y | N  | 8:08  | 0-0    | .000  | 0-0     | .000  | 0-0    | .000  | 0   | 0   | 0   | 0 | 0   | 0    | 0   | <del></del> 0 |
| Coppin State       | Nov. 17 | Y      | N  | 16:38 | 1-2    | .500  | 0-1     | .000  | 0-0    | .000  | 2   | 2   | 4   | 1 | 2   | 1    | 0   |               |
| Campbell           | Nov. 20 | Y      | N  | 8:53  | 0-1    | .000  | 0-1     | .000  | 1-2    | .500  | 1   | 2   | 3   | 0 | 0   | 0    | 0   |               |
| vs. Missouri St.   | Nov. 26 | Y      | N  | 3:45  | 0-1    | .000  | 0-1     | .000  | 0-2    | .000  | 0   | 1   | 1   | 0 | 0   | 0    | 0   | 0             |
| vs. UT-Martin      | Nov. 27 | N      | N  | DNP   |        |       |         |       |        |       |     |     |     |   |     |      |     |               |
| at Wisconsin       | Dec. 1  | N      | N  | DNP   |        |       |         |       |        |       |     |     |     |   | -   |      | -   |               |
| Tennessee          | Dec. 5  | N      | N  | DNP   |        |       |         |       |        |       |     |     |     |   |     |      |     |               |
| at Liberty         | Dec. 7  | Υ      | N  | 2:06  | 0-0    | .000  | 0-0     | .000  | 0-0    | .000  | 0   | 0   | 0   | 0 | 0   | 0    | 1   | 0             |
| Radford            | Dec. 12 | Υ      | N  | 6:10  | 0-2    | .000  | 0-2     | .000  | 2-2    | 1.000 | 0   | 1   | 1   | 3 | 0   | 0    | 0   | 2             |
| at Florida State*  | Dec. 19 | N      | N  | DNP   |        |       |         |       |        |       |     |     |     |   |     |      |     |               |
| Duke*              | Dec. 30 | Υ      | N  | 9:59  | 1-1    | 1.000 | 1-1     | 1.000 | 0-0    | .000  | 0   | 0   | 0   | 1 | 0   | 0    | 1   | 3             |
| at Wake Forest*    | Jan. 2  | N      | N  | DNP   |        |       |         |       |        |       |     |     |     |   |     |      |     |               |
| at North Carolina* | Jan. 9  | N      | N  | 4:43  | 0-0    | .000  | 0-0     | .000  | .000   | 0-0   | 0   | 0   | 0   | 0 | 0   | 0    | 0   | 0             |
| at Duke*           | Jan. 13 | N      | N  | DNP   |        |       |         |       |        |       |     |     |     |   |     |      |     |               |
| Virginia*          | Jan. 18 | N      | N  | DNP   |        |       |         |       |        |       |     |     |     |   |     |      |     |               |
| Pitt*              | Jan. 20 | N      | N  | DNP   |        |       |         |       |        |       |     |     |     |   |     |      |     |               |
| at NC State*       | Jan. 23 | N      | N  | DNP   |        |       |         |       |        |       |     |     |     |   |     |      |     |               |
| at Virginia*       | Jan. 27 | N      | N  | DNP   |        |       |         |       |        |       |     |     |     |   |     |      |     |               |
| at Notre Dame*     | Feb. 3  | N      | N  | DNP   |        |       |         |       |        |       |     |     |     |   |     |      |     |               |
| Boston College*    | Feb. 6  | N      | N  | DNP   |        |       |         |       |        |       |     |     |     |   |     |      |     |               |
| Clemson*           | Feb. 8  | N      | N  | DNP   |        |       |         |       |        |       |     |     |     |   |     |      |     |               |
| Georgia Tech*      | Feb. 10 | N      | N  | DNP   |        |       |         |       |        |       |     |     |     |   |     |      |     |               |
| North Carolina*    | Feb. 13 | N      | N  | DNP   |        |       |         |       |        |       |     |     |     |   |     |      |     |               |
| at Syracuse*       | Feb. 17 | Υ      | Ν  | 7:56  | 1-1    | 1.000 | 0-0     | .000  | 0-0    | .000  | 0   | 0   | 0   | 0 | 0   | 0    | 0   | 2             |
| at Louisville*     | Feb. 20 | N      | N  | DNP   |        |       |         |       |        |       |     |     |     |   |     |      |     |               |
| Miami*             | Feb. 24 | N      | N  | DNP   |        |       |         |       |        |       |     |     |     |   |     |      |     |               |
| NC State*          | Feb. 27 | N      | N  | DNP   |        |       |         |       |        |       |     |     |     |   |     |      |     |               |
|                    |         |        |    |       |        |       |         |       |        |       |     |     |     |   |     |      |     |               |

#### **PRODUCTION TRACKER**

|                      | This Season | Career |
|----------------------|-------------|--------|
| Scored 10+ Points    | 0           | 1      |
| Scored 20+ Points    | 0           | 0      |
| Scored 30+ Points    | 0           | 0      |
| Led Tech in Scoring  | 0           | 0      |
| Made 5+ 3FGs         | 0           | 0      |
| Led Tech in 3FGM     | 0           | 0      |
| Shot over 40% on 3FG | 1           | 4      |
| Had a Double-Double  | 0           | 0      |
| Had 5+ Assists       | 0           | 0      |
| Had Multiple Steals  | 0           | 1      |



|         | GP-GS | MIN | AVG  | FG-FGA | FG%  | 3FG-FGA | 3FG% | FT-FTA | FT%  | OFF-DEF-TOT | AVG | AST | AVG | TO | BLK | STL | PTS | AVG |
|---------|-------|-----|------|--------|------|---------|------|--------|------|-------------|-----|-----|-----|----|-----|-----|-----|-----|
| 2019-20 | 11-0  | 131 | 11.9 | 7-29   | .241 | 6-23    | .261 | 3-4    | .750 | 5-12-17     | 1.5 | 6   | 0.5 | 10 | 2   | 6   | 23  | 2.1 |
| 2020-21 | 8-0   | 115 | 14.4 | 3-20   | .150 | 1-17    | .059 | 0-2    | .000 | 5-9-14      | 1.8 | 10  | 1.3 | 8  | 1   | 1   | 7   | 0.9 |
| 2021-22 | 11-0  | 83  | 7.5  | 3-9    | .333 | 1-7     | .142 | 3-6    | .500 | 3-7-10      | 1.2 | 5   | 0.2 | 2  | 3   | 3   | 8   | 0.8 |
| TOTAL   | 30-0  | 334 | 11.2 | 13-58  | .224 | 8-47    | .170 | 6-12   | .500 | 13-28-41    | 1.5 | 21  | 0.8 | 20 | 6   | 10  | 38  | 1.3 |

| THE HOKIES UNDER BROOKS                                | 2021-22 | VT CAREER |
|--|---------|-----------|
| Home   | 12-2    | 76-24     |
| Road   | 8-5     | 33-33     |
| Neutral  | 1-1     | 12-10     |
| In non-conference games                                | 8-3     | 73-15     |
| In ACC games   | 13-5    | 48-52     |
| Won opening tip  | 14-5    | 66-24     |
| Lost opening tip                                       | 7-3     | 56-43     |
| After a win  | 14-6    | 84-37     |
| After a loss   | 6-1     | 32-29     |
| Longest win streak                                     | 5 games | 15        |
| Longest losing streak                                  | 2 games | 11        |
| When scoring first                                     | 17-3    | 78-34     |
| Opponent scores first                                  | 4-5     | 43-32     |
| Leading after 1st quarter                              | 19-2    | 88-27     |
| Trailing after 1st quarter                             | 2-5     | 25-36     |
| Tied after first quarter                               | 0-1     | 9-3       |
| Leading at halftime                                    | 19-0    | 97-16     |
| Trailing at halftime                                   | 2-8     | 23-46     |
| Tied at halftime                                       | 0-0     | 2-4       |
| Leading after 3rd quarter                              | 20-1    | 108-11    |
| Trailing after 3rd quarter                             | 0-6     | 12-49     |
| Tied after 3rd quarter                                 | 1-0     | 3-2       |
|  | -       | 14-20     |
| When margin is <5                                      | 2-0     |           |
| When margin is 6-10                                    | 4-3     | 30-21     |
| When margin is 11-15                                   | 2-2     | 18-7      |
| When margin is 16-20                                   | 3-1     | 16-8      |
| When margin is 21+                                     | 10-1    | 44-10     |
| In OT games  | 0-0     | 3-3       |
| HIGHS AND LOWS   | 2021-22 | VT CAREER |
| FG made  | 36      | 44        |
| FG attempts  | 69      | 76        |
| 3FG made   | 15      | 18        |
| 3FG attempts   | 34      | 39        |
| FT made  | 31      | 31        |
| FT attempts  | 33      | 40        |
| Rebounds   | 55      | 56        |
| Assists  | 24      | 28        |
| Steals   | 6       | 14        |
| Blocks   | 8       | 10        |
| Turnovers  | 21      | 28        |
| Largest halftime lead                                  | 30      | 37        |
| Largest halftime deficit                               | 18      | 27        |
| Most pointst scored in a half                          | 54      | 60        |
| Fewest points scored in a half                         | 17      | 9         |
| Most points scored                                     | 102     | 105       |
| Fewest points scored                                   | 40      | 27        |
| Opp most points scored                                 | 76      | 107       |
| Opp fewest points scored                               | 32      | 32        |
| Highest scoring quarter                                | 30      | 39        |
| Lowest scoring quarter                                 | 5       | 2         |
|  | 22      | 32        |
| ()pp highest scoring quarter                           |         |           |
| Opp highest scoring quarter Opp lowest scoring quarter | 4       | 4         |



#### **STARTING LINEUPS**

#### W/L

11-5 Amoore, Sheppard, C. King, Baines, Kitley
4-1 Amoore, Sheppard, C. King, Lytle, Kitley
1-0 Amoore, Traylor, Sheppard, Lytle, Kitley
5-2 Amoore, Traylor, Sheppard, C. King, Kitley

#### Margin of Victory/Defeat

|        | 1-5 | 6-10 | 11-15 | 16-20 | 20+ |
|--------|-----|------|-------|-------|-----|
| Wins   | 2   | 4    | 2     | 3     | 9   |
| Losses | 1   | 3    | 2     | 1     | 1   |

#### **Most First Half Points**

Virginia Tech
Opponents

54 (at Syracuse 2/17/22)
36 (vs. Missouri State 11/26/21)

#### **Fewest First Half Points**

Virginia Tech 17 (at UNC 1/9/22)
Opponents 12 (vs. Coppin St. 11/17/21)

#### **Largest Halftime Lead**

Virginia Tech 30 (vs. Coppin State 11/17/21)
Opponents 18 (at UNC 1/9/22)

#### **Most Second Half Points**

Virginia Tech 49 (vs. Radford 12/12/21) Opponents 40 (vs. Missouri State 11/26/21)

#### **Fewest Second Half Points**

Virginia Tech 21 (at Liberty 12/721) Opponents 11 (vs. Radford 12/12/21)

#### **Largest Margin of Victory**

Virginia Tech 53 (vs. Coppin State 11/17/21)
Opponents 25 (at UNC 1/9/22)

#### **MISCELLANEOUS**

| Scored VT's 1st Points Amoore (5x) Baines (3x) C. King (3x) Kitley (10x) Lytle (1x) Sheppard (4x) | Lead VT in scoring<br>Amoore (4x)<br>Baines (1x)<br>Kitley (17x)<br>Sheppard (6x)<br>Traylor (2x) | Lead VT in rebounds Baines (5x) Gregg (1x) C. King (1x) Kitley (22x) Sheppard (2x) | Lead VT in assists<br>Amoore (22x)<br>Baines (1x)<br>King (1x)<br>Kitley (2x)<br>Sheppard (7x)<br>Traylor (2x) |
|---|---|--|--|
| Traylor (3x)  | 10+ Points  | 10+ Rebounds   | Gregg (1x)   |
|   | Amoore (14x)  | Baines (5x)  |  |
| First Off VT Bench  | Baines (3x)   | Gregg (1x)   | 5+ Assists   |
| Baines (8x)   | C. King (5x)  | Kitley (16x)   | Amoore (12x)   |
| Geiman (1x)   | Kitley (22x)  |  | Sheppard (2x)  |
| Gregg (10x)   | Lytle (2x)  | 15+ Rebounds   |  |
| Lytle (8x)  | Sheppard (20x)  | Baines (1x)  | 10+ Assists  |
| Traylor (17x)   | Traylor (16x)   | Kitley (2x)  | -  |
| Double-Doubles  | 20+ Points  | 20+ Rebounds   | Lead VT in steals  |
| Kitley (13x)  | Amoore (3x)   | -  | Amoore (13x)   |
| Baines (2x)   | Baines (1x)   | Lead VT in blocks  | Baines (4x)  |
|   | Kitley (12x)  | Amoore (1x)  | Geiman (1x)  |
|   | Sheppard (3x)   | Baines (3x)  | Gregg (1x)   |
|   |   | Gregg (1x)   | C. King (5x)   |
|   | 30+ Points  | Kitley (21x)   | Kitley (7x)  |
|   | Kitley (2x)   | E i Blacke   | Sheppard (11x)   |
|   | Sheppard (1x)   | 5+ Blocks  | Traylor (5x)   |
|   |   | Kitley (5x)  | Lytle (3x)   |

#### 2021-22 VIRGINIA TECH SINGLE GAME SUPERLATIVES BY CATEGORY

|              | TOTAL | PLAYER                             | GAME   |
|--------------|-------|------------------------------------|--|
| POINTS       | 34    | Elizabeth Kitley                   | at George Washington (11/11/21)                            |
| REBOUNDS     | 18    | Elizabeth Kitley                   | at Wake Forest (1/2/22)                                    |
| ASSISTS      | 9     | Georgia Amoore                     | at George Mason (11/14/21)                                 |
| BLOCKS       | 6     | Elizabeth Kitley                   | vs. Davidson (11/9/21)                                     |
| STEALS       | 4     | Cayla King                         | vs. Boston College (2/6/22)                                |
| FG MADE      | 17    | Elizabeth Kitley                   | at George Washington (11/11/21)                            |
| FG ATTEMPTS  | 21    | Elizabeth Kitley/Aisha<br>Sheppard | at George Washington (11/11/21)<br>vs. Tennessee (12/5/21) |
| 3FG MADE     | 7     | Aisha Sheppard (2x)                | vs. Davidson (11/9/21)<br>vs. Tennessee (12/5/21)          |
| 3FG ATTEMPTS | 17    | Aisha Sheppard                     | vs. Tennessee (12/5/21)                                    |
| FT MADE      | 11    | Elizabeth Kitley                   | vs. Boston College (2/6/22)                                |
| FT ATTEMPTS  | 12    | Elizabeth Kitley                   | vs. Boston College (2/6/22)                                |
| MINUTES      | 40:00 | Aisha Sheppard<br>Elizabeth Kitley | vs. UT-Martin (11/27/21)<br>vs. Tennessee (12/5/21)        |

#### TV/RADIO ROSTER



ATSHA SHEPPARD GR. • G • 5-10 ALEXANDRIA, VA ST. JOHN'S



CHLOE BROOKS

R-JR • G • 5-10

HARRISONBURG, VA

SPOTSWOOD



GEORGIA AMOORE \$0. • G • 5-4 VICTORIA, BALLARAT, AUSTRALIA BALLARAT RUSH



D'ASTA GREGG

SR. • F • 6-2

FLORENCE, S.C.

WILSON (GA TECH/GULF COAST STATE)



AZANA BAINES

JR. • G • 6-1

BLACKWOOD, N.J.

GLOUCESTER CATHOLIC



SHAMARLA KING

R-FR. • G • 6-0

HARTFORD, CT.

THE WATKINSON SCHOOL



CAYLA KING
JR. • G • 5-11
GREENSBORO, N.C.
NORTHWEST GUILFORD



KAYANA TRAYLOR SR. • G • 5-9 MARTINSVILLE, IND. MARTINSVILLE (PURDUE)



EMILY LYTLE

GR. • G/F • 6-1

MEMPHIS, TENN.

EVANGELICAL CHRISTIAN (LIBERTY)



ROCHELLE NORRIS

R-SO. • C • 6-5

STAFFORD, VA.

NEW HOPE ACADEMY



JR. • C • 6-6

GREENSBORO, N.C.

NORTHWEST GUILFORD



TAYLOR GEIMAN
JR. • G/F • 6-0
HANOVER, PA
SOUTH WESTERN



KENNY BROOKS
HEAD COACH
6TH SEASON



SHAWN POPPIE ASSOCIATE HEAD COACH 6TH SEASON



ASSISTANT COACH
2ND SEASON



CAMILLE COLLIER
ASSISTANT COACH
1ST SEASON

#### CASSELL COLISEUM • BLACKSBURG, VA • NOV. 9, 2021 • ATTENDANCE: 1,487

BLACKSBURG – The Virginia Tech women's basketball team shot 50% from beyond the arc on the way to a 76-57 win against the Davidson Wildcats at home Tuesday.

The Hokies (1-0) had three players score in double figures, led by Aisha Sheppard, who had 25 points and four assists. Kayana Traylor added 18 points and two steals from the bench and Georgia Amoore helped out with 10 points and six assists.

Virginia Tech shared the ball well in Tuesday's game, racking up 15 assists on 29 made field goals. Individually, Amoore led the way for the Hokies with six assists.

The Virginia Tech defense held Davidson shooters to only 31.7 percent from the field.

#### How It Happened

After jumping out to a 4-2 advantage, Virginia Tech went on a 13-0 run with 6:16 left in the first quarter, culminating in a bucket from Traylor, to increase its lead to 17-2. The Hokies then added one point to that lead by the end of the period and entered the quarter break with a 21-5 advantage. Virginia Tech relied on its three-point shooting in the period, knocking down four shots to account for 12 of its 21 points.

Virginia Tech kept its first quarter lead intact before going on a 6-0 run starting at the 3:24 mark in the second period, highlighted by a bucket from Traylor, to increase its lead to 41-20. The Hokies proceeded to tack on three points to that lead and enjoyed a 46-22 advantage heading into halftime. Virginia Tech was strong from deep in the period, knocking down five three-point shots to account for 15 of its 25 points.

Virginia Tech continued to preserve its halftime lead before going on a 5-0 run, punctuated by a basket from Amoore, to expand its lead further to 65-44 with three seconds to go in the third, a score which remained until the end of the third quarter. Virginia Tech knocked down five three-pointers in the quarter to score 15 of its 19 total points.

Virginia Tech kept its lead intact before going on a 7-0 run, finished off by Azana Baines' jumper, to grow the lead to 72-48 with 5:47 to go in the contest. The Wildcats narrowed the margin somewhat before the game was over, but the Hokies still cruised the rest of the way for the 76-57 win. Virginia Tech took advantage of its opportunities in the post, scoring six of its 11 points in the paint.

#### Game Notes

- $\ensuremath{^{\text{"}}}$  The Hokies made half of their attempts from three point range, knocking down 15 of 30 shots.
- » The Hokies held the Wildcats to only 31.7 percent shooting from the field.
- » The Hokies never trailed after taking a 21-5 first quarter lead.
- » Virginia Tech recorded 15 total assists in the game.
- » Aisha Sheppard was lethal from behind the three point line, knocking down seven treys.
- » The Virginia Tech defense forced 17 turnovers.
- » The Hokies were active in affecting shots on the defensive end, tallying eight blocks as a team.
- » Aisha Sheppard led the Hokies with a game-high 25 points.
- » Virginia Tech got a team-high 10 rebounds from Elizabeth Kitley.

**GAME TWO** 



# NO. 24 VIRGINIA TECH 75 GEORGE WASHINGTON 38

#### SMITH CENTER • WASHINGTON, DC • NOV. 11. 2021 • ATTENDANCE: 366

WASHINGTON, DC --Elizabeth Kitley totaled 34 points to help lead the Virginia Tech women's basketball team over the George Washington Colonials 75-38 on the road Thursday.

The Hokies (2-0) had three players score in double figures, led by Kitley, who had 34 points, nine rebounds and two blocks. Kayana Traylor added 11 points from the bench and Aisha Sheppard chipped in as well with 10 points, six assists and three steals.

Virginia Tech out-rebounded George Washington 39-26 in Thursday's game, paced by Kitley's nine heards

Virginia Tech's defense held George Washington to only 10 percent shooting from beyond the arc and 31.5 percent from the field. The Colonials did not have much luck cleaning up their misses on the offensive glass either, as they finished with six offensive rebounds and managed four second chance points while Virginia Tech cleared 32 defensive rebounds.

#### How It Happened

Virginia Tech started off strong, putting together a 19-14 lead heading into the second quarter.

Virginia Tech built that first quarter lead to 26-20 before going on a 9-0 run starting at the 2:58 mark in the second period, highlighted by a bucket from Kitley, to increase its lead to 35-20. The Colonials cut into that lead, but the Hokies still enjoyed a 35-23 advantage heading into halftime. Virginia Tech dominated in the paint, scoring eight of its 16 points close to the basket.

Virginia Tech continued to preserve its halftime lead before going on a 12-0 run, punctuated by a basket from Kitley, to expand its lead further to 53-30 with 2:10 to go in the third. Before the third period was over, the Hokies added six points to that lead and entered the fourth quarter with a 61-32 edge. Virginia Tech knocked down four three-pointers in the quarter to score 12 of its 26 total points.

Virginia Tech kept widening that lead, expanding it to 66-35 before going on a 5-0 run, finished off by Kitley's jumper, to grow the lead to 71-35 with 6:22 to go in the contest. The Hokies kept expanding the margin and coasted the rest of the way for the 75-38 win. Virginia Tech fired away from deep in the quarter, knocking down two shots to account for six of its 14 points.

- » Virginia Tech found success from three point land, knocking down nine treys in the game.
- » The Hokies held the Colonials to only 31.5 percent shooting from the field.
- » The Hokies never trailed after taking a 19-14 first quarter lead.
- » Virginia Tech tallied 21 total assists in the game.
- » Elizabeth Kitley and Kayana Traylor carried the load for the Hokies, accounting for 60 percent their points.
- » Virginia Tech had a stellar day defensively, holding George Washington to 10 percent from beyond the arc on 10 attempts.
- » Virginia Tech had a 39-26 edge on the boards in the win.
- » The Virginia Tech defense forced 16 turnovers.
- » Elizabeth Kitley led the Hokies with a game-high 34 points.
- » Virginia Tech got a game-high nine rebounds from Elizabeth Kitley.



# NO. 24 VIRGINIA TECH 81 GEORGE MASON 52

#### EAGLE BANK ARENA • FAIRFAX, VA • NOV. 14, 2021 • ATTENDANCE: 1,239

FAIRFAX, VA --Elizabeth Kitley secured a double-double with 23 points and 10 rebounds to help the Virginia Tech women's basketball team knock off the George Mason Patriots 81-52 on the road Sunday.

In addition to Kitley's impressive showing, the Hokies (3-0) were led by Aisha Sheppard, who had 16 points, seven rebounds and four assists, and by Cayla King, who added 15 points and two steals.

Virginia Tech grabbed 46 rebounds in Sunday's game compared to George Mason's 28, led by Kitley's 10 boards. The Hokies also cleaned up the offensive glass, turning 13 rebounds into eight second chance points.

Virginia Tech forced 16 George Mason turnovers while committing 14 themselves in Sunday's game. The Hokies turned those takeaways into 26 points on the other end of the floor. King's two steals led the way for Virginia Tech.

#### How It Happened

After jumping out to an 11-10 advantage, Virginia Tech went on a 10-0 run with 4:09 left in the first quarter, culminating in a bucket from Azana Baines, to increase its lead to 21-10. The Hokies then lost some of that lead, but still entered the quarter break with a 21-13 advantage. Virginia Tech relied on its three-point shooting in the period, knocking down five shots to account for 15 of its 21 points.

Virginia Tech kept its first quarter lead intact before going on a 15-0 run starting at the 5:27 mark in the second period, highlighted by a bucket from Kitley, to increase its lead to 39-21, a score that would hold until halftime. Virginia Tech was strong from deep in the period, knocking down four three-point shots to account for 12 of its 18 points.

Virginia Tech continued to preserve its halftime lead before going on a 7-0 run, punctuated by a basket from Kitley, to expand its lead further to 53-30 with 2:03 to go in the third. Before the third period was over, the Hokies added two points to that lead and entered the fourth quarter with a 58-33 edge. Virginia Tech played well near the basket, scoring 12 of its 19 points in the paint.

Virginia Tech kept its lead intact before going on a 9-0 run to grow the lead to 77-47 with 3:37 to go in the contest. The Patriots narrowed the margin somewhat before the game was over, but the Hokies still cruised the rest of the way for the 81-52 win. Virginia Tech took advantage of its opportunities in the post, scoring 14 of its 23 points in the paint.

#### Game Notes

- » Elizabeth Kitley notched an impressive double-double for the Hokies with 23 points and 10 rebounds.
- » The Hokies shot well from three point range, knocking down 13 of 29 long range attempts.
- » The Hokies held the Patriots to only 30.8 percent shooting from the field.
- » The Hokies never trailed after taking a 21-13 first quarter lead.
- $\ensuremath{\text{\tiny{"}}}$  The Hokies shared the ball well, recording an assist on 75 percent of made field goals.
- » Virginia Tech had a 46-28 edge on the boards in the win.
- » The Virginia Tech defense forced 16 turnovers.
- » Virginia Tech cleaned up on the offensive glass, collecting 13 offensive boards in the game.
- » Elizabeth Kitley led the Hokies with a game-high 23 points.
- » Virginia Tech got a game-high 10 rebounds from Elizabeth Kitley.
- » Georgia Amoore's nine assists are a career-high.

# COPPIN STATE 32 NO. 25 VIRGINIA TECH 85

#### CASSELL COLISEUM • BLACKSBURG, VA • NOV. 17, 2021 • ATTENDANCE: 1,202

BLACKSBURG, VA --Virginia Tech held Coppin State to only 19.6 percent shooting from the field and the Hokies defeated the Lady Eagles 85-32 at home Wednesday.

The Hokies (4-0) had four players score in double figures, led by Aisha Sheppard, who had 17 points and six rebounds. Kayana Traylor tacked on 15 points off of the bench and Elizabeth Kitley helped out with a double-double with 13 points and 13 rebounds.

The Virginia Tech offense was strong from beyond the arc, knocking down 13 threes on 34 attempts. Sheppard hit four treys for the Hokies in the contest.

Virginia Tech's defense held Coppin State to only 13.3 percent shooting from beyond the arc and 19.6 percent from the field. The Lady Eagles did not have much luck cleaning up their misses on the offensive glass either, as they finished with eight offensive rebounds and managed seven second chance points while Virginia Tech cleared 38 defensive rebounds.

#### How It Happened

After jumping out to a 4-2 advantage, Virginia Tech went on an 18-0 run with 8:53 left in the first quarter, culminating in a three from Traylor, to increase its lead to 22-2. The Hokies then added two points to that lead by the end of the period and entered the quarter break with a 26-4 advantage. Virginia Tech relied on its three-point shooting in the period, knocking down four shots to account for 12 of its 26 points.

Virginia Tech kept its first quarter lead intact before going on a 6-0 run starting at the 9:10 mark in the second period, highlighted by a bucket from Kitley, to increase its lead to 32-6. The Hokies proceeded to tack on four points to that lead and enjoyed a 42-12 advantage heading into halftime. Virginia Tech dominated in the paint, scoring eight of its 16 points close to the basket.

Virginia Tech wasted no time building on its lead, going on an 8-0 run, punctuated by a three from Sheppard, to expand its lead further to 50-12 with 8:23 to go in the third. Before the third period was over, the Hokies added nine points to that lead and entered the fourth quarter with a 70-23 edge. Virginia Tech knocked down five three-pointers in the quarter to score 15 of its 28 total points.

Virginia Tech kept its lead intact before going on a 13-0 run, finished off by Taylor Geiman's jumper, to grow the lead to 85-32 with two seconds to go in the contest, a score which would hold for the rest of the game. Virginia Tech fired away from deep in the quarter, knocking down two shots to account for six of its 15 points.

- » Elizabeth Kitley notched a double-double for the Hokies with 13 points and 13 rebounds.
- » Virginia Tech lit it up from three point land, knocking down 13 treys in the game.
- » The Hokies put together a stellar defensive performance, holding the Lady Eagles to only 19.6 percent shooting from the field.
- » The Hokies never trailed after taking a 26-4 first quarter lead.
- » Virginia Tech recorded 18 total assists in the game.
- » Virginia Tech had a stellar day defensively, holding Coppin State to 13 percent from beyond the arc on 15 attempts.
- » The Virginia Tech bench came alive by scoring 26 points to its scoring output.
- » Virginia Tech had a 55-30 edge on the boards in the win.
- » The Virginia Tech defense forced 14 turnovers.
- » The Hokies were active in affecting shots on the defensive end, recording seven blocks as a team.
- » Virginia Tech cleaned up on the offensive glass, collecting 17 offensive boards in the game.
- » Aisha Sheppard led the Hokies with a game-high 17 points.
- » Virginia Tech got a game-high 13 rebounds from Elizabeth Kitley.



# CAMPBELL 39 NO. 25 VIRGINIA TECH 84

#### CASSELL COLISEUM • BLACKSBURG, VA • NOV. 20, 2021 • ATTENDANCE: 1,263

BLACKSBURG, VA --The Virginia Tech women's basketball team shot 55 percent from three-point range on the way to an 84-39 win over the Campbell Camels at home Saturday.

The Hokies (5-0) had three players score in double figures, led by Elizabeth Kitley, who had 28 points, seven rebounds and two blocks. Aisha Sheppard added 16 points and four assists and Georgia Amoore chipped in as well with 14 points, four assists and two steals.

Virginia Tech out-rebounded Campbell 47-20 in Saturday's game, led by nine boards from Cayla King, a career-high. The Hokies also collected 13 offensive rebounds and scored 11 second chance points.

Virginia Tech's defense held Campbell to only 25.5 percent shooting from the field. The Lady Camels did not have much luck cleaning up their misses on the offensive glass either, as they finished with four offensive rebounds and managed three second chance points while Virginia Tech cleared 34 defensive rebounds.

#### How It Happened

After jumping out to a 7-6 advantage, Virginia Tech went on a 10-0 run with 6:57 left in the first quarter, culminating in a bucket from Kitley, to increase its lead to 17-6. The Hokies then added two points to that lead by the end of the period and entered the quarter break with a 26-13 advantage. Virginia Tech relied on its three-point shooting in the period, knocking down five shots to account for 15 of its 26 points.

Virginia Tech kept its first quarter lead intact before going on a 12-0 run starting at the 9:12 mark in the second period, highlighted by a bucket from Kitley, to increase its lead to 38-13. The Lady Camels cut into that lead, but the Hokies still enjoyed a 44-21 advantage heading into halftime. Virginia Tech dominated in the paint, scoring 10 of its 18 points close to the basket.

Following intermission, Virginia Tech continued to expand its advantage, pushing it to 51-27 before going on a 10-0 run, punctuated by a three from King, to expand its lead further to 61-27 with 3:10 to go in the third. Before the conclusion of the third period, the Lady Camels had cut into that lead somewhat, but the Hokies still entered the fourth quarter with a 61-34 edge. Virginia Tech knocked down three three-pointers in the quarter to score nine of its 17 total points.

Virginia Tech kept its lead intact before going on a 12-0 run to grow the lead to 75-37 with 5:21 to go in the contest. The Hokies kept expanding the margin and coasted the rest of the way for the 84-39 win. Virginia Tech took advantage of its opportunities in the post, scoring 12 of its 23 points in the paint.

#### Game Notes

- » The Hokies made over half of their attempts from three point range, knocking down 11 of 20 shots.
- » The Hokies held the Lady Camels to only 25.5 percent shooting from the field.
- » The Hokies never trailed after taking a 26-13 first quarter lead.
- » Virginia Tech tallied 19 total assists in the game.
- » Virginia Tech had a 47-20 edge on the boards in the win.
- » Virginia Tech cleaned up on the offensive glass, collecting 13 offensive boards in the game.
- » Elizabeth Kitley led the Hokies with a game-high 28 points.
- » Virginia Tech got a game-high nine rebounds from Cayla King.



#### COLISEO ROBERTO CLEMENTE - SAN JUAN, PUERTO RICO - NOV. 26, 2021

San Juan, Puerto Rico --Elizabeth Kitley scored 21 points, but the Virginia Tech women's basketball team fell to the Missouri State Lady Bears 76-68 at Friday.

Kitley added nine rebounds to her 21 point game to lead the Hokies (5-1). Kayana Traylor helped out with 12 points and Azana Baines chipped in with six points and seven rebounds coming off the bench.

Baines pulled down five offensive rebounds to pace an offense that racked up second chance opportunities for Virginia Tech, grabbing 13 boards and turning them into 16 second chance points.

Virginia Tech forced 18 Missouri State turnovers. The Hokies turned those takeaways into 10 points on the offensive end of the floor. Kitley's two steals were a team high.

#### How It Happened

Virginia Tech struggled out of the gate, falling behind 23-9 at the end of the first quarter.

Virginia Tech kept the Lady Bears from increasing their lead before going on a 9-0 run, highlighted by a bucket from Baines, to narrow its deficit to 28-23. Missouri State responded and expanded its lead, leaving the Hokies trailing 36-26 heading into halftime.

Missouri State continued to increase its lead after halftime, building a 52-35 advantage before Virginia Tech went on a 5-0 run, punctuated by a three from Traylor, to trim its deficit to 52-40 with 53 seconds to go in the third. Missouri State countered and stretched its lead to 54-40 heading into the fourth. Virginia Tech knocked down two three-pointers in the quarter to score six of its 14 total points.

Virginia Tech kept the Lady Bears from increasing their lead before going on a 6-0 run, finished off by Baines' layup, to shrink the deficit to 56-48 with 4:42 to go in the contest. The Hokies were unable to cut further into the deficit by the end of the game, losing 76-68. Virginia Tech took advantage of its opportunities in the post, scoring 14 of its 28 points in the paint.

- » Virginia Tech knocked down eight treys in the game, a season low.
- » Virginia Tech recorded 15 total assists in the game.
- » The Virginia Tech defense forced 18 turnovers.
- » Virginia Tech cleaned up on the offensive glass, collecting 13 offensive boards in the game.
- » Elizabeth Kitley led the Hokies with 21 points.
- » Virginia Tech got a team-high 9 rebounds from Elizabeth Kitley.



#### COLISEO ROBERTO CLEMENTE - SAN JUAN. PUERTO RICO - NOV. 27, 2021

San Juan, Puerto Rico --The Virginia Tech women's basketball team broke open a 42-42 tie to end the third quarter and beat the UT Martin Skyhawks 54-49, aided by a standout defensive performance at Saturday.

The Hokies (6-1) had two players score in double figures, led by Elizabeth Kitley, who notched a double-double with 19 points and 14 rebounds. Kayana Traylor tacked on 11 points and D'asia Gregg added seven points and two blocks.

Led by Kitley's seven offensive rebounds, Virginia Tech did a great job crashing the offensive glass, pulling down 10 boards that resulted in 15 second chance points.

The Virginia Tech defense held UT Martin shooters to just 36 percent from the field. The Skyhawks did not get many second opportunities on the offensive end, as they grabbed only eight offensive rebounds and scored eight second chance points while Virginia Tech pulled down 26 defensive rebounds.

#### How It Happened

After jumping out to a 3-1 advantage, Virginia Tech went on a 5-0 run with 8:40 left in the first quarter, culminating in a bucket from Traylor, to increase its lead to 8-1. The Hokies then lost some of that lead, but still entered the quarter break with a 16-11 advantage. Virginia Tech did most of its first quarter damage in the paint, scoring eight of its 16 points close to the basket.

The Hokies used the second period to increase their lead and entered halftime with a 30-24 edge. Virginia Tech dominated in the paint, scoring eight of its 14 points close to the basket.

The Hokies had lost that lead by the end of the third quarter and entered the fourth frame with the score tied 42-42. Virginia Tech knocked down two three-pointers in the quarter to score six of its 12 total points.

Virginia Tech kept it close before going on a 6-0 run, finished off by Georgia Amoore's jumper, to seize a 50-44 lead with 3:18 to go in the contest. The Skyhawks narrowed the margin somewhat before the game was over, but the Hokies still held on for the 54-49 win. Virginia Tech took advantage of its opportunities in the post, scoring 10 of its 12 points in the paint.

#### Game Notes

- » Elizabeth Kitley notched a double-double for the Hokies with 19 points and 14 rebounds.
- » The Hokies held the Skyhawks to only 36 percent shooting from the field.
- » The Hokies never trailed after taking a 16-11 first quarter lead.
- » Virginia Tech had a 36-29 edge on the boards in the win.
- » The Hokies were active in affecting shots on the defensive end, recording seven blocks as a team.
- » Virginia Tech cleaned up on the offensive glass, collecting 10 offensive boards in the game.
- » Elizabeth Kitley led the Hokies with 19 points.
- » Virginia Tech got a game-high 14 rebounds from Elizabeth Kitley.



#### KOHL CENTER • MADISON, WISC. • DEC. 1, 2021 • ATTENDANCE: 2,096

MADISON, WI --The Virginia Tech women's basketball team got a 29-point showing from the bench on the way to a 70-60 victory over the Wisconsin Badgers on the road Wednesday.

The Hokies (7-1) had four players score in double figures, led by Azana Baines, who notched a double-double with 19 points and 10 rebounds. Elizabeth Kitley tacked on 13 points and Kayana Traylor helped out with 10 points off the bench.

Virginia Tech forced 14 Wisconsin turnovers while committing 13 themselves in Wednesday's game. The Hokies turned those takeaways into 13 points on the offensive end of the floor. Baines' one steal led the way for Virginia Tech.

#### How It Happened

After playing to a 3-3 tie early in the game, Virginia Tech went on an 8-0 run with 8:42 left in the first quarter, culminating in a three from Aisha Sheppard, to take an 11-3 lead. The Hokies then added two points to that lead by the end of the period and entered the quarter break with a 27-17 advantage. Virginia Tech relied on its three-point shooting in the period, knocking down six shots to account for 18 of its 27 points.

Virginia Tech kept its first quarter lead intact before going on an 8-0 run starting at the 6:26 mark in the second period to increase its lead to 37-23. The Hokies kept that lead for the remainder of the period and enjoyed a 41-27 advantage heading into halftime. Virginia Tech forced three Wisconsin turnovers in the period and turned them into four points.

Virginia Tech continued to preserve its halftime lead before going on a 5-0 run, punctuated by a basket from Kitley, to expand its lead further to 57-43 with 1:21 to go in the third. Before the conclusion of the third period, the Badgers had cut into that lead somewhat, but the Hokies still entered the fourth quarter with a 57-45 edge. Virginia Tech played well near the basket, scoring 14 of its 16 points in the paint.

Virginia Tech kept its lead intact before going on a 5-0 run, finished off by Cayla King's three, to grow the lead to 62-47 with 5:44 to go in the contest. The Badgers narrowed the margin somewhat before the game was over, but the Hokies still cruised the rest of the way for the 70-60 win. Virginia Tech took advantage of its opportunities in the post, scoring eight of its 13 points in the paint.

- » Azana Baines notched a double-double for the Hokies with 19 points and 10 rebounds.
- » The Hokies never trailed after taking a 27-17 first quarter lead.
- » The Virginia Tech bench made an impact by adding 29 points to its scoring output.
- » Azana Baines and Kayana Traylor came off the bench to score 19 and 10 points, respectively.
- » The Virginia Tech defense forced 14 turnovers.
- » Azana Baines led the Hokies with a game-high 19 points.
- » Virginia Tech got a game-high 10 rebounds from Azana Baines.



# NO. 11 TENNESSEE 58 VIRGINIA TECH 64

#### CASSELL COLISEUM • BLACKSBURG, VA • DEC. 5, 2021 • ATTENDANCE: 2,631

BLACKSBURG, VA --Aisha Sheppard collected 30 points, but the Virginia Tech women's basketball team fell to the No. 11 Tennessee Lady Volunteers 64-58 at home Sunday.

The Hokies (7-2) had two players score in double figures, led by Sheppard, who had 30 points and two steals. Georgia Amoore tacked on 12 points and Elizabeth Kitley added four points, nine rebounds, two steals and three blocks.

The Virginia Tech offense was strong from deep, pouring in 12 threes on 29 attempts. Sheppard hit seven treys for the Hokies in the contest.

The Virginia Tech defense was a problem in Sunday's game, forcing 17 Tennessee turnovers while committing 14. Those takeaways turned into 20 points on the offensive end of the floor. Kitley's two steals led the way individually for the Hokies.

#### How It Happened

After falling behind 9-6, Virginia Tech went on a 10-0 run with 3:26 left in the first quarter, culminating in a three from Sheppard, to take a 16-9 lead. The Hokies then lost some of that lead, but still entered the quarter break with a 16-12 advantage. Virginia Tech relied on its three-point shooting in the period, knocking down four shots to account for 12 of its 16 points.

The Hokies could not maintain their lead in the second quarter and entered halftime trailing 27-25.

Tennessee continued to increase its lead after halftime, building a 29-25 advantage before Virginia Tech went on a 7-0 run, punctuated by a basket from Azana Baines, to grab a 32-29 lead with 7:10 to go in the third. The Hokies held onto that lead for the rest of the frame and entered the fourth quarter with a 42-39 edge. Virginia Tech knocked down three three-pointers in the quarter to score nine of its 17 total points.

Virginia Tech kept its lead intact before going on a 6-0 run, finished off by Sheppard's three, to grow the lead to 55-48 with 6:01 to go in the contest. Tennessee then asserted control, outscoring the Hokies 16-3 the rest of the way to hand Virginia Tech the 64-58 loss. Virginia Tech fired away from deep in the quarter, knocking down four shots to account for 12 of its 16 points.

#### Game Notes

- » The Hokies shot well from three point range, knocking down 12 of 29 from beyond the arc.
- » Aisha Sheppard, Georgia Amoore, and Cayla King combined to account for 84 percent of the Hokies points.
- » Aisha Sheppard was deadly from beyond the arc, knocking down seven treys.
- » The Virginia Tech defense forced 17 turnovers.
- » The  $\operatorname{Hok}$  ies were active in affecting shots on the defensive end, recording five blocks as a team.
- » Aisha Sheppard led the Hokies with a game-high 30 points.
- » Virginia Tech got a team-high nine rebounds from Elizabeth Kitley.



#### LIBERTY ARENA • LYNCHBURG, VA • DEC. 7, 2021 • ATTENDANCE: 1,265

LYNCHBURG, VA --Aisha Sheppard and Emily Lytle combined to score 25 total points but the Hokies fell to the Liberty Lady Flames 59-40 on the road Tuesday.

Sheppard led the Hokies (7-3) with 17 points, nine rebounds and two steals. Elizabeth Kitley tacked on seven points, seven rebounds and two blocks and Lytle helped out with eight points off of the bench.

Kitley pulled down three offensive rebounds to lead an offense that racked up second chance opportunities for Virginia Tech, grabbing 11 boards and turning them into 12 second chance points.

Virginia Tech did a great job disrupting Liberty shots in the contest, coming away with six blocks. Kitley's two rejections led the way individually for the Hokies.

#### How It Happened

Virginia Tech struggled out of the gate, falling behind 15-6 at the end of the first quarter.

The Hokies continued to lose ground in the second quarter and faced a 30-19 halftime deficit.

Liberty continued to increase its lead after halftime, building a 32-20 advantage before Virginia Tech went on a 5-0 run, punctuated by a basket from Kitley, to trim its deficit to 32-25 with 7:24 to go in the third. Liberty countered and stretched its lead to 43-32 heading into the fourth. Virginia Tech knocked down two three-pointers in the quarter to score six of its 13 total points.

Virginia Tech could not pull any closer in the fourth, losing by a final of 59-40. Virginia Tech took advantage of six Liberty turnovers in the quarter, scoring two points off of those takeaways.

- » The Hokies held the Lady Flames to only 38.2 percent shooting from the field.
- » Aisha Sheppard, Emily Lytle, and Elizabeth Kitley combined to account for 80 percent of the Hokies points.
- » The Virginia Tech defense forced 17 turnovers.
- » The Hokies were active in affecting shots on the defensive end, recording six blocks as a team.
- » Virginia Tech cleaned up on the offensive glass, collecting 11 offensive boards in the game.
- » Aisha Sheppard led the Hokies with a game-high 17 points.
- » Virginia Tech got a team-high nine rebounds from Aisha Sheppard, a career-high for the graduate student.

40



# RADFORD VIRGINIA TECH

#### CASSELL COLISEUM • BLACKSBURG, VA • DEC. 12, 2021 • ATTENDANCE: 1,489

BLACKSBURG – Elizabeth Kitley and Azana Baines each recorded double-doubles to help lead the Virginia Tech women's basketball team past the Radford Highlanders 89-40 at home Sunday.

The double-doubles by Kitley, who had 22 points and 10 rebounds, and Baines, who had 14 points and 12 rebounds, led the Hokies (8-3) in the contest. Kayana Traylor helped out with 15 points.

Kitley pulled down three offensive rebounds to pace an offense that racked up second chance opportunities for Virginia Tech, grabbing 11 boards and turning them into 13 second chance points.

The Virginia Tech defense was effective at taking away the basketball in Sunday's game, forcing 22 Radford turnovers while committing six. Those takeaways turned into 30 points on the offensive end of the floor. Kitley's one steal led the way individually for the Hokies.

#### How It Happened

Virginia Tech started out the scoring by going on a 9-0 run, culminating in a bucket from Kitley, to take an early lead with 7:28 left in the first quarter. The Hokies then lost some of that lead, but still entered the quarter break with a 25-19 advantage. Virginia Tech did most of its first quarter damage in the paint, scoring 16 of its 25 points close to the basket.

Virginia Tech kept its first quarter lead intact before going on a 9-0 run starting at the 8:42 mark in the second period, highlighted by a bucket from Traylor, to increase its lead to 34-19. The Highlanders cut into that lead, but the Hokies still enjoyed a 40-29 advantage heading into halftime. Virginia Tech dominated in the paint, scoring 10 of its 15 points close to the basket.

Virginia Tech continued to preserve its halftime lead before going on a 17-0 run, punctuated by a three from Traylor, to expand its lead further to 60-35 with 19 seconds to go in the third, a score which remained until the end of the third quarter. Virginia Tech knocked down three three-pointers in the quarter to score nine of its 20 total points.

Virginia Tech kept widening that lead, expanding it to 72-38 before going on a 10-0 run to grow the lead to 82-38 with 3:18 to go in the contest. The Hokies kept expanding the margin and coasted the rest of the way for the 89-40 win. Virginia Tech took advantage of seven Radford turnovers in the quarter, scoring 12 points off of those takeaways.

#### Game Notes

- » Kitley hit her first eight shots of the game and registered her 1,000th career point in the
- » Virginia Tech got double-doubles from both Elizabeth Kitley and Azana Baines.
- » Virginia Tech found success from three point land, knocking down eight treys in the game.
- » The Hokies held the Highlanders to only 25.5 percent shooting from the field.
- » The Hokies never trailed after taking a 25-19 first quarter lead.
- » Virginia Tech tallied 17 total assists in the game.
- » The Hokies turned 22 turnovers into 30 points on the offensive end.
- » The Hokies forced 22 Radford turnovers while committing only six on the other end.
- » Virginia Tech had a 39-31 edge on the boards in the win.
- » The Virginia Tech defense forced 22 turnovers.
- » Virginia Tech turned the ball over six times while dishing out 17 assists.
- » Virginia Tech cleaned up on the offensive glass, collecting 11 offensive boards in the game.
- » Elizabeth Kitley led the Hokies with a game-high 22 points.
- » Azana Baines grabbed a game-high 12 rebounds to lead Virginia Tech and Elizabeth Kitley contributed 10.



# VIRGINIA TECH FLORIDA STATE

92 75

#### TUCKER CENTER • TALLAHASSEE, FLA. • DEC. 19, 2021 • ATTENDANCE: 2,155

TALLAHASSEE, FL --Elizabeth Kitley scored 34 points and Georgia Amoore added 20 and the Virginia Tech women's basketball team beat the Florida State Seminoles 92-75 on the road Sunday.

Kitley and Amoore's stellar scoring performances led the Hokies (9-3, 1-0) in the contest. Kitley tacked on 13 rebounds and four blocks and Amoore added eight assists. Aisha Sheppard also helped out with 11 points and three steals.

Virginia Tech shared the ball well in Sunday's game, racking up 20 assists on 31 made field goals. Amoore's eight assists led the Hokies and Kayana Traylor also chipped in with four assists of her own.

#### How It Happened

After falling behind 15-10, Virginia Tech went on a 5-0 run with 3:13 left in the first quarter, culminating in a three from Amoore, to tie the game at 15. Florida State then pulled ahead, sending the Hokies into the second quarter down 24-20.

Virginia Tech then cut the Seminoles lead to 36-33 before going on a 10-0 run, highlighted by a bucket from Kitley, to take a 43-36 lead. The Hokies proceeded to tack on one point to that lead and enjoyed a 46-38 advantage heading into halftime. Virginia Tech was strong from deep in the period, knocking down four three-point shots to account for 12 of its 26 points.

Following intermission, Virginia Tech continued to expand its advantage, pushing it to 60-49 before going on a 5-0 run, punctuated by a basket from Kitley, to expand its lead further to 65-49 with 1:26 to go in the third. The Hokies held onto that lead for the rest of the frame and entered the fourth quarter with a 68-52 edge. Virginia Tech's bench made the most of its minutes in the period, as non-starters totaled six of the team's 22 third-quarter points.

Virginia Tech kept its lead intact before going on a 7-0 run to grow the lead to 79-58 with 5:29 to go in the contest. The Seminoles narrowed the margin somewhat before the game was over, but the Hokies still cruised the rest of the way for the 92-75 win. Virginia Tech got a boost from its bench in the period, with non-starters scoring eight of its 24 total points.

- » Elizabeth Kitley notched an impressive double-double for the Hokies with 34 points and 13
- » The Hokies shot well from three point range, knocking down 10 of 21 long range attempts.
- » Virginia Tech never trailed in the second half on its way to victory.
- » Virginia Tech tallied 20 total assists in the game.
- » Five Virginia Tech players scored 10 or more points.
- » Virginia Tech had a 33-24 edge on the boards in the win.
- » Virginia Tech turned the ball over nine times while dishing out 20 assists.
- » Elizabeth Kitley had a game-high 34 points and Georgia Amoore added 20.
- » Virginia Tech got a game-high 13 rebounds from Elizabeth Kitley.



55 77

# WAKE FOR

66

#### LJVM COLISEUM • WINSTON-SALEM, NC • JAN. 2, 2022 • ATTENDANCE: 776

VIRGINIA TECH

LJVM COLISEUM --Elizabeth Kitley collected a double-double with 13 points and 18 rebounds to lead the Virginia Tech women's basketball team over the Wake Forest Demon Deacons 66-53 on the road Sunday.

The Hokies, (11-3, 3-0) are 3-0 in ACC play for the first time in program history.

In addition to Kitley's double-double, the Hokies (11-3, 3-0) were led by Aisha Sheppard, who had 15 points and two steals, and by Kayana Traylor, who chipped in with 15 points and two steals.

Virginia Tech out-rebounded Wake Forest 36-35 in Sunday's game, led by Kitley's 18 boards.

Virginia Tech's defense held Wake Forest to only 33.3 percent shooting from the field, including 21.1 percent from beyond the arc. The Hokies also limited Elise Williams to 3-of-12 shooting and seven points in the game.

#### How It Happened

Virginia Tech started out the scoring by going on a 12-0 run, culminating in a bucket from Sheppard, to take an early lead with 5:03 left in the first quarter. The Hokies then lost some of that lead, but still entered the quarter break with a 19-12 advantage. Virginia Tech relied on its three-point shooting in the period, knocking down three shots to account for nine of its 19 points.

Virginia Tech kept its first quarter lead intact before going on a 7-0 run starting at the 4:00 mark in the second period to increase its lead to 35-23. The Demon Deacons cut into that lead, but the Hokies still enjoyed a 35-26 advantage heading into halftime. Virginia Tech was strong from deep in the period, knocking down three three-point shots to account for nine of its 16 points.

Virginia Tech continued to preserve its halftime lead before going on a 6-0 run, punctuated by a basket from Sheppard, to expand its lead further to 41-28 with 6:36 to go in the third. Before the conclusion of the third period, the Demon Deacons had cut into that lead somewhat, but the Hokies still entered the fourth quarter with a 52-40 edge. Virginia Tech played well near the basket, scoring 10 of its 17 points in the paint.

The Hokies coasted to the win from there, increasing their margin of victory by outscoring the Demon Deacons 14-13 in the fourth quarter. Virginia Tech got up and down the court quickly in the quarter, scoring four fast break points.

#### Game Notes

- $\,$  Aisha Sheppard recorded her 350th career 3-point field goal. She ranks second all-time in the ACC in that category
- » Elizabeth Kitley notched a double-double for the Hokies with 13 points and 18 rebounds.
- » The Hokies held the Demon Deacons to only 33.3 percent shooting from the field.
- » The Hokies never trailed after taking a 19-12 first quarter lead.
- » Virginia Tech had a 36-35 edge on the boards in the win.
- » The Virginia Tech defense forced 15 turnovers.
- $\mbox{\sc "}$  The Hokies were active in affecting shots on the defensive end, recording six blocks as a team.
- » Kayana Traylor and Aisha Sheppard led the Hokies with 15 points each.
- » Virginia Tech got a game-high 18 rebounds from Elizabeth Kitley.

#### CASSELL COLISEUM - BLACKSBURG, VA - DEC. 30, 2021 - ATTENDANCE: 1,664

BLACKSBURG, VA --Elizabeth Kitley totaled 27 points and Georgia Amoore added 20 and the Virginia Tech women's basketball team knocked off the No. 15 Duke Blue Devils 77-55 at home Thursday.

Kitley and Amoore's stellar scoring performances led the Hokies (10-3, 2-0) in the contest. Kitley tacked on 13 rebounds and three blocks and Amoore added six rebounds and six assists. Aisha Sheppard also helped out with nine points.

Virginia Tech shared the ball well in Thursday's game, racking up 15 assists on 24 made field goals. Amoore's six assists paced the Hokies.

Virginia Tech's defense held Duke to only 30.4 percent shooting from the field, including 16.7 percent from beyond the arc. The Hokies also limited Celeste Taylor to 2-of-12 shooting and seven points in the game.

#### How It Happened

After jumping out to a 12-11 advantage, Virginia Tech went on a 7-0 run with 1:47 left in the first quarter, culminating in a three from Kayana Traylor, to increase its lead to 19-11. The Hokies then lost some of that lead, but still entered the quarter break with a 19-13 advantage. Virginia Tech capitalized on six Duke turnovers in the period, turning them into eight points on the other end of the floor.

Virginia Tech built that first quarter lead to 23-15 before going on an 11-0 run starting at the 6:28 mark in the second period, highlighted by a three from Amoore, to increase its lead to 34-15. The Blue Devils cut into that lead, but the Hokies still enjoyed a 39-21 advantage heading into halftime. Virginia Tech was strong from deep in the period, knocking down three three-point shots to account for nine of its 20 points.

Virginia Tech continued to preserve its halftime lead before going on an 18-0 run, punctuated by a three from Sheppard, to expand its lead further to 59-28 with 2:22 to go in the third. Before the conclusion of the third period, the Blue Devils had cut into that lead somewhat, but the Hokies still entered the fourth quarter with a 59-31 edge.

Virginia Tech kept its lead intact before going on a 5-0 run, finished off by Sheppard's three, to grow the lead to 73-44 with 3:43 to go in the contest. The Blue Devils narrowed the margin somewhat before the game was over, but the Hokies still cruised the rest of the way for the 77-55 win.

- » Elizabeth Kitley notched an impressive double-double for the Hokies with 27 points and 13 rebounds.
- » The Hokies shot well from three point range, knocking down nine of 22 long range attempts.
- » The Hokies held the Blue Devils to only 30.4 percent shooting from the field.
- » The Hokies never trailed after taking a 19-13 first quarter lead.
- » Virginia Tech tallied 15 total assists in the game.
- » Elizabeth Kitley, Georgia Amoore, and Kayana Traylor combined to account for 78 percent of the Hokies points.
- » Virginia Tech had a stellar day defensively, holding Duke to 17 percent from three point land on 18 attempts.
- » Elizabeth Kitley had a game-high 27 points and Georgia Amoore added 20.
- » Virginia Tech got a game-high 13 rebounds from Elizabeth Kitley.

# VIRGINIA TECH NO. 19 UNC

46

**GAME 15** 

#### CARMICHAEL ARENA • CHAPELL HILL, NC • JAN. 9, 2022 • ATTENDANCE: 1,547

CHAPEL HILL, NC --Elizabeth Kitley registered a double-double with 14 points and 17 rebounds, but the Virginia Tech women's basketball team fell to the No. 19 North Carolina Tar Heels 71-46 on the road Sunday.

In addition to Kitley's double-double, the Hokies (11-4, 3-1) were led by Cayla King, who totaled eight points, and by Emily Lytle, who added six points coming off the bench.

Led by Kitley's four offensive rebounds, Virginia Tech did a great job crashing the offensive glass, pulling down 11 boards that resulted in four second chance points.

#### How It Happened

Virginia Tech struggled out of the gate, falling behind 16-10 at the end of the first quarter.

The Hokies continued to lose ground in the second quarter and faced a 35-17 halftime deficit.

North Carolina continued to increase its lead after halftime, building a 53-21 advantage before Virginia Tech went on a 7-0 run, punctuated by a basket from Kitley, to trim its deficit to 53-28 with 33 seconds to go in the third, a score which remained until the end of the third quarter. Virginia Tech took advantage of three North Carolina turnovers in the quarter, scoring six points off of takeaways.

North Carolina kept widening its lead in the fourth, constructing a 63-35 advantage before Virginia Tech went on a 6-0 run, finished off by King's three, to shrink the deficit to 63-41 with 3:15 to go in the contest. North Carolina responded and outscored the Hokies the rest of the way, ending the game with a final score of 71-46. Virginia Tech fired away from deep in the quarter, knocking down three shots to account for nine of its 18 points.

#### Game Notes

- » Elizabeth Kitley notched a double-double for the Hokies with 14 points and 17 rebounds. It was her fifth straight and eight of the season.
- » Virginia Tech lost despite a 39-37 rebounding advantage.
- » Virginia Tech cleaned up on the offensive glass, collecting 11 offensive boards in the game.
- » Elizabeth Kitley led the Hokies with 14 points.
- » Virginia Tech got a game-high 17 rebounds from Elizabeth Kitley.



# VIRGINIA TECH NO. 16 DUKE

65

#### CAMERON INDOOR - DURHAM, NC - JAN. 13, 2022 - ATTENDANCE: 2,209

DURHAM, NC --The Virginia Tech women's basketball team went into halftime trailing Duke 32-25, but fought back from the deficit to beat the Blue Devils 65-54 on the road Thursday.

The Hokies (12-4, 4-1) had three players score in double figures, led by Elizabeth Kitley, who recorded a double-double with 19 points and 12 rebounds. Aisha Sheppard added 13 points and Georgia Amoore helped out with 10 points.

Azana Baines pulled down five offensive rebounds to lead an offense that racked up second chance opportunities for Virginia Tech, grabbing 17 boards and turning them into 13 second chance points.

The Virginia Tech defense caused its share of mistakes in Thursday's game, forcing 14 Duke turnovers while committing nine. Those takeaways turned into seven points on the other end of the floor. Kitley's two steals led the way individually for the Hokies.

#### How It Happened

Virginia Tech started out the scoring by going on a 7-0 run, culminating in a bucket from Kitley, to take an early lead with 8:12 left in the first quarter. The Hokies then lost some of that lead, but still entered the quarter break with a 14-13 advantage. Virginia Tech relied on its three-point shooting in the period, knocking down two shots to account for six of its 14 points.

The Hokies could not maintain their lead in the second quarter and entered halftime trailing 32-25

After intermission, Virginia Tech cut its deficit to 44-41 before going on a 5-0 run, punctuated by a three from Cayla King, to grab a 46-44 lead with 2:06 to go in the third, a score which remained until the end of the third quarter. Virginia Tech's bench made the most of its minutes in the period, as non-starters totaled seven of the team's 21 third-quarter points.

Virginia Tech kept its lead intact before going on a 9-0 run, finished off by Sheppard's three, to grow the lead to 60-50 with 2:05 to go in the contest. The Hokies kept expanding the margin and coasted the rest of the way for the 65-54 win. Virginia Tech fired away from deep in the quarter, knocking down four shots to account for 12 of its 19 points.

- » Elizabeth Kitley notched a double-double for the Hokies with 19 points and 12 rebounds.
- » Virginia Tech rallied from a seven-point 32-25 halftime deficit to pick up the win.
- » The Hokies held the Blue Devils to only 35.7 percent shooting from the field.
- » The Virginia Tech defense forced 14 turnovers.
- » Virginia Tech cleaned up on the offensive glass, collecting 17 offensive boards in the game.
- » Elizabeth Kitley led the Hokies with a game-high 19 points.
- » Azana Baines nabbed a game-high 16 rebounds to lead Virginia Tech and Elizabeth Kitley contributed 12.
- » Aisha Sheppard moved into third all-time in scoring at Virginia Tech.
- » The win is the Hokies' second against a ranked opponent this season, the first time since 2004-05 that the program has won two ranked games in a season.



#### CASSELL COLISEUM - BLACKSBURG, VA - JAN. 18, 2022 - ATTENDANCE: 1,518

BLACKSBURG, VA --Elizabeth Kitley notched a double-double with 24 points and 10 rebounds to help the Virginia Tech women's basketball team beat the Virginia Cavaliers 69-52 at home Tuesday as the squad advanced to 5-1 in the ACC for the first time in program history.

In addition to Kitley's impressive performance, the Hokies (13-4, 5-1) were led by Kayana Traylor, who had 17 points, and by Aisha Sheppard, who added 11 points and five assists.

Led by Kitley's three offensive rebounds, Virginia Tech did a great job crashing the offensive glass, pulling down 13 boards that resulted in six second chance points.

Virginia Tech did a great job disrupting Virginia shots in the contest, coming away with seven blocks. Kitley's six rejections led the way individually for the Hokies.

#### How It Happened

After falling behind 3-0, Virginia Tech went on a 7-0 run with 8:44 left in the first quarter, culminating in a bucket from Kitley, to take a 7-3 lead. The Hokies then lost some of that lead, but still entered the quarter break with a 15-12 advantage. Virginia Tech did most of its first quarter damage in the paint, scoring 10 of its 15 points close to the basket.

Virginia Tech kept its first quarter lead intact before going on an 11-0 run starting at the 5:55 mark in the second period, highlighted by a bucket from Kitley, to increase its lead to 31-19. The Cavaliers cut into that lead, but the Hokies still enjoyed a 31-21 advantage heading into halftime. Virginia Tech forced four Virginia turnovers in the period and turned them into four points.

Virginia Tech continued to preserve its halftime lead before going on a 5-0 run, punctuated by a basket from Kitley, to expand its lead further to 44-33 with 2:36 to go in the third. The Hokies held onto that lead for the rest of the frame and entered the fourth quarter with a 46-35 edge. Virginia Tech played well near the basket, scoring eight of its 15 points in the paint.

Virginia Tech kept widening that lead, expanding it to 64-51 before going on a 5-0 run to grow the lead to 69-51 with 38 seconds to go in the contest. The Cavaliers narrowed the margin somewhat before the game was over, but the Hokies still cruised the rest of the way for the 69-52 win.

The win gives the Hokies a half point in the Commonwealth Clash, presented by Smithfield. The score for the Commonwealth Clash currently is 4.5.-1.5 in favor of Virginia Tech.

#### Game Notes

- » Elizabeth Kitley notched an impressive double-double for the Hokies with 24 points and 10 rebounds.
- » The Hokies held the Cavaliers to only 36 percent shooting from the field.
- » The Hokies never trailed after taking a 15-12 first quarter lead.
- » The Hokies put on a passing clinic, recording an assist on 74 percent of made field goals.
- $\mbox{\tiny "}$  Elizabeth Kitley, Kayana Traylor, and Aisha Sheppard combined to account for 75 percent of the Hokies points.
- » Virginia Tech had a 36-34 edge on the boards in the win.
- » The Virginia Tech defense forced 16 turnovers.
- » The Hokies were active in affecting shots on the defensive end, tallying seven blocks as a team.
- » Virginia Tech cleaned up on the offensive glass, collecting 13 offensive boards in the game.
- » Elizabeth Kitley led the Hokies with a game-high 24 points.
- » Virginia Tech got a game-high 10 rebounds from Elizabeth Kitley.



#### CASSELL COLISEUM • BLACKSBURG, VA • JAN. 20, 2022 • ATTENDANCE: 1,472

BLACKSBURG, VA --Elizabeth Kitley hit a dagger shot with 1:22 left in the game to put Virginia Tech up 67-60, and the Hokies secured a 75-65 victory against the Pittsburgh Panthers at home Thursday.

The Hokies (14-4, 6-1) had four players score in double figures, led by Kitley, who had 27 points, seven rebounds and four assists. Georgia Amoore tacked on 14 points and five assists and Kayana Traylor helped out with 12 points and six rebounds.

Virginia Tech utilized fantastic ball movement in Thursday's game, piling up 17 assists on 23 made field goals. Amoore's five assists paced the Hokies.

Virginia Tech's defense held Pittsburgh to only 36.2 percent shooting from the field.

#### How It Happened

After jumping out to a 13-8 advantage, Virginia Tech went on an 8-0 run with 4:26 left in the first quarter, culminating in a three from Traylor, to increase its lead to 21-8. The Hokies then lost some of that lead, but still entered the quarter break with a 23-15 advantage. Virginia Tech relied on its three-point shooting in the period, knocking down five shots to account for 15 of its 23 points.

Virginia Tech built that first quarter lead to 30-21 before going on a 7-0 run starting at the 5:08 mark in the second period, highlighted by a bucket from D'Asia Gregg, to increase its lead to 37-21. The Hokies proceeded to tack on three points to that lead and enjoyed a 46-27 advantage heading into halftime. Virginia Tech scored five of its 23 total points in the period on second chance opportunities created by pulling down two offensive rebounds.

After intermission, Virginia Tech held on to its advantage and owned a 61-46 lead heading into the fourth quarter.

Virginia Tech kept its lead intact before going on a 6-0 run to grow the lead to 75-65 with 15 seconds to go in the contest, a score which would hold for the rest of the game. Virginia Tech got up and down the court quickly in the quarter, scoring four fast break points.

- » The Hokies held the Panthers to only 36.2 percent shooting from the field.
- » The Hokies never trailed after taking a 23-15 first guarter lead.
- » The Hokies put on a passing clinic, recording an assist on 74 percent of made field goals.
- » Virginia Tech cleaned up on the offensive glass, collecting 11 offensive boards in the game.
- » Elizabeth Kitley led the Hokies with a game-high 27 points.
- » Virginia Tech got a game-high 12 rebounds from Azana Baines.



# VIRGINIA TECH NO. 4 NC STATE

45 51

#### REYNOLDS COLISEUM - RALEIGH, NC - JAN. 23, 2022 - ATTENDANCE: 5,500

RALEIGH, N.C. -- The Virginia Tech women's basketball team held NC State to just 32.4 percent shooting from the field, and a season-low 51 points, but fell 51-45 to the Wolfpack on the road Sunday.

Elizabeth Kitley led the Hokies (14-5, 6-2) with eight points, eight rebounds and three blocks. Georgia Amoore tacked on 13 points, six rebounds and four assists and Cayla King helped out with six points.

#### How It Happened

After falling behind 10-5, Virginia Tech went on an 8-0 run with 2:51 left in the first quarter, culminating in a three from King, to take a 13-10 lead, a score that would hold for the rest of the period. Virginia Tech relied on its three-point shooting in the period, knocking down three shots to account for nine of its 13 points.

Virginia Tech kept its first quarter lead intact before going on a 5-0 run starting at the 9:19 mark in the second period, highlighted by a three from Amoore, to increase its lead to 18-12. The Wolfpack then came roaring back to take a 26-20 lead heading into halftime.

Virginia Tech's deficit continued to grow after halftime, and the Hokies faced a 38-25 disadvantage heading to the fourth quarter. Virginia Tech knocked down one three-pointer in the quarter to score three of its five total points.

Virginia Tech kept the Wolfpack from increasing their lead before going on an 11-0 run, finished off by Kayana Traylor's layup, to shrink the deficit to 47-45 with 2:11 to go in the contest. NC State responded and outscored the Hokies the rest of the way, ending the game with a final score of 51-45.

#### Game Notes

- » The Hokies held the Wolfpack to only 32.4 percent shooting from the field.
- » Georgia Amoore led the Hokies with 13 points.
- » Virginia Tech got a team-high eight rebounds from Elizabeth Kitley.



#### JPJ ARENA • CHARLOTTESVILLE, VA • JAN. 27, 2022 • ATTENDANCE: 1,779

CHARLOTTESVILLE, VA --Georgia Amoore totaled 21 points and Aisha Sheppard added 20 and the Virginia Tech women's basketball team knocked off the Virginia Cavaliers 71-42 on the road Thursday.

Amoore and Sheppard's stellar scoring performances led the Hokies (15-5, 7-2) in the contest. Amoore tacked on two steals and Sheppard added five rebounds and three assists. Elizabeth Kitley also helped out with six points and two blocks.

Led by Emily Lytle's four offensive rebounds, Virginia Tech did a great job crashing the offensive glass, pulling down 14 boards that resulted in nine second chance points.

The Virginia Tech defense was a problem in Thursday's game, forcing 19 Virginia turnovers while committing 10. Those takeaways turned into 23 points on the other end of the floor. Amoore's two steals led the way individually for the Hokies.

#### How It Happened

After jumping out to an 11-10 advantage, Virginia Tech went on a 9-0 run with 3:56 left in the first quarter, culminating in a bucket from Kayana Traylor, to increase its lead to 20-10, a score that would hold for the rest of the period. Virginia Tech did most of its first quarter damage in the paint, scoring 10 of its 20 points close to the basket.

The Hokies maintained their lead in the game's second frame and entered halftime with a 33-23 edge. Virginia Tech saw non-starters score five of its 13 total points off the bench in the quarter.

Virginia Tech continued to preserve its halftime lead before going on a 14-0 run, punctuated by a three from Amoore, to expand its lead further to 50-29 with 3:57 to go in the third. Before the third period was over, the Hokies added one point to that lead and entered the fourth quarter with a 57-35 edge. Virginia Tech knocked down six three-pointers in the quarter to score 18 of its 24 total points.

Virginia Tech started tacking on points in the fourth almost immediately, going on a 7-0 run to grow the lead to 64-35 with 6:52 to go in the contest. The Hokies held onto that lead for the rest of the game for the 71-42 win. Virginia Tech fired away from deep in the quarter, knocking down two shots to account for six of its 14 points.

#### Game Notes

- » Virginia Tech found success from beyond the arc, knocking down 11 treys in the game.
- » The Hokies held the Cavaliers to only 34.7 percent shooting from the field.
- » The Hokies never trailed after taking a 20-10 first quarter lead.
- » Virginia Tech had a 38-31 edge on the boards in the win.
- » The Virginia Tech defense forced 19 turnovers.
- » Virginia Tech cleaned up on the offensive glass, collecting 14 offensive boards in the game.
- » Georgia Amoore had a game-high 21 points and Aisha Sheppard added 20.
- » Virginia Tech got a game-high 11 rebounds from Azana Baines.

The win gives the Hokies half a point in the Commonwealth Clash, presented by Smithfield. The score for the Commonwealth Clash currently is 5.0.-1.5 in favor of Virginia Tech.

#### PURCELL PAVILION • NOTRE DAME, IND • FEB. 3, 2022 • ATTENDANCE: 4,230

NOTRE DAME, IN --The Virginia Tech women's basketball team got a 26-point showing from the bench, but fell 68-55 to the No. 20 Notre Dame Fighting Irish on the road Thursday.

Elizabeth Kitley led the Hokies (15-6, 7-3) with eight points, 12 rebounds and three blocks. Kayana Traylor also added 16 points from the bench and Azana Baines chipped in as well with six points and eight rebounds.

The Virginia Tech defense was effective at taking away the basketball in Thursday's game, forcing 13 Notre Dame turnovers. Those takeaways turned into seven points on the other end of the floor. Traylor's one steal led the way individually for the Hokies.

#### How It Happened

After falling behind 4-2, Virginia Tech went on a 6-0 run with 8:10 left in the first quarter, culminating in a three from Cayla King, to take an 8-4 lead. Notre Dame then responded to tie things up at 18-18 heading into the second quarter. Virginia Tech relied on its three-point shooting in the period, knocking down four shots to account for 12 of its 18 points.

The Fighting Irish then took control in the second quarter and the Hokies entered haltime behind 34-24.

Virginia Tech's deficit continued to grow after halftime, and the Hokies faced a 48-36 disadvantage heading to the fourth quarter. Virginia Tech knocked down two three-pointers in the quarter to score six of its 12 total points.

Virginia Tech came out of the third quarter break clicking on all cylinders, going on a 5-0 run, finished off by Kitley's jumper, to shrink the deficit to 48-41 with 8:54 to go in the contest. Notre Dame responded and outscored the Hokies the rest of the way, ending the game with a final score of 68-55. Virginia Tech took advantage of its opportunities in the post, scoring 12 of its 19 points in the paint.

#### Game Notes

- » The Virginia Tech bench made an impact by scoring 26 points to its scoring output.
- » The Virginia Tech defense forced 13 turnovers.
- » Kayana Traylor led the Hokies with 16 points.
- » Virginia Tech got a game-high 12 rebounds from Elizabeth Kitley.



# BOSTON COLLEGE VIRGINIA TECH

CASSELL COLISEUM • BLACKSBURG, VA • FEB. 6, 2022 • ATTENDANCE: 1,6490

BLACKSBURG, VA --Elizabeth Kitley secured a double-double with 27 points and 15 rebounds to help the Virginia Tech women's basketball team knock off the Boston College Eagles 85-62 at home Sunday.

In addition to Kitley's strong outing, the Hokies (16-6, 8-3) were led by Georgia Amoore, who had 14 points and four assists, and by Azana Baines, who added nine points and seven rebounds

Virginia Tech pulled down 40 rebounds in Sunday's game compared to Boston College's 30, led by Kitley's 15 boards. The Hokies also cleaned up the offensive glass, turning 10 rebounds into 11 second chance points.

Virginia Tech forced 16 Boston College turnovers while committing 15 themselves in Sunday's game. The Hokies turned those takeaways into 14 points on the other end of the floor. Cayla King led the way individually with four steals.

#### How It Happened

Virginia Tech started out the scoring by going on a 6-0 run, culminating in a bucket from Kitley, to take an early lead with 7:50 left in the first quarter. The Hokies then lost some of that lead, but still entered the quarter break with an 18-13 advantage. Virginia Tech capitalized on five Boston College turnovers in the period, turning them into seven points on the other end of the floor.

Virginia Tech kept its first quarter lead intact before going on a 7-0 run starting at the 6:49 mark in the second period, highlighted by a three from Aisha Sheppard, to increase its lead to 28-18. The Hokies proceeded to tack on one point to that lead and enjoyed a 37-26 advantage heading into halftime. Virginia Tech was strong from deep in the period, knocking down three three-point shots to account for nine of its 19 points.

Virginia Tech continued to preserve its halftime lead before going on an 8-0 run to expand its lead further to 50-32 with 7:02 to go in the third. Before the conclusion of the third period, the Eagles had cut into that lead somewhat, but the Hokies still entered the fourth quarter with a 63-46 edge. Virginia Tech turned four offensive rebounds into seven second chance points on the way to scoring 26 total points in the quarter.

Virginia Tech kept its lead intact before going on a 10-0 run, finished off by Sheppard's three, to grow the lead to 85-58 with 1:55 to go in the contest. The Eagles narrowed the margin somewhat before the game was over, but the Hokies still cruised the rest of the way for the 85-62 win. Virginia Tech took advantage of its opportunities in the post, scoring 12 of its 22 points in the paint.

- $^{\rm a}$  Elizabeth Kitley notched an impressive double-double for the Hokies with 27 points and 15 rebounds.
- » The Hokies held the Eagles to only 36.1 percent shooting from the field.
- » The Hokies never trailed after taking an 18-13 first quarter lead.
- » Virginia Tech had a 40-30 edge on the boards in the win.
- » The Virginia Tech defense forced 16 turnovers.
- » Virginia Tech cleaned up on the offensive glass, collecting 10 offensive boards in the game.
- » Elizabeth Kitley led the Hokies with a game-high 27 points.
- » Virginia Tech got a game-high 15 rebounds from Elizabeth Kitley.



4<u>2</u>

**GAME 23** 

#### CASSELL COLISEUM • BLACKSBURG, VA • FEB. 8, 2022 • ATTENDANCE: 1,232

BLACKSBURG, VA --Aisha Sheppard scored 23 points and Azana Baines added 20 and the Virginia Tech women's basketball team defeated the Clemson Tigers 73-42 at home Tuesday.

Sheppard and Baines' stellar scoring performances led the Hokies (17-6, 9-3) in the contest. Sheppard tacked on five rebounds and five assists and Baines added seven rebounds. Georgia Amoore also helped out with 14 points, four assists and two steals.

Virginia Tech utilized excellent ball movement in Tuesday's game, piling up 18 assists on 28 made field goals. Sheppard's five assists paced the Hokies and Cayla King also added four assists of her own.

Virginia Tech's defense held Clemson to only 15.4 percent shooting from beyond the arc and 27.6 percent from the field.

#### How It Happened

After falling behind 8-7, Virginia Tech went on a 7-0 run with 4:12 left in the first quarter, culminating in a three from Sheppard, to take a 14-8 lead. The Hokies then lost some of that lead, but still entered the quarter break with a 14-10 advantage. Virginia Tech relied on its three-point shooting in the period, knocking down two shots to account for six of its 14 points.

Virginia Tech built that first quarter lead to 18-12 before going on a 6-0 run starting at the 7:58 mark in the second period, highlighted by a three from Sheppard, to increase its lead to 24-12. The Lady Tigers cut into that lead, but the Hokies still enjoyed a 29-25 advantage heading into halftime. Virginia Tech was strong from deep in the period, knocking down two three-point shots to account for six of its 15 points.

Following intermission, Virginia Tech continued to expand its advantage, pushing it to 33-27 before going on a 9-0 run to expand its lead further to 42-27 with 6:49 to go in the third. Before the third period was over, the Hokies added four points to that lead and entered the fourth quarter with a 54-35 edge. Virginia Tech turned two offensive rebounds into five second chance points on the way to scoring 25 total points in the quarter.

Virginia Tech kept widening that lead, expanding it to 63-41 before going on a 10-0 run, finished off by Amoore's three, to grow the lead to 73-41 with 40 seconds to go in the contest. The Lady Tigers narrowed the margin somewhat before the game was over, but the Hokies still cruised the rest of the way for the 73-42 win. Virginia Tech fired away from deep in the quarter, knocking down three shots to account for nine of its 19 points.

#### Game Notes

- » Virginia Tech lit it up from beyond the arc, knocking down 10 treys in the game.
- The Hokies held the Lady Tigers to only 27.6 percent shooting from the field.
- » The Hokies never trailed after taking a 14-10 first quarter lead.
- » Virginia Tech tallied 18 total assists in the game.
- » Aisha Sheppard, Azana Baines, and Georgia Amoore combined to account for 78 percent of the Hokies points.
- » Virginia Tech had a great day defensively, holding Clemson to 15 percent from beyond the arc on 13 attempts.
- » Virginia Tech had a 37-29 edge on the boards in the win.
- » Aisha Sheppard had a game-high 23 points and Azana Baines added 20.
- » Virginia Tech got a game-high eight rebounds from Elizabeth Kitley.



#### CASSELL COLISEUM • BLACKSBURG, VA • FEB. 10, 2022 • ATTENDANCE: 1,551

BLACKSBURG, VA --Cayla King hit a dagger 3-pointer with 1:10 left in the fourth quarter to put Virginia Tech up 70-61, and the Hokies secured a 73-63 victory over the Georgia Tech Yellow Jackets at home Thursday.

The Hokies (18-6, 10-3) had four players score in double figures, led by Georgia Amoore, who had 21 points, six assists and two steals. Elizabeth Kitley added 18 points and two steals and Kayana Traylor chipped in as well with 14 points from the bench.

The Virginia Tech offense made hay from deep, making nine threes on 15 attempts. Amoore hit five treys for the Hokies in the contest.

#### How It Happened

After jumping out to a 12-7 advantage, Virginia Tech went on a 6-0 run with 4:05 left in the first quarter, culminating in a bucket from Kitley, to increase its lead to 18-7. The Hokies then maintained that lead and entered the quarter break with a 22-11 advantage.

Virginia Tech built that first quarter lead to 28-16 before going on an 8-0 run starting at the 5:55 mark in the second period, highlighted by a bucket from Traylor, to increase its lead to 36-16. The Yellow Jackets cut into that lead, but the Hokies still enjoyed a 39-21 advantage heading into halftime. Virginia Tech was strong from deep in the period, knocking down three three-point shots to account for nine of its 17 points.

After intermission, Virginia Tech held on to its advantage and owned a 54-38 lead heading into the fourth quarter. Virginia Tech played well near the basket, scoring eight of its 15 points in the paint.

Virginia Tech kept its lead intact before going on a 5-0 run, finished off by Traylor's layup, to grow the lead to 72-61 with 32 seconds to go in the contest. The Yellow Jackets narrowed the margin somewhat before the game was over, but the Hokies still cruised the rest of the way for the 73-63 win. Virginia Tech fired away from deep in the quarter, knocking down three shots to account for nine of its 19 points.

- » The Hokies were incredible from long range, knocking down nine of 15 three point attempts.
- » The Hokies never trailed after taking a 22-11 first quarter lead.
- » Virginia Tech tallied 16 total assists in the game.
- » Virginia Tech had a 30-29 edge on the boards in the win.
- » Virginia Tech turned the ball over eight times while dishing out 16 assists.
- » Georgia Amoore led the Hokies with 21 points.
- » Virginia Tech got five rebounds from both Elizabeth Kitley and Aisha Sheppard.

#### CASSELL COLISEUM • BLACKSBURG, VA • FEB. 13, 2022 • ATTENDANCE: 1,964

BLACKSBURG, VA --The Virginia Tech women's basketball team held No. 23 North Carolina to just 32.8 percent shooting from the field on the way to a 66-61 win over the Tar Heels at home Sunday.

The Hokies (19-6, 11-3) had three players score in double figures, led by Georgia Amoore, who had 17 points and two steals. Elizabeth Kitley tacked on 15 points, eight rebounds, two steals and five blocks and Aisha Sheppard chipped in as well with 14 points.

The Virginia Tech offense was very productive from beyond the arc, pouring in 11 threes on 28 attempts. Amoore was the most prolific shooter for the Hokies, draining five treys in the contest

#### How It Happened

Virginia Tech struggled out of the gate, falling behind 21-9 at the end of the first quarter.

Virginia Tech then cut the Tar Heels lead to 26-19 before going on a 12-0 run to take a 31-26 lead. The Tar Heels cut into that lead, but the Hokies still enjoyed a 31-28 advantage heading into halftime. Virginia Tech was strong from deep in the period, knocking down four three-point shots to account for 12 of its 22 points.

North Carolina then took a 35-34 lead following intermission before Virginia Tech went on an 8-0 run to grab a 42-35 lead with 4:49 to go in the third. Before the third period was over, the Hokies added two points to that lead and entered the fourth quarter with a 52-43 edge. Virginia Tech knocked down three three-pointers in the quarter to score nine of its 21 total points.

Virginia Tech kept its lead intact before going on a 6-0 run, finished off by Sheppard's three, to grow the lead to 63-53 with 3:10 to go in the contest. The Tar Heels narrowed the margin somewhat before the game was over, but the Hokies still held on for the 66-61 win. Virginia Tech fired away from deep in the quarter, knocking down three shots to account for nine of its 14 points.

#### Game Notes

- » Virginia Tech found success from beyond the arc, knocking down 11 treys in the game.
- » The Hokies held the Tar Heels to only 32.8 percent shooting from the field.
- » The Virginia Tech defense forced 16 turnovers.
- » The Holkies were active in affecting shots on the defensive end, recording six blocks as a team.
- » Georgia Amoore led the Hokies with 17 points.
- » Virginia Tech got a team-high eight rebounds from Elizabeth Kitley.



#### THE CARRIER DOME - SYRACUSE, NY - FEB. 17, 2022 - ATTENDANCE: 801

SYRACUSE, NY --The Virginia Tech women's basketball team shot 53.8 percent from deep on the way to a 102-53 win against the Syracuse Orange on the road Thursday.

The Hokies (20-6, 12-3) had four players score in double figures, led by Elizabeth Kitley, who notched a double-double with 24 points and 11 rebounds. Aisha Sheppard tacked on 18 points and four assists and Kayana Traylor chipped in as well with 14 points and three steals from the bench.

Virginia Tech took advantage of fantastic ball movement in Thursday's game, piling up 24 assists on 36 made field goals. Individually, Georgia Amoore was on top of the distribution list for the Hokies with six assists.

Virginia Tech's defense held Syracuse to only 30.3 percent shooting from the field. The Orange did not have much luck cleaning up their misses on the offensive glass either, as they finished with seven offensive rebounds and managed five second chance points while Virginia Tech cleared 39 defensive rebounds.

#### How It Happened

After jumping out to an 11-6 advantage, Virginia Tech went on an 8-0 run with 5:56 left in the first quarter, culminating in a three from Sheppard, to increase its lead to 19-6. The Hokies then added one point to that lead by the end of the period and entered the quarter break with a 30-16 advantage. Virginia Tech relied on its three-point shooting in the period, knocking down six shots to account for 18 of its 30 points.

Virginia Tech kept its first quarter lead intact before going on an 8-0 run starting at the 8:29 mark in the second period, highlighted by a three from Sheppard, to increase its lead to 38-18. The Hokies proceeded to tack on three points to that lead and enjoyed a 54-31 advantage heading into halftime. Virginia Tech was strong from deep in the period, knocking down four three-point shots to account for 12 of its 24 points.

Virginia Tech continued to preserve its halftime lead before going on a 9-0 run to expand its lead further to 77-45 with 1:58 to go in the third. The Hokies held onto that lead for the rest of the frame and entered the fourth quarter with a 80-48 edge. Virginia Tech's bench made the most of its minutes in the period, as non-starters totaled seven of the team's 26 third-quarter points.

Virginia Tech kept widening that lead, expanding it to 90-50 before going on a 12-0 run to grow the lead to 102-50 with 42 seconds to go in the contest. The Orange narrowed the margin somewhat before the game was over, but the Hokies still cruised the rest of the way for the 102-53 win. Virginia Tech took advantage of four Syracuse turnovers in the quarter, scoring six points off of those takeaways.

- » Elizabeth Kitley notched an impressive double-double for the Hokies with 24 points and 11 rebounds.
- » The Hokies made over half of their attempts from three point range, knocking down 14 of 26 shots.
- » The Hokies held the Orange to only 30.3 percent shooting from the field.
- » The Hokies never trailed after taking a 30-16 first quarter lead.
- » Virginia Tech tallied 24 total assists in the game.
- » Virginia Tech had a 48-27 edge on the boards in the win.
- » Virginia Tech turned the ball over eight times while dishing out 24 assists.
- » Elizabeth Kitley led the Hokies with a game-high 24 points.



# NO. 23 HOKIES NO. 3 LOUISVILLE

<u>56</u>

#### KFC YUM! CENTER • LOUISVILLE, KY • FEB. 21, 2022 • ATTENDANCE: 10,294

LOUISVILLE, Ky. -- Elizabeth Kitley secured a double-double with 21 points and 13 rebounds, but the Virginia Tech women's basketball team fell to the third-ranked Louisville Cardinals 70-56 on the road Sunday.

In addition to Kitley's strong performance, the Hokies (20-7, 12-4) were led by Emily Lytle, who had six points and six rebounds, and by Aisha Sheppard, who added eight points. Sheppard surpassed Renee Dennis to become the program's all-time leading scorer at 1,792 career points.

#### How It Happened

After falling behind 13-4, Virginia Tech went on a 5-0 run with 4:28 left in the first quarter, culminating in a bucket from D'Asia Gregg, to narrow its deficit to 13-9. Louisville answered back and added to its lead, leaving the Hokies down 22-14 entering the second quarter.

Louisville kept adding to that lead, building a 24-14 advantage before Virginia Tech went on a 6-0 run, highlighted by a bucket from Kitley, to narrow its deficit to 24-20. Louisville responded and expanded its lead, leaving the Hokies trailing 38-27 heading into halftime.

Virginia Tech's deficit continued to grow after halftime, and the Hokies faced a 57-36 disadvantage heading to the fourth quarter.

Louisville kept widening its lead in the fourth, constructing a 68-46 advantage before Virginia Tech went on a 7-0 run to shrink the deficit to 68-53 with 2:43 to go in the contest. The Hokies kept their comeback going, but Louisville managed to hold on for the 70-56 win. Virginia Tech took advantage of three Louisville turnovers in the quarter, scoring six points off of those takeaways.

#### Game Notes

- » Elizabeth Kitley notched her 12th double-double of the season for the Hokies with 21 points and 13 rebounds.
- » Aisha Sheppard became the program's all-time leading scorer (1,792 career points).
- » The Virginia Tech bench made an impact by adding 19 points to its scoring output.
- » Elizabeth Kitley led the Hokies with a game-high 21 points.
- » Virginia Tech got a team-high 13 rebounds from Elizabeth Kitley.



#### CASSELL COLISEUM • BLACKSBURG, VA • FEB. 14, 2022 • ATTENDANCE: 1,522

BLACKSBURG, VA --Aisha Sheppard hit a dagger 3-pointer with 1:03 left in the game to put Virginia Tech ahead 66-59, and the Hokies earned a 70-63 win over the Miami (FL) Hurricanes at home Thursday.

The Hokies (21-7, 13-4) had three players score in double figures, led by Elizabeth Kitley, who had a double-double with 18 points and 12 rebounds. Sheppard tacked on 16 points and four assists and Emily Lytle helped out with 12 points from the bench.

Virginia Tech out-rebounded Miami (FL) 37-30 in Thursday's game, paced by Kitley's 12 boards.

Virginia Tech forced 14 Miami (FL) turnovers. The Hokies turned those takeaways into 20 points on the other end of the floor. Cayla King led the way individually with two steals.

#### How It Happened

After jumping out to a 10-9 advantage, Virginia Tech went on a 5-0 run with 3:22 left in the first quarter, culminating in a bucket from Kayana Traylor, to increase its lead to 15-9. The Hokies then lost some of that lead, but still entered the quarter break with a 20-18 advantage. Virginia Tech relied on its three-point shooting in the period, knocking down four shots to account for 12 of its 20 points.

Miami (FL) rallied to take a 23-20 lead before Virginia Tech went on an 8-0 run starting at the 8:50 mark in the second period, highlighted by a three from Lytle, to take a 28-23 lead. The Hurricanes then came roaring back to take a 30-28 lead heading into halftime.

Miami (FL) continued to increase its lead after halftime, building a 49-45 advantage before Virginia Tech went on a 5-0 run, punctuated by a basket from D'Asia Gregg, to grab a 50-49 lead with zero seconds to go in the third, a score which remained until the end of the third quarter. Virginia Tech played well near the basket, scoring 14 of its 22 points in the paint.

Virginia Tech kept widening that lead, expanding it to 54-52 before going on a 6-0 run to grow the lead to 60-52 with 6:06 to go in the contest. The Hurricanes narrowed the margin somewhat before the game was over, but the Hokies still cruised the rest of the way for the 70-63 win. Virginia Tech fired away from deep in the quarter, knocking down three shots to account for nine of its 20 points.

- » Elizabeth Kitley notched a double-double for the Hokies with 18 points and 12 rebounds.
- » The Hokies shot well from three point range, knocking down nine of 22 long range attempts.
- » The Virginia Tech bench made an impact by adding 24 points to its scoring output.
- » Virginia Tech had a 37-30 edge on the boards in the win.
- » The Virginia Tech defense forced 14 turnovers.
- » Elizabeth Kitley led the Hokies with 18 points.
- » Virginia Tech got a game-high 12 rebounds from Elizabeth Kitley.



# NO. 3 NC STATE NO. 23 HOKIES

#### CASSELL COLISEUM • BLACKSBURG, VA • FEB. 27, 2022 • ATTENDANCE: 3,702

BLACKSBURG, VA --The Virginia Tech offense put on a ball-movement clinic at home Sunday, collecting 14 assists on 23 made shots, but the Hokies fell to the NC State Wolfpack 68-66.

The Hokies (21-8, 13-5) had two players score in double figures, led by Elizabeth Kitley, who had 18 points, seven rebounds and four blocks. Aisha Sheppard tacked on 16 points and six rebounds and Georgia Amoore added nine points and six assists.

#### How It Happened

Virginia Tech struggled out of the gate, falling behind 23-12 at the end of the first quarter.

Virginia Tech then cut the Wolfpack lead to 33-26 before going on a 6-0 run, highlighted by a three from Cayla King, to narrow its deficit to 33-32. NC State responded and expanded its lead, leaving the Hokies trailing 39-34 heading into halftime.

NC State continued to increase its lead after halftime, building a 47-40 advantage before Virginia Tech went on a 5-0 run, punctuated by a basket from Amoore, to trim its deficit to 47-45 with 6:13 to go in the third. NC State countered and stretched its lead to 60-51 heading into the fourth. Virginia Tech's bench made the most of its minutes in the period, as non-starters totaled six of the team's 17 third-quarter points.

Virginia Tech narrowed its deficit to 66-60 before going on a 6-0 run, finished off by Amoore's jumper, to even the score at 66 all with 1:20 to go in the contest. The Hokies could not turn their rally into a victory, as the Wolfpack outscored them 2-0 the rest of the way to hand Virginia Tech the 68-66 loss. Virginia Tech fired away from deep in the quarter, knocking down two shots to account for six of its 15 points.

- » The Hokies shared the ball well, recording an assist on 61 percent of made field goals.
- » Elizabeth Kitley led the Hokies with 18 points.
- » Virginia Tech got a team-high seven rebounds from Elizabeth Kitley.



#### Official Basketball Box Score -- Game Totals -- Final Statistics Clemson vs Virginia Tech February 8, 2022 6:00 PM Cassell Coliseum, Blacksburg, VA



#### Clemson 42 · 8-16,2-11 ACC

|    |                       | , Total | , 3-Ptr |        | , Rel | bound | ds , |    |    |   |    |     |     |     |
|----|-----------------------|---------|---------|--------|-------|-------|------|----|----|---|----|-----|-----|-----|
| ## | Player                | FG-FGA  | FG-FGA  | FT-FTA | Off   | Def   | Tot  | PF | TP | Α | TO | Blk | Stl | Min |
| 15 | Gaines,Kionna G       | 2-9     | 1-1     | 3-4    | 1     | 1     | 2    | 0  | 8  | 0 | 0  | 0   | 0   | 20  |
| 25 | Standifer, Sydney G   | 0-3     | 0-2     | 0-0    | 0     | 0     | 0    | 0  | 0  | 0 | 0  | 0   | 0   | 10  |
| 30 | Ott,Madi G            | 0-2     | 0-1     | 0-0    | 0     | 3     | 3    | 0  | 0  | 0 | 0  | 0   | 0   | 21  |
| 12 | Hank, Hannah C        | 0-2     | 0-1     | 0-0    | 2     | 1     | 3    | 1  | 0  | 0 | 0  | 0   | 0   | 19  |
| 05 | Robinson, Amari F     | 5-11    | 0-2     | 4-4    | 4     | 1     | 5    | 3  | 14 | 0 | 3  | 0   | 1   | 28  |
| 01 | Inyang,Eno C          | 3-5     | 0-0     | 0-0    | 1     | 5     | 6    | 3  | 6  | 1 | 1  | - 1 | 1   | 22  |
| 02 | Bradford, Daisha G    | 2-9     | 0-1     | 0-0    | 0     | 0     | 0    | 2  | 4  | 2 | 2  | 0   | 1   | 29  |
| 03 | Elmore,MaKayla F      | 0-0     | 0-0     | 0-0    | 1     | 2     | 3    | 1  | 0  | 1 | 0  | 0   | 0   | 11  |
| 00 | Washington, Delicia G | 3-13    | 0-3     | 1-2    | 1     | 3     | 4    | 1  | 7  | 3 | 4  | 0   | 0   | 29  |
| 04 | Hipp, Weronika G      | 1-4     | 1-2     | 0-0    | 0     | 0     | 0    | 0  | 3  | 0 | 1  | 0   | 0   | 11  |
|    | Team                  |         |         |        | 2     | 1     | 3    |    |    |   |    |     |     |     |
|    | Totals                | 16-58   | 2-13    | 8-10   | 12    | 17    | 29   | 11 | 42 | 7 | 11 | 1   | 3   | 200 |

FG % 1st Half: 4-17 23.5% 2nd Half: 4-15 26.7% Game: 16-58 27.6% 3FG % 1st Half: 0-4 0.0% 2nd Half: 0-3 0.0% Game: 2-13 15.4% FT % 1st Half: 2-2 100.0% 2nd Half: 2-2 100.0% Game: 8-10 80.0%

Deadball Rebounds 3

#### Virginia Tech 73 · 17-6,9-3 ACC

|    | •                | -, | Total  | 3-Ptr  |        | Re  | bound | ds , |    |    |    |    |     |     |     |
|----|------------------|----|--------|--------|--------|-----|-------|------|----|----|----|----|-----|-----|-----|
| ## | Player           |    | FG-FGA | FG-FGA | FT-FTA | Off | Def   | Tot  | PF | TP | Α  | TO | Blk | Stl | Min |
| 24 | Lytle,Emily      | G  | 0-2    | 0-2    | 0-0    | 0   | 0     | 0    | 0  | 0  | 0  | 0  | 0   | 0   | 3   |
| 23 | Traylor,Kayana   | G  | 2-7    | 0-4    | 2-4    | 1   | 3     | 4    | 1  | 6  | 3  | 2  | 0   | 1   | 26  |
| 33 | Kitley,Elizabeth | С  | 0-2    | 0-0    | 2-2    | 3   | 5     | 8    | 4  | 2  | 1  | 3  | 0   | 1   | 30  |
| 02 | Sheppard, Aisha  | G  | 8-12   | 5-8    | 2-2    | 0   | 5     | 5    | 2  | 23 | 5  | 3  | 0   | 1   | 36  |
| 22 | King,Cayla       | G  | 3-8    | 2-6    | 0-0    | 0   | 1     | 1    | 2  | 8  | 4  | 1  | 0   | 1   | 34  |
| 05 | Amoore, Georgia  | G  | 5-11   | 3-7    | 1-2    | 0   | 3     | 3    | 2  | 14 | 4  | 1  | 0   | 2   | 30  |
| 11 | Gregg,D'asia     | F  | 0-0    | 0-0    | 0-0    | 2   | 5     | 7    | 2  | 0  | 0  | 0  | 0   | 0   | 15  |
| 15 | Baines,Azana     | G  | 10-11  | 0-0    | 0-0    | 1   | 6     | 7    | 1  | 20 | 1  | 2  | 0   | 0   | 26  |
|    | Team             |    |        |        |        | 2   | 0     | 2    |    |    |    |    |     |     |     |
|    | Totals           |    | 28-53  | 10-27  | 7-10   | 9   | 28    | 37   | 14 | 73 | 18 | 12 | 0   | 6   | 200 |

FG % 1st Half: 6-13 46.2% 2nd Half: 8-13 61.5% Game: 28-53 52.8% 3FG % 1st Half: 2-5 40.0% 2nd Half: 3-6 50.0% Game: 10-27 37.0% FT % 1st Half: 0-0 0.0% 2nd Half: 6-8 75.0% Game: 7-10 70.0%

Deadball Rebounds 2,1

Officials: Saif Esho, Fatou Cissoko-Stephens, Billy Smith Technical fouls: Clemson-None. Virginia Tech-None.

Attendance: 1,232

| Score by periods | 1st | 2nd | 3rd | 4th | Total |
|------------------|-----|-----|-----|-----|-------|
| Clemson          | 10  | 15  | 10  | 7   | 42    |
| Virginia Tech    | 14  | 15  | 25  | 19  | 73    |

Last FG - Clem 4th-06:14, Hokies 4th-00:40 Largest lead - Clem None, Hokies None

|        | In    | Off | 2nd    | ⊦ast  |       |
|--------|-------|-----|--------|-------|-------|
| Points | Paint | T/O | Chance | Break | Bench |
| Clem   | 24    | 15  | 9      | 2     | 17    |
| Hokies | 28    | 9   | 10     | 7     | 6     |

Score tied - 0 times. Lead changed - 10 times.