IRGINIA TECH

2021-22 WOMEN'S BASKETBALL

GAME

RV VIRGINIA TECH HOKIES

16-6, 8-3 ACC

Head Coach: Kenny Brooks (James Madison, 1992) Record at VT: 117-65 (6th season) Career Record: 454-187 (20th season) Record vs. Opp at VT: 4-3

Head Coach: Amanda Butler (Florida, 1995) Record at Clemson: 47-65 (4th season) Career Record: 277-224 (16th season)

Record vs. VT: 2-2

GAME 23 | VIRGINIA TECH vs. CLEMSON - FEB. 8, 2022 | 6 PM | BLACKSBURG, VA | CASSELL COLISEUM (8,925)

VS.



BROADCAST INFORMATION TV | ACC NETWORK EXTRA Kevin DiDomenico, PxP Mack McCarthy, Analyst

VIDEO STREAM ESPN APP

RADIO | VT Sports Network Evan Hughes, PxP





@ClemsonWBB

@HokiesWBB

PROJECTED STARTERS

Virginia Tech Hokies			Ht.	Yr.	Hometown	PPG	RPG	Other
G	5	Georgia Amoore	5-6	So.	Victoria, Australia	10.5	2.2	Scoring 13.1 ppg in ACC play
G	2	Aisha Sheppard	5-9	Gr.	Alexandria, Va.	12.4	2.9	Second in ACC history in 3FG (366)
G	22	Cayla King	6-0	Jr.	Greensboro, N.C.	7.6	3.4	First in conference in 3FG% (.405)
G	15	Azana Baines	6-1	Jr.	Blackwood, N.J.	5.0	7.1	Started each of last three games
С	33	Elizabeth Kitley	6-6	Jr.	Summerfield, N.C.	18.0	10.5	Leads ACC in rebounds and blocks in conference play

KEY STORYLINES

THE SERIES

- Virginia Tech is 13-13 all-time against Clemson. The Hokies have won each of the last two meetings.
- VT is 12-7 against the Tigers in ACC play.
- VT is 7-4 against Clemson at Cassell Coliseum.

A WIN WOULD...

- Lift the Hokies to 9-3 in the ACC for the first time in program history.
- Keep them perfect at home in ACC play. The Hokies are 4-0 at Cassell in conference play.

MISCELLANEOUS PROGRAM NOTES

- Tech is in the midst of an eight-day homestand where they will play four consecutive home games; Feb. 6 vs. Boston College, Feb. 8 vs. Clemson, Feb. 10 vs. Georgia Tech and finally Feb. 13 vs. North Carolina.
- All eight of VT's conference wins have come by double digits, eclipsing the 2019-20 team for the program record in that category. The previus mark was six such victories.
- Tech's 31 made FT against Boston College (2/6/22) is the most that the program has ever converted in an ACC game in program history. Center Elizabeth Kitley made a career-high 11 attempts.
- The Hokies drew a program record 29 fouls in an ACC game against the Eagles as well.
- Guard Cayla King recorded four steals Sunday afternoon against Boston College, the most a Hokie has secured in a single game this season. King owns 16 steals this season, only Aisha Sheppard (20) and Georgia Amoore (21) have more.

2021-22 SCHEDULE

RECORD	16-6
ACC	8-3
NON-CONFERENCE	8-3
HOME	8-1
AWAY	7-4
NEUTRAL	1-1

Date	Opponent	TV	TIME
N9	Davidson	ACCNX	W, 76-57
N11	at George Washington	ESPN+	W, 75-38
N14	at George Mason	ESPN+	W, 81-52
N17	Coppin State	ACCNX	W, 85-32
N20	Campbell	ACCNX	W, 84-39
N26	Missouri State [^]	FloHoops	L, 68-76
N27	UT-Martin [^]	FloHoops	W, 54-49
D1	at Wisconsin	BTN+	W, 70-60
D5	No. 11 Tennessee	ACCN	L, 58-64
D7	at Liberty	ESPN+	L, 40-59
D12	Radford	ACCNX	W, 89-40
D19	at Florida State*	ACCN	W, 92-75
D30	No. 15 Duke*	ACCN	W, 77-55
J2	at Wake Forest*	ACCN	W, 66-53
J6	Virginia*	ACCNX	7 PM
J9	at No. 19 UNC*	ACCN	L, 46-71
J13	at No. 16 Duke*	ACCN	W, 65-54
J16	Clemson*	ACCN	6 PM
J18	Virginia*	ACCN	W, 69-52
J20	Pitt*	ACCN	W, 75-65
J23	at No. 4 NC State*	ACCN	L, 45-51
J27	at Virginia*	ACCNX	W, 71-42
F3	at No. 20 Notre Dame*	ACCN	L, 55-68
F6	Boston College*	RSN	W, 85-62
F8	Clemson*	ACCNX	6 PM
F10	Georgia Tech*	RSN	8 PM
F13	UNC*	ACCNX	1 PM
F17	at Syracuse*	ACCNX	7 PM
F20	at Louisville*	ACCN	2 PM
F24	Miami*	RSN	6 PM
F27	NC State*	ACCN	6 PM
M3-6	ACC Tournament		

- All time Eastern
- * denotes ACC contests
- ^denotes San Juan Shootout in San Juan, Puerto Rico

FOLLOW THE HOKIES









@HOKIESWBB

MEDIA CONTACT INFO

Carter W. Brown

Associate Director, Creative Communications Phone: (804) 551-0457 Email: cart315@vt.edu

OUICK FACTS

THE BASICS

University Name: Virginia Tech Location: Blacksburg, Va. Founded: 1872 Enrollment: 36,000+ President: Dr. Timothy Sands Director of Athletics: Whit Babcock Nickname: Hokies Mascot: Hokie Bird Colors: Chicago Maroon and Burnt Orange Affiliation: NCAA Division I Conference: Atlantic Coast

FACILITY FACTS

CASSELL COLISEUM Capacity: 8,925 Record in Arena: 441-208 (.676)

TEAM INFORMATION

2020-21 Record: 15-10 Home/Away/Neutral: 9-5/4-3/2-2 Conference Record: 8-8 Home/Away: 4-5/4-3 Conference Finish: 7th Conference Finish: 7(1) Conference Tournament: Lost in quarterfinals Starters Returning/Lost: 5/0 Letterwinners Returning/Lost: 8/4 Newcomers: 5

Total seasons: 46
First season: 1976/77
All-Time Record: 739-611
All-Time ACC Record: 87-186
All-Time ACC Tournament Record: 7-17
ACC Championship Game Appearances: 0
NCAA Tournament Appearances (Last): 10 (2021)
All-Time NCAA Record: 9-10



MEDIA INFORMATION

CREDENTIALS

Outlets interested in obtaining credentials to cover Virginia Tech women's basketball home games must apply for credentials via email:

cart315@vt.edu

All credentials for Virginia Tech home games this season will be issued on a single-game basis, and media seating is limited.

INTERVIEW POLICY

Gamedays: Coach Kenny Brooks and requested student-athletes will be available to the media after the game and following a 10-minute cooling off period. For home games, interviews of Coach Brooks and players will be conducted in-person in the Cassell Coliseum media center.

Non-Gamedays: All coach and player interview requests need to be arranged through the Virginia Tech Creative Communications Office - contact Carter W. Brown (c: 804-551-0457; e: cart315@vt.edu). Players and coaches should not be contacted directly under any circumstances.



2021-22 VIRGINIA TECH NUMERICAL ROSTER

No.	Name	CI.	Pos.	Ht.	Hometown	Previous School
2	Aisha Sheppard	Gr.	G	5-10	Alexandria, Va.	St. John's
3	Chloe Brooks	r-Jr.	G	5-9	Harrisonburg,Va.	Spotswood
5	Georgia Amoore	So.	G	5-6	Ballarat, Victoria, Australia	Loretto College Ballarat (Ballarat Rush)
11	D'asia Gregg	Sr.	F	6-2	Florence, S.C.	Wilson (Georgia Tech/Gulf Coast State)
15	Azana Baines	Jr.	G	6-1	Blackwood, N.J.	Gloucester Catholic (Duke)
21	Shamarla King	r-Fr.	G	6-0	Hartford, Ct.	The Watkinson School
22	Cayla King	Jr.	G	6-0	Greensboro, N.C.	Northwest Guilford
23	Kayana Traylor	Sr.	G	5-10	Martinsville, Ind.	Martinsville (Purdue)
24	Emily Lytle	Gr.	G/F	5-11	Memphis, Tenn.	Evangelical Christian School (Liberty)
31	Rochelle Norris	r-So.	С	6-5	Stafford, Va.	New Hope Academy (West Virginia)
33	Elizabeth Kitley	Jr.	С	6-6	Summerfield, N.C.	Northwest Guilford
35	Taylor Geiman	Jr.	G/F	6-0	Hanover, Pa.	South Western

COACHING & SUPPORT STAFF

Head Coach: Kenny Brooks (James Madison, 1992) Record at VT: 105-59 (6th Year)

Overall Record: 442-181 (20th Year)

Associate Head Coach: Shawn Poppie (6th Year) Assistant Coach: Lindsey Hicks (2nd Year) Assistant Coach: Camille Collier (1st Year) Director of Operations: Tim Clark (6th Year)

Player Personnel Specialist: Radvile Autukaite (4th Year) Video Coordinator: Chase Sanchez (1st Year)

Assistant Director of Operations: Kendyl Brooks (1st Year) **Assistant to the Head Coach:** Abby Daniels (6th Year) Strength & Conditioning: Greg Werner (6th Year)

Athletic Trainer: Erin Cash (6th Year)

PRONUNCIATION GUIDE

AISHA Sheppard	Asia
Georgia AMOORE	Aye-more
D'ASIA Gregg	Dee-asia
AZANA Baines	Uh-zohn-uh
KAYANA Traylor	Kay-on-nuh Tray-lor
KAYANA Traylor Emily LYTLE	Kay-on-nuh Tray-lor Light-ul
•	
Emily LYTLE	Light-ul

ROSTER BY CLASS				
Freshmen (1)	Sophomores (2)	Juniors (5)	Seniors (4)	
Shamarla King*	Georgia Amoore	Azana Baines	D'asia Gregg	
	Rochelle Norris*	Chloe Brooks*	Emily Lytle [^]	
		Taylor Geiman	Aisha Sheppard [^]	
		Cayla King	Kayana Traylor	
Elizabeth Kitley				
* = Redshirt				

^ = Graduate Student

MORE ON TECH IN THE NON-CONFERENCE

- Since his arrival in 2016, Coach Brooks has owned the non-conference portion of the schedule, accumulating a 74-15 record.
- He has reached the ACC season unbeaten in the non-conference four times at VT.
- VT is 12-6 against schools from the other Power Five conferences during his tenure, including an impressive 7-2 mark vs. the Big Ten, 4-2 vs. the SEC and a 1-2 record vs. the Big 12. He is yet to face a squad from the Pac 12.

BROOKS LEADS A VETERAN GROUP

 Virginia Tech's roster heads into the 2020-21 season with a combined 14,343 minutes of D1 action under its belt; Sheppard (3,349), Lytle (2,679), Traylor (2,431), Kitley (1,695), Cayla King (1,189), Baines (886), Amoore (787), Norris (607), Gregg (422), Geiman (251), Brooks (47).

MORE ON SHEPPARD AND KITLEY

- The Hokies could boast two All-Americans by March in guard Aisha Sheppard and center Elizabeth Kitley. Sheppard was an AP Honorable Mention selection in 2021. That duo is one of the best in the nation, combining for an ACC-high 35.9 points per game last season.
- They combined to score 30 or more in 20 of Tech's 25 games last season, helping the team go 14-6 in those situations. When they were held below 30, Tech was just 1-4. Their combined point total was between 21 and 54 points in every game.
- Kitley will once again be in the conversation for the Lisa Leslie Award, honoring the
 nation's top center, which she was a finalist for in 2021. During that season, Kitley
 averaged 18.2 points, 10.4 rebounds and shot better than 53% from the field. In fact, she
 was the only Power Five sophomore to average 18 and 10 and furthermore was one of six
 P5 athletes to score 455 points and pull down 259 rebounds.
- Sheppard led the ACC and was fifth nationally with 87 made 3's on the season, breaking her own VT single-season record. Already a 1,000-point scorer, Sheppard moved into sixth all-time at VT with 1,445 career points and stands 347 points away from breaking Hall of Famer Renee Dennis' (Class of 1987) record of 1,791 points.

MULTIPLE 1,000-POINT SCORERS THIS YEAR

In addition to Aisha Sheppard and Emily Lytle who came into the season with 1,000 career points, Elizabeth Kitley has also reached the mark and Kayana Traylor (996) could reach the milestone this season. It will be the first time in three seasons that the Hokies have put multiple 1,000-point scorers on the court at the same time.

BIG TEN/ACC CHALLENGE RENEWED

- After a one-year hiatus, the Big Ten/ACC Challenge was renewed this season with a full slate of matchups.
- Tech defeated Wisconsin 70-60 for their sixth condecutive victory in the competition, helping the ACC secure another win in The Challenge.
- The Hokies are one of two programs across the leagues to boast a six-game streak in The Challenge (Florida State).
- Coach Brooks is 5-0 in the competition, owning wins over Nebraska, Illinois, Rutgers, Purdue and Wisconsin by an average margin of 19.0 points.

SPECIALTY STATS ON CENTER ELIZABETH KITLEY

- Tech is 16-5 when Kitley scores 20+
- Tech is 28-6 when Kitley records 10+ rebounds
- Tech is 25-5 when Kitley records a double-double
- Tech is 33-19 when Kitley shoots 10+ FGs
- Tech is 18-11 when Kitey shoots 5+ FTs

SPECIALTY STATS ON GUARD AISHA SHEPPARD

- Tech is 8-9 when Sheppard scores 20+
- Tech is 12-8 when Sheppard scores 5+ 3FG
- Tech is 16-13 when Sheppard shoots 15+ FGs
- Tech is 11-5 when Sheppard shoots 5+ FTs



CONFERENCE STANDINGS

	TEAM	ACC	PCT	OVERALL
1.	NC State	11-1	.917	20-3
2.	Louisville	11-1	.917	21-2
3.	Georgia Tech	9-2	.818	18-4
4.	Notre Dame	9-3	.750	18-5
5.	Virginia Tech	8-3	.727	16-6
6.	North Carolina	8-4	.667	18-4
7.	Boston College	6-6	.500	15-8
8.	Duke	5-6	.455	14-7
9.	Miami	5-6	.455	12-9
10.	Florida State	5-6	.455	11-10
11.	Wake Forest	2-9	.182	12-10
12.	Pitt	2-9	.182	11-11
13.	Syracuse	2-9	.182	9-12
14.	Clemson	2-10	.167	8-15
15.	Virginia	0-10	.000	3-17

PREDICTED ORDER OF FINISH

	TEAM (FIRST-PLACE VOTES)	POINTS
1.	NC State (50)	847
2.	Louisville (7)	789
3.	Georgia Tech	691
4.	Virginia Tech	644
5.	Florida State	607
6.	Notre Dame	580
7.	North Carolina	488
8.	Duke	464
9.	Miami	355
10.	Clemson	324
11.	Boston College	297
12.	Wake Forest	250
13.	Syracuse	227
14.	Pitt	160
15.	Virginia	117

PRESEASON ALL-ACC TEAM

Ten-member Team

Taylor Soule, Boston College Delicia Washington, Clemson Lorela Cubaj, Georgia Tech Lotta-Maj Lahtinen, Georgia Tech Hailey Van Lith, Louisville Jakia Brown-Turner, NC State Elissa Cunane, NC State Maddy Westbeld, Notre Dame Elizabeth Kitley, Virginia Tech Aisha Sheppard, Virginia Tech

PRESEASON ACC PLAYER OF THE YEAR

Elissa Cunane, NC State

NEWCOMER WATCH LIST

Payton Verhulst, Louisville Teonni Key, North Carolina Diamond Johnson, NC State Olivia Miles, Notre Dame Sonia Citron, Notre Dame





PROFICIENT AT THE LONG BALL

- VT owns a 201 game streak making a 3-point FG. The streak began on December 30, 2015 vs. Furman.
- The 199-game streak is the longest in program histroy since 3FG began in 1987.
- Tech's second-best streak was 87 straight contests (January 14, 1989 January 25, 1992).

CURRENT ATHLETES IN THE VIRGINIA TECH RECORD BOOK

Aisha Sheppard

- Ranks third in scoring with 1,717 points.
- Ranks seventh in FG made with 557.
- Ranks first in 3FG with 366.
- Ranks eighth in FT percentage at .811.
- Ranks first in GP with 148.
- Ranks fifth in minutes played with 4,005.

Elizabeth Kitley

- Ranks second in scoring average at 15.9 points per game.
- Ranks ninth in FG made with 498.
- Ranks second in FG% at .541.
- Ranks eighth in rebounds with 716.
- Ranks second in rebounding average at 9.3.
- Ranks fourth in blocks with 174.

Cayla King

• Ranks fifth in assist to turnover ratio at 1.2.

VT ALL-TIME SCORING LEADERS	POINTS	YEARS
Renee Dennis	1,791	83-87
Tere Williams	1,750	97-01
Aisha Sheppard	1,717	17-pres
Regan Magarity	1,651	14-19
Ieva Kublina	1,647	00-04
VT COACHES MOST WINS	WINS	LOSSES
Carol Alfano	278	262
Bonnie Hendrickson	158	62
Kenny Brooks	117	65
Beth Dunkenberger	110	104
Dennis Wolff	61	93
Carolyn Owen	8	16
John Wetzel	7	9
BROOKS' HOKIES	2021-22	VT CAREER
When scoring 49 or less	0-3	0-6
When scoring 50-59	1-2	5-20
When scoring 60-69	3-1	25-24
When scoring 70-79	6-0	43-13
When scoring 80-89	5-0	31-2
When scoring 90-99	1-0	12-0
When scoring 100+	0-0	1-0

VIRGINIA TECH PROGRAM NOTES

- The Hokies have won games in many different styles. Their 92 points scored at FSU is the second most in an ACC game this season. They have also won in conference when scoring in the sixties (3-0), seventies (3-0) and eighties (1-0).
- Junior guard Cayla King is 10th all-time at VT in 3-point shooting with 131. Ninety two percent of her made field goals in her career have come from beyond the arc.
- VT has played seven of its first 10 ACC games on the road this season.
- Aisha Sheppard's 148 games played is a program record.
- Elizabeth Kitley's 172 blocks are fourth all-time. Her 30 total double-doubles rank second in school history behind only Regan Magarity who tallied 55.
- The Hokies posted a 3.60 GPA in the fall semester, setting a program record.

VIRGINIA TECH SEASON TRENDS

- VT is 14-0 this season when three or more athletes score in double figures. Tech is 2-2 with two athletes scoring 10+ and 0-4 when only one Hokie reaches double figures.
- Tech is averaging 69 points per contest this season. On average the starters have scored 55 while the bench has provided better than 13 points per game.
- The Hokies have utilized four different starting lineups this season, the most common of which being Amoore, Sheppard, Cayla King, Baines and Kitley. That group is 6-3 when starting from the jump.

HOW SPECIAL IS KITLEY?

- Center Elizabeth Kitley averages 18 points, 10 rebounds and 2.9 blocks while shooting 53% from the field.
- She is one of two P5 players to put up those numbers, the other being Kansas State's Ayoka Lee.
- Kitley's 10 20-point games leads the ACC as do her points, rebounds and block totals in ACC play. She is also the league leader in double-doubles with 10 and has earned the most Player of the Week crowns with four so far this season.

SCOORING NOTES ON THE HOKIES

- Tech scored 92 in the ACC opener against FSU. That total is the second-most ever scored by the program in an ACC contest.
- The last time that the Hokies scored 90 in consecutive games
 was in December of 2016 when they scored 98 against Bowling
 Green and then 92 at Auburn. The feat has never been achieved
 in ACC play.
- In the ACC era, VT WBB has scored 90+ on 20 occasions, winning each time. Kenny Brooks has been the head coach for 13 of those games.
- Brooks has had at least one such game in each of his six seasons in Blacksburg, including four each during the 2017-18 and 2018-19 seasons.

LISA LESLIE IS WATCHING

- For the second conseuctive season, C Elizabeth Kitley is on the Lisa Leslie Award Watch List, which honors the nation's top center. In 2020-21 she played her way onto the list and was a finalist in March for the accolade.
- Now in her junior season, Kitley is on the initial Watch List of the season along with 19 other student-athletes from across the country.

TECH EARNS VALIDATION AFTER SENSATIONAL 2020-21 SEASON

- For the first time since 1999, VT is ranked in the preseason AP Poll, coming in at No. 24.
- It is the first time that the Hokies have been ranked since January 23, 2017, which was Coach Brooks' first season in charge in Blacksburg.
- The Hokies not only earned the respect of the national media, but they were voted fourth in the preseason ACC Poll, representing the highest preseason predicted order of finish for the program since joining the conference in 2004. Tech has never earned the four seed at the ACC Tournament, although they did finish T-4 in 2019-20 when they set a program record with 11 ACC victories.

DANCING AGAIN

- Tech ended a 15-year drought with its 2021 NCAA Tournament appearance, the program's 10th overall.
- In a unique Tournament played in the greater San Antonio region, the Hokies, a seven seed matchup up with Marquette in the first round. The Hokies earned a 70-63 victory behind 23 points and eight rebounds from Elizabeth Kitley and timely 3-point shooting from Da'Ja Green who made her only two shots of the game. Tech led by 15 with 5:28 to play in the game but the Eagles made a furious rally to cut the lead to just three in the final minute before Tech put the game away from the free throw line.
- Tech was beaten 90-48 in the second round by defending NCAA Champs Baylor who shot 50% from the field and had a +30 advantage on the glass. In that game Georgia Amoore led the Hokies with 18 points on 4-for-9 shooting from beyond the arc.

KITLEY A DOUBLE-DOUBLE MACHINE

- After registering 13 her sophomore season, Kitley owns eight already this season, a mark that is tops in the league.
- Her 29 career double-doubles are second most all-time at VT.

CAYLA THE KING OF THE LONG BALL

- Junior G Cayla King scored 60 3-pointers last season and upped her scoring average to 8.7 points per game.
- For her career, 131 of her 143 field goals have come from beyond the arc where she shoots better than 38%.
- After not registering a game of 10+ points in her freshman

season, King eclipsed double figures nine times in 2020-21. In those games VT was 8-1, with the only loss coming at No. 2 NC State by two points.

SHEPPARD'S CAREER SENIOR SEASON

- Aisha Sheppard scored 20 or more points in nine contests last season, second-most in the conference behind only ACC Player of the Year Dana Evans. Like Evans, she scored in double figures in every regular season contest prior to playing the conference tournament in Greensboro.
- Her Honorable Mention All-America nod made her the first Hokie to earn the accolade since 1999 and just the fourth overall.

GREGG MAKES AN IMPACT OFF THE BENCH

- F D'asia Gregg suffered several DNP's (coaches decision) early in the 2020-21 season as she became acclimated with the Hokies' system on the court.
- Coach Brooks later praised Gregg, affectionately called D-Mo, for her patience and perseverance. She is frequently the loudest player on the bench, calling out plays, screens and cheering on her teammates.
- She began to play a greater role on the court in the middle of the season and ended up securing her first career double-double in the ACC Tournament victory over Miami with 13 points and 10 rebounds.
- VT is 6-2 when D-Moe plays 20+ minutes.
- VT is 5-1 when D-Moe grabs 5+ rebounds.

JUNIOR TAYLOR GEIMAN BACK ON THE FLOOR FOR BROOKS AND CO.

- Hanover, Pennsylvania native Taylor Geiman has played in just 19 career games, suffering season-ending knee injuries in both of her seasons in Blacksburg.
- Back healthy, the G/F is poised to make an impact once again on the court for the Hokies.
- Praised as a 'Swiss Army' knife by Coach Brooks, Geiman can play nearly any poistion on the floor.

EMILY LYTLE, A FAMILIAR FACE NOW IN MAROON AND ORANGE

- Graduate student Emily Lytle joined the Hokies in the summer of 2021 after a stellar career at nearby Liberty. While with the Flames, she faced the Hokies three times.
- In those contests, all VT victories, Lytle averaged 15.3 points and 3.6 rebounds.

KITLEY ON NUMEROUS WATCH LISTS THIS SEASON

- Center Elizabeth Kitley has been included in the following already this year; Preseason All-ACC, Lisa Leslie Award Watch List, ESPN Top 25, Wade Watch List, Wooden Award Top 50, Naisimith Trophy Women's Watch List, Naismith Defensive Player of the Year.
- She made the Wooden Award Late Season Top 20 Watch List on Janiary 31st.

SHEPPARD ON THE WOODEN AWARD AS WELL

 G Aisha Sheppard is also a Preseason All-ACC selection and was placed on the Wooden Award Top 50, making VT one of 12 schools and three in the ACC with multiple athletes on the list.

SHEPPARD A SENIOR CLASS AWARD NOMINEE

- The Senior CLASS Award announced their top 30 candidates on December 7, with Hokie guard Aisha Sheppard amongst that group
- Virginia Tech is one of three schools to have a candidate on both the men's and women's side (F Justyn Mutts).



0001.00	
5051-55	AT VT
2-3	5-28
6-3	55-37
10-3	61-28
6-1	34-4
4-2	30-6
5-1	19-26
1-1	20-18
0-0	15-10
0-0	5-0
2-1	10-2
2-0	11-3
5-1	33-24
0-1	12-4
2-0	9-4
5-2	37-27
7-0	63-18
1-2	22-22
0-0	16-6
4-2	11-17
1-1	1-1
3-0	3-0
	6-3 10-3 6-1 4-2 5-1 1-1 0-0 0-0 2-1 2-0 5-1 0-1 2-0 5-2 7-0 1-2 0-0 4-2 1-1

CAREER RECORDS

Overall Record	454-187
Conference Games	236-107
Non-Conference Games	218-80
Conference Tournament	30-14
ACC Tournament	3-5
NCAA Tournament	2-7
WNIT	20-7
Overtime Games	19-12

KENNY VS. THE ACC

School	Record	Streak
Boston College	5-0	W5
Clemson	4-3	W2
Duke	4-3	W3
Florida State	1-5	W1
Georgia Tech	2-3	L1
Louisville	0-6	L6
Miami	4-5	W4
NC State	1-8	L2
North Carolina	6-3	L2
Notre Dame	1-6	L3
Pitt	6-1	W6
Syracuse	3-3	W1
Virginia	4-6	W2
Wake Forest	5-3	W1
Total	46-55	W1

KENNY AT CASSELL

Year	Record	ACC
2016-17	14-6	2-6
2017-18	15-9	4-4
2018-19	13-5	3-5
2019-20	13-2	7-2
2020-21	9-5	4-5
2021-22	8-1	4-0
Total	72-23	24-22
Overall Record		72-23 (.757)
Conference Ga	mes	24-22 (.521)
Non-Conference	e Games	48-1 (.979)

COACH BROOKS: CAREER BREAKDOWN

Season	son School Ove			Confe	erence	Finish	Postseason	Final AP	RPI/NET
2002-03	JMU	16-10	.615	11-7	.611	4th	-	-	134
2003-04	JMU	13-18	.419	7-11	.389	7th	-	-	170
2004-05	JMU	18-11	.620	10-8	.556	4th	-	-	105
2005-06	JMU	24-7	.774	14-4	.778	2nd	WNIT First Round	-	55
2006-07	JMU	27-6	.818	16-2	.889	2nd	NCAA First Round	-	26
2007-08	JMU	24-10	.705	14-4	.778	2nd	WNIT Round of 16	-	45
2008-09	JMU	24-10	.705	14-4	.778	3rd	WNIT Second Round	-	57
2009-10	JMU	26-7	.787	13-5	.722	2nd	NCAA First Round	-	44
2010-11	JMU	26-8	.764	16-2	.889	1st	NCAA First Round	-	37
2011-12	JMU	29-8	.783	14-4	.778	2nd	WNIT Finals	-	29
2012-13	JMU	25-11	.694	15-3	.824	2nd	WNIT Quarterfinals	-	63
2013-14	JMU	29-6	.828	15-1	.938	1st	NCAA Second Round	-	38
2014-15	JMU	29-4	.878	17-1	.944	1st	NCAA First Round	-	31
2015-16	JMU	27-6	.818	17-1	.944	1st	NCAA First Round	-	34
Totals	14 Seasons	337-122	.734	193-57	.772				
2016-17	Virginia Tech	20-14	.588	4-12	.250	T11th	WNIT Round of 16	-	77
2017-18	Virginia Tech	23-14	.621	6-10	.375	T9th	WNIT Finals	-	47
2018-19	Virginia Tech	22-12	.647	6-10	.375	T10th	WNIT Round of 16	-	66
2019-20	Virginia Tech	21-9	.700	11-7	.611	T4th	*No postseason played	-	38
2020-21	Virginia Tech	15-10	.600	8-8	.500	7th	NCAA Second Round	-	33
2021-22	Virginia Tech	16-6	.727	8-3	.727	-	-	-	-
Totals	6 Seasons	117-63	.643	43-48	.447				
Overall	20 Seasons 4	454-187	.707	236-107	.686				

► THE BROOKS FILE

Born		12/20/1968
Hometown	Waynes	boro, Virginia
Wife		Chrissy
Children	Kendyl, Chloe, Ga	bby, Nicholas
Education		JMU, 1992
Joined Tech St	aff	3/28/2016
Years as Colleg	ge Head Coach	25
Years as College	ge Coach	20

Coaching Career

1994-98	Assistant Coach, VMI (men's)
1998-02	Assistant Coach, JMU
2002-03	Interim Head Coach, JMU
2003-16	Head Coach, JMU
2016-pr.	Head Coach, Virginia Tech

► ACCOMPLISHMENTS

Seven NCAA Tournaments

2007, 2010, 2011, 2014, 2015, 2016, 2021

Five CAA Tournament Championships 2010, 2011, 2014, 2015, 2016

Four CAA Regular Season Titles 2011, 2014, 2015, 2016

Four-time CAA Coach of the Year 2007, 2014, 2015, 2016

Six CAA Players of the Year

Meredith Alexis (07), Tamera Young (08), Dawn Evans (11), Kirby Burkholder (14), Precious Hall (15) & Jazmon Gwathmey (16)



BIOGRAPHY IN BULLETS

- Kenny Brooks was named the seventh head women's basketball coach in Virginia Tech women's basketball history on March 28, 2016 and concluded his fifth season at the helm of the Hokies' program in 2021. He won his 100th game as a Hokie at the 2021 ACC Tournament with a 72-64 victory over Miami.
- Since Brooks' arrival in Blacksburg, the Hokies have enjoyed five consecutive winning seasons, and made a return to the NCAA Tournament in 2021 after a 15-year absence.
- Tech's 2020-21 season was a special one in several regards, with the Hokies winning their First Round NCAA Tournament game against Marquette, the team securing the program's first win over an AP top four team, a program record six-game winning streak in ACC play, and for the first time, two student-athletes were honored as First Team All-ACC performers.
- The Hokies set numerous program records in 2019-20, most notably winning 11 ACC games for the first time and earning the five seed at the conference's tournament.
- To begin his tenure, Brooks and the Hokies reeled off 15 straight wins to open the 2016-17 season, Tech's strongest start to a season in 18 years. Behind that strong start, Tech climbed to as high as No. 15 in the AP Poll.
- Brooks has ushered in a new era of uptempo basketball at Virginia Tech, as his Hokies have reset the program scoring record twice and surpassed the mark for 3-pointers made.
- During his time in Blacksburg, brooks has recruited and developed All-ACC performer Taylor Emery, who set the single season scoring record in 2017-18 at 667 points. She also scored the most field goals in a single campaign with 236. She became the fastest player to 1,000 points (55 games) and was the first Hokie to earn first team All-ACC honors when she did so in 2019.
- Five Hokies have reached 1,000 points since Brooks joined Tech including All-ACC performers Emery, Regan Magarity, Aisha Sheppard and Elizabeth Kitley. Magarity graduated in 2019 with her name imprinted all throughout the record book, with over 1,600 points and an ACC record 1,299 rebounds.
- Brooks joined the Hokies after an impressive 14-seasons at his alma mater, James Madison. He compiled a record of 337-122 (.756) making him the winningest coach in JMU program history. He guided the Dukes to 11 consecutive postseason appearances that included six NCAA bids and five trips to the WNIT.
- Over an 11-year stretch (2005-16), Brooks' squads never won fewer than 24 games, averaging 26.3 wins per year. The Dukes won three consecutive CAA championships under Brooks' tutelage (2014-16) and captured a total of five conference titles.
- During those final three seasons in Harrisonburg, Brooks and the Dukes compiled an impressive 60-3 record in conference play.
- He was named CAA Coach of the Year for a fourth time in 2015-16, while his student-athletes also garnered CAA Player and Rookie of the Year

honors

- Under Brooks, JMU tallied six CAA Players of the Year, three Rookies
 of the Year and two Defensive Players of the Year. The Dukes also
 recorded 31 All-CAA selection, 11 Defensive Team and 10 All-Rookie
 Team selections during his tenure.
- The Waynesboro, Virginia native has coached four WNBA Draft picks; Tamera Young, Lauren Okafor anf Jazmon Gwathmey from JMU and Regan Magarity from Tech (2019).
- BA 1992 graduate of JMU, Brooks played for three seasons under legendary coach Lefty Driessel and made two NIT appearances while earning a degree in business management. He began his coaching career as a part-time assistant for the 1993-94 JMU men's squad that won the CAA Tournament and advanced to the NCAA Tournament.
- After four seasons as an assistant for the men's program at VMI (1994-98), he moved back to his alma mater as a men's assistant from 1998-2002. He was named interim women's head coach on Dec. 6, 2002 before taking over those duties on a full-time basis on March 21, 2003.

STATISTICALLY THE BEST

 Brooks has coached his team to leading the nation in a statistical category at both schools: JMU led D1 in rebound margin (+12.9) in 2008 and VT led D1 in free throw percentage in 2019 at 80%.

DEFENDING CASSELL, KENNY'S FORTRESS

- In his six seasons in Blacksburg, Coach Brooks has enjoyed a 72-23 (.757) record in home games played on Carilion Clinic Court at Cassell Coliseum.
- He owns 21 victories by 30+ points against non-conference foes at home and is 48-1 against them in all competitions.

COMMONWEALTH COMPETITION

- Brooks is 15-8 against the eight in-state foes that he has faced while at VT.
- This season the Hokies will face George Mason, Liberty and Virginia
- He is 4-0 against Radford, 3-0 vs. George Mason, 3-1 against Liberty, 2-0 vs. Richmond, 1-0 against Longwood and VCU, 4-6 vs. Virginia and 0-1 against JMU.
- Including games played at Cassell, Brooks is 74-28 (.717) in the state of Virginia as the head coach of the Hokies.

MR. FEBRUARY

- Brooks' career record in the month of Ferbruary is 110-41 (.730).
- In his 19 completed seasons of being a head coach he has finished February unbeaten once (2015-16 with James Madison).

COMPARING THE WINS AND LOSSES STATISTICALLY

366

Aisha Sheppard owns a program record 366 3-pointers. She is chasing the ACC record of 374 set by Louisville's Asia Durr from 2016-19.

Sheppard's 366 3's are fourth amongst active players.

163

Elizabeth Kitley has made 163 FGs this season, a mark that is 14th in the nation and first in the conference.

Her four ACC Player of the Week awards this season are the most in the conference. Kitley is the first woman since Alana Beard in 2001-02 to win four of the league's frst eight POW

79

VT returns **79%** of its point production for a season ago, where they were fourth in the ACC at 72.04 points per game. In 2020-21 Tech was led by; Kitley (18.2), Sheppard (17.7), Amoore (11.8), Cayla King (8.7), Azana Baines (6.5), and D'asia Gregg (3.4).

IN VIRGINIA TECH'S WINS

- In their 16 wins this season the Hokies have shot 46.1% from the field.
- VT is averaging 9.0 made 3's in their victories.
- The Hokies have assisted on better than 55% of their FGs.
- Their two top scorers, Elizabeth Kitley and Aisha Sheppard have averaged 33.7 ppg. They have combined to score 30+ 12 times and they have both been in double figures 10 times.
- Tech has had three or more double digit scorers in 13 of their 16 wins this season. At FSU, five players scored 10+.

IN VIRGINIA TECH'S LOSSES

- In their six losses this season the Hokies have shot 34.0% from the field.
- VT is averaging 7.2 made 3's in their losses.
- The Hokies have assisted on 53.5% of their FGs.
- Their two top scorers, Elizabeth Kitley and Aisha Sheppard have averaged 21.6 ppg. They have combined to score 30+ twice and they have both been in double figures zero times.
- In none of the six losses, has Tech had more than two players score in double figures.

MILESTONE TRACKER

- Kayana Traylor is 4 points away from recording the 1,000th of her collegiate career.
- Aisha Sheppard is 67 points away from becoming VT's all-time leader in scoring.

NATIONAL POLLS

ASSOCIATED PRESS POLL

Updat	ed: Jan. 31		
Rank	School	Record	Points
1	South Carolina (29)	20-1	748
2	Stanford	16-3	713
3	NC State (1)	19-2	698
4	Louisville	18-2	657
<u>4</u> <u>5</u>	Indiana	14-2	613
6	Michigan	18-2	606
7	Tennessee	18-2	564
8	Arizona	15-3	540
9	Baylor	15-4	466
10	UConn	13-4	449
11	Iowa State	18-3	396
12	Georgia Tech	17-4	381
<u>13</u>	Texas	15-4	367
14	Georgia	16-4	352
<u>15</u>	LSU	18-4	322
<u>16</u>	BYU	18-1	313
<u>17</u>	Maryland	15-6	288
<u>18</u>	Oklahoma	18-3	287
<u>19</u>	Oregon	13-5	226
20	Notre Dame	16-4	<u>195</u>
21	lowa	14-4	132
22	FGCU	19-1	105
23	Ohio State	15-4	<u>85</u>
24	North Carolina	16-4	<u>66</u>
<u>25</u>	Kansas State	16-5	60

Receiving Votes: Duke, Ole Miss, *Virginia Tech*, DePaul, Florida, Nebraska, Arkansas, Gonzaga, Creighton

Dropped from rankings: No. 21 Duke, No. 24

USA TODAY COACHES' POLL

Updat	ed: Feb. 1		
Rank	School	Record	Points
1	South Carolina (31)	20-1	799
2	Stanford (1)	16-3	758
3	NC State	19-2	742
4	Louisville	18-2	707
5	Michigan	19-2	659
6	Indiana	14-3	618
7	Tennessee	19-2	574
8	Arizona	15-3	<u>561</u>
9	UConn	13-4	533
10	Iowa State	18-3	471
11	Georgia	16-4	467
12	Baylor	15-4	419
13	Texas	15-4	398
14	Maryland	15-6	363
<u>15</u>	LSU	18-4	362
16	BYU	18-1	361
17	Georgia Tech	17-4	314
<u>18</u>	Oklahoma	18-3	225
19	Notre Dame	16-4	217
20	FGCU	19-1	188
21	Ohio State	16-4	154
22	Oregon	14-5	121
23	North Carolina	16-4	106
24	lowa	14-5	93
25	Ole Miss	17-4	34

Receiving Votes: South Florida, Kansas State, *Virginia Tech*, UCF, Duke, Liberty, Gonzaga, Rhode Island, Nebraska, South Dakota, Drexel, Florida, Oregon State, Stony Brook

Dropped Out: No. 23 Duke

TRACKING TECH

	AP	Coaches
Preseason	24	RV
Nov. 15-16	25	No Poll
Nov. 23-24	24	RV
Nov. 29-30	RV	RV
Dec. 6-7	RV	RV
Dec. 13-14	NR	NR
Dec. 20-21	NR	NR
Dec. 27-28	NR	NR
Jan. 3-4	RV	RV
Jan. 10-11	RV	NR
Jan. 17-18	RV	RV
Jan. 24-25	RV	RV
Jan. 31-Feb. 1	RV	RV
Feb. 7-8	-	-
Feb. 14-15	-	-
Feb. 21-22	-	-
Feb. 28-Mar. 1	-	-
Mar. 7-8	-	-
Mar. 14-15	-	-
Final	-	-

CAREER GAMES STARTED

			_	
	Streak	21-22	Career	ACC
Aisha Sheppard	87	22	98	54
Chloe Brooks	0	0	0	0
Georgia Amoore	37	22	45	26
D'Asia Gregg	0	0	0	0
Azana Baines ¹	3	9	29	19
Shamarla King	0	0	0	0
Cayla King	15	21	44	25
Kayana Traylor ²	0	7	77	6
Emily Lytle ³	0	6	95	0
Rochelle Norris ⁴	0	0	11	0
Elizabeth Kitley	77	22	77	45
Taylor Geiman	0	0	0	0

- ¹ includes games played for Duke
- ² includes games played for Purdue
- ³ includes games played for Liberty
- ⁴ includes games played for West Virginia



NON-CONFERENCE BREAKDOWN

Team	NET	Result
Davidson	135	W, 76-57
at George Washington	246	W, 75-38
at George Mason	250	W, 81-52
Coppin State	251	W, 85-32
Campbell	212	W, 84-39
vs. Missouri State*	41	L, 68-76
vs. UT-Martin*	211	W, 54-49
at Wisconsin	226	W, 70-60
Tennessee	18	L, 58-64
at Liberty	67	L, 40-59
Radford	340	W, 89-40

Tech played in San Juan, Puerto Rico for the second time in three years, this time at the San Juan Shootout.





THE LAST TIME IN VIRGINIA TECH WOMEN'S BASKETBALL HISTORY

SCORING ASSISTS

Player scored 20 points vs. Pitt (1/20/21) 27 - Elizabeth Kitley vs. BC Eagles (2/6/22), 27 - Elizabeth Kitley vs. BC Eagles (2/6/22), 27 - Elizabeth Kitley vs. BC Eagles (2/6/22), 27 - Elizabeth Kitley vs. Clemson (3/7/19), 35 Taylor Emery

Player scored 40 points NEVER

Two players scored 20 pts
Three players scored 20 pts
Five in double figures
Six in double figures
Seven or more in dbl figures

vs. Duke (12/30/21)
vs. ODU (12/3/02)
at Florida State (12/19/21)
vs. Delaware State (12/30/16)
Seven or more in dbl figures
vs. Wagner (11/10/17)

Player had 10 assists vs. Duke (2/27/20) - 10 Taja Cole Player had 15 assists NEVER

FIELD GOAL SHOOTING BLOCKED SHOTS

Player made every shot from the field (minimum 7)

Player had 5 blocks at Wake Forest (1/2/22) - 5 Elizabeth Kitley vs. George Washington (12/1/20) Elizabeth Kitley (7-for-7)

Player had 5 blocks at Wake Forest (1/2/22) - 5 Elizabeth Kitley vs. Virginia (1/18/22) - 6 Elizabeth Kitley

3-POINT SHOOTING DOUBLE-DOUBLES

Player made every shot from the field (minimum 4) Points and rebounds vs. BC Eagles (2/6/22), 27 & 15 Elizabeth

vs. Furman (12/30/15) Hannah Young (4-for-4)

Player made 5 3FG at Florida State (12/19/21) - Georgia Amoore
Player made 6 3FG at Clemson (2/25/21) - Aisha Sheppard
Player made 7 3FG vs. Tennessee (12/5/21) - Aisha Sheppard
Player made 8 3FG vs. Virginia (2/23/21) - Aisha Sheppard

Player made 8 3FG vs. Virginia (2/23/21) - Aisha Sheppard vs. Radford (12/12/21) - 11 Aisha Sheppard

Kitley
Points and assists vs. Duke (2/27/20) - 10 & 10 Taja Cole

Two players double-doubles vs. Radford (12/12/21) - 14 & 12 Azana Baines 22 & 10 Elizabeth Kitley

Three players dbl-dbls vs. Witchita State (12/21/19) - Trinity Baptiste, Taja Cole and Lydia Rivers

FREE THROW SHOOTING TRIPLE DOUBLES

Player made every shot from the free throw line (minimum 10)
Points and rebounds
NEVER
at North Carolina (2/9/20) Dara Mabrey (10-for-10)
Points and assists
NEVER

REBOUNDS

Player had 15 rebounds vs. BC Eagles (2/6/22), 15 - Elizabeth Kitley vs. Wake Forest (1/17/21) 21 - Elizabeth Kitley two players with 10+ at Duke (1/13/22) - 16 Azana Baines,

12 Elizabeth Kitley

Three players with 10+ vs. Georgia Southern (11/10/18)

2021-2022 Virginia Tech Women's Basketball Overall Statistics (as of Feb 6, 2022)

Overall Record: 16-6 Conf: 8-3 Home: 8-1 Away: 7-4 Neutral: 1-1

					FG		3РТ		FT			Reb	ounds									
#	Player	GP-GS	MIN	AVG	FG-FGA	FG%	3FG-FGA	3FG%	FT-FTA	FT%	OFF	DEF	TOT	AVG	PF	DQ	Α	то	BLK	STL	PTS	AVG
33	Kitley, Elizabeth	22-22	717	32.6	164-307	.534	1-6	.167	68-98	.694	66	165	231	10.5	44	1	36	44	64	12	397	18.0
02	Sheppard, Aisha	22-22	654	29.7	90-246	.366	60-165	.364	32-37	.865	11	53	64	2.9	42	1	53	52	4	20	272	12.4
05	Amoore, Georgia	22-22	713	32.4	85-213	.399	43-109	.394	17-23	.739	2	47	49	2.2	49	1	93	47	0	21	230	10.5
23	Traylor, Kayana	22-8	624	28.4	70-166	.422	24-69	.348	61-75	.813	9	49	58	2.6	43	0	40	29	0	12	225	10.2
22	King, Cayla	21-21	585	27.9	50-126	.397	45-111	.405	14-16	.875	16	56	72	3.4	50	2	24	20	4	16	159	7.6
15	Baines, Azana	20-9	431	21.6	44-84	.524	0-1	.000	12-28	.429	47	94	141	7.1	43	0	21	37	9	6	100	5.0
24	Lytle, Emily	22-6	357	16.2	31-88	.352	12-48	.250	22-30	.733	27	32	59	2.7	27	0	20	22	3	8	96	4.4
11	Gregg, D'asia	21-0	233	11.1	12-37	.324	1-13	.077	14-18	.778	10	41	51	2.4	27	0	12	18	4	5	39	1.9
35	Geiman, Taylor	10-0	74	7.4	2-8	.250	1-7	.143	3-6	.500	3	7	10	1.0	3	0	5	2	3	3	8	0.8
21	King, Shamarla	4-0	12	3.0	0-1	.000	0-1	.000	0-0	.000	0	3	3	0.8	0	0	0	1	1	0	0	0.0
Tot	al	22	4400	200.0	548-1276	.429	187-530	.353	243-331	.734	229	599	828	37.6	328	5	304	280	92	103	1526	69.36
Opt	oonents		4400	200.0	446-1265	.353	115-347	.331	207-287	.721	239	518	757	34.4	398	10	218	321	71	125	1214	55.18

Team Statistics	Hokies	OPP
SCORING	1526	1214
Points Per Game	69.4	55.2
Scoring Margin	14.2	-
FIELD GOALS-ATT	548-1276	446-1265
Field Goal Pct	.429	.353
3 POINT FG-ATT	187-530	115-347
3PT FG Pct	.353	.331
3PT Made Per Game	8.5	5.2
FREE THROWS-ATT	243-331	207-287
FT Pct	.734	.721
FT Made Per Game	11.0	9.4
REBOUNDS	828	757
Rebounds Per Game	37.6	34.4
Rebounds Margin	3.2	-
ASSISTS	304	218
Assists Per Game	13.8	9.9
TURNOVERS	280	321
Turnovers Per Game	12.7	14.6
Turnovers Margin	1.9	-
Assist/Turnover Ratio	1.1	0.7
STEALS	103	125
Steals Per Game	4.7	5.7
BLOCKS	92	71
Blocks Per Game	4.2	3.2
ATTENDANCE	14,375	23,162
Dates/Avg Per Date	9-1,597	11-2,106
Neutral Site #/Avg	-	2-200

Score by Periods	1st	2nd	3rd	4th	Total
Virginia Tech	401	339	389	397	1526
Opponents	302	279	311	322	1214

Conf	Date	Opponent	W/L	Score	Att.
	11/09/21	DAVIDSON	W	76-57	1,487
	11/11/21	at George Washington	W	75-38	366
	11/14/21	at George Mason	W	81-52	1,239
	11/17/21	COPPIN ST.	W	85-32	1,202
	11/20/21	CAMPBELL	W	84-39	1,263
	11/26/21	vs Missouri St.	L	68-76	200
	11/27/21	vs UT Martin	W	54-49	200
	12/01/21	at Wisconsin	W	70-60	2,096
	12/05/21	TENNESSEE	L	58-64	2,631
	12/07/21	at Liberty	L	40-59	1,265
	12/12/21	RADFORD	W	89-40	1,489
*	12/19/21	at Florida St.	W	92-75	2,155
*	12/30/21	DUKE	W	77-55	1,664
*	01/02/22	at Wake Forest	W	66-53	776
*	01/09/22	at North Carolina	L	46-71	1,547
*	01/13/22	at Duke	W	65-54	2,209
*	01/18/22	VIRGINIA	W	69-52	1,518
*	01/20/22	PITTSBURGH	W	75-65	1,472
*	01/23/22	at NC State	L	45-51	5,500
*	01/27/22	at Virginia	W	71-42	1,779
*	02/03/22	at Notre Dame	L	55-68	4,230
*	02/06/22	BOSTON COLLEGE	W	85-62	1,649

^{* =} Conference game



2021-22 Virginia Tech Women's Basketball Combined Team Statistics In Conference games

Page 1/1 as of Feb 06, 2022

Game Records				
Record	Overall	Home	Away	Neutral
ALL GAMES	8-3	4-0	4-3	0-0
CONFERENCE	8-3	4-0	4-3	0-0
NON-CONFERENCE	0-0	0-0	0-0	0-0

Score by Periods						
Team	1st	2nd	3rd	4th	ОТ	TOT
Virginia Tech	189	164	188	205	0	746
Opponents	156	153	159	180	0	648

Team Box Score

Team box score																						
NI.	Diamen			Total			3-Poi	3-Point F-Throw			Rebounds											
NO.	Player	GP-GS	MIN	AVG	FG-FGA	FG%	3FG-3FGA	3FG%	FT-FTA	FT%	OFF	DEF	TOT	AVG	PF	DQ	Α	то	BLK	STL	PTS	AVG
33	KITLEY, Elizabeth	11-11	369:29	33.6	77-157	.490	0-4	.000	53-59	.898	31	99	130	11.8	19	0	15	23	30	5	207	18.8
5	AMOORE, Georgia	11-11	379:55	34.5	51-121	.421	27-61	.443	16-19	.842	2	21	23	2.1	22	1	40	18	0	11	145	13.2
23	TRAYLOR, Kayana	11-7	322:52	29.4	35-85	.412	8-29	.276	41-49	.837	3	25	28	2.5	20	0	15	20	0	5	119	10.8
2	SHEPPARD, Aisha	11-11	332:17	30.2	34-113	.301	21-72	.292	21-26	.808	5	24	29	2.6	23	1	25	26	2	9	110	10.0
22	KING, Cayla	11-11	302:32	27.5	26-65	.400	21-54	.389	9-11	.818	10	24	34	3.1	30	1	10	9	1	10	82	7.5
15	BAINES, Azana	9-4	211:51	23.5	15-32	.469	0-1	.000	6-9	.667	24	49	73	8.1	19	0	14	18	4	0	36	4.0
24	LYTLE, Emily	11-0	132:39	12.1	7-30	.233	3-15	.200	10-14	.714	11	14	25	2.3	11	0	5	9	1	4	27	2.5
11	GREGG, D'asia	11-0	133:42	12.2	5-19	.263	0-6	.000	7-8	.875	7	17	24	2.2	14	0	8	10	1	2	17	1.5
35	GEIMAN, Taylor	2-0	14:42	7.4	1-1	1.000	1-1	1.000	0-0	.000	0	0	0	0.0	1	0	1	0	0	1	3	1.5
Tea	im										18	24	42					5				
To	tal	11	2200		251-623	.403	81-243	.333	163-195	.836	111	297	408	37.1	159	3	133	138	39	47	746	67.8
Op	ponents	11	2200		247-669	.369	55-171	.322	99-139	.712	135	266	401	36.5	209	4	110	148	45	55	648	58.9

Team Statistics

	HOKIES	OPF
Scoring	746	648
Points per game	67.8	58.9
Scoring margin	+8.9	-
Field goals-att	251-623	247-669
Field goal pct	.403	.369
3 point fg-att	81-243	55-171
3-point FG pct	.333	.322
3-pt FG made per game	7.4	5.0
Free throws-att	163-195	99-139
Free throw pct	.836	.712
F-Throws made per game	14.8	9.0
Rebounds	408	401
Rebounds per game	37.1	36.5
Rebounding margin	+0.6	-
Assists	133	110
Assists per game	12.1	10.0
Turnovers	138	148
Turnovers per game	12.5	13.5
Turnover margin	+0.9	-
Assist/turnover ratio	1.0	0.7
Steals	47	55
Steals per game	4.3	5.0
Blocks	39	45
Blocks per game	3.5	4.1
Winning streak	1	-
Home win streak	4	-
Attendance	6303	18196
Home games-Avg/Game	4-1576	7-2599
Neutral site-Avg/Game	-	0-0

Team Results

icum icourts				
Date	Opponent		Score	Att.
12/19/2021	at Florida St.	W	92-75	2155
12/30/2021	Duke	W	77-55	1664
01/02/2022	at Wake Forest	w	66-53	776
01/09/2022	at North Carolina	L	46-71	1547
01/13/2022	at Duke	w	65-54	2209
01/18/2022	Virginia	W	69-52	1518
01/20/2022	Pittsburgh	w	75-65	1472
01/23/2022	at NC State	L	45-51	5500
01/27/2022	at Virginia	w	71-42	1779
02/03/2022	at Notre Dame	L	55-68	4230
02/06/2022	Boston College	W	85-62	1649



VIRGINIA TECH IN THE NCAA RANKINGS

NCAA Statistics

Virginia Tech - 2021-22 Women's Basketball Ranking Summary thru games 02/06/2022

Statistic		Conference	Value	National Leader	Value	Conference	Value
	Rank	Rank				Leader	
Assist Turnover Ratio (348 ranked)	48	5	1.09	FGCU	1.58	Georgia Tech	1.1
Assists (348 ranked)	93	10	304	DePaul	496	Notre Dame	40
Assists Per Game (348 ranked)	123	10	13.8	Creighton	20.0	Notre Dame	17.5
Blocked Shots (348 ranked)	47	7	92	South Carolina	188	Notre Dame	124
Blocked Shots Per Game (348 ranked)	62	7	4.2	South Carolina	8.5	Notre Dame	5.4
Defensive Rebounds per Game (30 ranked)				Tennessee	32.6	NC State	30.3
Fewest Fouls (345 ranked)	137	5	328	Delaware St.	174	Georgia Tech	293
Fewest Turnovers (347 ranked)	53	1	280	Colorado St.	209	Virginia Tech	280
Field-Goal Percentage (348 ranked)	71	7	42.9	Iowa	49.7	NC State	46.
Field-Goal Percentage Defense (348 ranked)	19	4	35.3	South Carolina	32.4	Georgia Tech	32.8
Free Throw Attempts (348 ranked)	179	10	331	Troy	572	Pittsburgh	447
Free Throws Made (348 ranked)	145	9	243	Troy	419	North Carolina	31
Free-Throw Percentage (348 ranked)	92	4	73.4	Iowa	84.9	Syracuse	79.2
Offensive Rebounds per Game (30 ranked)				Troy	18.0	Pittsburgh	16.0
Personal Fouls Per Game (348 ranked)	64	5	14.9	Colorado St.	11.3	Notre Dame	12.9
Rebound Margin (348 ranked)	109	10	3.2	South Carolina	18.0	Georgia Tech	8.5
Rebounds (348 ranked)	93	11	828	Troy	1,187	Pittsburgh	996
Rebounds Per Game (348 ranked)	152	12	37.64	Troy	49.46	Pittsburgh	45.2
Scoring Defense (348 ranked)	24	4	55.2	Albany (NY)	46.9	Georgia Tech	47.
Scoring Margin (348 ranked)	27	5	14.2	FGCU	24.5	North Carolina	21.8
Scoring Offense (348 ranked)	87	7	69.4	DePaul	90.2	NC State	76.3
Steals (348 ranked)	337	15	103	Tennessee St.	318	Louisville	224
Steals Per Game (348 ranked)	345	15	4.7	Grand Canyon	14.0	Syracuse	10.5
Three Pt FG Defense (348 ranked)	290	12	33.1	Binghamton	21.1	North Carolina	24.7
Three-Point Field Goals Attempted (150 ranked)	34	1	530	FGCU	822	Virginia Tech	530
Three-Point Field Goals Made (347 ranked)	22	2	187	FGCU	275	NC State	188
Three-Point Field Goals Per Game (348 ranked)	25	1	8.5	FGCU	12.5	Virginia Tech	8.5
Three-Point Field-Goal Percentage (348 ranked)	36	3	35.3	Ohio St.	40.4	NC State	39.7
Turnover Margin (348 ranked)	103	6	1.86	Long Beach St.	9.06	North Carolina	6.23
Turnovers Forced (348 ranked)	278	13	14.59	Niagara	25.75	Louisville	20.09
Turnovers Per Game (348 ranked)	18	1	12.7	Colorado St.	10.0	Virginia Tech	12.7
Won-Lost Percentage (347 ranked)	62	6	72.7	FGCU		Louisville	91.3
				South Carolina	95.5		

INDIVIDUAL ATHLETES IN THE NCAA RANKINGS

Statistic	Player	National	Conference	Value	National Leader	Value	Conference	Value
Statistic	riayoi	Rank	Rank	value	National Leader	value	Leader	Value
Assist Turnover Ratio (250 ranked)	Georgia Amoore	53	2	1.98	Kylie Jimenez, Nevada	3.81	Lorela Cubaj, Georgia Tech	2.06
Assists (142 ranked)	Georgia Amoore	66	3	93	Caitlin Clark, Iowa	173	Olivia Miles, Notre Dame	166
Assists Per Game (249 ranked)	Georgia Amoore	97	3	4.2	Caitlin Clark, Iowa	8.2	Olivia Miles, Notre Dame	7.2
Blocked Shots (150 ranked)	Elizabeth Kitley	6	1	64	Tamari Key, Tennessee	81	Elizabeth Kitley, Virginia Tech	64
Blocked Shots Per Game (250 ranked)	Elizabeth Kitley	7	1	2.91	Lucy Cochrane, Portland	3.71	Elizabeth Kitley, Virginia Tech	2.91
Defensive Rebounds per Game (30 ranked)	Elizabeth Kitley	24	2	7.5	Aijha Blackwell, Missouri	10.8	Lorela Cubaj, Georgia Tech	9.2
Double Doubles (42 ranked)	Elizabeth Kitley	21	1	11	Aneesah Morrow, DePaul	20	Elizabeth Kitley, Virginia Tech	11
Field Goal Attempts (150 ranked)	Elizabeth Kitley	57	4	307	Jasmine Dickey, Delaware	428	Jewel Spear, Wake Forest	362
Field Goals Made (147 ranked)	Elizabeth Kitley	14	1	164	Ayoka Lee, Kansas St.	235	Elizabeth Kitley, Virginia Tech	164
Field-Goal Percentage (250 ranked)	Elizabeth Kitley	33	1	53.4	Celena Taborn, Butler	70.3	Elizabeth Kitley, Virginia Tech	53.4
Final Points (192 ranked)	Elizabeth Kitley	35	2	397	Caitlin Clark, Iowa	575	Jewel Spear, Wake Forest	446
Free Throw Attempts (142 ranked)	Elizabeth Kitley	91	4	98	Uju Ezeudu, Denver	182	Taylor Soule, Boston College	121
Free Throws Made (150 ranked)	Elizabeth Kitley	128	7	68	Uju Ezeudu, Denver	140	Taylor Soule, Boston College	86
Free-Throw Percentage (248 ranked)	Kayana Traylor	93	5	81.3	Haley Cavinder, Fresno St.	98.6	Elissa Cunane, NC State	85.7
Minutes Played (150 ranked)	Elizabeth Kitley	123	8	715:20	Katie Nelson, Wisconsin	833:45	Jewel Spear, Wake Forest	774:26
	Georgia Amoore	129	9	712:53				
Minutes Played Per Game (150 ranked)					Courtney Whitson, Middle Tenn.	38.67	Amandine Toi, Virginia	36.59
Offensive Rebounds per Game (30 ranked)					Aneesah Morrow, DePaul	5.7	Maya Dodson, Notre Dame	4.0
Points Per Game (250 ranked)	Elizabeth Kitley	55	2	18.0	Caitlin Clark, Iowa	27.4	Jewel Spear, Wake Forest	19.4
Rebounds (144 ranked)	Elizabeth Kitley	17	2	231	Aneesah Morrow, DePaul	335	Lorela Cubaj, Georgia Tech	253
Rebounds Per Game (250 ranked)	Elizabeth Kitley	26	2		Aneesah Morrow, DePaul	13.4	Lorela Cubaj, Georgia Tech	11.5
	Azana Baines	221	9	7.0				
Steals (141 ranked)					Jordyn Cambridge, Vanderbilt		Emily Engstler, Louisville	58
Steals Per Game (246 ranked)					Angel Parker, Niagara		Emily Engstler, Louisville	2.52
Three-Point Field Goals Attempted (148 ranked)	Aisha Sheppard	11	2	165	Taylor Robertson, Oklahoma	201	Jewel Spear, Wake Forest	188
Three-Point Field Goals Made (148 ranked)	Aisha Sheppard	10	2		Taylor Robertson, Oklahoma	94	Jewel Spear, Wake Forest	70
	Cayla King	90	5	45				
	Georgia Amoore	_	7	43				
Three-Point Field Goals Per Game (247 ranked)		21 112	2 5	2.73	Taylor Robertson, Oklahoma	4.09	Jewel Spear, Wake Forest	3.04
	Cayla King Georgia Amoore		10	1.95				
Three-Point Field-Goal Percentage (159 ranked	-	45	1		Taylor Mikesell, Ohio St.	48.7	Cayla King, Virginia Tech	40.5
The state of the s	Aisha Sheppard	92	5	36.4		10.7	Say.a.rg, rgiina roon	40.0
Triple Doubles (4 ranked)					Caitlin Clark, Iowa	5	Olivia Miles, Notre Dame	1
							Teisha Hyman, Syracuse	1



Season 30, vs. Tennessee (12/5/21) Career 32, vs. UVA (2/23/20)

REBOUNDS

Season 9, at Liberty (12/7/21) Career 9, at Liberty (12/7/21)

ASSISTS

Season 6, at George Wash. (11/11/21) Career 6 (5x), last at George Wash. (11/11/21)

BLOCKS

Season 1 (2x), last at Notre Dame (2/3/22) Career 3, at Monmouth (12/12/17)

STEALS

Season 3 (2x), last at FSU (12/19/21) Career 3 (12x), last at FSU (12/19/21)

MINUTES

Season 40, vs. UT-Martin (11/27/21) Career 42 (2x), last vs. GT (2/13/20)

FIELD GOALS MADE

Season 9, vs. Tennessee (12/5/21) Career 10 (2x), last vs. UVA (2/23/20)

FIELD GOALS ATTEMPTED

Season 21, vs. Tennessee (12/5/21) Career 26, vs. Notre Dame (1/21/20)

3-PT. FIELD GOALS MADE

Season 7 (2x), last vs. Tennessee (12/5/21) Career 8 (2x), last vs. UVA (2/23/20)

3-PT. FIELD GOALS ATTEMPTED

Season 17, vs. Tennessee (12/5/21) Career 20, vs. Notre Dame (1/21/20)

FREE THROWS MADE

Season 5 (2x), last vs. Virginia (1/18/22) Career 12, vs. NC State (1/28/21)

FREE THROWS ATTEMPTED

Season 5, vs. Tennessee (12/5/21) Career 14, vs. NC State (1/28/21)

CAREER HONORS

- Third in VT history in points (1,703)
- Ranks first all-time at VT in 3-point field goals (364).
- Senior CLASS Award candidate
- Preseason All-ACC, Wooden Award Watch List member.
- Recognized as a Skelton Award winner for Academic Excellence in Athletics in 2021
- 2021 AP All-America Honorable Mention
- First Team All-ACC 2020 (Coaches) and 2021 (Blue Ribbon Panel and Coaches)
- 2021 VaSID First Team selection
- ACC All-Academic 2020, 2021
- Set the program record with 87 made 3's in a single season in 2020-21

• 2020-21 (SENIOR)

- Started all 25 games averaging 17.7 points, 2.7 rebounds and 3.0 assists.
- Scored 20 or more points in nine games.
- Broke her own single season 3-point record with 87. Ranked fifth in NCAA in that category.
- Scored 28 points, including 18 in the overtime period of the program's highest AP ranked win, over No. 2 NC State on Jan. 28, 2021.

PERSONAL

- Born on Nov. 13, the daughter of Darlene Sheppard, she has three siblings.
- Sheppard owns a bachelor's degree in broadcast journalism and is enrolled in grad school studying agricultural and life sciences.

2021-22 GAME-BY-GAME STATS

OPPONENT	DATE	GP	GS	MIN	FG-FGA	PCT	3FG-FGA	PCT	FT-FTA	PCT	OFF	DEF	TOT	Α	T/O	BLK	STL	PTS
Davidson	Nov. 9	Υ	Υ	31:59	8-17	.470	7-10	.700	2-2	1.000	0	1	0	4	1	0	1	25
at George Wash	Nov. 11	Υ	Υ	31:53	4-10	.400	2-7	.285	0-0	.000	0	3	3	6	3	0	3	10
at George Mason	Nov. 14	Υ	Υ	30:57	6-14	.428	4-7	.428	0-0	.000	3	4	7	4	4	0	1	16
Coppin State	Nov. 17	Υ	Υ	22:15	6-12	.500	4-7	.428	1-1	1.000	1	5	6	0	1	0	0	17
Campbell	Nov. 20	Υ	Υ	26:39	5-8	.625	3-4	.750	3-3	1.000	0	3	3	4	2	0	0	16
vs. Missouri St.	Nov. 26	Υ	Υ	31:35	3-10	.300	3-8	.375	0-0	.000	0	2	2	3	4	0	1	9
vs. UT-Martin	Nov. 27	Υ	Υ	40:00	1-9	.111	0-7	.000	0-0	.000	0	1	1	3	2	0	0	2
at Wisconsin	Dec. 1	Υ	Υ	16:45	2-8	.250	1-7	.142	0-0	.000	1	0	1	1	1	0	0	5
Tennessee	Dec. 5	Υ	Υ	35:02	9-21	.428	7-17	.411	5-5	1.000	0	2	2	1	3	1	2	30
at Liberty	Dec. 7	Υ	Υ	34:43	6-10	.600	5-8	.625	0-0	.000	1	8	9	0	5	1	2	17
Radford	Dec. 12	Υ	Υ	21:36	6-14	.428	3-11	.272	0-0	.000	0	0	0	2	0	0	1	15
at Florida State*	Dec. 19	Υ	Υ	27:52	4-9	.444	2-7	.285	1-1	1.000	0	3	3	2	2	0	3	11
Duke*	Dec. 30	Υ	Υ	26:12	2-9	.222	2-6	.333	3-3	1.000	0	3	3	3	1	0	1	9
at Wake Forest*	Jan. 2	Υ	Υ	37:42	5-12	.416	2-8	.250	1-2	.500	0	4	4	0	2	1	2	15
at North Carolina*	Jan. 9	Υ	Υ	21:51	1-7	.142	0-5	.000	0-0	.000	0	1	1	3	1	0	0	2
at Duke*	Jan. 13	Υ	Υ	33:02	4-12	.333	3-6	.500	2-3	.666	1	1	2	2	4	0	0	13
Virginia*	Jan. 18	Υ	Υ	33:22	2-14	.143	2-9	.222	5-6	.830	1	1	2	5	1	0	0	11
Pitt*	Jan. 20	Υ	Υ	34:53	2-10	.200	1-5	.200	2-4	.500	2	0	2	4	0	0	0	7
at NC State*	Jan. 23	Υ	Υ	29:44	3-12	.250	2-7	.285	0-0	.000	0	5	5	0	4	0	0	8
at Virginia*	Jan. 27	Υ	Υ	31:52	6-11	.545	5-9	.555	3-3	1.000	0	5	5	3	4	0	1	20
at Notre Dame*	Feb. 3	Υ	Υ	21:26	1-6	.167	0-4	.000	0-0	.000	1	0	1	2	4	1	1	2
Boston College*	Feb. 6	Υ	Υ	34:21	3-9	.333	2-6	.333	4-4	1.000	0	1	1	1	3	0	0	12
Clemson*	Feb. 8																	
Georgia Tech*	Feb. 10																	
North Carolina*	Feb. 13																	
at Syracuse*	Feb. 17																	
at Louisville*	Feb. 20																	
Miami*	Feb. 24																	
NC State*	Feb. 27																	

PRODUCTION TRACKER

	inis season	Career
Scored 10+ Points	14	84
Scored 20+ Points	3	17
Scored 30+ Points	1	2
Led Tech in Scoring	5	27
Made 5+ 3FGs	4	20
Led Tech in 3FGM	10	68
Shot over 40% on 3FG	8	64
Had a Double-Double	0	0
Had 5+ Assists	2	9
Had Multiple Steals	4	38



	GP-GS	MIN	AVG	FG-FGA	FG%	3FG-FGA	3FG%	FT-FTA	FT%	OFF-DEF-TOT	AVG	AST	AVG	TO	BLK	STL	PTS	AVG
2017-18	37-11	743	20.3	103-265	.389	76-203	.374	26-35	.743	7-54-61	1.6	46	1.2	64	16	30	308	8.3
2018-19	34-11	801	21.8	80-211	.379	59-156	.378	33-40	.825	8-58-66	1.9	67	1.5	66	9	23	252	7.4
2019-20	30-30	995	33.1	149-385	.387	84-227	.370	61-79	.772	25-69-94	3.1	47	1.6	72	4	36	443	14.8
2020-21	25-25	812	32.5	135-353	.382	87-246	.354	85-101	.842	11-57-68	2.7	75	2.7	53	3	27	442	17.7
2021-22	22-22	655	29.9	90-246	.365	60-165	.363	32-37	.864	11-53-64	2.9	53	2.2	52	4	20	272	12.3
TOTAL	148-98	4004	26.8	557-1460	.381	366-997	.367	237-292	.811	62-291-353	2.3	271	1.8	307	36	136	1717	11.6

3 CHLOE BROOKS



POINTS

Season

Career 3, vs. Miami (2/2/20)

REBOUNDSSeason

Career 3. vs. Gardner-Webb (12/6/20)

ASSISTS

Season

Career 3, vs. Richmond (11/25/20)

BLOCKS

Season

Career 1 (2x), last vs. G-Webb (12/6/20)

STEALS

Season -Career Never

MINUTES

Season

Career 10, vs. Gardner-Webb (12/6/20)

FIELD GOALS MADE

Season -

Career 1, vs. Miami (2/2/20)

FIELD GOALS ATTEMPTED

Season

Career 2, vs. Richmond (11/25/20)

3-PT. FIELD GOALS MADE

Season

Career 1, vs. Miami (2/2/20)

3-PT. FIELD GOALS ATTEMPTED

Season Career

2, vs. Richmond (11/25/20)

FREE THROWS MADE

Season

Career Never

FREE THROWS ATTEMPTED

Season

Career Never

2021-22 (R-JUNIOR)

• Will not feature on the court for the Hokies.

2020-21 (R-SOPHOMORE)

- Appeared in seven games, playing a career-high 10 minutes in the Hokies' victory over Gardner-Webb where she pulled down three rebounds.
- Brooks had three assists in Tech's win over Richmond.

2020-21 (R-FRESHMAN)

- Made her first career appearance in a contest vs.
 Wichita State at the Coqui Classic in Puerto Rico.
- Knocked down her only shot attempt, a 3-pointer in transition in the win over Miami.

2020-21 (FRESHMAN)

• Sat out due to injury and earned a medical redshirt.

PERSONAL

- Born on April 15, she is the second daughter of Kenny and Chrissy Brooks. She has three siblings, including Kendyl, a former guard on the Virginia Tech women's basketball team.
- Her father Kenny is the head coach of the Hokies, in his sixth year following a highly successful tenure at his alma mater James Madison.
- Her uncle Cory Alexander played basketball at the University of Virginia before playing in the NBA and her father Kenny played hoops at James Madison.
- Brooks earned her degree in human development in December of 2021.

2021-22 GAME-BY-GAME STATS


OPPONENT	DATE	GP	GS	MIN	FG-FGA	PCT	3FG-FGA	PCT	FT-FTA	PCT	OFF	DEF	TOT	Α	T/O	BLK	STL	PTS
Davidson	Nov. 9	N	N	DNP														
at George Wash.	Nov. 11	N	Ν	DNP														
at George Mason	Nov. 14	N	N	DNP														
Coppin State	Nov. 17	N	N	DNP														
Campbell	Nov. 20	N	N	DNP														
vs. Missouri St.	Nov. 26	N	N	DNP														
vs. UT-Martin	Nov. 27	N	N	DNP														
at Wisconsin	Dec. 1	N	N	DNP														
Tennessee	Dec. 5	N	N	DNP														
at Liberty	Dec. 7	N	N	DNP														
Radford	Dec. 12	N	N	DNP														
at Florida State*	Dec. 19	N	N	DNP														
Duke*	Dec. 30	N	N	DNP														
at Wake Forest*	Jan. 2	N	N	DNP														
at North Carolina*	Jan. 9	N	N	DNP														
at Duke*	Jan. 13	N	N	DNP														
Virginia*	Jan. 18	N	N	DNP														
Pitt*	Jan. 20	N	N	DNP														
at NC State*	Jan. 23	N	N	DNP														
at Virginia*	Jan. 27	N	N	DNP														
at Notre Dame*	Feb. 3	N	N	DNP														
Boston College*	Feb. 6	N	N	DNP														
Clemson*	Feb. 8																	
Georgia Tech*	Feb. 10																	
North Carolina*	Feb. 13																	
at Syracuse*	Feb. 17																	
at Louisville*	Feb. 20																	
Miami*	Feb. 24																	
NC State*	Feb. 27																	

PRODUCTION TRACKER

	This Season	Career
Scored 10+ Points	-	0
Scored 20+ Points	-	0
Scored 30+ Points	-	0
Led Tech in Scoring	-	0
Made 5+ 3FGs	-	0
Led Tech in 3FGM	-	0
Shot over 40% on 3FG	-	1
Had a Double-Double	-	0
Had 5+ Assists	-	0
Had Multiple Steals	-	0



	GP-GS	MIN	AVG	FG-FGA	FG%	3FG-FGA	3FG%	FT-FTA	FT%	OFF-DEF-TOT	AVG	AST	AVG	то	BLK	STL	PTS	AVG
2018-19	0-0	0.0	0.0	0-0	.000	0-0	.000	0-0	.000	0-0-0	0.0	0	0.0	0	0	0	0	0.0
2019-20	4-0	12	3.0	1-1	1.000	1-1	1.000	0-0	.000	0-1-1	0.3	1	0.3	1	0	0	3	0.8
2020-21	7-0	35	5.0	0-5	.000	0-5	.000	0-0	.000	1-3-4	0.6	4	0.6	3	2	0	0	0.0
2021-22	0-0	0	0.0	0-0	.000	0-0	.000	0-0	.000	0-0-0	0.0	0	0.0	0	0	0	0	0.0
TOTAL	11-0	47	4.3	1-6	.167	1-6	.167	0-0	.000	1-4-5	0.5	5	0.5	4	2	0	3	0.3



Season 21, at Virginia (1/27/22) 23, at Notre Dame (12/17/20) Career

REBOUNDS

Season 6 (2x), last at NC State (1/23/22) 6 (2x), last at NC State (1/23/22) Career

ASSTSTS

Season 9, at George Mason (11/14/21) Career 9, at George Mason (11/14/21)

BLOCKS

Season

Career 2, vs. North Carolina (1/31/21)

2 (4x), last vs. Virginia (1/18/22) Season 4, at Miami (2/11/21) Career

MINUTES

38, at Virginia (1/27/22) Season Career

40 (4x), last vs. Baylor (3/23/21)

FIELD GOALS MADE

Season 8, at Virginia (1/27/22) 9, at Notre Dame (12/17/20) Career

FIELD GOALS ATTEMPTED

16, at Virginia (1/27/22) Season Career 19, at Notre Dame (12/17/20)

3-PT. FIELD GOALS MADE

5, at FSU (12/19/21) Season 5 (3x), last at FSU (12/19/21) Career

3-PT. FIELD GOALS ATTEMPTED

10. at Virginia (1/27/22) Season 12, at Notre Dame (12/17/20)

FREE THROWS MADE

3, at FSU (12/19/21) Season

Career 4 (4x), last vs. Mquette (3/21/21)

FREE THROWS ATTEMPTED

4, at FSU (12/19/21) Season

Career 4 (5x), last at FSU (12/19/21)

CAREER HONORS

- 2021 ACC All-Freshman Team
- 2021 ACC All-Academic Team

2021-22 (SOPHOMORE)

• Began ACC play with consecutive 20-point performances.

2020-21 (FRESHMAN)

- Started in 23 of 25 games and averaged 11.8 points, 4.6 assists and 2.4 rebounds per
- Was fourth among ACC players in assists on the season.
- Named ACC Freshman of the Week on Feb. 15, 2021.

• Amongst the league leaders with 57 3's, shooting at a 39.6% rate.

PRIOR TO TECH

• Competed for the Australian National Team at different youth levels winning a gold medal at the U-16 Asian Cup and a bronze medal at the U-18 World Cup. She played for Ballarat Rush and earned the Rising Star Award in 2019.

2021-22 GAME-RV-GAME STATS

OPPONENT	DATE	GP	GS	MIN	FG-FGA	PCT	3FG-FGA	PCT	FT-FTA	PCT	OFF	DEF	TOT	Α	T/O	BLK	STL	PTS
Davidson	Nov. 9	Υ	Υ	30:39	4-10	.400	2-5	.400	0-0	.000	0	5	5	6	3	0	0	10
at George Wash	Nov. 11	Υ	Υ	33:11	2-5	.400	1-2	.500	0-0	.000	0	1	1	6	2	0	1	5
at George Mason	Nov. 14	Υ	Υ	29:43	0-4	.000	0-2	.000	0-0	.000	0	3	3	9	2	0	2	0
Coppin State	Nov. 17	Υ	Υ	27:01	4-12	.333	2-7	.285	1-2	.500	0	3	3	8	4	0	1	11
Campbell	Nov. 20	Υ	Υ	25:56	5-8	.625	4-6	.666	0-0	.000	0	4	4	4	1	0	2	14
vs. Missouri St.	Nov. 26	Υ	Υ	29:13	4-14	.285	1-6	.166	0-0	.000	0	0	0	5	4	0	1	9
vs. UT-Martin	Nov. 27	Υ	Υ	30:07	2-4	.500	0-0	.000	0-0	.000	0	3	3	2	1	0	2	4
at Wisconsin	Dec. 1	Υ	Υ	32:16	3-8	.375	3-6	.500	0-0	.000	0	3	3	3	3	0	0	9
Tennessee	Dec. 5	Υ	Υ	34:43	5-9	.555	2-4	.500	0-0	.000	0	0	0	3	6	0	0	12
at Liberty	Dec. 7	Υ	Υ	33:45	2-10	.200	0-5	.000	0-0	.000	0	2	2	3	1	0	0	4
Radford	Dec. 12	Υ	Υ	26:24	3-8	.375	1-5	.200	0-2	.000	0	2	2	4	2	0	1	7
at Florida State*	Dec. 19	Υ	Υ	37:41	6-12	.500	5-7	.714	3-4	.750	0	4	4	8	1	0	1	20
Duke*	Dec. 30	Υ	Υ	36:44	7-12	.583	4-8	.500	2-2	1.000	0	6	6	6	1	0	0	20
at Wake Forest*	Jan. 2	Υ	Υ	36:32	4-9	.444	2-5	.400	4-4	1.000	0	1	1	3	1	0	0	14
at North Carolina*	Jan. 9	Υ	Υ	33:31	3-7	.428	1-3	.333	0-0	.000	0	0	0	1	4	0	3	7
at Duke*	Jan. 13	Υ	Υ	29:23	4-12	.333	1-5	.200	1-2	.500	0	0	0	2	1	0	0	10
Virginia*	Jan. 18	Υ	Υ	37:03	3-9	.333	1-2	.500	0-0	.000	1	1	2	4	1	0	2	7
Pitt*	Jan. 20	Υ	Υ	34:33	4-11	.363	2-6	.333	4-4	1.000	0	1	1	5	3	0	0	14
at NC State*	Jan. 23	Υ	Υ	35:21	5-12	.416	3-5	.600	0-0	.000	1	5	6	4	3	0	1	13
at Virginia*	Jan. 27	Υ	Υ	38:48	8-16	.500	4-10	.400	1-2	.500	0	2	2	3	1	0	2	21
at Notre Dame*	Feb. 3	Υ	Υ	23:44	2-8	.250	1-3	.333	0-0	.000	0	1	1	2	1	0	1	5
Boston College*	Feb. 6	Υ	Υ	36:35	5-13	.384	3-7	.428	1-1	1.000	0	0	0	4	1	0	1	14
Clemson*	Feb. 8																	
Georgia Tech*	Feb. 10																	
North Carolina*	Feb. 13																	
at Syracuse*	Feb. 17																	
at Louisville*	Feb. 20																	
Miami*	Feb. 24																	
NC State*	Feb. 27																	

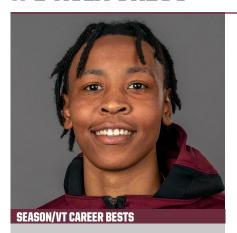
PRODUCTION TRACKER

Scored 10+ Points	12	26
Scored 20+ Points	3	5
Scored 30+ Points	0	0
Led Tech in Scoring	2	6
Made 5+ 3FGs	1	2
Led Tech in 3FGM	7	13
Shot over 40% on 3FG	12	25
Had a Double-Double	0	0
Had 5+ Assists	8	23
Had Multiple Steals	5	9

This Season Career



	GP-GS	MIN	AVG	FG-FGA	FG%	3FG-FGA	3FG%	FT-FTA	FT%	OFF-DEF-TOT	AVG	AST	AVG	TO	BLK	STL	PTS	AVG
2020-21	25-23	788	31.5	102-262	.389	57-144	.396	34-41	.829	8-52-60	2.4	115	4.6	75	4	20	295	11.8
2021-22	22-22	712	32.1	85-213	.399	43-109	.394	17-23	.739	2-47-49	2.3	93	4.3	47	0	21	230	10.4
TOTAL	47-45	1499	31.4	187-475	.393	100-253	.395	51-64	.796	10-99-109	2.3	208	4.4	122	4	41	525	11.1



Season 7, vs. UT-Martin (11/27/21) Career 13, vs. Miami (3/4/21)

REBOUNDS

Season 6, vs. Coppin St. (11/17/21) Career 10, vs. Miami (3/4/21)

ASSISTS

Season 2 (3x), last at Notre Dame (2/3/22) Career 4, vs. Syracuse (2/21/21)

BLOCKS

Season 2, vs. UT-Martin (11/27/21) Career 1, vs. Miami (3/4/21)

STEALS

Season 1 (2x), last at George Wash. (11/11/21) Career 1 (3x), last at George Wash. (11/11/21)

MINUTES

Season 24, at Virginia (1/27/22) Career 29, vs. Miami (3/4/21)

FIELD GOALS MADE

Season 2 (3x), last vs. Radford (12/12/21) Career 3, vs. Miami (3/4/21)

FIELD GOALS ATTEMPTED

Season 6, vs. Coppin St. (11/17/21) Career 6, at NC State (1/24/21)

3-PT. FIELD GOALS MADE

Season 1, vs. UT-Martin (11/27/21) Career 1 (8x), last vs. vs. UT-Martin (11/27/21)

3-PT. FIELD GOALS ATTEMPTED

Season 2 (3x), last at UNC (1/9/22) Career 3 (3x), last vs. Baylor (3/23/21)

FREE THROWS MADE

Season 4, vs. Boston College (2/6/22) Career 6, vs. Miami (3/4/21)

FREE THROWS ATTEMPTED

Season 4 (2x), last vs. BC (2/6/22) Career 7, vs. Miami (3/4/21)

NICKNAME

• Known around the program as "D Mo"

2020-21 (JUNIOR)

- Gregg played in 17 contests, contributing 3.4 points and 3.6 rebounds.
- Recorded a double-double with season-high totals in points (13) and rebounds (10) in the Hokies' win at Miami.

PRIOR TO TECH

 Gregg spent a season at Georgia Tech averaging 2.5 points and 1.2 rebounds before transferring to Gulf Coast State where she helped the Commodores to a top 10 ranking and a bye in the NJCAA Division I Women's National Championship.

 In 2019-20 she averaged 15.3 points per game while shooting 47% from the field and 6.1 rebounds per contest.

PERSONAL

• Enrolled in public health courses.

2021-22 GAME-BY-GAME STATS

OPPONENT	DATE	GP	GS	MIN	FG-FGA	PCT	3FG-FGA	PCT	FT-FTA	PCT	OFF	DEF	TOT	Α	T/O	BLK	STL	PTS
Davidson	Nov. 9	Υ	Ν	16:45	0-1	.000	0-1	.000	0-0	.000	0	3	3	0	1	0	0	0
at George Wash	Nov. 11	Υ	N	6:50	0-1	.000	0-1	.000	0-0	.000	0	4	4	0	0	0	1	0
at George Mason	Nov. 14	Υ	N	7:54	1-3	.333	0-2	.000	0-0	.000	1	3	4	0	0	0	0	2
Coppin State	Nov. 17	Υ	N	20:15	2-6	.333	0-2	.000	1-2	.500	1	5	6	2	1	0	0	5
Campbell	Nov. 20	Υ	N	13:22	0-0	.000	0-0	.000	3-4	.750	0	1	1	1	1	0	0	3
vs. Missouri St.	Nov. 26	Υ	N	7:26	0-0	.000	0-0	.000	0-0	.000	0	1	1	1	0	0	0	0
vs. UT-Martin	Nov. 27	Υ	N	13:29	2-4	.500	1-2	.500	2-2	1.000	0	3	3	0	2	2	0	7
at Wisconsin	Dec. 1	Υ	Ν	0:59	0-0	.000	0-0	.000	0-0	.000	0	0	0	0	1	0	0	0
Tennessee	Dec. 5	Ν	Ν	DNP														
at Liberty	Dec. 7	Υ	Υ	6:56	0-0	.000	0-0	.000	0-0	.000	1	1	2	0	2	0	0	0
Radford	Dec. 12	Υ	Ν	11:31	2-3	.666	0-0	.000	1-2	.500	0	3	3	0	0	1	1	5
at Florida State*	Dec. 19	Υ	N	15:48	1-2	.500	0-1	.000	0-0	.000	1	2	3	2	1	0	0	2
Duke*	Dec. 30	Υ	N	19:28	1-2	.500	0-1	.000	0-0	.000	0	4	4	1	2	0	0	2
at Wake Forest*	Jan. 2	Υ	N	3:37	1-1	1.000	0-0	.000	0-0	.000	0	0	0	0	1	0	0	2
at North Carolina*	Jan. 9	Υ	N	7:43	0-2	.000	0-2	.000	0-0	.000	0	0	0	0	2	1	0	0
at Duke*	Jan. 13	Υ	Ν	7:03	0-1	.000	0-0	.000	0-0	.000	0	0	0	0	0	0	0	0
Virginia*	Jan. 18	Υ	Ν	4:59	0-0	.000	0-0	.000	0-0	.000	1	1	2	1	1	0	1	0
Pitt*	Jan. 20	Υ	Ν	6:41	1-3	.333	0-1	.000	0-0	.000	0	0	0	0	0	0	0	0
at NC State*	Jan. 23	Υ	Ν	5:04	0-1	.000	0-1	.000	0-0	.000	0	0	0	0	0	0	0	0
at Virginia*	Jan. 27	Υ	Ν	24:00	0-2	.000	0-1	.000	1-2	.500	1	2	3	0	1	0	0	1
at Notre Dame*	Feb. 3	Υ	Ν	17:59	0-2	.000	0-0	.000	2-2	1.000	1	2	3	2	0	0	0	2
Boston College*	Feb. 6	Υ	N	21:20	1-3	.333	0-0	.000	4-4	1.000	1	5	6	1	1	0	1	6
Clemson*	Feb. 8																	
Georgia Tech*	Feb. 10																	
North Carolina*	Feb. 13																	
at Syracuse*	Feb. 17																	
at Louisville*	Feb. 20																	
Miami*	Feb. 24																	
NC State*	Feb. 27																	


This Season VT Career

PRODUCTION TRACKER

	11113 3603011	VI Career
Scored 10+ Points	0	1
Scored 20+ Points	0	0
Scored 30+ Points	0	0
Led Tech in Scoring	0	0
Had 10+ Rebounds	0	1
Led Tech in Rebounds	0	1
Had a Double-Double	0	1
Had 5+ Assists	0	0
Had Multiple Steals	0	0
Had Multiple Blocks	1	1



	GP-GS	MIN	AVG	FG-FGA	FG%	3FG-FGA	3FG%	FT-FTA	FT%	OFF-DEF-TOT	AVG	AST	AVG	то	BLK	STL	PTS	AVG
2018-19	22-0	151	6.8	18-56	.321	7-24	.291	11-16	.687	14-13-27	1.2	7	0.3	16	0	5	54	2.4
2020-21	17-0	274	16.1	16-49	.327	7-27	.259	18-22	.818	14-47-61	3.6	15	0.8	13	1	1	57	3.4
2021-22	21-0	239	10.8	12-37	.324	1-13	.007	14-18	.777	10-41-51	2.4	12	0.6	18	4	5	39	1.8
TOTAL	60-0	661	10.8	46-142	.323	15-64	.234	43-56	.767	38-101-139	2.3	34	0.5	47	5	11	150	2.5



Season 19, at Wisconsin (12/1/21) Career 19, at Wisconsin (12/1/21)

REBOUNDS

Season 12, vs. Radford (12/12/21) Career 12, vs. Radford (12/12/21)

ASSISTS

Season 3, vs. Boston College (2/6/22) Career 4, at NC State (1/28/21)

BLOCKS

Season 2, at Wisconsin (12/1/21) Career 2, at Wisconsin (12/1/21)

STEALS

Season 1 (3x), last at Wisconsin (12/1/21) Career 4, at North Carolina (1/14/21)

MINUTES

Season 32, vs. Pitt (1/20/22) Career 37, vs. NC State (1/28/21)

FIELD GOALS MADE

Season 8, at Wisconsin (12/1/21) Career 8, at Wisconsin (12/1/21)

FIELD GOALS ATTEMPTED

Season 11, at Wisconsin (12/1/21) Career 12, vs. NC State (1/28/21)

3-PT. FIELD GOALS MADE

Season -

Career 1 (6x), last vs. UNC (1/28/21)

3-PT. FIELD GOALS ATTEMPTED

Season -Career 4. at

4, at North Carolina (1/14/21)

FREE THROWS MADE

Season 3, at Wisconsin (12/1/21) Career 4, vs. NC State (1/28/21)

FREE THROWS ATTEMPTED

Season 7, at Wisconsin (12/1/21) Career 7, at Wisconsin (12/1/21)

NICKNAME

• Known around the program as "Z"

2020-21 (SOPHOMORE)

- Could not participate for the first seven games of the season until her waiver was approved. Made her debut vs. Florida State scoring nine points in 18 minutes.
- Started for the first time as as Hokie against second-ranked Louisville, scoring eight points.
- Had 16 starts in 18 games, averaging 6.5 points and 5.9 rehounds
- Scored 16 points in the Hokies' OT victory over No. 2 NC State.
- Recorded her first career double-double against North Carolina (Feb. 28) with 12 points and 11 rebounds.

2019-20 (FRESHMAN AT DUKE)

 Started four of 29 contests, averaging 4.8 points and 3.2 rebounds per game. She posted five double-digit scoring performances including a career-high 15 twice and a 12-point effort at sixthranked Texas A&M. Baines played a season-high 35 minutes at seventh-ranked Louisville.

PERSONAL

- Born on September 23 in Vorhees, N.J. Is the daughter of Charles Cordy and Erika Baines and has six sisters; Mystique, Khaaliyah, Anisa, Ajan'ee, Alonsa and Adaya.
- She is enrolled in sociology courses and wants to pursue a Master's degree in sport psychology.

2021-22 GAME-BY-GAME STATS

OPPONENT	DATE	GP	GS	MIN	FG-FGA	PCT	3FG-FGA	PCT	FT-FTA	PCT	OFF	DEF	TOT	Α	T/O	BLK	STL	PTS
Davidson	Nov. 9	Υ	Υ	22:13	2-3	.666	0-0	.000	0-0	.000	2	6	8	0	3	0	0	4
at George Wash	Nov. 11	Υ	Υ	17:00	0-3	.000	0-0	.000	0-0	.000	0	1	1	0	2	0	1	0
at George Mason	Nov. 14	Υ	N	13:24	3-4	.750	0-0	.000	0-0	.000	2	5	7	0	2	0	0	6
Coppin State	Nov. 17	Υ	N	20:26	2-4	.500	0-0	.000	0-3	.000	1	5	6	1	2	1	0	4
Campbell	Nov. 20	Υ	Ν	11:19	1-2	.500	0-0	.000	1-4	.250	2	2	4	1	1	0	0	4
vs. Missouri St.	Nov. 26	Υ	N	22:21	3-7	.428	0-0	.000	0-1	.000	5	2	7	1	1	0	1	6
vs. UT-Martin	Nov. 27	Υ	N	14:50	2-2	1.000	0-0	.000	0-0	.000	0	5	5	1	3	0	0	4
at Wisconsin	Dec. 1	Υ	N	29:26	8-11	.727	0-0	.000	3-7	.428	3	7	10	0	1	2	1	19
Tennessee	Dec. 5	Υ	Υ	18:42	1-5	.200	0-0	.000	0-0	.000	2	2	4	0	1	1	0	2
at Liberty	Dec. 7	Υ	Υ	22:07	0-3	.000	0-0	.000	2-4	.500	3	1	4	1	3	1	2	2
Radford	Dec. 12	Υ	Υ	25:13	7-8	.875	0-0	.000	0-0	.000	3	9	12	1	0	0	0	14
at Florida State*	Dec. 19	Υ	Υ	25:18	0-2	.000	0-1	.000	0-0	.000	0	2	2	2	2	0	0	0
Duke*	Dec. 30	N	N	DNP														
at Wake Forest*	Jan. 2	N	N	DNP														
at North Carolina*	Jan. 9	Υ	N	10:16	2-3	.666	0-0	.000	0-0	.000	3	2	5	1	3	0	0	4
at Duke*	Jan. 13	Υ	N	27:26	3-5	.600	0-0	.000	2-3	.666	5	11	16	0	0	1	0	8
Virginia*	Jan. 18	Υ	N	21:16	1-2	.500	0-0	.000	0-0	.000	1	6	7	2	1	1	0	2
Pitt*	Jan. 20	Υ	N	32:06	1-4	.250	0-0	.000	0-0	.000	6	6	12	1	5	1	0	2
at NC State*	Jan. 23	Υ	N	21:03	1-5	.200	0-0	.000	0-0	.000	1	4	5	1	0	0	0	2
at Virginia*	Jan. 27	Υ	Υ	29:11	1-4	.250	0-0	.000	0-0	.000	4	7	11	2	3	0	0	2
at Notre Dame*	Feb. 3	Υ	Υ	27:30	3-4	.750	0-0	.000	0-1	.000	1	7	8	2	3	0	0	6
Boston College*	Feb. 6	Υ	Υ	17:46	3-3	1.000	0-0	.000	3-3	1.000	3	4	7	3	1	1	0	9
Clemson*	Feb. 8																	
Georgia Tech*	Feb. 10																	
North Carolina*	Feb. 13																	
at Syracuse*	Feb. 17																	
at Louisville*	Feb. 20																	
Miami*	Feb. 24																	
NC State*	Feb. 27																	

PRODUCTION TRACKER

	This Season	VT Career
Scored 10+ Points	2	5
Scored 20+ Points	0	0
Scored 30+ Points	0	0
Led Tech in Scoring	1	1
Had 10+ Rebounds	5	6
Led Tech in Rebounds	5	6
Had a Double-Double	2	3
Had 5+ Assists	0	0
Had Multiple Steals	0	1
Had Multiple Blocks	1	1



	GP-GS	MIN	AVG	FG-FGA	FG%	3FG-FGA	3FG%	FT-FTA	FT%	OFF-DEF-TOT	AVG	AST	AVG	TO	BLK	STL	PTS	AVG
2019-20	29-4	432	14.9	49-133	.368	5-29	.172	35-54	.648	30-62-92	3.2	23	0.8	46	14	16	138	4.8
2020-21	18-16	454	25.2	50-118	.424	6-25	.240	11-23	.478	31-75-106	5.9	31	1.7	33	3	9	117	6.5
2021-22	20-9	428	20.1	44-84	.523	0-1	.000	12-28	.428	47-94-141	7.0	21	1.1	37	9	6	100	5.0
TOTAL	67-29	171/	19 1	1/13-335	126	11-55	200	58-105	552	108-231-330	5.0	75	1.06	116	26	71	755	5.7

POINTSSeason Career Same

REBOUNDS

Season 2, vs. Campbell (11/20/21)

Career Same

ASSISTSSeason Career Same

BLOCKS

Season 1, vs. Campbell (11/20/21)

Career Same

STEALS Season

Career Same

MINUTES

Season 3, vs. Coppin St. (11/17/21)

Career Same

FIELD GOALS MADE

Season -Career Same

FIELD GOALS ATTEMPTED

Season -Career Same

3-PT. FIELD GOALS MADE

Season -Career Same

3-PT. FIELD GOALS ATTEMPTED

Season -Career Same

FREE THROWS MADE

Season -Career Same

FREE THROWS ATTEMPTED

Season -Career Same

NICKNAME

• Known around the program as "Marla"

2020-21 (R-FRESHMAN)

- Made her VT debut at George Washington, playing for two minutes and grabbing one rebound.
- Played for a season-high 3:45 against Campbell.

2020-21 (FRESHMAN)

• Did not play as she recovered from an injury.

HIGH SCHOOL

- A 6-foot guard from Hartford, Connecticut, King played club ball for CT Heights.
- For the Watkinson School, King has won three

varsity letters, winning MVP awards in 2016 and 2017

• Last season she collected the Coaches Award.

PERSONAL

- Born on October 28, she is the daughter of Shawnette Guthrie and has two siblings, Ravan and Yumiko
- King wants to give back to the community by helping students.
- She is enrolled in liberal arts and is undecided on a specific major.

2021-22 GAME-BY-GAME STATS

OPPONENT	DATE	GP	GS	MIN	FG-FGA	PCT	3FG-FGA	PCT	FT-FTA	PCT	OFF	DEF	TOT	Α	T/O	BLK	STL	PTS
Davidson	Nov. 9	Ν	Ν	DNP														
at George Wash	Nov. 11	Υ	Ν	2:41	0-0	.000	0-0	.000	0-0	.000	0	1	1	0	0	0	0	0
at George Mason	Nov. 14	Υ	Ν	1:34	0-0	.000	0-0	.000	0-0	.000	0	0	0	0	0	0	0	0
Coppin State	Nov. 17	Υ	Ν	3:21	0-1	.000	0-1	.000	0-0	.000	0	0	0	0	0	0	0	0
Campbell	Nov. 20	Υ	Ν	3:45	0-0	.000	0-1	.000	0-0	.000	0	2	2	0	0	1	0	0
vs. Missouri St.	Nov. 26	Ν	Ν	DNP														
vs. UT-Martin	Nov. 27	Ν	Ν	DNP														
at Wisconsin	Dec. 1	Ν	N	DNP														
Tennessee	Dec. 5	Ν	Ν	DNP														
at Liberty	Dec. 7	Ν	Ν	DNP														
Radford	Dec. 12	Ν	Ν	DNP														
at Florida State*	Dec. 19	Ν	Ν	DNP														
Duke*	Dec. 30	N	N	DNP														
at Wake Forest*	Jan. 2	Ν	Ν	DNP														
at North Carolina*	Jan. 9	Ν	N	DNP														
at Duke*	Jan. 13	Ν	Ν	DNP														
Virginia*	Jan. 18	Ν	Ν	DNP														
Pitt*	Jan. 20	Ν	N	DNP														
at NC State*	Jan. 23	Ν	N	DNP														
at Virginia*	Jan. 27	Ν	Ν	DNP														
at Notre Dame*	Feb. 3	Ν	Ν	DNP														
Boston College*	Feb. 6	Ν	Ν	DNP														
Clemson*	Feb. 8																	
Georgia Tech*	Feb. 10																	
North Carolina*	Feb. 13																	
at Syracuse*	Feb. 17																	
at Louisville*	Feb. 20																	
Miami*	Feb. 24																	
NC State*	Feb. 27																	

PRODUCTION TRACKER

	This Season	Career
Scored 10+ Points	-	-
Scored 20+ Points	-	-
Scored 30+ Points	-	-
Led Tech in Scoring	-	-
Made 5+ 3FGs	-	-
Led Tech in 3FGM	-	-
Shot over 40% on 3FG	-	-
Had a Double-Double	-	-
Had 5+ Assists	-	-
Had Multiple Steals	-	-



	GP-GS	MIN	AVG	FG-FGA	FG%	3FG-FGA	3FG%	FT-FTA	FT%	OFF-DEF-TOT	AVG	AST	AVG	TO	BLK	STL	PTS	AVG
2020-21	0-0	0.0	0.0	0-0	.000	0-0	.000	0-0	.000	0-0-0	0.0	0	0.0	0	0	0	0	0.0
2021-22	4-0	12	3.0	0-1	.000	0-1	.000	0-0	.000	0-3-3	.75	0	0.0	1	1	0	0	0.0
TOTAL	4-0	12.0	3.0	0-1	.000	0-1	.000	0-0	.000	0-3-3	.75	0	0.0	1	1	0	0	0.0

22 CAYLA KING

JUNIOR Guard | 6-0 Greensboro, NC (Northwest Guilford)

SEASON/CAREER BESTS

POINTS

Season 15, at George Mason (11/14/21) Career 29, vs. Pitt (12/10/21)

REBOUNDS

Season 9, vs. Campbell (11/20/21) Career 8, at George Wash. (11/11/21)

ASSISTS

Season 3, at George Mason (11/14/21) Career 4, vs. GWashington (12/1/20)

BLOCKS

Season 1 (4x), last at Virginia (1/27/22) Career 1 (13x), last at Virginia (1/27/22)

STEALS

Season 4, vs. Boston College (2/6/22) Career 4, vs. Boston College (2/6/22)

MINUTES

Season 35, at Duke (1/13/22) Career 40, vs. NC State (3/5/21)

FIELD GOALS MADE

Season 5, at George Mason (11/14/21) Career 7, vs. Pitt (12/10/20)

FIELD GOALS ATTEMPTED

Season 9, at George Mason (11/14/21) Career 12, vs. Pitt (12/10/20)

3-PT. FIELD GOALS MADE

Season 5, at George Mason (11/14/21)

Career 7, vs. Pitt (12/10/20)

3-PT. FIELD GOALS ATTEMPTED

Season 8, vs. Coppin St. (11/17/21) Career 12, vs. Pitt (12/10/20)

FREE THROWS MADE

Season 4, at Wisconsin (12/1/21) Career 8, vs. Pitt (12/10/20)

FREE THROWS ATTEMPTED

Season 4, at Wisconsin (12/1/21) Career 10, vs. Pitt (12/10/20)

CAREER HONORS

- 2021 ACC All-Academic Team
- Ranks in the top five in program history with a 1.2 assist to turnover ratio.

2021-22 (JUNIOR)

- Leads the ACC at 42% on 3FG.
- Ranks 10th all-time at VT in 3's with 128.

2020-21 (SOPHOMORE)

- Started 23 of 25 contests and averaged 8.7 points and 3.0 rebounds.
- One of the best shooters in the league, she made 60 3-pointers while shooting 38.5% from beyond the arc.
- Dropped 29 points and hit seven 3's in Tech's home win over Pitt on December 10, 2020. That game

was her first career ACC start.

2019-20 (FRESHMAN)

- Played in all 30 games averaging 2.9 points and 1.3 rebounds.
- Scored a career-best nine points on 3-4 shooting beyond the arc in the win against Rice at the Coqui Classic in Puerto Rico.

PERSONAL

- Born on Jan. 9, King is the daughter of Tom and Elda King. She has one brother, Ryan King.
- King is enrolled in human nutrition, foods and exercise.

2021-22 GAME-BY-GAME STATS

OPPONENT	DATE	GP	GS	MIN	FG-FGA	PCT	3FG-FGA	PCT	FT-FTA	PCT	OFF	DEF	TOT	Α	T/O	BLK	STL	PTS
Davidson	Nov. 9	Υ	Υ	23:14	3-7	.428	3-7	.428	0-0	.000	0	0	0	0	1	0	0	9
at George Wash	Nov. 11	Υ	Υ	28:24	3-6	.500	3-6	.500	0-0	.000	0	8	8	0	1	0	0	9
at George Mason	Nov. 14	Υ	Υ	24:48	5-9	.555	5-7	.714	0-0	.000	3	1	4	3	3	0	2	15
Coppin State	Nov. 17	Υ	Υ	25:57	3-8	.375	3-8	.375	0-0	.000	1	4	5	1	0	1	0	9
Campbell	Nov. 20	Υ	Υ	28:19	2-4	.500	2-4	.500	0-0	.000	1	8	9	2	1	1	1	6
vs. Missouri St.	Nov. 26	Υ	Υ	34:46	2-5	.400	2-5	.400	0-0	.000	0	1	1	1	2	0	1	6
vs. UT-Martin	Nov. 27	Ν	Ν	DNP														
at Wisconsin	Dec. 1	Υ	Υ	37:21	2-5	.400	2-5	.400	4-4	1.000	0	3	3	1	0	0	0	10
Tennessee	Dec. 5	Υ	Υ	25:56	2-4	.500	2-4	.500	1-1	1.000	0	3	3	1	0	0	0	7
at Liberty	Dec. 7	Υ	Υ	24:19	0-7	.000	0-6	.000	0-0	.000	0	2	2	2	2	1	1	0
Radford	Dec. 12	Υ	Υ	30:38	2-6	.333	2-5	.400	0-0	.000	1	2	3	3	1	0	0	6
at Florida State*	Dec. 19	Υ	Υ	30:51	4-4	1.000	3-3	1.000	0-0	.000	0	3	3	1	0	0	0	11
Duke*	Dec. 30	Υ	Υ	27:43	1-4	.250	1-3	.333	0-0	.000	0	5	5	1	1	0	1	3
at Wake Forest*	Jan. 2	Υ	Υ	25:51	1-5	.200	1-3	.333	0-0	.000	1	1	2	1	1	0	1	3
at North Carolina*	Jan. 9	Υ	Υ	34:09	3-7	.428	2-6	.333	0-0	.000	2	3	5	1	2	0	1	8
at Duke*	Jan. 13	Υ	Υ	35:56	3-8	.375	2-6	.333	0-1	.000	1	0	1	1	0	0	1	8
Virginia*	Jan. 18	Υ	Υ	29:24	2-6	.333	2-5	.400	2-2	1.000	2	3	5	2	1	0	0	8
Pitt*	Jan. 20	Υ	Υ	18:54	3-5	.600	3-5	.600	2-3	.666	0	2	2	1	0	0	0	11
at NC State*	Jan. 23	Υ	Υ	28:24	2-7	.285	2-6	.333	0-0	.000	1	4	5	1	2	0	1	6
at Virginia*	Jan. 27	Υ	Υ	19:58	2-6	.333	2-6	.333	0-0	.000	1	1	2	1	0	1	1	6
at Notre Dame*	Feb. 3	Υ	Υ	23:47	3-6	.500	2-5	.400	0-0	.000	1	0	1	0	2	0	0	8
Boston College*	Feb. 6	Υ	Υ	27:34	2-7	.285	1-6	.166	3-3	1.000	1	2	3	0	0	0	4	8
Clemson*	Feb. 8																	
Georgia Tech*	Feb. 10																	
North Carolina*	Feb. 13																	
at Syracuse*	Feb. 17																	
at Louisville*	Feb. 20																	
Miami*	Feb. 24																	
NC State*	Feb. 27																	

PRODUCTION TRACKER

4	13
0	1
0	0
0	1
1	4
6	13
11	35
0	0
0	0
2	8

This Season Career



	GP-GS	MIN	AVG	FG-FGA	FG%	3FG-FGA	3FG%	FT-FTA	FT%	OFF-DEF-TOT	AVG	AST	AVG	TO	BLK	STL	PTS	AVG
2019-20	30-0	413	13.7	28-90	.311	26-80	.325	5-7	.714	21-19-40	1.3	13	0.4	17	3	9	87	2.9
2020-21	25-23	773	30.9	66-171	.386	60-156	.385	25-32	.781	20-55-75	3.0	29	1.2	19	6	18	217	8.7
2021-22	21-21	586	27.9	50-126	.396	45-111	.405	14-16	.875	16-56-72	3.4	24	1.2	20	4	16	159	7.6
TOTAL	76-44	1775	23.2	144-387	.372	131-347	.377	44-55	.800	57-130-187	2.4	66	0.8	56	13	43	463	6.1



Season 18, vs. Davidson (11/9/21) Career 31, at Michigan State (2/21/21)

REBOUNDS

Season 6 (2x), last vs. Pitt (1/20/22) Career 8, vs. Valparaiso (12/6/20)

ASSISTS

Season 4 (3x), last at FSU (12/19/21) Career 9, vs. Northern Illinois (11/24/19)

BLOCKS

Season Career

2 (3x), last vs. Wisco (1/21/21)

STEALS

Season 2, vs. Davidson (11/9/21) Career 4, at Indiana (3/3/19)

MINUTES

Season 38, vs. UT-Martin (11/27/21) Career 40, vs. Iowa (3/10/21)

FIELD GOALS MADE

Season 7, vs. Davidson (11/9/21) Career 10, at Michigan State (2/21/21)

FIELD GOALS ATTEMPTED

Season 10, vs. Davidson (11/9/21) Career 20, at Michigan State (2/21/21)

3-PT. FIELD GOALS MADE

Season 3 (3x), last vs. Coppin St. (11/17/21) Career 4 (2x), last at Mich. St. (2/21/21)

3-PT. FIELD GOALS ATTEMPTED

Season 5 (2x), last at George Wash. (11/11/21)

Career 7 (4x)

FREE THROWS MADE

Season 8, at FSU (12/19/21) Career 10, at Michigan State (2/21/21)

FREE THROWS ATTEMPTED

Season 10, at FSU (12/19/21)

Career 13, at Michigan State (2/21/21)

NICKNAME

· Known around the program as "KT"

CAREER HONORS (PURDUE)

- Appeared in 88 games with 70 starts
- Averaged 8.8 points, 3.5 assists and 2.2 rebounds over 27.6 minutes per game
- Moved up to 17th in program history with 311 career assists, just the 18th player to top 300 assists at Purdue
- Ranked 14th in program history with a career assist-to-turnover ratio at 1.25
- Dished out 221 assists over the first two seasons, becoming the sixth player in program history to amass 100 dimes as a freshman and a sophomore
- Career 38.8% shooter from the field with a 29.8% clip from distance
- Topped 10 points in 34 career games, with four

over 20 points

- Notched 29 games with at least five assists, 39 games with a 3-pointer and 17 with multiple triples
- Led the team in scoring 17 times, rebounds twice, assists 43 times, steals 18 times and blocks three times
- Second Team All-Big Ten by the coaches and Honorable Mention All-Big Ten by the media
- Two-time Academic All-Big Ten honoree

QUOTING COACH BROOKS

I'm super excited with the addition of Kayana
Traylor to our program. She brings a wealth of
experience and knowledge that can propel our
program to the next level. She's a versatile guard
that can play multiple positions. Her skill set fits
our philosophy and I think that she will blend in
very nicely with our current group.

2021-22 GAME-BY-GAME STATS

OPPONENT	DATE	GP	GS	MIN	FG-FGA	PCT	3FG-FGA	PCT	FT-FTA	PCT	OFF	DEF	TOT	Α	T/O	BLK	STL	PTS
Davidson	Nov. 9	Υ	Ν	20:28	7-10	.700	3-5	.600	1-3	.333	0	2	2	1	0	0	2	18
at George Wash	Nov. 11	Υ	N	20:37	3-8	.375	3-5	.600	2-2	1.000	0	1	1	3	1	0	0	11
at George Mason	Nov. 14	Υ	N	24:50	1-6	.166	1-4	.250	3-4	.750	0	3	3	4	1	0	1	6
Coppin State	Nov. 17	Υ	N	21:50	6-7	.857	3-4	.750	0-0	.000	0	3	3	2	1	0	0	15
Campbell	Nov. 20	Υ	N	29:11	1-6	.166	0-2	.000	4-4	1.000	1	5	6	4	0	0	0	6
vs. Missouri St.	Nov. 26	Υ	Ν	27:20	3-5	.600	2-2	1.000	4-5	.800	0	2	2	1	2	0	1	12
vs. UT-Martin	Nov. 27	Υ	Υ	38:16	4-14	.285	2-8	.250	1-2	.500	1	2	3	2	0	0	1	11
at Wisconsin	Dec. 1	Υ	N	34:48	4-7	.571	1-2	.500	1-2	.500	0	3	3	2	0	0	0	10
Tennessee	Dec. 5	Υ	Ν	24:19	0-2	.000	0-1	.000	0-0	.000	0	3	3	2	0	0	0	0
at Liberty	Dec. 7	Υ	Ν	24:22	1-7	.142	0-4	.000	0-0	.000	0	1	1	2	2	0	1	2
Radford	Dec. 12	Υ	N	30:13	5-9	.555	1-3	.333	4-4	1.000	1	2	3	2	2	0	1	15
at Florida State*	Dec. 19	Υ	Ν	23:36	3-7	.428	0-2	.000	8-10	.800	1	1	2	4	3	0	0	14
Duke*	Dec. 30	Υ	Υ	32:20	3-8	.375	1-3	.333	6-6	1.000	0	1	1	2	2	0	0	13
at Wake Forest*	Jan. 2	Υ	Υ	34:47	5-10	.500	2-5	.400	3-4	.750	0	2	2	1	4	0	2	15
at North Carolina*	Jan. 9	Υ	Υ	31:12	2-9	.222	0-4	.000	1-2	.500	0	5	5	1	2	0	0	5
at Duke*	Jan. 13	Υ	Υ	25:01	2-6	.333	1-2	.500	2-2	1.000	0	1	1	3	0	0	1	7
Virginia*	Jan. 18	Υ	Υ	32:20	5-10	.500	2-5	.400	5-5	1.000	0	1	1	1	1	0	0	17
Pitt*	Jan. 20	Υ	Υ	32:49	2-7	.285	1-1	1.000	7-7	1.000	0	6	6	1	1	0	0	12
at NC State*	Jan. 23	Υ	Υ	33:08	3-7	.428	0-3	.000	0-0	.000	0	3	3	0	1	0	0	4
at Virginia*	Jan. 27	Υ	Ν	29:22	3-7	.428	0-1	.000	1-2	.500	1	3	4	0	0	0	1	7
at Notre Dame*	Feb. 3	Υ	Ν	28:28	5-11	.454	1-2	.500	5-7	.714	1	1	2	1	3	0	1	16
Boston College*	Feb. 6	Υ	Ν	19:49	2-3	.667	0-1	.000	3-4	.750	0	1	1	1	3	0	0	7
Clemson*	Feb. 8																	
Georgia Tech*	Feb. 10																	
North Carolina*	Feb. 13																	
at Syracuse*	Feb. 17																	
at Louisville*	Feb. 20																	
Miami*	Feb. 24																	
NC State*	Feb. 27																	

This Coason VT Caroo

PRODUCTION TRACKER

	inis season	v i Career
Scored 10+ Points	13	Same
Scored 20+ Points	0	Same
Scored 30+ Points	0	Same
Led Tech in Scoring	2	Same
Made 5+ 3FGs	0	Same
Led Tech in 3FGM	4	Same
Shot over 40% on 3FG	10	Same
Had a Double-Double	0	Same
Had 5+ Assists	0	Same
Had Multiple Steals	1	Same



	GP-GS	MIN	AVG	FG-FGA	FG%	3FG-FGA	3FG%	FT-FTA	FT%	OFF-DEF-TOT	AVG	AST	AVG	TO	BLK	STL	PTS	AVG
2018-19	33-22	846	25.6	68-178	.382	17-60	.283	64-90	.711	15-49-64	1.9	119	3.7	88	7	32	217	6.6
2019-20	32-25	783	24.5	67-169	.396	18-54	.333	58-79	.734	10-58-68	2.1	109	3.2	91	2	19	210	6.6
2020-21	23-23	802	34.9	111-287	.387	26-91	.286	96-120	.800	12-52-64	2.8	90	3.9	69	5	27	344	15.0
2021-22	22-8	619	27.5	70-166	.421	24-69	.347	61-75	.813	9-49-58	2.6	40	1.8	29	0	12	225	10.2
TOTAL	110-79	3050	27.7	316-900	.395	85-274	.310	279-364	.766	46-208-254	2.3	351	3.4	277	14	90	996	9.0



13, at George Mason (11/14/21) Season Career 30, at Memphis (12/6/20)

REBOUNDS

6, at George Wash. (11/11/21) Season 10 (3x), last at Hampton (12/14/19) Career

ASSISTS

3, at George Wash. (11/11/21) Season Career 6, vs. Lipscomb (1/2/21)

BLOCKS

Season 1 (2x), last at Virginia (1/27/22) Career

2 (5x)

STEALS

2, at Wake Forest (1/2/22) Season Career 4, at Memphis (12/6/20)

MINUTES

27, vs. Campbell (11/20/21) Season

*Unavailable Career

FIELD GOALS MADE

5, at George Mason (11/14/21) Season 12, at Memphis (12/6/20) Career

FIELD GOALS ATTEMPTED

10 (2x), last at UNC (1/9/22) Season 20, at Memphis (12/6/20) Career

3-PT. FIELD GOALS MADE

Season 3, at George Mason (11/14/21) 6, vs. Stetson (2/28/21) Career

3-PT. FIELD GOALS ATTEMPTED

7, at George Mason (11/14/21) Season Career 12 (4x)

FREE THROWS MADE

Season 4, vs. Coppin St. (11/17/21) 12 (2x), last vs Kenn. St. (3/7/20) Career

FREE THROWS ATTEMPTED

4 (2x), last vs. Campbell (11/20/21) Season Career 16, vs. Kennesaw State (3/7/20) Lytle starred at Liberty for the past three years scoring 1,153 points and shooting better than 42% from the field. Adept at the long ball, Lytle scored 171 3's during her time with the Flames.

"I choose Tech because I've played against them the past three years and I've always admired their style of play," Lytle said of signing with the Hokies. "I know that Coach Brooks is a family man, a man of faith and I felt at peace throughout the whole recruiting process at Virginia Tech. I am excited to start this next chapter!" Lytle, a 5-foot-11 guard/forward from Memphis, led the Flames to a 19-8 record in 2020-21, earning First Team All-Conference honors after averaging 14.7 points per game and 5.0 rebounds, both career highs. For her career in Lynchburg, Lytle started in 86 of 90 games played, scored 12.8 points per game and pulled down 4.4 rebounds. She has a career shooting percentage of 42%, which includes 35% from 3-point range. Lytle suited up against the Hokies in each of the last three seasons, scoring 13, 19 and 14 points respectively in those contests.

Her name is plastered across the Flame record books as she occupies 13th all-time in scoring, owns the single season record for 3-pointers with 64 in 2019, her 39.1% mark from beyond the arc in 2021 is the best for a single campaign and her 34 consecutive made free throws in 2020 are also a program best.

2021-22 GAME-BY-GAME STATS

OPPONENT	DATE	GP	GS	MIN	FG-FGA	PCT	3FG-FGA	PCT	FT-FTA	PCT	OFF	DEF	TOT	Α	T/O	BLK	STL	PTS
Davidson	Nov. 9	Υ	Ν	17:28	2-4	.500	0-2	.000	0-0	.000	1	1	2	2	1	0	0	4
at George Wash	Nov. 11	Υ	Ν	23:43	3-5	.600	0-1	.000	0-0	.000	2	4	6	3	2	0	0	6
at George Mason	Nov. 14	Υ	Υ	26:36	5-10	.500	3-7	.428	0-0	.000	2	3	5	0	1	0	0	13
Coppin State	Nov. 17	Υ	Υ	19:10	2-7	.285	1-5	.200	4-4	1.000	2	1	3	2	0	0	0	9
Campbell	Nov. 20	Υ	Υ	27:53	2-8	.250	1-2	.500	2-4	.500	3	2	5	1	1	0	0	7
vs. Missouri St.	Nov. 26	Υ	Υ	12:16	1-3	.333	0-2	.000	3-3	1.000	1	0	1	0	2	0	1	5
vs. UT-Martin	Nov. 27	Υ	Υ	21:17	3-6	.500	1-4	.250	0-0	.000	1	1	2	1	1	0	1	7
at Wisconsin	Dec. 1	Υ	Υ	21:23	2-5	.400	0-2	.000	0-1	.000	1	1	2	2	2	0	0	4
Tennessee	Dec. 5	Υ	N	21:18	1-2	.500	1-2	.000	0-0	.000	2	2	4	2	1	0	1	3
at Liberty	Dec. 7	Υ	N	18:43	2-6	.333	1-4	.250	3-4	.750	0	1	1	0	2	1	1	8
Radford	Dec. 12	Υ	Υ	16:45	1-2	.500	1-2	.500	0-0	.000	1	2	3	2	0	0	0	3
at Florida State*	Dec. 19	Υ	N	2:19	0-0	.000	0-0	.000	0-0	.000	0	0	0	0	0	0	0	0
Duke*	Dec. 30	Υ	N	11:49	0-1	.000	0-1	.000	0-0	.000	0	2	2	1	1	0	0	0
at Wake Forest*	Jan. 2	Υ	N	22:40	0-3	.000	0-2	.000	2-2	1.000	1	4	5	1	1	0	2	2
at North Carolina*	Jan. 9	Υ	N	20:05	1-10	.100	1-4	.250	3-4	.750	2	3	5	2	1	0	1	6
at Duke*	Jan. 13	Υ	N	3:59	0-2	.000	0-1	.000	0-0	.000	1	0	1	0	0	0	0	0
Virginia*	Jan. 18	Υ	N	3:01	0-1	.000	0-1	.000	0-0	.000	0	0	0	0	1	0	0	0
Pitt*	Jan. 20	Υ	N	4:55	0-0	.000	0-0	.000	0-0	.000	0	0	0	0	0	0	0	0
at NC State*	Jan. 23	Υ	N	10:01	0-1	.000	0-1	.000	2-2	1.000	1	2	3	0	0	0	0	2
at Virginia*	Jan. 27	Υ	N	18:38	3-6	.500	0-1	.000	1-4	.250	4	1	5	0	1	1	1	7
at Notre Dame*	Feb. 3	Υ	N	26:20	3-5	.600	2-4	.500	0-0	.000	0	1	1	1	2	0	0	8
Boston College*	Feb. 6	Υ	N	8:53	0-1	.000	0-0	.000	2-2	1.000	2	1	3	0	2	0	0	2
Clemson*	Feb. 8																	
Georgia Tech*	Feb. 10																	
North Carolina*	Feb. 13																	
at Syracuse*	Feb. 17																	
at Louisville*	Feb. 20																	
Miami*	Feb. 24																	
NC State*	Feb. 27																	

PRODUCTION TRACKER

	iiiis Seasoii	VI Career
Scored 10+ Points	1	Same
Scored 20+ Points	0	Same
Scored 30+ Points	0	Same
Led Tech in Scoring	0	Same
Made 5+ 3FGs	0	Same
Led Tech in 3FGM	1	Same
Shot over 40% on 3FG	4	Same
Had a Double-Double	0	Same
Had 5+ Assists	0	Same
Had Multiple Steals	1	Same

This Season VT Career



	GP-GS	MIN	AVG	FG-FGA	FG%	3FG-FGA	3FG%	FT-FTA	FT%	OFF-DEF-TOT	AVG	AST	AVG	TO	BLK	STL	PTS	AVG
2016-17	22-3	222	10.1	16-50	.320	7-28	.250	7-10	.700	17-7-24	1.1	10	0.5	24	2	4	46	2.1
2017-18	0-0	0.0	0.0	0-0	.000	0-0	.000	0-0	.000	0-0-0	0.0	0	0.0	0	0	0	0	0.0
2018-19	32-32	862	26.9	122-296	.412	64-172	.372	89-118	.754	49-71-120	3.8	31	0.9	74	12	31	397	12.4
2019-20	31-27	902	29.1	118-328	.360	53-174	.305	71-87	.816	48-100-148	4.8	42	1.3	75	6	23	360	11.6
2020-21	27-27	692	25.6	139-277	.502	54-138	.391	64-74	.865	41-94-135	5.0	36	1.3	46	4	20	396	14.7
2021-22	22-6	359	16.6	31-88	.352	12-48	.250	22-30	.733	27-32-59	2.6	20	1.3	22	3	8	96	4.3
TOTAL	134-96	3038	23.6	426-1039	.410	190-560	.339	253-319	.793	182-304-486	3.6	139	1.1	241	27	86	1295	9.6



Season

10 (3x), last vs. Norfolk St (12/15/19) Career

REBOUNDS Season

9, vs. Oklahoma State (1/16/21) Career

ASSISTS

Season

2, vs. James Madison (12/13/20)

Career **BLOCKS**

Season

Career 3 (3x), last at low St. (2/29/20)

STEALS

Season

Career 2, vs. Michigan State (12/21/19)

MINUTES

Season

Career

FIELD GOALS MADE

Season

5 (2x), last vs. New Mexico (11/29/19) Career

FIELD GOALS ATTEMPTED

Season

8, vs. Saint Francis (11/7/19) Career

3-PT. FIELD GOALS MADE

Season

Career

3-PT. FIELD GOALS ATTEMPTED

Season Career

FREE THROWS MADE

Season

Career 2 (4x)

FREE THROWS ATTEMPTED

Season

Career 3, vs. James Madison (12/13/20)

NICKNAME

• Known around the program as "Ro"

2021-22 (R-SOPHOMORE)

• Will not feature this season as she rehabs from a knee injury suffered in the summer of 2021.

PRIOR TO TECH

Norris, a 6-foot-5 center from Stafford, Virginia, played for three seasons at West Virginia where she featured in 39 games, starting 11 times.

"I chose Virginia Tech because I believe they have the ability to get me to where I need to be," Norris said of her commitment. "It's a family atmosphere and I'm excited to get started."

This past season, she suited up 13 times for the Mountaineers scoring 42 points and pulling down 46 rebounds. She also posted 11 blocks in limited action.

For her WVU career, Norris averaged 3.4 points, shooting 53.7% and had 4.0 rebounds per contest.

During her prep career, Norris was rated the No. 70 overall recruit in the 2018 HoopGurlz Recruiting rankings and 15th for post players.

2021-22 GAME-BY-GAME STATS

OPPONENT	DATE	GP	GS	MIN	FG-FGA	PCT	3FG-FGA	PCT	FT-FTA	PCT	OFF	DEF	TOT	Α	T/O	BLK	STL	PTS
Davidson	Nov. 9	Ν	Ν	DNP														
at George Wash	Nov. 11	N	N	DNP														
at George Mason	Nov. 14	Ν	N	DNP														
Coppin State	Nov. 17	N	N	DNP														
Campbell	Nov. 20	N	N	DNP														
vs. Missouri St.	Nov. 26	Ν	N	DNP														
vs. UT-Martin	Nov. 27	N	N	DNP														
at Wisconsin	Dec. 1	N	N	DNP														
Tennessee	Dec. 5	N	N	DNP														
at Liberty	Dec. 7	N	N	DNP														
Radford	Dec. 12	N	N	DNP														
at Florida State*	Dec. 19	Ν	N	DNP														
Duke*	Dec. 30	N	N	DNP														
at Wake Forest*	Jan. 2	N	N	DNP														
at North Carolina*	Jan. 9	Ν	N	DNP														
at Duke*	Jan. 13	Ν	N	DNP														
Virginia*	Jan. 18	N	N	DNP														
Pitt*	Jan. 20	N	N	DNP														
at NC State*	Jan. 23	Ν	N	DNP														
at Virginia*	Jan. 27	N	N	DNP														
at Notre Dame*	Feb. 3	Ν	Ν	DNP														
Boston College*	Feb. 6	Ν	Ν	DNP														
Clemson*	Feb. 8																	
Georgia Tech*	Feb. 10																	
North Carolina*	Feb. 13																	
at Syracuse*	Feb. 17																	
at Louisville*	Feb. 20																	
Miami*	Feb. 24																	
NC State*	Feb. 27																	

PRODUCTION TRACKER


	This Season	VT Career
Scored 10+ Points	-	-
Scored 20+ Points	-	-
Scored 30+ Points	-	-
Led Tech in Scoring	-	-
Made 5+ 3FGs	-	-
Led Tech in 3FGM	-	-
Shot over 40% on 3FG	-	-
Had a Double-Double	-	-
Had 5+ Assists	-	-
Had Multiple Steals	_	



	GP-GS	MIN	AVG	FG-FGA	FG%	3FG-FGA	3FG%	FT-FTA	FT%	OFF-DEF-TOT	AVG	AST	AVG	то	BLK	STL	PTS	AVG
2018-19	0-0	0.0	0.0	0-0	.000	0-0	.000	0-0	.000	0-0-0	0.0	0	0.0	0	0	0	0	0.0
2019-20	26-9	429	16.5	40-72	.556	0-0	.000	11-19	.579	29-81-110	4.2	2	0.1	36	31	6	91	3.5
2020-21	13-2	177	13.6	18-36	.500	0-0	.000	6-13	.462	15-31-46	3.5	4	0.3	12	11	3	42	3.2
2021-22	0-0	0	0.0	0-0	.000	0-0	.000	0-0	.000	0-0-0	0.0	0	0.0	0	0	0	0	0.0
TOTAL	39-11	608	15.6	58-108	.537	0-0	.000	17-32	.531	44-112-156	4.0	6	0.2	48	42	9	133	3.4

33 ELIZABETH KITLEY

JUNIOR Center | 6-6 Summerfield, NC (Northwest Guilford)



POINTS

Season 34 (2x), last at FSU (12/19/21) Career 34 (2x), last at FSU (12/19/21)

REBOUNDS

Season 18, at Wake Forest (1/2/22) Career 21, vs. Wake Forest (1/17/21)

ASSISTS

Season 4, at George Mason (11/14/21) Career 6, vs. Pitt (12/10/21)

BLOCKS

Season 6 (2x), last vs. Virginia (1/18/22) Career 8, at Notre Dame (2/20/20)

STEALS

Season 2 vs. Missouri State (11/26/21) Career 3 (10x), last vs. Louisville (1/7/20)

MINUTES

Season 40, vs. Tennessee (12/5/21) Career 43, vs. NC State (1/28/21)

FIELD GOALS MADE

Season 17, at George Wash. (11/11/21) Career 17, at George Wash. (11/11/21)

FIELD GOALS ATTEMPTED

Season 21, at George Wash. (11/11/21) Career 22, at NC State (1/24/21)

3-PT. FIELD GOALS MADE

Season 1, vs. Campbell (11/20/21) Career 1 (5x), last vs. Campbell (11/20/21)

3-PT. FIELD GOALS ATTEMPTED

Season 2, at Notre Dame 2/3/22) Career 2 (2x), last at ND Irish (2/3/22)

FREE THROWS MADE

Season 11, vs. Boston College (2/6/22) Career 11, vs. Boston College (2/6/22)

FREE THROWS ATTEMPTED

Season 12, vs. Boston College (2/6/22) Career 12, vs. Boston College (2/6/22)

NICKNAME

• Known around the program as "Liz"

CAREER HONORS

- Second in VT history in double-doubles (29)
- Naismith Defensive Player of the Year Watch List
- On the Lisa Leslie Award Watch List
- Preseason All-ACC, Wooden Award Watch List
- 2021 First Team All-ACC
- 2021 finalist for the Lisa Leslie Award
- 2021 VaSID Player of the Year
- 2021 ACC All-Tournament Team second team
- 2020 ACC Freshman of the Year
- ACC All-Academic Team 2020, 2021
- Three-time ACC Freshman of the Week (Nov. 11, Feb. 17, Feb. 24)
- Set the program record with a .573 FG% for an ACC season and 41 blocks

MISC. NOTE HEADING INTO THE SEASON

 In good company, Liz is one of two returning P5 players to average 18 points, 10 rebounds and shoot 53% from the field (Michigan's Naz Hillman).

2020-21 (SOPHOMORE)

- Led the Hokies in scoring at 18.2 points per game and averaged 10.4 rebounds.
- Registered 12 double-doubles, the most in the ACC and was amongst the league leaders in points, rebounds, blocks, free throws and field goal percentage. Kitley was one of two ACC athletes to record a 20-rebound game and was the only one to score 30 points twice.

PERSONAL

• Born on Sept. 17, Kitley is the daughter of Ralph and Loretta Kitley.

2021-22 GAME-BY-GAME STATS

OPPONENT	DATE	GP	GS	MIN	FG-FGA	PCT	3FG-FGA	PCT	FT-FTA	PCT	OFF	DEF	TOT	Α	T/O	BLK	STL	PTS
Davidson	Nov. 9	Υ	Υ	30:27	3-11	.272	0-0	.000	0-4	.000	3	7	10	1	0	6	0	6
at George Wash	Nov. 11	Υ	Υ	27:08	17-21	.809	0-0	.000	0-0	.000	4	5	9	3	1	2	0	34
at George Mason	Nov. 14	Υ	Υ	32:06	11-17	.647	0-0	.000	1-2	.500	0	10	10	4	1	4	0	23
Coppin State	Nov. 17	Υ	Υ	23:06	6-10	.600	0-0	.000	1-2	.500	6	7	13	1	0	4	0	13
Campbell	Nov. 20	Υ	Υ	24:43	12-17	.705	1-1	1.000	3-4	.750	4	3	7	2	3	2	1	28
vs. Missouri St.	Nov. 26	Υ	Υ	38:42	10-18	.555	0-0	.000	1-6	.166	3	6	9	3	4	2	2	21
vs. UT-Martin	Nov. 27	Υ	Υ	38:16	9-13	.692	0-0	.000	1-3	.333	7	7	14	2	2	5	1	19
at Wisconsin	Dec. 1	Υ	Υ	26:53	5-8	.625	0-0	.000	3-6	.500	1	2	3	3	5	1	0	13
Tennessee	Dec. 5	Υ	Υ	40:00	1-12	.083	0-1	.000	2-6	.333	1	8	9	2	3	3	2	4
at Liberty	Dec. 7	Υ	Υ	32:59	3-7	.428	0-0	.000	1-2	.500	3	4	7	0	2	2	0	7
Radford	Dec. 12	Υ	Υ	31:30	10-16	.625	0-0	.000	2-4	.500	3	7	10	0	0	3	1	22
at Florida State*	Dec. 19	Υ	Υ	36:25	13-19	.684	0-0	.000	8-10	.800	5	8	13	1	0	4	0	34
Duke*	Dec. 30	Υ	Υ	35:45	9-18	.500	0-0	.000	9-9	1.000	4	9	13	0	1	3	0	27
at Wake Forest*	Jan. 2	Υ	Υ	38:51	5-12	.416	0-0	.000	3-4	.750	4	14	18	1	3	5	0	13
at North Carolina*	Jan. 9	Υ	Υ	36:30	6-13	.461	0-0	.000	2-2	1.000	4	13	17	0	5	1	0	14
at Duke*	Jan. 13	Υ	Υ	38:10	8-19	.421	0-1	.000	3-5	.600	4	8	12	2	2	2	2	19
Virginia*	Jan. 18	Υ	Υ	38:35	10-18	.550	0-0	.000	4-4	1.000	3	7	10	2	2	6	1	24
Pitt*	Jan. 20	Υ	Υ	35:09	10-17	.588	0-1	.000	7-7	1.000	0	7	7	4	2	0	0	27
at NC State*	Jan. 23	Υ	Υ	37:15	3-13	.230	0-0	.000	2-2	1.000	1	7	8	2	2	2	1	8
at Virginia*	Jan. 27	Υ	Υ	8:11	2-5	.400	0-0	.000	2-2	1.000	2	3	5	3	0	2	0	6
at Notre Dame*	Feb. 3	Υ	Υ	30:46	3-10	.300	0-2	.000	2-2	1.000	2	10	12	0	2	3	0	8
Boston College*	Feb. 6	Υ	Υ	33:42	8-13	.615	0-0	.000	11-12	.916	2	13	15	0	4	1	1	27
Clemson*	Feb. 8																	
Georgia Tech*	Feb. 10																	
North Carolina*	Feb. 13																	
at Syracuse*	Feb. 17																	
at Louisville*	Feb. 20																	
Miami*	Feb. 24																	
NC State*	Feb. 27																	

PRODUCTION TRACKER

	inis season	Career
Scored 10+ Points	18	57
Scored 20+ Points	10	21
Scored 30+ Points	2	4
Led Tech in Scoring	13	34
Had 10+ Rebounds	13	33
Led Tech in Rebounds	15	43
Shot over 50% on FG	13	48
Had a Double-Double	11	30
Had 5+ Assists	0	1
Had Multiple Blocks	18	36



	GP-GS	MIN	AVG	FG-FGA	FG%	3FG-FGA	3FG%	FT-FTA	FT%	OFF-DEF-TOT	AVG	AST	AVG	TO	BLK	STL	PTS	AVG
2019-20	30-30	802	26.7	154-274	.562	1-5	.200	66-99	.667	64-162-226	7.5	22	0.7	65	63	6	375	12.5
2020-21	25-25	892	35.7	180-339	.531	3-7	.429	92-118	.780	61-198-259	10.4	49	2.0	69	47	13	455	18.2
2021-22	22-22	715	32.4	164-307	.532	1-6	.167	68-98	.693	66-165-231	10.5	36	1.6	44	64	12	397	18.0
TOTAL	77-77	2410	31.2	498-920	.541	5-18	.277	226-315	.717	191-525-716	9.3	107	1.4	178	174	30	1227	15.9

35 TAYLOR GEIMAN



POINTS

Season 3, vs. Duke (12/30/21) Career 11, vs. Wichita State (12/21/19)

REBOUNDS

Season 4, vs. Coppin St. (11/17/21) Career 7 (3x), last at Clemson (2/25/21)

ASSISTS

Season 3, vs. Radford (12/12/21) Career 3 (2x), last vs. Radford (12/12/21)

BLOCKS

Season 2, vs. Davidson (11/9/21) Career 3, at Monmouth (12/12/17)

STEALS

Season 1 (2x), last vs. Duke (12/30/21) Career 3 (10x), last vs. Louisville (1/7/20)

MINUTES

Season 16, vs. Coppin St. (11/17/21) Career 22, vs. App State (12/4/21)

FIELD GOALS MADE

Season 1 (2x), last vs. Duke (12/30/21) Career 4, vs. Wichita State (12/21/19)

FIELD GOALS ATTEMPTED

Season 2 (2x), last vs. Radford (12/12/21) Career 6, vs. Wichita State (12/21/19)

3-PT. FIELD GOALS MADE

Season 1, vs. Duke (12/30/21) Career 3, vs. Wichita State (12/21/19)

3-PT. FIELD GOALS ATTEMPTED

Season 2, vs. Radford (12/12/21) Career 5, vs. Wichita State (12/21/19)

FREE THROWS MADE

Season 2, vs. Radford (12/12/21) Career 3, vs. Belmont (11/30/19)

FREE THROWS ATTEMPTED

Season 2 (3x), last vs. Radford (12/12/21) Career 4, vs. Belmont (11/30/19)

2021-22 (JUNIOR)

- Returned to the court after missing much of her sophomore season with an injury.
- Connected on a 3-point FG in the win over No.
 15 Duke.

2020-21 (SOPHOMORE)

- Played in the first eight games of the season before an injury sidelined her.
- Averaged 0.9 points, 1.8 rebounds and 1.3 assists.

2019-20 (FRESHMAN)

- Played in 11 games before her season was cut short due to injury.
- Averaged 2.1 points and 1.5 rebounds.

• Scored 11 points on 3-5 shooting beyond the arc in 20 minutes (all season highs) in the win over Wichita State at the Cogui Classic in Puerto Rico.

PERSONAL

- Born on Aug. 22, she is the daughter of Jeff and Shannon Geiman.
- Her brother Brock Geiman plays basketball at Christopher Newport.
- Her mother, Shannon, played basketball for West Virginia University.
- Geiman is majoring in biomedical engineering.

2021-22 GAME-BY-GAME STATS

EOET EE OWINE	DI OAN	IE J	MIG	•														
OPPONENT	DATE	GP	GS	MIN	FG-FGA	PCT	3FG-FGA	PCT	FT-FTA	PCT	OFF	DEF	TOT	Α	T/0	BLK	STL	PTS
Davidson	Nov. 9	Υ	Ν	6:47	0-0	.000	0-0	.000	0-0	.000	0	0	0	0	0	2	1	0
at George Wash	Nov. 11	Υ	Ν	8:03	0-1	.000	0-0	.000	0-0	.000	0	1	1	0	0	0	0	0
at George Mason	Nov. 14	Υ	Ν	8:08	0-0	.000	0-0	.000	0-0	.000	0	0	0	0	0	0	0	0
Coppin State	Nov. 17	Υ	Ν	16:38	1-2	.500	0-1	.000	0-0	.000	2	2	4	1	2	1	0	2
Campbell	Nov. 20	Υ	Ν	8:53	0-1	.000	0-1	.000	1-2	.500	1	2	3	0	0	0	0	1
vs. Missouri St.	Nov. 26	Υ	Ν	3:45	0-1	.000	0-1	.000	0-2	.000	0	1	1	0	0	0	0	0
vs. UT-Martin	Nov. 27	N	N	DNP														
at Wisconsin	Dec. 1	N	N	DNP														
Tennessee	Dec. 5	N	N	DNP														
at Liberty	Dec. 7	Υ	N	2:06	0-0	.000	0-0	.000	0-0	.000	0	0	0	0	0	0	1	0
Radford	Dec. 12	Υ	N	6:10	0-2	.000	0-2	.000	2-2	1.000	0	1	1	3	0	0	0	2
at Florida State*	Dec. 19	N	N	DNP														
Duke*	Dec. 30	Υ	N	9:59	1-1	1.000	1-1	1.000	0-0	.000	0	0	0	1	0	0	1	3
at Wake Forest*	Jan. 2	N	N	DNP														
at North Carolina*	Jan. 9	N	N	4:43	0-0	.000	0-0	.000	.000	0-0	0	0	0	0	0	0	0	0
at Duke*	Jan. 13	N	N	DNP														
Virginia*	Jan. 18	N	N	DNP														
Pitt*	Jan. 20	N	N	DNP														
at NC State*	Jan. 23	N	N	DNP														
at Virginia*	Jan. 27	N	N	DNP														
at Notre Dame*	Feb. 3	N	N	DNP														
Boston College*	Feb. 6	N	N	DNP														
Clemson*	Feb. 8																	
Georgia Tech*	Feb. 10																	
North Carolina*	Feb. 13																	
at Syracuse*	Feb. 17																	
at Louisville*	Feb. 20																	
Miami*	Feb. 24																	
NC State*	Feb. 27																	

PRODUCTION TRACKER

	inis Season	Career
Scored 10+ Points	0	1
Scored 20+ Points	0	0
Scored 30+ Points	0	0
Led Tech in Scoring	0	0
Made 5+ 3FGs	0	0
Led Tech in 3FGM	0	0
Shot over 40% on 3FG	1	4
Had a Double-Double	0	0
Had 5+ Assists	0	0
Had Multiple Steals	0	1



	GP-GS	MIN	AVG	FG-FGA	FG%	3FG-FGA	3FG%	FT-FTA	FT%	OFF-DEF-TOT	AVG	AST	AVG	TO	BLK	STL	PTS	AVG
2019-20	11-0	131	11.9	7-29	.241	6-23	.261	3-4	.750	5-12-17	1.5	6	0.5	10	2	6	23	2.1
2020-21	8-0	115	14.4	3-20	.150	1-17	.059	0-2	.000	5-9-14	1.8	10	1.3	8	1	1	7	0.9
2021-22	10-0	75	7.5	2-8	.250	1-7	.142	3-6	.500	3-7-10	1.2	5	0.2	2	3	3	8	0.8
TOTAL	29-0	326	11.2	12-57	.210	8-47	.170	6-12	.500	13-28-41	1.5	21	0.8	20	6	10	38	1.3

Home 8-1 72- Road 7-4 32- Neutral 1-1 12- In non-conference games 8-3 73- In ACC games 8-3 43- Won opening tip 10-4 62- Lost opening tip 6-2 55- After a win 10-4 80-	32
Neutral 1-1 12- In non-conference games 8-3 73- In ACC games 8-3 43- Won opening tip 10-4 62- Lost opening tip 6-2 55-	
Neutral 1-1 12- In non-conference games 8-3 73- In ACC games 8-3 43- Won opening tip 10-4 62- Lost opening tip 6-2 55-	
In non-conference games8-373-In ACC games8-343-Won opening tip10-462-Lost opening tip6-255-	-10
In ACC games 8-3 43-3 Won opening tip 10-4 62- Lost opening tip 6-2 55-	
Won opening tip 10-4 62- Lost opening tip 6-2 55-	50
Lost opening tip 6-2 55-	23
After a win 10-4 80-	35
After a loss 5-1 31-	
Longest win streak 5 games	15
Longest losing streak 2 games	11
When scoring first 14-3 75-	
Opponent scores first 2-3 41-	_
Leading after 1st quarter 15-2 84-	
Trailing after 1st quarter 1-3 24-	
)-3
Trailing at halftime 1-6 22-	
	-4
Leading after 3rd quarter 15-1 103	
Trailing after 3rd quarter 0-5 12-	
'	5-2
When margin is <5 1-0 13-	
When margin is 6-10 2-3 28-	
	-6
	8-6
When margin is 21+ 8-1 42-	
	3-3
HIGHS AND LOWS 2021-22 VTCAR	EER
FG made 36	44_
FG attempts 69	76
3FG made 15	18
3FG attempts 34	39
FT made 31	31
FT attempts 33	40
Rebounds 55	56
	28
Steals 6	14
Blocks 8	10
	28
	<u> 37</u>
	27
	2, 60
Fewest points scored in a half 17	9
	05
	27
•	<u>27</u> 07
- Library Control of the Control of	_
	32
· · · · · · · · · · · · · · · · · · ·	39
Lowest scoring quarter 5	2
Opp highest scoring quarter 22	32
Opp lowest scoring quarter 4	4



STARTING LINEUPS

W/L

6-3 Amoore, Sheppard, C. King, Baines, Kitley
4-1 Amoore, Sheppard, C. King, Lytle, Kitley
1-0 Amoore, Traylor, Sheppard, Lytle, Kitley
5-2 Amoore, Traylor, Sheppard, C. King, Kitley

Margin of Victory/Defeat

	1-5	6-10	11-15	16-20	20+
Wins	1	2	2	3	6
Losses	-	3	1	1	1

Most First Half Points

Virginia Tech 46 (3x last vs. Pitt 1/20/22)
Opponents 36 (vs. Missouri State 11/26/21)

Fewest First Half Points

 Virginia Tech
 17 (at UNC 1/9/22)

 Opponents
 12 (vs. Coppin St. 11/17/21)

Largest Halftime Lead

Virginia Tech 30 (vs. Coppin State 11/17/21)
Opponents 18 (at UNC 1/9/22)

Most Second Half Points

Virginia Tech 49 (vs. Radford 12/12/21) Opponents 40 (vs. Missouri State 11/26/21)

Fewest Second Half Points

Virginia Tech 21 (at Liberty 12/721) Opponents 11 (vs. Radford 12/12/21)

Largest Margin of Victory

Virginia Tech 53 (vs. Coppin State 11/17/21)
Opponents 25 (at UNC 1/9/22)

MISCELLANEOUS

Scored VT's 1st Points Amoore (3x)	Lead VT in scoring Amoore (2x)	Lead VT in rebounds Baines (5x)	Lead VT in assists Amoore (17x)
Baines (3x)	Baines (1x)	C. King (1x)	Baines (1x)
C. King (2x)	Kitley (13x)	Kitley (16x)	Kitley (2x)
Kitley (8x)	Sheppard (5x)	Sheppard (1x)	Sheppard (6x)
Lytle (1x)	Traylor (2x)		Traylor (2x)
Sheppard (2x)		10+ Rebounds	Gregg (1x)
Traylor (3x)	10+ Points	Baines (5x)	
	Amoore (11x)	Kitley (13x)	5+ Assists
	Baines (2x)		Amoore (8x)
First Off VT Bench	C. King (4x)	15+ Rebounds	Sheppard (1x)
Baines (8x)	Kitley (16x)	Baines (1x)	
Geiman (1x)	Lytle (1x)	Kitley (2x)	10+ Assists
Gregg (4x)	Sheppard (14x)		-
Lytle (7x)	Traylor (13x)	20+ Rebounds	
Traylor (10x)		-	Lead VT in steals
	20+ Points		Amoore (10x)
Double-Doubles	Amoore (2x)	Lead VT in blocks	Baines (3x)
Kitley (11x)	Kitley (10x)	Baines (3x)	Geiman (1x)
Baines (2x)	Sheppard (3x)	Kitley (18x)	Gregg (1x)
			C. King (4x)
	30+ Points	5+ Blocks	Kitley (5x)
	Kitley (2x)	Kitley (4x)	Sheppard (9x)
	Sheppard (1x)		Traylor (4x)

2021-22 VIRGINIA TECH SINGLE GAME SUPERLATIVES BY CATEGORY

	TOTAL	PLAYER	GAME
POINTS	34	Elizabeth Kitley	at George Washington (11/11/21)
REBOUNDS	13	Elizabeth Kitley	vs. Coppin State (11/17/21)
ASSISTS	9	Georgia Amoore	at George Mason (11/14/21)
BLOCKS	6	Elizabeth Kitley	vs. Davidson (11/9/21)
STEALS	4	Cayla King	vs. Boston College (2/6/22)
FG MADE	17	Elizabeth Kitley	at George Washington (11/11/21)
FG ATTEMPTS	21	Elizabeth Kitley/Aisha Sheppard	at George Washington (11/11/21) vs. Tennessee (12/5/21)
3FG MADE	7	Aisha Sheppard (2x)	vs. Davidson (11/9/21) vs. Tennessee (12/5/21)
3FG ATTEMPTS	17	Aisha Sheppard	vs. Tennessee (12/5/21)
FT MADE	11	Elizabeth Kitley	vs. Boston College (2/6/22)
FT ATTEMPTS	12	Elizabeth Kitley	vs. Boston College (2/6/22)
MINUTES	40:00	Aisha Sheppard Elizabeth Kitley	vs. UT-Martin (11/27/21) vs. Tennessee (12/5/21)

TV/RADIO ROSTER



ATSHA SHEPPARD GR. • G • 5-10 ALEXANDRIA, VA ST. JOHN'S



CHLOE BROOKS

R-JR. • G • 5-10

HARRISONBURG, VA

SPOTSWOOD



GEORGIA AMOORE \$0. • G • 5-4 VICTORIA, BALLARAT, AUSTRALIA BALLARAT RUSH



D'ASTA GREGG

SR. • F • 6-2

FLORENCE, S.C.

WILSON (GA TECH/GULF COAST STATE)



AZANA BAINES

JR. • G • 6-1

BLACKWOOD, N.J.

GLOUCESTER CATHOLIC



SHAMARLA KING

R-FR. • G • 6-0

HARTFORD, CT.

THE WATKINSON SCHOOL



CAYLA KING
JR. • G • 5-11
GREENSBORO, N.C.
NORTHWEST GUILFORD



KAYANA TRAYLOR SR. • G • 5-9 MARTINSVILLE, IND. MARTINSVILLE (PURDUE)



EMILY LYTLE

GR. • G/F • 6-1

MEMPHIS, TENN.

EVANGELICAL CHRISTIAN (LIBERTY)



ROCHELLE NORRIS

R-SO. • C • 6-5

STAFFORD, VA.

NEW HOPE ACADEMY



JR. • C • 6-6 GREENSBORO, N.C. NORTHWEST GUILFORD



TAYLOR GEIMAN
JR.•G/F•6-0
HANOVER, PA
SOUTH WESTERN



KENNY BROOKS
HEAD COACH
6TH SEASON



SHAWN POPPTE ASSOCIATE HEAD COACH 6TH SEASON



ASSISTANT COACH
2ND SEASON



CAMILLE COLLIER
ASSISTANT COACH
1ST SEASON



DAVIDSON 57 NO. 24 VIRGINIA TECH 76

GAME ONE

CASSELL COLISEUM • BLACKSBURG, VA • NOV. 9, 2021 • ATTENDANCE: 1,487

BLACKSBURG – The Virginia Tech women's basketball team shot 50% from beyond the arc on the way to a 76-57 win against the Davidson Wildcats at home Tuesday.

The Hokies (1-0) had three players score in double figures, led by Aisha Sheppard, who had 25 points and four assists. Kayana Traylor added 18 points and two steals from the bench and Georgia Amoore helped out with 10 points and six assists.

Virginia Tech shared the ball well in Tuesday's game, racking up 15 assists on 29 made field goals. Individually, Amoore led the way for the Hokies with six assists.

The Virginia Tech defense held Davidson shooters to only 31.7 percent from the field.

How It Happened

After jumping out to a 4-2 advantage, Virginia Tech went on a 13-0 run with 6:16 left in the first quarter, culminating in a bucket from Traylor, to increase its lead to 17-2. The Hokies then added one point to that lead by the end of the period and entered the quarter break with a 21-5 advantage. Virginia Tech relied on its three-point shooting in the period, knocking down four shots to account for 12 of its 21 points.

Virginia Tech kept its first quarter lead intact before going on a 6-0 run starting at the 3:24 mark in the second period, highlighted by a bucket from Traylor, to increase its lead to 41-20. The Hokies proceeded to tack on three points to that lead and enjoyed a 46-22 advantage heading into halftime. Virginia Tech was strong from deep in the period, knocking down five three-point shots to account for 15 of its 25 points.

Virginia Tech continued to preserve its halftime lead before going on a 5-0 run, punctuated by a basket from Amoore, to expand its lead further to 65-44 with three seconds to go in the third, a score which remained until the end of the third quarter. Virginia Tech knocked down five three-pointers in the quarter to score 15 of its 19 total points.

Virginia Tech kept its lead intact before going on a 7-0 run, finished off by Azana Baines' jumper, to grow the lead to 72-48 with 5:47 to go in the contest. The Wildcats narrowed the margin somewhat before the game was over, but the Hokies still cruised the rest of the way for the 76-57 win. Virginia Tech took advantage of its opportunities in the post, scoring six of its 11 points in the paint.

Game Notes

- $\ensuremath{^{\text{"}}}$ The Hokies made half of their attempts from three point range, knocking down 15 of 30 shots.
- » The Hokies held the Wildcats to only 31.7 percent shooting from the field.
- » The Hokies never trailed after taking a 21-5 first quarter lead.
- » Virginia Tech recorded 15 total assists in the game.
- » Aisha Sheppard was lethal from behind the three point line, knocking down seven treys.
- » The Virginia Tech defense forced 17 turnovers.
- » The Hokies were active in affecting shots on the defensive end, tallying eight blocks as a team.
- » Aisha Sheppard led the Hokies with a game-high 25 points.
- » Virginia Tech got a team-high 10 rebounds from Elizabeth Kitley.



NO. 24 VIRGINIA TECH 75 GEORGE WASHINGTON 38

SMITH CENTER • WASHINGTON, DC • NOV. 11, 2021 • ATTENDANCE: 366

WASHINGTON, DC --Elizabeth Kitley totaled 34 points to help lead the Virginia Tech women's basketball team over the George Washington Colonials 75-38 on the road Thursday.

The Hokies (2-0) had three players score in double figures, led by Kitley, who had 34 points, nine rebounds and two blocks. Kayana Traylor added 11 points from the bench and Aisha Sheppard chipped in as well with 10 points, six assists and three steals.

Virginia Tech out-rebounded George Washington 39-26 in Thursday's game, paced by Kitley's nine boards.

Virginia Tech's defense held George Washington to only 10 percent shooting from beyond the arc and 31.5 percent from the field. The Colonials did not have much luck cleaning up their misses on the offensive glass either, as they finished with six offensive rebounds and managed four second chance points while Virginia Tech cleared 32 defensive rebounds.

How It Happened

Virginia Tech started off strong, putting together a 19-14 lead heading into the second quarter.

Virginia Tech built that first quarter lead to 26-20 before going on a 9-0 run starting at the 2:58 mark in the second period, highlighted by a bucket from Kitley, to increase its lead to 35-20. The Colonials cut into that lead, but the Hokies still enjoyed a 35-23 advantage heading into halftime. Virginia Tech dominated in the paint, scoring eight of its 16 points close to the basket.

Virginia Tech continued to preserve its halftime lead before going on a 12-0 run, punctuated by a basket from Kitley, to expand its lead further to 53-30 with 2:10 to go in the third. Before the third period was over, the Hokies added six points to that lead and entered the fourth quarter with a 61-32 edge. Virginia Tech knocked down four three-pointers in the quarter to score 12 of its 26 total points.

Virginia Tech kept widening that lead, expanding it to 66-35 before going on a 5-0 run, finished off by Kitley's jumper, to grow the lead to 71-35 with 6:22 to go in the contest. The Hokies kept expanding the margin and coasted the rest of the way for the 75-38 win. Virginia Tech fired away from deep in the quarter, knocking down two shots to account for six of its 14 points.

- » Virginia Tech found success from three point land, knocking down nine treys in the game.
- » The Hokies held the Colonials to only 31.5 percent shooting from the field.
- » The Hokies never trailed after taking a 19-14 first quarter lead.
- » Virginia Tech tallied 21 total assists in the game.
- » Elizabeth Kitley and Kayana Traylor carried the load for the Hokies, accounting for 60 percent their points
- » Virginia Tech had a stellar day defensively, holding George Washington to 10 percent from beyond the arc on 10 attempts.
- » Virginia Tech had a 39-26 edge on the boards in the win.
- » The Virginia Tech defense forced 16 turnovers.
- » Elizabeth Kitley led the Hokies with a game-high 34 points.
- » Virginia Tech got a game-high nine rebounds from Elizabeth Kitley.



NO. 24 VIRGINIA TECH 81 GEORGE MASON 52

EAGLE BANK ARENA - FAIRFAX, VA - NOV. 14, 2021 - ATTENDANCE: 1,239

FAIRFAX, VA --Elizabeth Kitley secured a double-double with 23 points and 10 rebounds to help the Virginia Tech women's basketball team knock off the George Mason Patriots 81-52 on the road Sunday.

In addition to Kitley's impressive showing, the Hokies (3-0) were led by Aisha Sheppard, who had 16 points, seven rebounds and four assists, and by Cayla King, who added 15 points and two steals.

Virginia Tech grabbed 46 rebounds in Sunday's game compared to George Mason's 28, led by Kitley's 10 boards. The Hokies also cleaned up the offensive glass, turning 13 rebounds into eight second chance points.

Virginia Tech forced 16 George Mason turnovers while committing 14 themselves in Sunday's game. The Hokies turned those takeaways into 26 points on the other end of the floor. King's two steals led the way for Virginia Tech.

How It Happened

After jumping out to an 11-10 advantage, Virginia Tech went on a 10-0 run with 4:09 left in the first quarter, culminating in a bucket from Azana Baines, to increase its lead to 21-10. The Hokies then lost some of that lead, but still entered the quarter break with a 21-13 advantage. Virginia Tech relied on its three-point shooting in the period, knocking down five shots to account for 15 of its 21 points.

Virginia Tech kept its first quarter lead intact before going on a 15-0 run starting at the 5:27 mark in the second period, highlighted by a bucket from Kitley, to increase its lead to 39-21, a score that would hold until halftime. Virginia Tech was strong from deep in the period, knocking down four three-point shots to account for 12 of its 18 points.

Virginia Tech continued to preserve its halftime lead before going on a 7-0 run, punctuated by a basket from Kitley, to expand its lead further to 53-30 with 2:03 to go in the third. Before the third period was over, the Hokies added two points to that lead and entered the fourth quarter with a 58-33 edge. Virginia Tech played well near the basket, scoring 12 of its 19 points in the paint.

Virginia Tech kept its lead intact before going on a 9-0 run to grow the lead to 77-47 with 3:37 to go in the contest. The Patriots narrowed the margin somewhat before the game was over, but the Hokies still cruised the rest of the way for the 81-52 win. Virginia Tech took advantage of its opportunities in the post, scoring 14 of its 23 points in the paint.

Game Notes

- » Elizabeth Kitley notched an impressive double-double for the Hokies with 23 points and 10 rebounds.
- » The Hokies shot well from three point range, knocking down 13 of 29 long range attempts.
- » The Hokies held the Patriots to only 30.8 percent shooting from the field.
- » The Hokies never trailed after taking a 21-13 first quarter lead.
- $\ensuremath{\text{\tiny{"}}}$ The Hokies shared the ball well, recording an assist on 75 percent of made field goals.
- » Virginia Tech had a 46-28 edge on the boards in the win.
- » The Virginia Tech defense forced 16 turnovers.
- » Virginia Tech cleaned up on the offensive glass, collecting 13 offensive boards in the game.
- » Elizabeth Kitley led the Hokies with a game-high 23 points.
- » Virginia Tech got a game-high 10 rebounds from Elizabeth Kitley.
- » Georgia Amoore's nine assists are a career-high.



CASSELL COLISEUM • BLACKSBURG, VA • NOV. 17, 2021 • ATTENDANCE: 1,202

BLACKSBURG, VA --Virginia Tech held Coppin State to only 19.6 percent shooting from the field and the Hokies defeated the Lady Eagles 85-32 at home Wednesday.

The Hokies (4-0) had four players score in double figures, led by Aisha Sheppard, who had 17 points and six rebounds. Kayana Traylor tacked on 15 points off of the bench and Elizabeth Kitley helped out with a double-double with 13 points and 13 rebounds.

The Virginia Tech offense was strong from beyond the arc, knocking down 13 threes on 34 attempts. Sheppard hit four treys for the Hokies in the contest.

Virginia Tech's defense held Coppin State to only 13.3 percent shooting from beyond the arc and 19.6 percent from the field. The Lady Eagles did not have much luck cleaning up their misses on the offensive glass either, as they finished with eight offensive rebounds and managed seven second chance points while Virginia Tech cleared 38 defensive rebounds.

How It Happened

After jumping out to a 4-2 advantage, Virginia Tech went on an 18-0 run with 8:53 left in the first quarter, culminating in a three from Traylor, to increase its lead to 22-2. The Hokies then added two points to that lead by the end of the period and entered the quarter break with a 26-4 advantage. Virginia Tech relied on its three-point shooting in the period, knocking down four shots to account for 12 of its 26 points.

Virginia Tech kept its first quarter lead intact before going on a 6-0 run starting at the 9:10 mark in the second period, highlighted by a bucket from Kitley, to increase its lead to 32-6. The Hokies proceeded to tack on four points to that lead and enjoyed a 42-12 advantage heading into halftime. Virginia Tech dominated in the paint, scoring eight of its 16 points close to the basket.

Virginia Tech wasted no time building on its lead, going on an 8-0 run, punctuated by a three from Sheppard, to expand its lead further to 50-12 with 8:23 to go in the third. Before the third period was over, the Hokies added nine points to that lead and entered the fourth quarter with a 70-23 edge. Virginia Tech knocked down five three-pointers in the quarter to score 15 of its 28 total points.

Virginia Tech kept its lead intact before going on a 13-0 run, finished off by Taylor Geiman's jumper, to grow the lead to 85-32 with two seconds to go in the contest, a score which would hold for the rest of the game. Virginia Tech fired away from deep in the quarter, knocking down two shots to account for six of its 15 points.

- » Elizabeth Kitley notched a double-double for the Hokies with 13 points and 13 rebounds.
- » Virginia Tech lit it up from three point land, knocking down 13 treys in the game.
- » The Hokies put together a stellar defensive performance, holding the Lady Eagles to only 19.6 percent shooting from the field.
- » The Hokies never trailed after taking a 26-4 first quarter lead.
- » Virginia Tech recorded 18 total assists in the game.
- $\,^{\rm a}$ Virginia Tech had a stellar day defensively, holding Coppin State to 13 percent from beyond the arc on 15 attempts.
- » The Virginia Tech bench came alive by scoring 26 points to its scoring output.
- » Virginia Tech had a 55-30 edge on the boards in the win.
- » The Virginia Tech defense forced 14 turnovers.
- » The Hokies were active in affecting shots on the defensive end, recording seven blocks as a team.
- » Virginia Tech cleaned up on the offensive glass, collecting 17 offensive boards in the game.
- » Aisha Sheppard led the Hokies with a game-high 17 points.
- » Virginia Tech got a game-high 13 rebounds from Elizabeth Kitley.



CAMPBELL 39 NO. 25 VIRGINIA TECH 84

CASSELL COLISEUM • BLACKSBURG, VA • NOV. 20, 2021 • ATTENDANCE: 1,263

BLACKSBURG, VA --The Virginia Tech women's basketball team shot 55 percent from threepoint range on the way to an 84-39 win over the Campbell Camels at home Saturday.

The Hokies (5-0) had three players score in double figures, led by Elizabeth Kitley, who had 28 points, seven rebounds and two blocks. Aisha Sheppard added 16 points and four assists and Georgia Amoore chipped in as well with 14 points, four assists and two steals.

Virginia Tech out-rebounded Campbell 47-20 in Saturday's game, led by nine boards from Cayla King, a career-high. The Hokies also collected 13 offensive rebounds and scored 11 second chance points.

Virginia Tech's defense held Campbell to only 25.5 percent shooting from the field. The Lady Camels did not have much luck cleaning up their misses on the offensive glass either, as they finished with four offensive rebounds and managed three second chance points while Virginia Tech cleared 34 defensive rebounds.

How It Happened

After jumping out to a 7-6 advantage, Virginia Tech went on a 10-0 run with 6:57 left in the first quarter, culminating in a bucket from Kitley, to increase its lead to 17-6. The Hokies then added two points to that lead by the end of the period and entered the quarter break with a 26-13 advantage. Virginia Tech relied on its three-point shooting in the period, knocking down five shots to account for 15 of its 26 points.

Virginia Tech kept its first quarter lead intact before going on a 12-0 run starting at the 9:12 mark in the second period, highlighted by a bucket from Kitley, to increase its lead to 38-13. The Lady Camels cut into that lead, but the Hokies still enjoyed a 44-21 advantage heading into halftime. Virginia Tech dominated in the paint, scoring 10 of its 18 points close to the hasket

Following intermission, Virginia Tech continued to expand its advantage, pushing it to 51-27 before going on a 10-0 run, punctuated by a three from King, to expand its lead further to 61-27 with 3:10 to go in the third. Before the conclusion of the third period, the Lady Camels had cut into that lead somewhat, but the Hokies still entered the fourth quarter with a 61-34 edge. Virginia Tech knocked down three three-pointers in the quarter to score nine of its 17 total points.

Virginia Tech kept its lead intact before going on a 12-0 run to grow the lead to 75-37 with 5:21 to go in the contest. The Hokies kept expanding the margin and coasted the rest of the way for the 84-39 win. Virginia Tech took advantage of its opportunities in the post, scoring 12 of its 23 points in the paint.

Game Notes

- $\mbox{\sc "}$ The Hokies made over half of their attempts from three point range, knocking down 11 of 20 shots.
- » The Hokies held the Lady Camels to only 25.5 percent shooting from the field.
- » The Hokies never trailed after taking a 26-13 first quarter lead.
- » Virginia Tech tallied 19 total assists in the game.
- » Virginia Tech had a 47-20 edge on the boards in the win.
- » Virginia Tech cleaned up on the offensive glass, collecting 13 offensive boards in the game.
- » Elizabeth Kitley led the Hokies with a game-high 28 points.
- » Virginia Tech got a game-high nine rebounds from Cayla King.



COLISEO ROBERTO CLEMENTE - SAN JUAN, PUERTO RICO - NOV. 26, 2021

San Juan, Puerto Rico --Elizabeth Kitley scored 21 points, but the Virginia Tech women's basketball team fell to the Missouri State Lady Bears 76-68 at Friday.

Kitley added nine rebounds to her 21 point game to lead the Hokies (5-1). Kayana Traylor helped out with 12 points and Azana Baines chipped in with six points and seven rebounds coming off the bench.

Baines pulled down five offensive rebounds to pace an offense that racked up second chance opportunities for Virginia Tech, grabbing 13 boards and turning them into 16 second chance points.

Virginia Tech forced 18 Missouri State turnovers. The Hokies turned those takeaways into 10 points on the offensive end of the floor. Kitley's two steals were a team high.

How It Happened

Virginia Tech struggled out of the gate, falling behind 23-9 at the end of the first quarter.

Virginia Tech kept the Lady Bears from increasing their lead before going on a 9-0 run, highlighted by a bucket from Baines, to narrow its deficit to 28-23. Missouri State responded and expanded its lead, leaving the Hokies trailing 36-26 heading into halftime.

Missouri State continued to increase its lead after halftime, building a 52-35 advantage before Virginia Tech went on a 5-0 run, punctuated by a three from Traylor, to trim its deficit to 52-40 with 53 seconds to go in the third. Missouri State countered and stretched its lead to 54-40 heading into the fourth. Virginia Tech knocked down two three-pointers in the quarter to score six of its 14 total points.

Virginia Tech kept the Lady Bears from increasing their lead before going on a 6-0 run, finished off by Baines' layup, to shrink the deficit to 56-48 with 4:42 to go in the contest. The Hokies were unable to cut further into the deficit by the end of the game, losing 76-68. Virginia Tech took advantage of its opportunities in the post, scoring 14 of its 28 points in the paint.

- » Virginia Tech knocked down eight treys in the game, a season low.
- » Virginia Tech recorded 15 total assists in the game.
- » The Virginia Tech defense forced 18 turnovers.
- » Virginia Tech cleaned up on the offensive glass, collecting 13 offensive boards in the game.
- » Elizabeth Kitley led the Hokies with 21 points.
- » Virginia Tech got a team-high 9 rebounds from Elizabeth Kitley.



COLISEO ROBERTO CLEMENTE - SAN JUAN. PUERTO RICO - NOV. 27, 2021

San Juan, Puerto Rico --The Virginia Tech women's basketball team broke open a 42-42 tie to end the third quarter and beat the UT Martin Skyhawks 54-49, aided by a standout defensive performance at Saturday.

The Hokies (6-1) had two players score in double figures, led by Elizabeth Kitley, who notched a double-double with 19 points and 14 rebounds. Kayana Traylor tacked on 11 points and D'asia Gregg added seven points and two blocks.

Led by Kitley's seven offensive rebounds, Virginia Tech did a great job crashing the offensive glass, pulling down 10 boards that resulted in 15 second chance points.

The Virginia Tech defense held UT Martin shooters to just 36 percent from the field. The Skyhawks did not get many second opportunities on the offensive end, as they grabbed only eight offensive rebounds and scored eight second chance points while Virginia Tech pulled down 26 defensive rebounds.

How It Happened

After jumping out to a 3-1 advantage, Virginia Tech went on a 5-0 run with 8:40 left in the first quarter, culminating in a bucket from Traylor, to increase its lead to 8-1. The Hokies then lost some of that lead, but still entered the quarter break with a 16-11 advantage. Virginia Tech did most of its first quarter damage in the paint, scoring eight of its 16 points close to the basket.

The Hokies used the second period to increase their lead and entered halftime with a 30-24 edge. Virginia Tech dominated in the paint, scoring eight of its 14 points close to the basket.

The Hokies had lost that lead by the end of the third quarter and entered the fourth frame with the score tied 42-42. Virginia Tech knocked down two three-pointers in the quarter to score six of its 12 total points.

Virginia Tech kept it close before going on a 6-0 run, finished off by Georgia Amoore's jumper, to seize a 50-44 lead with 3:18 to go in the contest. The Skyhawks narrowed the margin somewhat before the game was over, but the Hokies still held on for the 54-49 win. Virginia Tech took advantage of its opportunities in the post, scoring 10 of its 12 points in the paint.

Game Notes

- » Elizabeth Kitley notched a double-double for the Hokies with 19 points and 14 rebounds.
- » The Hokies held the Skyhawks to only 36 percent shooting from the field.
- » The Hokies never trailed after taking a 16-11 first quarter lead.
- » Virginia Tech had a 36-29 edge on the boards in the win.
- » The Hokies were active in affecting shots on the defensive end, recording seven blocks as a team.
- » Virginia Tech cleaned up on the offensive glass, collecting 10 offensive boards in the game.
- » Elizabeth Kitley led the Hokies with 19 points.
- » Virginia Tech got a game-high 14 rebounds from Elizabeth Kitley.



KOHL CENTER • MADISON, WISC. • DEC. 1, 2021 • ATTENDANCE: 2,096

MADISON, WI --The Virginia Tech women's basketball team got a 29-point showing from the bench on the way to a 70-60 victory over the Wisconsin Badgers on the road Wednesday.

The Hokies (7-1) had four players score in double figures, led by Azana Baines, who notched a double-double with 19 points and 10 rebounds. Elizabeth Kitley tacked on 13 points and Kayana Traylor helped out with 10 points off the bench.

Virginia Tech forced 14 Wisconsin turnovers while committing 13 themselves in Wednesday's game. The Hokies turned those takeaways into 13 points on the offensive end of the floor. Baines' one steal led the way for Virginia Tech.

How It Happened

After playing to a 3-3 tie early in the game, Virginia Tech went on an 8-0 run with 8:42 left in the first quarter, culminating in a three from Aisha Sheppard, to take an 11-3 lead. The Hokies then added two points to that lead by the end of the period and entered the quarter break with a 27-17 advantage. Virginia Tech relied on its three-point shooting in the period, knocking down six shots to account for 18 of its 27 points.

Virginia Tech kept its first quarter lead intact before going on an 8-0 run starting at the 6:26 mark in the second period to increase its lead to 37-23. The Hokies kept that lead for the remainder of the period and enjoyed a 41-27 advantage heading into halftime. Virginia Tech forced three Wisconsin turnovers in the period and turned them into four points.

Virginia Tech continued to preserve its halftime lead before going on a 5-0 run, punctuated by a basket from Kitley, to expand its lead further to 57-43 with 1:21 to go in the third. Before the conclusion of the third period, the Badgers had cut into that lead somewhat, but the Hokies still entered the fourth quarter with a 57-45 edge. Virginia Tech played well near the basket, scoring 14 of its 16 points in the paint.

Virginia Tech kept its lead intact before going on a 5-0 run, finished off by Cayla King's three, to grow the lead to 62-47 with 5:44 to go in the contest. The Badgers narrowed the margin somewhat before the game was over, but the Hokies still cruised the rest of the way for the 70-60 win. Virginia Tech took advantage of its opportunities in the post, scoring eight of its 13 points in the paint.

- » Azana Baines notched a double-double for the Hokies with 19 points and 10 rebounds.
- » The Hokies never trailed after taking a 27-17 first quarter lead.
- » The Virginia Tech bench made an impact by adding 29 points to its scoring output.
- » Azana Baines and Kayana Traylor came off the bench to score 19 and 10 points, respectively.
- » The Virginia Tech defense forced 14 turnovers.
- » Azana Baines led the Hokies with a game-high 19 points.
- » Virginia Tech got a game-high 10 rebounds from Azana Baines.

NO. 11 TENNESSEE 58 VIRGINIA TECH 64

GAME NINE

CASSELL COLISEUM • BLACKSBURG, VA • DEC. 5, 2021 • ATTENDANCE: 2,631

BLACKSBURG, VA --Aisha Sheppard collected 30 points, but the Virginia Tech women's basketball team fell to the No. 11 Tennessee Lady Volunteers 64-58 at home Sunday.

The Hokies (7-2) had two players score in double figures, led by Sheppard, who had 30 points and two steals. Georgia Amoore tacked on 12 points and Elizabeth Kitley added four points, nine rebounds, two steals and three blocks.

The Virginia Tech offense was strong from deep, pouring in 12 threes on 29 attempts. Sheppard hit seven treys for the Hokies in the contest.

The Virginia Tech defense was a problem in Sunday's game, forcing 17 Tennessee turnovers while committing 14. Those takeaways turned into 20 points on the offensive end of the floor. Kitley's two steals led the way individually for the Hokies.

How It Happened

After falling behind 9-6, Virginia Tech went on a 10-0 run with 3:26 left in the first quarter, culminating in a three from Sheppard, to take a 16-9 lead. The Hokies then lost some of that lead, but still entered the quarter break with a 16-12 advantage. Virginia Tech relied on its three-point shooting in the period, knocking down four shots to account for 12 of its 16 points.

The Hokies could not maintain their lead in the second quarter and entered halftime trailing 27-25.

Tennessee continued to increase its lead after halftime, building a 29-25 advantage before Virginia Tech went on a 7-0 run, punctuated by a basket from Azana Baines, to grab a 32-29 lead with 7:10 to go in the third. The Hokies held onto that lead for the rest of the frame and entered the fourth quarter with a 42-39 edge. Virginia Tech knocked down three three-pointers in the quarter to score nine of its 17 total points.

Virginia Tech kept its lead intact before going on a 6-0 run, finished off by Sheppard's three, to grow the lead to 55-48 with 6:01 to go in the contest. Tennessee then asserted control, outscoring the Hokies 16-3 the rest of the way to hand Virginia Tech the 64-58 loss. Virginia Tech fired away from deep in the quarter, knocking down four shots to account for 12 of its 16 points.

Game Notes

- » The Hokies shot well from three point range, knocking down 12 of 29 from beyond the arc.
- » Aisha Sheppard, Georgia Amoore, and Cayla King combined to account for 84 percent of the Hokies points.
- » Aisha Sheppard was deadly from beyond the arc, knocking down seven treys.
- » The Virginia Tech defense forced 17 turnovers.
- » The Hok ies were active in affecting shots on the defensive end, recording five blocks as a team.
- » Aisha Sheppard led the Hokies with a game-high 30 points.
- » Virginia Tech got a team-high nine rebounds from Elizabeth Kitley.



LIBERTY ARENA • LYNCHBURG, VA • DEC. 7, 2021 • ATTENDANCE: 1,265

LYNCHBURG, VA --Aisha Sheppard and Emily Lytle combined to score 25 total points but the Hokies fell to the Liberty Lady Flames 59-40 on the road Tuesday.

Sheppard led the Hokies (7-3) with 17 points, nine rebounds and two steals. Elizabeth Kitley tacked on seven points, seven rebounds and two blocks and Lytle helped out with eight points off of the bench.

Kitley pulled down three offensive rebounds to lead an offense that racked up second chance opportunities for Virginia Tech, grabbing 11 boards and turning them into 12 second chance points.

Virginia Tech did a great job disrupting Liberty shots in the contest, coming away with six blocks. Kitley's two rejections led the way individually for the Hokies.

How It Happened

Virginia Tech struggled out of the gate, falling behind 15-6 at the end of the first quarter.

The Hokies continued to lose ground in the second quarter and faced a 30-19 halftime deficit.

Liberty continued to increase its lead after halftime, building a 32-20 advantage before Virginia Tech went on a 5-0 run, punctuated by a basket from Kitley, to trim its deficit to 32-25 with 7:24 to go in the third. Liberty countered and stretched its lead to 43-32 heading into the fourth. Virginia Tech knocked down two three-pointers in the quarter to score six of its 13 total points.

Virginia Tech could not pull any closer in the fourth, losing by a final of 59-40. Virginia Tech took advantage of six Liberty turnovers in the quarter, scoring two points off of those takeaways.

- » The Hokies held the Lady Flames to only 38.2 percent shooting from the field.
- » Aisha Sheppard, Emily Lytle, and Elizabeth Kitley combined to account for 80 percent of the Hokies points.
- » The Virginia Tech defense forced 17 turnovers.
- $\mbox{\ensuremath{\mbox{\tiny "}}}$ The Hōkies were active in affecting shots on the defensive end, recording six blocks as a team.
- » Virginia Tech cleaned up on the offensive glass, collecting 11 offensive boards in the game.
- » Aisha Sheppard led the Hokies with a game-high 17 points.
- » Virginia Tech got a team-high nine rebounds from Aisha Sheppard, a career-high for the graduate student.



RADFORD VIRGINIA TECH

40

GAME 11

CASSELL COLISEUM • BLACKSBURG, VA • DEC. 12, 2021 • ATTENDANCE: 1,489

BLACKSBURG – Elizabeth Kitley and Azana Baines each recorded double-doubles to help lead the Virginia Tech women's basketball team past the Radford Highlanders 89-40 at home Sunday.

The double-doubles by Kitley, who had 22 points and 10 rebounds, and Baines, who had 14 points and 12 rebounds, led the Hokies (8-3) in the contest. Kayana Traylor helped out with 15 points.

Kitley pulled down three offensive rebounds to pace an offense that racked up second chance opportunities for Virginia Tech, grabbing 11 boards and turning them into 13 second chance points.

The Virginia Tech defense was effective at taking away the basketball in Sunday's game, forcing 22 Radford turnovers while committing six. Those takeaways turned into 30 points on the offensive end of the floor. Kitley's one steal led the way individually for the Hokies.

How It Happened

Virginia Tech started out the scoring by going on a 9-0 run, culminating in a bucket from Kitley, to take an early lead with 7:28 left in the first quarter. The Hokies then lost some of that lead, but still entered the quarter break with a 25-19 advantage. Virginia Tech did most of its first quarter damage in the paint, scoring 16 of its 25 points close to the basket.

Virginia Tech kept its first quarter lead intact before going on a 9-0 run starting at the 8:42 mark in the second period, highlighted by a bucket from Traylor, to increase its lead to 34-19. The Highlanders cut into that lead, but the Hokies still enjoyed a 40-29 advantage heading into halftime. Virginia Tech dominated in the paint, scoring 10 of its 15 points close to the basket.

Virginia Tech continued to preserve its halftime lead before going on a 17-0 run, punctuated by a three from Traylor, to expand its lead further to 60-35 with 19 seconds to go in the third, a score which remained until the end of the third quarter. Virginia Tech knocked down three three-pointers in the quarter to score nine of its 20 total points.

Virginia Tech kept widening that lead, expanding it to 72-38 before going on a 10-0 run to grow the lead to 82-38 with 3:18 to go in the contest. The Hokies kept expanding the margin and coasted the rest of the way for the 89-40 win. Virginia Tech took advantage of seven Radford turnovers in the quarter, scoring 12 points off of those takeaways.

Game Notes

- » Kitley hit her first eight shots of the game and registered her 1,000th career point in the
- » Virginia Tech got double-doubles from both Elizabeth Kitley and Azana Baines.
- » Virginia Tech found success from three point land, knocking down eight treys in the game.
- » The Hokies held the Highlanders to only 25.5 percent shooting from the field.
- » The Hokies never trailed after taking a 25-19 first quarter lead.
- » Virginia Tech tallied 17 total assists in the game.
- » The Hokies turned 22 turnovers into 30 points on the offensive end.
- » The Hokies forced 22 Radford turnovers while committing only six on the other end.
- » Virginia Tech had a 39-31 edge on the boards in the win.
- » The Virginia Tech defense forced 22 turnovers.
- » Virginia Tech turned the ball over six times while dishing out 17 assists.
- » Virginia Tech cleaned up on the offensive glass, collecting 11 offensive boards in the game.
- » Elizabeth Kitley led the Hokies with a game-high 22 points.
- » Azana Baines grabbed a game-high 12 rebounds to lead Virginia Tech and Elizabeth Kitley contributed 10.



VIRGINIA TECH FLORIDA STATE

92 75

TUCKER CENTER • TALLAHASSEE, FLA. • DEC. 19, 2021 • ATTENDANCE: 2,155

TALLAHASSEE, FL --Elizabeth Kitley scored 34 points and Georgia Amoore added 20 and the Virginia Tech women's basketball team beat the Florida State Seminoles 92-75 on the road Sunday.

Kitley and Amoore's stellar scoring performances led the Hokies (9-3, 1-0) in the contest. Kitley tacked on 13 rebounds and four blocks and Amoore added eight assists. Aisha Sheppard also helped out with 11 points and three steals.

Virginia Tech shared the ball well in Sunday's game, racking up 20 assists on 31 made field goals. Amoore's eight assists led the Hokies and Kayana Traylor also chipped in with four assists of her own.

How It Happened

After falling behind 15-10, Virginia Tech went on a 5-0 run with 3:13 left in the first quarter, culminating in a three from Amoore, to tie the game at 15. Florida State then pulled ahead, sending the Hokies into the second quarter down 24-20.

Virginia Tech then cut the Seminoles lead to 36-33 before going on a 10-0 run, highlighted by a bucket from Kitley, to take a 43-36 lead. The Hokies proceeded to tack on one point to that lead and enjoyed a 46-38 advantage heading into halftime. Virginia Tech was strong from deep in the period, knocking down four three-point shots to account for 12 of its 26 points.

Following intermission, Virginia Tech continued to expand its advantage, pushing it to 60-49 before going on a 5-0 run, punctuated by a basket from Kitley, to expand its lead further to 65-49 with 1:26 to go in the third. The Hokies held onto that lead for the rest of the frame and entered the fourth quarter with a 68-52 edge. Virginia Tech's bench made the most of its minutes in the period, as non-starters totaled six of the team's 22 third-quarter points.

Virginia Tech kept its lead intact before going on a 7-0 run to grow the lead to 79-58 with 5:29 to go in the contest. The Seminoles narrowed the margin somewhat before the game was over, but the Hokies still cruised the rest of the way for the 92-75 win. Virginia Tech got a boost from its bench in the period, with non-starters scoring eight of its 24 total points.

- » Elizabeth Kitley notched an impressive double-double for the Hokies with 34 points and 13
- » The Hokies shot well from three point range, knocking down 10 of 21 long range attempts.
- » Virginia Tech never trailed in the second half on its way to victory.
- » Virginia Tech tallied 20 total assists in the game.
- » Five Virginia Tech players scored 10 or more points.
- » Virginia Tech had a 33-24 edge on the boards in the win.
- » Virginia Tech turned the ball over nine times while dishing out 20 assists.
- » Elizabeth Kitley had a game-high 34 points and Georgia Amoore added 20.
- » Virginia Tech got a game-high 13 rebounds from Elizabeth Kitley.

55



.

CASSELL COLISEUM • BLACKSBURG, VA • DEC. 30, 2021 • ATTENDANCE: 1,664

BLACKSBURG, VA --Elizabeth Kitley totaled 27 points and Georgia Amoore added 20 and the Virginia Tech women's basketball team knocked off the No. 15 Duke Blue Devils 77-55 at home Thursday.

Kitley and Amoore's stellar scoring performances led the Hokies (10-3, 2-0) in the contest. Kitley tacked on 13 rebounds and three blocks and Amoore added six rebounds and six assists. Aisha Sheppard also helped out with nine points.

Virginia Tech shared the ball well in Thursday's game, racking up 15 assists on 24 made field goals. Amoore's six assists paced the Hokies.

Virginia Tech's defense held Duke to only 30.4 percent shooting from the field, including 16.7 percent from beyond the arc. The Hokies also limited Celeste Taylor to 2-of-12 shooting and seven points in the game.

How It Happened

After jumping out to a 12-11 advantage, Virginia Tech went on a 7-0 run with 1:47 left in the first quarter, culminating in a three from Kayana Traylor, to increase its lead to 19-11. The Hokies then lost some of that lead, but still entered the quarter break with a 19-13 advantage. Virginia Tech capitalized on six Duke turnovers in the period, turning them into eight points on the other end of the floor.

Virginia Tech built that first quarter lead to 23-15 before going on an 11-0 run starting at the 6:28 mark in the second period, highlighted by a three from Amoore, to increase its lead to 34-15. The Blue Devils cut into that lead, but the Hokies still enjoyed a 39-21 advantage heading into halftime. Virginia Tech was strong from deep in the period, knocking down three three-point shots to account for nine of its 20 points.

Virginia Tech continued to preserve its halftime lead before going on an 18-0 run, punctuated by a three from Sheppard, to expand its lead further to 59-28 with 2:22 to go in the third. Before the conclusion of the third period, the Blue Devils had cut into that lead somewhat, but the Hokies still entered the fourth quarter with a 59-31 edge.

Virginia Tech kept its lead intact before going on a 5-0 run, finished off by Sheppard's three, to grow the lead to 73-44 with 3:43 to go in the contest. The Blue Devils narrowed the margin somewhat before the game was over, but the Hokies still cruised the rest of the way for the 77-55 win.

Game Notes

- » Elizabeth Kitley notched an impressive double-double for the Hokies with 27 points and 13 rehounds
- » The Hokies shot well from three point range, knocking down nine of 22 long range attempts.
- » The Hokies held the Blue Devils to only 30.4 percent shooting from the field.
- » The Hokies never trailed after taking a 19-13 first quarter lead.
- » Virginia Tech tallied 15 total assists in the game.
- » Elizabeth Kitley, Georgia Amoore, and Kayana Traylor combined to account for 78 percent of the Hokies points.
- » Virginia Tech had a stellar day defensively, holding Duke to 17 percent from three point land on 18 attempts.
- » Elizabeth Kitley had a game-high 27 points and Georgia Amoore added 20.
- » Virginia Tech got a game-high 13 rebounds from Elizabeth Kitley.



LJVM COLISEUM • WINSTON-SALEM, NC • JAN. 2, 2022 • ATTENDANCE: 776

LJVM COLISEUM --Elizabeth Kitley collected a double-double with 13 points and 18 rebounds to lead the Virginia Tech women's basketball team over the Wake Forest Demon Deacons 66-53 on the road Sunday.

The Hokies, (11-3, 3-0) are 3-0 in ACC play for the first time in program history.

In addition to Kitley's double-double, the Hokies (11-3, 3-0) were led by Aisha Sheppard, who had 15 points and two steals, and by Kayana Traylor, who chipped in with 15 points and two steals.

Virginia Tech out-rebounded Wake Forest 36-35 in Sunday's game, led by Kitley's 18 boards.

Virginia Tech's defense held Wake Forest to only 33.3 percent shooting from the field, including 21.1 percent from beyond the arc. The Hokies also limited Elise Williams to 3-of-12 shooting and seven points in the game.

How It Happened

Virginia Tech started out the scoring by going on a 12-0 run, culminating in a bucket from Sheppard, to take an early lead with 5:03 left in the first quarter. The Hokies then lost some of that lead, but still entered the quarter break with a 19-12 advantage. Virginia Tech relied on its three-point shooting in the period, knocking down three shots to account for nine of its 19 points.

Virginia Tech kept its first quarter lead intact before going on a 7-0 run starting at the 4:00 mark in the second period to increase its lead to 35-23. The Demon Deacons cut into that lead, but the Hokies still enjoyed a 35-26 advantage heading into halftime. Virginia Tech was strong from deep in the period, knocking down three three-point shots to account for nine of its 16 points.

Virginia Tech continued to preserve its halftime lead before going on a 6-0 run, punctuated by a basket from Sheppard, to expand its lead further to 41-28 with 6:36 to go in the third. Before the conclusion of the third period, the Demon Deacons had cut into that lead somewhat, but the Hokies still entered the fourth quarter with a 52-40 edge. Virginia Tech played well near the basket, scoring 10 of its 17 points in the paint.

The Hokies coasted to the win from there, increasing their margin of victory by outscoring the Demon Deacons 14-13 in the fourth quarter. Virginia Tech got up and down the court quickly in the quarter, scoring four fast break points.

- » Aisha Sheppard recorded her 350th career 3-point field goal. She ranks second all-time in the ACC in that category
- » Elizabeth Kitley notched a double-double for the Hokies with 13 points and 18 rebounds.
- » The Hokies held the Demon Deacons to only 33.3 percent shooting from the field.
- » The Hokies never trailed after taking a 19-12 first quarter lead.
- » Virginia Tech had a 36-35 edge on the boards in the win.
- » The Virginia Tech defense forced 15 turnovers.
- » The Hokies were active in affecting shots on the defensive end, recording six blocks as a team.
- » Kayana Traylor and Aisha Sheppard led the Hokies with 15 points each.
- » Virginia Tech got a game-high 18 rebounds from Elizabeth Kitley.



VIRGINIA TECH No. 19 UNC

46

CARMICHAEL ARENA • CHAPELL HILL, NC • JAN. 9, 2022 • ATTENDANCE: 1,547

CHAPEL HILL, NC --Elizabeth Kitley registered a double-double with 14 points and 17 rebounds, but the Virginia Tech women's basketball team fell to the No. 19 North Carolina Tar Heels 71-46 on the road Sunday.

In addition to Kitley's double-double, the Hokies (11-4, 3-1) were led by Cayla King, who totaled eight points, and by Emily Lytle, who added six points coming off the bench.

Led by Kitley's four offensive rebounds, Virginia Tech did a great job crashing the offensive glass, pulling down 11 boards that resulted in four second chance points.

How It Happened

Virginia Tech struggled out of the gate, falling behind 16-10 at the end of the first quarter.

The Hokies continued to lose ground in the second quarter and faced a 35-17 halftime deficit.

North Carolina continued to increase its lead after halftime, building a 53-21 advantage before Virginia Tech went on a 7-0 run, punctuated by a basket from Kitley, to trim its deficit to 53-28 with 33 seconds to go in the third, a score which remained until the end of the third quarter. Virginia Tech took advantage of three North Carolina turnovers in the quarter, scoring six points off takeaways.

North Carolina kept widening its lead in the fourth, constructing a 63-35 advantage before Virginia Tech went on a 6-0 run, finished off by King's three, to shrink the deficit to 63-41 with 3:15 to go in the contest. North Carolina responded and outscored the Hokies the rest of the way, ending the game with a final score of 71-46. Virginia Tech fired away from deep in the quarter, knocking down three shots to account for nine of its 18 points.

Game Notes

- » Elizabeth Kitley notched a double-double for the Hokies with 14 points and 17 rebounds. It was her fifth straight and eight of the season.
- » Virginia Tech lost despite a 39-37 rebounding advantage.
- » Virginia Tech cleaned up on the offensive glass, collecting 11 offensive boards in the game.
- » Elizabeth Kitley led the Hokies with 14 points.
- » Virginia Tech got a game-high 17 rebounds from Elizabeth Kitley.



VIRGINIA TECH NO. 16 DUKE

65

CAMERON INDOOR - DURHAM, NC - JAN. 13, 2022 - ATTENDANCE: 2,209

DURHAM, NC --The Virginia Tech women's basketball team went into halftime trailing Duke 32-25, but fought back from the deficit to beat the Blue Devils 65-54 on the road Thursday.

The Hokies (12-4, 4-1) had three players score in double figures, led by Elizabeth Kitley, who recorded a double-double with 19 points and 12 rebounds. Aisha Sheppard added 13 points and Georgia Amoore helped out with 10 points.

Azana Baines pulled down five offensive rebounds to lead an offense that racked up second chance opportunities for Virginia Tech, grabbing 17 boards and turning them into 13 second chance points.

The Virginia Tech defense caused its share of mistakes in Thursday's game, forcing 14 Duke turnovers while committing nine. Those takeaways turned into seven points on the other end of the floor. Kitley's two steals led the way individually for the Hokies.

How It Happened

Virginia Tech started out the scoring by going on a 7-0 run, culminating in a bucket from Kitley, to take an early lead with 8:12 left in the first quarter. The Hokies then lost some of that lead, but still entered the quarter break with a 14-13 advantage. Virginia Tech relied on its three-point shooting in the period, knocking down two shots to account for six of its 14 points.

The Hokies could not maintain their lead in the second quarter and entered halftime trailing 32-25

After intermission, Virginia Tech cut its deficit to 44-41 before going on a 5-0 run, punctuated by a three from Cayla King, to grab a 46-44 lead with 2:06 to go in the third, a score which remained until the end of the third quarter. Virginia Tech's bench made the most of its minutes in the period, as non-starters totaled seven of the team's 21 third-quarter points.

Virginia Tech kept its lead intact before going on a 9-0 run, finished off by Sheppard's three, to grow the lead to 60-50 with 2:05 to go in the contest. The Hokies kept expanding the margin and coasted the rest of the way for the 65-54 win. Virginia Tech fired away from deep in the quarter, knocking down four shots to account for 12 of its 19 points.

- » Elizabeth Kitley notched a double-double for the Hokies with 19 points and 12 rebounds.
- » Virginia Tech rallied from a seven-point 32-25 halftime deficit to pick up the win.
- » The Hokies held the Blue Devils to only 35.7 percent shooting from the field.
- » The Virginia Tech defense forced 14 turnovers.
- » Virginia Tech cleaned up on the offensive glass, collecting 17 offensive boards in the game.
- » Elizabeth Kitley led the Hokies with a game-high 19 points.
- » Azana Baines nabbed a game-high 16 rebounds to lead Virginia Tech and Elizabeth Kitley contributed 12.
- » Aisha Sheppard moved into third all-time in scoring at Virginia Tech.
- » The win is the Hokies' second against a ranked opponent this season, the first time since 2004-05 that the program has won two ranked games in a season.



CASSELL COLISEUM - BLACKSBURG, VA - JAN. 18, 2022 - ATTENDANCE: 1,518

BLACKSBURG, VA --Elizabeth Kitley notched a double-double with 24 points and 10 rebounds to help the Virginia Tech women's basketball team beat the Virginia Cavaliers 69-52 at home Tuesday as the squad advanced to 5-1 in the ACC for the first time in program history.

In addition to Kitley's impressive performance, the Hokies (13-4, 5-1) were led by Kayana Traylor, who had 17 points, and by Aisha Sheppard, who added 11 points and five assists.

Led by Kitley's three offensive rebounds, Virginia Tech did a great job crashing the offensive glass, pulling down 13 boards that resulted in six second chance points.

Virginia Tech did a great job disrupting Virginia shots in the contest, coming away with seven blocks. Kitley's six rejections led the way individually for the Hokies.

How It Happened

After falling behind 3-0, Virginia Tech went on a 7-0 run with 8:44 left in the first quarter, culminating in a bucket from Kitley, to take a 7-3 lead. The Hokies then lost some of that lead, but still entered the quarter break with a 15-12 advantage. Virginia Tech did most of its first quarter damage in the paint, scoring 10 of its 15 points close to the basket.

Virginia Tech kept its first quarter lead intact before going on an 11-0 run starting at the 5:55 mark in the second period, highlighted by a bucket from Kitley, to increase its lead to 31-19. The Cavaliers cut into that lead, but the Hokies still enjoyed a 31-21 advantage heading into halftime. Virginia Tech forced four Virginia turnovers in the period and turned them into four points.

Virginia Tech continued to preserve its halftime lead before going on a 5-0 run, punctuated by a basket from Kitley, to expand its lead further to 44-33 with 2:36 to go in the third. The Hokies held onto that lead for the rest of the frame and entered the fourth quarter with a 46-35 edge. Virginia Tech played well near the basket, scoring eight of its 15 points in the paint.

Virginia Tech kept widening that lead, expanding it to 64-51 before going on a 5-0 run to grow the lead to 69-51 with 38 seconds to go in the contest. The Cavaliers narrowed the margin somewhat before the game was over, but the Hokies still cruised the rest of the way for the 69-52 win.

The win gives the Hokies a half point in the Commonwealth Clash, presented by Smithfield. The score for the Commonwealth Clash currently is 4.5.-1.5 in favor of Virginia Tech.

Game Notes

- » Elizabeth Kitley notched an impressive double-double for the Hokies with 24 points and 10 rebounds.
- » The Hokies held the Cavaliers to only 36 percent shooting from the field.
- » The Hokies never trailed after taking a 15-12 first quarter lead.
- » The Hokies put on a passing clinic, recording an assist on 74 percent of made field goals.
- $\mbox{\tiny "}$ Elizabeth Kitley, Kayana Traylor, and Aisha Sheppard combined to account for 75 percent of the Hokies points.
- » Virginia Tech had a 36-34 edge on the boards in the win.
- » The Virginia Tech defense forced 16 turnovers.
- » The Hokies were active in affecting shots on the defensive end, tallying seven blocks as a team.
- » Virginia Tech cleaned up on the offensive glass, collecting 13 offensive boards in the game.
- » Elizabeth Kitley led the Hokies with a game-high 24 points.
- » Virginia Tech got a game-high 10 rebounds from Elizabeth Kitley.



CASSELL COLISEUM • BLACKSBURG, VA • JAN. 20, 2022 • ATTENDANCE: 1,472

BLACKSBURG, VA --Elizabeth Kitley hit a dagger shot with 1:22 left in the game to put Virginia Tech up 67-60, and the Hokies secured a 75-65 victory against the Pittsburgh Panthers at home Thursday.

The Hokies (14-4, 6-1) had four players score in double figures, led by Kitley, who had 27 points, seven rebounds and four assists. Georgia Amoore tacked on 14 points and five assists and Kavana Traylor helped out with 12 points and six rebounds.

Virginia Tech utilized fantastic ball movement in Thursday's game, piling up 17 assists on 23 made field goals. Amoore's five assists paced the Hokies.

Virginia Tech's defense held Pittsburgh to only 36.2 percent shooting from the field.

How It Happened

After jumping out to a 13-8 advantage, Virginia Tech went on an 8-0 run with 4:26 left in the first quarter, culminating in a three from Traylor, to increase its lead to 21-8. The Hokies then lost some of that lead, but still entered the quarter break with a 23-15 advantage. Virginia Tech relied on its three-point shooting in the period, knocking down five shots to account for 15 of its 29 points.

Virginia Tech built that first quarter lead to 30-21 before going on a 7-0 run starting at the 5:08 mark in the second period, highlighted by a bucket from D'Asia Gregg, to increase its lead to 37-21. The Hokies proceeded to tack on three points to that lead and enjoyed a 46-27 advantage heading into halftime. Virginia Tech scored five of its 23 total points in the period on second chance opportunities created by pulling down two offensive rebounds.

After intermission, Virginia Tech held on to its advantage and owned a 61-46 lead heading into the fourth quarter.

Virginia Tech kept its lead intact before going on a 6-0 run to grow the lead to 75-65 with 15 seconds to go in the contest, a score which would hold for the rest of the game. Virginia Tech got up and down the court quickly in the quarter, scoring four fast break points.

- » The Hokies held the Panthers to only 36.2 percent shooting from the field.
- » The Hokies never trailed after taking a 23-15 first quarter lead.
- » The Hokies put on a passing clinic, recording an assist on 74 percent of made field goals.
- » Virginia Tech cleaned up on the offensive glass, collecting 11 offensive boards in the game.
- » Elizabeth Kitley led the Hokies with a game-high 27 points.
- » Virginia Tech got a game-high 12 rebounds from Azana Baines.



VIRGINIA TECH NO. 4 NC STATE

45 51

REYNOLDS COLISEUM • RALEIGH, NC • JAN. 23, 2022 • ATTENDANCE: 5,500

RALEIGH, N.C. -- The Virginia Tech women's basketball team held NC State to just 32.4 percent shooting from the field, and a season-low 51 points, but fell 51-45 to the Wolfpack on the road Sunday.

Elizabeth Kitley led the Hokies (14-5, 6-2) with eight points, eight rebounds and three blocks. Georgia Amoore tacked on 13 points, six rebounds and four assists and Cayla King helped out with six points.

How It Happened

After falling behind 10-5, Virginia Tech went on an 8-0 run with 2:51 left in the first quarter, culminating in a three from King, to take a 13-10 lead, a score that would hold for the rest of the period. Virginia Tech relied on its three-point shooting in the period, knocking down three shots to account for nine of its 13 points.

Virginia Tech kept its first quarter lead intact before going on a 5-0 run starting at the 9:19 mark in the second period, highlighted by a three from Amoore, to increase its lead to 18-12. The Wolfpack then came roaring back to take a 26-20 lead heading into halftime.

Virginia Tech's deficit continued to grow after halftime, and the Hokies faced a 38-25 disadvantage heading to the fourth quarter. Virginia Tech knocked down one three-pointer in the quarter to score three of its five total points.

Virginia Tech kept the Wolfpack from increasing their lead before going on an 11-0 run, finished off by Kayana Traylor's layup, to shrink the deficit to 47-45 with 2:11 to go in the contest. NC State responded and outscored the Hokies the rest of the way, ending the game with a final score of 51-45.

Game Notes

- » The Hokies held the Wolfpack to only 32.4 percent shooting from the field.
- » Georgia Amoore led the Hokies with 13 points.
- » Virginia Tech got a team-high eight rebounds from Elizabeth Kitley.



JPJ ARENA • CHARLOTTESVILLE, VA • JAN. 27, 2022 • ATTENDANCE: 1,779

CHARLOTTESVILLE, VA --Georgia Amoore totaled 21 points and Aisha Sheppard added 20 and the Virginia Tech women's basketball team knocked off the Virginia Cavaliers 71-42 on the road Thursday.

Amoore and Sheppard's stellar scoring performances led the Hokies (15-5, 7-2) in the contest. Amoore tacked on two steals and Sheppard added five rebounds and three assists. Elizabeth Kitley also helped out with six points and two blocks.

Led by Emily Lytle's four offensive rebounds, Virginia Tech did a great job crashing the offensive glass, pulling down 14 boards that resulted in nine second chance points.

The Virginia Tech defense was a problem in Thursday's game, forcing 19 Virginia turnovers while committing 10. Those takeaways turned into 23 points on the other end of the floor. Amoore's two steals led the way individually for the Hokies.

How It Happened

After jumping out to an 11-10 advantage, Virginia Tech went on a 9-0 run with 3:56 left in the first quarter, culminating in a bucket from Kayana Traylor, to increase its lead to 20-10, a score that would hold for the rest of the period. Virginia Tech did most of its first quarter damage in the paint, scoring 10 of its 20 points close to the basket.

The Hokies maintained their lead in the game's second frame and entered halftime with a 33-23 edge. Virginia Tech saw non-starters score five of its 13 total points off the bench in the quarter.

Virginia Tech continued to preserve its halftime lead before going on a 14-0 run, punctuated by a three from Amoore, to expand its lead further to 50-29 with 3:57 to go in the third. Before the third period was over, the Hokies added one point to that lead and entered the fourth quarter with a 57-35 edge. Virginia Tech knocked down six three-pointers in the quarter to score 18 of its 24 total points.

Virginia Tech started tacking on points in the fourth almost immediately, going on a 7-0 run to grow the lead to 64-35 with 6:52 to go in the contest. The Hokies held onto that lead for the rest of the game for the 71-42 win. Virginia Tech fired away from deep in the quarter, knocking down two shots to account for six of its 14 points.

Game Notes

- » Virginia Tech found success from beyond the arc, knocking down 11 treys in the game.
- » The Hokies held the Cavaliers to only 34.7 percent shooting from the field.
- » The Hokies never trailed after taking a 20-10 first quarter lead.
- » Virginia Tech had a 38-31 edge on the boards in the win.
- » The Virginia Tech defense forced 19 turnovers.
- » Virginia Tech cleaned up on the offensive glass, collecting 14 offensive boards in the game.
- » Georgia Amoore had a game-high 21 points and Aisha Sheppard added 20.
- » Virginia Tech got a game-high 11 rebounds from Azana Baines.

The win gives the Hokies half a point in the Commonwealth Clash, presented by Smithfield. The score for the Commonwealth Clash currently is 5.0.-1.5 in favor of Virginia Tech.

PURCELL PAVILION • NOTRE DAME, IND • FEB. 3, 2022 • ATTENDANCE: 4,230

NOTRE DAME, IN --The Virginia Tech women's basketball team got a 26-point showing from the bench, but fell 68-55 to the No. 20 Notre Dame Fighting Irish on the road Thursday.

Elizabeth Kitley led the Hokies (15-6, 7-3) with eight points, 12 rebounds and three blocks. Kayana Traylor also added 16 points from the bench and Azana Baines chipped in as well with six points and eight rebounds.

The Virginia Tech defense was effective at taking away the basketball in Thursday's game, forcing 13 Notre Dame turnovers. Those takeaways turned into seven points on the other end of the floor. Traylor's one steal led the way individually for the Hokies.

How It Happened

After falling behind 4-2, Virginia Tech went on a 6-0 run with 8:10 left in the first quarter, culminating in a three from Cayla King, to take an 8-4 lead. Notre Dame then responded to tie things up at 18-18 heading into the second quarter. Virginia Tech relied on its three-point shooting in the period, knocking down four shots to account for 12 of its 18 points.

The Fighting Irish then took control in the second quarter and the Hokies entered haltime behind 34-24.

Virginia Tech's deficit continued to grow after halftime, and the Hokies faced a 48-36 disadvantage heading to the fourth quarter. Virginia Tech knocked down two three-pointers in the quarter to score six of its 12 total points.

Virginia Tech came out of the third quarter break clicking on all cylinders, going on a 5-0 run, finished off by Kitley's jumper, to shrink the deficit to 48-41 with 8:54 to go in the contest. Notre Dame responded and outscored the Hokies the rest of the way, ending the game with a final score of 68-55. Virginia Tech took advantage of its opportunities in the post, scoring 12 of its 19 points in the paint.

Game Notes

- » The Virginia Tech bench made an impact by scoring 26 points to its scoring output.
- » The Virginia Tech defense forced 13 turnovers.
- » Kayana Traylor led the Hokies with 16 points.
- » Virginia Tech got a game-high 12 rebounds from Elizabeth Kitley.



BOSTON COLLEGE VIRGINIA TECH

CASSELL COLISEUM • BLACKSBURG, VA • FEB. 6, 2022 • ATTENDANCE: 1,6490

BLACKSBURG, VA --Elizabeth Kitley secured a double-double with 27 points and 15 rebounds to help the Virginia Tech women's basketball team knock off the Boston College Eagles 85-62 at home Sunday.

In addition to Kitley's strong outing, the Hokies (16-6, 8-3) were led by Georgia Amoore, who had 14 points and four assists, and by Azana Baines, who added nine points and seven rehounds

Virginia Tech pulled down 40 rebounds in Sunday's game compared to Boston College's 30, led by Kitley's 15 boards. The Hokies also cleaned up the offensive glass, turning 10 rebounds into 11 second chance points.

Virginia Tech forced 16 Boston College turnovers while committing 15 themselves in Sunday's game. The Hokies turned those takeaways into 14 points on the other end of the floor. Cayla King led the way individually with four steals.

How It Happened

Virginia Tech started out the scoring by going on a 6-0 run, culminating in a bucket from Kitley, to take an early lead with 7:50 left in the first quarter. The Hokies then lost some of that lead, but still entered the quarter break with an 18-13 advantage. Virginia Tech capitalized on five Boston College turnovers in the period, turning them into seven points on the other end of the floor.

Virginia Tech kept its first quarter lead intact before going on a 7-0 run starting at the 6:49 mark in the second period, highlighted by a three from Aisha Sheppard, to increase its lead to 28-18. The Hokies proceeded to tack on one point to that lead and enjoyed a 37-26 advantage heading into halftime. Virginia Tech was strong from deep in the period, knocking down three three-point shots to account for nine of its 19 points.

Virginia Tech continued to preserve its halftime lead before going on an 8-0 run to expand its lead further to 50-32 with 7:02 to go in the third. Before the conclusion of the third period, the Eagles had cut into that lead somewhat, but the Hokies still entered the fourth quarter with a 63-46 edge. Virginia Tech turned four offensive rebounds into seven second chance points on the way to scoring 26 total points in the quarter.

Virginia Tech kept its lead intact before going on a 10-0 run, finished off by Sheppard's three, to grow the lead to 85-58 with 1:55 to go in the contest. The Eagles narrowed the margin somewhat before the game was over, but the Hokies still cruised the rest of the way for the 85-62 win. Virginia Tech took advantage of its opportunities in the post, scoring 12 of its 22 points in the paint.

- $\rm \sc s$ Elizabeth Kitley notched an impressive double-double for the Hokies with 27 points and 15 rebounds.
- » The Hokies held the Eagles to only 36.1 percent shooting from the field.
- » The Hokies never trailed after taking an 18-13 first quarter lead.
- » Virginia Tech had a 40-30 edge on the boards in the win.
 » The Virginia Tech defense forced 16 turnovers.
- » Virginia Tech cleaned up on the offensive glass, collecting 10 offensive boards in the game.
- » Elizabeth Kitley led the Hokies with a game-high 27 points.
- » Virginia Tech got a game-high 15 rebounds from Elizabeth Kitley.



Official Basketball Box Score -- Game Totals -- Final Statistics Virginia Tech vs Clemson February 25, 2021 6:00 PM Littlejohn Coliseum, Clemson, SC



Virginia Tech 70 · 13-7,8-7 ACC

		Total	, 3-Ptr		, Re	bound	ds ,							
##	Player	FG-FGA	FG-FGA	FT-FTA	Off	Def	Tot	PF	TP	Α	TO	Blk	Stl	Min
22	King,Cayla G	2-9	2-9	0-0	1	3	4	4	6	3	0	0	1	39
33	Kitley, Elizabeth C	11-15	0-0	2-3	2	11	13	2	24	0	4	2	- 1	36
15	Baines, Azana G	2-7	0-3	0-2	4	3	7	5	4	1	2	1	0	30
02	Sheppard, Aisha G	6-14	6-13	9-9	1	6	7	2	27	3	8	0	2	39
05	Amoore, Georgia G	3-9	1-3	2-2	1	3	4	3	9	5	3	0	0	34
10	Green,Da'Ja G	0-0	0-0	0-0	0	0	0	2	0	0	1	0	0	8
11	Gregg,D'asia F	0-3	0-1	0-0	0	3	3	4	0	0	1	0	0	13
00	Ennis,Makayla G	0-0	0-0	0-0	0	1	1	0	0	0	0	0	0	1
	Team				1	2	3							
	Totals	24-57	9-29	13-16	10	32	42	22	70	12	19	3	4	200

FG % 1st Half: 5-15 33.3% 2nd Half: 7-12 58.3% Game: 24-57 42.1% 3FG % 1st Half: 1-5 20.0% 2nd Half: 1-4 25.0% Game: 9-29 31.0% FT % 1st Half: 3-3 100.0% 2nd Half: 2-7 28.6% Game: 13-16 81.3%

Deadball Rebounds 2

Clemson 64 · 10-11,5-11 ACC

	,		Total	3-Ptr		Re	bound	ds ,							
##	Player		FG-FGA	FG-FGA	FT-FTA	Off	Def	Tot	PF	TP	Α	TO	Blk	Stl	Min
24	Hayes,Mikayla	F	0-2	0-1	0-0	1	0	1	2	0	0	0	0	0	9
31	Meertens, Shania	G	0-2	0-0	0-0	0	0	0	0	0	0	1	0	0	6
35	Cherry, Nique	F	5-5	0-0	3-7	2	5	7	2	13	0	0	0	2	20
55	Bennett,Tylar	С	1-1	0-0	1-2	2	4	6	2	3	1	1	1	0	20
00	Washington, Delicia	G	7-16	0-1	3-5	0	4	4	3	17	4	6	1	3	30
12	Hank,Hannah	С	1-5	0-1	0-0	0	2	2	2	2	0	0	0	0	11
01	Thomas, Destiny	G	1-2	1-2	2-2	0	0	0	3	5	0	1	0	1	15
03	Spray,Kendall	G	1-5	1-5	2-2	1	4	5	0	5	2	2	0	1	31
04	Hipp,Weronika	G	0-0	0-0	0-0	0	0	0	0	0	0	0	0	0	3
10	Elliott,Gabby	G	2-14	1-3	0-3	4	2	6	3	5	4	1	0	3	35
05	Robinson, Amari	F	6-12	2-4	0-0	3	2	5	2	14	0	2	1	1	20
	Team					1	1	2							
	Totals		24-64	5-17	11-21	14	24	38	19	64	11	14	3	11	200

FG % 1st Half: 9-16 56.3% 2nd Half: 5-15 33.3% Game: 24-64 37.5% 3FG % 1st Half: 3-7 42.9% 2nd Half: 1-6 16.7% Game: 5-17 29.4% FT % 1st Half: 0-0 0.0% 2nd Half: 2-3 66.7% Game: 11-21 52.4%

Deadball Rebounds 4

Officials: Meadow Overstreet, Edward Sidlasky, Jules Gallien Technical fouls: Virginia Tech-None. Clemson-None.

Attendance: 327

Score by periods	1st	2nd	3rd	4th	Total
Virginia Tech	21	14	13	22	70
Clemson	14	11	17	22	64

Points Hokies Clem Paint T/O 30 21 2nd Fast Chance Break 11 3

Bench 0 21

Last FG - Hokies 4th-02:46, Clem 4th-00:14 Largest lead - Hokies None, Clem None Score tied - 2 times. Lead changed - 0 times.