# **COLGATE RAIDERS**

2019-20 MEN'S BASKETBALL GAME NOTES



GAME 2: COLGATE AT CLEMSON | 3 P.M. | SUNDAY, NOV. 10, 2019 | LITTLEJOHN COLISEUM (9,000) | CLEMSON, S.C.

# **GAMEDAY INFORMATION**



COLGATE RAIDERS
1-0 | 0-0 PATRIOT LEAGUE

VS

CLEMSON TIGERS 1-1 | 0-1 ACC



#### **INSIDE THE SERIES**

Overall	1-0, Clemson
At Colgate	N/A
At Clemson	1-0, Clemson
Neutral	0-0
Last Meeting 110-73,	Clemson (Feb. 1, 1979)

#### MEDIA INFORMATION

Watch	ACC Network Extra
Talent, Color	Pete Yanity, Jim Davis
Live Stats	ClemsonTigers.com
In-Game Updates	@ColgateMBB

# **THREE POINTERS**

- » Colgate opens a tough road stretch against three straight Power Five opponents on Sunday at Clemson. This will be the second head-to-head meeting between the two teams and first since 1979.
- » The Raiders got off to a strong start with an 80-75 victory over NJIT in their season opener Wednesday, avenging last year's season-opening 81-78 overtime loss to the Highlanders in Newark, New Jersey.
- » Colgate's 80 points were its most in a season opener against a Division I opponent since scoring the same amount against Dartmouth in 1997. Four Raiders finished in double figures, led by senior forward Rapolas Ivanauskas, who posted a game-high 24 to go with eight rebounds.

# PROJECTED STARTING LINEUP

	#0 Nelly Cummings Jr.   G   6-0   180	PPG 16.0	RPG 4.0	APG 1.0	MPG 32.0	NOTES: Scored 16 points in debutone of four Raiders to finish in double figures started 7-of-7 from the floorset his career high mark with seven field goals made.
	#1 Jordan Burns Jr.   G   6-0   175	PPG 10.0	RPG 2.0	APG 6.0	MPG 32.0	<b>NOTES:</b> All 10 points came in the first half in season openerscored 32 against Tennessee in NCAA Tournament last year on 12-of-20 from the field with eight 3-pointers.
	#10 Will Rayman Sr.   F   6-9   215	PPG 18.0	RPG 12.0	APG 1.0	MPG 31.0	NOTES: Posted first double-double since Jan. 30 at Armytied his career high with 12 rebounds and scored 18 pointsmoved into eighth on Colgate's all-time scoring list.
	#15 Tucker Richardson So.   G   6-5   205	PPG 5.0	RPG 4.0	APG 0.0	MPG 30.0	NOTES: Reigning Patriot League Rookie of the Yearset the Colgate program record for assists in a season as a freshman (132)led the Raiders in steals (44) last season.
POLBATE	#25 Rapolas Ivanauskas Sr.   F   6-10   230	PPG 24.0	RPG 8.0	APG 3.0	MPG 30.0	NOTES: Raiders' first PL Player of the Year since 1997Named to Lou Henson Watch Listposted a game-high 24 points in season opener and finished with eight boards.

KAIDER RESERVES								
No.	Name	Pos.	Ht.	Wt.	 PPG	RPG	APG	MPG
2	Zach Light	G	6-3	195	0.0	0.0	2.0	12.0
3	Pearson Parker	G	6-1	185	-	-	-	
4	Ryan Moffatt	G	6-6	210	2.0	1.0	0.0	9.0
5	David Maynard	G	6-4	190	-	-	-	
12	Blake Henry	F	6-8	225	-	-	-	
13	Jack Ferguson	G	6-3	175	5.0	1.0	0-0	19.0
14	Keegan Records	F	6-10	235	0.0	2.0	0-0	12.0
22	Malcolm Bailey	F	6-10	200	-	-	-	
23	Milan Williams	G	6-3	210	-	-	-	

# **2019-20 SCHEDULE**

Date NOVE		Time/Result
6	NJIT	W, 80-75
10	at Clemson	3 p.m.
13	at Syracuse	7 p.m.
18	at Auburn^	7 p.m.
21	CORTLAND^	7 p.m.
24	Cal State Northridge	^ 9 p.m.
26	at Green Bay^	8 p.m.
30	SIENA	2 p.m.

### **DECEMBER**

4	at Binghamton	7 p.m.
8	at Niagara	1 p.m.
11	CORNELL	7 p.m.
14	at Cincinnati	7 p.m.
22	COLUMBIA	12 p.m.

### JANUARY

2	AMERICAN*	7 p.m.
6	at Army*	7 p.m.
8	LOYOLA*	7 p.m.
11	at Navy*	4 p.m.
15	at Lafayette*	11 a.m.
18	BOSTON UNIVERSITY*	2 p.m.
20	BUCKNELL*	7 p.m.
25	at American*	2 p.m.
29	LAFAYETTE*	7 p.m.

### **FEBRUARY**

1	at Holy Cross*	2 p.m.
5	at Lehigh*	7 p.m.
8	NAVY*	2 p.m.
10	at Boston University*	7 p.m.
16	at Loyola*	2 p.m.
19	LEHIGH*	7 p.m.
23	HOLY CROSS*	2 p.m.
26	at Bucknell*	7 p.m.
29	ARMY*	12 p.m.

# MARCH

IVIAN	<u>-Π</u>	
3	PL First Round	TBA
5	PL Quarterfinals	TBA
8	PL Semifinals	TBA
11	PL Championship	TBA

^ Legends Classic Tournament Games
\* Patriot League Games
HOME GAMES IN BOLD
All Times Eastern

### **RAIDERS SOCIAL MEDIA**

Twitter	@ColgatemBB
Instagram	@ColgateMBB
Hashtag	#GoGate

# ATHLETIC COMMUNICATIONS

MBB Contact	.Jordan Doroshenko
Office Phone	(315) 228-7860
Cell Phone	(315) 750-6105
Emailjdoros	shenko@colgate.edu

### A COLGATE WIN WOULD...

- » Give the Raiders their first 2-0 start under head coach Matt Langel and first overall since 2008.
- » Lead the Raiders to their first victory over a Power Five school since defeating Ole Miss 53-51 in 1995.
- » Be Colgate's first win over an ACC opponent since a 67-63 triumph over Syracuse on Feb. 24, 1962.

### MATCHUP PREVIEW

- » Colgate heads to South Carolina for its first ACC matchup since Dec. 29 of last year at Pittsburgh. The Raiders also faced Syracuse in 2018.
- This will be the first Colgate-Clemson meeting since 1979, when the Tigers claimed a 110-73 triumph on their home court. The Raiders are 52-148 all-time against ACC opponents, with 45 of those victories against Syracuse.
- » Colgate was the unanimous favorite to repeat in the Patriot League preseason poll.
- The Raiders are coming off an 80-75 victory over NJIT in the season opener Wednesday. Rapolas Ivanauskas scored 24 points in the win.
- » Clemson, playing its third game in five days, was picked 11th in the ACC preseason poll.
- The Tigers are 1-1 after a 79-45 triumph over Presbyterian on Thursday. Clemson opened its season with a 67-60 loss at home on Tuesday. John Newman III has led the Tigers in scoring in both games with 15 and 16 points, respectively.

### PICKING UP WHERE WE LEFT OFF

- » Four Raiders finished in double figures in Colgate's season-opening 80-75 win over NJIT. The Raiders led by as many as 19 but the Highlanders came all the way back and claimed a late 69-68 lead.
- »The Raiders closed out the final four minutes on a 12-6 run to seal the deal. Rapolas Ivanauskas led the Raiders with 24 points, while Will Rayman had a double-double with 18 points and 12 rebounds.

### DEFENDING CHAMPS

- » Colgate claimed its first Patriot League regular season and tournament titles since 1996 last season, setting program records in total wins (24) and league victories (13) while going 15-1 at home.
- » The Raiders started the season 5-5 in Patriot League play before rattling off eight straight wins in the regular season to earn a share of the regular-season title with Bucknell.
- » Colgate won the tiebreaker and No. 1 seed in the Patriot League Tournament, extending its winning streak to 11 with playoff wins over Boston U., Navy, and Bucknell. The Raiders put it all together in the championship game with a 94-80 thrashing of the two-time defending champion Bison.

### DANCED OUR SHOES OFF

- » Dancing for the first time since 1996, Colgate made its presence known. The Raiders earned the No. 15 seed and squared off with sixth-ranked Tennessee in the first round in Columbus, Ohio.
- The Vols led by as many as 16 points in the first half, but Colgate came roaring back on the strength of its 3-point shooting, as five different players knocked down a triple in a run that carried the Raiders to a 52-50 lead in the second half.
- Tennessee regained a slight advantage but the Raiders were within striking distance, 67-64, until All-SEC guard Admiral Schofield hit back-to-back 3-pointers in the final two minutes to seal a 77-70 narrow decision.

### **BURNS, BABY BURNS**

- » Jordan Burns was smoking hot over his last two games of last season, averaging 33.5 points between the Patriot League Championship and NCAA Tournament first round matchup.
- » He lit up Cotterell Court with a Patriot League record and career-high 35 points in the title game on 10-of-16 from the field and 6-of-9 from downtown.
- » Burns followed that up with a game-high 32 points against Tennessee on 12-of-20 from the field and a blistering 8-of-13 from beyond the arc.
- » His 32 points were the second-most in any NCAA Tournament game last season, and it landed him a clip on CBS' infamous One Shining Moment.

## **EYES ON IVANAUSKAS**

- »Senior Rapolas Ivanauskas after being named an honorable mention AP All-American last year was recently placed on the Lou Henson Watch List.
- » The reigning Patriot League Player of the Year averaged 16 points and eight rebounds per game with 10 double-doubles.
- » Ivanauskas is off to a strong start in 2019-20 with his 12th game of 20 or more points in a Raider uniform. He scored a game-high 24 and hauled in eight rebounds against NJIT on Nov. 6.
- » Ivanauskas has scored in double figures in 13 of his last 14 games, with the lone outlier a scoreless outing in the NCAA Tournament in which he was forced to leave early with an eye issue.

### **EVERYBODY LOVES RAYMAN**

- » Will Rayman has helped rebuild the Colgate men's basketball program during his tenure.
- » The New York native followed up Patriot League Rookie of the Year honors in 2016 with back-toback All-Patriot League seasons.
- » He currently finds himself closing in on a pair of Colgate program records, sitting in the top 10 in both career scoring and 3-pointers made.
- » He became Colgate's 34th member of the 1,000-point club on Nov. 14 of last season.

Colgate All-Time Scoring Leaders					
# Player	Years	Points			
5. Pat Campolieta	1999-02	1,616			
6. Bob Duffy	1959-62	1,591			
7. Jonathan Stone	1988-92	1,511			
8. Will Rayman	2017-pr.	1,424			
9. Jack Nichols	1954-57	1,411			

Career 3-Pointers M			
# Player	r Years	Games	3FGM
1. Kyle Roemer	Roemer 2005-10	115	267
2. Seth Schaeffer	Schaeffer 1995-98	108	266
3. Tucker Neale	r Neale 1993-95	87	248
4. Jordan Swopshire	n Swopshire 2016-18	95	206
5. Will Rayman	ayman 2017-pr.	101	199

# PRESEASON RANKINGS

- » Colgate was picked as the unanimous favorite to repeat as the Patriot League champion in the 2019-20 preseason poll conducted by the league's head coaches and sports information directors.
- » Jordan Burns and Rapolas Ivanauskas were both named to the five-player preseason All-League Team, which was announced Oct. 16.
- » Bucknell was picked second in the poll with 130 points, while American was third with 126.

# **QUICK FACTS**

# **Basketball Staff**

Head Coach	Matt Langel (Penn	'00
Assistant Coach	Dave Klatsky (Penn	'03
Assistant Coach	Mike Jordan (Penn	'00
Assistant Coach	Pat Moore (Colgate	'15
Director of Operations	Pat Stasiak (Cortland	'17
Athletic Trainer Leslie	Cowen (Michigan St.	'06
Strength Coach	Paul Helsel (Alabama	'94

# **Program History**

Affiliation	ICAA Division
Conference	Patriot League
First Season of Basketball	1900
Total Seasons	119
NCAA Tournament Appearances3 (2	1995, 1996, 2019
PL Regular Season Titles 4 (1994, 1	.995, 1996, 2019
PL Tournament Titles3 (199	5, 1996, 2019
All-Americans	8

Walter Runge, Leon Campbell, Emil Schradieck, Howard Boilerman, Ernest Vandeweghe, Bob Duffy, Mike Ferrara, Adonal Foyle

2018-19 Record.......24-11

#### Team Information

Patriot League Record/Finish 13-5, 1st
Starters Returning 4
Burns, Ivanauskas, Rayman, Richardson
Starters Lost
Letterwinners Returning9
Letterwinners Lost 5
Amiel, Batt, Baxter, Lindgren, Regisford
Newcomers 6

Bailey, Henry, Lynch-Daniels, Moffatt, Parker, Records

### On the Airwaves

Flagship Radio	WKXZ-FM, 93.9
Play-By-Play Announcer	Eric Malanoski
Color Analyst	Jeff Bishop
Location	Oneonta, N.Y

#### **Athletic Communications**

Asst. Director/MBB Contact Jordan Doroshenko
Director of Athletic Communications John Painte
Colgate Athletics Twitter@ColgateAthletic
Men's Basketball Twitter@ColgateMBE

# PAGE 3 | GAME 2 | COLGATE AT CLEMSON

# WHO'S RETURNING?

- » Colgate returns its top five leading scorers from a season ago, and the Raiders add junior Bowling Green transfer Nelly Cummings who is coming off his one-year hiatus due to NCAA transfer regulations.
- Those returning scoring leaders include Jordan Burns, Will Rayman, Tucker Richardson, Rapolas Ivanauskas, and Jack Ferguson. The first four were starters and earned All-League honors last season.
- » Zach Light is back for his sophomore campaign after seeing action in 15 games as a freshman last season.

  Light shot 50 percent from the field (6-for-12) in limited time, averaging 1.1 points per game.
- Other returners include David Maynard and Milan Williams, who were both sidelined all of last season with Achilles tears. Both of their injuries occurred in the spring of 2018, but they are expected to make a full return this season.

Co	Colgate Returning Leading Scorers (2018-19 Stats)					
#	Name	GP-GS	FG%	3PT%	FT%	PPG
1.	Jordan Burns	30-30	43.8	39.4	82.1	16.3
2.	Rapolas Ivanauskas	35-35	51.8	43.4	77.7	15.9
3.	Will Rayman	35-35	42.5	42.9	68.1	13.1
4.	Tucker Richardson	35-32	43.1	36.8	72.5	8.1
5.	Jack Ferguson	35-0	42.4	40.9	78.0	7.2

# **MEET THE NEWCOMERS**

> Colgate welcomes four freshmen in Malcolm Bailey, Ryan Moffatt, Pearson Parker, and Keegan Records to this season's squad. Junior transfers include Blake Henry (Foothill College) and Oliver Lynch-Daniels (Houston Baptist), giving the Raiders six newcomers to the 2019-20 team.

<u>Co</u>	olgate Newcomers					
#	Name	Yr.	Pos.	Ht.	Wt.	Hometown
3	Pearson Parker	Fr.	G	6-1	185	Los Angeles, Calif.
4	Ryan Moffatt	Fr.	G	6-6	210	Lancaster, Pa.
12	Blake Henry	Jr.	F	6-8	225	Menlo Park, Calif.
14	Keegan Records	Fr.	F	6-10	235	South Kingstown, R.I.
22	Malcolm Bailey	Fr.	F	6-10	200	Stratford, Ontario
33	Oliver Lynch-Daniels	Jr.	G	6-2	190	Chapel Hill, N.C.

#### TRIP OF A LIFETIME

- » Colgate got to experience the trip of a lifetime with 10 days in Italy Aug. 8-17. The Raiders during their tour spent days in Rome, Florence, Pisa, Cinque Terre, and Siena as part of their first tour since Spain 2015.
- » Players, coaches, staff, and family members experienced panoramic guides, landmark tours, and a unique culture through various daily activities.
- » The Raiders capped the trip off with a perfect 3-0 record on the court with dominant victories against local semi-professional programs.
- > Colgate opened its tour with three days in Rome Aug. 9-11. While in Rome, the Raiders visited the Sistine Chapel in Vatican City and the Rome Colloseum to go with a pair of victories on the court.
- Two days in Florence followed, which mostly consisted of guided tours and free time around the city.
- » The Raiders continued their trip with two days in Pisa, highlighted by visits to the Leaning Tower of Pisa and the Pisa Baptistery. The team climbed the 300-plus staircase to soak in the sights from the top of the imposing tower.
- A free day in Cinque Terre came next, before the Raiders capped off their trip with a one-day visit to Siena.
- » Coach Langel said the most important thing he learned about his team and the trip was how meaningful experiences like this can be in the growth of a group.

# SCHEDULE AT A GLANCE

- » Colgate has another difficult non-conference schedule, featuring three Power Five opponents and three teams coming off NCAA Tournament Appearances. The Raiders right out of the gates open a three-game road swing at Clemson, Syracuse, and Final Four participant Auburn Nov. 10-18.
- Later in December, Colgate visits two-time defending AAC Champion Cincinnati, who was with the Raiders in the Columbus region of last season's NCAA Tournament.
- The Raiders for the first time are competing in the Legends Classic presented by Old Trapper, and will play two games in Green Bay, Wis., against Cal State Northridge and the host Phoenix (Nov. 24-26).

# FOUR GAMES TO AIR NATIONALLY ON CBS SPORTS NETWORK

- Colgate's four nationally-televised games matches Army for the most in the league. The two teams meet for the first CBS Sports Network game of the conference season on Monday, Jan. 6, in West Point.
- Description of the Raiders' date against Bucknell on Monday, Jan. 20, in what will be the first matchup since the Raiders knocked off the Bison 94-80 in the Patriot League title game on March 13.
- » Colgate road games at Holy Cross (Feb. 1) and Boston University (Feb. 10) will both be aired on CBSSN. The Patriot League also announced a flex game on the final day of the regular season on Saturday, Feb. 29.
- » The Patriot League Tournament semifinals and championship will both be aired on CBSSN for the ninth consecutive season.

# TALE OF THE TAPE

CATEGORY	COLGATE	CLEMSON
Points Per Game	80.0	69.5
Points Per Game Allowed	75.0	56.0
Scoring Margin	+5.0	+13.5
Field Goal Pct.	50.0	40.5
Field Goal Pct. Defense	46.2	37.0
3PT Field Goal Pct.	40.0	33.3
3PT Field Goal Pct. Defen	se 30.8	31.1
3PT Made Per Game	8.0	10.5
Free Throw Pct.	85.7	63.2
Rebs. Per Game	35.0	37.5
Rebs. Per Game Allowed	29.0	39.5
Rebounding Margin	+6.0	-2.0
Assists Per Game	13.0	11.5
Turnovers Per Game	11.0	10.0
Assist-Turnover Ratio	1.2	1.2

#### **INSIDE THE SERIES**

Overall	1-0, Clemson
Series Began	1987
Last Meeting	1987
Current Streak	. Clemson 1-0
Last Raiders Win	N/A
Last Tigers Win	1987
Against Clemson at Home	0-0
Against Clemson on the Road	0-1
Against Clemson at Neutral Site.	0-0

#### **PREVIOUS MEETINGS**

1987 110-73, Clemson

## PRESEASON ALL-PATRIOT

### Preseason Player of the Year

Sa'eed Nelson, American, Sr.

### All-Patriot League Team

Sa'eed Nelson, American, Sr.

Max Mahoney, Boston University, Sr.

Jordan Burns, Colgate, Jr.

Rapolas Ivanauskas, Colgate, Sr.

Andrew Kostecka, Loyola Maryland, Sr.

# **Patriot League Preseason Poll**

- 1. Colgate, 162 points (18 first-place votes)
- 2. Bucknell, 130
- 3. American, 126 (2)
- 4. Loyola Maryland, 98
- 5. Boston University, 97
- 6. Army West Point, 86
- 7. Lehigh, 84
- 8. Lafayette, 55
- 9. Navy, 41
- 10. Holy Cross, 21

# PAGE 4 | GAME 2 | COLGATE AT CLEMSON

# COLGATE WHEN

COLGATE WHEN	
Played at home	1-0
Played on the road	0-0
Played at a neutral location	0-0
Led at the half	1-0
Trailed at the half	0-0
Was tied at the half	0-0
Went to overtime	0-0
Went to double overtime	0-0
Scored 90 or more points	0-0
Scored 80-89 points	1-0
Scored 70-79 points	0-0
Scored 60-69 points	0-0
Scored 50-59 points	0-0
Scored fewer than 50 points	0-0
Allowed 90 or more points Allowed 80-89 Allowed 70-79 Allowed 60-69 Allowed 50-59 Allowed fewer than 50 points	0-0 0-0 1-0 0-0 0-0
Shot 50% or more	1-0
Shot 40-49%	0-0
Shot 30-39%	0-0
Shot under 30%	0-0
Allowed 50% or more	0-0
Allowed 40-49%	1-0
Allowed 30-39%	0-0
Allowed under 30%	0-0
Shot better from the field	1-0
Shot same/worse from the field	0-0
Shot better from the FT line	1-0
Shot same/worse from the FT line	0-0
Outrebounded Opponents	1-0
Was Outrebounded	0-0
Tied opponent in rebounding	0-0
Committed fewer turnovers	0-0
Committed more turnovers	1-0
Turnovers are even	0-0

# RAIDERS...

By Month

by Worten	
November	1-0
December	0-0
January	0-0
February	0-0
March	0-0
By Day	
Sunday	0-0
Monday	0-0
Tuesday	0-0
Wednesday	1-0
Thursday	0-0
Friday	0-0
Saturday	0-0
Vs. The Conferences	
AAC	0-0
ACC	0-0
America East	0-0
Atlantic Sun	1-0
Big Ten	0-0
Big West	0-0
SUNYAC	0-0
Horizon	0-0

0-0

0-0

0-0

0-0

# MISCELLANEOUS SEASON HIGHS...

Ivy League

Patriot League

MAAC

SEC

Points in First Half	41 (11/6 vs NJIT)
Points in Second Ha	If 39 (11/6 vs NJIT)
Field Goal Pct.	50.0% (11/6 vs. NJIT)
3PT Field Goal Pct.	40.0% (11/6 vs NJIT)
3PT Field Goals Mad	de 8 (11/6 vs NJIT)
Free Throw Pct.	85.7 (11/6 vs NJIT)
Halftime Lead	41-32 (11/6 vs NJIT)
Halftime Deficit	
Margin of Victory	80-75 (11/6 vs NJIT)
Margin of Defeat	

0-0

1-0

0-0

# **2019-20 PATRIOT LEAGUE STANDINGS**

	LEAG	GUE	OVERALL				
TEAM	W-L	PCT.	W-L	PCT.			
Colgate	0-0	.000	1-0	1.000			
Bucknell	0-0	.000	1-0	1.000			
Lafayette	0-0	.000	1-0	1.000			
American	0-0	.000	0-1	.000			
Holy Cross	0-0	.000	0-1	.000			
Boston Univ.	0-0	.000	0-1	.000			
Lehigh	0-0	.000	0-1	.000			
Navy	0-0	.000	0-1	.000			
Army	0-0	.000	0-1	.000			
Loyola	0-0	.000	0-1	.000			



# **COLLEGE INSIDER MID-MAJOR TOP 25**

Team	Record	Points	Last	Conference
Gonzaga (31)	0-0	775	-	West Coast
Saint Mary's	0-0	735	-	West Coast
ETSU	0-0	584	-	Southern
Vermont	0-0	580	-	America East
New Mexico State	0-0	578	-	Western Athleti
Liberty	0-0	576	-	ASun
Harvard	0-0	555	-	Ivy League
Belmont	0-0	405	-	Ohio Valley
Bowling Green	0-0	381	-	Mid-American
Missouri State	0-0	374	-	Missouri Valley
Colgate	0-0	313	-	Patriot
Wright State	0-0	303	-	Horizon
BYU	0-0	291	-	West Coast
UC Irvine	0-0	283	-	Big West
Furman	0-0	234	-	Southern
UNCG	0-0	227	-	Southern
Charleston	0-0	214	-	Colonial
Murray State	0-0	196	-	Ohio Valley
North Dakota State	e 0-0	189	-	Summit
Penn	0-0	177	-	Ivy League
UCSB	0-0	173	-	Big West
Buffalo	0-0	166	-	Mid-American
Toledo	0-0	162	-	Mid-American
Iona	0-0	159	-	Metro Atlantic
South Alabama	0-0	126	-	Sun Belt
	Gonzaga (31) Saint Mary's ETSU Vermont New Mexico State Liberty Harvard Belmont Bowling Green Missouri State Colgate Wright State BYU UC Irvine Furman UNCG Charleston Murray State	Gonzaga (31) 0-0 Saint Mary's 0-0 ETSU 0-0 Vermont 0-0 New Mexico State 0-0 Liberty 0-0 Harvard 0-0 Belmont 0-0 Bowling Green 0-0 Missouri State 0-0 Colgate 0-0 Wright State 0-0 BYU 0-0 UC Irvine 0-0 Furman 0-0 UNCG 0-0 Charleston 0-0 Murray State 0-0 North Dakota State 0-0 Penn 0-0 UCSB 0-0 Buffalo 0-0 Toledo 0-0 Iona 0-0	Gonzaga (31) 0-0 775 Saint Mary's 0-0 735 ETSU 0-0 584 Vermont 0-0 580 New Mexico State 0-0 578 Liberty 0-0 576 Harvard 0-0 555 Belmont 0-0 405 Bowling Green 0-0 381 Missouri State 0-0 374 Colgate 0-0 313 Wright State 0-0 303 BYU 0-0 291 UC Irvine 0-0 283 Furman 0-0 234 UNCG 0-0 227 Charleston 0-0 214 Murray State 0-0 196 North Dakota State 0-0 177 UCSB 0-0 173 Buffalo 0-0 166 Toledo 0-0 162 Iona 159	Gonzaga (31) 0-0 775 - Saint Mary's 0-0 735 - ETSU 0-0 584 - Vermont 0-0 580 - New Mexico State 0-0 578 - Liberty 0-0 576 - Harvard 0-0 555 - Belmont 0-0 405 - Bowling Green 0-0 381 - Missouri State 0-0 374 - Colgate 0-0 313 - Wright State 0-0 303 - BYU 0-0 291 - UC Irvine 0-0 283 - Furman 0-0 234 - UNCG 0-0 227 - Charleston 0-0 214 - Murray State 0-0 196 - North Dakota State 0-0 177 - UCSB 0-0 173 - Buffalo 0-0 166 - Toledo 0-0 162 - Iona 0-0 159 -

OTHERS RECEIVING VOTES: Hofstra 109, Loyola Chicago 96, Northeastern 94, NKU 91, Radford 89, Bradley 87, UTA 72, Montana 71, Pepperdine 70, Rider 61, Northern Iowa 47, Wofford 42, South Dakota State 34, Santa Clara 29, Yale 28, Kent State 26, Georgia Southern 25, Sam Houston State 25, Drake 24, Eastern Washington 21, Lipscomb 21, Weber State 20, NC Central 19, Stony Brook 19, UIC 17, Bucknell 13, North Florida 11, Akron 7, Ball State 7, Grand Canyon 6, Texas State 6, Abilene Christian 5, UNCW 5, San Francisco 5, Central Michigan 4, Charleston Southern 4, LIU Brooklyn 4, Gardner-Webb 3, Norfolk State 3, Milwaukee 3, Canisius 2, Oakland 2, Prairie View A&M 2.

Games decided by 1-4 points Games decided by 5-9 points

Games decided by 10+ points

SINGLE GAME REC	ORDS	THE LAST TIME	
Points		A Colgate Team	A Colgate Player
Jonathan Stone (3/2/92)	52		
( , , ,		Scored 100 or more points	Scored at least 25 points in a game
Rebounds		12/22/17 vs. Pitt-Bradford	Jordan Burns (32)
2 players - most recently		Colgate wins, 103-52	3/22/19 vs Tennessee (NCAA Tournament)
Jack Nichols (12/8/56)	26	Allowed 100 or more points	
, , , ,		12/2/16 at The Citadel	Scored at least 30 points in a game
Assists		The Citadel wins, 108-101	Jordan Burns (32)
4 players - most recently		The diadel wills, 100 101	3/22/19 vs Tennessee (NCAA Tournament)
Joe Hoban (1/2/11)	13	Scored 90 or more points	
(2, 2, 11)	20	3/14/19 vs Bucknell (PL Championship)	Scored at least 35 points in a game
Steals		Colgate wins, 94-80	Jordan Burns (35)
Mike Boswell (1/10/87)	10		3/13/19 vs Bucknell (PL Championship)
VIIRC B03WCII (1/10/07)	10	Allowed 90 or more points	
Blocks		1/16/19 at Army	Scored at least 40 points in a game
Adonal Foyle (2/5/97)	12	Army wins, 91-81	Tucker Neale (41)
Adollal Foyle (2/3/97)	12		2/25/95 vs Lafayette
50 84-4-		Won in overtime	=, =0,00 10 =0.04,000
FG Made	20	2/16/19 at American	Scored at least 50 points in a game
Don Ward (2/12/71)	20	Colgate wins, 83-81	Jonathan Stone (52)
_		Lost in overtime	3/2/92 vs Brooklyn
FG Att.		1/26/19 vs. Loyola	3/2/32 V3 DIOOKIYII
2 players - most recently		Loyola wins, 79-72	Recorded at least 15 rebounds in a game
Bob Duffy (2/27/62)	39	20 yold Wills, 73 72	•
		Played two overtimes	Malcolm Regisford (16)
FG% (min. 10 attempt	s)	11/13/15 vs. Cornell	12/22/16 at Duquesne
Chris Fagan (1/11/77) 92.3	3 (12-of-13)	Cornell wins, 101-98	
			Recorded at least 20 rebounds in a game
3FG Made		Played three overtimes	Adonal Foyle (22)
Tucker Neale (2/2/94)	9	2/22/15 at Loyola	1/25/95 vs Army
		Loyola wins, 80-78	
3FG Att.			Had a Double-Double
Kyle Roemer (2/24/10)	17	Shot 60 percent or better from the field	Will Rayman (18 pts, 12 rebs)
, , , , , ,		12/12/17 vs NJIT	11/6/19 vs NJIT
FT Made		Colgate wins, 87-76	
Rich Lebel (1/29/72)	20		Had a Triple-Double
25561 (1, 25, 72)		Made more than 35 field goals in a game	Adonal Foyle (34 pts., 15 reb., 10 blk.)
FT Att.		2/23/19 vs Navy (37)	2/12/97 vs Army
Rich Lebel (1/29/72)	23	Colgate wins, 93-71	
MOH ECOCI (1/23/12)	23	-	

# **RAIDERS GAME-BY-GAME LEADERS (2019-20)**

Games Led Colgate in Scoring	Games Double-Figure Scoring	
Ivanauskas	Burns	
	Cummings 1	
	Ivanauskas1	
	Rayman 1	
Games Led Colgate in Rebounds	·	
Rayman 1	Games With 20 or more Points	
	Ivanauskas1	
Games Led Colgate in Assists		
Burns	Games win 10 or more Rebounds	
DUI13	Rayman	
	Double-Doubles	
	Rayman	

# 2019-20 COLGATE MEN'S BASKETBALL ROSTER

No.	Name	Yr.	Pos.	Ht.	Wt.	Hometown	High School (Previous School)
0	Nelly Cummings	Jr.	G	6-0	180	Midland, Pa.	Lincoln Park (Bowling Green)
1	Jordan Burns	Jr.	G	6-0	175	San Antonio, Texas	John Marshall
2	Zach Light	So.	G	6-3	195	New York, N.Y.	Northfield Mount Hermon
3	Pearson Parker	Fr.	G	6-1	185	Los Angeles, Calif.	Phillips Exeter
4	Ryan Moffatt	Fr.	G	6-6	210	Lancaster, Pa.	Hempfield
5	David Maynard	Jr.	G	6-4	190	Herriman, Utah	Herriman
10	Will Rayman	Sr.	F	6-9	215	New York, N.Y.	Millbrook School
12	Blake Henry	Jr.	F	6-8	225	Menlo Park, Calif.	Menlo-Atherton (Foothill College)
13	Jack Ferguson	Jr.	G	6-3	175	Fort Wayne, Ind.	Homestead
14	Keegan Records	Fr.	F	6-10	235	South Kingstown, R.I.	St. Andrews
15	Tucker Richardson	So.	G	6-5	205	Flemington, N.J.	Hunterdon Central
22	Malcolm Bailey	Fr.	F	6-10	200	Stratford, Ontario	Ridley College
23	Milan Williams	Sr.	G	6-3	210	Detroit, Mich.	Detroit Country Day
25	Rapolas Ivanauskas	Sr.	F	6-10	230	Barrington, Ill.	Brewster Academy (Northwestern)
33	Oliver Lynch-Daniels	Jr.	G	6-2	190	Chapel Hill, N.C.	Oak Hill Academy

Head Coach: Matt Langel (Penn '00), 9th season Assistant Coach: Dave Klatsky (Penn '03), 9th season Assistant Coach: Mike Jordan (Penn '00), 8th season Assistant Coach: Pat Moore (Colgate '15), 2nd season

Director of Basketball Operations: Patrick Stasiak (Cortland '17), 2nd season

Athletic Trainer: Leslie Cowen (Michigan State '06)

Strength and Conditioning Coach: Paul Helsel (Alabama '94)

# **PRONUNCIATION GUIDE**

Matt Langel: LANG-gull Rapolas Ivanauskas: RAP-oh-liss eye-ven-OW-skiss

David Maynard: MAY-nerd Will Rayman: RAY-min

Ryan Moffatt: MAH-fit Milan Williams: ME-lahn

BY HEIGHT							
Malcolm Bailey	6-10						
Rapolas Ivanauskas	6-10						
Keegan Records	6-10						
Will Rayman	6-9						
Blake Henry	6-8						
Ryan Moffatt	6-6						
Tucker Richardson	6-5						
David Maynard	6-4						
Jack Ferguson	6-3						
Zach Light	6-3						
Milan Williams	6-3						
Oliver Lynch-Daniels	6-2						
Pearson Parker	6-1						
Jordan Burns	6-0						
Nelly Cummings	6-0						

BY STATE/COUNTRY
Indiana (1): Ferguson
Illinois (1): Ivanauskas
Pennsylvania (2): Cummings, Moffatt
Texas (1): Burns
California (2): Henry, Parker
Michigan (1): Williams
New Jersey (1): Richardson
New York (2): Light, Rayman
North Carolina (1): Lynch-Daniels
Utah (1): Maynard
Ontario (1): Bailey
Rhode Island (1): Records

	DI	CLA5	3
c (3).	lyanauskas	Rayman	\A/illi

DV OL ACC

Seniors (3): Ivanauskas, Rayman, Williams

Juniors (6): Burns, Cummings, Henry, Maynard,

Ferguson, Lynch-Daniels

Sophomores (2): Light, Richardson

Freshmen (4): Bailey, Moffatt, Parker, Records

# MATT LANGEL

- » 2019 PATRIOT LEAGUE COACH OF THE YEAR
- » 2019 ECAC COACH OF THE YEAR
- » 2019 NABC DISTRICT 13 COACH OF THE YEAR
- » 2018 PATRIOT LEAGUE COACH OF THE YEAR

## **Building a Winning Culture**

Matt Langel continues to establish a winning tradition for a Colgate Basketball program that is competing for Patriot League championships.

Since arriving in Hamilton in 2011, Langel has mentored a Patriot League Player of the Year, Patriot League Defensive Player of the Year, two Patriot League Rookies of the Year, 13 All-Patriot League picks, four Patriot League All-Rookie members, four All-District honorees, and an AP All-American honorable mention.

The Raiders are 54-36 against Patriot League competition over the last five seasons. Colgate has finished in the top half of the Patriot League in each of the last five seasons, including a first-place finish in 2018-19 and two second-place finishes.

## <u>Professional Development</u>

Langel has aided in the development of 13 professional basketball players, including recent student-athletes Alex Ramon '16, Austin Tillotson '16, Tom Rivard '18, Dylan Whitbread '18, Jordan Swopshire '18, Sean O'Brien '18, Jordan Robertson '18, and Francisco Amiel '19.

Colgate has rewarded Langel with back-to-back contract extensions after repeating as the Patriot League Coach of the Year and adding NABC District 13 and ECAC Coach of the Year honors in 2018-19.

# Magical 2018-19 Season

The new deal comes after Colgate set program records in 2019 in wins (24), league wins (13), and home wins (15) on its way to its first Patriot League title since 1996. Langel, who is entering his ninth season at the helm, is now under contract through the 2026-27 season.

Colgate's magical 2018-19 season finished 24-11 overall and 13-5 in the Patriot League. Langel led Colgate back to the NCAA Tournament for the first time in 23 years with eight straight wins to claim the Patriot League regular-season title and No. 1 seed in the conference tournament.

Colgate went on to sweep the Patriot League Tournament, rallying the Hamilton community with triumphs over Boston University and Navy before dethroning two-time defending champion Bucknell 94-80 in front of a capacity Cotterell Court crowd in the championship game. The Raiders earned their highest seed ever in the Big Dance and took Tennessee to the wire in a 77-70 first round decision.

### **Championship Background**

Langel was named the 20th head coach in the 114-year history of Colgate basketball on April 25, 2011. Langel came to Colgate after spending five seasons as an assistant coach at Temple University (2006-11).

Langel worked under the tutelage of Fran Dunphy, who is one of the all-time winningest coaches in Philadelphia Big 5 history and has twice been named Eastern College Coach of the Year.

Langel was also a two-year member of Dunphy's Penn staff and helped guide his alma mater to consecutive lvy League championships.

## **College Playing Career**

A 2000 graduate of Penn's Wharton School of Business, Langel helped lead the Quakers to two Ivy League titles and NCAA Tournament appearances during his four-year playing career (1996-2000). The Quakers went 27-1 in Ivy League action in his junior and senior campaigns and sported a 42-14 overall record. Langel was named Ivy League and Big Five Player of the Week numerous times and received the Big Five's Most Improved Player Award.

Langel etched his name in the Penn record books in several different categories. He is a member of the 1,000-point club with 1,191 points in a Red and Blue uniform. He stands second all-time in Penn basketball history in three-pointers made in a game with eight, is eighth in three-pointers made in a season with 70, and fourth in career three-pointers made with 201.

### **Professional Playing Career**

Langel after graduation was drafted by Atlantic City of the USBL in 2000 and worked out in the Seattle SuperSonics camp. He then went overseas to play professionally in Europe, for Chene BC in Switzerland and ALM Evreux Basket in France.

The Moorestown, N.J., native participated in the Philadelphia 76ers summer camp in 2001, but returned to Europe to play for the MBC and Hagan in German Bundesliga I. His last professional stop before returning to Penn as an assistant coach was with the Eiffel Towers in Holland.

### The Langel Family

Langel and his wife, Tara, have a daughter, Logan Anne, and two sons, Lucas and Jackson.



# THE LANGEL FILE

Born: Nov. 21, 1977

Hometown: Morrestown, N.J.

Wife: Tara Langel

Children: Logan, Luke, Jackson

High School: Moorestown High School

College: University of Pennsylvania, 2000

Bachelor's Degree in Business

# PREVIOUS COACHING EXPERIENCE

Assistant Coach: Temple (2006-11) 113-57 Record
Assistant Coach: Penn (2004-06) 40-18 Record

### **HEAD COACHING RECORD**

(Ninth season)

YEAR	OVERALL	PATRIOT
2011-12	8-22	2-12
2012-13	11-21	5-9
2013-14	13-18	6-12
2014-15	16-17	12-6
2015-16	13-17	9-9
2016-17	10-22	8-10
2017-18	19-14	12-6
2018-19	24-11	13-5
2019-20	1-0	0-0
TOTAL	115-142	67-69

# **PLAYING EXPERIENCE**

#### College:

Pennsylvania (1996-2000)

#### **Professional:**

Chene BC in Switzerland (2000-01)

ALM Evreux Basket in France Pro A (2000-01)

MBC and Hagan in German Bundesliga (2001-02)

Eiffel Towers in Holland (2002-04)



# **#O | NELLY CUMMINGS**

JUNIOR · G · 6-0 · 180 MIDLAND, PA. LINCOLN PARK MAJOR: ECONOMICS

BEFORE COLGATE: Saw action in 30 games as a freshman at Bowling Green in 2017-18...Tallied 109 points (3.6 ppg), 34 rebounds, 29 assists and 20 steals as a Falcon...graduated from Lincoln Park in 2017 as a three-time All-State and three-time All-WPIAL selection...Ranked as a three-star prospect by ESPN.com coming out of high school... Finished fifth on his conference's (WPIAL) all-time scoring list with 2,411 career points...Scored 37 points in his final career game to surpass T.J. McConnell of the Philadelphia 76ers...Averaged 30 points and 5 assists per game during senior season...PERSONAL: Son of Renell Cummings and Brandi Gomez...has one brother.

# **SEASON HIGHLIGHTS**

Career-high 16 points in Raider debut against NJIT (11/6/19)...started the game 7-of-7 from the floor.

# 2019-20 GAME-BY-GAME STATISTICS

		Tota	al	3-Point	ers	Free th	rows	Re	oounds							
Opponent	Date	GS	MIN	FG-FGA	PCT	3FG-3FGA	PCT	FT-FTA	PCT	OFF DE	F TOT AVG	PF A	\T/O	BLK	STL PT	S AVG
NJIT	11/06/19	*	31:58	7-8	.875	1-1	1.000	1-2	.500	0	4 4 4.0	1 1	2	0	1 16	16.0
Totals		1	31:58	7-8	.875	1-1	1.000	1-2	.500	0	4 4 4.0	1 1	. 2	0	1 16	16.0

Player Averages

	Games Played	Minutes/ game	Points/ game	FG Pct	3FG Pct	FT Pct	Rebounds/ game	Assists/ game	Turnovers/ game	Assist/Turnover ratio	Steals/ game	Blocks/ game
١	1	32.0	16.0	87.5	87.5	50.0	4.0	1.0	2.0	0.5	1.0	0.0

# **SEASON/CAREER HIGHS**

 Points
 16

 Season Career
 16 vs NJIT (11/6/19)

Rebounds

Season 4 Career 6 at Old Dominion (12/9/17)

Assists

Season 1 Career 4 vs USC Upstate (11/24/17)

Steals

Season 1 Career 5 vs Lake Erie (11/20/17)

Blocks

Season 0 Career 1 - twice

**Field Goals Made** 

 Season
 7

 Career
 7 vs NJIT (11/6/19)

3-Point Field Goals Made

Season 1 Career 2 at Campbell (11/25/17)

Free Throws Made

Season 1 Career 4 vs Evansville (12/5/17)

Minutes

Season 32 Career 32 vs NJIT (11/6/19)

				Field G	ioals	3-Po	int	F-Thr	ows		Rebo	unds	6						Sco	ring
SEASON	TEAM	GP-GS	MIN/AVG	FG-FGA	FG%	3FG-FGA	3FG%	FT-FTA	FT%	OFF	DEF	тот	AVG	PF-FO	AST	то	BLK	STL	PTS	AVG
2017-18	BGSU	29-1	383/13.2	40-106	.377	9-38	.237	17-28	.607	6	27	33	1.1	31-0	28	17	2	20	106	3.7
2019-20	Colg	1-1	32/32.0	7-8	.875	1-1	1.000	1-2	.500	0	4	4	4.0	1-0	1	2	0	1	16	16.0
TOTAL FO	R Colg	1-1	32/32.0	7-8	.875	1-1	1.000	1-2	.500	0	4	4	4.0	1-0	1	2	0	1	16	16.0
TOTA	TOTAL		415/13.8	47-114	.412	10-39	.256	18-30	.600	6	31	37	1.2	32-0	29	19	2	21	122	4.1



# **#1 | JORDAN BURNS**

Points

Minutes

Season Career

JUNIOR • G • 6-0 • 175 SAN ANTONIO, TEXAS JOHN MARSHALL HIGH SCHOOL MAJOR: SOCIOLOGY

BEFORE COLGATE: Named 2017 Co-MVP of the NEPSAC Founders League after averaging 19 points, 5.0 rebounds and 4.0 assists per game at the Kent School...Guided the Kent Lions to a 2017 Founders League Championship... Prior to his year at prep school, was a four-year captain at John Marshall High School and led the squad to a 2015 Seguin Tournament Championship...Voted as a four-time All-District selection in high school and named All-Area and All-Region in 2016...Two-time team MVP and the 2016 Male Athlete of the Year at Marshall High School...Also ran track in high school...PERSONAL: Son of Eroy and Arenda Burns ... Has two brothers.

# 2019-20 GAME-BY-GAME STATISTICS

Opponent         Date         GS         MIN         FG-FGA         PCT         3FG-3FGA         PCT         FT-FTA         PCT         OFF         DEF         TOT         AVG         PF         A         T/O BLK         STL         PTS         AV           NJIT         11/06/19         *         32:16         4-10         .400         2-3         .667         0-0         .000         0         2         2         2         6         1         0         1         10         10           Totals         1         32:16         4-10         .400         2-3         .667         0-0         .000         0         2         2         2         0         1         0         1         10         10					Tot	al	3-Point	ers	Free th	rows	F	Rebo	unds	5							
	Opponent	Date	GS	MIN	FG-FGA	PCT	3FG-3FGA	PCT	FT-FTA	PCT	OFF	DEF	тот	AVG	PF	Α	T/O	BLK	STL	PTS	AVG
Totals 1 22:16 4-10 400 2-2 667 0-0 000 0 2 2 2 0 2 6 1 0 1 10 10	NJIT	11/06/19	*	32:16	4-10	.400	2-3	.667	0-0	.000	0	2	2	2.0	2	6	1	0	1	10	10.0
10tals	Totals		1	32:16	4-10	.400	2-3	.667	0-0	.000	0	2	2	2.0	2	6	1	0	1	10	10.0

Player Averages

Games Plaved	Minutes/ game	Points/ game	FG Pct	3FG Pct	FT Pct	Rebounds/ game	Assists/ game	Turnovers/	Assist/Turnover ratio	Steals/ game	Blocks/ game
1 layea	gaine	guille		1 66	1 66	gaine	gaine	gaine	Tatio	guille	gaine
1	32.3	10.0	40.0	40.0	0.0	2.0	6.0	1.0	6.0	1.0	0.0

# **SEASON/CAREER HIGHS**

Season Career	10 35 vs Bucknell (3/13/19)
<b>Rebounds</b> Season Career	2 9 vs Bucknell (1/9/18)
<b>Assists</b> Season Career	6 12 - twice
<b>Steals</b> Season Career	1 3 - 5 times
<b>Blocks</b> Season Career	1 - 6 times
<b>Field Goals Ma</b> Season Career	<b>de</b> 4 12 - twice
<b>3-Point Field G</b> Season Career	oals Made 2 8 vs Tennessee (3/22/19)
Free Throws M Season Career	ade - 9 - twice

# **CAREER STATISTICS**

				Field G	oals	3-Poi	nt	F-Thro	ws		Rebo	unds							Sco	ring
SEASON	TEAM	GP-GS	MIN/AVG	FG-FGA	FG%	3FG-FGA	3FG%	FT-FTA	FT%	OFF	DEF	TOT	AVG	PF-FO	AST	то	BLK	STL	PTS	AVG
2017-18	Colg	31-19	846/27.3	135-313	.431	42-115	.365	58-76	.763	14	68	82	2.6	43-0	93	79	3	25	370	11.9
2018-19	Colg	30-30	988/32.9	167-381	.438	78-198	.394	78-95	.821	13	78	91	3.0	51-1	171	94	3	36	490	16.3
2019-20	Colg	1-1	32/32.3	4-10	.400	2-3	.667	0-0	.000	0	2	2	2.0	2-0	6	1	0	1	10	10.0
TOT	AL	62-50	1866/30.1	306-704	.435	122-316	.386	136-171	.795	27	148	175	2.8	96-1	270	174	6	62	870	14.0

32

38 - twice



# #2 | ZACH LIGHT

SOPHOMORE · G · 6-3 · 195

NEW YORK, N.Y.

NORTHFIELD MOUNT HERMON
MAJOR: UNDECLARED

**BEFORE COLGATE:** Helped lead Northfield Mount Hermon Prep School to a pair of NEPSAC AAA Championships in 2016 and 2018...One of only five players in school history to win over 80 games and play in three straight New England Championship Finals...As a freshman led Riverdale Country School to NYSAIS State Finals...As a sophomore was named captain and received 2015 NYC Ivy Prep League Honorable Mention honors...Also led the Ivy League

Prep Conference in rebounds while guiding Falcons to second straight state tournament appearance and named to the All-Conference Tournament Team...**PERSONAL:** Son of David and Jill Light...has one brother and one sister.

# 2019-20 GAME-BY-GAME STATISTICS

				Tota	al	3-Point	ers	Free th	irows	l	Rebo	unds	5							
Opponent	Date	GS	MIN	FG-FGA	PCT	3FG-3FGA	PCT	FT-FTA	PCT	OFF	DEF	тот	AVG	PF	Α	T/O	BLK	STL	PTS	AVG
NJIT	11/06/19		05:05	0-0	.000	0-0	.000	0-0	.000	0	0	0	0.0	0	2	0	0	0	0	0.0
Totals		0	05:05	0-0	.000	0-0	.000	0-0	.000	0	0	0	0.0	0	2	0	0	0	0	0.0

Player Averages

- 1	. ,											
	Games Played	Minutes/ game	Points/ game	FG Pct	3FG Pct	FT Pct	Rebounds/ game	Assists/ game	Turnovers/ game	Assist/Turnover ratio	Steals/ game	Blocks/ game
١	1	5.1	0.0	0.0	0.0	0.0	0.0	2.0	0.0	2.0	0.0	0.0

# **SEASON/CAREER HIGHS**

Career	9 vs Army (1/30/19)
<b>Rebounds</b> Season Career	3 vs Nazareth (11/14/18)
<b>Assists</b> Season Career	2 2 vs NJIT (11/6/19)
<b>Steals</b> Season Career	1 vs Lehigh (1/12/19)
Blocks Season Career	- 0

### Field Goals Made

Season - 3 vs Army (1/30/19)

# 3-Point Field Goals Made

Season

**Points** Season

Career 1 vs Army (1/30/19)

### Free Throws Made

Season


Career 2 vs Army (1/30/19)

### Minutes

Season

Career 15 vs Army (1/30/19)

				Field G	oals	3-Poi	nt	F-Thr	ows		Rebo	unds	5						Sco	ring
SEASON	TEAM	GP-GS	MIN/AVG	FG-FGA	FG%	3FG-FGA	3FG%	FT-FTA	FT%	OFF	DEF	тот	AVG	PF-FO	AST	то	BLK	STL	PTS	AVG
2018-19	Colg	15-0	43/2.9	6-12	.500	1-5	.200	3-4	.750	3	9	12	0.8	6-0	3	5	0	1	16	1.1
2019-20	Colg	1-0	5/5.1	0-0	.000	0-0	.000	0-0	.000	0	0	0	0.0	0-0	2	0	0	0	0	0.0
тот	AL	16-0	48/3.0	6-12	.500	1-5	.200	3-4	.750	3	9	12	0.8	6-0	5	5	0	1	16	1.0



# **#3 | PEARSON PARKER**

FRESHMAN · G · 6-1 · 185 LOS ANGELES, CALIF. PHILLIPS EXETER MAJOR: UNDECLARED

BEFORE COLGATE: Parker spent one postgraduate year at Phillips Exeter Academy, where he led his team to a New England Preparatory School Athletic Council (NEPSAC) title and was named team Most Valuable Player in the 2018 championship game...Averaged 15 points and six assists per game while earning All-NEPSAC honorable mention at Phillips Exeter...Parker during his high school career was named First Team All-Trinity League and Second Team All-State his senior season at Santa Margarita High School...PERSONAL: Son of Randy and Marcellis Parker...has two sisters...father played basketball at TCU.

# 2019-20 GAME-BY-GAME STATISTICS

# Season Career Rebounds Season Career **Assists** Season Career Steals Season Career **Blocks** Season Career Field Goals Made Season Career 3-Point Field Goals Made Season Career Free Throws Made

**SEASON/CAREER HIGHS** 

Points

Season Career Minutes Season Career



# **#4** | RYAN MOFFATT

MAH-fit

FRESHMAN - G - 6-6 - 210

LANCASTER, PA.

HEMPFIELD/THE HILL SCHOOL MAJOR: UNDECLARED

BEFORE COLGATE: Moffatt attended Hempfield High School in Lancaster, Pa., where he graduated averaging 17 points per game during his junior and senior years...A two-year varsity captain and team MVP, Moffatt earned first team Lancaster-Lebanon League honors in 2017 and 2018...Also a PennLive First Team selection during his senior campaign...Spent 2018-19 at The Hill School and landed first team All-Mid-Atlantic Prep League accolades...Member of National Honor Society in high school...PERSONAL: Son of Daren and Lisa Moffatt...has one brother and one sister.

# SEASON HIGHLIGHTS

Scored first two points of career against NJIT (11/6/19).

# 2019-20 GAME-BY-GAME STATISTICS

				To	tal	3-Pointe	ers	Free th	rows	ı	Rebo	und	5					
Opponent	Date	GS	MIN	FG-FGA	PCT	3FG-3FGA	PCT	FT-FTA	PCT	OFF	DEF	тот	AVG	PF A	T/O	BLK	STL F	TS AVG
NJIT	11/06/19		08:49	1-1	1.000	0-0	.000	0-0	.000	1	0	1	1.0	0 0	0	0	0	2 2.0
Totals		0	08:49	1-1	1.000	0-0	.000	0-0	.000	1	0	1	1.0	0 0	0	0	0	2 2.0

Player Averages

	Games Played	Minutes/ game	Points/ game	FG Pct	3FG Pct	FT Pct	Rebounds/ game	Assists/ game	Turnovers/ game	Assist/Turnover ratio	Steals/ game	Blocks/ game
١	1	8.8	2.0	100.0	100.0	0.0	1.0	0.0	0.0	0.0	0.0	0.0

# **SEASON/CAREER HIGHS**

Season	2
Career	2 vs NJIT (11/6/19)
Rebounds	1

Season 1 Career 1 vs NJIT (11/6/19)

Season Career Steals Season Career

**Blocks**Season
Career

Field Goals Made Season

Career 1 vs NJIT (11/6/19)

3-Point Field Goals Made

Season Career

Free Throws Made

Minutes Season


Points

Assists

Career 9 vs NJIT (11/6/19)

				Field (	Goals	3-Poi	int	F-Thr	ows	F	Rebo	unds					Scoring
SEASON	TEAM	GP-GS	MIN/AVG	FG-FGA	FG%	3FG-FGA	3FG%	FT-FTA	FT%	OFF	DEF	TOT AVG	PF-FO	AST T	O BL	K STL	PTS AVG
2019-20	Colg	1-0	9/8.8	1-1	1.000	0-0	.000	0-0	.000	1	0	1 1.0	0-0	0	) (	0	2 2.0
TOTA	۱L	1-0	9/8.8	1-1	1.000	0-0	.000	0-0	.000	1	0	1 1.0	0-0	0 (	) (	0	2 2.0

2019-20 GAME-BY-GAME STATISTICS



# SEASON HIGHLIGHTS

# **#5 | DAVID MAYNARD**

**MAY-nerd** 

**HERRIMAN** 

JUNIOR · G · 6-4 · 190 HERRIMAN, UTAH

**DOUBLE MAJOR: MOLECULAR BIOLOGY & SPANISH** 

**BEFORE COLGATE:** Named first team All-State as a senior after averaging 23.4 points, 5.5 rebounds, 1.5 assists and 2.5 steals per game at Herriman High School...Finished career as a two-time All-State honoree after garnering second team honors as a sophomore...Two-time team captain who wrapped up high school career with career marks of 16.4 points and 4.7 rebounds per game...Named a Utah 5A All-Star as a senior...**PERSONAL:** Son of Mike and Julianna Maynard...has two brothers and four sisters.

# **SEASON/CAREER HIGHS**

Career	8 at San Francisco (3/14/18)
Rebounds Season Career	2 - 2 times
Assists Season Career	- -
Steals Season Career	1 - twice
Blocks Season Career	- -

Field Goals Made Season

Career 3 - twice

3-Point Field Goals Made

Season

**Points** Season

Career 2 at San Francisco (3/14/18)

Free Throws Made

Season


Career 2 at Bucknell (3/7/18)

Minutes

Season

Career 14 at San Francisco (3/14/18)

			Field G	ioals	3-Po	int	F-Thr	ows		Rebo	unds					Sco	ring
SEASON TEAM	GP-GS	MIN/AVG	FG-FGA	FG%	3FG-FGA	3FG%	FT-FTA	FT%	OFF	DEF	TOT AVG	PF-FO	AST TO	BLK	STL	PTS	AVG
2017-18 Colg	7-0	44/6.3	7-9	.778	4-4	1.000	2-2	1.000	2	4	6 0.9	3-0	0 2	0	2	20	2.9
TOTAL	7-0	44/6.3	7-9	.778	4-4	1.000	2-2	1.000	2	4	6 0.9	3-0	0 2	0	2	20	2.9



# **#10 | WILL RAYMAN**

SENIOR • F • 6-9 • 215 NEW YORK, N.Y. MILLBROOK SCHOOL

**MAJOR: EDUCATIONAL STUDIES** 

BEFORE COLGATE: Played a season at New Hampton School after a four-year career at the Millbrook School... Named the NEPSAC Class B Player of the Year after averaging 22 points, nine rebounds and three assists as a senior at the Millbrook School... Named the MVP of his Millbrook School team as a junior and senior in addition to earning All-Conference honors...Finished his career averaging 15 points and six rebounds per game...Earned Region All-Star and All-Conference honors following his post-graduate year at New Hampton...PERSONAL: Son of Graham Rayman and Bronwen Hruska...has one brother.

# **SEASON HIGHLIGHTS**

Posted double-double in first game of season against NJIT (11/6/19)...scored 18 points and matched career high with 12 rebounds.

# 2019-20 GAME-BY-GAME STATISTICS

				Tota	al	3-Pointe	ers	Free ti	nrows		Rebo	ound	s						
Opponent	Date	GS	MIN	FG-FGA	PCT	3FG-3FGA	PCT	FT-FTA	PCT	OFF	DEF	тот	AVG	PF	ΑТ	/O BL	K STL	. PTS	AVG
NJIT	11/06/19	*	31:11	5-8	.625	2-3	.667	6-6	1.000	3	9	12	12.0	0	1	2	1 1	18	18.0
Totals		1	31:11	5-8	.625	2-3	.667	6-6	1.000	3	9	12	12.0	0	1	2	1 1	18	18.0

Player Averages

	Games Played	Minutes/ game	Points/ game	FG Pct	PCT		Rebounds/ game	Assists/ game	Turnovers/ game	Assist/Turnover ratio	Steals/ game	Blocks/ game
ſ	1	31.2	18.0	62.5		100.0	12.0	1.0	2.0	0.5	1.0	1.0

# **SEASON/CAREER HIGHS**

Points
Season 18
Career 34 at Lafayette (12/30/16)

Rebounds

Season 12 Career 12 - 3 times

**Assists** Season

Career 5 at American (2/16/19)

Steals

Season 1 Career 3 - 9 times

**Blocks** 

Season 1 Career 4 vs Nazareth (11/14/18)

Field Goals Made

Season 5 Career 11 at Lafayette (12/30/16)

3-Point Field Goals Made

Season 2 Career 6 - twice

Free Throws Made

Season 6 Career 11 at NJIT (11/6/18)

Minutes

Season 31 Career 41 - twice

				Field Go	als	3-Poi	nt	F-Thro	ows		Rebo	unds							Scoi	ing
SEASON	ТЕАМ	GP-GS	MIN/AVG	FG-FGA	FG%	3FG-FGA	3FG%	FT-FTA	FT%	OFF	DEF	тот	AVG	PF-FO	AST	то	BLK	STL	PTS	AVG
2016-17	Colg	32-26	941/29.4	154-347	.444	65-164	.396	94-136	.691	45	102	147	4.6	91-2	31	69	13	22	467	14.6
2017-18	Colg	33-33	1052/31.9	160-358	.447	66-158	.418	96-119	.807	62	159	221	6.7	83-1	38	54	28	34	482	14.6
2018-19	Colg	35-35	1158/33.1	157-369	.426	66-154	.429	77-113	.681	70	157	227	6.5	101-0	52	58	27	32	457	13.1
2019-20	Colg	1-1	31/31.2	5-8	.625	2-3	.667	6-6	1.000	3	9	12	12.0	0-0	1	2	1	1	18	18.0
TOTA	L	101-95	3182/31.5	476-1082	.440	199-479	.415	273-374	.730	180	427	607	6.0	275-3	122	183	69	89	1424	14.1



# **#12** | BLAKE HENRY

JUNIOR • F • 6-8 • 225 MENLO PARK, CALIF. MENLO-ATHERTON/FOOTHILL COLLEGE MAJOR: ECONOMICS

BEFORE COLGATE: Junior College transfer from Foothill College...Averaged 14 points and nine rebounds per game during sophomore campaign at Foothill...Earned First Team All-Conference Coast-North laurels...A second-team All-League student-athlete for Menlo-Antherton High School...Helped lead his squad to a Peninsula Athletic League championship and Division I Northern California runner-up finish in 2016...PERSONAL: Son of Reed and Cara Henry...has one brother and one sister.

# 2019-20 GAME-BY-GAME STATISTICS

# SEASON/CAREER HIGHS Points

Season Career	-
Rebounds Season Career	
Assists Season Career	
Steals Season Career	
Blocks Season Career	
Field Goals Made Season Career	
<b>3-Point Field Goals Made</b> Season Career	
Free Throws Made Season Career	
Minutes Season Career	



# **#13 | JACK FERGUSON**

JUNIOR · G · 6-3 · 175 FORT WAYNE, IND. HOMESTEAD MAJOR: ECONOMICS

**BEFORE COLGATE:** Averaged 18.7 points, 5.1 rebounds, 3.1 assists and 2.1 steals per game as a senior at Homestead High School, the same high school that former teammate Dana Batt attended...Guided the Spartans to backto-back sectional championships as a junior and senior...Named All-State, All-Area and All-Conference during his time at Homestead...Also played golf and ran cross country in high school...**PERSONAL**: Son of John and Leslie Ferguson...middle name is Naismith...has one brother and sister.

**SEASON HIGHLIGHTS** 

# 2019-20 GAME-BY-GAME STATISTICS

				Tota	al	3-Point	ers	Free th	irows	F	lebo	unds	;							
Opponent	Date	GS	MIN	FG-FGA	PCT	3FG-3FGA	PCT	FT-FTA	PCT	OFF	DEF	тот	AVG	PF	Α	T/O	BLK	STL	PTS A	١VG
NJIT	11/06/19		19:16	2-5	.400	1-4	.250	0-0	.000	0	1	1	1.0	1	0	0	0	1	5	5.0
Totals		0	19:16	2-5	.400	1-4	.250	0-0	.000	0	1	1	1.0	1	0	0	0	1	5 5	5.0

Player Averages

- 1	•											
	Games Played	Minutes/ game	Points/ game	FG Pct	3FG Pct	FT Pct	Rebounds/ game	Assists/ game	Turnovers/ game	Assist/Turnover ratio	Steals/ game	Blocks/ game
-	1	193	5.0	40.0	40.0	0.0	1.0	0.0	0.0	0.0	1.0	0.0

# **SEASON/CAREER HIGHS**

Points	
Season	5
Career	22 at Siena (11/24/18)

Rebounds

Season 1 Career 7 vs Tennessee (3/22/19)

**Assists** Season

Career 4 vs. Pitt-Brad. (12/22/17)

Steals

Season 1 Career 3 - 3 times

**Blocks** 

Season - Career 1 - 7 times

Field Goals Made

Season 2 Career 6 - 2 times

3-Point Field Goals Made

Season 1 Career 6 at Syracuse (12/9/17)

Free Throws Made

Season - Gareer 9 at Siena (11/24/18)

Minutes

Season 19 Career 29 vs Boston U (2/2/19)

				Field G	oals	3-Poi	int	F-Thr	ows		Rebo	unds	5						Sco	ring
SEASON	TEAM	GP-GS	MIN/AVG	FG-FGA	FG%	3FG-FGA	3FG%	FT-FTA	FT%	OFF	DEF	тот	AVG	PF-FO	AST	то	BLK	STL	PTS	AVG
2017-18	Colg	30-0	290/9.7	38-116	.328	31-97	.320	21-29	.724	6	20	26	0.9	35-0	17	8	2	12	128	4.3
2018-19	Colg	35-0	619/17.7	78-184	.424	56-137	.409	39-50	.780	13	55	68	1.9	43-0	34	30	5	23	251	7.2
2019-20	Colg	1-0	19/19.3	2-5	.400	1-4	.250	0-0	.000	0	1	1	1.0	1-0	0	0	0	1	5	5.0
TOTA	AL.	66-0	929/14.1	118-305	.387	88-238	.370	60-79	.760	19	76	95	1.4	79-0	51	38	7	36	384	5.8



# **#14 | KEEGAN RECORDS**

FRESHMAN · F · 6-10 · 235 SOUTH KINGSTOWN, R.I. ST. ANDREWS MAJOR: UNDECLARED

**BEFORE COLGATE:** Attended St. Andrews Prep School in Barrington, R.I...helped lead his team to a New England Preparatory School Athletic Council (NEPSAC) Class AA championship in 2018-19 on his way to earning All-NEPSAC honorable mention...three-time All-League honoree and two-year All-State selection in high school... wrapped up his career at South Kingstown averaging 17 points and 15 rebounds per game as a two-year captain... **PERSONAL:** Son of Robert and Lori Records...has one sister.

**SEASON HIGHLIGHTS** 

# 2019-20 GAME-BY-GAME STATISTICS

				Tota	al	3-Point	ers	Free th	rows	R	ebo	unds						
Opponent	Date	GS	MIN	FG-FGA	PCT	3FG-3FGA	PCT	FT-FTA	PCT	OFF [	DEF	TOT AVG	PF	Α	T/O	BLK	STL F	TS AVG
NJIT	11/06/19		11:39	0-3	.000	0-0	.000	0-0	.000	2	0	2 2.0	2	0	0	0	0	0.0
Totals		0	11:39	0-3	.000	0-0	.000	0-0	.000	2	0	2 2.0	2	0	0	0	0	0.0

Player Averages

Games	Minutes/	Points/	FG	3FG	FT	Rebounds/	Assists/	Turnovers/	Assist/Turnover	Steals/	Blocks/
Played	game	game	Pct	Pct	Pct	game	game	game	ratio	game	game
1	11 7	0.0	0.0	0.0	0.0	2.0	0.0	0.0	0.0	0.0	0.0

# **SEASON/CAREER HIGHS**

Points
Season 5
Career 22 at Siena (11/24/18)

Rebounds

Season 1 Career 7 vs Tennessee (3/22/19)

Assists Season

Career 4 vs. Pitt-Brad. (12/22/17)

Steals

Season 1 Career 3 - 3 times

**Blocks** 

Season

Career 1 - 7 times

**Field Goals Made** 

Season 2 Career 6 - 2 times

**3-Point Field Goals Made** Season

Career 6 at Syracuse (12/9/17)

, .

Free Throws Made Season

Career 9 at Siena (11/24/18)

Minutes

Season 19 Career 29 vs Boston U (2/2/19)

			Field (	Goals	3-Poi	int	F-Thr	ows	F	Rebour	ıds						Scoring
<b>SEASON TEAM</b>	GP-GS	MIN/AVG	FG-FGA	FG%	3FG-FGA	3FG%	FT-FTA	FT%	OFF	DEF TO	T AVG	PF-FO	AST	το ι	BLK S	STL	PTS AVG
2019-20 Colg	1-0	12/11.7	0-3	.000	0-0	.000	0-0	.000	2	0	2 2.0	2-0	0	0	0	0	0.0
TOTAL	1-0	12/11.7	0-3	.000	0-0	.000	0-0	.000	2	0	2 2.0	2-0	0	0	0	0	0.0



# **#15 | TUCKER RICHARDSON**

SOPHOMORE · G · 6-5 · 205 FLEMINGTON, N.J.

HUNTERDON CENTRAL/BLAIR ACADEMY
MAJOR: UNDECLARED

**BEFORE COLGATE:** Led Blair Academy team to a 2018 MAPL Conference Championship while averaging 14 points, 6 rebounds and 5 assists per game...named First Team Prep All-State at Blair Academy...guided Hunterdon Central to back-to-back Skyland Conference Championships in 2016 and 2017...was a two-time County Player of the Year (2016, 2017) and the 2017 Central New Jersey Player of the Year...three-time first team All-Conference pick at Hunterdon and two-time team MVP...Averaged 17 points, 7 rebounds, and 5 assists per game...**PERSONAL:** Son of Will and Wendy Richardson...has one sister.

# 2019-20 GAME-BY-GAME STATISTICS

				Tota	al	3-Point	ers	Free th	rows	ı	Rebo	unds	5							
Opponent	Date	GS	MIN	FG-FGA	PCT	3FG-3FGA	PCT	FT-FTA	PCT	OFF	DEF	тот	AVG	PF	Α	T/O	BLK	STL	PTS A	١VG
NJIT	11/06/19	*	30:16	0-1	.000	0-1	.000	5-6	.833	0	4	4	4.0	1	0	3	0	1	5	5.0
Totals		1	30:16	0-1	.000	0-1	.000	5-6	.833	0	4	4	4.0	1	0	3	0	1	5 !	5.0

Player Averages

	Games Played	Minutes/ game	Points/ game	FG Pct	3FG Pct	FT Pct	Rebounds/ game	Assists/ game	Turnovers/ game	Assist/Turnover ratio	Steals/ game	Blocks/ game
Γ	1	30.3	5.0	0.0	0.0	83.3	4.0	0.0	3.0	0.0	1.0	0.0

# SEASON/CAREER HIGHS

Points Season Career	5 20 at Holy Cross (2/13/19)
Rebounds Season Career	4 8 - twice
Assists Season Career	- 9 - twice
<b>Steals</b> Season Career	1 3 - 5 times
Blocks Season Career	2 vs FGCU (12/2/18)

#### Field Goals Made

Season

Career 7 vs Holy Cross (2/13/19)

# 3-Point Field Goals Made

Season

Career 5 vs Lehigh (1/12/19)

# Free Throws Made

Season 5 Career 5- twice

# Minutes

Season 30 Career 41 vs Loyola (1/26/19)

				Field G	oals	3-Poi	nt	F-Thr	ows		Rebo	unds							Sco	ring
SEASC	N TEAI	1 GP-GS	MIN/AVG	FG-FGA	FG%	3FG-FGA	3FG%	FT-FTA	FT%	OFF	DEF	TOT	AVG	PF-FO	AST	то	BLK	STL	PTS	AVG
2018-1	L9 Colg	35-32	1149/32.8	100-232	.431	53-144	.368	29-40	.725	29	119	148	4.2	82-1	132	73	9	44	282	8.1
2019-2	20 Colg	1-1	30/30.3	0-1	.000	0-1	.000	5-6	.833	0	4	4	4.0	1-0	0	3	0	1	5	5.0
TC	TAL	36-33	1180/32.8	100-233	.429	53-145	.366	34-46	.739	29	123	152	4.2	83-1	132	76	9	45	287	8.0



# **#22 | MALCOLM BAILEY**

FRESHMAN · F · 6-10 · 200 STRATFORD, ONTARIO RIDLEY COLLEGE MAJOR: UNDECLARED

BEFORE COLGATE: Bailey spent the last two seasons playing for Ridley College, a Prep School in the Ontario Scholastic Basketball Association (OSBA)...Helped lead his squad to a pair of postseason appearances, including a championship showing as a team captain in 2018-19...Bailey attended high school at Stratford Central Secondary School, where he averaged a double-double at 12 points and 10 rebounds per game during his senior season....While at Stratford also competed in track and field and volleyball...PERSONAL: Son of Hainsley Bailey and Karen Garratt... has three brothers and one sister.

# 2019-20 GAME-BY-GAME STATISTICS

# Points Season Career Rebounds

**SEASON/CAREER HIGHS** 

# Career Assists Season Career

#### Steals Season Career

Season

#### Blocks Season Career

# Field Goals Made

### Season Career

#### **3-Point Field Goals Made** Season


# Career

#### Free Throws Made Season Career

# Minutes

# Season

# Career



# **#23 | MILAN WILLIAMS**

muh-LON

SENIOR · G · 6-3 · 210

DETROIT, MICH.

DETROIT COUNTRY DAY

MAJOR: SOCIOLOGY

**BEFORE COLGATE:** Two-time captain Detroit Country Day School team... Helped lead his squad to a district championship as a senior in 2016... Earned All-County honors while guiding his team to a spot in the regional final as a sophomore and a state championship as a freshman... Garnered his team's Corey B. Jones Competitive Spirit Award and was the co-president of his school's community service club...**PERSONAL:** Son of Angela Williams.

# 2019-20 GAME-BY-GAME STATISTICS

# **SEASON/CAREER HIGHS**

Points

Season Career	- 2 - 2 times
Rebounds Season Career	- 1 - 3 times
Assists Season Career	-
Steals Season Career	-
Blocks Season Career	-
Field Goals Mad Season Career	l <b>e</b> - -
<b>3-Point Field Go</b> Season Career	als Made - -
Free Throws Ma Season Career	- -
Minutes Season Career	- 7 vs. Bucknell (1/15/18)

				Field G	ioals	3-Poi	nt	F-Thr	ows		Rebo	unds	;						Sco	ring
SEASON	TEAM	GP-GS	MIN/AVG	FG-FGA	FG%	3FG-FGA	3FG%	FT-FTA	FT%	OFF	DEF	TOT	AVG	PF-FO	AST	то	BLK	STL	PTS	AVG
2016-17	Colg	2-0	2/1.0	0-0	.000	0-0	.000	0-0	.000	0	1	1	0.5	0-0	0	0	0	0	0	0.0
2017-18	Colg	4-0	17/4.3	0-1	.000	0-0	.000	4-4	1.000	0	2	2	0.5	4-0	0	1	0	0	4	1.0
TOTA	<b>AL</b>	6-0	19/3.2	0-1	.000	0-0	.000	4-4	1.000	0	3	3	0.5	4-0	0	1	0	0	4	0.7



# **#25 | RAPOLAS IVANAUSKAS**

RAP-oh-liss eye-ven-OW-skiss

SENIOR · F · 6-10 · 230 BARRINGTON, ILL.

BREWSTER ACADEMY (NORTHWESTERN)

**MAJOR: HISTORY** 

BEFORE COLGATE: Spent two seasons at the Big Ten's Northwestern...ranked No. 89 recruit in the nation in Class of 2016 by Rivals.com and rated a four-star recruit coming out of high school...ranked as the No. 5 recruit in the state of Illinois by ESPN.com...spent senior year at Brewster Academy (N.H.) following three years at Barrington High School...averaged 18 points and 8.3 rebounds to earn All-State honors...PERSONAL: Son of Tomas and Gintare Ivanauskas...father played college basketball at UMass Lowell and professionally in Lithuania...cousin played professionally in Turkey, Spain and Italy...has one brother.

# **SEASON HIGHLIGHTS**

Scored 24 points and hauled in eight rebounds in season-opening victory over NJIT (11/6/19).

# 2019-20 GAME-BY-GAME STATISTICS

				Tota	al	3-Point	ers	Free th	rows	Rebo	ounds					
Opponent	Date	GS	MIN	FG-FGA	PCT	3FG-3FGA	PCT	FT-FTA	PCT	OFF DEF	TOT AVG	PF A	T/O	<b>BLK ST</b>	L PTS	AVG
NJIT	11/06/19	*	29:30	8-18	.444	2-8	.250	6-7	.857	1 7	8 8.0	4 3	3	0 :	L 24	24.0
Totals		1	29:30	8-18	.444	2-8	.250	6-7	.857	1 7	8 8.0	4 3	3	0 :	L 24	24.0

Player Averages

Games Played	Minutes/ game	Points/ game	FG Pct	3FG Pct	FT Pct	Rebounds/ game	Assists/ game	Turnovers/ game	Assist/Turnover ratio	Steals/ game	Blocks/ game
1	29.5	24.0	44.4	44.4	85.7	8.0	3.0	3.0	1.0	1.0	0.0

# **SEASON/CAREER HIGHS**

Points Season Career	24 33 at Lehigh (2/4/19)
Rebounds Season Career	8 13 vs NJIT (11/6/18)

**Assists** Season

Career 5 vs Lehigh (2/4/19)

**Steals** Season

Season 1 Career 3 vs Bucknell (2/19/19)

Blocks

Season

Career 3 vs Bucknell (2/19/19)

Field Goals Made

Season 8 Career 12 vs Nazareth (11/14/18)

3-Point Field Goals Made

Season 2 Career 4 - twice

Free Throws Made

Season 6 Career 9 vs Boston U (2/2/19)

Minutes

Season 30 Career 38 vs Loyola (1/26/19)

				Field G	oals	3-Poi	nt	F-Thro	ws		Rebo	unds							Sco	ring
SEASON	TEAM	GP-GS	MIN/AVG	FG-FGA	FG%	3FG-FGA	3FG%	FT-FTA	FT%	OFF	DEF	тот	AVG	PF-FO	AST	то	BLK	STL	PTS	AVG
2017-18	NU	3-0	11/3.7	0-2	.000	0-0	.000	0-0	.000	0	3	3	1.0	5-0	0	0	0	0	0	0.0
2018-19	Colg	35-35	1056/30.2	207-400	.518	43-99	.434	101-130	.777	64	209	273	7.8	103-3	56	86	21	19	558	15.9
2019-20	Colg	1-1	30/29.5	8-18	.444	2-8	.250	6-7	.857	1	7	8	8.0	4-0	3	3	0	1	24	24.0
TOTAL FO	R Colg	36-36	1086/30.2	215-418	.514	45-107	.421	107-137	.781	65	216	281	7.8	107-3	59	89	21	20	582	16.2
TOTA	AL.	39-36	1097/28.1	215-420	.512	45-107	.421	107-137	.781	65	219	284	7.3	112-3	59	89	21	20	582	14.9



# 2019-20 Colgate Men's Basketball Season Schedule/Results & Leaders All games

Page 1/1 as of Nov 09, 2019

# **Game Records**

Record	Overall	Home	Away	Neutral
ALL GAMES	1-0	1-0	0-0	0-0
CONFERENCE	0-0	0-0	0-0	0-0
NON-CONFERENCE	1-0	1-0	0-0	0-0

# **Team Results**

Date Opponent		Score	Att.	High Points	High Rebounds		
11/06/2019	NJIT	W	80-75	871	(24) IVANAUSKAS, Rapolas	(12) RAYMAN, Will	

# **Attendance Summary**

	Games	Attend	Avg/Game
Home	1	871	871
Away	0	0	0
Neutral	0	0	0
Total	1	871	871







# 2019-20 Colgate Men's Basketball Team High/Low Analysis All games

Page 1/4 as of Nov 09, 2019

# **Colgate - GAME HIGHS**

POINTS	80		NJIT (11/06/19)
FIELD GOALS MADE	27		NJIT (11/06/19)
FIELD GOAL ATTEMPTS	54		NJIT (11/06/19)
FIELD GOAL PERCENTAGE	.500	(27-54)	NJIT (11/06/19)
3 PT FG MADE	8		NJIT (11/06/19)
3 PT FG ATTEMPTS	20		NJIT (11/06/19)
3 PT FG PERCENTAGE	.400	(8-20)	NJIT (11/06/19)
FREE THROWS MADE	18		NJIT (11/06/19)
FREE THROW ATTEMPTS	21		NJIT (11/06/19)
FREE THROW PERCENTAGE	.857	(18-21)	NJIT (11/06/19)
REBOUNDS	35		NJIT (11/06/19)
ASSISTS	13		NJIT (11/06/19)
STEALS	6		NJIT (11/06/19)
BLOCKED SHOTS	1		NJIT (11/06/19)
TURNOVERS	11		NJIT (11/06/19)
FOULS	11		NJIT (11/06/19)







# 2019-20 Colgate Men's Basketball Player Highs Analysis All games

Page 1/2 as of Nov 09, 2019

Colgate - INDIVIDUAL GAME HIGHS			
POINTS	24		Rapolas Ivanauskas - NJIT (11/06/19)
	18		Will Rayman - NJIT (11/06/19)
	16		Nelly Cummings - NJIT (11/06/19)
	10		Jordan Burns - NJIT (11/06/19)
	5		Jack Ferguson - NJIT (11/06/19)
	5		Tucker Richardson - NJIT (11/06/19)
FIELD GOALS MADE	8		Rapolas Ivanauskas - NJIT (11/06/19)
	7		Nelly Cummings - NJIT (11/06/19)
FIELD GOAL ATTEMPTS	18		Rapolas Ivanauskas - NJIT (11/06/19)
	10		Jordan Burns - NJIT (11/06/19)
FIELD GOAL PERCENTAGE (min 5 made)	.875	(7-8)	Nelly Cummings - NJIT (11/06/19)
	.625	(5-8)	Will Rayman - NJIT (11/06/19)
3 PT FG MADE	2		Will Rayman - NJIT (11/06/19)
	2		Rapolas Ivanauskas - NJIT (11/06/19)
	2		Jordan Burns - NJIT (11/06/19)
3 PT FG ATTEMPTS	8		Rapolas Ivanauskas - NJIT (11/06/19)
	4		Jack Ferguson - NJIT (11/06/19)
3 PT FG PERCENTAGE (min 2 made)	.667	(2-3)	Will Rayman - NJIT (11/06/19)
	.667	(2-3)	Jordan Burns - NJIT (11/06/19)
FREE THROWS MADE	6	· - /	Will Rayman - NIIT (11/06/19)
	6		Rapolas Ivanauskas - NJIT (11/06/19)
FREE THROW ATTEMPTS	7		Rapolas Ivanauskas - NJIT (11/06/19)
	6		Will Rayman - NJIT (11/06/19)
	6		Tucker Richardson - NJIT (11/06/19)
FREE THROW PERCENTAGE (min 3 made)	1.000	(6-6)	Will Rayman - NIT (11/06/19)
	.857	(6-7)	Rapolas Ivanauskas - NJIT (11/06/19)
REBOUNDS	12	(0 /)	Will Rayman - NJIT (11/06/19)
	8		Rapolas Ivanauskas - NJIT (11/06/19)
ASSISTS	6		Jordan Burns - NJIT (11/06/19)
	3		Rapolas Ivanauskas - NJIT (11/06/19)
STEALS	1		Jordan Burns - NJIT (11/06/19)
	1		Rapolas Ivanauskas - NJIT (11/06/19)
	1		Will Rayman - NJIT (11/06/19)
	1		Nelly Cummings - NJIT (11/06/19)
	1		Tucker Richardson - NJIT (11/06/19)
	1		Jack Ferguson - NJIT (11/06/19)
BLOCKED SHOTS	1		Will Rayman - NJIT (11/06/19)
	0		Jordan Burns - NJIT (11/06/19)
	0		Rapolas Ivanauskas - NJIT (11/06/19)
	0		Nelly Cummings - NJIT (11/06/19)
	0		Tucker Richardson - NJIT (11/06/19)
	0		Jack Ferguson - NJIT (11/06/19)
	0		Zach Light - NJIT (11/06/19)
	0		Keegan Records - NJIT (11/06/19)
	0		Ryan Moffatt - NJIT (11/06/19)
	0		Milan Williams - NJIT (11/06/19)
	0		Malcolm Bailey - NJIT (11/06/19)
TURNOVERS	3		Rapolas Ivanauskas - NJIT (11/06/19)
	3		Tucker Richardson - NJIT (11/06/19)
FOULS	4		Rapolas Ivanauskas - NJIT (11/06/19)
	2		Jordan Burns - NJIT (11/06/19)
	2		Keegan Records - NJIT (11/06/19)
	:		: 5







# 2019-20 Colgate Men's Basketball Category Leaders All games

Page 1/3 as of Nov 09, 2019

## **Points**

Player	G	Pts	Pts/G
IVANAUSKAS, Rapolas	1	24	24.0
RAYMAN, Will	1	18	18.0
CUMMINGS, Nelly	1	16	16.0
BURNS, Jordan	1	10	10.0
FERGUSON, Jack	1	5	5.0
RICHARDSON, Tucker	1	5	5.0
MOFFATT, Ryan	1	2	2.0

**Field Goal Percentage** 

Player	FG	Att	Pct
MOFFATT, Ryan	1	1	1.000
CUMMINGS, Nelly	7	8	.875
RAYMAN, Will	5	8	.625
IVANAUSKAS, Rapolas	8	18	.444
BURNS, Jordan	4	10	.400
FERGUSON, Jack	2	5	.400

3-Point FG Percentage

Player	3FG	Att	Pct
CUMMINGS, Nelly	1	1	1.000
RAYMAN, Will	2	3	.667
BURNS, Jordan	2	3	.667
IVANAUSKAS, Rapolas	2	8	.250
FERGUSON, Jack	1	4	.250

**Scoring Average** 

Player	G	Pts	Pts/G
IVANAUSKAS, Rapolas	1	24	24.0
RAYMAN, Will	1	18	18.0
CUMMINGS, Nelly	1	16	16.0
BURNS, Jordan	1	10	10.0
FERGUSON, Jack	1	5	5.0
RICHARDSON, Tucker	1	5	5.0
MOFFATT, Ryan	1	2	2.0

**Field Goal Attempts** 

_ · · · · · · · · · · · · · · · · · · ·			
Player	G	Att	Att/G
IVANAUSKAS, Rapolas	1	18	18.0
BURNS, Jordan	1	10	10.0
RAYMAN, Will	1	8	8.0
CUMMINGS, Nelly	1	8	8.0
FERGUSON, Jack	1	5	5.0

# **Field Goals Made**

Player	G	Made	Made/G
IVANAUSKAS, Rapolas	1	8	8.0
CUMMINGS, Nelly	1	7	7.0
RAYMAN, Will	1	5	5.0
BURNS, Jordan	1	4	4.0
FERGUSON, Jack	1	2	2.0

**3-Point FG Attempts** 

Player	G	Att	Att/G
IVANAUSKAS, Rapolas	1	8	8.0
FERGUSON, Jack	1	4	4.0
RAYMAN, Will	1	3	3.0
BURNS, Jordan	1	3	3.0
CUMMINGS, Nelly	1	1	1.0

# 3-Point FG Made

Player	G	Made	Made/G
IVANAUSKAS, Rapolas	1	2	2.0
RAYMAN, Will	1	2	2.0
BURNS, Jordan	1	2	2.0
CUMMINGS, Nelly	1	1	1.0
FERGUSON, Jack	1	1	1.0







# 2019-20 Colgate Men's Basketball Category Leaders All games

Page 2/3 as of Nov 09, 2019

**Free Throw Percentage** 

Player	Made	Att	Pct
RAYMAN, Will	6	6	1.000
IVANAUSKAS, Rapolas	6	7	.857
RICHARDSON, Tucker	5	6	.833
CUMMINGS, Nelly	1	2	.500

**Free Throw Attempts** 

Player	G	Att	Att/G
IVANAUSKAS, Rapolas	1	7	7.0
RAYMAN, Will	1	6	6.0
RICHARDSON, Tucker	1	6	6.0
CUMMINGS, Nelly	1	2	2.0

**Free Throws Made** 

Player	G	Made	Made/G
IVANAUSKAS, Rapolas	1	6	6.0
RAYMAN, Will	1	6	6.0
RICHARDSON, Tucker	1	5	5.0
CUMMINGS, Nelly	1	1	1.0

Rebounds

Player	G	Reb	Reb/G
RAYMAN, Will	1	12	12.0
IVANAUSKAS, Rapolas	1	8	8.0
CUMMINGS, Nelly	1	4	4.0
RICHARDSON, Tucker	1	4	4.0
BURNS, Jordan	1	2	2.0

**Assists** 

Player	G	Ast	Ast/G
BURNS, Jordan	1	6	6.0
IVANAUSKAS, Rapolas	1	3	3.0
LIGHT, Zach	1	2	2.0
RAYMAN, Will	1	1	1.0
CUMMINGS, Nelly	1	1	1.0

**Rebounds Average** 

Player	G	Reb	Reb/G
RAYMAN, Will	1	12	12.0
IVANAUSKAS, Rapolas	1	8	8.0
CUMMINGS, Nelly	1	4	4.0
RICHARDSON, Tucker	1	4	4.0
BURNS, Jordan	1	2	2.0

**Steals** 

Player	G	Stl	StI/G
IVANAUSKAS, Rapolas	1	1	1.0
RAYMAN, Will	1	1	1.0
CUMMINGS, Nelly	1	1	1.0
BURNS, Jordan	1	1	1.0
FERGUSON, Jack	1	1	1.0

**Offensive Rebounds** 

Player	G	OReb	OReb/G
RAYMAN, Will	1	3	3.0
RECORDS, Keegan	1	2	2.0
IVANAUSKAS, Rapolas	1	1	1.0
MOFFATT, Ryan	1	1	1.0

**Blocked Shots** 

Player	G	Blk	Blk/G
RAYMAN, Will	1	1	1.0

**Defensive Rebounds** 

Player	G	DReb	DReb/G
RAYMAN, Will	1	9	9.0
IVANAUSKAS, Rapolas	1	7	7.0
CUMMINGS, Nelly	1	4	4.0
RICHARDSON, Tucker	1	4	4.0
BURNS, Jordan	1	2	2.0

Minutes

Player	G	Min	Min/G
BURNS, Jordan	1	32	32.0
CUMMINGS, Nelly	1	31	31.0
RAYMAN, Will	1	31	31.0
RICHARDSON, Tucker	1	30	30.0
IVANAUSKAS, Rapolas	1	29	29.0







# 2019-20 Colgate Men's Basketball Points-Rebounds-Assists All games

Page 1/1 as of Nov 09, 2019

# **Colgate Points-Rebounds-Assists**

Opponent	Date	Score		0 CUMMINGS,N	1 BURNS,JORD	2 LIGHT,ZACH	4 MOFFATT,RY	10 RAYMAN,WIL	13 FERGUSON,J
NJIT	11/06/19	80-75	W	16-4-1	10-2-6	0-0-2	2-1-0	18-12-1	5-1-0
Opponent	Date	Score		14 RECORDS,KE	15 RICHARDSON	25 IVANAUSKAS			
NJIT	11/06/19	80-75	W	0-2-0	5-4-0	24-8-3			







# 2019-20 Colgate Men's Basketball Combined Team Statistics All games

Page 1/1 as of Nov 09, 2019

## **Game Records**

Record	Overall	Home	Away	Neutral
ALL GAMES	1-0	1-0	0-0	0-0
CONFERENCE	0-0	0-0	0-0	0-0
NON-CONFERENCE	1-0	1-0	0-0	0-0

# **Score by Periods**

Team	1st	2nd	ОТ	ТОТ
Colgate	41	39	0	80
Opponents	32	43	0	75

# **Team Box Score**

	am box beore																					
Na	Player				Tot	al	3-Poi	nt	F-Th	row		Rebo	ound	S								
NO.	Player	GP-GS	MIN	AVG	FG-FGA	FG%	3FG-FGA	3FG%	FT-FTA	FT%	OFF	DEF	тот	AVG	PF	DQ	Α	то	BLK	STL	PTS	AVG
25	IVANAUSKAS, Rapolas	1-1	29:30	29.5	8-18	.444	2-8	.250	6-7	.857	1	7	8	8.0	4	0	3	3	0	1	24	24.0
10	RAYMAN, Will	1-1	31:11	31.2	5-8	.625	2-3	.667	6-6	1.000	3	9	12	12.0	0	0	1	2	1	1	18	18.0
0	CUMMINGS, Nelly	1-1	31:58	32.0	7-8	.875	1-1	1.000	1-2	.500	0	4	4	4.0	1	0	1	2	0	1	16	16.0
1	BURNS, Jordan	1-1	32:16	32.3	4-10	.400	2-3	.667	0-0	.000	0	2	2	2.0	2	0	6	1	0	1	10	10.0
13	FERGUSON, Jack	1-0	19:16	19.3	2-5	.400	1-4	.250	0-0	.000	0	1	1	1.0	1	0	0	0	0	1	5	5.0
15	RICHARDSON, Tucker	1-1	30:16	30.3	0-1	.000	0-1	.000	5-6	.833	0	4	4	4.0	1	0	0	3	0	1	5	5.0
4	MOFFATT, Ryan	1-0	08:49	8.8	1-1	1.000	0-0	.000	0-0	.000	1	0	1	1.0	0	0	0	0	0	0	2	2.0
2	LIGHT, Zach	1-0	05:05	5.1	0-0	.000	0-0	.000	0-0	.000	0	0	0	0.0	0	0	2	0	0	0	0	0.0
14	RECORDS, Keegan	1-0	11:39	11.7	0-3	.000	0-0	.000	0-0	.000	2	0	2	2.0	2	0	0	0	0	0	0	0.0
Tea	am										1	0	1					0				
To	tal	1			27-54	.500	8-20	.400	18-21	.857	8	27	35	35.0	11	0	13	11	1	6	80	80.0
Op	ponents	1			30-65	.462	8-26	.308	7-9	.778	9	20	29	29.0	19	-	13	9	2	5	75	75.0

## **Team Statistics**

	Colg	OPP
Scoring	80	75
Points per game	80	75.0
Scoring margin	+5.0	-
Field goals-att	27-54	30-65
Field goal pct	.500	.462
3 point fg-att	8-20	8-26
3-point FG pct	.400	.308
3-pt FG made per game	8.0	8.0
Free throws-att	18-21	7-9
Free throw pct	.857	.778
F-Throws made per game	18.0	7.0
Rebounds	35	29
Rebounds per game	35.0	29.0
Rebounding margin	+6.0	-
Assists	13	13
Assists per game	13.0	13.0
Turnovers	11	9
Turnovers per game	11.0	9.0
Turnover margin	-2.0	-
Assist/turnover ratio	1.2	1.4
Steals	6	5
Steals per game	6.0	5.0
Blocks	1	2
Blocks per game	1.0	2.0
Winning streak	1	-
Home win streak	1	-
Attendance	871	0
Home games-Avg/Game	1-871	0-0
Neutral site-Avg/Game	-	0-0

## **Team Results**

Date Opponent			Score	Att.
11/06/19	NJIT	W	80-75	871





# 2019-20 GAME BOX SCORES

# **COLGATE 80, NJIT 75**



Official Basketball Box Score - Final **NJIT at Colgate** 11/06/19 Cotterell Court, Hamilton, NY. 2019-20 Men's Basketball

| New York | Property NO. Name
2 San Antonio Brinson
21 Souleymane Diakite
4 Zach Cooks
11 Shyquan Gibbs
14 Reilly Walsh
22 Xavier Mayo
5 Diego Willis
33 Kjell de Graaf
0 Levar Williams
22 Byron Breland III
Team 

Shooting By Period 1st FG% 13-31 41.9% 3PT% 4-14 22.6% FT% 2-2 100% 2nd FG% 17-34 50.0% 3PT% 4-12 33.3% FT% 5-7 71.4% GM FG% 30-65 46.2% 3PT% 8-26 30.8% FT% 7-9 77.8% Deat Ball Bebonds: 1.0

F 31:11 5-8 2-3 F 29:30 8-18 2-8 1 3-19 1 5-8 2-3 1 3-19 1 5-8 2-3 1 3-19 1 5-1 FT M-A 6-6 6-7 1-2 0-0 5-6 0-0 0-0 0-0 0-0 1 Jordan Burns
15 Tucker Richardson
13 Jack Ferguson
2 Zach Light
14 Keegan Records
4 Ryan Moffatt 27-54 8-20 18-21 8 27 35 11 18 80 13 11 6 1 2 5

1st FG% 17-29 3PT% 3-9 FT% 4-5 2nd FG% 10-25 3PT% 5-11 FT% 14-16 GM FG% 27-54 3PT% 8-20 FT% 18-20

	NJIT	COL
Biggest lead	6 (1 <sup>st</sup> 14:01)	19 (2 <sup>nd</sup> 16:32)
Best Scoring Run	10 (1st 14:01)	11 (2 <sup>nd</sup> 16:32)
Lead Changes		5
Times Tied		4
Time with Lead	07:35	29:43

Points from	NJIT	COL	Period by Period Scoring							
Turnovers	13	9	1st 2nd TOT							
Paint	24	30	NJIT							
Second Chance	11	10	NJII	32	43	75				
Fast Breaks	8	8	COL	41	39	80				
Bench	11	7	COL	41	39	80				

# **COLGATE RAIDERS**

2019-20 MEN'S BASKETBALL RADIO/TV ROSTER





Nelly Cummings Jr. | G | 6-0 | 180 Midland, Pa.



Jordan Burns Jr. | G | 6-0 | 175 San Antonio, Texas



Zach Light So. | G | 6-3 | 195 New York, N.Y.



Pearson Parker Fr. | G | 6-1 | 185 Los Angeles, Calif.



Ryan Moffatt Fr. | G | 6-6 | 210 Lancaster, Pa.



David Maynard Jr. | G | 6-4 | 190 Herriman, Utah



Will Rayman Sr. | F | 6-9 | 215 New York, N.Y.



Blake Henry Jr. | F | 6-8 | 225 Menlo Park, Calif.



Jack Ferguson Jr. | G | 6-3 | 175 Fort Wayne, Ind.



Keegan Records Fr. | F | 6-10 | 235 South Kingstown, R.I.



Tucker Richardson So. | G | 6-5 | 205 Flemington, N.J.



Malcolm Bailey Fr. | F | 6-10 | 200 Stratford, Ontario



Milan Williams Sr. | G | 6-3 | 210 Detroit, Mich.



Rapolas Ivanauskas Sr. | F | 6-10 | 230 Barrington, III.



Oliver Lynch-Daniels Jr. | G | 6-2 | 190 Chapel Hill, N.C.

# **COACHING STAFF**



Matt Langel Head Coach Penn '00 - 9th season



Dave Klatsky Assistant Coach Penn '03 - 9th season



Mike Jordan Assistant Coach Penn '00 - 8th season



Pat Moore
Assistant Coach
Colgate '15 -2nd season



Patrick Stasiak
Director of Operations
Cortland '17 - 2nd season



Leslie Cowen
Athletic Trainer
Michigan St. '06 - 10th season